BASKETBALL

CRUSADER GAME NOTES

IPFW at Valparaiso

December 10, 2008 - 8 p.m. CST Men's Basketball Contact: Aaron Leavitt

Aaron.Leavitt@valpo.edu 219.464.6953 (phone) * 219.464.5762 (fax) 1009 Union Street * Valparaiso, IN * 46383 www.valpoathletics.com

2008-2009 CRUSADER SCHEDULE

DATE	OPPONENT	TIME	RESULT			
Nov. 8	Elmhurst !	7:30 p.m.	W 85-63			
Nov. 15	Marian	7:30 p.m.	W 87-56			
Nov. 18	Central Florida	7:05 p.m.	W 69-52			
Nov. 21	vs. San Diego #	2:30 p.m.	L 73-66			
Nov. 22	vs. Iona #	7:30 p.m.	L 75-55			
Nov. 24	vs. La Salle #	noon	L 75-70 (ot)			
Dec. 2	at Cleveland State *	6 p.m.	L 66-42			
Dec. 4	at Youngstown State *	6:05 p.m.	W 68-57			
Dec. 10	IPFW	8 p.m.				
Dec. 13	at Miami (Ohio)	3 p.m.				
Dec. 20	vs. North Carolina \$	1 p.m.				
Dec. 22	at Central Florida	6 p.m.				
Dec. 28	at Purdue	3 p.m.				
Dec. 30	North Park	7:05 p.m.				
Jan. 3	Butler *	7:05 p.m.				
Jan. 5	at Milwaukee *	7 p.m.				
Jan. 8	Detroit *	7:05 p.m.				
Jan. 10	Wright State *	7:05 p.m.				
Jan. 15	at UIC *	7 p.m.				
Jan. 17	at Loyola *	3 p.m.				
Jan. 22	Milwaukee *	7:05 p.m.				
Jan. 24	Green Bay *	7:05 p.m.				
Jan. 30	at Butler *	6 p.m.				
Feb. 5	at Wright State *	6 p.m.				
Feb. 7	at Detroit *	3 p.m.				
Feb. 13	Loyola *	7:05 p.m.				
Feb. 15	UIC *	3 p.m.				
Feb. 18	at Green Bay *	7 p.m.				
Feb. 21	ESPN BracketBusters	TBA				
Feb. 26	Cleveland State *	7:30 p.m.				
Feb. 28	Youngstown State *	7:05 p.m.				
Mar. 3, 6, 7, 10) at HL Championships	TBA				
	All times Centr					
Home games in bold and played at Athletics-Recreation Center. ! – indicates Exhibition game						
# - at U.S. Virgin Islands Paradise Jam (St. Thomas, U.S. Virgin Islands)						
s - at United Center (Chicago, III.)						
* - indicates Horizon League game						

2008-2009 CRUSADER ROSTER

#	Name	Pos.	Ht.	Wt.	Yr.	Hometown/High School [Prev. School]	
00	Urule Igbavboa	F	6'8"	230	Sr.	Oakdale, Minn./Tartan	
1	Michael Rogers	G	6′5"	215	So.	Kingston, Jamaica/Redemption [N.Y.] Christian	
2	Benjamin Fumey	F	6'8"	235	So.	Bremen, Germany/Freie Hansestadt	
3	De'Andre Haskin	s G	6'4''	180	Fr.	Long Beach, Calif./La Lumiere [Ind.] School	
4	Cory Johnson	F	6'7"	225	Jr.*	Duluth, Minn./Duluth East (Iowa State)	
5	Cameron Witt	F	6'9″	205	Fr.	Launceston, Tasmania, Australia/Launceston	
10	Brandon McPherso	n G	6'2"	210	Sr.	Indianapolis, Ind./Lawrence North	
11	Nick Shelton	G	5′11″	145	Fr.	Frankenmuth, Mich./Frankenmuth	
12	Andrew Ferry	G	6'2"	170	Fr.	Milwaukee, Wis./Milwaukee Lutheran	
14	Howard Little	G	6'3″	210	So.	Chicago, Ill./Stoneridge [Calif.] School	
15	Erik Buggs	G	6'0"	150	Fr.	Memphis, Tenn./Mitchell	
22	Logan Jones	G	6'2"	170	Fr.	Madison, Ind./Madison	
33	Jake Diebler	G	6′3"	180	Sr.	UpperSandusky, Ohio/UpperSandusky	
	Head Coad	h: Ho	mer Dı	rew (W	Villian	n Jewell '66) - 20 th season	
						Valparaiso '98) - 4 th season	
	Assistant Coaches: Luke Gore (Bethel [Tenn.] '01) - 7th season;						
			± '	· 1		'00) - 2 nd season	
Ι		1				ozik (Polish Open '06) - 1 st season	
	* - must	sit out	seasor	n due t	o NC.	AA transfer guidelines	

The Matchup: Valparaiso returns to the ARC for the first time in nearly a month tonight as the Crusaders host in-state foe IPFW. The Crusaders snapped a four-game losing streak last time out, while the 3-5 Mastodons enter Wednesday on a three-game losing streak.

Last Time Out: After trailing by 14 points 16 minutes into the game, Valparaiso ended the first half on a 15-4 run and took the lead for good with 13 minutes to play, eventually pulling away for a 68-57 road victory over Youngstown State in Youngstown, Ohio Thursday evening. Urule Igbavboa set a new career high with 27 points in the victory. The senior hit nine of his 15 attempts from the field and went 9-of-11 from the foul line for his career-high 27 points. The senior also ripped down a team-best nine rebounds. Fellow senior Jake Diebler was one point off his career high, hitting 4-of-7 shots from behind the arc on his way to 15 points. Sophomore Michael Rogers added eight points and seven rebounds.


Series History: Valpo and IPFW have met on the hardwood seven times in the all-time series, all in the last five seasons. The Crusaders earned the victory in all seven prior meetings, and never trailed Nov. 15, 2007 in the last meeting in Fort Wayne, Ind., taking a nine-point halftime lead over IPFW and going on to defeat the Mastodons, 74-64. Jake Diebler and Jarryd Loyd tied for team-high scoring honors with ten points apiece. The Crusaders' balanced attack, which featured no player making more than three shots from the field, received nine points apiece from Bryan Bouchie, Shawn Huff and Howard Little, and seven points from Urule Igbavboa.

Following the Crusaders: Today's game can be heard live on the Valpo Sports Radio Network, a four-station entity carrying Crusader athletics all over Northwest Indiana. Originiating from WVUR, 95.1 FM in Valparaiso, the VSRN also includes WEFM, 95.9 FM, Michigan City; WAKE, 1500 AM, Valparaiso; and WWLO, 89.1 FM, Lowell. Veteran broadcaster Todd Ickow returns for his 18th season on play-by-play for the Crusaders, while WVUR's David Schroeder will handle the color commentary. The audio is also available online at www.valpoathletics.com, which will also have links for live stats and video.

SPORTS MEDIA RELATIONS

Requests to cover home games should be made through Aaron Leavitt, Assistant Director of Sports Media Relations, by contacting (219) 464-6953. Seating is available courtside at the ARC for working media. Media guides, game notes and statistics from both schools will be available to working media.

During the week, all player and coach interview requests should be directed to Aaron Leavitt. Media planning to attend practice should call ahead to Leavitt to confirm practice time. Game-day interviews prior to the match are not permitted. Coach Drew and requested players, as well as requested visiting personnel, will be available following the game.



CRUSADER GAME NOTES

IPFW at Valparaiso

December 10, 2008 - 8 p.m. CST Men's Basketball Contact: Aaron Leavitt

Aaron.Leavitt@valpo.edu 219.464.6953 (phone) * 219.464.5762 (fax) 1009 Union Street * Valparaiso, IN * 46383 www.valpoathletics.com

HORIZON LEAGUE STANDINGS (as of Dec. 8)

STANDINGS (as of Dec. 8							
TEAM	HL	OVR					
Butler	2-0	7-0					
Green Bay	2-0	5-2					
Milwaukee	2-0	5-4					
UIC	1-0	5-2					
Cleveland State	1-1	5-4					
Valparaiso	1-1	3-4					
Loyola	0-1	4-5					
Detroit	0-2	2-5					
Wright State	0-2	0-6					
Youngstown State	0-2	1-6					

SCHEDULE

Wednesday, December 10 Butler at Bradley, 7 p.m. IPFW at Valparaiso, 8 p.m.

Thursday, December 11 Milwaukee at Miami (Ohio), 6 p.m. Idaho State at Green Bay, 7 p.m.

Friday, December 12 Wright State at Ark.-Little Rock, 7 p.m.

Saturday, December 13 Butler at Ohio State, 11 a.m. UMKC at Loyola, 3 p.m. Valparaiso at Miami (Ohio), 3 p.m. Cleveland State at Marist, 6:30 p.m. Green Bay at Wisconsin, 7 p.m.

Sunday, December 14 UIC at Georgia Tech, 1 p.m. Wright State at Wake Forest, 3 p.m. Detroit at Bowling Green, 5 p.m. **Back at the ARC:** Valparaiso returns to its home court for the first time since a Nov. 18 victory over UCF. The win over the Knights marked the Crusaders' seventh straight home victory and improved their record at the ARC since the start of the 1993-94 season to 164-31, a winning percentage of .841.

Spreading Out the Scoring: The Crusaders have had a variety of different players contribute in the scoring column during the early stages of the season. Seven different players are averaging between 6.6 and 10.9 points per game for Valpo. In addition, eight players have also scored in double figures at least once in Valpo's first six games, including four players (Buggs, Fumey, Haskins, Witt) who are in their first season on the court and two more (Little, Rogers) who are in just their second season.

Seniors Stepping Up: Through the first six games of the season, Valpo's underclassmen had played 74.4% of the team's minutes and scored 79.4% of the Crusaders' points. But last time out against Youngstown State, Crusader seniors Jake Diebler and Urule Igbavboa stood out for Valpo. Diebler played 36 minutes and scored a season-best 15 points, while Igbavboa played 35 minutes and scored a career-high 27 points as the two seniors combined for 61.8% of Valpo's production in the win over the Penguins.

Postseason Trips: Valparaiso's trip to the inaugural College Basketball Invitational last season was its first postseason berth since the 2003-2004 campaign and extended an impressive streak. 16 consecutive classes of Crusader basketball players have experienced at least one postseason tournament.

Drew Closing In on 600: In his 32nd season as a collegiate head coach and his 20th year at Valpo, Crusader head coach Homer Drew is just four wins shy of his 600th career win. Drew would become just the seventh active coach in Division I with at least 600 wins and just the 33rd coach in NCAA Division I history to reach the milestone.

HORIZON LEAGUE STATISTICS

4	STATISTICS						
4	so	ORING	PPG				
	1.	Josh Mayo - UIC	21.0				
	2.	J.R. Blount - Loyola	15.1				
y e	3.	Tone Boyle - UWM	14.3				
	4. 5.	J'Nathan Bullock - CSU Robo Kreps - UIC	13.8 13.6				
-	J.	Kobo Kieps - Oic	15.0				
-	RI	BOUNDING	RPG				
t	1.	Scott VanderMeer - UIC	9.3				
5,	2.	SirLester Martin - YSU	8.0				
t	3.	J'Nathan Bullock - CSU	6.8				
ı.	4.	Matt Howard - Butler Xavier Keeling - Detroit	6.6 6.6				
ı,		Advier Reening - Detron	0.0				
', s	AS	SISTS	APG				
s It	1.	Cedric Jackson - CSU	5.4				
d	2.	Spencer Stewart - UIC	5.3				
	3.	J.R. Blount - Loyola	4.0				
s 5	4. 5.	Woody Payne - Detroit Rahmon Fletcher - UWGB	3.9 3.7				
s	5.	Kanmon Fletcher - UWGD	3.7				
e	FI	ELD GOAL PCT.	FG%				
-							
	1.	Josh Mayo - UIC	.516				
	2.	Jack Liles - YSU	.512				
		Jack Liles - YSU Cory Cooperwood - WSU	.512 .500				
- 0	2. 3.	Jack Liles - YSU Cory Cooperwood - WSU Matt Howard - Butler	.512 .500 .500				
- e	2.	Jack Liles - YSU Cory Cooperwood - WSU	.512 .500				
κ.	2. 3. 5.	Jack Liles - YSU Cory Cooperwood - WSU Matt Howard - Butler Darrin Williams - Loyola IREE-POINT PCT.	.512 .500 .500				
	2. 3. 5. TH 1.	Jack Liles - YSU Cory Cooperwood - WSU Matt Howard - Butler Darrin Williams - Loyola IREE-POINT PCT. Terry Evans - UWGB	.512 .500 .500 .492 3PT% .667				
κ.	 2. 3. 5. TH 1. 2. 	Jack Liles - YSU Cory Cooperwood - WSU Matt Howard - Butler Darrin Williams - Loyola IREE-POINT PCT. Terry Evans - UWGB Josh Mayo - UIC	.512 .500 .500 .492 3PT% .667 .540				
-	 2. 3. 5. TH 1. 2. 3. 	Jack Liles - YSU Cory Cooperwood - WSU Matt Howard - Butler Darrin Williams - Loyola HREE-POINT PCT. Terry Evans - UWGB Josh Mayo - UIC Tony Meier - UWM	.512 .500 .500 .492 3PT% .667 .540 .500				
-	 2. 3. 5. TH 1. 2. 3. 4. 	Jack Liles - YSU Cory Cooperwood - WSU Matt Howard - Butler Darrin Williams - Loyola IREE-POINT PCT. Terry Evans - UWGB Josh Mayo - UIC Tony Meier - UWM Gordon Hayward - Butler	.512 .500 .500 .492 3PT% .667 .540 .500 .440				
e h	 2. 3. 5. TH 1. 2. 3. 	Jack Liles - YSU Cory Cooperwood - WSU Matt Howard - Butler Darrin Williams - Loyola HREE-POINT PCT. Terry Evans - UWGB Josh Mayo - UIC Tony Meier - UWM	.512 .500 .500 .492 3PT% .667 .540 .500				
-	 2. 3. 5. TH 1. 2. 3. 4. 5. 	Jack Liles - YSU Cory Cooperwood - WSU Matt Howard - Butler Darrin Williams - Loyola IREE-POINT PCT. Terry Evans - UWGB Josh Mayo - UIC Tony Meier - UWM Gordon Hayward - Butler James Eayrs - UWM	.512 .500 .500 .492 3PT% .667 .540 .500 .440				
e h	 2. 3. 5. TH 1. 2. 3. 4. 5. FR 1. 	Jack Liles - YSU Cory Cooperwood - WSU Matt Howard - Butler Darrin Williams - Loyola IREE-POINT PCT. Terry Evans - UWGB Josh Mayo - UIC Tony Meier - UWM Gordon Hayward - Butler James Eayrs - UWM EE THROW PCT. Vance Cooksey - YSU	.512 .500 .500 .492 3PT% .667 .540 .500 .440 .435 FT% 1.000				
e h	2. 3. 5. TH 1. 2. 3. 4. 5. FF 1. 2.	Jack Liles - YSU Cory Cooperwood - WSU Matt Howard - Butler Darrin Williams - Loyola IREE-POINT PCT. Terry Evans - UWGB Josh Mayo - UIC Tony Meier - UWM Gordon Hayward - Butler James Eayrs - UWM EE THROW PCT. Vance Cooksey - YSU Mike Schachtner - UWGB	.512 .500 .500 .492 3PT% .667 .540 .500 .440 .435 FT% 1.000 .971				
e h	 2. 3. 5. TH 1. 2. 3. 4. 5. FF 1. 2. 3. 	Jack Liles - YSU Cory Cooperwood - WSU Matt Howard - Butler Darrin Williams - Loyola IREE-POINT PCT. Terry Evans - UWGB Josh Mayo - UIC Tony Meier - UWM Gordon Hayward - Butler James Eayrs - UWM EE THROW PCT. Vance Cooksey - YSU Mike Schachtner - UWGB Josh Mayo - UIC	.512 .500 .500 .492 3PT% .667 .540 .500 .440 .435 FT% 1.000 .971 .897				
e h	 2. 3. 5. TH 1. 2. 3. 4. 5. FR 1. 2. 3. 4. 	Jack Liles - YSU Cory Cooperwood - WSU Matt Howard - Butler Darrin Williams - Loyola IREE-POINT PCT. Terry Evans - UWGB Josh Mayo - UIC Tony Meier - UWM Gordon Hayward - Butler James Eayrs - UWM EE THROW PCT. Vance Cooksey - YSU Mike Schachtner - UWGB Josh Mayo - UIC Troy Cotton - UWGB	.512 .500 .500 .492 3PT% .667 .540 .500 .440 .435 FT% 1.000 .971 .897 .895				
e h	 2. 3. 5. TH 1. 2. 3. 4. 5. FF 1. 2. 3. 	Jack Liles - YSU Cory Cooperwood - WSU Matt Howard - Butler Darrin Williams - Loyola IREE-POINT PCT. Terry Evans - UWGB Josh Mayo - UIC Tony Meier - UWM Gordon Hayward - Butler James Eayrs - UWM EE THROW PCT. Vance Cooksey - YSU Mike Schachtner - UWGB Josh Mayo - UIC	.512 .500 .500 .492 3PT% .667 .540 .500 .440 .435 FT% 1.000 .971 .897				


Tabbed Seventh: The Crusader men's basketball team has been picked to finish seventh in the Horizon League for the 2008-09 season, according to polling of the league's head coaches, sports information directors and media members. Cleveland State has been tabbed the preseason favorite with 40 of the possible 49 first-place votes. Wright State was picked second with UIC third and Green Bay fourth. 2007-08 league champion Butler was selected fifth, while Milwaukee was picked just ahead of the Crusaders in sixth. Loyola, Detroit and Youngstown State rounded out the polling.

Which Line Are We Using?: The men's college 3-point line has been moved back a foot this year, from the previous distance of 19'9" to the current distance of 20'9". Many courts, such as the ARC, now have multiple 3-point lines on the hardwood, as the women's 3-point distance remained the same, but the relevant line on the ARC court for the men's games is the more distant, light brown line.

HEAD COACH HOMER DREW

Dr. Homer Drew has built a championship legacy at Valpo and developed a program considered by many to be among the best at the NCAA Division I mid-major level. One of the longest-tenured head coaches in the country, the 2008-2009 season marks the sixth season in Drew's second stint at the helm of the Crusader program, and 20th season at Valpo overall. Last season, Drew guided the Crusaders through their transition into the Horizon League and led Valpo back to the postseason for the eighth time in 13 years.

Drew ranks seventh among active Division I head coaches in career victories with 595 wins; a number which places him 36^{th} all-time among coaches with at least 10 years of Division I coaching experience. Just five wins shy of 600 in his coaching career, Drew would become just the 33^{rd} Division I head coach to reach the milestone.



CRUSADER GAME NOTES IPFW at Valparaiso

December 10, 2008 - 8 p.m. CST

Men's Basketball Contact: Aaron Leavitt Aaron.Leavitt@valpo.edu 219.464.6953 (phone) * 219.464.5762 (fax) 1009 Union Street * Valparaiso, IN * 46383 www.valpoathletics.com

CRUSADER ALL-TIME LEADERS

	PUINIS							
	NAME	YEARS	POINTS					
1.	Bryce Drew	1994-98	2,142					
2.	Tracy Gipson	1989-93	1,785					
3.	Dan Oppland	2002-06	1,780					
4.	Lubos Barton	1998-02	1,675					
5.	Raitis Grafs	1999-03	1,621					
6.	Bruce Lindner	1967-70	1,539					
7.	Dick Jones	1965-68	1,520					
8.	Harry Bell	1984-88	1,508					
9.	David Redmon	1992-95	1,470					
10.	Jim Ford	1985-89	1,436					
11.	John Wolfenberg	1970-73	1,430					
	Jeff Simmons	1978-82	1,395					
13.	Mike Jones	1986-90	1,378					
14.	Milo Stovall	1998-02	1,345					
15.	Chuck Kriston	1960-63	1,287					
16.	Darryl Ashby	1974-78	1,247					
17.	Lance Barker	1991-95	1,196					
18.	Scott Anselm	1985-89	1,195					
19.	Vern Curtis	1964-67	1,190					
20.	Fran Clements	1959-62	1,086					
	Urule Igbavboa	2005-pres.	897					

REBOUNDS

	NAME	YEARS	BOARI					
1.	Chris Ensminger	1992-96	910					
2.	Raitis Grafs	1999-03	841					
3.	Dan Oppland	2002-06	782					
4.	Lubos Barton	1998-02	753					
5.	Joaquim Gomes	2000-04	704					
6.	John Wolfenberg	1970-73	702					
7.	Jeff Simmons	1978-82	681					
8.	Darryl Ashby	1974-78	662					
9.	Harry Bell	1984-88	647					
10.	Jim Ford	1985-89	641					
11.	Ken Rakow	1964-67	622					
12.	Wally Schultz	1970-73	584					
13.	Bill Jenkins	1994-98	574					
14.	Urule Igbavboa	2005-pres.	573					
15.	Zoran Viskovic	1996-99	551					
16.	Joel Oberman	1971-75	546					
	Jon Robisch	1961-64	546					
18.	Jim Stueve	1982-86	545					
19.	Donald Bielke	1951-53	521					
	Max Kipfer	1975-79	521					
	STEALS							

	NAME	YEARS	STEAL
1.	Lubos Barton	1998-02	190
2.	Bryce Drew	1994-98	186
3.	Ali Berdiel	2001-06	176
4.	Scott Anselm	1985-89	174
5.	Milo Stovall	1998-02	165
6.	John McIlvain	1980-84	157
7.	Jamie Sykes	1993-98	150
8.	Raitis Grafs	1999-03	142
9.	Tracy Gipson	1989-93	138
10.	Todd Smith	1985-89	121
	Jake Diebler	2005-pres.	101

Big Man With a Career High: Preseason Second Team All-Horizon League selection Urule Igbavboa was placed on the preseason All-Horizon League Second Team after his stellar junior campaign. The senior forward showed his proficiency at both ends of the floor last time out at Youngstown State, helping the Crusaders rally from a 14-point deficit with a career-high 27 point effort, also grabbing nine rebounds. Igbavboa hit nine of his 15 attempts from the floor and drained 9-of-11 free throws on the game. This year, the senior leads Valparaiso in both scoring (10.9 ppg) and rebounding (6.0 rpg).

The Un-Masked Man: Playing without his trademark mask this season, senior guard Jake Diebler has continued to play his trademark style of basketball in his final year. Diebler nearly put up a new career high Thursday at Youngstown State, matching his career best with four triples on his way to 15 points. The Upper Sandusky, Ohio native also recorded a team-best three steals, increasing his season total to 11 thefts, tied for the team lead.

Little Registers New Career Best: Sophomore guard Howard Little became the fifth different player to lead Valpo in scoring in its first six games and the seventh different Crusaders to reach double figures at Cleveland State last Tuesday. Little knocked down a career-high six field goals en route to a new career-best 14 points, 12 of which came in the second half. The sophomore is currently fourth on the team in scoring (8.0 ppg) and second in rebounding (5.4 rpg).

Rogers Produces Night After Night: Sophomore guard Michael Rogers has stepped into a regular starting role this year after starting each of the last nine games of the season as a freshman. The 6'5" Jamaican is currently second on the team in scoring, averaging 9.9 ppg, and has scored at least eight points in six of Valpo's seven games. He also has been a force on the boards, currently ranking third on the Crusaders with 5.1 rpg. In Thursday's win over YSU, Rogers scored eight points despite attempting just four shots from the field and grabbed seven rebounds in a season-high 33 minutes of action.

B-Mac Recovering: Valpo senior guard Brandon McPherson is the only Crusader not to see playing time yet this season as he continues to recuperate from offseason surgery. McPherson averaged double figures in scoring for the second straight year last season, putting up 10.1 points per game, and currently ranks ninth in Valpo history in 3-point percentage and 17th in assists.

CRUSADER ALL-TIME LEADERS ASSISTS

	NAME	YEARS	ASTS
1.	Bryce Drew	1994-98	626
2.	John McIlvain	1980-84	582
3.	Ali Berdiel	2001-06	507
4.	Jarryd Loyd	2004-08	405
5.	Todd Smith	1985-89	368
6.	Scott Anselm	1985-89	360
	Lubos Barton	1998-02	360
8.	Jamie Sykes	1993-98	359
9.	Rob Cavanaugh	1990-94	329
10.	Tracy Gipson	1989-93	316
11.	Milo Stovall	1998-02	295
12.	Jared Nuness	1997-02	290
13.	Tim Hostetler	1974-78	284
14.	Greg Tonagel	1998-04	280
15.	Ron Howard	2003-06	247
16.	Mike Jones	1986-90	217
17.	Brandon McPherson	n 2005-pres.	208
	Darryl Ashby	1974-78	201
19.	Randy Okrzesik	1980-82	200
	David Redmon	1992-95	197

FIELD GOAL PCT.

	NAME	YEAKS	FG%				
1.	Zoran Viskovic	1996-99	59.5%				
2.	Ivan Vujic	1998-00	56.3%				
3.	Raitis Grafs	1999-03	55.7%				
4.	Urule Igbavboa	2005-pres.	55.3%				
5.	Chris Ensminger	1992-96	52.3%				
6.	Morris Smith*	1979-81	52.2%				
7.	Dan Oppland	2002-06	51.7%				
8.	Jeff Simmons	1978-82	51.5%				
9.	Bill Jenkins	1994-98	50.4%				
10.	Anthony Allison	1994-96	50.1%				
Minimum 500 field goal attempts							

* - Failed to meet min. attempts requirement, but retains position when given minimum

THREE-POINT PCT.

	INFAINTE	ILANS	JII /0		
1.	Samuel Haanpää	2006-08	44.5%		
2.	Bryce Drew	1994-98	43.5%		
	Shawn Huff	2004-08	43.5%		
4.	Lance Barker	1991-95	42.8%		
5.	Seth Colclasure	2002-06	42.6%		
6.	Rob Cavanaugh	1990-94	42.3%		
7.	Casey Schmidt	1992-94	41.0%		
8.	Mike Jones	1986-90	40.9%		
9.	Brandon McPherson 2	2005-pres.	40.8%		
10.	Scott Anselm	1985-89	39.1%		
	11 150		1		

Minimum 150 career attempts



CRUSADER GAME NOTES IPFW at Valparaiso

December 10, 2008 - 8 p.m. CST Men's Basketball Contact: Aaron Leavitt

Aaron.Leavitt@valpo.edu 219.464.6953 (phone) * 219.464.5762 (fax) 1009 Union Street * Valparaiso, IN * 46383

www.valpoathletics.com

2009 OO INDIVIDUAL MILESTONES


TEAM COMPARISON

GAME-BY-GAME

			- I - I				-									
	VALPO	IPFW	17	OPPONENT MARIAN	DATE 11/15	SCORE 87-56	W/L W	FG-FGA 38-68	PCT .559	3FG-FGA 6-18	PCT .333	FT-FTA 5-9	PCT .556	REB 39	ASST 23	
Record	3-4	3-5	17	UCF	11/13	69-52	w	25-54	.463	6-17	.353	13-23	.565	48	12	
Points Scored	65.3	64.2	17	vs. San Diego vs. Iona	11/21 11/22	73-66 75-55	L L	22-54 17-59	.407 .288	6-24 5-16	.250 .313	16-27 16-22	.593 .727	30 28	6 8	
Points Allowed	64.9	66.2	17	vs. La Salle	11/22 11/24	75-33	L(ot)	24-53	.200	7-20	.313	15-22	.625	28 34	0 10	
First Half Pts.	26.7	28.9	17	at CSU * at YSU *	$\frac{12}{2}$	66-42 68-57	L W	15-48 23-51	.313 .451	5-19	.263	7-9 16-24	.778	28 38	8 15	
Second Half Pts	5. 36.9	33.9	17	at 150 °	12/4	66-37	vv	25-51	.431	6-16	.375	10-24	.667	30	15	
FG%	42.4%	42.4%	17													
Opp. FG%	39.3%	44.6%	17													
3-pt. %	31.5%	38.1%	17													
<i>Opp.</i> 3- <i>pt.</i> %	31.1%	32.5%	17													
Free Throw %	63.8%	75.0%	17													
Total Rebounds	35.0	31.6	17													
Offensive Rebs.	10.9	8.6	17													
Reb. Margin	- 2.6	- 2.2	17													
Assists	11.7	11.0	17													
Turnovers	16.9	12.5														
TO Forced	17.7	11.5														
Steals	8.9	3.9														
Blocks	1.1	3.3														
Fouls	22.6	19.9														
Home Attendance	3,080	3,189	17													

DOTONIDO DODO OO TEAM MIL

2008-09 TEAM M	ILESTONES		UAL MILESTONES
Most points	87, Marian	Most points, game	27, Igbavboa, at Youngstown St.
Fewest points	42, at Cleveland State	Most points, half	17, Rogers, Marian
Most points allowed	75, twice	Highest FG percentage	.800, Fumey, UCF
Fewest points allowed	52, UCF	Highest 3-pt. percentage	.833, Haskins, vs. La Salle
Highest FG percentage	.559, Marian	Highest free throw percentage	e 1.000, four times
Lowest FG percentage	.288, vs. Iona	Most rebounds	14, twice
Highest opponent FG percentage	.489, vs. Iona	Most assists	5, Diebler, UCF
Lowest opponent FG percentage	.304, UCF	Most turnovers	6, twice
Most three-pointers made	7, vs. La Salle	Most steals	3, eight times
Most three-pointers attempted	24, vs. San Diego	Most blocks	2, Haskins, at Cleveland St.
Most three-point makes allowed	10, at Youngstown St.	Most minutes played	36, three times
Fewest three-point makes allowed	2, vs. San Diego		ODD WIIFN
Most free throws made	16, three times	VALPO'S REC	
Most free throws attempted	27, vs. San Diego	Shooting better th	
Most free throw makes allowed	30, vs. La Salle	Shooting worse th	
Fewest free throw makes allowed	9, Marian	Leading at halftim	ne 2-0 ne 1-4
Most rebounds	48, UCF	Trailing at halftim Outrebounding o	1-4
Most offensive rebounds	14, twice	Outrebounded by	
Fewest rebounds	28, twice	Scoring 75+ points	
Most rebounds allowed	50, vs. San Diego	Scoring 70-74 point	nts 0-1
Fewest rebounds allowed	30, twice	Scoring 60-69 point	
Most assists	23, Marian	Scoring less than 6	
Fewest assists	6, vs. San Diego	Committing more	
Most turnovers	22, at Cleveland State	Committing fewer	
Fewest turnovers	12, vs. Iona	Game decided by	
Most turnovers forced	23, Marian	Game decided by	
Fewest opponent turnovers	14, twice	Game decided by	
Most fouls	30, twice.	Game decided by	
Fewest fouls	15, Marian	Making more three	es than opp.1-2



URULE IGBAVBOA

Season Highs

Points 27, at Youngstown St. (12/4/08) 14, UCF (11/18/08) Rebounds Assists 2, twice (M.R. 12/4/08) 1, twice (M.R. 12/4/08) Steals Blocks 1, twice (M.R. 12/2/08) FG Made 9, at Youngstown St. (12/4/08) 3Pt Made None FT Made 9, twice (M.R. 12/4/08)

2 **BENJAMIN FUMEY**

Season Highs

Points 17, vs. La Salle (11/24/08) **Rebounds** 7, twice (M.R. 11/24/08) Assists 1, vs. San Diego (11/21/08) Steals 3, Marian (11/15/08) Blocks None FG Made 7, vs. La Salle (11/24/08) 1, UCF (11/18/08) 3Pt Made FT Made 3, vs. La Salle (11/24/08)

5 **CAMERON WITT**

Season Highs

Points 16, Marian (11/15/08) Rebounds 3, Marian (11/15/08) Assists 1, twice (M.R. 12/2/08) Steals None Blocks 1, vs. Iona (11/22/08) 8, Marian (11/15/08) FG Made 1, twice (M.R. 12/2/08) 3Pt Made 1, vs. Iona (11/22/08) FT Made

NICK SHELTON

FT Made

TT' 1

Se	eason Highs	Career Highs						
Points	None	Points	None					
Rebounds	1, vs. Iona (11/22/08)	Rebounds	1, vs. Iona (11/22/08)					
Assists	None	Assists	None					
Steals	None	Steals	None					
Blocks	None	Blocks	None					
FG Made	None	FG Made	None					
3Pt Made	None	3Pt Made	None					

None

Points

Assists

Steals

Blocks

FG Made

3Pt Made

FT Made

FT Made

Assists

Steals

Blocks

Rebounds

14 HOWARD LITTLE

Season Highs

Points 14, at Cleveland St. (12/2/08) **Rebounds** 14, vs. Iona (11/22/08) 4, Marian (11/15/08) Assists 3, twice (M.R. 12/2/08) Steals Blocks None FG Made 6, at Cleveland St. (12/2/08) 3Pt Made 2, at Cleveland St. (12/2/08) FT Made 4, vs. La Salle (11/24/08)

22 LOGAN JONES

Season Highs

Points 8, vs. San Diego (11/21/08) Rebounds 8, Marian (11/15/08) 4, Marian (11/15/08) Assists 3, twice (M.R. 12/4/08) Steals Blocks None FG Made 3, vs. San Diego (11/21/08) 1, vs. Iona (11/22/08) 3Pt Made FT Made 2, twice (M.R. 11/22/08)

Sr. F 6-8 230 lbs.

Career Highs

Points 27, at Youngstown St. (12/4/08) **Rebounds** 15, twice (M.R. 2/7/08) Assists 10, at Chicago St. (2/5/07) 3, Ball State (12/1/07) Steals Blocks 4, Calumet (11/11/06) FG Made 9, at Youngstown St. (12/4/08) **3Pt Made** 2, at Houston (3/24/08) FT Made 12, Green Bay (3/4/08)

So. F 6-8 235 lbs. **Career Highs Points** 17, vs. La Salle (11/24/08) **Rebounds** 7, twice (M.R. 11/24/08) Assists 1, vs. San Diego (11/21/08)

Steals 3, Marian (11/15/08) Blocks Noné FG Made 7, vs. La Salle (11/24/08) 1, UCF (11/18/08) 3Pt Made FT Made 3, vs. La Salle (11/24/08)

Career Highs

Fr. F 6-9 205 lbs.

16, Marian (11/15/08)

1, twice (M.R. 12/2/08)

1, vs. Iona (11/22/08)

8, Marian (11/15/08)

1, vs. Iona (11/22/08)

1, twice (M.R. 12/2/08)

Fr. G 5-11 145 lbs.

So. G 6-3 210 lbs.

Career Highs

Points 14, at Cleveland St. (12/2/08)

Rebounds 14, vs. Iona (11/22/08)

FG Made 6, at Cleveland St. (12/2/08)

3Pt Made 2, twice (M.R. 12/2/08)

FT Made 4, twice (M.R. 11/24/08)

3, Marian (11/15/08)

None

None

CRUSADER GAME NOTES

IPFW at Valparaiso

December 10, 2008 - 8 p.m. CST

Men's Basketball Contact: Aaron Leavitt Aaron.Leavitt@valpo.edu 219.464.6953 (phone) * 219.464.5762 (fax) 1009 Union Street * Valparaiso, IN * 46383 www.valpoathletics.com

1 MICHAEL ROGERS

Season Highs Points 23, Marian (11/15/08) 11, UCF (11/18/08) Rebounds Assists 3, twice (M.R. 12/4/08) Steals 2, Marian (11/15/08) Blocks None 11, Marian (11/15/08) FG Made 2, UCF (11/18/08) 3Pt Made FT Made 2, three times (M.R. 12/4/08)

Career Highs										
Points	23, Marian (11/15/08)									
Rebounds	12, Wright St. (3/1/08)									
Assists 3, 1	three times $(M.R. 12/4/08)$									
Steals	2, twice (M.R. 11/15/08)									
Blocks	2, Wright St. (3/1/08)									
FG Made	11, Marian (11/15/08)									
3Pt Made	5, Wright St. (3/1/08)									
FT Made	3, Miami (2/23/08)									

Fr. G 6-4 180 lbs.

So. G 6-5 215 lbs.

3 **DE'ANDRE HASKINS**

Season Highs

20, vs. La Salle (11/24/08) Points Rebounds 7, at Cleveland St. (12/2/08) Assists 4, Marian (11/15/08) Steals 2, Marian (11/15/08) **Blocks** 2, at Cleveland St. (12/2/08)FG Made 6, twice (M.R. 11/24/08) 3Pt Made 5, vs. La Salle (11/24/08) FT Made 5, vs. Iona (11/22/08)

Career Highs
Points 20, vs. La Salle (11/24/08)
Rebounds 7, at Cleveland St. (12/2/08)
Assists 4, Marian (11/15/08)
Steals 2, Marian (11/15/08)
Blocks 2, at Cleveland St. (12/2/08)
FG Made 6, twice (M.R. 11/24/08)
3Pt Made 5, vs. La Salle (11/24/08)
FT Made 5, vs. Iona (11/22/08)

10 BRANDON MCPHERSON Sr. G 6-2 210 lbs.

an an ILinh

Fr. G 6-2 170 lbs.

Season Highs	Career Highs								
Points	None	Points 24, twice (M.R. 12/23/06)							
Rebounds	None	Rebounds 6, twice (M.R. 2/1/07)							
Assists	None	Assists 9, Marquette (11/27/06)							
Steals	None	Steals 3, twice (M.R. 12/22/07)							
Blocks	None	Blocks 1, ten times (M.R. 3/8/08)							
FG Made	None	FG Made 8, at Evansville (12/5/06)							
3Pt Made	None	3Pt Made 5, twice (M.R. 2/7/08)							
FT Made	None	FT Made 8, twice (M.R. 12/23/06)							

ANDREW FERRY

S	eason Highs	Career Highs						
Points	2, Marian (11/15/08)	Points	2, Marian (11/15/08)					
Rebounds	None	Rebounds	None					
Assists	1, twice (M.R. 12/2/08)	Assists	1, twice (M.R. 12/2/08)					
Steals	None	Steals	None					
Blocks	None	Blocks	None					
FG Made	1, Marian (11/15/08)	FG Made	1, Marian (11/15/08)					
3Pt Made	None	3Pt Made	None					
FT Made	1, vs. Iona (11/22/08)	FT Made	1, vs. Iona (11/22/08)					

15 ERIK BUGGS

Season Highs

Points 16, vs. San Diego (11/21/08) **Rebounds** 5, vs. San Diego (11/21/08) 4, twice (M.R. 11/18/08) Assists 3, UCF (11/18/08) Steals Blocks 1, vs. La Salle (11/24/08) FG Made 6, twice (M.R. 11/21/08) 3Pt Made 3, vs. San Diego (11/21/08) FT Made 4, UCF (11/18/08)

<u>33 jake diebler</u>

Season Highs

Points 15, at Youngstown St. (12/4/08) **Rebounds** 6, vs. San Diego (11/21/08) 5, UCF (11/18/08) Assists 3, twice (M.R. 12/4/08) Steals Blocks None FG Made 4, at Youngstown St. (12/4/08) 3Pt Made 4, at Youngstown St. (12/4/08) FT Made 4, vs. La Salle (11/24/08)

Rebounds 5, vs. San Diego (11/21/08) 4, twice (M.R. 11/18/08)

Fr. G 6-0 150 lbs.

Assists 3, UCF (11/18/08) Steals Blocks 1, vs. La Salle (11/24/08) FG Made 6, twice (M.R. 11/21/08) 3Pt Made 3, vs. San Diego (11/21/08) FT Made 4, UCF (11/18/08)

Career Highs

Points 16, vs. San Diego (11/21/08)

Sr. G 6-3 180 lbs.

Career Highs

16, at Centenary (1/4/07) ls 7, twice (M.R. 2/5/08) Points Rebounds 6, twice (M.R. 3/8/08) Assists Steals 4, four times (M.R. 12/22/07) Blocks 2, vs. UMES (11/23/07) FG Made 5, three times (M.R. 3/4/08) 3Pt Made 4, four times (M.R. 12/4/08) FT Made 6, three times (M.R. 12/6/07)

Fr. G 6-2 170 lbs.

4, Marian (11/15/08)

3, twice (M.R. 12/2/08)

1, twice (M.R. 2/23/08)

Career Highs

Points 8, vs. San Diego (11/21/08) Rebounds 8, Marian (11/15/08) 4, Marian (11/15/08) Assists 3, twice (M.R. 12/4/08) Steals Blocks None FG Made 3, vs. San Diego (11/21/08) 1, vs. Iona (11/22/08) 3Pt Made FT Made 2, twice (M.R. 11/22/08)

2008-2009 Valparaiso Basketball Valparaiso Combined Team Statistics (as of Dec 05, 2008) All games

RECORD:	OVERALL	HOME	AWAY	NEUTRAL
ALL GAMES	3-4	2-0	1-1	0-3
CONFERENCE	1-1	0-0	1-1	0-0
NON-CONFERENCE	2-3	2-0	0-0	0-3

					Tota	Ι.	3-Poir	nt	F-Thro	w .		Rebo	unds									
##	Player	gp-gs	min	avg	fg-fga	pct	3fg-fga	pct	ft-fta	pct	off	def	tot	avg	pf	dq	а	to	blk	stl	pts	avg
00	IGBAVBOA, Urule	7-7	166	23.7	24-51	.471	0-8	.000	28-37	.757	10	32	42	6.0	16	1	6	12	2	2	76	10.9
01	ROGERS, Michael	7-7	205	29.3	28-60	.467	6-22	.273	7-10	.700	13	23	36	5.1	18	0	7	11	0	7	69	9.9
03	HASKINS, De'Andre	7-3	160	22.9	19-52	.365	10-29	.345	12-18	.667	4	29	33	4.7	20	1	10	20	4	4	60	8.6
14	LITTLE, Howard	7-4	187	26.7	19-45	.422	6-12	.500	12-20	.600	17	21	38	5.4	20	1	9	10	0	10	56	8.0
15	BUGGS, Erik	7-7	185	26.4	20-50	.400	5-13	.385	7-17	.412	6	12	18	2.6	23	2	17	28	1	10	52	7.4
33	DIEBLER, Jake	7-7	218	31.1	13-38	.342	10-29	.345	10-12	.833	6	12	18	2.6	22	2	15	10	0	11	46	6.6
02	FUMEY, Benjamin	7-0	134	19.1	20-40	.500	1-6	.167	5-10	.500	9	16	25	3.6	17	0	1	14	0	7	46	6.6
05	WITT, Cameron	7-0	64	9.1	13-23	.565	2-5	.400	1-3	.333	1	4	5	0.7	5	0	2	2	1	0	29	4.1
22	JONES, Logan	7-0	85	12.1	7-24	.292	1-6	.167	5-9	.556	1	11	12	1.7	15	1	13	8	0	11	20	2.9
12	FERRY, Andrew	5-0	13	2.6	1-3	.333	0-0	.000	1-2	.500	0	0	0	0.0	0	0	2	1	0	0	3	0.6
11	SHELTON, Nick	2-0	8	4.0	0-1	.000	0-0	.000	0-0	.000	0	1	1	0.5	0	0	0	1	0	0	0	0.0
	Total	7	1425		164-387	.424	41-130	.315	88-138	.638	76	169	245	35.0	158	8	82	118	8	62	457	65.3
	Opponents	7	1425		145-369	.393	42-135	.311	122-188	.649	87	176	263	37.6	136	-	95	124	27	56	454	64.9

TEAM STATISTICS			VALPO	OPP
SCORING			45	7 454
Points per game			65.	3 64.9
Scoring margin			+0.	4 -
FIELD GOALS-ATT			164-38	7 145-369
Field goal pct			.42	4.393
3 POINT FG-ATT			41-13	0 42-135
3-point FG pct			.31	5.311
3-pt FG made per game	Э		5.	9 6.0
FREE THROWS-ATT			88-13	8 122-188
Free throw pct			.63	8.649
F-Throws made per ga	me		12.	6 17.4
REBOUNDS			24	5 263
Rebounds per game			35.	0 37.6
Rebounding margin			-2.	6 -
ASSISTS			8	2 95
Assists per game			11.	7 13.6
TURNOVERS			11	8 124
Turnovers per game			16.	9 17.7
Turnover margin			+0.	9 -
Assist/turnover ratio			0.	7 0.8
STEALS			6	
Steals per game			8.	9 8.0
BLOCKS				8 27
Blocks per game			1.	
ATTENDANCE			616	0 8438
Home games-Avg/Gam	ie		2-308	0 2-787
Neutral site-Avg/Game				- 3-2288
Score by Periods	1st	2nd	ОТ	Totals
Valparaiso	187	258	12	457
Opponents	210	227	17	454

	Date	Opponent		Score	Att.
	11/15/08	MARIAN	W	56-87	3396
	11/18/08	UCF	W	52-69	2764
!	11/21/08	vs San Diego	L	73-66	3095
!	11/22/08	vs lona	L	55-75	2257
!	11/24/08	vs LaSalle	Lot	75-70	1512
*	12/2/08	at Cleveland State	L	42-66	1574
*	12/4/08	at Youngstown State	W	68-57	0

! - U.S. Virgin Islands Paradise Jam (St. Thomas, U.S.V.I.) * - Horizon League game

Official Basketball Box Score -- Game Totals -- Final Statistics Valparaiso vs Youngstown State 12/4/08 7:05 p.m. at Youngstown, Ohio (Beeghly Center)

Valparaiso 68 • 3-4, 1-1 HL

			Total	3-Ptr		Re	ooun	ds							
##	Player		FG-FGA	FG-FGA	FT-FTA	Off	Def	Tot	PF	TP	Α	ТО	Blk	Stl	Min
00	IGBAVBOA, Urule	f	9-15	0-1	9-11	3	6	9	1	27	2	1	0	1	35
01	ROGERS, Michael	g	3-4	0-0	2-2	2	5	7	4	8	3	2	0	0	33
14	LITTLE, Howard	g	1-2	1-1	0-0	3	3	6	4	3	3	2	0	0	23
15	BUGGS, Erik	g	2-9	0-1	1-4	3	1	4	3	5	2	4	0	2	34
33	DIEBLER, Jake	g	4-9	4-7	3-5	2	1	3	3	15	2	4	0	3	36
02	FUMEY, Benjamin		0-1	0-0	1-2	0	0	0	1	1	0	1	0	0	8
03	HASKINS, De'Andre		2-7	1-5	0-0	0	4	4	1	5	0	3	0	0	15
05	WITT, Cameron		0-1	0-0	0-0	0	0	0	0	0	0	0	0	0	4
12	FERRY, Andrew		0-0	0-0	0-0	0	0	0	0	0	0	0	0	0	0+
22	JONES, Logan		2-3	0-1	0-0	0	3	3	2	4	3	3	0	3	12
	Team					1	1	2							
	Totals		23-51	6-16	16-24	14	24	38	19	68	15	20	0	9	200
3	FG % 1st Half: 12-27	2r	nd half: 2	-24 45.8 2-7 28.6 2-16 75.0	5% Gar	ne:	23-51 6-16 16-24	3	5.1% 7.5% 6.7%						Deadball Rebounds 4

Youngstown State 57 • 1-5, 0-1 HL

			Total	3-Ptr		Rel	ooun	ds							
##	Player		FG-FGA	FG-FGA	FT-FTA	Off	Def	Tot	PF	TP	Α	то	Blk	Stl	Min
25	MARTIN, Sirlester	f	3-11	0-1	5-8	6	5	11	2	11	1	2	0	0	31
50	LILES, Jack	f	0-2	0-0	0-2	1	2	3	4	0	1	3	0	0	12
01	MAYS, DeAndre	g	4-9	2-4	0-2	0	3	3	3	10	3	4	2	2	31
14	BRIGHT, Kelvin	g	4-9	3-5	2-2	1	1	2	4	13	1	2	0	0	24
44	SULSKIS, Vytas	g	0-5	0-3	2-4	2	0	2	4	2	3	1	0	2	20
04	COOKSEY, Vance		1-4	1-3	2-2	0	1	1	1	5	1	3	0	0	13
20	WARD, Ashen		2-5	2-5	0-0	0	0	0	2	6	1	1	0	3	27
23	NIEMI, Mikko		0-0	0-0	0-0	0	0	0	0	0	0	2	0	0	3
32	PARKS, Tom		2-4	2-4	0-0	0	1	1	1	6	1	1	0	1	14
33	BOUDLER, Dan		2-3	0-0	0-0	1	2	3	2	4	0	2	1	2	25
	Team					1	3	4							
	Totals		18-52	10-25	11-20	12	18	30	23	57	12	21	3	10	200
3	FG % 1st Half: 8-13 6	61.5% 2	nd half: 2	-26 26.9 -12 16.7 -12 50.0	7% Gar	me: ´	18-52 10-25 11-20	4(4.6% 0.0% 5.0%						Deadball Lebounds 7

Officials: Brian Dorsey, DJ Carstensen, Terry Wymer Technical fouls: Valparaiso-None. Youngstown State-None. Attendance:

Score by periods	1st	2nd	Total
Valparaiso	32	36	68
Youngstown State	35	22	57

Last FG - VALPO 2nd-01:59, YSU 2nd-00:10. Largest lead - VALPO by 17 2nd-01:02, YSU by 14 1st-05:00.

	In	Off	2nd	Fast	
Points	Paint	T/O	Chance	Break	Bench
VALPO	32	24	15	8	10
YSU	10	17	7	0	21

Score tied - 3 times. Lead changed - 6 times.