

CRUSADER GAME NOTES Loyola at Valparaiso

Feb. 13, 2009 - 7:05 p.m.

Men's Basketball Contact: Aaron Leavitt Aaron.Leavitt@valpo.edu 219.464.6953 (phone) * 219.464.5762 (fax) 1009 Union Street * Valparaiso, IN * 46383 www.valpoathletics.com

2008-2009 CRUSADER SCHEDULE

DATE	OPPONENT	TIME	RESULT
Nov. 8	Elmhurst !	7:30 p.m.	W 85-63
Nov. 15	Marian	7:30 p.m.	W 87-56
Nov. 18	Central Florida	7:05 p.m.	W 69-52
Nov. 21	vs. San Diego #	2:30 p.m.	L 73-66
Nov. 22	vs. Iona #	7:30 p.m.	L 75-55
Nov. 24	vs. La Salle #	noon	L 75-70 (ot)
Dec. 2	at Cleveland State *	6 p.m.	L 66-42
Dec. 4	at Youngstown State *	6:05 p.m.	W 68-57
Dec. 10	IPFW	8 p.m.	L 63-46
Dec. 13	at Miami (Ohio)	3 p.m.	L 62-50
Dec. 20	vs. #1/1 North Carolina \$	1 p.m.	L 85-63
Dec. 22	at Central Florida	6 p.m.	L 85-60
Dec. 28	at #10/15 Purdue	3 p.m.	L 59-45
Dec. 30	North Park	7:05 p.m.	W 78-47
Jan. 3	#25/RV Butler *	7:05 p.m.	L 75-62
Jan. 5	at Milwaukee *	7 p.m.	L 61-47
Jan. 8	Detroit *	7:05 p.m.	W 64-41
Jan. 10	Wright State *	7:05 p.m.	L 64-48
Jan. 15	at UIC *	7 p.m.	L 77-52
Jan. 17	at Loyola *	3 p.m.	L 71-56
Jan. 22	Milwaukee *	7:05 p.m.	W 63-51
Jan. 24	Green Bay *	7:05 p.m.	L 83-76
Jan. 30	at #13/13 Butler *	6 p.m.	L 59-51
Feb. 5	at Wright State *	6 p.m.	L 68-58
Feb. 7	at Detroit *	3 p.m.	L 56-55
Feb. 13	Loyola *	7:05 p.m.	
Feb. 15	UIC *	3 p.m.	
Feb. 18	at Green Bay *	7 p.m.	
Feb. 21	Akron	7:05 p.m.	
Feb. 26	Cleveland State *	7:30 p.m.	
Feb. 28	Youngstown State *	7:05 p.m.	
Mar. 3, 6, 7, 10) at HL Championships	TBA	
	All times Centra		
Home games in bold and played at Athletics-Recreation Center.			
! – indicates Exhibition game # - at U.S. Virgin Islands Paradise Jam (St. Thomas, U.S. Virgin Islands)			
# - at U.S. Virg			virgin Islands)
\$ - at United Center (Chicago, Ill.)			

* - indicates Horizon League game

2008-2009 CRUSADER ROSTER

# N	lame	Pos.	Ht.	Wt.	Yr.	Hometown/High School [Prev. School]				
00 U	Irule Igbavboa	F	6'8"	230	Sr.	Oakdale, Minn./Tartan	Ι,			
1 M	lichael Rogers	G	6′5"	215	So.	Kingston, Jamaica/Redemption [N.Y.] Christian				
2 B	enjamin Fumey	F	6'8"	235	So.	Bremen, Germany/Freie Hansestadt	Ľ			
3 D	e'Andre Haskins	s G	6'4''	180	Fr.	Long Beach, Calif./La Lumiere [Ind.] School				
4 C	ory Johnson	F	6'7"	225	Jr.*	Duluth, Minn./Duluth East (Iowa State)				
5 C	ameron Witt	F	6'9″	205	Fr.	Launceston, Tasmania, Australia/Launceston				
10 B	randon McPherson	n G	6'2"	210	Sr.	Indianapolis, Ind./Lawrence North				
11 N	lick Shelton	G	5′11″	145	Fr.	Frankenmuth, Mich./Frankenmuth				
12 A	ndrew Ferry	G	6'2"	170	Fr.	Milwaukee, Wis./Milwaukee Lutheran				
14 H	loward Little	G	6'3″	210	So.	Chicago, Ill./Stoneridge [Calif.] School				
15 Ei	rik Buggs	G	6'0"	150	Fr.	Memphis, Tenn./Mitchell				
22 L	ogan Jones	G	6'2"	170	Fr.	Madison, Ind./Madison				
33 Ja	ake Diebler	G	6'3"	180	Sr.	UpperSandusky, Ohio/UpperSandusky				
Head						eason (599-393 overall; 330-271 at Valpo)				
	Associate Head Coach: Bryce Drew (Valparaiso '98) - 4 th season									
	Assistant Coaches: Luke Gore (Bethel [Tenn.] '01) - 7 th season;									
	Chris Sparks (Valparaiso '00) - 2 nd season									
Dir	Director of Basketball Operations: Pawel Mrozik (Polish Open '06) - 1st season									
	* - must s	sit out	season	due t	o NC	* - must sit out season due to NCAA transfer guidelines				

The Matchup: Valparaiso returns home to the ARC for the first time in three weeks Friday night when the Crusaders host Loyola. The game kicks off a stretch in which the Crusaders will play five of their last six regular season games at home.

Series History: The Ramblers hold a significant 32-7 edge in the all-time series, including winning all three games since the Crusaders joined the Horizon League. Most recently, Loyola earned a 71-56 win in Chicago on Jan. 17 of this year. Valpo, which was playing with just six scholarship players in that matchup, fought back from a 13-point deficit to within five points with under six minutes remaining, but that was as close as the Crusaders would get. Michael Rogers led the Crusaders with 16 points to pace three Crusaders in double figures. Howard Little connected on 5-of-7 attempts from the floor for 12 points, while Cameron Witt scored ten points for the second straight contest.


Last Time Out: Detroit's Woody Payne split a pair of free throws with 2.3 seconds to play Saturday afternoon in Detroit, Mich., accounting for the final margin as Valparaiso fell to the Titans, 56-55. Valpo led for the first time in the second half with just five minutes to play and was ahead 55-54 with 39 seconds left after Howard Little hit two free throws. But the Titans split a pair of free throws on their next trip, and following a Valpo turnover, Payne got to the line for the winning marker. Michael Rogers led the Crusaders with 12 points, reaching double figures for the first time in the last five games, while Little scored 11, his sixth time hitting double figures in the last seven outings.

Following the Crusaders: Today's game can be heard live on the Valpo Sports Radio Network, a three-station entity carrying Crusader athletics all over Northwest Indiana. Originiating from WVUR, 95.1 FM in Valparaiso, the VSRN also includes WEFM, 95.9 FM, Michigan City; and WAKE, 1500 AM, Valparaiso. Veteran broadcaster Todd Ickow returns for his 18th season on playby-play for the Crusaders, while WVUR's David Schroeder will handle the color commentary. Lakeshore Public Television will also be broadcasting the game live throughout Chicagoland with Dick Harlan and Joe Arredondo providing the call. The broadcast is also available nationwide on ESPN Full Court and online at ESPN360.com. Live audio will also be available online at www.valpoathletics.com, which will also have links for live stats and video through the Horizon League Network.

SPORTS MEDIA RELATIONS

Requests to cover home games should be made through Aaron Leavitt, Assistant Director of Sports Media Relations, by contacting (219) 464-6953. Seating is available courtside at the ARC for working media. Media guides, game notes and statistics from both schools will be available to working media.

During the week, all player and coach interview requests should be directed to Aaron Leavitt. Media planning to attend practice should call ahead to Leavitt to confirm practice time. Game-day interviews prior to the match are not permitted. Coach Drew and requested players, as well as requested visiting personnel, will be available following the game.



CRUSADER GAME NOTES Loyola at Valparaiso

Feb. 13, 2009 - 7:05 p.m.

Men's Basketball Contact: Aaron Leavitt Aaron.Leavitt@valpo.edu 219.464.6953 (phone) * 219.464.5762 (fax) 1009 Union Street * Valparaiso, IN * 46383 www.valpoathletics.com

HORIZON LEAGUE STANDINGS (as of Feb. 11)

TEAM	HL	OVR
#15/15 Butler	12-1	21-2
Green Bay	11-2	19-6
Milwaukee	9-4	14-9
Wright State	9-5	15-10
Cleveland State	8-5	17-8
Youngstown State	5-8	8-15
Loyola	4-10	12-14
UIC	4-10	11-13
Valparaiso	3-10	6-18
Detroit	2-12	7-17

SCHEDULE

Friday, February 13 *UIC at Butler, 6 p.m. *Loyola at Valparaiso, 7:05 p.m.

Saturday, February 14 *Detroit at Wright State, 6 p.m. *Milwaukee at Youngstown State, 6 p.m. *Green Bay at Cleveland State, 6:30 p.m.

> Sunday, February 15 *Loyola at Butler, 1 p.m. *UIC at Valparaiso, 3 p.m.

Wednesday, February 18 *Youngstown State at Cleveland State, 6 p.m. *Butler at Milwaukee, 7 p.m. *Valparaiso at Green Bay, 7 p.m. *Wright State at UIC, 7 p.m. *Detroit at Loyola, 8 p.m.

 Facing a Tough Slate: The Crusaders have taken on one of the toughest schedules in the country as measured by a pair of rating systems. The Sagarin ratings, as published in USA Today, rank Valpo's schedule as the nation's 21st-toughest to date. Ken Pomeroy's ratings, as published at kenpom.com, come to a similar conclusion, ranking the Crusader slate 26th to date, including 11 games against teams ranked in the top-100. Pomeroy also rates the defenses that Valpo has faced cumulatively as the fifth-toughest nationally.
 HORIZON LEAGUE

 Scoring
 PPG

 1. Josh Mayo - UIC
 16.4

 2. J'Nathan Bullock - CSU
 15.3

 3. Tone Boyle - UWM
 14.9

 4. J.R. Blount - Loyola
 14.2

Back to the Dramatics: Three of Valpo's last four league games (Green Bay, Butler, Detroit) have been decided by single digits, a rare sight this year for Crusader fans. Prior to the Green Bay contest, this year's Valpo team had only had two games decided by nine points or fewer, and both such affairs (San Diego, La Salle) occurred within a four-day span in the Virgin Islands. This lack of close contests comes off the heels of last season, when 21 of the Crusaders' 36 matchups were decided by single digits.

Looking for Home Cooking: The Crusaders return to the ARC for the first time in three weeks today, a place where they hold a 5-4 record this year to date. Valpo has five home games left, including tonight's game, and with three wins will finish above .500 at home for the 16th consecutive season.

Friday Night Lights: Friday night basketball at the ARC has been a rarity, as none of this year's players have played a home game on Friday during their careers. The last Friday men's game at the ARC occurred on Dec. 12, 2003, coincidentally also against Loyola.

Akron the Foe: Akron will be the opponent on Saturday 21st at the ARC in a matchup derived from the ESPNU BracketBusters pool. The Crusaders have earned wins in each of their previous two home games in the event, defeating Niagara and Miami (Ohio).

Drew Nears Milestone: Crusader head coach Homer Drew i now just one win shy of 600 for his career after Valpo's victor over Milwaukee Jan. 22. Drew would become just the 33rd Divi sion I head coach to reach the 600-win milestone.

National Audience Watches Valpo: After appearing on national television seven times during the 2007-08 campaign, Valparaiso has made three national TV appearances this year. Valpo was featured in a showdown with top-ranked North Carolina on ESPNU on Dec. 20. The Crusaders' contest at Purdue Dec. 28 was broadcast on the Big Ten Network, while their game last Friday evening at Butler was shown live on ESPNU as well.

Postseason Trips: Valparaiso's trip to the inaugural College Basketball Invitational last season was its first postseason berth since the 2003-2004 campaign and extended an impressive streak. 16 consecutive classes of Crusader basketball players have experienced at least one postseason tournament.

po's	STATISTICS	
rat- king ams alpo	SCORING 1. Josh Mayo - UIC 2. J'Nathan Bullock - CSU 3. Tone Boyle - UWM 4. J.R. Blount - Loyola 5. Gordon Hayward - Butler	PPG 16.4 15.3 14.9 14.2 13.6
mes gits, Bay ded , La This	REBOUNDING 1. Scott VanderMeer - UIC2. SirLester Martin - YSU3. J'Nathan Bullock - CSU4. Matt Howard - Butler5. Gordon Hayward - Butler	<u>RPG</u> 9.2 7.4 6.9 6.8 6.3
n 21 ts. ARC Id a	ASSISTS 1. Cedric Jackson - CSU 2. Spencer Stewart - UIC 3. Rahmon Fletcher - UWGB 4. Shelvin Mack - Butler 5. Three tied at	APG 5.4 4.5 4.0 3.7 3.5
left, ove een ame	FIELD GOAL PCT.1. Matt Howard - Butler2. Cory Cooperwood - WSU3. Rahmon Fletcher - UWGB4. Gordon Hayward - Butler5. Willie Veasley - Butler	<u>FG%</u> .509 .506 .488 .487 .479
the rola. at at sters rious	 THREE-POINT PCT. 1. Gordon Hayward - Butler 2. Troy Cotton - UWGB 3. Howard Little - Valpo 4. Todd Brown - WSU 5. Zach Hahn - Butler 	3PT% .468 .424 .418 .407 .393
hio). w is tory Divi-	FREE THROW PCT.1. Mike Schachtner - UWGB2. Josh Mayo - UIC3. Gordon Hayward - Butler4. Shelvin Mack - Butler5. Tone Boyle - UWM	FT% .895 .878 .802 .797 .777

HEAD COACH HOMER DREW

Dr. Homer Drew has built a championship legacy at Valpo and developed a program considered by many to be among the best at the NCAA Division I mid-major level. One of the longest-tenured head coaches in the country, the 2008-2009 season marks the sixth season in Drew's second stint at the helm of the Crusader program, and 20th season at Valpo overall. Last season, Drew guided the Crusaders through their transition into the Horizon League and led Valpo back to the postseason for the eighth time in 13 years.

Drew ranks seventh among active Division I head coaches in career victories with 599 wins; a number which places him 36^{th} all-time among coaches with at least 10 years of Division I coaching experience. Just two wins shy of 600 in his coaching career, Drew would become just the 33^{rd} Division I head coach to reach the milestone.



CRUSADER GAME NOTES Loyola at Valparaiso Feb. 13, 2009 - 7:05 p.m.

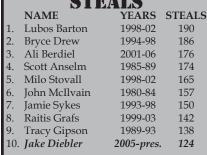
Men's Basketball Contact: Aaron Leavitt Aaron.Leavitt@valpo.edu 219.464.6953 (phone) * 219.464.5762 (fax) 1009 Union Street * Valparaiso, IN * 46383 www.valpoathletics.com

CRUSADER ALL-TIME LEADERS

	PUINIS			
	NAME	YEARS	POINTS	
1.	Bryce Drew	1994-98	2,142	
2.	Tracy Gipson	1989-93	1,785	
3.	Dan Oppland	2002-06	1,780	
4.	Lubos Barton	1998-02	1,675	
5.	Raitis Grafs	1999-03	1,621	
6.	Bruce Lindner	1967-70	1,539	
7.	Dick Jones	1965-68	1,520	
8.	Harry Bell	1984-88	1,508	
9.	David Redmon	1992-95	1,470	
10.	Jim Ford	1985-89	1,436	
11.	John Wolfenberg	1970-73	1,430	
12.	Jeff Simmons	1978-82	1,395	
13.	Mike Jones	1986-90	1,378	
14.	Milo Stovall	1998-02	1,345	
15.	Chuck Kriston	1960-63	1,287	
16.	Darryl Ashby	1974-78	1,247	
17.	Lance Barker	1991-95	1,196	
18.	Scott Anselm	1985-89	1,195	
19.	Vern Curtis	1964-67	1,190	
20.	Urule Igbavboa	2005-pres.	1,089	

REBOUNDS

	NAME	YEARS	BOARE		
1.	Chris Ensminger	1992-96	910		
2.	Raitis Grafs	1999-03	841		
3.	Dan Oppland	2002-06	782		
4.	Lubos Barton	1998-02	753		
5.	Joaquim Gomes	2000-04	704		
6.	John Wolfenberg	1970-73	702		
7.	Jeff Simmons	1978-82	681		
8.	Darryl Ashby	1974-78	662		
	Urule Igbavboa	2005-pres.	662		
10.	Harry Bell	1984-88	647		
11.	Jim Ford	1985-89	641		
12.	Ken Rakow	1964-67	622		
13.	Wally Schultz	1970-73	584		
14.	Bill Jenkins	1994-98	574		
15.	Zoran Viskovic	1996-99	551		
16.	Joel Oberman	1971-75	546		
	Jon Robisch	1961-64	546		
18.	Jim Stueve	1982-86	545		
19.	Donald Bielke	1951-53	521		
	Max Kipfer	1975-79	521		
	STRATS				



Record-Setting Start: If senior guard Jake Diebler is in the starting five Friday against the Ramblers, it will mark a new Division I record for the Crusaders. The senior currently shares the distinction with Dan Oppland of being part of the starting lineup for 91 straight games. After not starting in any of his 18 appearances as a freshman, Diebler stepped into the starting quintet in the 2006-07 season opener against Calumet and has not come out since.

240 and Counting...: In addition to his consecutive games started streak, Diebler is working on another impressive streak. The senior has not come off the floor for six straight games, playing each one of the 240 minutes, believed to be a record for consecutive minutes played at Valpo. Diebler still has a ways to go to have the longest streak in the Crusader basketball wing, however, as women's assistant coach Christy Smith played 445 straight minutes as a freshman at Arkansas.

Igbavboa Doubles Up: Senior forward Urule Igbavboa posted his second double-double of the season last Thursday, going for 21 points and 14 rebounds at Wright State. This came off the heels of the Butler game, where the senior became the first Valpo player in over a decade to lead the Crusaders outright in points, rebounds, assists and blocked shots in the same game. The team leader in scoring (11.7 ppg) and rebounding (5.7 rpg), Igbavboa moved into eighth on Valpo's all-time rebounding chart last game and now has 662 career caroms. He is also 20th all-time in Crusader history in scoring with 1,089 career points.

Little Continues Hitting Buckets: Sophomore guard Howard Little reached double figures in scoring for the sixth time in the last seven games on Saturday at Detroit. Little connected on 6-of-9 shot attempts en route to 14 points on Thursday at Wright State and chipped in 11 points against the Titans. He has averaged 13.9 ppg over Valpo's last seven outings. The team's second-leading scorer (9.3 ppg) and rebounder (4.8 rpg), he has hit at a .418 clip from behind the arc this season, good for third in the Horizon League.

Next Year's Newcomers: Valparaiso will have six new players on the roster next year, four of whom are freshmen, one junior college transfer and one transfer. The six newcomers are:

- **Ryan Broekhoff**, a 6'6" guard from Frankston, Victoria, Australia. Broekhoff was named Australian Junior National Male Player of the Year earlier this year and was the MVP of the U20 Australian national championship.

- Chris Halvorsen, a 6'8" forward out of Henry Sibley [Minn.] H.S. Halvorsen helped lead the Warriors to a state championship appearance last year and was selected to the All-Tournament Team. He also has twice earned All-Conference honors.

- **Beas Hamga**, a 7'0" center who transferred to Valpo from UNLV. Hamga started classes in the spring semester, making him eligible to play at the end of the fall semester next year. The native of Cameroon was ranked 26th in the country in his high school class by Rivals.com, where he was rated a five-star recruit.

- Matt Kenney, a 6'3" guard out of Mooresville [Ind.] H.S. Kenney was an honorable mention All-State honoree last year, while also earning All-Indianapolis Metro West First Team accolades and All-Conference honors.

- **Tommy Kurth**, a 6'1" guard out of Penn [Ind.] H.S. Kurth was also an honorable mention All-State honoree last year and has been ranked as the #54 point guard in the Class of 2009 by ESPN.com. He has been among the top-25 scorers in the area the last two years.

- **Brandon Wood**, a 6'3" guard from Kokomo, Ind. Wood is playing this year at Highland [III.] C.C. after playing just six games last year at Southern Illinois. Wood took part in the Indiana North/South All-Star Classic following his senior year and is projected as the top incoming point guard in the Horizon League next year by Rivals.com.

CRUSADER		
ALL-TIME LEADERS		
ASSISTS		

	NAME	YEARS	ASTS
1.	Bryce Drew	1994-98	626
2.	John McIlvain	1980-84	582
3.	Ali Berdiel	2001-06	507
4.	Jarryd Loyd	2004-08	405
5.	Todd Smith	1985-89	368
6.	Scott Anselm	1985-89	360
	Lubos Barton	1998-02	360
8.	Jamie Sykes	1993-98	359
9.	Rob Cavanaugh	1990-94	329
10.	Tracy Gipson	1989-93	316
11.	Milo Stovall	1998-02	295
12.	Jared Nuness	1997-02	290
13.	Tim Hostetler	1974-78	284
14.	Greg Tonagel	1998-04	280
15.	Ron Howard	2003-06	247
	Mike Jones	1986-90	217
17.	Brandon McPherso	n 2005-pres.	215
18.	Darryl Ashby	1974-78	201
19.	Randy Okrzesik	1980-82	200
20.	David Redmon	1992-95	197


FIELD GOAL PCT.

	NAME	IEAKS	FG%
1.	Zoran Viskovic	1996-99	59.5%
2.	Ivan Vujic	1998-00	56.3%
3.	Raitis Grafs	1999-03	55.7%
4.	Urule Igbavboa	2005-pres.	53.5%
5.	Chris Ensminger	1992-96	52.3%
6.	Morris Smith*	1979-81	52.2%
7.	Dan Oppland	2002-06	51.7%
8.	Jeff Simmons	1978-82	51.5%
9.	Bill Jenkins	1994-98	50.4%
10.	Anthony Allison	1994-96	50.1%
	Minimum 500 fie	eld goal attem	pts

* - Failed to meet min. attempts requirement, but retains position when given minimum

THREE-POINT PCT.

.5% .5% .5%
E 0/
.5 /0
.8%
.6%
.3%
.0%
.9%
9%
.1%



Loyola at Valparaiso

Feb. 13, 2009 - 7:05 p.m.

Men's Basketball Contact: Aaron Leavitt Aaron.Leavitt@valpo.edu 219.464.6953 (phone) * 219.464.5762 (fax) 1009 Union Street * Valparaiso, IN * 46383

www.valpoathletics.com

.333

.353

250

.313

.350

.263

.375

.190

.308

.333

.375

.235

.316

.318

.238

.368

.318

.250

.368

.385

.500

357

.259

.263

5-9

13-23

16-27

16-22

15-24

7-9

16-24

4-12

6-12

17-27

7-16

11-17

6-11

15-18

6-11

15-20

9-20

12-17

7-10

12-14

7-11

7-14

11-18

10-22

.556

.565

593

.727

.625

.778

.667

.333

.500

.630

.438

.647

.545

.833

.545

.750

.450

.706

.700

.857

.636

500

.611

.455

6-18

6-17

6-24

5-16

7-20

5-19

6-16

4-21

4-13

4-12

9-24

4-17

6-19

7-22

5-21

7-19

7-22

4-16

7-19

5-13

13-26

10-28

7-27

5-19

REB ASST

23

12

6

8

10

8

15

10

15

11

15

10

21

11

9

11

10

16

14

12

21

14

12

14

39

48

30

28

34

28

38

31

22

27

28

34

31

22

35

34

37

30

23

38

32

31

40

30

то

17

17

14

12

16

22

20

8

15

25

12

17

9

9

18

10

16

18

16

11

12

21

19

17

GAME-BY-GAME DATE SCORE W/L FG-FGA PCT 3FG-FGA PCT FT-FTA PCT

.559

.463

.407

.288

.453

.313

.451

.311

.513

.457

.400

.333

.532

.392

.346

.382

.333

.375

.420

.390

.483

362

.377

.408

11/15

11/18

11/21

11/22

11/24

12/2

12/4

12/10

12/13

12/20

12/22

1/5

1/8

1/10

1/15

1/17

1/22

1/24

2/5

2/7

87-56

69-52

73-66

75-55

75-70

66-42

68-57

63-46

62-50

85-63

85-60

59-45

78-47

75-62

61-47

64-41

64-48

77-52

71-56

63-51

83-76

59-51

68-58

56-55

W

W

L

L

L(ot)

W

L

L

L

L

L

W

L

L

W

L

L

L

w

L

L.

L

L

38-68

25-54

22-54

17-59

24-53

15-48

23-51

19-61

20-39

21-46

22-55

15-45

33-62

20-51

18-52

21-55

16-48

18-48

21-50

23-59

28-58

17-47

20-53

20-49

TEAM COMPARISON OPPONENT VALPO LOYOLA MARIAN 6-18 Record 12-14 UCF vs. San Diego **Points Scored** 59.6 63.1 vs. Iona Points Allowed 65.0 67.3 vs. La Salle at CSU * First Half Pts. 26.8 28.7at YSU * Second Half Pts. 32.3 34.4 IPFW FG% 40.7% at Miami 40.8%vs. #1/1 UNC Opp. FG% 42.4% 44.1% at UCF at #10/15 Purdue 12/28 3-pt. % 31.8% 30.9% NORTH PARK 12/30 Opp. 3-pt. % 35.1% 36.6% #25/RV BUTLER * 1/3 Free Throw % 61.3% 67.8% at Milwaukee ' DETROIT * Total Rebounds 32.1 34.5 WRIGHT ST. * at UIC ' Offensive Rebs. 10.8 13.2 at Lovola Reb. Margin - 2.0 - 1.0 MILWAUKEE * **GREEN BAY *** Assists 12.8 11.8 at #13/13 Butler 1/30 Turnovers 15.5 12.9 at Wright St. at Detroit **TO Forced** 15.2 13.7 7.5 6.5 Steals **Blocks** 1.5 3.2 Fouls 21.0 17.5 Home Attendance 3.072 2,129

2008-09 TEAM MILESTONES


Most points	87, Marian
Fewest points	42, at Cleveland State
Most points allowed	85, twice
Fewest points allowed	41, Detroit
Highest FG percentage	.559, Marian
Lowest FG percentage	.288, vs. Iona
Highest opponent FG percentage	.633, at UCF
Lowest opponent FG percentage	.294, Milwaukee
Most three-pointers made	13, Green Bay
Most three-pointers attempted	28, at Butler
Most three-point makes allowed	14, Green Bay
Fewest three-point makes allowed	0, at Detroit
Most free throws made	17, vs. North Carolina
Most free throws attempted	27, twice
Most free throw makes allowed	30, vs. La Salle
Fewest free throw makes allowed	4, North Park
Most rebounds	48, UCF
Most offensive rebounds	16, Detroit
Fewest rebounds	22, twice
Most rebounds allowed	50, vs. San Diego
Fewest rebounds allowed	23, North Park
Most assists	23, Marian
Fewest assists	6, vs. San Diego
Most turnovers	25, vs. North Carolina
Fewest turnovers	8, IPFW
Most turnovers forced	26, North Park
Fewest opponent turnovers	9, twice
Most fouls	30, twice
Fewest fouls	13, North Park

2008-09 INDIVIDUAL MILESTONES

Most points, game	28, Little, Green Bay
Most points, half	23, Little, Green Bay (2nd)
Highest FG percentage	.833, Witt, at UCF
Highest 3-pt. percentage	.833, Haskins, vs. La Salle
Highest free throw percentage	1.000, seven times
Most rebounds	15, Rogers, Wright State
Most assists	8, Buggs, at UCF
Most turnovers	6, four times
Most steals	5, Little, Milwaukee
Most blocks	4, Igbavboa, at Butler
Most minutes played	40. six times

VALPO'S RECORD WHEN...

Shooting better than opp.	6-3
Shooting worse than opp.	0-15
Leading at halftime	5-2
Trailing at halftime	1-15
Outrebounding opp.	6-6
Outrebounded by opp.	0-11
Scoring 75+ points	2-1
Scoring 70-74 points	0-1
Scoring 60-69 points	4-4
Scoring less than 60	0-12
Committing more TOs	1-11
Committing fewer TOs	5-7
Game decided by 5 or less pts.	0-2
Game decided by 6-10 pts.	0-4
Game decided by 11-15 pts.	2-5
Game decided by 16+ pts.	4-7
Making more threes than opp	.2-5



Loyola at Valparaiso Feb. 13, 2009 - 7:05 p.m.

Men's Basketball Contact: Aaron Leavitt Aaron.Leavitt@valpo.edu 219.464.6953 (phone) * 219.464.5762 (fax) 1009 Union Street * Valparaiso, IN * 46383 www.valpoathletics.com



#00 URULE IGBAVBOA

Forward * Senior * 6'8" Oakdale, Minn./ Tartan

- Leads team in scoring (11.7 ppg) and rebounding (5.7 rpg)

- Registered second double-double of the year Feb. 5 at Wright St., pacing team with 21 points and 14 rebounds

- Led Crusaders in points (15), rebounds (8), assists (5) and blocks (4) Jan. 30 at #13/13 Butler

- Became the 28th player in Valpo basketball history to reach 1,000 career points against Detroit - Tied for team-high scoring honors against topranked UNC Dec. 20, scoring 16 points

- Tallied a career-best 27 points at Youngstown State Dec. 4, connecting on a career-high nine field goals - Posted 14th career double-double Nov. 18 against UCF at the ARC, scoring 15 points and grabbing 14 boards

- Preseason Second Team All-Horizon League selection





Guard * Sophomore * 6'5" Kingston, Jamaica/ **Redemption** [N.Y.] Christian

- Ranks third among Crusader regulars in scoring (8.8 ppg) and rebounding (4.7 rpg)

- Paced Crusaders with 12 points last time out at Detroit - Handed out career-high six assists to go with seven points and seven rebounds Jan. 24 vs. Green Bay - Led Valpo with 16 points Jan. 17 at Loyola

- Posted third career double-double Jan. 10 against Wright State, scoring 12 points and pulling down career-best 15 rebounds


- Matched Igbavboa with 16 points against top-ranked UNC Dec. 20, connecting on six of eight shot attempts - Tallied first double-double of season vs. UCF on Nov. 18, scoring ten points and pulling down 11 boards

- Set new career high with 23 points in season opener Nov. 15 against Marian, hitting 11 of his 14 attempts from the floor

						,								
Opponent	Date	GS	Min	FG-FGA	3FG-FGA	FT-FTA	O-D	REB	PF	Α	то	Blk	Stl	Pts
MARIAN	11/15	*	2	0-2	0-0	0-0	0-0	0	0	0	0	0	0	0
UCF	11/18	*	29	5-12	0-2	5-7	2-12	14	3	0	1	0	0	15
vs. San Diego	11/21	*	31	2-5	0-1	9-12	1-4	5	2	2	1	1	0	13
vs. Iona	11/22	*	19	2-4	0-0	0-0	1-0	1	4	1	4	0	1	4
vs. La Salle	11/24	*	27	4-7	0-2	1-2	1-8	9	5	0	3	0	0	9
at Cleveland St.	12/2	*	23	2-6	0-2	4-5	2-2	4	1	1	2	1	0	8
at Youngstown S	t.12/4	*	35	9-15	0-1	9-11	3-6	9	1	2	1	0	1	27
IPFW	12/10	*	27	2-10	0-0	1-2	2-3	5	2	0	0	0	0	5
at Miami	12/13	*	35	4-8	0-0	1-5	0-6	6	1	3	2	1	1	9
vs. #1/1 UNC	12/20	*	32	5-9	0-0	6-10	1-3	4	4	4	6	0	1	16
at UCF	12/22	*	23	3-7	0-1	2-3	1-1	2	1	1	2	1	1	8
at #10/15 Purdue	e12/28	*	33	3-8	0-1	7-8	1-3	4	4	3	4	0	0	13
North Park	12/30	*	21	6-11	0-1	3-5	2-1	3	2	3	2	0	2	15
#25/RV Butler	1/3	*	31	6-8	0-0	5-7	1-6	7	2	3	0	0	0	17
at Milwaukee	1/5	*	31	4-9	0-2	4-6	1-6	7	4	1	5	1	1	12
Detroit	1/8	*	26	5-10	0-0	4-5	1-1	2	2	3	1	1	1	14
Wright St.	1/10	*	35	2-6	0-0	3-5	1-1	2	4	3	4	0	1	7
at UIC	1/15	*	38	3-8	0-2	3-6	1-5	6	1	4	5	1	1	9
at Loyola	1/17				Did N	Not Play -	Injured	ł						
Milwaukee	1/22		26	3-7	0-0	2-2	0-9	9	1	2	3	1	1	8
Green Bay	1/24	*	35	7-12	0-0	1-2	1-3	4	4	4	3	3	0	15
at #13/13 Butler	1/30	*	36	6-11	2-4	1-5	1-7	8	4	5	3	4	1	15
at Wright St.	2/5	*	34	5-11	1-3	10-13	5-9	14	3	3	4	1	0	21
at Detroit	2/7	*	30	4-10	0-1	0-2	1-5	6	5	3	2	1	0	8

S	SEAS	ON I	HIG	HS		CAREER HIGHS											
Points	27. at	You	ngstov	vn St. (1	2/4/08)	Points		27, at Youngstown St. (12/4/08)									
Rebounds				I.R. 2/5		Rebou	nds					R. 2/					
Assists				(1/30/	. ,	Assist		1				St. (2					
							5	1									
Steals				k (12/3		Steals						(12/					
Blocks				(1/30/		Blocks						R. 1/ 3					
FG Made	9, at Y	í oun	gstow	vn St. (12	2/4/08)	FG Ma	ıde	9, i				n St. (
3Pt Made	2	, at I	Butler	(1/30/	(09)	3Pt Ma	ade		2, tv	vice	(M.F	R. 1/3	80/0	9)			
FT Made												, y (3/					
Opponent	Date	GS		FG-FGA	3FG-FGA		O-D	REB	PF	А	то	Blk	Stl	Pts			
MARIAN	11/15	*	24	11-14	1-3	0-0	1-3	4	гг	3	2	0	2	23			
UCF	11/18	*	32	4-13	2-4	0-0	5-6	11	4	0	4	0	1	10			
vs. San Diego	11/21	*	33	3-8	1-5	1-2	0-4	4	1	0	0	0	1	8			
vs. Iona	11/22	*	23	1-8	1-5	0-0	0-0	0	0	0	1	0	1	3			
vs. La Salle	11/24	*	32	3-6	0-1	2-4	3-5	8	4	1	0	0	1	8			
at Cleveland St.	12/2	*	28	3-7	1-4	2-2	2-0	2	4	0	2	0	1	9			
at Youngstown S	St.12/4	*	33	3-4	0-0	2-2	2-5	7	4	3	2	0	0	8			
IPFW	12/10	*	26	4-11	0-3	0-0	2-0	2	0	1	1	0	2	8			
at Miami	12/13	*	33	5-8	0-3	0-0	1-0	1	2	3	1	0	0	10			
vs. #1/1 UNC	12/20	*	31	6-8	2-4	2-2	2-1	3	4	0	3	1	2	16			
at UCF	12/22	*	27	3-9	2-4	0-2	1-4	5	4	1	2	0	0	8			
at #10/15 Purdu		*	32	3-10	0-3	0-0	0-4	4	3	1	2	0	1	6			
North Park	12/30	*	23	4-7	1-2	0-0	4-1	5	0	2	0	0	3	9			
#25/RV Butler	1/3	*	26	2-4	0-2	0-0	1-0	1	2	1	2	0	0	4			
at Milwaukee	1/5		21	2-6	1-2	0-1	1-3	4	4	0	3	0	1	5			
Detroit	1/8	*	26	2-10	0-2	0-0	1-1	2	0	1	1	0	1	4			
Wright St.	1/10	*	36	4-7	2-4	2-4	4-11	15	1	2	1	0	0	12			
at UIC	1/15	*	30	3-8	2-3	2-2	1-4	5	2	1	2	0	0	10			
at Loyola	1/17	*	35	5-15	3-7	3-4	1-4	5	1	3	4	0	1	16			
Milwaukee	1/22	*	37	1-7	0-1	4-4	0-3	3	1	2	3	0	2	6			
Green Bay	1/24	*	28	3-8	1-4	0-0	2-5	7	1	6	4	0	1	7			
at #13/13 Butler		*	30	3-11	2-8	0-0	2-3	5	1	1	3	0	0	8			
at Wright St.	2/5	*	22	0-5	0-2	0-0	0-6	6	1	1	1	1	1	0			
at Detroit	2/7	*	28	5-10	1-4	1-5	0-4	4	2	0	4	0	0	12			

	SEASON HIGHS		CAREER HIGHS
Points	23, Marian (11/15/08)	Points	23, Marian (11/15/08)
Rebounds	15, Wright St. (1/10/09)	Rebounds	15, Wright St. (1/10/09)
Assists	6, Green Bay (1/24/09)	Assists	6, Green Bay (1/24/09)
Steals	3, North Park (12/30/08)	Steals	3, North Park (12/30/08)
Blocks	1, twice (M.R. 2/5/09)	Blocks	2, Wright St. (3/1/08)
FG Made	11, Marian (11/15/08)	FG Made	11, Marian (11/15/08)
3Pt Made	3, at Loyola (1/17/09)	3Pt Made	5, Wright St. (3/1/08)
FT Made	4, Milwaukee (1/22/09)	FT Made	4, Milwaukee (1/22/09)



Loyola at Valparaiso Feb. 13, 2009 - 7:05 p.m.

Men's Basketball Contact: Aaron Leavitt Aaron.Leavitt@valpo.edu 219.464.6953 (phone) * 219.464.5762 (fax) 1009 Union Street * Valparaiso, IN * 46383

www.valpoathletics.com

							1								
	Opponent	Date	GS		FG-FGA	3FG-FGA		O-D	REB	PF	Α	то	Blk	Stl	Pts
	MARIAN	11/15		26	4-8	0-2	0-2	3-4	7	4	0	4	0	3	8
	UCF	11/18		14	4-5	1-1	0-0	0-0	0	2	0	1	0	0	9
	vs. San Diego	11/21		15	3-5	0-2	1-2	1-1	2	2	1	3	0	2	7
N	vs. Iona	11/22		15	2-4	0-0	0-0	0-3	3	1	0	0	0	1	4
T A	vs. La Salle	11/24		29	7-11	0-1	3-4	3-4	7	3	0	2	0	0	17
	at Cleveland St.	12/2		27	0-6	0-0	0-0	2-4	6	4	0	3	0	1	0
	at Youngstown S	St.12/4		8	0-1	0-0	1-2	0-0	0	1	0	1	0	0	1
	IPFW	12/10		11	1-1	0-0	0-2	1-2	3	1	0	1	0	0	2
	at Miami	12/13	*	23	3-6	0-0	0-0	2-2	4	4	1	3	0	1	6
5′8″	vs. #1/1 UNC	12/20		8	0-1	0-0	0-0	1-0	1	0	1	1	0	0	0
00	at UCF	12/22		17	2-6	0-0	2-4	3-2	5	0	0	0	0	1	6
	at #10/15 Purdu			5	0-1	0-0	0-0	0-0	0	2	0	0	0	0	0
	North Park	12/30		18	2-4	0-0	0-0	1-3	4	1	2	1	0	0	4
	#25/RV Butler	1/3		10	0-2	0-0	0-0	0-1	1	2	0	1	0	1	0
	at Milwaukee	1/5	*	22	2-5	0-0	0-0	0-4	4	2	0	3	0	0	4
nis ca-	Detroit	1/8		24	5-10	0-0	0-0	3-4	7	4	0	1	0	1	10
field	Wright St.	1/10		9	1-6	0-0	0-0	0-0	0	0	0	0	0	0	2
neid	at UIC	1/15					lot Play -								
	at Loyola	1/17					lot Play -								
three	Milwaukee	1/22					lot Play -								
	Green Bay	1/24					lot Play -								
	at #13/13 Butler					Did N	lot Play -	Injure	b						
oring	at Wright St.	2/5					lot Play -								
	at Detroit	2/7				Did N	lot Play -	Injure	b						

S	SEAS	ON I	HIG	HS				CA	REE	R H	IGH	IS	l .	
Points	17,	vs. L	a Sal	le (11/2	4/08)	Points		1	7, vs	s. La	Salle	e (11)	/24/	08)
Rebounds				(M.R. 1		Rebou	nds				nes (]			
Assists				k (12/30		Assist					Park			
							,	2						
Steals	3	, Mai		(11/15/	08)	Steals			3,1	Mari	an (1		»/ U8)
Blocks			No			Blocks					Nor			
FG Made	7, v	rs. La	Sall	e (11/24	4/08)	FG Ma	ıde		7, vs	. La S	Salle	(11/	24/(08)
3Pt Made				1/18/0		3Pt Ma	ide				F (11			
FT Made				e (11/24		FT Ma					Salle			181
I'l Wlaue	J, V				. ,									,
Opponent	Date	GS		FG-FGA	3FG-FGA		O-D	REB	PF	Α	то	Blk	Stl	Pts
MARIAN	11/15	*	22	3-6	2-5	2-2	1-4	5	3	4	2	1	2	10
UCF	11/18	*	20	2-5	0-3	1-3	1-3	4	4	2	2	0	0	5
vs. San Diego	11/21	*	19	0-6	0-3	1-2	0-4	4	4	1	1	0	0	1
vs. Iona	11/22		23	6-14	2-4	5-5	1-5	6	5	1	1	0	0	19
vs. La Salle	11/24 12/2		34 27	6-9 0-5	5-6 0-3	3-6 0-0	0-3 1-6	3 7	1	2 0	5 6	1 2	1 1	20
at Cleveland St.	, _		27 15	0-5 2-7	0-3 1-5	0-0	0-4	4	∠ 1	0	3	2	0	0 5
at Youngstown S	12/10		17	2-7	1-5	0-0	0-4	3	1	1	4	0	0	5
at Miami	12/10		11	2-0	2-3	0-0	0-0	0	2	1	0	0	1	6
vs. #1/1 UNC	12/13		16	1-3	0-1	2-2	1-1	2	4	1	3	0	0	4
at UCF	12/22		16	1-7	0-3	2-4	1-1	2	3	1	0	0	0	4
at #10/15 Purdu	,		17	1-4	1-2	0-0	1-0	1	2	1	1	Õ	1	3
#25/RV Butler	1/3		15	1-5	1-5	0-0	1-3	4	3	1	0	0	2	3
at Milwaukee	1/5		5	0-0	0-0	0-0	0-1	1	0	1	0	0	0	0
Detroit	1/8		26	2-6	2-6	0-0	2-2	4	3	1	1	0	3	6
Wright St.	1/10		29	4-12	2-9	0-3	1-2	3	1	3	2	1	1	10
at UIC	1/15		19	0-4	0-2	2-2	2-0	2	5	0	1	0	2	2
at Loyola	1/17	*	28	2-7	1-4	0-0	1-0	1	5	2	1	0	2	5
Milwaukee	1/22		9	0-2	0-1	2-2	0-0	0	2	2	1	0	1	2
Green Bay	1/24		12	2-4	1-2	0-0	0-0	0	0	2	0	0	0	5
at #13/13 Butler	1/30		12	2-6	2-5	0-0	1-1	2	4	0	2	0	3	6
at Wright St.	2/5		14	2-8	1-4	0-0	0-7	7	4	2	0	0	0	5
at Detroit	2/7		9	1-2	1-1	0-0	0-1	1	1	0	1	0	0	3

	SEASON HIGHS		CAREER HIGHS
Points	20, vs. La Salle (11/24/08)	Points	20, vs. La Salle (11/24/08)
Rebounds	7, twice (M.R. 2/5/09)	Rebounds	7, twice (M.R. 2/5/09)
Assists	4, Marian (11/15/08)	Assists	4, Marian (11/15/08)
Steals	3, twice (M.R. 1/30/09)	Steals	3, twice (M.R. 1/30/09)
Blocks	2, at Cleveland St. (12/2/08)	Blocks	2, at Cleveland St. (12/2/08)
FG Made	6, twice (M.R. 11/24/08)	FG Made	6, twice (M.R. 11/24/08)
3Pt Made	5, vs. La Salle (11/24/08)	3Pt Made	5, vs. La Salle (11/24/08)
FT Made	5, vs. Iona (11/22/08)	FT Made	5, vs. Iona (11/22/08)

#2 BENJAMIN FUMEY

Forward * Sophomore * 6'8 Bremen, Germany/ Freie Hansestadt

Reached double figures for the second time in his career Jan. 8 against Detroit, knocking down five field goals en route to ten points and seven rebounds
Posted six points and five rebounds, including three on the offensive end, Dec. 22 at UCF

- Made first career start Dec. 13 at Miami, scoring six points and pulling down four rebounds

- Stood out in overtime loss against La Salle on Nov. 24, pouring in a career-best 17 points off the bench

on 7-of-11 shooting - Also matched his career high with seven rebounds against the Explorers

- Chipped in eight points and seven rebounds in first career game Nov. 15 versus Marian

- Did not see any action last season in his first year on campus



#3 DE'ANDRE HASKINS

Guard * Freshman * 6'4" Long Beach, Calif,/ La Lumiere [Ind.] School

- Started first three career games as a true freshman


- Matched career-high with seven rebounds in just

14 minutes off the bench last time out at Wright State - Reached double figures for the fourth time this year Jan. 10 against Wright State

Picked up career-best three steals to go with a pair of triples Jan. 8 versus Detroit

- Knocked down five 3-pointers on his way to career-best 20 points Nov. 24 against La Salle - Scored 19 points, including a perfect 5-of-5 from the charity stripe, Nov. 22 versus lona

- Also pulled down six rebounds against the Gaels - Put up ten points, five rebounds and four assists in first collegiate game Nov. 15 against Marian



CRUSADER GAME NOTES Loyola at Valparaiso

Feb. 13, 2009 - 7:05 p.m.

Men's Basketball Contact: Aaron Leavitt Aaron.Leavitt@valpo.edu 219.464.6953 (phone) * 219.464.5762 (fax) 1009 Union Street * Valparaiso, IN * 46383 www.valpoathletics.com



#5 CAMERON WITT

Forward * Freshman * 6'9" Launceston, Tasmania, Australia/Launceston

- Has seen action in all 24 games as a true freshman, including at least ten minutes 13 times

- Set career highs for minutes played (34), rebounds (7), assists (4) and blocks (2) while scoring ten points Jan. 17 at Loyola

- Made first career start and played 28 minutes Jan. 15 at UIC, scoring ten points

- Connected on 4-of-5 shots Dec. 30 on his way to ten points against North Park

- Hit five of his six shots from the floor Dec. 22 at UCF to finish with ten points; also grabbed four boards - Kicked off career by knocking down 8-of-11 shots from the field for 16 points in 21 minutes of playing time Nov. 15 versus Marian



#10 BRANDON MCPHERSON

Guard * Senior * 6'2" Indianapolis, Ind./ Lawrence North

- Will sit out remainder of season due to injury - Stood out with valiant effort off the bench Jan. 3 against #25/RV Butler, scoring 22 points, just two off of his career high

- Knocked down six of his ten shots from the field against the Bulldogs and went 7-of-8 from the charity stripe

- Made his season debut Dec. 20 against top-ranked UNC, playing eight minutes

- Led Crusaders in scoring Dec. 22 at UCF, hitting three triples on his way to 12 points

- Missed the first nine games of the 2008-09 campaign while recovering from offseason surgery

- Ranks eighth in Valpo history in career 3-point percentage (.409) and 17th in career assists (215)

	Opponent	Date	GS	Min	FG-FGA	3FG-FGA	FT-FTA	O-D	REB	PF	Α	то	Blk	Stl	Pts
	MARIAN	11/15		21	8-11	0-1	0-0	0-3	3	2	0	1	0	0	16
	UCF	11/18		5	0-2	0-1	0-1	0-1	1	0	0	0	0	0	0
	vs. San Diego	11/21		3	1-1	1-1	0-0	0-0	0	1	0	1	0	0	3
	vs. Iona	11/22		15	3-5	0-0	1-2	1-0	1	0	1	0	1	0	7
	vs. La Salle	11/24		4	0-1	0-0	0-0	0-0	0	1	0	0	0	0	0
	at Cleveland St.	12/2		12	1-2	1-2	0-0	0-0	0	1	1	0	0	0	3
	at Youngstown S	st.12/4		4	0-1	0-0	0-0	0-0	0	0	0	0	0	0	0
	IPFW	12/10		9	1-3	0-1	0-0	1-1	2	3	0	0	1	0	2
	at Miami	12/13		11	2-2	0-0	1-1	0-0	0	2	0	2	0	0	5
1	vs. #1/1 UNC	12/20		17	1-6	0-2	3-3	2-1	3	2	1	3	0	0	5
	at UCF	12/22		16	5-6	0-0	0-1	1-3	4	2	0	2	0	0	10
	at #10/15 Purdue	e12/28		8	0-0	0-0	0-0	0-1	1	2	0	1	0	0	0
	North Park	12/30		11	4-5	0-0	2-2	1-0	1	2	0	2	1	1	10
	#25/RV Butler	1/3		9	0-1	0-0	0-0	0-0	0	2	0	0	1	0	0
	at Milwaukee	1/5		5	0-1	0-1	0-0	0-0	0	0	0	0	0	0	0
	Detroit	1/8		5	0-2	0-0	0-0	0-0	0	1	1	0	0	0	0
	Wright St.	1/10		3	0-0	0-0	0-0	0-1	1	3	0	1	0	0	0
	at UIC	1/15	*	28	4-7	0-0	2-4	1-2	3	3	1	1	1	0	10
;	at Loyola	1/17	*	34	4-10	0-1	2-3	3-4	7	4	4	3	2	0	10
.	Milwaukee	1/22	*	17	1-7	0-0	0-0	2-0	2	3	0	1	0	0	2
`	Green Bay	1/24		11	1-3	0-1	0-0	1-1	2	1	0	1	0	0	2
	at #13/13 Butler	1/30		8	1-3	0-0	0-2	2-2	4	2	0	1	0	0	2
;	at Wright St.	2/5	*	12	1-4	0-2	0-0	0-2	2	4	0	4	1	0	2
	at Detroit	2/7		18	3-3	1-1	1-4	2-0	2	3	0	1	0	0	8

	SEASON HIGHS	CAREER HIGHS
Points	16, Marian (11/15/08)	Points 16, Marian (11/15/08)
Rebounds	7, at Loyola (1/17/09)	Rebounds 7, at Loyola (1/17/09)
Assists	4, at Loyola (1/17/09)	Assists 4, at Loyola (1/17/09)
Steals	1, North Park (12/30/08)	Steals 1, North Park (12/30/08)
Blocks	2, at Loyola (1/17/09)	Blocks 2, at Loyola (1/17/09)
FG Made	8, Marian (11/15/08)	FG Made 8, Marian (11/15/08)
3Pt Made	1, twice (M.R. 12/2/08)	3Pt Made 1, twice (M.R. 12/2/08)
FT Made	3, vs. North Carolina (12/20/08)	FT Made3, vs. North Carolina (12/20/08)
Opponent MARIAN	11/15 Did	A FT-FTA O-D REB PF A TO Blk Stl Pts Not Play - Injured

Opponent	Date	GS	Min	FG-FGA	3FG-FGA	FI-FIA	0-D F	(FR	PF	Α	10	BIK	Sti	Pts	
MARIAN	11/15				Did N	lot Play ·	- Injured								
UCF	11/18				Did N	lot Play ·	- Injured								
vs. San Diego	11/21				Did N	lot Play ·	- Injured								
vs. Iona	11/22				Did N	lot Play ·	- Injured								
vs. La Salle	11/24				Did N	lot Play ·	- Injured								
at Cleveland St.	12/2				Did N	lot Play ·	- Injured								
at Youngstown S	St.12/4				Did N	lot Play ·	- Injured								
IPFW	12/10				Did N	lot Play ·	- Injured								
at Miami	12/13				Did N	lot Play ·	- Injured								
vs. #1/1 UNC	12/20		8	1-2	0-1	0-0	0-1	1	0	1	3	0	1	2	
at UCF	12/22	*	16	4-7	3-5	1-2	0-1	1	0	1	0	0	0	12	
at #10/15 Purdue	e12/28				Did N	lot Play ·	- Injured								
North Park	12/30		10	1-3	0-1	0-0	0-0	0	1	2	0	0	0	2	
#25/RV Butler	1/3		23	6-10	3-5	7-8	0-2	2	3	2	2	0	1	22	
at Milwaukee	1/5		18	3-10	1-5	1-2	0-1	1	2	1	1	0	1	8	
Detroit	1/8				Did N	lot Play ·	- Injured								
Wright St.	1/10				Did N	lot Play ·	- Injured								
at UIC	1/15				Did N	lot Play ·	- Injured								
at Loyola	1/17					lot Play ·									
Milwaukee	1/22					lot Play ·									
Green Bay	1/24					lot Play ·									
at #13/13 Butler	1/30					lot Play ·									
at Wright St.	2/5					lot Play ·									
at Detroit	2/7				Did N	lot Play ·	 Injured 								

	SEASON HIGHS		CAREER HIGHS
Points	22, Butler (1/3/09)	Points	24, twice (M.R. 12/23/06)
Rebounds	2, Butler (1/3/09)	Rebounds	6, twice (M.R. 2/1/07)
Assists	2, twice (M.R. 1/3/09)	Assists	9, Marquette (11/27/06)
Steals	1, three times (M.R. 1/5/09)	Steals	3, twice (M.R. 12/22/07)
Blocks	None	Blocks	1, ten times (M.R. 3/8/08)
FG Made	6, Butler (1/3/09)	FG Made	8, at Evansville (12/5/06)
3Pt Made	3, twice (M.R. 1/3/09)	3Pt Made	5, twice (M.R. 2/7/08)
FT Made	7, Butler (1/3/09)	FT Made	8, twice (M.R. 12/23/06)



Loyola at Valparaiso Feb. 13, 2009 - 7:05 p.m.

Men's Basketball Contact: Aaron Leavitt Aaron.Leavitt@valpo.edu 219.464.6953 (phone) * 219.464.5762 (fax) 1009 Union Street * Valparaiso, IN * 46383

www.valpoathletics.com

Opponent	Date 0	S Min	FG-FGA	3FG-FGA	FT-FTA	O-D	REB	PF	Α	то	Blk	Stl	Pts
MARIAN	11/15	6	0-1	0-0	0-0	0-0	0	0	0	1	0	0	0
UCF	11/18			Did N	lot Play -	Coach	's Dec	cision					
vs. San Diego	11/21			Did N	lot Play -	Coach	's Deo	cision					
vs. Iona	11/22	2	0-0	0-0	0-0	0-1	1	0	0	0	0	0	0
vs. La Salle	11/24			Did N	lot Play -	Coach	's Dec	cision					
at Cleveland St.	12/2				lot Play -								
at Youngstown S	St.12/4			Did N	lot Play -	Coach	's Dec	cision					
IPFW	12/10	2	0-0	0-0	0-0	0-0	0	0	0	0	0	1	0
at Miami	12/13			Did N	lot Play -	Coach	's Dec	cision					
vs. #1/1 UNC	12/20	2	0-0	0-0	0-0	0-1	1	0	0	0	0	0	0
at UCF	12/22	1	0-1	0-0	0-0	0-0	0	0	0	0	0	0	0
at #10/15 Purdu	e12/28			Did N	lot Play -	Coach	's Dec	cision					
North Park	12/30	4	0-1	0-1	1-2	0-0	0	0	0	0	0	1	1
#25/RV Butler	1/3				lot Play -		's Dec	cision					
at Milwaukee	1/5	1	0-0	0-0	0-0	0-1	1	0	0	0	0	0	0
Detroit	1/8	2	0-0	0-0	2-2	1-0	1	0	0	0	0	0	2
Wright St.	1/10			Did N	lot Play -	Coach	's Dec	cision					
at UIC	1/15	2	0-0	0-0	0-0	0-1	1	0	0	1	0	0	0
at Loyola	1/17	0+	0-0	0-0	0-0	0-0	0	0	0	0	0	0	0
Milwaukee	1/22				lot Play -								
Green Bay	1/24			Did N	lot Play -	Coach	's Dec	cision					
at #13/13 Butler					lot Play -								
at Wright St.	2/5				lot Play -								
at Detroit	2/7			Did N	lot Play -	Coach	's Dec	cision					

					-	_	<u> </u>				ra.		
		ON HIG					CAF						
Points	2	2, Detroit	t (1/8/0	9)	Points			2,	Det	roit ((1/8/	(09)	ļ I
Rebounds		e times (Rebou	inds	1.				I.R. 1		/09)
Assists	-,		one	10/07/	Assist		-)			Nor		//	01)
		- • •		. (-			. ,			a a 1 a	
Steals	1, tv	vice (M.	R. 12/30)/08)	Steals			l, tw	ice (M.R	. 12/3	80/0	18)
Blocks		No	one		Blocks	5				Nor	ne		ļ I
FG Made		No	one		FG M	ade				Nor	ne		ļ I
3Pt Made			one		3Pt M					Nor			ļ I
								~	D .				
FT Made	2	2, Detroi	t (1/8/0	9)	FT Ma	ide		2,	Det	roit ((1/8/	09)	
Opponent	Date	GS Min	FG-FGA	3FG-FGA	FT-FTA	O-D	REB	PF	Α	то	Blk	Stl	Pts
MARIAN	11/15	8	1-2	0-0	0-0	0-0	0	0	1	0	0	0	2
UCF	11/18				lot Play -								
vs. San Diego	11/21	0+	0-0	0-0	0-0	0-0	0	0	0	0	0	0	0
vs. Iona	11/22	2	0-0	0-0	1-2	0-0	0	0	0	0	0	0	1
vs. La Salle	11/24				lot Play -								
at Cleveland St.	12/2	3	0-1	0-0	0-0	0-0	0	0	1	1	0	0	0
at Youngstown S		0+	0-0	0-0	0-0	0-0	0	0	0	0	0	0	0
IPFW	12/10	4	0-0	0-0	0-0	0-0	0	0	0	0	0	1	0
at Miami vs. #1/1 UNC	12/13 12/20	2	0-2	0-1	lot Play - 1-2	Loacr	rs Dec 1	ision	0	0	0	1	1
at UCF	12/20	2	0-2	0-1	0-0	0-1	1	0	0	1	0	0	0
at #10/15 Purdue	,	2	0-0	00	lot Play -			•	0	1	0	0	0
North Park	12/30	10	0-1	0-1	0-0	0-1	13 Dec	0	0	0	0	0	0
#25/RV Butler	1/3	10	01		lot Play -			-	Ŭ	Ŭ	Ŭ	Ŭ	Ŭ
at Milwaukee	1/5	2	0-3	0-2	0-0	0-0	0	0	0	0	0	0	0
Detroit	1/8	5	1-3	1-3	0-0	0-1	1	1	1	1	Õ	0	3
Wright St.	1/10	5	0-2	0-1	0-0	0-0	0	0	0	0	0	0	0
at UIC	1/15	7	0-2	0-2	0-0	0-0	0	2	0	0	0	0	0
at Loyola	1/17	1	0-0	0-0	0-0	0-0	0	0	0	0	0	0	0
Milwaukee	1/22				lot Play -								
Green Bay	1/24				lot Play -								
at #13/13 Butler					lot Play -								
at Wright St.	2/5	0+	0-0	0-0	0-0	0-0	0	2	0	0	0	0	0
at Detroit	2/7			Did N	lot Play -	Coach	i's Dec	ision					

	SEASON HIGHS		CAREER HIGHS
Points	3, Detroit (1/8/09)	Points	3, Detroit (1/8/09)
Rebounds	1, four times (M.R. 1/8/09)	Rebounds	1, four times (M.R. 1/8/09)
Assists	1, three times (M.R. 1/8/09)	Assists	1, three times (M.R. 1/8/09)
Steals	1, twice (M.R. 12/20/08)	Steals	1, twice (M.R. 12/20/08)
Blocks	None	Blocks	None
FG Made	1, twice (M.R. 1/8/09)	FG Made	1, twice (M.R. 1/8/09)
3Pt Made	1, Detroit (1/8/09)	3Pt Made	1, Detroit (1/8/09)
FT Made	1, twice (M.R. 12/20/08)	FT Made	1, twice (M.R. 12/20/08)



#11 NICK **SHELTON**

Guard * Freshman * 5'11" Frankenmuth, Mich./ Frankenmuth

- Walk-on has seen action in ten games this year for the Crusaders

- Corraled rebound Jan. 15 at UIC

- Hit both of his free throw attempts Jan. 8 against Detroit

- Pulled down defensive board at Milwaukee

- Scored first career point on a free throw Dec. 30 against North Park

- Grabbed a rebound against top-ranked UNC Dec. 20
- Recorded first career steal Dec. 10 against IPFW

- Picked up first career rebound Nov. 22 versus lona



#12 ANDREW FERRY

Guard * Freshman * 6'2" Milwaukee, Wis./ Milwaukee Lutheran

- Walk-on has taken to the court 15 times this year for Valpo

- Connected on first career 3-pointer Jan. 8 against Detroit; also registered a rebound and an assist - Saw career-best ten minutes of playing time Dec. 30 against North Park, grabbing one rebound

- Pulled down defensive rebound in two minutes of action Dec. 22 at UCF

- Corraled first career rebound Dec. 20 against topranked UNC, also registering a steal and hitting a free throw

- Scored first career basket in first game, Nov. 15 against Marian, in eight minutes of action while also handing out an assist

- Registered first career steal Dec. 10 against IPFW



Loyola at Valparaiso Feb. 13, 2009 - 7:05 p.m.

Men's Basketball Contact: Aaron Leavitt Aaron.Leavitt@valpo.edu 219.464.6953 (phone) * 219.464.5762 (fax) 1009 Union Street * Valparaiso, IN * 46383 www.valpoathletics.com

#14 HOWARD LITTLE

Guard * Sophomore * 6'3" Chicago, Ill./ Stoneridge [Calif.] School

- Second among regulars in scoring (9.3 ppg) and rebounding (4.8 rpg)

- Has reached double figures in six of the last seven games

- Scored career-high 28 points Jan. 24 vs. Green Bay on career-best nine FGs and six 3-pointers; also grabbed seven rebounds and handed out three assists - Tallied 11 points and registered a career-high five steals Jan. 22 in win over Milwaukee

- Paced Crusaders with then career-high 16 points Dec. 30 against North Park

- Saw career-high 37 minutes of action Dec. 28 at #10/15 Purdue, pulling down team-best ten rebounds - More than doubled previous career best for rebounds in first start of season Nov. 22 against lona, ripping down 14 caroms, including eight offensive



#15 ERIK BUGGS

Guard * Freshman * 6′0″ Memphis, Tenn./ Mitchell

- True freshman started first eight games of career - Scored in double figures in each of his first three career games, the first Valpo freshman to do so since Bryce Drew in 1994-95

- Leads team with 61 assists on the season

- Returned to the lineup with 14 points and a careerhigh seven rebounds Jan. 22 versus Milwaukee


- Put up ten points on 4-of-5 shooting Dec. 30 against North Park

- Dished out career-best eight assists at UCF Dec. 22 - Scored career-high 16 points on 6-of-10 shooting, including three triples, Nov. 21 versus San Diego while also grabbing season-best five rebounds - Debuted with 13 points and four assists against Marian Nov. 15

	Opponent	Date	GS	Min	FG-FGA	3FG-FGA	FT-FTA	O-D	REB	PF	Α	то	Blk	Stl	Pts
	MARIAN	11/15		24	3-4	0-0	2-2	2-3	5	1	4	1	0	3	8
	UCF	11/18		27	3-4	0-0	3-4	3-4	7	3	1	2	0	0	9
	vs. San Diego	11/21		20	3-8	1-3	0-2	1-1	2	5	0	0	0	1	7
	vs. Iona	11/22	*	33	1-12	1-3	3-6	8-6	14	3	1	1	0	2	6
	vs. La Salle	11/24	*	35	2-4	1-1	4-6	0-2	2	4	0	1	0	1	9
	at Cleveland St.	12/2	*	25	6-11	2-4	0-0	0-2	2	0	0	3	0	3	14
	at Youngstown S	t.12/4	*	23	1-2	1-1	0-0	3-3	6	4	3	2	0	0	3
	IPFW	12/10	*	24	4-6	1-3	2-4	1-1	2	4	1	1	0	1	11
	at Miami	12/13	*	32	1-4	0-2	2-4	1-2	3	1	4	4	0	1	4
1	vs. #1/1 UNC	12/20	*	28	4-9	1-2	0-2	2-2	4	1	0	2	0	1	9
	at UCF	12/22	*	21	2-5	2-4	0-0	1-2	3	3	1	2	0	0	6
	at #10/15 Purdue	2/28	*	37	3-10	0-3	2-3	2-8	10	2	2	3	0	2	8
	North Park	12/30	*	27	7-14	2-5	0-2	2-4	6	0	3	0	0	3	16
	#25/RV Butler	1/3	*	19	2-8	2-4	0-0	0-3	3	1	0	3	0	1	6
	at Milwaukee	1/5	*	27	3-7	1-3	0-0	5-4	9	4	0	1	0	1	7
	Detroit	1/8	*	21	0-1	0-1	2-4	4-2	6	2	0	2	0	1	2
	Wright St.	1/10	*	21	0-3	0-1	2-4	1-1	2	5	0	2	0	0	2
	at UIC	1/15	*	32	6-11	0-2	3-3	3-4	7	1	3	1	0	0	15
	at Loyola	1/17	*	33	5-7	1-2	1-2	2-3	5	4	2	2	1	0	12
	Milwaukee	1/22	*	31	5-10	0-2	1-1	2-0	2	1	2	1	0	5	11
	Green Bay	1/24	*	37	9-15	6-8	4-6	5-2	7	3	3	0	0	3	28
	at #13/13 Butler	1/30	*	37	2-5	2-4	0-0	0-4	4	4	4	6	0	2	6
	at Wright St.	2/5	*	30	6-9	2-5	0-0	1-1	2	5	0	4	0	2	14
	at Detroit	2/7	*	35	3-8	2-4	3-5	0-3	3	5	3	1	0	3	11

	SEAS	ON I	HIGI	IS				CA	REE	R H	IGH	IS		
Points	28,	Gre	en Ba	ıy (1/24	/09)	Points			28, C	Greet	n Bay	y (1/2	24/0	9)
Rebounds				(11/22)		Rebou	nds					$\frac{1}{11/2}$		
Assists				(11/ <u>22</u> / M.R. 1/		Assist		1						
							5							
Steals				ee (1/22		Steals						e(1/2)		
Blocks	1,	at L	loyola	ı (1/17/	(09)	Blocks		1,	three	e tim	les (N	И.R. 1	1/17	7/09)
FG Made	9,	Gree	en Ba	y (1/24,	/09)	FG Ma	ıde		9, G	reen	Bav	(1/2	$\frac{1}{4}/09$	9)
3Pt Made				y (1/24,		3Pt Ma	ahe					· (1/2		
								4						
FT Made	4,	twic	e (191.	R. 1/24	/09)	FT Ma	ue	4,	three	eum	ies (N	И.R. 1	1/24	709)
Opponent	Date	GS		FG-FGA	3FG-FGA		O-D	REB	PF	Α	то	Blk	Stl	Pts
MARIAN	11/15	*	23	6-10	1-2	0-0	1-2	3	0	4	4	0	2	13
UCF	11/18	*	28	3-7	1-2	4-8	0-2	2	5	4	5	0	3	11
vs. San Diego	11/21	*	29	6-10	3-4	1-2	1-4	5	5	0	6	0	1	16
vs. Iona	11/22	*	24	1-5	0-0	0-1	0-0	0	4	2	4	0	0	2
vs. La Salle	11/24 12/2	*	20 27	1-5 1-4	0-3 0-1	0-0 1-2	0-2	2	4	3 2	2	1	1	2
at Cleveland St. at Youngstown		*	27 34	1-4 2-9	0-1	1-2	1-1 3-1	2	2 3	2	3 4	0	1 2	3 5
IPFW	12/10	*	28	2-9 2-7	0-1	0-2	2-2	4	3	2	4	0	2	4
at Miami	12/13		15	0-1	0-0	0-2	1-1	2	1	2	2	0	0	0
vs. #1/1 UNC	12/20	*	29	2-4	1-1	3-6	0-2	2	5	2	3	0	1	8
at UCF	12/22		27	0-0	0-0	0-0	1-2	3	4	8	2	Õ	2	Õ
at #10/15 Purdu	ie12/28	*	29	1-3	0-0	0-4	0-4	4	4	1	4	0	1	2
North Park	12/30	*	22	4-5	2-2	0-0	0-1	1	1	5	2	0	1	10
#25/RV Butler	1/3	*	21	0-6	0-3	0-0	0-1	1	1	0	1	0	0	0
at Milwaukee	1/5	*	26	1-5	0-2	0-0	0-4	4	3	4	4	0	0	2
Detroit	1/8	*	19	1-2	0-0	1-3	2-3	5	2	3	1	0	0	3
Wright St.	1/10	*	16	1-4	1-3	0-0	0-5	5	1	0	3	0	0	3
at UIC	1/15					Not Play -								
at Loyola	1/17	*				Not Play -				~		~		
Milwaukee	1/22	*	26	6-10	0-0	2-3	2-5	7	3	2 4	1	0	0	14
Green Bay at #13/13 Butler	1/24 1/30	*	31 15	1-3 0-4	0-1 0-4	0-0 0-0	2-1 0-2	3 2	4 5	4	4 5	0	1 0	2 0
at Wright St.	2/5	*	32	0-4 3-6	0-4 1-3	0-0 1-3	0-2 2-1	2	5 4	4	5	0	1	8
at Detroit	2/3	*	32	3-0 4-10	0-4	1-3	0-1	3 1	4	4 5	2 5	0	2	0 9
at Detroit	2/1		52	4-10	0-4	1-2	0-1		1	0	5	0	2	3

	SEASON HIGHS		CAREER HIGHS
Points	16, vs. San Diego (11/21/08)	Points	16, vs. San Diego (11/21/08)
Rebounds		Rebounds	7, Milwaukee (1/22/09)
Assists	8, at UCF (12/22/08)	Assists	8, at UCF (12/22/08)
Steals	3, UCF (11/18/08)	Steals	3, UCF (11/18/08)
Blocks	1, vs. La Salle (11/24/08)	Blocks	1, vs. La Salle (11/24/08)
FG Made	6, three times (M.R. 1/22/09)	FG Made	6, three times (M.R. 1/22/09)
3Pt Made	3, vs. San Diego (11/21/08)	3Pt Made	3, vs. San Diego (11/21/08)
FT Made	4, UCF (11/18/08)	FT Made	4, UCF (11/18/08)



Loyola at Valparaiso Feb. 13, 2009 - 7:05 p.m.

Men's Basketball Contact: Aaron Leavitt Aaron.Leavitt@valpo.edu 219.464.6953 (phone) * 219.464.5762 (fax) 1009 Union Street * Valparaiso, IN * 46383 www.valpoathletics.com

#22 LOGAN JONES

Guard * Freshman * 6'2" Madison, Ind./ Madison

- Scored a career-high ten points at #13/13 Butler Jan. 30, knocking down five free throws in the process

- Matched then season-high with eight points Jan. 17 in 29 minutes at Loyola

- Handed out career-best seven assists in careerhigh 30 minutes of action Jan. 15 at UIC

- Scored five points and dishing out four assists without a turnover Jan. 3 against #25/RV Butler

- Filled up stat sheet at Youngstown State Dec. 4, scoring four points while tallying three rebounds, three assists and three steals

- Posted career-best eight points while also registering three steals against San Diego Nov. 21

- Pulled down game-high eight rebounds in debut versus Marian Nov. 15



#33 JAKE DIEBLER

Guard * Senior * 6'3" Upper Sandusky, Ohio/ Upper Sandusky

- Has started each of Valpo's last 91 games dating back to start of sophomore season

- Has played all 40 minutes in each of the Crusaders' last six contests

- Connected on five 3-pointers for the second straight game Jan. 24 against Green Bay, going for 17 points

- Set new career highs for points (19), field goals (7), and 3-pointers (5) in leading Crusaders to win Jan. 22 versus Milwaukee

- Had streak of 206 minutes without a turnover snapped in second half Jan. 10 vs. Wright State - Scored 15 points Jan. 8 against Detroit, all in the

game's first 18 minutes - Connected on four 3-pointers on way to 15 points

- Connected on four 3-pointers on way to 15 points Dec. 4 at Youngstown State

	Opponent	Date	GS M	in F	G-FGA	3FG-FGA	FT-FTA	O-D	REB	PF	Α	то	Blk	Stl	Pts
	MARIAN	11/15	1	8	0-5	0-1	1-3	1-7	8	3	4	2	0	2	1
	UCF	11/18	1	9	1-2	0-1	0-0	0-1	1	0	0	0	0	0	2
	vs. San Diego	11/21	1	4	3-5	0-1	2-4	0-0	0	5	1	1	0	3	8
	vs. Iona	11/22	1	3	1-5	1-2	2-2	0-0	0	2	1	0	0	2	5
	vs. La Salle	11/24	1	1	0-3	0-0	0-0	0-0	0	3	2	1	0	1	0
	at Cleveland St.	12/2		3	0-1	0-0	0-0	0-0	0	0	2	1	0	0	0
	at Youngstown S	t.12/4	1	2	2-3	0-1	0-0	0-3	3	2	3	3	0	3	4
	IPFW	12/10	1	6	0-7	0-1	1-2	0-0	0	0	1	0	0	0	1
	at Miami	12/13		2	0-0	0-0	0-0	0-0	0	1	0	0	0	0	0
	vs. #1/1 UNC	12/20				Did N	lot Play -	Suspe	ension						
	at UCF	12/22				Did N	lot Play -	Suspe	ension						
	at #10/15 Purdue	2/28		1	0-0	0-0	0-0	0-0	0	1	0	2	0	0	0
	North Park	12/30		7	2-2	0-0	0-0	1-2	3	2	2	1	0	0	4
	#25/RV Butler	1/3	1	7	2-5	0-2	1-1	0-1	1	2	4	0	0	2	5
	at Milwaukee	1/5	1	1	2-3	1-1	0-0	0-0	0	1	0	1	1	1	5
r	Detroit	1/8		1	1-5	1-2	2-2	2-1	3	1	1	2	0	0	5
	Wright St.	1/10	1	5	1-3	0-0	1-2	0-0	0	5	1	2	0	0	3
	at UIC	1/15	3	0	1-6	1-3	0-0	1-2	3	4	7	5	0	0	3
	at Loyola	1/17		9	3-8	1-3	1-1	1-1	2	2	1	3	0	0	8
	Milwaukee	1/22		4	0-3	0-0	1-2	1-1	2	1	1	0	0	0	1
•	Green Bay	1/24		5	0-2	0-0	0-0	0-0	0	0	2	0	0	1	0
	at #13/13 Butler	1/30		2	2-4	1-1	5-6	0-1	1	5	2	0	0	0	10
•	at Wright St.	2/5		6	2-3	1-1	0-2	1-2	3	4	1	4	0	0	5
	at Detroit	2/7		3	0-1	0-1	4-4	0-2	2	1	1	2	0	1	4

$ \begin{array}{ c c c c c c c c c c c c c c c c c c c$
Rebounds8, Marian (11/15/08)Rebounds8, Marian (11/15/08)Assists7, at UIC (1/15/09)Rebounds8, Marian (11/15/08)Steals3, twice (M.R. 12/4/08)Steals3, twice (M.R. 12/4/08)Blocks1, at Milwaukee (1/5/09)Steals3, twice (M.R. 1/17/09)FG Made3, twice (M.R. 1/17/09)Steals3, twice (M.R. 1/17/09)PF Made1, six times (M.R. 2/5/09)FG Made3, twice (M.R. 1/17/09)PT Made5, at Butler (1/30/09)FT Made5, at Butler (1/30/09)OpponentDateGSMin FG-FGA3FG-FGAMARIAN11/15*262-52-4UCF11/18*363-42-3Vs. San Diego11/21*361-60-0Vs. La Salle11/24*331-7IPFW12/10*363-102-8At Miami12/13*383-62-5At Miami12/13*383-62-5At Miami12/13*383-62-5At Miami12/13*383-62-5At Miami12/13*383-62-5At Miami12/13*383-62-5At Miami12/13*383-62-5At Miami12/13*383-62-5At Miami12/13*383-62-5At Miami12/13*38 </th
Rebounds8, Marian (11/15/08)Rebounds8, Marian (11/15/08)Assists7, at UIC (1/15/09)Rebounds8, Marian (11/15/08)Steals3, twice (M.R. 12/4/08)Steals3, twice (M.R. 12/4/08)Blocks1, at Milwaukee (1/5/09)Steals3, twice (M.R. 1/17/09)FG Made3, twice (M.R. 1/17/09)Steals3, twice (M.R. 1/17/09)PF Made1, six times (M.R. 2/5/09)FG Made3, twice (M.R. 1/17/09)PT Made5, at Butler (1/30/09)FT Made5, at Butler (1/30/09)OpponentDateGSMin FG-FGA3FG-FGAMARIAN11/15*262-52-4UCF11/18*363-42-3Vs. San Diego11/21*361-60-0Vs. La Salle11/24*331-7IPFW12/10*363-102-8At Miami12/13*383-62-5At Miami12/13*383-62-5At Miami12/13*383-62-5At Miami12/13*383-62-5At Miami12/13*383-62-5At Miami12/13*383-62-5At Miami12/13*383-62-5At Miami12/13*383-62-5At Miami12/13*383-62-5At Miami12/13*38 </td
Assists7, at UIC $(1/15/09)$ Assists7, at UIC $(1/15/09)$ Steals3, twice (M.R. 12/4/08)Assists7, at UIC $(1/15/09)$ Blocks1, at Milwaukee $(1/5/09)$ Steals3, twice (M.R. 12/4/08)Blocks1, at Milwaukee $(1/5/09)$ FG Made3, twice (M.R. 1/17/09)3Pt Made1, six times (M.R. 2/5/09)FG Made3, twice (M.R. 1/17/09)3Pt Made5, at Butler $(1/30/09)$ Steals1, at Milwaukee $(1/30/09)$ OpponentDateGSMin FG-FGA3FG-FGAMARIAN11/15*262-52-4UCF11/18*363-42-3001.454520311/22*310-20-24-4Vs. La Salle11/24*361-60-41-111/24*363-102-80-01-23411/12*363-102-80-01-23vs. La Salle11/24*363-102-80-01-2340021PFW12/10*363-102-80-01-23110110vs. La Salle11/24*383-62-52-21-330028at Miami12/13*383-62-52-21-330022at M
Steals3, twice (M.R. 12/4/08)Steals3, twice (M.R. 12/4/08)Blocks1, at Milwaukee (1/5/09)FG Made3, twice (M.R. 1/17/09)FG Made3, twice (M.R. 1/17/09)Blocks1, at Milwaukee (1/5/09)FT Made1, six times (M.R. 2/5/09)FG Made3, twice (M.R. 1/17/09)PT Made5, at Butler (1/30/09)PT Made1, six times (M.R. 2/5/09)FT Made5, at Butler (1/30/09)PT Made5, at Butler (1/30/09)OpponentDateGSMin FG-FGA3FG-FGAMARIAN11/15*262-52-40.CF11/18*363-42-30.0011/12*361-60-411/12*310-20-24. San Diego11/24*331-711/22*310-20-24. Cleveland St.12/2*310.20.22-51-30.30.433-101PFW12/10*363. 10/22-21-333. 2403. 32-40-03. 433-103. 52-1133. 62-52-23. 71-20-03. 83-62-53. 102-11-43. 102-13. 103. 10-33. 11103. 11103. 120.03. 1110 </td
Blocks1, at Milwaukee (1/5/09)Blocks1, at Milwaukee (1/5/09)FG Made3, twice (M.R. 1/17/09)3, twice (M.R. 1/17/09)3, twice (M.R. 1/17/09)JPt Made1, six times (M.R. 2/5/09)Jat Butler (1/30/09)JFT Made5, at Butler (1/30/09)JJfOpponentDateGSMin FG-FGASFG-FGAFT-FTAO-DREBPFATOBlkStlPtsMARIAN11/15*262-52-40-00-11130016VS. San Diego11/21*363-42-30-01-45452038vs. San Diego11/21*361-60-41-1245210033vs. Iona11/22*310-20-24-40-114110225at Cleveland St.12/2*331-71-62-21-12521025at Miami12/13*383-62-52-21-45311022at Cleveland St.12/13*383-62-52-21-453110222at Milami12/13*383-62-52-21-453
$ \begin{array}{c c c c c c c c c c c c c c c c c c c $
$ \begin{array}{c c c c c c c c c c c c c c c c c c c $
$ \begin{array}{c c c c c c c c c c c c c c c c c c c $
FT Made 5, at Butler (1/30/09) FT Made 5, at Butler (1/30/09) Opponent MARIAN Date 11/15 GS * Min FG-FGA 26 2-5 2-4 0-0 REB 1 PF A TO Bik Stil Pts MARIAN UCF 11/15 * 26 2-5 2-4 0-0 0-1 1 1 3 0 0 1 6 VS. San Diego 11/21 * 36 1-6 0-4 1-1 2-4 6 5 1 1 0 0 3 8 vs. San Diego 11/21 * 36 1-6 0-4 1-1 2-4 6 5 1 1 0 0 3 vs. La Salle 11/24 * 33 1-7 1-6 2-2 1-1 2 5 2 1 0 2 5 at Cleveland St. 12/2 * 20 2-5 1-3 0-0 0-0 0 1 1
Opponent Date GS Min FG-FGA 3FG-FGA FT-FTA O-D REB PF A TO Blk Stl Pts MARIAN 11/15 * 26 2-5 2-4 0-0 0-1 1 1 3 0 0 1 6 UCF 11/18 * 36 3-4 2-3 0-0 1-4 5 4 5 2 0 3 8 vs. San Diego 11/21 * 36 1-6 0-4 1-1 2-4 6 5 1 1 0 0 3 vs. Iona 11/22 * 31 0-2 0-2 4-4 0-1 1 4 1 1 0 2 4 vs. La Salle 11/24 * 33 1-7 1-6 2-2 1-1 2 5 2 1 0 2 5 at Cleveland St. 12/2
MARIAN 11/15 * 26 2-5 2-4 0-0 0-1 1 1 3 0 0 1 6 UCF 11/18 * 36 3-4 2-3 0-0 1-4 5 4 5 2 0 3 8 vs. San Diego 11/21 * 36 1-6 0-4 1-1 2-4 6 5 1 1 0 0 3 8 vs. Iona 11/22 * 31 0-2 0-2 4-4 0-1 1 4 1 1 0 0 3 8 vs. Iona 11/22 * 31 0-2 0-2 4-4 0-1 1 4 1 1 0 0 3 vs. Ia Salle 11/24 * 33 1-7 1-6 2-2 1-1 2 5 2 1 0 2 4 at Cleveland St. 12/2 * 36 3-10 2-8 0-0 1-2 3 3 2 4 0 3
UCF 11/18 * 36 3-4 2-3 0-0 1-4 5 4 5 2 0 3 8 vs. San Diego 11/21 * 36 1-6 0-4 1-1 2-4 6 5 1 1 0 0 3 vs. Iona 11/22 * 31 0-2 0-2 4-4 0-1 1 4 1 1 0 2 4 vs. La Salle 11/24 * 33 1-7 1-6 2-2 1-1 2 5 2 1 0 2 4 vs. La Salle 11/24 * 33 1-7 1-6 2-2 1-1 2 5 2 1 0 2 5 at Cleveland St. 12/2 * 20 2-5 1-3 0-0 0-0 0 1 1 0 0 5 3 1 1 0 0 5 3 1 1 0 1 10 0 2 8 3 15
vs. San Diego 11/10 * 36 3-4 2-3 0-0 1-4 3 4 3 2 0 3 0 vs. San Diego 11/21 * 36 1-6 0-4 1-1 2-4 6 5 1 1 0 0 3 vs. Iona 11/21 * 33 1-7 1-6 2-2 1-1 2 5 2 1 0 2 4 vs. La Salle 11/24 * 33 1-7 1-6 2-2 1-1 2 5 2 1 0 2 5 at Cleveland St. 12/2 * 20 2-5 1-3 0-0 0 0 1 1 0 0 5 at Youngstown St.12/4 * 36 3-10 2-8 0-0 1-2 3 4 3 0 0 2 8 at Miami 12/10 * 36 3-10 2-5 2-2 1-4 5 3 1 1 0 2 <
vs. Iona 11/22 * 31 0-2 0-2 4-4 0-1 1 4 1 1 0 2 4 vs. Iona 11/22 * 33 1-7 1-6 2-2 1-1 2 5 2 1 0 2 4 vs. La Salle 11/24 * 33 1-7 1-6 2-2 1-1 2 5 2 1 0 2 4 vs. La Salle 11/24 * 33 1-7 1-6 2-2 1-1 2 5 2 1 0 2 5 at Cleveland St. 12/2 * 20 2-5 1-3 0-0 0-0 0 1 1 0 0 5 at Youngstown St.12/4 * 36 3-9 4-7 3-5 2-1 3 3 2 4 0 3 15 IPFW 12/10 * 36 3-6 2-5 2-2 1-4 5 3 1 1 0 2 2
vs. La Salle 11/24 * 33 1-7 1-6 2-2 1-1 1 4 1 1 0 2 4-4 vs. La Salle 11/24 * 33 1-7 1-6 2-2 1-1 2 5 2 1 0 2 5 at Cleveland St. 12/2 * 20 2-5 1-3 0-0 0-0 0 1 1 0 0 5 at Youngstown St.12/4 * 36 4-9 4-7 3-5 2-1 3 3 2 4 0 3 15 IPFW 12/10 * 36 3-10 2-8 0-0 1-2 3 4 3 0 0 2 8 at Miami 12/10 * 36 3-10 2-8 0-0 1-2 3 4 3 0 0 2 8 at Miami 12/13 * 38 3-6 2-5 2-2 1-4 5 3 1 1 0 1 10 <td< td=""></td<>
at Cleveland St. 12/2 * 20 2-5 1-3 0-0 0-0 0 0 1 1 0 0 5 at Cleveland St. 12/2 * 36 4-9 4-7 3-5 2-1 3 3 2 4 0 3 15 IPFW 12/10 * 36 3-10 2-8 0-0 1-2 3 4 3 0 0 2 8 at Miami 12/13 * 38 3-6 2-5 2-2 1-4 5 3 1 1 0 1 10 1 10 1 10 1 10 1 10 1 10 1 10 1 10 1 10 1 10 1 10 1 10 1 10 2 2 10 1 1 0 1 1 0 2 2 10 1 1 0 2 2 10 1 6 1 10 1 1 1 1 1
at Youngstown St. 12/2 * 36 4-9 4-7 3-5 2-1 3 3 2 4 0 3 15 IPFW 12/10 * 36 3-10 2-8 0-0 1-2 3 4 3 0 0 2 8 at Miami 12/13 * 38 3-6 2-5 2-2 1-4 5 3 1 1 0 1 10 vs. #1/1 UNC 12/20 * 27 1-2 0-0 0-0 0-1 1 4 1 1 0 2 2 at UCF 12/22 * 34 2-7 2-7 0-0 0-1 1 4 2 1 0 1 6 at UCF 12/22 * 34 2-7 2-7 0-0 0-1 1 4 2 1 0 1 6 at UCF 12/22 * 34 2-7 2-7 0-0 0-1 1 4 2 0 1 6
ar Hourigatown dr. 12/10* 36 $4-3$ $4-7$ $3-6$ $2-1$ $3-5$ $2-4$ $6-6$ $7-8$ IPFW $12/10$ * 36 $3-10$ $2-8$ $0-0$ $1-2$ 3 $4-3$ $0-0$ $2-8$ at Miami $12/13$ * 38 $3-6$ $2-5$ $2-2$ $1-4$ $5-3$ $1-1$ $0-1$ $1-0$ vs. #1/1 UNC $12/20$ * 27 $1-2$ $0-0$ $0-0$ $0-1-1$ $1-4$ $1-1$ $0-2$ 2 at UCF $12/22$ * 34 $2-7$ $2-7$ $0-0$ $0-1-1$ $1-4$ $2-1$ $0-1-6$ at #10/15 Purdue12/28* 38 $4-9$ $3-8$ $2-2$ $0-3-3$ $1-2$ 0 $1-13$ North Park $12/30$ * 31 $0-3$ $0-3$ $1-2-3$ $1-1$ $0-0-2$ 0
at Miami 12/13 * 38 3-6 2-5 2-2 1-4 5 3 1 1 0 1 10 vs. #1/1 UNC 12/20 * 27 1-2 0-0 0-0 0-1 1 4 1 1 0 2 2 at UCF 12/22 * 34 2-7 2-7 0-0 0-1 1 4 2 1 0 1 6 at #10/15 Purdue12/28 * 38 4-9 3-8 2-2 0-3 3 1 2 0 0 1 13 North Park 12/30 * 31 0-3 0-3 0-0 1-2 3 1 1 0 2 0
vs. #1/1 UNC 12/20 * 27 1-2 0-0 0-1 1 4 1 1 0 2 2 at UCF 12/22 * 34 2-7 2-7 0-0 0-1 1 4 2 1 0 1 6 at #10/15 Purdue12/28 * 38 4-9 3-8 2-2 0-3 3 1 2 0 0 1 13 North Park 12/30 * 31 0-3 0-3 0-0 1-2 3 1 1 0 0 2 0
at UCF 12/22 * 34 2-7 2-7 0-0 0-1 1 4 2 1 0 1 6 at #10/15 Purdue12/28 * 38 4-9 3-8 2-2 0-3 3 1 2 0 0 1 13 North Park 12/30 * 31 0-3 0-3 0-0 1-2 3 1 1 0 0 2 0
at #10/15 Purdue12/28 * 38 4-9 3-8 2-2 0-3 3 1 2 0 0 1 13 North Park 12/30 * 31 0-3 0-3 0-0 1-2 3 1 1 0 0 2 0
North Park 12/30 * 31 0-3 0-3 0-0 1-2 3 1 1 0 0 2 0
#25/RV Butler 1/3 * 29 1-2 1-1 2-2 1-0 1 3 0 0 0 1 5
at Milwaukee 1/5 * 31 1-3 1-3 1-2 2-0 2 1 2 0 0 1 4
Detroit 1/8 * 25 4-6 3-5 4-4 0-1 1 2 0 0 0 3 15
Wright St. 1/10 * 31 3-5 2-4 1-2 2-1 3 3 1 1 0 0 9
at UIC 1/15 * 14 1-2 1-2 0-0 0-0 0 2 0 2 0 0 3
at Loyola 1/17 * 40 2-3 1-2 0-0 0-3 3 2 2 3 0 3 5
Milwaukee 1/22 * 40 7-13 5-9 0-0 1-3 4 3 1 1 0 2 19
Green Bay 1/24 * 40 5-11 5-10 2-3 1-0 1 4 0 0 0 1 17
at #13/13 Butler 1/30 * 40 1-3 1-2 1-1 0-3 3 2 1 1 0 2 4
at Wright St. 2/5 * 40 1-7 1-7 0-0 1-1 2 2 1 0 0 0 3
at Detroit 2/7 * 40 0-5 0-3 0-0 1-1 2 4 2 1 0 1 0

	SEASON HIGHS		CAREER HIGHS
Points	19, Milwaukee (1/22/09)	Points	19, Milwaukee (1/22/09)
Rebounds	6, vs. San Diego (11/21/08)	Rebounds	7, twice (M.R. 2/5/08)
Assists	5, UCF (11/18/08)	Assists	6, twice (M.R. 3/8/08)
Steals	3, four times (M.R. 1/17/09)	Steals	4, four times (M.R. 12/22/07)
Blocks	None	Blocks	2, vs. UMES (11/23/07)
FG Made	7, Milwaukee (1/22/09)	FG Made	7, Milwaukee (1/22/09)
3Pt Made	5, twice (M.R. 1/24/09)	3Pt Made	5, twice (M.R. 1/24/09)
FT Made	4, twice (M.R. 1/8/09)	FT Made	6, three times (M.R. 12/6/07)

2008-2009 Valparaiso Men's Basketball Valparaiso Combined Team Statistics (as of Feb 09, 2009) All games

RECOR			/ERAI	L	н	IOME			WAY			NEU		L	_						
ALL GA		-			6-18			5-4			1-10			-	-4						
CONFE NON-C			F		3-10 3-8			2-3 3-1			1-7 0-3				-0 -4						
Non-o			-		5.0			51			0.0			0	-						
				Total	- i	3-Poii		F-Thro	1		Rebou	inds									
## Player	gp-gs	min	avg	fg-fga	fg%	3fg-fga	3fg%	ft-fta	ft%	off	def	tot	avg		dq	а		blk		pts	avg
00 IGBAVBOA, Urule	23-22			92-196	.469	3-23		81-123	.659	30	101	131	5.7	60	2	51	58		13	268	11.7
14 LITTLE, Howard	24-21			81-177	.458	28-67	.418	34-60	.567	49	67	116	4.8	66	4	37	45	1	36	224	9.3
10 McPHERSON, Brando	5-1		15.0		.469	7-17	.412	9-12	.750	0	5	5	1.0	6	0	7	6	0	3	46	9.2
01 ROGERS, Michael	24-22			83-204	.407	23-80	.288	21-34	.618	36	77	113	4.7	47	0	33	48	2		210	8.8
33 DIEBLER, Jake	24-24			52-135			.370	25-30	.833	18	38	56	2.3	67	2	35	22	0	34	169	7.0
03 HASKINS, De'Andre	24-4			45-138	.326	26-85	.306	20-31	.645	16	51	67	2.8	63	3	30	38	5		136	5.7
15 BUGGS, Erik	22-20			46-120	.383	10-36	.278	15-40	.375	18	47	65	3.0	65	4	61	68 25	1	19 11	117	5.3 4.7
02 FUMEY, Benjamin	17-2		16.5 11.9	36-82 41-86	.439 .477	1-6 3-14	.167 .214	7-16 12-23	.438 .522	20 17	34 22	54 39	3.2 1.6	33 44	0 0	5 9	25 25	8	11 1	80 97	4.7
05 WITT, Cameron 22 JONES, Logan	24-4 22-0		13.6	23-76	.303	7-21	.333	21-31	.677	8	22	39	1.5	44	3	37	30	0	16	74	4.0 3.4
22 JONES, Logan 12 FERRY, Andrew	15-0	51	3.4	2-16	.303	1-10	.100	21-31	.500	1	24	32 4	0.3	45	0	37	30	0	2	74	0.5
11 SHELTON, Nick	10-0	22		0-3	.000	0-1	.000	3-4	.750	1	4	5	0.5	0	0	0	2	0	2	3	0.3
Team	10-0	22	2.2	0-3	.000	0-1	.000	J-4	.750	44	39	83	0.5	2	0	0	2	0	Z	5	0.5
Total	24	4825		516-1265	408	149-468	318	250-408	.613	258	512		32.1	504	18	308	371	35	181	1431	59.6
Opponents	24	4825		504-1188		172-490		381-571	.667		557		34.0	428	-	316	365				65.0
TEAM STATISTICS		VAL	.PO	OF	<u>PP</u>			Date	0	ppone	ent							Scor	re		Att.
SCORING		1	431	150	61			11/15/08		ARIAN	N					W		87-5			396
Points per game		5	59.6	65	0.0			11/18/08		CF						W		69-5			764
Scoring margin			-5.4		-			11/21/08 11/22/08		San I Iona	Diego					L		66-7 55-7			095 257
FIELD GOALS-ATT		516-1		504-118				11/24/08		: LaSa	ille					L Lo		70-7			512
Field goal pct			408	.42				12/2/08		Cleve		State				L		42-6			574
3 POINT FG-ATT		149-	468	172-49	90		*	12/4/08	at	Youn	gstow	n Stat	е			W		68-5	7		667
3-point FG pct			318	.3				12/10/08		FW						L		46-6			689
3-pt FG made per game			6.2		.2			12/13/08 12/20/08		Miam ; #1/1		Carol	no			L		50-6 63-8			467 645
FREE THROWS-ATT		250-		381-5				12/22/08		UCF	NUIT	Caroi	Па			L		60-8			170
Free throw pct			613	.60				12/28/08		#10/1	5 Pur	due				L		45-5			916
F-Throws made per game			0.4	15				12/30/08		ORTH		K				W		78-4			062
REBOUNDS			770		17			01/03/09		25 BU						L		62-7			737
Rebounds per game			32.1	34	.0			01/05/09 01/08/09		Milwa ETRO						L W		47-6 64-4			006 452
Rebounding margin			-2.0	0 '	- 1/			01/10/09		RIGH		TF				L		48-6			653
ASSISTS			308		16			01/15/09		UIC						L		52-7			323
Assists per game TURNOVERS			2.8 371	13	65.2			01.17.09		Loyol						L		56-7			906
Turnovers per game			5.5	15				01/22/09								w		63-5			621
Turnover margin			-0.2	15	-			01/24/09 01/30/09		REEN #13/1		٥r				L		76-8 51-5			274 623
Assist/turnover ratio			0.2	0).9			2/5/09		Wrigh						L		58-6			618
STEALS			181		86			2/7/09		Detro						L		55-5			986
Steals per game			7.5		.8								·								
BLOCKS			35		79			U.S. Virgi			radise	Jam	(St. II	nomas	s, U.S	S.V.I.)					
Blocks per game			1.5		.3		=	Conferen	ce gan	le											
ATTENDANCE		27	648	6470																	
Home games-Avg/Game			072	11-42																	
Neutral site-Avg/Game			-	4-43	77																
	-1 0																				
	<u>st 2n</u> 43 77			otals 1431																	
•	43 77 08 83			1431 1561																	
		-																			

2008-2009 Valparaiso Men's Basketball Valparaiso Combined Team Statistics (as of Feb 11, 2009) Conference games

	RECORD: ALL GAMES CONFERENCE NON-CONFERENCE					<mark>/ERAL</mark> 3-10 3-10	L	Н	2-3 2-3			<u>WAY</u> 1-7 1-7				TRA 1-0 1-0	AL.	_				
				E		0-0			0-0			0-0				-0						
	2			r	Total		3-Poi		F-Thro			Rebou										
##	Player	gp-gs	min 41		fg-fga	fg%	3fg-fga	3fg%	ft-fta	ft%	off	def	tot	avg		dq	<u>a</u>		blk		pts 20	avg
10	McPHERSON, Brando	2-0		20.5	9-20	.450	4-10	.400	8-10	.800	0	3	3	1.5	5	0	3	3	0	2	30	15.0
00	IGBAVBOA, Urule	12-11		28.5	56-113	.496	3-15 19-41	.200	46-69	.667	18	60 32	78 58	6.5	32	1	34	33 28	14		161	13.4
14	LITTLE, Howard DIEBLER, Jake	13-13 13-13		32.8	48-97 32-74	.495	26-58	.463 .448	16-25 14-19	.640 .737	26 11	32 14	25	4.5 1.9	39 31	3	20 13	20 14	1	21 17	131 104	10.1 8.0
33	ROGERS, Michael	13-13			32-74 36-102	.432	13-43	.440	14-19	.737	17	49	25 66	5.1	24	0 0	21	32	1	8	104	8.0 7.8
01 15	BUGGS, Erik	11-11		29.2		.317	2-22	.302	7-17	.412	12	25	37	3.4	24	1	27	33	0	7	49	4.5
22	JONES, Logan	13-0		16.1	16-47	.340	6-15	.400	15-20	.750	6	14	20	1.5	23	2	26	23	1	8	53	4.1
03	HASKINS, De'Andre	13-0		16.9	18-68	.265	12-47	.255	4-7	.571	9	27	36	2.8	31	2	14	18		15	52	4.0
05	WITT, Cameron	13-1		12.8	16-44	.205	2-8	.250	5-13	.385	11	12	23	1.8	27	2	7	13	5	0	39	3.0
03	FUMEY, Benjamin	6-1		16.7	8-30	.267	0-0	.000	1-2	.500	5	12	18	3.0	13	0	0	9	0	3	17	2.8
11	SHELTON, Nick	4-0	5	1.3	0-0	.000	0-0	.000	2-2	1.000	1	2	3	0.8	0	0	0	1	0	0	2	0.5
	FERRY, Andrew	8-0	23	2.9	1-11	.000	1-8	.125	0-0	.000	0	1	1	0.0	5	0	2	2		0	3	0.4
12	Team	0-0	23	2.7	1-11	.071	1-0	.125	0-0	.000	25	25	50	0.1	2	0	2	2	0	0	5	0.4
	Total	13	2600		260-669	389	88-267	330	134-208	.644	141	277		32.2		9	167	209	25	88	742	57.1
	Opponents	13	2600		266-640		87-258		210-309	.680	138	294		33.2			165	186			829	63.8
	opponontsiinii	10	2000		200 010		07 200	.007	210 007	.000	100	271	102	00.2	220		100	100	10	107	027	00.0
TE	AM STATISTICS		VAL	PO	OP	Р			Date	0	opone	ent							Scor	re		Att.
SC	ORING			742	82	29		*	12/2/08	at	Cleve	eland S	State				L		42-6	6		574
Р	oints per game		5	57.1	63	.8			12/4/08				n Stat	е			W		68-5			667
S	coring margin			-6.7		-			01/03/09		25 BU						L		62-7			737
FIE	ELD GOALS-ATT		260-	669	266-64	40			01/05/09 01/08/09		Milwa ETRO						L		47-6 64-4			006 452
F	ield goal pct			389	.41	16			01/10/09			T STA	TF				L		04-4 48-6			452 653
3 F	POINT FG-ATT		88-	267	87-25	58			01/15/09		UIC	1017					L		52-7			323
3	-point FG pct			330	.33	37			01.17.09		Loyol						L		56-7			906
3	-pt FG made per game			6.8	6	.7			01/22/09		ILWA						W		63-5			621
FR	EE THROWS-ATT		134-	208	210-30	09			01/24/09 01/30/09		REEN		lor				L		76-8 51-5			274 623
F	ree throw pct			644	.68	80			2/5/09			3 Butl nt Stat					L		58-6			618
F	-Throws made per game		1	0.3	16				2/7/09		Detro		0				L		55-5			986
RE	BOUNDS			418	43																	
	ebounds per game			32.2	33	5.2			U.S. Virgi			radise	Jam	(St. Tł	nomas	s, U.S	S.V.I.)					
	ebounding margin			-1.1		-		* =	Conferen	ce gan	ne											
	SISTS			167	16																	
	ssists per game			2.8	12																	
	RNOVERS			209		86																
	urnovers per game			16.1	14	.3																
	urnover margin			-1.8		-																
	ssist/turnover ratio			0.8).9																
	EALS			88		07																
	teals per game			6.8		8.2																
	OCKS			25		40																
	locks per game			1.9		6.1																
	TENDANCE			737	2770																	
	ome games-Avg/Game		5-3	347	8-346																	
N	eutral site-Avg/Game			-	0	-0																
Sci	ore by Periods 1	st 2n	oT h	tals																		
		45 39		742																		
	•	76 45		829																		
24	,	- 10	-																			

Official Basketball Box Score -- Game Totals -- Final Statistics Valparaiso vs Detroit 2/7/09 4:05 p.m. at Calihan Hall (Detroit, Mich.)

Valparaiso 55 • 6-18 (3-10 HL)

			Total	3-Ptr		Re	boun	ds							
##	Player		FG-FGA	FG-FGA	FT-FTA	Off	Def	Tot	PF	TP	Α	то	Blk	Stl	Min
00	IGBAVBOA, Urule	f	4-10	0-1	0-2	1	5	6	5	8	3	2	1	0	30
01	ROGERS, Michael	g	5-10	1-4	1-5	0	4	4	2	12	0	4	0	0	28
14	LITTLE, Howard	g	3-8	2-4	3-5	0	3	3	5	11	3	1	0	3	35
15	BUGGS, Erik	g	4-10	0-4	1-2	0	1	1	1	9	5	5	0	2	32
33	DIEBLER, Jake	g	0-5	0-3	0-0	1	1	2	4	0	2	1	0	1	40
03	HASKINS, De'Andre		1-2	1-1	0-0	0	1	1	1	3	0	1	0	0	9
05	WITT, Cameron		3-3	1-1	1-4	2	0	2	3	8	0	1	0	0	18
22	JONES, Logan		0-1	0-1	4-4	0	2	2	1	4	1	2	0	1	8
	Team					8	1	9							
	Totals		20-49	5-19	10-22	12	18	30	22	55	14	17	1	7	200
3	FG % 1st Half:9-2142.9%FG % 1st Half:1-520.0%FT % 1st Half:7-1643.8%	2r	nd half: 4	-28 39.3 -14 28.6 3-6 50.6	5% Gar	me:	20-49 5-19 10-22	2	0.8% 6.3% 5.5%						Deadball Rebounds 8

Detroit 56 • 7-16 (2-11 HL)

			Total	3-Ptr		Re	boun	ds _							
##	Player		FG-FGA	FG-FGA	FT-FTA	Off	Def	Tot	PF	TP	Α	то	Blk	Stl	Min
15	KENNEDY, Thomas	f	1-8	0-1	1-5	2	1	3	2	3	0	1	1	2	26
23	HAYES, Chris	f	8-11	0-0	4-4	3	6	9	3	20	0	1	0	2	32
55	BENNETT, Jason	С	1-4	0-0	0-2	2	2	4	3	2	0	0	2	0	12
11	PAYNE, Woody	g	1-5	0-0	1-2	0	2	2	1	3	5	6	2	3	37
24	STEPHENS, Eulis	g	3-5	0-1	4-6	0	4	4	2	10	2	1	0	1	27
04	JANER, Ryan		0-1	0-0	2-2	0	0	0	0	2	0	0	0	0	1
05	FOSTER, Donavan		0-1	0-0	0-0	0	0	0	1	0	1	1	0	0	7
21	JOKIC, Nemanja		2-3	0-1	0-1	1	2	3	2	4	5	2	0	0	24
25	FEE, Jordan		0-0	0-0	0-0	0	0	0	3	0	1	1	0	0	6
30	BLUE, Eugene		1-1	0-0	0-0	0	1	1	2	2	0	4	0	0	9
42	HARRINGTON, Michael		2-3	0-0	6-7	0	3	3	1	10	0	0	1	2	19
	Team					1	0	1				1			
	Totals		19-42	0-3	18-29	9	21	30	20	56	14	18	6	10	200
	FG % 1st Half: 10-27 37.0% FG % 1st Half: 0-3 0.0% FT % 1st Half: 9-11 81.8%	2r	nd half: 0	-15 60.0)-0 0.0 -18 50.0	0% Gar	me:	19-42 0-3 18-29		5.2% 0.0% 2.1%						Deadball Rebounds 7

Officials: Eugene Crawford, Charles (Pic) Russell, Jerry Scherzinger Technical fouls: Valparaiso-None. Detroit-None. Attendance: 1986

Score by periods	1st	2nd	Total
Valparaiso	26	29	55
Detroit	29	27	56

Last FG - VALPO 2nd-02:08, DETROIT 2nd-02:53. Largest lead - VALPO by 7 1st-09:28, DETROIT by 7 1st-01:20.

	In	Off	2nd	Fast	
Points	Paint	T/O	Chance	Break	Bench
VALPO	26	20	13	2	15
DETROIT	30	12	6	6	18

Score tied - 7 times. Lead changed - 8 times.

Official Basketball Box Score -- Game Totals -- Final Statistics Valparaiso vs Wright State 2/5/09 7:00 PM EST at Ervin J. Nutter Center

Valparaiso 58 • 6-17, 3-9 HL

			Total	3-Ptr		Re	boun	ds							
##	Player		FG-FGA	FG-FGA	FT-FTA	Off	Def	Tot	PF	TP	Α	то	Blk	Stl	Min
00	IGBAVBOA, Urule	f	5-11	1-3	10-13	5	9	14	3	21	3	4	1	0	34
05	WITT, Cameron	f	1-4	0-2	0-0	0	2	2	4	2	0	4	1	0	12
14	LITTLE, Howard	g	6-9	2-5	0-0	1	1	2	5	14	0	4	0	2	30
15	BUGGS, Erik	g	3-6	1-3	1-3	2	1	3	4	8	4	2	0	1	32
33	DIEBLER, Jake	g	1-7	1-7	0-0	1	1	2	2	3	1	0	0	0	40
01	ROGERS, Michael		0-5	0-2	0-0	0	6	6	1	0	1	1	1	1	22
03	HASKINS, De'Andre		2-8	1-4	0-0	0	7	7	4	5	2	0	0	0	14
12	FERRY, Andrew		0-0	0-0	0-0	0	0	0	2	0	0	0	0	0	0+
22	JONES, Logan		2-3	1-1	0-2	1	2	3	4	5	1	4	0	0	16
	Team					0	1	1							
	Totals		20-53	7-27	11-18	10	30	40	29	58	12	19	3	4	200
	FG % 1st Half: 10-22 45.5% FG % 1st Half: 3-10 30.0% FT % 1st Half: 5-7 71.4%	2r	nd half: 4)-31 32.3 -17 23.9 -11 54.9	5% Gar	me:	20-53 7-27 11-18	2	7.7% 5.9% 1.1%						Deadball Rebounds 3

Wright State 68 • 14-9, 8-4 HL

			Total	3-Ptr		Re	boun	ds							
##	Player		FG-FGA	FG-FGA	FT-FTA	Off	Def	Tot	PF	TP	Α	то	Blk	Stl	Min
05	COOPERWOOD, Cory	f	5-10	0-0	2-2	2	2	4	4	12	0	2	1	0	29
40	THOMAS, Ronnie	f	0-1	0-0	0-0	1	1	2	3	0	0	2	0	0	6
04	GARDNER, John David	g	0-0	0-0	0-0	1	0	1	0	0	3	0	0	1	4
21	BROWN, Todd	g	5-8	4-5	6-8	2	8	10	1	20	0	2	0	1	37
34	GRAHAM, Will	g	4-9	1-4	2-8	0	4	4	1	11	2	1	0	1	29
03	TABLER, Troy		1-6	1-4	3-4	0	2	2	0	6	2	0	0	0	29
11	EVANS, N'Gai		1-7	0-4	6-8	1	5	6	3	8	2	2	1	0	24
14	LAND, Cooper		1-4	0-1	0-2	2	1	3	2	2	0	1	0	1	10
15	PRESSLEY, Kyle		0-0	0-0	0-0	0	0	0	1	0	0	0	0	0	2
30	GROTE, Scott		2-4	1-1	4-8	1	1	2	3	9	1	0	0	0	22
33	HORNE, Gavin		0-0	0-0	0-2	0	2	2	0	0	1	0	0	1	8
	Team					0	1	1							
	Totals		19-49	7-19	23-42	10	27	37	18	68	11	10	2	5	200
3	FG % 1st Half: 6-24 25.0% FG % 1st Half: 5-14 35.7% FT % 1st Half: 10-14 71.4%	2r	nd half: 2	9-25 52.0 9-5 40.0 9-28 46.4	0% Gar	ne:	19-49 7-19 23-42	3	8.8% 6.8% 4.8%						Deadball ebounds 9

Officials: Jamie Luckie, D.J. Carstensen and James Ferrari Technical fouls: Valparaiso-None. Wright State-None. Attendance: 5618

Score by periods	1st	2nd	Total
Valparaiso	28	30	58
Wright State	27	41	68

Last FG - VALPO 2nd-00:18, WSU 2nd-03:26. Largest lead - VALPO by 6 2nd-18:48, WSU by 13 2nd-00:32.

	In	Off	2nd	Fast	
Points	Paint	T/O	Chance	Break	Bench
VALPO	18	10	14	2	10
WSU	16	12	11	0	25

Score tied - 2 times. Lead changed - 8 times.

2008-2009 Valparaiso Men's Basketball Valparaiso Points-Rebounds-Assists (as of Feb 11, 2009) All games

			00	01	02	03	05	10	11
Opponent	Date	Score	IGBAVBOA,U	ROGERS,MIC	FUMEY, BENJ	HASKINS,DE	WITT,CAMER	MCPHERSON,	SHELTON,NI
MARIAN	11/15/08	87-56 w	0-0-0	23-4-3	8-7-0	10-5-4	16-3-0	DNP	0-0-0
UCF	11/18/08	69-52 w	15-14-0	10-11-0	9-0-0	5-4-2	0-1-0	DNP	DNP
vs San Diego	11/21/08	66-73 L	13-5-2	8-4-0	7-2-1	1-4-1	3-0-0	DNP	DNP
vs Iona	11/22/08	55-75 L	4-1-1	3-0-0	4-3-0	19-6-1	7-1-1	DNP	0-1-0
vs LaSalle	11/24/08	70-75 L	9-9-0	8-8-1	17-7-0	20-3-2	0-0-0	DNP	DNP
at Cleveland State	12/2/08	42-66 L	8-4-1	9-2-0	0-6-0	0-7-0	3-0-1	DNP	DNP
at Youngstown State	12/4/08	68-57 w	27-9-2	8-7-3	1-0-0	5-4-0	0-0-0	DNP	DNP
IPFW	12/10/08	46-63 L	5-5-0	8-2-1	2-3-0	5-3-1	2-2-0	DNP	0-0-0
at Miami	12/13/08	50-62 L	9-6-3	10-1-3	6-4-1	6-0-1	5-0-0	DNP	DNP
vs #1/1 North Carolina	12/20/08	63-85 L	16-4-4	16-3-0	0-1-1	4-2-1	5-3-1	2-1-1	0-1-0
at UCF	12/22/08	60-85 L	8-2-1	8-5-1	6-5-0	4-2-1	10-4-0	12-1-1	0-0-0
at #10/15 Purdue	12/28/08	45-59 L	13-4-3	6-4-1	0-0-0	3-1-1	0-1-0	DNP	DNP
NORTH PARK	12/30/08	78-47 w	15-3-3	9-5-2	4-4-2	7-1-1	10-1-0	2-0-2	1-0-0
#25 BUTLER	01/03/09	62-75 L	17-7-3	4-1-1	0-1-0	3-4-1	0-0-0	22-2-2	DNP
at Milwaukee	01/05/09	47-61 L	12-7-1	5-4-0	4-4-0	0-1-1	0-0-0	8-1-1	0-1-0
DETROIT	01/08/09	64-41 W	14-2-3	4-2-1	10-7-0	6-4-1	0-0-1	DNP	2-1-0
WRIGHT STATE	01/10/09	48-64 L	7-2-3	12-15-2	2-0-0	10-3-3	0-1-0	DNP	DNP
at UIC	01/15/09	52-77 L	9-6-4	10-5-1	DNP	2-2-0	10-3-1	DNP	0-1-0
at Loyola	01.17.09	56-71 L	DNP	16-5-3	DNP	5-1-2	10-7-4	DNP	0-0-0
MILWAUKEE	01/22/09	63-51 W	8-9-2	6-3-2	DNP	2-0-2	2-2-0	DNP	DNP
GREEN BAY	01/24/09	76-83 L	15-4-4	7-7-6	DNP	5-0-2	2-2-0	DNP	DNP
at #13/13 Butler	01/30/09	51-59 L	15-8-5	8-5-1	DNP	6-2-0	2-4-0	DNP	DNP
at Wright State	2/5/09	58-68 L	21-14-3	0-6-1	DNP	5-7-2	2-2-0	DNP	DNP
at Detroit	2/7/09	55-56 L	8-6-3	12-4-0	DNP	3-1-0	8-2-0	DNP	DNP

			12	14	15	22	33
Opponent	Date	Score	FERRY,ANDR	LITTLE,HOW	BUGGS,ERIK	JONES,LOGA	DIEBLER, JA
MARIAN	11/15/08	87-56 w	2-0-1	8-5-4	13-3-4	1-8-4	6-1-3
UCF	11/18/08	69-52 w	DNP	9-7-1	11-2-4	2-1-0	8-5-5
vs San Diego	11/21/08	66-73 I	0-0-0	7-2-0	16-5-0	8-0-1	3-6-1
vs Iona	11/22/08	55-75 i	1-0-0	6-14-1	2-0-2	5-0-1	4-1-1
vs LaSalle	11/24/08	70-75 ι	DNP	9-2-0	2-2-3	0-0-2	5-2-2
at Cleveland State	12/2/08	42-66 L	0-0-1	14-2-0	3-2-2	0-0-2	5-0-1
at Youngstown State	12/4/08	68-57 w	0-0-0	3-6-3	5-4-2	4-3-3	15-3-2
IPFW	12/10/08	46-63 L	0-0-0	11-2-1	4-4-3	1-0-1	8-3-3
at Miami	12/13/08	50-62 l	DNP	4-3-4	0-2-2	0-0-0	10-5-1
vs #1/1 North Carolina	12/20/08	63-85 I	1-1-0	9-4-0	8-2-2	DNP	2-1-1
at UCF	12/22/08	60-85 L	0-1-0	6-3-1	0-3-8	DNP	6-1-2
at #10/15 Purdue	12/28/08	45-59 l	DNP	8-10-2	2-4-1	0-0-0	13-3-2
NORTH PARK	12/30/08	78-47 w	0-1-0	16-6-3	10-1-5	4-3-2	0-3-1
#25 BUTLER	01/03/09	62-75 L	DNP	6-3-0	0-1-0	5-1-4	5-1-0
at Milwaukee	01/05/09	47-61 เ	0-0-0	7-9-0	2-4-4	5-0-0	4-2-2
DETROIT	01/08/09	64-41 W	3-1-1	2-6-0	3-5-3	5-3-1	15-1-0
WRIGHT STATE	01/10/09	48-64 l	0-0-0	2-2-0	3-5-0	3-0-1	9-3-1
at UIC	01/15/09	52-77 เ	0-0-0	15-7-3	DNP	3-3-7	3-0-0
at Loyola	01.17.09	56-71 เ	0-0-0	12-5-2	DNP	8-2-1	5-3-2
MILWAUKEE	01/22/09	63-51 W	DNP	11-2-2	14-7-2	1-2-1	19-4-1
GREEN BAY	01/24/09	76-83 I	DNP	28-7-3	2-3-4	0-0-2	17-1-0
at #13/13 Butler	01/30/09	51-59 เ	. DNP	6-4-4	0-2-1	10-1-2	4-3-1
at Wright State	2/5/09	58-68 I	0-0-0	14-2-0	8-3-4	5-3-1	3-2-1
at Detroit	2/7/09	55-56 I	DNP	11-3-3	9-1-5	4-2-1	0-2-2