

January 17, 2009 - 3 p.m.

Men's Basketball Contact: Aaron Leavitt Aaron.Leavitt@valpo.edu 219.464.6953 (phone) * 219.464.5762 (fax) 1009 Union Street * Valparaiso, IN * 46383 www.valpoathletics.com

2008-2009 CRUSADER SCHEDULE

| DATE | OPPONENT | TIME | RESULT |
|--|----------------------------|-----------|--------------|
| Nov. 8 | Elmhurst ! | 7:30 p.m. | W 85-63 |
| Nov. 15 | Marian | 7:30 p.m. | W 87-56 |
| Nov. 18 | Central Florida | 7:05 p.m. | W 69-52 |
| Nov. 21 | vs. San Diego # | 2:30 p.m. | L 73-66 |
| Nov. 22 | vs. Iona # | 7:30 p.m. | L 75-55 |
| Nov. 24 | vs. La Salle # | noon | L 75-70 (ot) |
| Dec. 2 | at Cleveland State * | 6 p.m. | L 66-42 |
| Dec. 4 | at Youngstown State * | 6:05 p.m. | W 68-57 |
| Dec. 10 | IPFW | 8 p.m. | L 63-46 |
| Dec. 13 | at Miami (Ohio) | 3 p.m. | L 62-50 |
| Dec. 20 | vs. #1/1 North Carolina \$ | 1 p.m. | L 85-63 |
| Dec. 22 | at Central Florida | 6 p.m. | L 85-60 |
| Dec. 28 | at #10/15 Purdue | 3 p.m. | L 59-45 |
| Dec. 30 | North Park | 7:05 p.m. | W 78-47 |
| Jan. 3 | #25/RV Butler * | 7:05 p.m. | L 75-62 |
| Jan. 5 | at Milwaukee * | 7 p.m. | L 61-47 |
| Jan. 8 | Detroit * | 7:05 p.m. | W 64-41 |
| Jan. 10 | Wright State * | 7:05 p.m. | L 64-48 |
| Jan. 15 | at UIC * | 7 p.m. | L 77-52 |
| Jan. 17 | at Loyola * | 3 p.m. | |
| Jan. 22 | Milwaukee * | 7:05 p.m. | |
| Jan. 24 | Green Bay * | 7:05 p.m. | |
| Jan. 30 | at Butler * | 6 p.m. | |
| Feb. 5 | at Wright State * | 6 p.m. | |
| Feb. 7 | at Detroit * | 3 p.m. | |
| Feb. 13 | Loyola * | 7:05 p.m. | |
| Feb. 15 | UIC * | 3 p.m. | |
| Feb. 18 | at Green Bay * | 7 p.m. | |
| Feb. 21 | ESPN BracketBusters | TBA | |
| Feb. 26 | Cleveland State * | 7:30 p.m. | |
| Feb. 28 | Youngstown State * | 7:05 p.m. | |
| Mar. 3, 6, 7, 10 |) at HL Championships | TBA | |
| | All times Centra | al. | |
| Home games in bold and played at Athletics-Recreation Center. | | | |
| + indicates Exhibition game # - at U.S. Virgin Islands Paradise Jam (St. Thomas, U.S. Virgin Islands) | | | |
| * - at U.S. Virgin Islands Faradise Jan (St. Filonias, U.S. Virgin Islands) \$ - at United Center (Chicago, III.) | | | |
| * - indicates Horizon League game | | | |

2008-2009 CRUSADER ROSTER

| # | Name | Pos. | Ht. | Wt. | Yr. | Hometown/High School [Prev. School] |
|----|--|---------|--------|-------|---------|---|
| 00 | Urule Igbavboa | F | 6'8" | 230 | Sr. | Oakdale, Minn./Tartan |
| 1 | Michael Rogers | G | 6′5" | 215 | So. | Kingston, Jamaica/Redemption [N.Y.] Christian |
| 2 | Benjamin Fumey | F | 6'8" | 235 | So. | Bremen, Germany/Freie Hansestadt |
| 3 | De'Andre Haskin | s G | 6'4'' | 180 | Fr. | Long Beach, Calif./La Lumiere [Ind.] School |
| 4 | Cory Johnson | F | 6'7" | 225 | Jr.* | Duluth, Minn./Duluth East (Iowa State) |
| 5 | Cameron Witt | F | 6'9″ | 205 | Fr. | Launceston, Tasmania, Australia/Launceston |
| 10 | Brandon McPherso | n G | 6'2" | 210 | Sr. | Indianapolis, Ind./Lawrence North |
| 11 | Nick Shelton | G | 5'11" | 145 | Fr. | Frankenmuth, Mich./Frankenmuth |
| 12 | Andrew Ferry | G | 6'2" | 170 | Fr. | Milwaukee, Wis./Milwaukee Lutheran |
| 14 | Howard Little | G | 6'3″ | 210 | So. | Chicago, Ill./Stoneridge [Calif.] School |
| 15 | Erik Buggs | G | 6'0" | 150 | Fr. | Memphis, Tenn./Mitchell |
| 22 | Logan Jones | G | 6'2" | 170 | Fr. | Madison, Ind./Madison |
| 33 | Jake Diebler | G | 6′3" | 180 | Sr. | UpperSandusky, Ohio/UpperSandusky |
| | Head Coad | ch: Ho | mer Dı | ew (V | Villian | n Jewell '66) - 20 th season |
| | | | | | | Valparaiso '98) - 4 th season |
| | | | | | | el [Tenn.] '01) - 7 th season; |
| | Chris Sparks (Valparaiso '00) - 2 nd season | | | | | |
| I | | 1 | | | | ozik (Polish Open '06) - 1 st season |
| | * - must | sit out | seasor | due t | o NC. | AA transfer guidelines |

The Matchup: The Horizon League schedule continues Saturday for Valparaiso, as the Crusaders make their second trip to the Windy City in a three-day span to take on Loyola.

Series History: In a series dating back to the early 1920s, Loyola holds a considerable edge all-time over Valpo, having won 31 of the previous 38 meetings. The Ramblers won both contests last season in Valpo's first year in the Horizon League, including most recently a 68-61 triumph at the Gentile Center on Feb. 20, 2008. The Crusaders rallied from an eight-point second-half deficit to take a three-point edge with 3:09 to play, but Loyola ended the game on an 11-1 run. Urule Igbavboa paced the Crusaders with 15 points and ten rebounds, while Jake Diebler knocked down three 3-pointers on his way to 11 points.


Last Time Out: Valparaiso held as much as a seven-point lead in the first half Thursday evening in Chicago, Ill., but UIC put together a 17-0 run in the latter stages of the opening stanza on its way to a 77-52 victory over the Crusaders. Howard Little paced the Crusaders, who were playing with just seven scholarship players due to injuries, with 15 points and seven rebounds on the night. Cameron Witt, making his first career start, added ten points, as did Michael Rogers. Logan Jones came off the bench to hand out a game-high seven assists.

Following the Crusaders: Today's game can be heard live on the Valpo Sports Radio Network, a four-station entity carrying Crusader athletics all over Northwest Indiana. Originiating from WVUR, 95.1 FM in Valparaiso, the VSRN also includes WEFM, 95.9 FM, Michigan City; WAKE, 1500 AM, Valparaiso; and WWLO, 89.1 FM, Lowell. Veteran broadcaster Todd Ickow returns for his 18th season on playby-play for the Crusaders, while WVUR's David Schroeder will handle the color commentary. Live audio will also be available online at www.valpoathletics.com, which will also have links for live stats and video. The game can also be seen throughout Chicagoland on Lakeshore Public Television and is available nationwide on ESPN Full Court.

SPORTS MEDIA RELATIONS

Requests to cover home games should be made through Aaron Leavitt, Assistant Director of Sports Media Relations, by contacting (219) 464-6953. Seating is available courtside at the ARC for working media. Media guides, game notes and statistics from both schools will be available to working media.

During the week, all player and coach interview requests should be directed to Aaron Leavitt. Media planning to attend practice should call ahead to Leavitt to confirm practice time. Game-day interviews prior to the match are not permitted. Coach Drew and requested players, as well as requested visiting personnel, will be available following the game.



January 17, 2009 - 3 p.m.

Men's Basketball Contact: Aaron Leavitt Aaron.Leavitt@valpo.edu 219.464.6953 (phone) * 219.464.5762 (fax) 1009 Union Street * Valparaiso, IN * 46383 www.valpoathletics.com

| HORIZON | LEA | GUE | Search For A Lineup: Igbavboa, Little and Ro |
|--|---------------------------------|---|---|
| STANDING | S (as of | Jan. 16) | contests, but due to an |
| Wright State Loyola UIC <i>Valparaiso</i> Youngstown State | 4-3 3-3 2-4 2-4 2-5 | OVR 15-1 10-6 12-5 13-6 9-8 10-8 9-7 5-13 5-11 | forced to use his sixth against UIC. Freshman first-year player to earn ers. Nine different pla for Valpo, with seniors players to start every g Getting Defensive: Valp 14 field goals last Thur |
| Detroit SCHE Friday, Ja *Wright State at | nuary 16 | | for the game. The 41 p fewest any Valpo team IUPUI was able to scor Valpo victory. |

Saturday, January 17 *Butler at UIC, 1 p.m. *Valparaiso at Loyola, 3 p.m. *Cleveland State at Milwaukee, 7 p.m. *Youngstown State at Green Bay, 7 p.m.

Monday, January 19 Houston Baptist at Green Bay, 7 p.m.

Thursday, January 22 *Green Bay at Butler, 6 p.m. *UIC at Detroit, 6:35 p.m. *Loyola at Wright State, 7 p.m. *Milwaukee at Valparaiso, 7:05 p.m.

Friday, January 23 *Cleveland State at Youngstown State, 8 p.m.

Saturday, January 24 *Milwaukee at Butler, 1 p.m. *Loyola at Detroit, 1:05 p.m. *UIC at Wright State, 6 p.m. *Green Bay at Valparaiso, 7:05 p.m. **Search For A Lineup:** The starting lineup of Buggs, Diebler, Igbavboa, Little and Rogers had started 11 of Valpo's first 17 contests, but due to an injury to Buggs, coach Homer Drew was forced to use his sixth different starting quintet of the season against UIC. Freshman Cameron Witt got the start, the fourth first-year player to earn a starting role this year for the Crusaders. Nine different players have now started games this year for Valpo, with seniors Diebler and Igbavboa being the only players to start every game.

Getting Defensive: Valparaiso allowed Detroit to connect on just 14 field goals last Thursday as the Titans scored just 41 points for the game. The 41 points allowed by the Crusaders was the fewest any Valpo team has allowed since Feb. 26, 2000, when UPUI was able to score just 41 points at the ARC in a 68-41 Valpo victory.

No Drama Here: Very rarely this season have Valpo's games gone down to the wire. Last year, 21 of the Crusaders' 36 contests were decided by single digits, but so far this year, only two of their 18 games have been nine-point spreads or less. Valpo has not played a single-digit game since its 75-70 overtime loss to La Salle in the Virgin Islands.

Spreading Out the Scoring: The Crusaders have had a variety of different players contribute in the scoring column this season. Six different players are averaging between 6.1 and 11.3 points per game for Valpo at the midway point of the year. In addition, nine players have also scored in double figures at least once so far this year for Valpo, including four players (Buggs, Fumey, Haskins, Witt) who are in their first season on the court and two more (Little, Rogers) who are in just their second season.

Drew Nears Milestone: Crusader head coach Homer Drew is now just two wins shy of 600 for his career after Valpo's victory over Detroit last Thursday evening. Drew would become just the 33rd Division I head coach to reach the 600-win milestone.

National Audience Awaits Valpo: After appearing on national television seven times during the 2007-08 campaign, Valparaiso will make at least three nationally televised appearances during the 2008-09 season. On Dec. 20, Valpo was featured on ESPNU in a showdown with top-ranked North Carolina. The Crusaders' contest at Purdue Dec. 28 was broadcast on the Big Ten Network, while their Jan. 30 league tilt at Butler will be carried on ESPNU.

Postseason Trips: Valparaiso's trip to the inaugural College Basketball Invitational last season was its first postseason berth since the 2003-2004 campaign and extended an impressive streak. 16 consecutive classes of Crusader basketball players have experienced at least one postseason tournament.

HORIZON LEAGUE STATISTICS

| was | STATISTICS | |
|--|---|---|
| ason ourth sad- year only | SCORING 1. Josh Mayo - UIC 2. J'Nathan Bullock - CSU 3. Tone Boyle - UWM 4. J.R. Blount - Loyola 3. Kelvin Bright - YSU | PPG 18.1 15.6 14.9 14.8 14.5 |
| n just oints s the vhen 3-41 | REBOUNDING 1. Scott VanderMeer - UIC 2. SirLester Martin - YSU 3. Matt Howard - Butler 4. J'Nathan Bullock - CSU Gordon Hayward - Butler | RPG 9.0 7.5 6.8 6.6 6.6 |
| ames '36 only | ASSISTS 1. Cedric Jackson - CSU 2. Spencer Stewart - UIC 3. J.R. Blount - Loyola DeAndre Mays - YSU 5. Rahmon Fletcher - UWGB | APG 5.3 4.6 3.8 3.8 3.7 |
| less. over- | FIELD GOAL PCT. 1. Matt Howard - Butler 2. D' Aundray Brown - CSU 3. Cory Cooperwood - WSU 4. Darrin Williams - Loyola 5. Rahmon Fletcher - UWGB | FG% .519 .511 .500 .487 .479 |
| ason. oints ddi- least uggs, court ason. | Kalinon Pietcher - Ower THREE-POINT PCT. Gordon Hayward - Butler Avery Smith - UWM Josh Mayo - UIC Zach Hahn - Butler Shelvin Mack - Butler | <u>3PT%</u> .464 .419 .391 .389 .386 |
| now over 33rd | FREE THROW PCT. Mike Schachtner - UWGB Josh Mayo - UIC Shelvin Mack - Butler Vance Cooksey - YSU Avery Smith - UWM | FT% .933 .889 .804 .789 .784 |

HEAD COACH HOMER DREW

Dr. Homer Drew has built a championship legacy at Valpo and developed a program considered by many to be among the best at the NCAA Division I mid-major level. One of the longest-tenured head coaches in the country, the 2008-2009 season marks the sixth season in Drew's second stint at the helm of the Crusader program, and 20th season at Valpo overall. Last season, Drew guided the Crusaders through their transition into the Horizon League and led Valpo back to the postseason for the eighth time in 13 years.

Drew ranks seventh among active Division I head coaches in career victories with 598 wins; a number which places him 36^{th} all-time among coaches with at least 10 years of Division I coaching experience. Just two wins shy of 600 in his coaching career, Drew would become just the 33^{rd} Division I head coach to reach the milestone.



January 17, 2009 - 3 p.m.

Men's Basketball Contact: Aaron Leavitt Aaron.Leavitt@valpo.edu 219.464.6953 (phone) * 219.464.5762 (fax) 1009 Union Street * Valparaiso, IN * 46383 www.valpoathletics.com

CRUSADER ALL-TIME LEADERS DOINTS

| | FUINIS | | | | |
|-----|-----------------|------------|--------|--|--|
| | NAME | YEARS | POINTS | | |
| 1. | Bryce Drew | 1994-98 | 2,142 | | |
| 2. | Tracy Gipson | 1989-93 | 1,785 | | |
| 3. | Dan Oppland | 2002-06 | 1,780 | | |
| 4. | Lubos Barton | 1998-02 | 1,675 | | |
| 5. | Raitis Grafs | 1999-03 | 1,621 | | |
| 6. | Bruce Lindner | 1967-70 | 1,539 | | |
| 7. | Dick Jones | 1965-68 | 1,520 | | |
| 8. | Harry Bell | 1984-88 | 1,508 | | |
| 9. | David Redmon | 1992-95 | 1,470 | | |
| | Jim Ford | 1985-89 | 1,436 | | |
| 11. | John Wolfenberg | 1970-73 | 1,430 | | |
| 12. | Jeff Simmons | 1978-82 | 1,395 | | |
| 13. | Mike Jones | 1986-90 | 1,378 | | |
| 14. | Milo Stovall | 1998-02 | 1,345 | | |
| 15. | Chuck Kriston | 1960-63 | 1,287 | | |
| 16. | Darryl Ashby | 1974-78 | 1,247 | | |
| 17. | Lance Barker | 1991-95 | 1,196 | | |
| 18. | Scott Anselm | 1985-89 | 1,195 | | |
| 19. | Vern Curtis | 1964-67 | 1,190 | | |
| 20. | Fran Clements | 1959-62 | 1,086 | | |
| | Urule Igbavboa | 2005-pres. | 1,022 | | |
| | | | | | |

REBOUNDS

| | NAME | YEARS | BOARI | | | |
|-----|-----------------|------------|-------|--|--|--|
| 1. | Chris Ensminger | 1992-96 | 910 | | | |
| 2. | Raitis Grafs | 1999-03 | 841 | | | |
| 3. | Dan Oppland | 2002-06 | 782 | | | |
| 4. | Lubos Barton | 1998-02 | 753 | | | |
| 5. | Joaquim Gomes | 2000-04 | 704 | | | |
| 6. | John Wolfenberg | 1970-73 | 702 | | | |
| 7. | Jeff Simmons | 1978-82 | 681 | | | |
| 8. | Darryl Ashby | 1974-78 | 662 | | | |
| 9. | Harry Bell | 1984-88 | 647 | | | |
| 10. | Jim Ford | 1985-89 | 641 | | | |
| 11. | Ken Rakow | 1964-67 | 622 | | | |
| 12. | Urule Igbavboa | 2005-pres. | 621 | | | |
| 13. | Wally Schultz | 1970-73 | 584 | | | |
| 14. | Bill Jenkins | 1994-98 | 574 | | | |
| 15. | Zoran Viskovic | 1996-99 | 551 | | | |
| 16. | Joel Oberman | 1971-75 | 546 | | | |
| | Jon Robisch | 1961-64 | 546 | | | |
| 18. | Jim Stueve | 1982-86 | 545 | | | |
| 19. | Donald Bielke | 1951-53 | 521 | | | |
| | Max Kipfer | 1975-79 | 521 | | | |
| | STEATS | | | | | |

| | NAME | YEARS | STEALS | | |
|-----|---------------|------------|--------|--|--|
| 1. | Lubos Barton | 1998-02 | 190 | | |
| 2. | Bryce Drew | 1994-98 | 186 | | |
| 3. | Ali Berdiel | 2001-06 | 176 | | |
| 4. | Scott Anselm | 1985-89 | 174 | | |
| 5. | Milo Stovall | 1998-02 | 165 | | |
| 6. | John McIlvain | 1980-84 | 157 | | |
| 7. | Jamie Sykes | 1993-98 | 150 | | |
| 8. | Raitis Grafs | 1999-03 | 142 | | |
| 9. | Tracy Gipson | 1989-93 | 138 | | |
| 10. | Todd Smith | 1985-89 | 121 | | |
| | Jake Diebler | 2005-pres. | 115 | | |

Diebler Shoots and Handles: Senior guard Jake Diebler has the Horizon League's most accurate shooter in league play. Diebler has connected at a 52.0% rate behind the arc in league games, second in the league, and ranks sixth in the league with 1.9 made triples per contest. Last Saturday, the senior had an impressive streak snapped, as a turnover in the second half against the Raiders was his first in 206 minutes of court time.

Doubling Up: Sophomore guard Michael Rogers posted his third career double-double last Saturday against Wright State, which was the second double-double of his career against the Raiders at the ARC. After going for 21 and 12 versus the Raiders last year, Rogers put up 12 points and a career-best 15 rebounds on Saturday.

Freshmen Take Advantage of PT: With only seven scholarship players dressed at UIC, freshmen Logan Jones and Cameron Witt each set career highs for minutes played and took advantage of the extra time on the court. Jones handed out a career-best seven assists in his 30 minutes of action, while Witt scored ten points in 28 minutes of playing time.

Next Year's Newcomers: Valparaiso will have six new players on the roster next year, four of whom are freshmen, one junior college transfer and one transfer. The six newcomers are:

- **Ryan Broekhoff**, a 6'6" guard from Frankston, Victoria, Australia. Broekhoff was named Australian Junior National Male Player of the Year earlier this year and was the MVP of the U20 Australian national championship.

- Chris Halvorsen, a 6'8" forward out of Henry Sibley [Minn.] H.S. Halvorsen helped lead the Warriors to a state championship appearance last year and was selected to the All-Tournament Team. He also has twice earned All-Conference honors.

- **Beas Hamga**, a 7'0" center who transferred to Valpo from UNLV. Hamga started classes in the spring semester, making him eligible to play at the end of the fall semester next year. The native of Cameroon was ranked 26th in the country in his high school class by Rivals.com, where he was rated a five-star recruit.

- Matt Kenney, a 6'3" guard out of Mooresville [Ind.] H.S. Kenney was an honorable mention All-State honoree last year, while also earning All-Indianapolis Metro West First Team accolades and All-Conference honors.

- **Tommy Kurth**, a 6'1" guard out of Penn [Ind.] H.S. Kurth was also an honorable mention All-State honoree last year and has been ranked as the #54 point guard in the Class of 2009 by ESPN.com. He has been among the top-25 scorers in the area the last two years.

- **Brandon Wood**, a 6'3" guard from Kokomo, Ind. Wood is playing this year at Highland [III.] C.C. after playing just six games last year at Southern Illinois. A former Indiana All-Star, he is projected as the top incoming point guard in the Horizon League next year by Rivals.com.

| C | RUSADER | | |
|------------------|---------|-----|--|
| ALL-TIME LEADERS | | | |
| | ASSISTS | ACT | |

| | NAME | YEARS | ASTS |
|-----|-------------------|--------------|------|
| 1. | Bryce Drew | 1994-98 | 626 |
| 2. | John McIlvain | 1980-84 | 582 |
| 3. | Ali Berdiel | 2001-06 | 507 |
| 4. | Jarryd Loyd | 2004-08 | 405 |
| 5. | Todd Smith | 1985-89 | 368 |
| 6. | Scott Anselm | 1985-89 | 360 |
| | Lubos Barton | 1998-02 | 360 |
| 8. | Jamie Sykes | 1993-98 | 359 |
| 9. | Rob Cavanaugh | 1990-94 | 329 |
| 10. | Tracy Gipson | 1989-93 | 316 |
| 11. | Milo Stovall | 1998-02 | 295 |
| 12. | Jared Nuness | 1997-02 | 290 |
| 13. | Tim Hostetler | 1974-78 | 284 |
| 14. | Greg Tonagel | 1998-04 | 280 |
| 15. | Ron Howard | 2003-06 | 247 |
| 16. | Mike Jones | 1986-90 | 217 |
| 17. | Brandon McPherson | n 2005-pres. | 215 |
| 18. | Darryl Ashby | 1974-78 | 201 |
| 19. | Randy Okrzesik | 1980-82 | 200 |
| 20. | David Redmon | 1992-95 | 197 |
| | | | |

FIELD GOAL PCT.

| | NAME | YEARS | FG% |
|-----|-----------------|----------------|-------|
| 1. | Zoran Viskovic | 1996-99 | 59.5% |
| 2. | Ivan Vujic | 1998-00 | 56.3% |
| 3. | Raitis Grafs | 1999-03 | 55.7% |
| 4. | Urule Igbavboa | 2005-pres. | 53.9% |
| 5. | Chris Ensminger | 1992-96 | 52.3% |
| 6. | Morris Smith* | 1979-81 | 52.2% |
| 7. | Dan Oppland | 2002-06 | 51.7% |
| 8. | Jeff Simmons | 1978-82 | 51.5% |
| 9. | Bill Jenkins | 1994-98 | 50.4% |
| 10. | Anthony Allison | 1994-96 | 50.1% |
| | Minimum EOO fi | ald goal attan | unto |

Minimum 500 field goal attempts - Failed to meet min. attempts requirement,

but retains position when given minimum

| Ľ | I HKEEPU | INT P | UI. |
|----|----------------|---------|-------------|
| | NAME | YEARS | 3PT% |
| L. | Samuel Haanpää | 2006-08 | 44.5% |
| , | Braze Drozz | 1004 08 | 12 5 % |

| <u> </u> | DIYCE DIEW | 1774-70 | 1 0.070 |
|----------|---------------------|------------|----------------|
| | Shawn Huff | 2004-08 | 43.5% |
| 4. | Lance Barker | 1991-95 | 42.8% |
| 5. | Seth Colclasure | 2002-06 | 42.6% |
| 6. | Rob Cavanaugh | 1990-94 | 42.3% |
| 7. | Casey Schmidt | 1992-94 | 41.0% |
| 8. | Mike Jones | 1986-90 | 40.9% |
| | Brandon McPherson 2 | 2005-pres. | 40.9% |
| 10. | Scott Anselm | 1985-89 | 39.1% |

Minimum 150 career attempts



TEAM COMPARISON

CRUSADER GAME NOTES Valparaiso at Loyola

January 17, 2009 - 3 p.m.

Men's Basketball Contact: Aaron Leavitt Aaron.Leavitt@valpo.edu 219.464.6953 (phone) * 219.464.5762 (fax) 1009 Union Street * Valparaiso, IN * 46383

www.valpoathletics.com

GAME-BY-GAME

| | VALPC | LOYOLA |
|-----------------------------|-------|--------|
| Record | 5-13 | 10-8 |
| Points Scored | 59.6 | 64.1 |
| Points Allowed | 65.2 | 66.3 |
| First Half Pts. | 26.4 | 28.2 |
| Second Half Pts. | 32.5 | 35.9 |
| FG% | 40.8% | 42.4% |
| Opp. FG% | 42.9% | 43.2% |
| 3-pt. % | 30.4% | 31.6% |
| <i>Opp.</i> 3- <i>pt.</i> % | 34.9% | 36.3% |
| Free Throw % | 61.4% | 66.8% |
| Total Rebounds | 32.0 | 33.9 |
| Offensive Rebs. | 10.8 | 12.2 |
| Reb. Margin | - 1.9 | - 0.9 |
| Assists | 12.3 | 12.4 |
| Turnovers | 15.3 | 12.8 |
| TO Forced | 15.3 | 14.0 |
| Steals | 7.7 | 7.0 |
| Blocks | 1.1 | 3.3 |
| Fouls | 20.9 | 17.3 |
| Home Attendance | 2,965 | 2,076 |
| | | |

| OPPONENT | DATE | SCORE | W/L | FG-FGA | PCT | 3FG-FGA | PCT | FT-FTA | PCT | REB | ASST | то |
|-----------------|---------|-------|-------|--------|------|---------|------|--------|------|-----|------|----|
| MARIAN | 11/15 | 87-56 | W | 38-68 | .559 | 6-18 | .333 | 5-9 | .556 | 39 | 23 | 17 |
| UCF | 11/18 | 69-52 | W | 25-54 | .463 | 6-17 | .353 | 13-23 | .565 | 48 | 12 | 17 |
| vs. San Diego | 11/21 | 73-66 | L | 22-54 | .407 | 6-24 | .250 | 16-27 | .593 | 30 | 6 | 14 |
| vs. Iona | 11/22 | 75-55 | L | 17-59 | .288 | 5-16 | .313 | 16-22 | .727 | 28 | 8 | 12 |
| vs. La Salle | 11/24 | 75-70 | L(ot) | 24-53 | .453 | 7-20 | .350 | 15-24 | .625 | 34 | 10 | 16 |
| at CSU * | 12/2 | 66-42 | L | 15-48 | .313 | 5-19 | .263 | 7-9 | .778 | 28 | 8 | 22 |
| at YSU * | 12/4 | 68-57 | W | 23-51 | .451 | 6-16 | .375 | 16-24 | .667 | 38 | 15 | 20 |
| IPFW | 12/10 | 63-46 | L | 19-61 | .311 | 4-21 | .190 | 4-12 | .333 | 31 | 10 | 8 |
| at Miami | 12/13 | 62-50 | L | 20-39 | .513 | 4-13 | .308 | 6-12 | .500 | 22 | 15 | 15 |
| vs. #1/1 UNC | 12/20 | 85-63 | L | 21-46 | .457 | 4-12 | .333 | 17-27 | .630 | 27 | 11 | 25 |
| at UCF | 12/22 | 85-60 | L | 22-55 | .400 | 9-24 | .375 | 7-16 | .438 | 28 | 15 | 12 |
| at #10/15 Purdu | e 12/28 | 59-45 | L | 15-45 | .333 | 4-17 | .235 | 11-17 | .647 | 34 | 10 | 17 |
| NORTH PARK | 12/30 | 78-47 | W | 33-62 | .532 | 6-19 | .316 | 6-11 | .545 | 31 | 21 | 9 |
| #25/RV BUTLER | R* 1/3 | 75-62 | L | 20-51 | .392 | 7-22 | .318 | 15-18 | .833 | 22 | 11 | 9 |
| at Milwaukee * | 1/5 | 61-47 | L | 18-52 | .346 | 5-21 | .238 | 6-11 | .545 | 35 | 9 | 18 |
| DETROIT * | 1/8 | 64-41 | W | 21-55 | .382 | 7-19 | .368 | 15-20 | .750 | 34 | 11 | 10 |
| WRIGHT ST. * | 1/10 | 64-48 | L | 16-48 | .333 | 7-22 | .318 | 9-20 | .450 | 37 | 10 | 16 |
| at UIC * | 1/15 | 77-52 | L | 18-48 | .375 | 4-16 | .250 | 12-17 | .706 | 30 | 16 | 18 |
| | | | | | | | | | | | | |
| | | | | | | | | | | | | |
| | | | | | | | | | | | | |
| | | | | | | | | | | | | |
| | | | | | | | | | | | | |
| | | | | | | | | | | | | |
| | | | | | | | | | | | | |
| | | | | | | | | | | | | |
| | | | | | | | | | | | | |
| | | | | | | | | | | | | |

2008-09 TEAM MILESTONES

| 2000-09 I L'ANI M | ILLESIONLS |
|----------------------------------|------------------------|
| Most points | 87, Marian |
| Fewest points | 42, at Cleveland State |
| Most points allowed | 85, twice |
| Fewest points allowed | 41, Detroit |
| Highest FG percentage | .559, Marian |
| Lowest FG percentage | .288, vs. Iona |
| Highest opponent FG percentage | .633, at UCF |
| Lowest opponent FG percentage | .304, UCF |
| Most three-pointers made | 9, at UCF |
| Most three-pointers attempted | 24, twice |
| Most three-point makes allowed | 13, at UCF |
| Fewest three-point makes allowed | 2, twice |
| Most free throws made | 17, vs. North Carolina |
| Most free throws attempted | 27, twice |
| Most free throw makes allowed | 30, vs. La Salle |
| Fewest free throw makes allowed | 4, North Park |
| Most rebounds | 48, UCF |
| Most offensive rebounds | 16, Detroit |
| Fewest rebounds | 22, twice |
| Most rebounds allowed | 50, vs. San Diego |
| Fewest rebounds allowed | 23, North Park |
| Most assists | 23, Marian |
| Fewest assists | 6, vs. San Diego |
| Most turnovers | 25, vs. North Carolina |
| Fewest turnovers | 8, IPFW |
| Most turnovers forced | 26, North Park |
| Fewest opponent turnovers | 9, at Purdue |
| Most fouls | 30, twice |
| Fewest fouls | 13, North Park |

2008-09 INDIVIDUAL MILESTONES

| Most points, game | 27, Igbavboa, at Youngstown St. |
|-------------------------------|---------------------------------|
| Most points, half | 17, Rogers, Marian |
| Highest FG percentage | .833, Witt, at UCF |
| Highest 3-pt. percentage | .833, Haskins, vs. La Salle |
| Highest free throw percentage | 1.000, five times |
| Most rebounds | 15, Rogers, Wright State |
| Most assists | 8, Buggs, at UCF |
| Most turnovers | 6, three times |
| Most steals | 3, 12 times |
| Most blocks | 2, Haskins, at Cleveland St. |
| Most minutes played | 38, three times |

VALPO'S RECORD WHEN...

| Shooting better than opp. | 5-2 |
|--------------------------------|------|
| Shooting worse than opp. | 0-11 |
| Leading at halftime | 4-1 |
| Trailing at halftime | 1-11 |
| Outrebounding opp. | 5-4 |
| Outrebounded by opp. | 0-9 |
| Scoring 75+ points | 2-0 |
| Scoring 70-74 points | 0-1 |
| Scoring 60-69 points | 3-4 |
| Scoring less than 60 | 0-8 |
| Committing more TOs | 1-7 |
| Committing fewer TOs | 4-6 |
| Game decided by 5 or less pts. | 0-1 |
| Game decided by 6-10 pts. | 0-1 |
| Game decided by 11-15 pts. | 1-4 |
| Game decided by 15+ pts. | 4-7 |
| Making more threes than opp | .2-2 |



#00 URULE IGBAVBOA


Forward * Senior * 6'8" Oakdale, Minn./ Tartan

- Leads team in scoring (11.2 ppg) and is second in rebounding (5.0 rpg)

- Became the 28th player in Valpo basketball history to reach 1,000 career points after scoring 14 against Detroit, all in the second half

Dropped 17 points on 6-of-8 shooting and added team-high seven rebounds Jan. 3 versus #25/RV Butler
Tied for team-high scoring honors against top-ranked UNC Dec. 20, scoring 16 points

- Tallied a career-best 27 points at Youngstown State Dec. 4, connecting on a career-high nine field goals - Posted 14th career double-double Nov. 18 against UCF at the ARC, scoring 15 points against the Knights while also grabbing a season-best 14 rebounds - Preseason Second Team All-Horizon League selection



#1 MICHAEL ROGERS

Guard * Sophomore * 6'5" Kingston, Jamaica/ Redemption [N.Y.] Christian

- Ranks second among Crusader regulars in scoring (8.9 ppg) and third in rebounding (4.6 rpg)

- Registered second straight double-figure output last time out at UIC, scoring ten points to go with five rebounds

- Posted third career double-double Jan. 10 against Wright State, scoring 12 points and pulling down career-best 15 rebounds

- Matched Igbavboa with 16 points against top-ranked UNC Dec. 20, connecting on six of eight shot attempts - Tallied first double-double of season vs. UCF on Nov. 18, scoring ten points and pulling down 11 rebounds

- Set new career high with 23 points in season opener Nov. 15 against Marian, hitting 11 of his 14 attempts from the floor


January 17, 2009 - 3 p.m. Men's Basketball Contact: Aaron Leavitt Aaron.Leavitt@valpo.edu 219.464.6953 (phone) * 219.464.5762 (fax) 1009 Union Street * Valparaiso, IN * 46383 www.valpoathletics.com

CRUSADER GAME NOTES Valparaiso at Loyola

| Opponent | Date | GS | Min | FG-FGA | 3FG-FGA | FT-FTA | O-D | REB | PF | Α | то | Blk | Stl | Pts |
|------------------|---------|----|-----|--------|---------|--------|------|-----|----|---|----|-----|-----|-----|
| MARIAN | 11/15 | * | 2 | 0-2 | 0-0 | 0-0 | 0-0 | 0 | 0 | 0 | 0 | 0 | 0 | 0 |
| UCF | 11/18 | * | 29 | 5-12 | 0-2 | 5-7 | 2-12 | 14 | 3 | 0 | 1 | 0 | 0 | 15 |
| vs. San Diego | 11/21 | * | 31 | 2-5 | 0-1 | 9-12 | 1-4 | 5 | 2 | 2 | 1 | 1 | 0 | 13 |
| vs. Iona | 11/22 | * | 19 | 2-4 | 0-0 | 0-0 | 1-0 | 1 | 4 | 1 | 4 | 0 | 1 | 4 |
| vs. La Salle | 11/24 | * | 27 | 4-7 | 0-2 | 1-2 | 1-8 | 9 | 5 | 0 | 3 | 0 | 0 | 9 |
| at Cleveland St. | 12/2 | * | 23 | 2-6 | 0-2 | 4-5 | 2-2 | 4 | 1 | 1 | 2 | 1 | 0 | 8 |
| at Youngstown S | St.12/4 | * | 35 | 9-15 | 0-1 | 9-11 | 3-6 | 9 | 1 | 2 | 1 | 0 | 1 | 27 |
| IPFW | 12/10 | * | 27 | 2-10 | 0-0 | 1-2 | 2-3 | 5 | 2 | 0 | 0 | 0 | 0 | 5 |
| at Miami | 12/13 | * | 35 | 4-8 | 0-0 | 1-5 | 0-6 | 6 | 1 | 3 | 2 | 1 | 1 | 9 |
| vs. #1/1 UNC | 12/20 | * | 32 | 5-9 | 0-0 | 6-10 | 1-3 | 4 | 4 | 4 | 6 | 0 | 1 | 16 |
| at UCF | 12/22 | * | 23 | 3-7 | 0-1 | 2-3 | 1-1 | 2 | 1 | 1 | 2 | 1 | 1 | 8 |
| at #10/15 Purdue | e12/28 | * | 33 | 3-8 | 0-1 | 7-8 | 1-3 | 4 | 4 | 3 | 4 | 0 | 0 | 13 |
| North Park | 12/30 | * | 21 | 6-11 | 0-1 | 3-5 | 2-1 | 3 | 2 | 3 | 2 | 0 | 2 | 15 |
| #25/RV Butler | 1/3 | * | 31 | 6-8 | 0-0 | 5-7 | 1-6 | 7 | 2 | 3 | 0 | 0 | 0 | 17 |
| at Milwaukee | 1/5 | * | 31 | 4-9 | 0-2 | 4-6 | 1-6 | 7 | 4 | 1 | 5 | 1 | 1 | 12 |
| Detroit | 1/8 | * | 26 | 5-10 | 0-0 | 4-5 | 1-1 | 2 | 2 | 3 | 1 | 1 | 1 | 14 |
| Wright St. | 1/10 | * | 35 | 2-6 | 0-0 | 3-5 | 1-1 | 2 | 4 | 3 | 4 | 0 | 1 | 7 |
| at UIC | 1/15 | * | 38 | 3-8 | 0-2 | 3-6 | 1-5 | 6 | 1 | 4 | 5 | 1 | 1 | 9 |

| | ~ . ~ | ~ ~ ~ ~ | | | _ | _ | | | | _ | | | | | | |
|-----------------------|----------------|----------------------------|----------|-------------------|------------|------------|------------|---------------------------------|--------|--------|-----|--------|--------|----------|--|--|
| | SEAS | ON I | HIG | HS | | | | CA | REE | RH | IGH | IS | | | | |
| Points | 27, at | Your | ngstov | wn St. (12 | 2/4/08) | Points | | 27, at Youngstown St. (12/4/08) | | | | | | | | |
| Rebounds | | 14. U | ĬČF (* | 11/18/0 | 8) | Rebou | nds | 15, twice (M.R. 2/7/08) | | | | | | | | |
| Assists | | | | R. 1/15 | <i>,</i> | Assist | | 10, at Chicago St. (2/5/07 | | | | | | | | |
| | | Steals | 5 | | | | | | | | | | | | | |
| Steals | | | | | | | | 3, Ball State (12/1/07) | | | | | | | | |
| Blocks | Blocks | ocks 4, Calumet (11/11/06) | | | | | | | | | | | | | | |
| FG Made | FG Ma | ıde | 9, ; | at Yc | oungs | stown | n St. (| 12/4 | :/08) | | | | | | | |
| 3Pt Made | | | 0 | vn St. (12 one | , | 3Pt Ma | ade | | | : Hoi | | | | | | |
| FT Made | FT Ma | | | | Gree | | | | , | | | | | | | |
| | | | ` | R. 12/4 | <i>,</i> | | | | | | | | | | | |
| Opponent | Date | GS | | FG-FGA | 3FG-FGA | | O-D | REB | PF | Α | то | Blk | Stl | Pts | | |
| MARIAN | 11/15 | * | 24 | 11-14 | 1-3 | 0-0 | 1-3 | 4 | 1 | 3 | 2 | 0 | 2 | 23 | | |
| UCF | 11/18 | * | 32 | 4-13 | 2-4 | 0-0 | 5-6 | 11 | 4 | 0 | 4 | 0 | 1 | 10 | | |
| vs. San Diego | 11/21 | | 33 | 3-8 | 1-5 | 1-2 | 0-4 | 4 | 1 | 0 | 0 | 0 | 1 | 8 | | |
| vs. Iona | 11/22 | * | 23 | 1-8 | 1-5 | 0-0 | 0-0 | 0 | 0 | 0 | 1 | 0 | 1 | 3 | | |
| vs. La Salle | 11/24 | * | 32 | 3-6 | 0-1 | 2-4 | 3-5 | 8 | 4 | 1 | 0 | 0 | 1 | 8 | | |
| at Cleveland St | | * | 28 | 3-7 | 1-4 | 2-2 | 2-0 | 2 | 4 | 0 | 2 | 0 | 1 | 9 | | |
| at Youngstown IPFW | | * | 33 | 3-4 | 0-0 | 2-2 | 2-5 2-0 | 7 | 4 | 3 1 | 2 | 0 | 0 2 | 8 8 | | |
| at Miami | 12/10 12/13 | * | 26 33 | 4-11 5-8 | 0-3 0-3 | 0-0 0-0 | 2-0 1-0 | 2 1 | 0 2 | 3 | 1 | 0 | _ | 0 | | |
| vs. #1/1 UNC | 12/13 | * | 33 31 | 5-6 6-8 | 0-3 2-4 | 0-0 2-2 | 2-1 | 3 | 2 4 | 0 | 3 | 0 1 | 0 2 | 10 16 | | |
| at UCF | 12/20 | * | 27 | 3-9 | 2-4 | 0-2 | 1-4 | 5 5 | 4 | 1 | 2 | 0 | 2 | 8 | | |
| at #10/15 Purd | | * | 32 | 3-10 | 0-3 | 0-2 | 0-4 | 4 | 3 | 1 | 2 | 0 | 1 | 6 | | |
| North Park | 12/30 | * | 23 | 4-7 | 1-2 | 0-0 | 4-1 | 5 | 0 | 2 | 0 | 0 | 3 | 9 | | |
| #25/RV Butler | 1/3 | * | 26 | 2-4 | 0-2 | 0-0 | 1-0 | 1 | 2 | 1 | 2 | 0 | 0 | 4 | | |
| at Milwaukee | 1/5 | | 21 | 2-6 | 1-2 | 0-1 | 1-3 | 4 | 4 | 0 | 3 | 0 | 1 | 5 | | |
| Detroit | 1/8 | * | 26 | 2-10 | 0-2 | 0-0 | 1-1 | 2 | 0 | 1 | 1 | Ő | 1 | 4 | | |
| Wright St. | 1/10 | * | 36 | 4-7 | 2-4 | 2-4 | 4-11 | 15 | 1 | 2 | 1 | Ő | 0 | 12 | | |
| at UIC | 1/15 | * | 30 | 3-8 | 2-3 | 2-2 | 1-4 | 5 | 2 | 1 | 2 | 0 | 0 | 10 | | |
| | | | | | | | | | | | | | | | | |

| | SEASON HIGHS | CAREER HIGHS | | | | | | |
|----------|----------------------------------|--------------|-------------------------------|--|--|--|--|--|
| Points | 23, Marian (11/15/08) | Points | 23, Marian (11/15/08) | | | | | |
| Rebounds | 15, Wright St. (1/10/09) | Rebounds | 15, Wright St. (1/10/09) | | | | | |
| Assists | 3, three times (M.R. 12/13/08) | Assists | 3, four times (M.R. 12/13/08) | | | | | |
| Steals | 3, North Park (12/30/08) | Steals | 3, North Park (12/30/08) | | | | | |
| Blocks | 1, vs. North Carolina (12/20/08) | Blocks | 2, Wright St. (3/1/08) | | | | | |
| FG Made | 11, Marian (11/15/08) | FG Made | 11, Marian (11/15/08) | | | | | |
| 3Pt Made | 2, five times (M.R. 1/15/09) | 3Pt Made | 5, Wright St. (3/1/08) | | | | | |
| FT Made | 2, six times (M.R. 1/15/09) | FT Made | 3, Miami (2/23/08) | | | | | |



January 17, 2009 - 3 p.m.

Men's Basketball Contact: Aaron Leavitt Aaron.Leavitt@valpo.edu 219.464.6953 (phone) * 219.464.5762 (fax) 1009 Union Street * Valparaiso, IN * 46383 www.valpoathletics.com



#2 BENJAMIN FUMEY

Forward * Sophomore * 6'8" Bremen, Germany/ Freie Hansestadt

Reached double figures for the second time in his career Jan. 8 against Detroit, knocking down five field goals en route to ten points and seven rebounds
Posted six points and five rebounds, including three on the offensive end, Dec. 22 at UCF

- Made first career start Dec. 13 at Miami, scoring six points and pulling down four rebounds

- Stood out in overtime loss against La Salle on Nov.

24, pouring in a career-best 17 points off the bench on 7-of-11 shooting

- Also matched his career high with seven rebounds against the Explorers

- Chipped in eight points and seven rebounds in first career game Nov. 15 versus Marian

- Did not see any action last season in his first year on campus



#3 DE'ANDRE HASKINS

Guard * Freshman * 6'4" Long Beach, Calif,/ La Lumiere [Ind.] School

- Started first three career games as a true freshman

- Reached double figures for the fourth time this year Jan. 10 against Wright State

- Picked up career-best three steals to go with a pair of triples Jan. 8 versus Detroit

- Set new career high with seven rebounds in 27 minutes off the bench Dec. 2 at Cleveland State


- Knocked down five 3-pointers on his way to career-best 20 points Nov. 24 against La Salle - Scored 19 points, including a perfect 5-of-5 from the charity stripe, Nov. 22 versus Iona

- Also pulled down six rebounds against the Gaels - Put up ten points, five rebounds and four assists in first collegiate game Nov. 15 against Marian

| | | | | | | | · · | | | | | | | | |
|---|------------------|----------|----|-----|--------|---------|------------|---------|-----|----|---|----|-----|-----|-----|
| | Opponent | Date | GS | Min | FG-FGA | 3FG-FGA | FT-FTA | O-D | REB | PF | Α | то | Blk | Stl | Pts |
| | MARIAN | 11/15 | | 26 | 4-8 | 0-2 | 0-2 | 3-4 | 7 | 4 | 0 | 4 | 0 | 3 | 8 |
| | UCF | 11/18 | | 14 | 4-5 | 1-1 | 0-0 | 0-0 | 0 | 2 | 0 | 1 | 0 | 0 | 9 |
| | vs. San Diego | 11/21 | | 15 | 3-5 | 0-2 | 1-2 | 1-1 | 2 | 2 | 1 | 3 | 0 | 2 | 7 |
| | vs. Iona | 11/22 | | 15 | 2-4 | 0-0 | 0-0 | 0-3 | 3 | 1 | 0 | 0 | 0 | 1 | 4 |
| | vs. La Salle | 11/24 | | 29 | 7-11 | 0-1 | 3-4 | 3-4 | 7 | 3 | 0 | 2 | 0 | 0 | 17 |
| | at Cleveland St. | 12/2 | | 27 | 0-6 | 0-0 | 0-0 | 2-4 | 6 | 4 | 0 | 3 | 0 | 1 | 0 |
| | at Youngstown S | St. 12/4 | | 8 | 0-1 | 0-0 | 1-2 | 0-0 | 0 | 1 | 0 | 1 | 0 | 0 | 1 |
| | IPFW | 12/10 | | 11 | 1-1 | 0-0 | 0-2 | 1-2 | 3 | 1 | 0 | 1 | 0 | 0 | 2 |
| _ | at Miami | 12/13 | * | 23 | 3-6 | 0-0 | 0-0 | 2-2 | 4 | 4 | 1 | 3 | 0 | 1 | 6 |
| ' | vs. #1/1 UNC | 12/20 | | 8 | 0-1 | 0-0 | 0-0 | 1-0 | 1 | 0 | 1 | 1 | 0 | 0 | 0 |
| | at UCF | 12/22 | | 17 | 2-6 | 0-0 | 2-4 | 3-2 | 5 | 0 | 0 | 0 | 0 | 1 | 6 |
| | at #10/15 Purdu | e12/28 | | 5 | 0-1 | 0-0 | 0-0 | 0-0 | 0 | 2 | 0 | 0 | 0 | 0 | 0 |
| | North Park | 12/30 | | 18 | 2-4 | 0-0 | 0-0 | 1-3 | 4 | 1 | 2 | 1 | 0 | 0 | 4 |
| | #25/RV Butler | 1/3 | | 10 | 0-2 | 0-0 | 0-0 | 0-1 | 1 | 2 | 0 | 1 | 0 | 1 | 0 |
| | at Milwaukee | 1/5 | * | 22 | 2-5 | 0-0 | 0-0 | 0-4 | 4 | 2 | 0 | 3 | 0 | 0 | 4 |
| | Detroit | 1/8 | | 24 | 5-10 | 0-0 | 0-0 | 3-4 | 7 | 4 | 0 | 1 | 0 | 1 | 10 |
| | Wright St. | 1/10 | | 9 | 1-6 | 0-0 | 0-0 | 0-0 | 0 | 0 | 0 | 0 | 0 | 0 | 2 |
| | at UIC | 1/15 | | | | Did N | Not Play - | Injured | | | | | | | |
| | | | | | | | | | | | | | | | |

| S Points Rebounds Assists Steals Blocks FG Made 3Pt Made FT Made | CAREER HIGHS Points 17, vs. La Salle (11/24/08) Rebounds 7, three times (M.R. 1/8/09) Assists 2, North Park (12/30/08) Steals 3, Marian (11/15/08) Blocks None FG Made 7, vs. La Salle (11/24/08) 3Pt Made 1, UCF (11/18/08) FT Made 3, vs. La Salle (11/24/08) | | | | | | | | / 09) 08) 08) | | | | | |
|---|---|--------------|--|---|---|--|---|---|--|--|---|---|--|--|
| Opponent MARIAN UCF vs. San Diego vs. Iona vs. La Salle at Cleveland St. at Youngstown S IPFW at Miami vs. #1/1 UNC at UCF at #10/15 Purdut #25/RV Butler at Milwaukee Detroit Wright St. at UIC | 12/10 12/13 12/20 12/22 | GS * * | Min 22 20 19 23 34 27 15 17 11 16 16 17 5 26 29 19 | FG-FGA 3-6 2-5 0-6 6-14 6-9 0-5 2-7 2-6 2-4 1-3 1-7 1-4 1-5 0-0 2-6 4-12 0-4 | 3FG-FGA 2-5 0-3 0-3 2-4 5-6 0-3 1-5 1-5 2-3 0-1 0-3 1-2 1-5 0-0 2-6 2-9 0-2 | FT-FTA 2-2 1-3 1-2 5-5 3-6 0-0 0-0 0-0 0-0 0-0 0-0 0-0 0-0 0-0 0 | O-D 1-4 1-3 0-4 1-5 0-3 1-6 0-4 0-3 0-0 1-1 1-1 1-0 1-3 0-1 2-2 1-2 2-0 | REB 5 4 6 3 7 4 3 0 2 2 1 4 1 4 3 2 | PF 3 4 4 5 1 2 1 1 2 4 3 2 3 0 3 1 5 | A 4 2 1 1 2 0 0 1 1 1 1 1 1 1 1 1 3 0 | TO 2 2 1 1 5 6 3 4 0 3 0 1 0 0 1 2 1 | Blk 1 0 0 1 2 0 0 0 0 0 0 0 0 0 0 0 0 0 | Sti 2 0 0 1 1 0 0 1 0 0 1 2 0 3 1 2 | Pts 10 5 1 9 20 5 5 6 4 4 3 3 0 6 10 2 |

| ~ | | SEASON HIGHS | CAREER HIGHS | | | | | | |
|----|----------|-------------------------------|--------------|-------------------------------|--|--|--|--|--|
| a- | Points | 20, vs. La Salle (11/24/08) | Points | 20, vs. La Salle (11/24/08) | | | | | |
| m | Rebounds | 7, at Cleveland St. (12/2/08) | Rebounds | 7, at Cleveland St. (12/2/08) | | | | | |
| | Assists | 4, Marian (11/15/08) | Assists | 4, Marian (11/15/08) | | | | | |
| | Steals | 3, Detroit (1/8/09) | Steals | 3, Detroit (1/8/09) | | | | | |
| in | Blocks | 2, at Cleveland St. (12/2/08) | Blocks | 2, at Cleveland St. (12/2/08) | | | | | |
| | FG Made | 6, twice (M.R. 11/24/08) | FG Made | 6, twice (M.R. 11/24/08) | | | | | |
| | 3Pt Made | 5, vs. La Salle (11/24/08) | 3Pt Made | 5, vs. La Salle (11/24/08) | | | | | |
| | FT Made | 5, vs. Iona (11/22/08) | FT Made | 5, vs. Iona (11/22/08) | | | | | |
| | | | | | | | | | |



CRUSADER GAME NOTES

Valparaiso at Loyola

January 17, 2009 - 3 p.m.

Men's Basketball Contact: Aaron Leavitt Aaron.Leavitt@valpo.edu 219.464.6953 (phone) * 219.464.5762 (fax) 1009 Union Street * Valparaiso, IN * 46383 www.valpoathletics.com



#5 CAMERON WITT

Forward * Freshman * 6'9" Launceston, Tasmania, Australia/Launceston

Has seen action in all 18 games as a true freshman, including at least ten minutes eight times
Leads team in field goal percentage (.536)

- Made first career start and played career-high

28 minutes last time out at UIC, scoring ten points

- Connected on 4-of-5 shots Dec. 30 on his way to ten points against North Park

Hit five of his six shots from the floor Dec. 22 at UCF to finish with ten points; also grabbed four boards
Put up seven points in 15 minutes of action Nov. 22 against lona

- Kicked off career by knocking down 8-of-11 shots from the field for 16 points in 21 minutes of playing time Nov. 15 versus Marian



#10 BRANDON MCPHERSON

Guard * Senior * 6'2" Indianapolis, Ind./ Lawrence North

- Will sit out remainder of season due to injury - Stood out with valiant effort off the bench Jan. 3 against #25/RV Butler, scoring 22 points, just two off of his career high

- Knocked down six of his ten shots from the field against the Bulldogs and went 7-of-8 from the charity stripe

- Made his season debut Dec. 20 against top-ranked UNC, playing eight minutes

- Led Crusaders in scoring Dec. 22 at UCF, hitting three triples on his way to 12 points


- Missed the first nine games of the 2008-09 campaign while recovering from offseason surgery

- Ranks eighth in Valpo history in career 3-point percentage (.409) and 17th in career assists (215)

| | | | | | | | mponnie | | | | | | | | |
|---|------------------|---------|----|-----|--------|---------|---------|-----|-----|----|---|----|-----|-----|-----|
| | Opponent | Date | GS | Min | FG-FGA | 3FG-FGA | FT-FTA | O-D | REB | PF | Α | то | Blk | Stl | Pts |
| | MARIAN | 11/15 | | 21 | 8-11 | 0-1 | 0-0 | 0-3 | 3 | 2 | 0 | 1 | 0 | 0 | 16 |
| | UCF | 11/18 | | 5 | 0-2 | 0-1 | 0-1 | 0-1 | 1 | 0 | 0 | 0 | 0 | 0 | 0 |
| | vs. San Diego | 11/21 | | 3 | 1-1 | 1-1 | 0-0 | 0-0 | 0 | 1 | 0 | 1 | 0 | 0 | 3 |
| | vs. Iona | 11/22 | | 15 | 3-5 | 0-0 | 1-2 | 1-0 | 1 | 0 | 1 | 0 | 1 | 0 | 7 |
| | vs. La Salle | 11/24 | | 4 | 0-1 | 0-0 | 0-0 | 0-0 | 0 | 1 | 0 | 0 | 0 | 0 | 0 |
| | at Cleveland St. | 12/2 | | 12 | 1-2 | 1-2 | 0-0 | 0-0 | 0 | 1 | 1 | 0 | 0 | 0 | 3 |
| | at Youngstown S | st.12/4 | | 4 | 0-1 | 0-0 | 0-0 | 0-0 | 0 | 0 | 0 | 0 | 0 | 0 | 0 |
| | IPFW | 12/10 | | 9 | 1-3 | 0-1 | 0-0 | 1-1 | 2 | 3 | 0 | 0 | 1 | 0 | 2 |
| | at Miami | 12/13 | | 11 | 2-2 | 0-0 | 1-1 | 0-0 | 0 | 2 | 0 | 2 | 0 | 0 | 5 |
| 1 | vs. #1/1 UNC | 12/20 | | 17 | 1-6 | 0-2 | 3-3 | 2-1 | 3 | 2 | 1 | 3 | 0 | 0 | 5 |
| | at UCF | 12/22 | | 16 | 5-6 | 0-0 | 0-1 | 1-3 | 4 | 2 | 0 | 2 | 0 | 0 | 10 |
| | at #10/15 Purdue | e12/28 | | 8 | 0-0 | 0-0 | 0-0 | 0-1 | 1 | 2 | 0 | 1 | 0 | 0 | 0 |
| | North Park | 12/30 | | 11 | 4-5 | 0-0 | 2-2 | 1-0 | 1 | 2 | 0 | 2 | 1 | 1 | 10 |
| | #25/RV Butler | 1/3 | | 9 | 0-1 | 0-0 | 0-0 | 0-0 | 0 | 2 | 0 | 0 | 1 | 0 | 0 |
| | at Milwaukee | 1/5 | | 5 | 0-1 | 0-1 | 0-0 | 0-0 | 0 | 0 | 0 | 0 | 0 | 0 | 0 |
| | Detroit | 1/8 | | 5 | 0-2 | 0-0 | 0-0 | 0-0 | 0 | 1 | 1 | 0 | 0 | 0 | 0 |
| | Wright St. | 1/10 | | 3 | 0-0 | 0-0 | 0-0 | 0-1 | 1 | 3 | 0 | 1 | 0 | 0 | 0 |
| | at UIC | 1/15 | * | 28 | 4-7 | 0-0 | 2-4 | 1-2 | 3 | 3 | 1 | 1 | 1 | 0 | 10 |
| | | | | | | | | | | | | | | | |

| S | EAS | ON H | IICI | HS | _ | | _ | CA | REE | RH | IGH | S | | |
|----------------------------|--------|--------|----------|----------|------------|-------------------|---------|--------|--------|------|------------|--------|------|------|
| Points | | | | (11/15/ | (08) | Points | | | | | ian (| | 5/08 | 3 |
| Rebounds | | | | (12/22/) | , | Rebou | | | | | CF (1 | | | / |
| | | | | · · · | , | | | - | | | | | | |
| Assists | | | | M.R. 1/ | | Assist | | | | | es (M | | | |
| Steals | | | | k (12/30 | | Steals | | | | | Park | | | |
| Blocks | 1, fiv | ve tim | les (l | M.R. 1/1 | 15/09) | Blocks | 5 | 1, | , five | time | es (M | I.R. 1 | /15/ | /09) |
| FG Made | 8 | , Mar | ian | (11/15/ | 08) | FG Ma | ade | | 8, 1 | Mari | an (1 | 1/15 | 5/08 |) |
| 3Pt Made | 1, | twice | (M. | R. 12/2 | /08) | 3Pt M | ade | | 1, tv | vice | (M.R | . 12/ | 2/0 | 8) |
| FT Made | | | | | /20/08) | FT Ma | ıde | 3, | | | ` Carol | | | |
| Opponent | Date | GS | Min | FG-FGA | 3FG-FGA | FT-FTA | O-D | REB | PF | А | то | Blk | Stl | Pts |
| MARIAN | 11/15 | | | | Did N | lot Play - | Injured | 1 | | | | | | |
| UCF | 11/18 | | | | | lot Play - | | | | | | | | |
| vs. San Diego | 11/21 | | | | | lot Play - | | | | | | | | |
| vs. Iona | 11/22 | | | | | Vot Play - | | | | | | | | |
| vs. La Salle | 11/24 | | | | | Vot Play - | | | | | | | | |
| at Cleveland St. | 12/2 | | | | | lot Play - | | | | | | | | |
| at Youngstown S | | | | | | Not Play - | | | | | | | | |
| IPFW | 12/10 | | | | | Not Play - | | | | | | | | |
| at Miami | 12/13 | | ~ | 4.0 | | Not Play - | | | 0 | | 0 | 0 | | 0 |
| vs. #1/1 UNC | 12/20 | * | 8 | 1-2 | 0-1 | 0-0 | 0-1 | 1 | 0 | 1 | 3 | 0 | 1 | 2 |
| at UCF at #10/15 Purdue | 12/22 | | 16 | 4-7 | 3-5 | 1-2 | 0-1 | 1 | 0 | 1 | 0 | 0 | 0 | 12 |
| North Park | 12/30 | | 10 | 1-3 | 0-1 | Not Play - 0-0 | 0-0 | 0 | 1 | 2 | 0 | 0 | 0 | 2 |
| #25/RV Butler | 1/3 | | 23 | 6-10 | 3-5 | 0-0 7-8 | 0-0 | 2 | 3 | 2 | 2 | 0 | 1 | 22 |
| at Milwaukee | 1/5 | | 23 18 | 3-10 | 3-5 1-5 | 1-2 | 0-2 | 2 1 | 2 | 2 | 2 | 0 | 1 | 8 |
| Detroit | 1/3 | | 10 | 5-10 | | Not Play - | • • | | 2 | | 1 | 0 | 1 | 0 |
| Wright St. | 1/10 | | | | | Not Play - | | | | | | | | |
| at UIC | 1/15 | | | | | Not Play - | | | | | | | | |
| | | | | | | | | | | | | | | |

| ł | | SEASON HIGHS | | CAREER HIGHS |
|---|----------|------------------------------|----------|----------------------------|
| ~ | Points | 22, Butler (1/3/09) | Points | 24, twice (M.R. 12/23/06) |
| J | Rebounds | 2, Butler $(1/3/09)$ | Rebounds | 6, twice (M.R. 2/1/07) |
| | Assists | 2, twice (M.R. 1/3/09) | Assists | 9, Marquette (11/27/06) |
| - | Steals | 1, three times (M.R. 1/5/09) | Steals | 3, twice (M.R. 12/22/07) |
| ÷ | Blocks | None | Blocks | 1, ten times (M.R. 3/8/08) |
| 1 | FG Made | 6, Butler (1/3/09) | FG Made | 8, at Evansville (12/5/06) |
| , | 3Pt Made | 3, twice (M.R. 1/3/09) | 3Pt Made | 5, twice (M.R. 2/7/08) |
| | FT Made | 7, Butler (1/3/09) | FT Made | 8, twice (M.R. 12/23/06) |



CRUSADER GAME NOTES

Valparaiso at Loyola

January 17, 2009 - 3 p.m.

Men's Basketball Contact: Aaron Leavitt Aaron.Leavitt@valpo.edu 219.464.6953 (phone) * 219.464.5762 (fax) 1009 Union Street * Valparaiso, IN * 46383 www.valpoathletics.com



#11 NICK SHELTON

Guard * Freshman * 5'11" Frankenmuth, Mich./ Frankenmuth

- Walk-on has seen action in nine games this year for the Crusaders

- Corraled rebound last time out at UIC

- Hit both of his free throw attempts Jan. 8 against Detroit

- Pulled down defensive board at Milwaukee

- Scored first career point on a free throw Dec. 30 against North Park

- Grabbed a rebound against top-ranked UNC Dec. 20

- Recorded first career steal Dec. 10 against IPFW

- Picked up first career rebound Nov. 22 versus Iona



#12 ANDREW FERRY

Guard * Freshman * 6'2" Milwaukee, Wis,/ Milwaukee Lutheran

- Walk-on has taken to the court 13 times this year for Valpo

- Connected on first career 3-pointer Jan. 8 against Detroit; also registered a rebound and an assist - Saw career-best ten minutes of playing time Dec.

30 against North Park, grabbing one rebound

- Pulled down defensive rebound in two minutes of action Dec. 22 at UCF

- Corraled first career rebound Dec. 20 against topranked UNC, also registering a steal and hitting a free throw


- Scored first career basket in first game, Nov. 15 against Marian, in eight minutes of action while also handing out an assist

- Registered first career steal Dec. 10 against IPFW

| Opponent | Date | GS | Min | FG-FGA | 3FG-FGA | FT-FTA | O-D | REB | PF | А | то | Blk | Stl | Pts |
|------------------|---------|----|-----|--------|---------|------------|-------|--------|--------|---|----|-----|-----|-----|
| MARIAN | 11/15 | | 6 | 0-1 | 0-0 | 0-0 | 0-0 | 0 | 0 | 0 | 1 | 0 | 0 | 0 |
| UCF | 11/18 | | | | Did N | lot Play - | Coach | 's Dec | ision | | | | | |
| vs. San Diego | 11/21 | | | | Did N | lot Play - | Coach | 's Dec | sision | | | | | |
| vs. Iona | 11/22 | | 2 | 0-0 | 0-0 | 0-0 | 0-1 | 1 | 0 | 0 | 0 | 0 | 0 | 0 |
| vs. La Salle | 11/24 | | | | Did N | lot Play - | Coach | 's Dec | ision | | | | | |
| at Cleveland St. | 12/2 | | | | Did N | lot Play - | Coach | 's Dec | ision | | | | | |
| at Youngstown S | St.12/4 | | | | Did N | lot Play - | Coach | 's Dec | ision | | | | | |
| IPFW | 12/10 | | 2 | 0-0 | 0-0 | 0-0 | 0-0 | 0 | 0 | 0 | 0 | 0 | 1 | 0 |
| at Miami | 12/13 | | | | Did N | lot Play - | Coach | 's Dec | sision | | | | | |
| vs. #1/1 UNC | 12/20 | | 2 | 0-0 | 0-0 | 0-0 | 0-1 | 1 | 0 | 0 | 0 | 0 | 0 | 0 |
| at UCF | 12/22 | | 1 | 0-1 | 0-0 | 0-0 | 0-0 | 0 | 0 | 0 | 0 | 0 | 0 | 0 |
| at #10/15 Purdu | ie12/28 | | | | Did N | lot Play - | Coach | 's Dec | sision | | | | | |
| North Park | 12/30 | | 4 | 0-1 | 0-1 | 1-2 | 0-0 | 0 | 0 | 0 | 0 | 0 | 1 | 1 |
| #25/RV Butler | 1/3 | | | | Did N | lot Play - | Coach | 's Dec | ision | | | | | |
| at Milwaukee | 1/5 | | 1 | 0-0 | 0-0 | 0-0 | 0-1 | 1 | 0 | 0 | 0 | 0 | 0 | 0 |
| Detroit | 1/8 | | 2 | 0-0 | 0-0 | 2-2 | 1-0 | 1 | 0 | 0 | 0 | 0 | 0 | 2 |
| Wright St. | 1/10 | | | | Did N | lot Play - | Coach | 's Dec | sision | | | | | |
| at UIC | 1/15 | | 2 | 0-0 | 0-0 | 0-0 | 0-1 | 1 | 0 | 0 | 1 | 0 | 0 | 0 |
| | | | | | | | | | | | | | | |

| S | SEAS | ON HIG | HS | | | | CAI | REE | R H | IIGH | IS | | |
|------------------|-------|------------|------------|------------|------------|-------|---------|--------|-------|--------|------|--------|------|
| Points | | 2, Detroi | t (1/8/0 | 9) | Points | 6 | | 2, | Det | roit (| 1/8/ | (09) | |
| Rebounds | | ve times (| | , | Rebou | inds | 1. | | | es (M | | | (09) |
| Assists | -, | | one | 20/07/ | Assist | | -/ | 11.0 | | Nor | | ,, | 0.2) |
| | 1. | | | 100 | | | | | | | | 2010 | |
| Steals | 1,1 | twice (M. | |)/08) | Steals | | | 1, tw | ice (| (M.R. | | 30/0 | 8) |
| Blocks | | N | one | | Block | S | | | | Nor | ne | | |
| FG Made | | N | one | | FG M | ade | | | | Nor | ne | | |
| 3Pt Made | | N | one | | 3Pt M | ade | | | | Nor | ne | | |
| FT Made | | 2, Detroi | | 9) | FT Ma | | | ົ | Dat | roit (| | (00) | |
| | | | | , | | | | | | | | · · | |
| Opponent | Date | | FG-FGA | 3FG-FGA | | | REB | PF | Α | то | Blk | Stl | Pts |
| MARIAN | 11/15 | 8 | 1-2 | 0-0 | 0-0 | 0-0 | 0 | 0 | 1 | 0 | 0 | 0 | 2 |
| UCF | 11/18 | | | | Not Play - | | | | ~ | - | | | |
| vs. San Diego | 11/21 | 0+ | 0-0 | 0-0 | 0-0 | 0-0 | 0 | 0 | 0 | 0 | 0 | 0 | 0 |
| vs. Iona | 11/22 | 2 | 0-0 | 0-0 | 1-2 | 0-0 | 0 | 0 | 0 | 0 | 0 | 0 | 1 |
| vs. La Salle | 11/24 | 0 | 0.4 | | Not Play - | | | | 4 | 4 | 0 | 0 | 0 |
| at Cleveland St. | | 3 0+ | 0-1 0-0 | 0-0 0-0 | 0-0 0-0 | 0-0 | 0 | 0 | 1 | 1 | 0 | 0 0 | 0 |
| at Youngstown S | 12/10 | 4 | 0-0 | 0-0 | 0-0 | 0-0 | 0 | 0 | 0 | 0 | 0 | 1 | 0 |
| at Miami | 12/10 | 4 | 0-0 | | Not Play - | | • | • | 0 | 0 | 0 | ' | 0 |
| vs. #1/1 UNC | 12/13 | 2 | 0-2 | 0-1 | 1-2 | 1-0 | 13 Dec | 131011 | 0 | 0 | 0 | 1 | 1 |
| at UCF | 12/22 | 2 | 0-0 | 0-0 | 0-0 | 0-1 | 1 | 0 | 0 | 1 | 0 | 0 | 0 |
| at #10/15 Purdu | , | - | 00 | | Not Play - | | 's Dec | • | Ŭ | • | Ŭ | Ŭ | U |
| North Park | 12/30 | 10 | 0-1 | 0-1 | 0-0 | 0-1 | 1 | 0 | 0 | 0 | 0 | 0 | 0 |
| #25/RV Butler | 1/3 | | | Did N | Not Play - | Coach | i's Dec | cision | | | | | - |
| at Milwaukee | 1/5 | 2 | 0-3 | 0-2 | 0-0 | 0-0 | 0 | 0 | 0 | 0 | 0 | 0 | 0 |
| Detroit | 1/8 | 5 | 1-3 | 1-3 | 0-0 | 0-1 | 1 | 1 | 1 | 1 | 0 | 0 | 3 |
| Wright St. | 1/10 | 5 | 0-2 | 0-1 | 0-0 | 0-0 | 0 | 0 | 0 | 0 | 0 | 0 | 0 |
| at UIC | 1/12 | 7 | 0-2 | 0-2 | 0-0 | 0-0 | 0 | 2 | 0 | 0 | 0 | 0 | 0 |
| | | | | | | | | | | | | | |

| | | SEASON HIGHS | | CAREER HIGHS |
|-----|----------|------------------------------|----------|------------------------------|
| pp- | Points | 3, Detroit (1/8/09) | Points | 3, Detroit (1/8/09) |
| ju | Rebounds | 1, four times (M.R. 1/8/09) | Rebounds | 1, four times (M.R. 1/8/09) |
| 15 | Assists | 1, three times (M.R. 1/8/09) | Assists | 1, three times (M.R. 1/8/09) |
| lso | Steals | 1, twice (M.R. 12/20/08) | Steals | 1, twice (M.R. 12/20/08) |
| 130 | Blocks | None | Blocks | None |
| w | FG Made | 1, twice (M.R. 1/8/09) | FG Made | 1, twice (M.R. 1/8/09) |
| •• | 3Pt Made | 1, Detroit (1/8/09) | 3Pt Made | 1, Detroit (1/8/09) |
| | FT Made | 1, twice (M.R. 12/20/08) | FT Made | 1, twice (M.R. 12/20/08) |



#14 HOWARD LITTLE

UCF

IPFW

at Miami

at UCF

Detroit

at UIC

Wright St.

FT Made

vs. #1/1 UNC

North Park

#25/RV Butler

at Milwaukee

at Cleveland St.

at Youngstown St.12/4

at #10/15 Purdue12/28

12/2

12/10

12/13

12/20

12/22

12/30

1/3

1/5

1/8

1/10

1/15

25

23

24

32

28

21

37

27

19

27

21

21

32

6-11

1-2

4-6

1-4

4-9

2-5

3-10

7-14

2-8

3-7

0-1

0-3

6-11

2-4

1-1

1-3

0-2

1-2

2-4

0-3

2-5

2-4

1-3

0-1

0-1

0-2

Guard * Sophomore * 6'3" Chicago, Ill./ Stoneridge [Calif.] School

- Third among regulars in scoring (7.9 ppg); leads Crusaders in rebounding (5.2 rpg)

- Paced Valpo with 15 points and seven rebounds

last time out at UIC; also dished out three assists - Led Valpo in rebounding for fifth time this year

with nine caroms Jan. 5 at Milwaukee - Paced Crusaders with career-high 16 points Dec.

30 against North Park

- Saw career-high 37 minutes of action Dec. 28 at #10/15 Purdue, pulling down team-best ten rebounds - Led Crusaders with 11 points Dec. 10 versus IPFW - Set then-career high with 14 points on 6-of-11 shooting Dec. 2 at Cleveland State

- More than doubled previous career best for rebounds in first start of season Nov. 22 against lona, ripping down 14 caroms, including eight offensive



#15 ERIK BUGGS

Guard * Freshman * 6'0" Memphis, Tenn./ Mitchell

- True freshman started first eight games of career - Scored in double figures in each of his first three career games, the first Valpo freshman to do so since Bryce Drew in 1994-95

- Leads team with 45 assists on the season

- Put up ten points on 4-of-5 shooting Dec. 30 against North Park

- Dished out career-best eight assists at UCF Dec. 22

- Scored career-high 16 points on 6-of-10 shooting, including three triples, Nov. 21 versus San Diego while also grabbing season-best five rebounds - Poured in 11 points while handing out four assists and tallying three steals in win over UCF Nov. 18 - Debuted with 13 points and four assists against Marian Nov. 15

Aaron.Leavitt@valpo.edu 219.464.6953 (phone) * 219.464.5762 (fax) 1009 Union Street * Valparaiso, IN * 46383 www.valpoathletics.com GS Min FG-FGA 3FG-FGA FT-FTA O-D REB Blk Stl Pts Opponent Date PF Α то MARIAN 11/15 24 3-4 0-0 2-2 2-3 5 4 0 3 8 1 11/18 27 3-4 0-0 3-4 3-4 7 3 2 0 0 9 1 vs. San Diego 0-2 2 11/21 20 3-8 1-3 1-1 0 0 5 0 1 7 6 vs. Iona 33 1-12 1-3 3-6 14 3 0 2 11/22 8-6 1 1 vs. La Salle 11/24 35 2-4 1-1 4-6 0-2 2 4 0 0 1 9

0-0

0-0

2-4

2-4

0-2

0-0

2-3

0-2

0-0

0-0

2-4

2-4

3-3

0-2 2 0

3-3 6 4 3 2 0 0 3

1-1 2

1-2 3 1 4 4 0 1 4

2-2 4

1-2 3 3

2-8 10 2 2

2-4

0-3 3

5-4 9 4 0 1 0

4-2 6 2 0 2 0

1-1 2 5 0 2 0 0 2

3-4

6

3 0 3 14

2 0 0 6

3

0

0 2

0 0 15

11

9 1

8

6

7

2 1

1

0

0 2 0

1

0 3 0

4 1 1

0 3 0 0 3 16

1

CRUSADER GAME NOTES Valparaiso at Loyola January 17, 2009 - 3 p.m. Men's Basketball Contact: Aaron Leavitt


| S Points Rebounds Assists Steals Blocks FG Made | 14 4, t 3, thr | Nortl , vs. wice ee tin | h Par Iona (M.I nes (1 Nc | :k (12/3 (11/22, R. 12/13 M.R. 12/ | /08) 5/08) (30/08) | Points Rebou Assists Steals Blocks FG Ma | nds 5 | - 1 3,1 | 6, N 14, 4, tw three 1, tv | orth vs. Io vice (e timo vice | IGH Park ona (M.R. es (M (M.R Park | : (12/ 11/2 . 12/ I.R. 1 2/2 | 2/08 13/0 2/30 23/08 | 3))8))/08) 8) |
|--|----------------------------------|--|---|---|---|---|---|--|--|---|---|--|---|--|
| 3Pt Made FT Made | 2, fo | ur ti | mes (| (M.R. 1/ e (11/24 | (3/09) | 3Pt Ma FT Ma | | 2 | , five | e tim | es (N M.R. | 1.R. 1 | 1/3/ | (09) |
| Opponent MARIAN UCF vs. San Diego vs. Iona vs. La Salle at Cleveland St. at Youngstown S IPFW at Miami vs. #1/1 UNC at UCF at #10/15 Purdur North Park #25/RV Butler at Milwaukee Detroit Wright St. | 12/10 12/13 12/20 12/22 | GS * * * * * * * * | Min 23 28 29 24 20 27 34 28 15 29 27 29 22 21 26 19 16 | FG-FGA 6-10 3-7 6-10 1-5 1-5 1-5 1-4 2-9 2-7 0-1 2-4 0-0 1-3 4-5 0-6 1-5 1-5 1-2 1-4 | 3FG-FGA 1-2 1-2 3-4 0-0 0-3 0-1 0-1 0-0 0-0 1-1 0-0 0-0 2-2 0-3 0-2 0-3 0-2 0-0 1-3 | FT-FTA 0-0 4-8 1-2 0-1 1-2 1-4 0-2 0-0 3-6 0-0 0-4 0-0 0-0 0-0 1-3 0-0 | O-D 1-2 0-2 1-4 0-0 0-2 1-1 3-1 2-2 1-1 0-2 1-2 0-4 0-1 0-4 2-3 0-5 | REB 3 5 0 2 2 4 4 2 2 3 4 1 1 4 5 5 | PF 0 5 5 4 4 2 3 3 1 5 4 4 1 1 3 2 1 | A 4 4 0 2 3 2 2 3 2 2 8 1 5 0 4 3 0 | TO 4 5 6 4 2 3 4 1 2 3 2 4 2 1 4 1 3 | Bik 0 0 0 1 0 0 0 0 0 0 0 0 0 0 0 0 0 0 0 | Stl 2 3 1 0 1 1 2 0 0 1 2 1 1 0 0 0 0 0 0 0 0 | Pts 13 11 16 2 2 3 5 4 0 8 0 2 10 0 2 3 3 |

| | SEASON HIGHS | | CAREER HIGHS |
|----------|-------------------------------|----------|------------------------------|
| Points | 16, vs. San Diego (11/21/08) | Points | 16, vs. San Diego (11/21/08) |
| Rebounds | 5, three times (M.R. 1/10/09) | Rebounds | 5, three times (M.R. 1/10/09 |
| Assists | 8, at UCF (12/22/08) | Assists | 8, at UCF (12/22/08) |
| Steals | 3, UCF (11/18/08) | Steals | 3, UCF (11/18/08) |
| Blocks | 1, vs. La Salle (11/24/08) | Blocks | 1, vs. La Salle (11/24/08) |
| FG Made | 6, twice (M.R. 11/21/08) | FG Made | 6, twice (M.R. 11/21/08) |
| 3Pt Made | 3. vs. San Diego (11/21/08) | 3Pt Made | 3. vs. San Diego (11/21/08) |

FT Made

4, UCF (11/18/08)

4, UCF (11/18/08)




CRUSADER GAME NOTES

Valparaiso at Loyola

January 17, 2009 - 3 p.m.

Men's Basketball Contact: Aaron Leavitt Aaron.Leavitt@valpo.edu 219.464.6953 (phone) * 219.464.5762 (fax) 1009 Union Street * Valparaiso, IN * 46383 www.valpoathletics.com



#22 LOGAN JONES

Guard * Freshman * 6'2" Madison, Ind./ Madison

- Saw action in first nine games of the season as a true freshman

- Handed out career-best seven assists in career-high 30 minutes of action last time out at UIC $\!\!$

- Scored five points and dishing out four assists without a turnover Jan. 3 against #25/RV Butler

- Scored four points while grabbing three rebounds and handing out two assists Dec. 30 against North Park

- Filled up stat sheet at Youngstown State Dec. 4, scoring four points while tallying three rebounds, three assists and three steals

- Posted career-best eight points while also registering three steals against San Diego Nov. 21

- Pulled down game-high eight rebounds in debut versus Marian Nov. 15



#33 JAKE DIEBLER

Guard * Senior * 6'3" Upper Sandusky, Ohio/ Upper Sandusky

- Leads Crusaders in steals (25), free throw percentage (.846) and minutes (30.7 mpg)

- Has had just three games with a negative assist/ turnover ratio in the last two seasons

- Had streak of 206 minutes without a turnover snapped in second half Jan. 10 vs. Wright State - Matched season best with 15 points Jan. 8 against Detroit, scoring them all in the game's first 18 minutes

- Put up 13 points Dec. 28 at #10/15 Purdue, connecting on three triples

- Finished just one point off career high Dec. 4 at Youngstown State, connecting on four 3-pointers on his way to 15 points

- Handed out season-high five assists in victory over UCF Nov. 18

| | | | | | | supound | | | | | | | | |
|------------------|---------|------|-----|--------|---------|------------|-------|--------|----|---|----|-----|-----|-----|
| Opponent | Date | GS I | Nin | FG-FGA | 3FG-FGA | FT-FTA | O-D | REB | PF | Α | то | Blk | Stl | Pts |
| MARIAN | 11/15 | | 18 | 0-5 | 0-1 | 1-3 | 1-7 | 8 | 3 | 4 | 2 | 0 | 2 | 1 |
| UCF | 11/18 | | 9 | 1-2 | 0-1 | 0-0 | 0-1 | 1 | 0 | 0 | 0 | 0 | 0 | 2 |
| vs. San Diego | 11/21 | | 14 | 3-5 | 0-1 | 2-4 | 0-0 | 0 | 5 | 1 | 1 | 0 | 3 | 8 |
| vs. Iona | 11/22 | | 13 | 1-5 | 1-2 | 2-2 | 0-0 | 0 | 2 | 1 | 0 | 0 | 2 | 5 |
| vs. La Salle | 11/24 | | 11 | 0-3 | 0-0 | 0-0 | 0-0 | 0 | 3 | 2 | 1 | 0 | 1 | 0 |
| at Cleveland St. | 12/2 | | 8 | 0-1 | 0-0 | 0-0 | 0-0 | 0 | 0 | 2 | 1 | 0 | 0 | 0 |
| at Youngstown S | st.12/4 | | 12 | 2-3 | 0-1 | 0-0 | 0-3 | 3 | 2 | 3 | 3 | 0 | 3 | 4 |
| IPFW | 12/10 | | 16 | 0-7 | 0-1 | 1-2 | 0-0 | 0 | 0 | 1 | 0 | 0 | 0 | 1 |
| at Miami | 12/13 | | 2 | 0-0 | 0-0 | 0-0 | 0-0 | 0 | 1 | 0 | 0 | 0 | 0 | 0 |
| vs. #1/1 UNC | 12/20 | | | | Did N | Not Play - | Suspe | ension | | | | | | |
| at UCF | 12/22 | | | | Did N | Vot Play - | Suspe | ension | | | | | | |
| at #10/15 Purdue | e12/28 | | 1 | 0-0 | 0-0 | 0-0 | 0-0 | 0 | 1 | 0 | 2 | 0 | 0 | 0 |
| North Park | 12/30 | | 7 | 2-2 | 0-0 | 0-0 | 1-2 | 3 | 2 | 2 | 1 | 0 | 0 | 4 |
| #25/RV Butler | 1/3 | | 17 | 2-5 | 0-2 | 1-1 | 0-1 | 1 | 2 | 4 | 0 | 0 | 2 | 5 |
| at Milwaukee | 1/5 | | 11 | 2-3 | 1-1 | 0-0 | 0-0 | 0 | 1 | 0 | 1 | 1 | 1 | 5 |
| Detroit | 1/8 | | 21 | 1-5 | 1-2 | 2-2 | 2-1 | 3 | 1 | 1 | 2 | 0 | 0 | 5 |
| Wright St. | 1/10 | | 15 | 1-3 | 0-0 | 1-2 | 0-0 | 0 | 5 | 1 | 2 | 0 | 0 | 3 |
| at UIC | 1/15 | | 30 | 1-6 | 1-3 | 0-0 | 1-2 | 3 | 4 | 7 | 5 | 0 | 0 | 3 |
| | | | | | | | | | | | | | | |

| S | EAS | ON I | HIG | HS | | | | CA | REE | RH | IGH | IS | | |
|------------------|------------|-------|-------|--------------|---------|--------|-----|-----|------|-------|--------|-------------------------|------|------|
| Points | 8, vs | . Sai | n Die | go (11/2 | 21/08) | Points | | 8, | vs. | San l | Dieg | o (11 | /21/ | (08) |
| Rebounds | 8 | , Ma | rian | (11/15/ | 08) | Rebou | nds | | 8,] | Mari | an (1 | 1/15 | /08) |) |
| Assists | | | | , (1/15/0 | | Assist | 5 | | | | | 1/15/ | | |
| Steals | | | | R. 12/4 | | Steals | | | | | | R. 12/ | | 8) |
| Blocks | | | | kee $(1/5)$ | · · · | Blocks | | 1 | | | | . 1 <u>–</u> / ee (1 | | ' |
| FG Made | | | | go (11/2 | | FG Ma | | | | | | o (11 | | |
| | | | | | | | | | | | ~ | | | |
| 3Pt Made | | | | (M.R. 1) | | 3Pt Ma | | | | | | A.R. 1 | | |
| FT Made | 2, thi | ree t | ımes | (M.R. 1, | /8/09) | FT Ma | de | 2, | thre | e tin | nes (I | M.R. | 1/8/ | /09) |
| Opponent | Date | GS | Min | FG-FGA | 3FG-FGA | FT-FTA | O-D | REB | PF | Α | то | Blk | Stl | Pts |
| MARIAN | 11/15 | * | 26 | 2-5 | 2-4 | 0-0 | 0-1 | 1 | 1 | 3 | 0 | 0 | 1 | 6 |
| UCF | 11/18 | * | 36 | 3-4 | 2-3 | 0-0 | 1-4 | 5 | 4 | 5 | 2 | 0 | 3 | 8 |
| vs. San Diego | 11/21 | * | 36 | 1-6 | 0-4 | 1-1 | 2-4 | 6 | 5 | 1 | 1 | 0 | 0 | 3 |
| vs. Iona | 11/22 | * | 31 | 0-2 | 0-2 | 4-4 | 0-1 | 1 | 4 | 1 | 1 | 0 | 2 | 4 |
| vs. La Salle | 11/24 | * | 33 | 1-7 | 1-6 | 2-2 | 1-1 | 2 | 5 | 2 | 1 | 0 | 2 | 5 |
| at Cleveland St. | 12/2 | * | 20 | 2-5 | 1-3 | 0-0 | 0-0 | 0 | 0 | 1 | 1 | 0 | 0 | 5 |
| at Youngstown S | St. 12/4 | * | 36 | 4-9 | 4-7 | 3-5 | 2-1 | 3 | 3 | 2 | 4 | 0 | 3 | 15 |
| IPFW | 12/10 | * | 36 | 3-10 | 2-8 | 0-0 | 1-2 | 3 | 4 | 3 | 0 | 0 | 2 | 8 |
| at Miami | 12/13 | * | 38 | 3-6 | 2-5 | 2-2 | 1-4 | 5 | 3 | 1 | 1 | 0 | 1 | 10 |
| vs. #1/1 UNC | 12/20 | * | 27 | 1-2 | 0-0 | 0-0 | 0-1 | 1 | 4 | 1 | 1 | 0 | 2 | 2 |
| at UCF | 12/22 | * | 34 | 2-7 | 2-7 | 0-0 | 0-1 | 1 | 4 | 2 | 1 | 0 | 1 | 6 |
| at #10/15 Purdu | | * | 38 | 4-9 | 3-8 | 2-2 | 0-3 | 3 | 1 | 2 | 0 | 0 | 1 | 13 |
| North Park | 12/30 | * | 31 | 0-3 | 0-3 | 0-0 | 1-2 | 3 | 1 | 1 | 0 | 0 | 2 | 0 |
| #25/RV Butler | 1/3 | * | 29 | 1-2 | 1-1 | 2-2 | 1-0 | 1 | 3 | 0 | 0 | 0 | 1 | 5 |
| at Milwaukee | 1/5 | * | 31 | 1-3 | 1-3 | 1-2 | 2-0 | 2 | 1 | 2 | 0 | 0 | 1 | 4 |
| Detroit | 1/8 | * | 25 | 4-6 | 3-5 | 4-4 | 0-1 | 1 | 2 | 0 | 0 | 0 | 3 | 15 |
| Wright St. | 1/10 | * | 31 | 3-5 | 2-4 | 1-2 | 2-1 | 3 | 3 | 1 | 1 | 0 | 0 | 9 |
| at UIC | 1/15 | * | 14 | 1-2 | 1-2 | 0-0 | 0-0 | 0 | 2 | 0 | 2 | 0 | 0 | 3 |

| - | | SEASON HIGHS | | CAREER HIGHS |
|---|----------|--------------------------------|----------|-------------------------------|
| | Points | 15, twice (M.R. 1/8/09) | Points | 16, at Centenary (1/4/07) |
| - | Rebounds | 6, vs. San Diego (11/21/08) | Rebounds | 7, twice (M.R. 2/5/08) |
| | Assists | 5, UCF (11/18/08) | Assists | 6, twice (M.R. 3/8/08) |
| | Steals | 3, three times (M.R. 1/8/09) | Steals | 4, four times (M.R. 12/22/07) |
| | Blocks | None | Blocks | 2, vs. UMES (11/23/07) |
| | FG Made | 4, three times (M.R. 1/8/09) | FG Made | 5, three times (M.R. 3/4/08) |
| | 3Pt Made | 4, at Youngstown St. (12/4/08) | 3Pt Made | 4, four times (M.R. 12/4/08) |
| | FT Made | 4, twice (M.R. 1/8/09) | FT Made | 6, three times (M.R. 12/6/07) |

2008-2009 Valparaiso Men's Basketball Valparaiso Combined Team Statistics (as of Jan 15, 2009) All games

| RECORD | | | | | 'ERAL | _L | н | OME | | | WAY | | | NEU | | L | _ | | | | |
|-----------------------------------|------|-----------|------------|---------------|-------|---------|------|------------------------|--------|----------------|---------|--------|---------|-------|-------|---------|-----|--------------|-----|------|--------------------|
| ALL GAM | | | | | 5-13 | | | 4-3 | | | 1-6 | | | - | -4 | | | | | | |
| CONFER | - | | _ | | 2-5 | | | 1-2 | | | 1-3 | | | | -0 | | | | | | |
| NON-CO | NFER | ENC | E | | 3-8 | | | 3-1 | | | 0-3 | | | 0 | -4 | | | | | | |
| | | | | Total | | 3-Poir | nt | F-Thro | w | | Rebou | inds | | | | | | | | | |
| | p-gs | min | avg | fg-fga | fg% | 3fg-fga | 3fg% | ft-fta | ft% | off | def | tot | avg | pf | | а | | blk | | pts | avg |
| | 8-18 | | | 67-145 | .462 | 0-15 | .000 | 67-99 | .677 | 22 | 68 | 90 | 5.0 | 43 | 1 | 34 | 43 | 7 | | 201 | 11.2 |
| | 5-1 | | | 15-32 | .469 | 7-17 | .412 | 9-12 | .750 | 0 | 5 | 5 | 1.0 | 6 | 0 | 7 | 6 | 0 | 3 | 46 | 9.2 |
| , | 8-17 | 516 | 28.7 | 66-148 | .446 | 16-54 | .296 | 13-21 | .619 | 31 | 52 | 83 | 4.6 | 40 | 0 | 20 | 29 | 1 | 17 | 161 | 8.9 |
| | 8-15 | | | 51-123 | .415 | 15-42 | .357 | 25-46 | .543 | 39 | 54 | 93 | 5.2 | 44 | 2 | 23 | 31 | | | 142 | 7.9 |
| | 8-18 | | 30.7 | 36-93 | .387 | 27-75 | .360 | 22-26 | .846 | 14 | 27 | 41 | 2.3 | 50 | 2 | 28 | 16 | 0 | 25 | 121 | 6.7 |
| | 18-3 | | | 36-109 | .330 | 20-68 | | 18-29 | .621 | 14 | 42 | 56 | 3.1 | 47 | 2 | 22 | 33 | | 16 | 110 | 6.1 |
| | 7-15 | | 24.5 | 32-87 | .368 | 9-24 | .375 | 11-32 | .344 | 12 | 37 | 49 | 2.9 | 48 | 3 | 45 | 51 | 1 | 15 | 84 | 4.9 |
| | 17-2 | | 16.5 | 36-82 | .439 | 1-6 | .167 | 7-16 | .438 | 20 | 34 | 54 | 3.2 | 33 | 0 | 5 | 25 | 0 | 11 | 80 | 4.7 |
| | 18-1 | | 10.3 | 30-56 | .536 | 2-9 | .222 | 9-14 | .643 | 7 | 13 | 20 | 1.1 | 27 | 0 | 5 | 14 | 5 | 1 | 71 | 3.9 |
| 0 | 16-0 | | 12.8 | 16-55 | .291 | 4-15 | .267 | 10-16 | .625 | 5 | 17 | 22 | 1.4 | 32 | 2 | 29 | 21 | 1 | 14 | 46 | 2.9 |
| | 13-0 | 50 | 3.8 | 2-16 | .125 | 1-10 | .100 | 2-4 | .500 | 1 | 3 | 4 | 0.3 | 4 | 0 | 3 | 3 | 0 | 2 | 7 | 0.5 |
| 11 SHELTON, Nick | 9-0 | 22 | 2.4 | 0-3 | .000 | 0-1 | .000 | 3-4 | .750 | 1 | 4 | 5 | 0.6 | 0 | 0 | 0 | 2 | 0 | 2 | 3 | 0.3 |
| Team | | | | | | | | | | 29 | 25 | 54 | | 2 | | | 1 | | | | |
| | | 3625 | | 387-949 | | 102-336 | | 196-319 | .614 | 195 | 381 | 576 | | | 12 | 221 | 275 | | | | 59.6 |
| Opponents | 18 | 3625 | | 383-893 | .429 | 130-372 | .349 | 277-414 | .669 | 189 | 421 | 610 | 33.9 | 327 | - | 246 | 276 | 58 | 134 | 1173 | 65.2 |
| TEAM STATISTICS | | VAL | | OP | | | | Data | 0 | | | | | | | | | Scor | | | ۸++ |
| TEAM STATISTICS SCORING | | | 072 | <u> </u> | | | | Date 11/15/08 | | opone Arian | | | | | | W | | 87-5 | | | <u>Att.</u> 396 |
| | | | 69.6 | 65 | | | | 11/18/08 | U(| | N | | | | | W | | 67-5 69-5 | | | 764 |
| Points per game | | | ·5.6 | 00 | .Ζ | | | 11/21/08 | | San I | Dieao | | | | | L | | 66-7 | | | 095 |
| Scoring margin FIELD GOALS-ATT | | -387-0 | | 383-89 | - | | | 11/22/08 | | lona | - 5- | | | | | L | | 55-7 | | | 257 |
| Field goal pct | | | 408 | .42 | | | | 11/24/08 | | LaSa | | | | | | Lot | | 70-7 | | | 512 |
| 3 POINT FG-ATT | | ، :102 | | .42 130-37 | | | | 12/2/08 | | | eland S | | _ | | | L | | 42-6 | | | 574 |
| 3-point FG pct | | | 304 304 | .34 | | | | 12/4/08 12/10/08 | | FW | gstow | n Stat | е | | | W | | 68-5 46-6 | | | 667 689 |
| 3-pt FG made per game | | | 5.7 | | .2 | | | 12/13/08 | | Miam | i | | | | | L | | 40-0 50-6 | | | 467 |
| FREE THROWS-ATT | | 196-3 | | , 277-41 | | | | 12/20/08 | | | North | Carol | ina | | | L | | 63-8 | | | 645 |
| Free throw pct | | | 614 | .66 | | | | 12/22/08 | | UCF | | | | | | L | | 60-8 | | | 170 |
| F-Throws made per game | | | 0.9 | .00 | | | | 12/28/08 | | | 5 Pur | | | | | L | | 45-5 | | | 916 |
| REBOUNDS | | | 576 | 61 | | | | 12/30/08 | | | | < | | | | W | | 78-4 | | | 062 |
| Rebounds per game | | | 37.0 | 33 | | | | 01/03/09 01/05/09 | | 25 BU Milwa | | | | | | L | | 62-7 47-6 | | | 737 006 |
| Rebounding margin | | | -1.9 | 55 | . / | | | 01/08/09 | | ETRO | | | | | | W | | 64-4 | | | 452 |
| ASSISTS | | | 221 | 24 | 16 | | | 01/10/09 | | | T STA | TE | | | | L | | 48-6 | | | 653 |
| Assists per game | | | 2.3 | 13 | | | * | 01/15/09 | at | UIC | | | | | | L | | 52-7 | 7 | 3 | 323 |
| TURNOVERS | | | 275 | 27 | | | | | | | | | (C) T | | | | | | | | |
| Turnovers per game | | | 5.3 | 15 | | | | U.S. Virgi Conferen | | | radise | Jam | (St. 11 | nomas | , U.S | ».V.I.) | | | | | |
| Turnover margin | | | 0.1 | 10 | - | | _ | CUIICICI | ce yan | IC | | | | | | | | | | | |
| Assist/turnover ratio | | | 0.8 | 0 | .9 | | | | | | | | | | | | | | | | |
| STEALS | | | 138 | 13 | | | | | | | | | | | | | | | | | |
| Steals per game | | | 7.7 | 7 | | | | | | | | | | | | | | | | | |
| BLOCKS | | | 20 | | 58 | | | | | | | | | | | | | | | | |
| Blocks per game | | | 1.1 | | .2 | | | | | | | | | | | | | | | | |
| ATTENDANCE | | | 753 | 4663 | | | | | | | | | | | | | | | | | |
| Home games-Avg/Game | | 7-29 | | 7-416 | | | | | | | | | | | | | | | | | |
| Neutral site-Avg/Game | | | | 4-437 | | | | | | | | | | | | | | | | | |
| | | | | . 107 | | | | | | | | | | | | | | | | | |
| | 2nd | | | otals | | | | | | | | | | | | | | | | | |
| Valparaiso 475 | | | | 072 | | | | | | | | | | | | | | | | | |
| Opponents 526 | 630 | 17 | / ` | 173 | | | | | | | | | | | | | | | | | |

2008-2009 Valparaiso Men's Basketball Valparaiso Combined Team Statistics (as of Jan 15, 2009) Conference games

| | RECORD: ALL GAMES | | | | ov | 'ERAI | _L | н | IOME | | | WAY | | | NEU | TRA | L | _ | | | | |
|-----|-----------------------|--------|------|------|---------|------------|---------|------|-------------------|--------|--------------|------------|--------|---------|-------|----------|----------|-----|--------------|-----|-----|------------|
| | | | _ | | | 2-5 | | | 1-2 | | | 1-3 | | | | -0 | | | | | | |
| | CONFE NON-C | | | - | | 2-5 0-0 | | | 1-2 0-0 | | | 1-3 0-0 | | | | -0 -0 | | | | | | |
| | NON-C | UNFER | ENC | C | | 0-0 | | | 0-0 | | | 0-0 | | | 0 | -0 | | | | | | |
| _ | | | | | Total | | 3-Poi | - i | F-Thro | | | Rebou | | | | | | | | | | |
| ## | Player | gp-gs | min | | fg-fga | fg% | 3fg-fga | 3fg% | ft-fta | ft% | off | def | tot | avg | | dq | <u>a</u> | | | stl | pts | avg |
| 10 | McPHERSON, Brando | 2-0 | | 20.5 | 9-20 | .450 | 4-10 | .400 | 8-10 | .800 | 0 | 3 | 3 | 1.5 | 5 | 0 | 3 | 3 | 0 | 2 | 30 | 15.0 |
| 00 | IGBAVBOA, Urule | 7-7 | | 31.3 | | .500 | 0-7 | .000 | 32-45 | .711 | 10 | 27 | 37 | 5.3 | 15 | 0 | 17 | 18 | 4 | 5 | 94 | 13.4 |
| 33 | DIEBLER, Jake | 7-7 | | 26.6 | 16-32 | .500 | 13-25 | .520 | 11-15 | .733 | 7 | 3 | 10 | 1.4 | 14 | 0 | 6 | 8 | 0 | 8 | 56 | 8.0 |
| 01 | ROGERS, Michael | 7-6 | | 28.6 | 19-46 | .413 | 6-17 | .353 | 8-11 | .727 | 12 | 24 | 36 | 5.1 | 17 | 0 | 8 | 13 | 0 | 3 | 52 | 7.4 |
| 14 | LITTLE, Howard | 7-7 | | 24.0 | 18-43 | .419 | 6-16 | .375 | 7-11 | .636 | 16 | 19 | 35 | 5.0 | 17 | 1 | 6 | 14 | 0 | 6 | 49 | 7.0 |
| 03 | HASKINS, De'Andre | 7-0 | | 19.4 | 9-39 | .231 | 6-30 | .200 | 2-5 | .400 | 7 | 18 | 25 | 3.6 | 15 | 1 | 6 | 13 | 3 | 9 | 26 | 3.7 |
| 22 | JONES, Logan | 7-0 | | 16.3 | 9-26 | .346 | 3-9 | .333 | 4-5 | .800 | 3 | 7 | 10 | 1.4 | 15 | 1 | 18 | 14 | 1 | 6 | 25 | 3.6 |
| 02 | FUMEY, Benjamin | 6-1 | | 16.7 | 8-30 | .267 | 0-0 | .000 | 1-2 | .500 | 5 | 13 | 18 | 3.0 | 13 | 0 | 0 | 9 | 0 | 3 | 17 | 2.8 |
| 15 | BUGGS, Erik | 6-6 | | 23.8 | 6-30 | .200 | 1-10 | .100 | 3-9 | .333 | 6 | 15 | 21 | 3.5 | 12 | 0 | 11 | 16 | 0 | 3 | 16 | 2.7 |
| 05 | WITT, Cameron | 7-1 | 66 | 9.4 | 5-14 | .357 | 1-3 | .333 | 2-4 | .500 | 1 | 3 | 4 | 0.6 | 10 | 0 | 3 | 2 | 2 | 0 | 13 | 1.9 |
| 11 | SHELTON, Nick | 3-0 | 5 | 1.7 | 0-0 | .000 | 0-0 | .000 | 2-2 | 1.000 | 1 | 2 | 3 | 1.0 | 0 | 0 | 0 | 1 | 0 | 0 | 2 | 0.7 |
| 12 | FERRY, Andrew | 6-0 | 22 | 3.7 | 1-11 | .091 | 1-8 | .125 | 0-0 | .000 | 0 | 1 | 1 | 0.2 | 3 | 0 | 2 | 2 | 0 | 0 | 3 | 0.5 |
| _ | Team | 7 | | | 101 050 | 074 | 44 405 | 204 | 00.110 | (70 | 10 | 11 | 21 | 22.0 | 2 | 0 | 00 | 110 | 10 | 45 | 202 | F 4 7 |
| | Total | 7 | 1400 | | 131-353 | | 41-135 | | 80-119 | .672 | 78 | 146 | 224 | | 138 | 3 | 80 | | | 45 | 383 | 54.7 |
| | Opponents | 7 | 1400 | | 145-345 | .420 | 45-140 | .321 | 106-152 | .697 | 67 | 158 | 225 | 32.1 | 125 | - | 95 | 97 | 19 | 55 | 441 | 63.0 |
| TE | AM STATISTICS | | VAL | .PO | OP | P | | | Date | Op | pone | ent | | | | | | : | Scor | e | | Att. |
| SC | ORING | | | 383 | 44 | 1 | | * | 12/2/08 | at | Cleve | land S | State | | | | L | | 42-6 | 6 | 1 | 574 |
| Р | oints per game | | 5 | 54.7 | 63 | .0 | | | 12/4/08 | | | | n Stat | е | | | W | | 68-5 | | | 667 |
| S | coring margin | | | -8.3 | | - | | | 01/03/09 | | 5 BU | | | | | | L | | 62-7 | | | 737 |
| | ELD GOALS-ATT | | 131- | 353 | 145-34 | 15 | | | 01/05/09 | | Milwa | | | | | | L | | 47-6 | | | 006 450 |
| F | ield goal pct | | | 371 | .42 | 20 | | | 01/08/09 01/10/09 | | ETRO PIGH | T STA | TF | | | | W L | | 64-4 48-6 | | | 452 653 |
| 3 F | POINT FG-ATT | | 41- | 135 | 45-14 | 10 | | | 01/15/09 | | UIC | 1 317 | | | | | L | | 52-7 | | | 323 |
| 3 | -point FG pct | | | 304 | .32 | 21 | | | | | | | | | | | | | | | | |
| 3 | -pt FG made per game | | | 5.9 | 6 | .4 | | | U.S. Virgi | | | radise | Jam | (St. Tł | nomas | , U.S | .V.I.) | | | | | |
| FR | REE THROWS-ATT | | 80- | 119 | 106-15 | 52 | | * = | Conferen | ce gam | ie | | | | | | | | | | | |
| F | ree throw pct | | | 672 | .69 | 97 | | | | | | | | | | | | | | | | |
| F | -Throws made per game | | 1 | 1.4 | 15 | .1 | | | | | | | | | | | | | | | | |
| RE | BOUNDS | | | 224 | 22 | 25 | | | | | | | | | | | | | | | | |
| R | ebounds per game | | 3 | 32.0 | 32 | .1 | | | | | | | | | | | | | | | | |
| R | ebounding margin | | | -0.1 | | - | | | | | | | | | | | | | | | | |
| AS | SISTS | | | 80 | ç | 95 | | | | | | | | | | | | | | | | |
| A | ssists per game | | 1 | 1.4 | 13 | .6 | | | | | | | | | | | | | | | | |
| ΤU | IRNOVERS | | | 113 | ç | 97 | | | | | | | | | | | | | | | | |
| Т | urnovers per game | | 1 | 6.1 | 13 | .9 | | | | | | | | | | | | | | | | |
| Т | urnover margin | | | -2.3 | | - | | | | | | | | | | | | | | | | |
| A | ssist/turnover ratio | | | 0.7 | 1 | .0 | | | | | | | | | | | | | | | | |
| ST | EALS | | | 45 | 5 | 55 | | | | | | | | | | | | | | | | |
| S | teals per game | | | 6.4 | 7 | .9 | | | | | | | | | | | | | | | | |
| | OCKS | | | 10 | 1 | 9 | | | | | | | | | | | | | | | | |
| В | locks per game | | | 1.4 | 2 | .7 | | | | | | | | | | | | | | | | |
| | TENDANCE | | | 842 | 957 | | | | | | | | | | | | | | | | | |
| | lome games-Avg/Game | | 3-3 | | 4-239 | | | | | | | | | | | | | | | | | |
| | leutral site-Avg/Game | | | - | 0- | | | | | | | | | | | | | | | | | |
| ~ | | | | | | | | | | | | | | | | | | | | | | |
| Sc | ore by Periods 1: | st 2nd | l To | tals | | | | | | | | | | | | | | | | | | |

| Score by Periods | 1st | 2nd | Totals |
|------------------|-----|-----|--------|
| Valparaiso | 177 | 206 | 383 |
| Opponents | 194 | 247 | 441 |

Official Basketball Box Score -- Game Totals -- Final Statistics Valparaiso vs UIC 01/15/09 7:00pm at UIC Pavilion (Chicago, III.)

Valparaiso 52 • 5-13, 2-5 HL

| | | | Total | 3-Ptr | | Re | boun | ds | | | | | | | |
|----|--|----|------------|----------------------------------|--------|-----|------------------------|-----|----------------------|----|----|----|-----|-----|--------------------------|
| ## | Player | | FG-FGA | FG-FGA | FT-FTA | Off | Def | Tot | PF | TP | Α | то | Blk | Stl | Min |
| 00 | IGBAVBOA, Urule | f | 3-8 | 0-2 | 3-6 | 1 | 5 | 6 | 1 | 9 | 4 | 5 | 1 | 1 | 38 |
| 05 | WITT, Cameron | f | 4-7 | 0-0 | 2-4 | 1 | 2 | 3 | 3 | 10 | 1 | 1 | 1 | 0 | 28 |
| 01 | ROGERS, Michael | g | 3-8 | 2-3 | 2-2 | 1 | 4 | 5 | 2 | 10 | 1 | 2 | 0 | 0 | 30 |
| 14 | LITTLE, Howard | g | 6-11 | 0-2 | 3-3 | 3 | 4 | 7 | 1 | 15 | 3 | 1 | 0 | 0 | 32 |
| 33 | DIEBLER, Jake | g | 1-2 | 1-2 | 0-0 | 0 | 0 | 0 | 2 | 3 | 0 | 2 | 0 | 0 | 14 |
| 03 | HASKINS, De'Andre | | 0-4 | 0-2 | 2-2 | 2 | 0 | 2 | 5 | 2 | 0 | 1 | 0 | 2 | 19 |
| 11 | SHELTON, Nick | | 0-0 | 0-0 | 0-0 | 0 | 1 | 1 | 0 | 0 | 0 | 1 | 0 | 0 | 2 |
| 12 | FERRY, Andrew | | 0-2 | 0-2 | 0-0 | 0 | 0 | 0 | 2 | 0 | 0 | 0 | 0 | 0 | 7 |
| 22 | JONES, Logan | | 1-6 | 1-3 | 0-0 | 1 | 2 | 3 | 4 | 3 | 7 | 5 | 0 | 0 | 30 |
| | Team | | | | | 0 | 3 | 3 | | | | | | | |
| | Totals | | 18-48 | 4-16 | 12-17 | 9 | 21 | 30 | 20 | 52 | 16 | 18 | 2 | 3 | 200 |
| | FG % 1st Half: 11-27 40.7% FG % 1st Half: 4-11 36.4% FT % 1st Half: 1-1 100.0% | 2r | nd half: C | -21 33.3)-5 0.0 -16 68.8 | 0% Gar | me: | 18-48 4-16 12-17 | 2 | 7.5% 5.0% 0.6% | | | | | | Deadball ebounds 5 |

UIC 77 • 9-7, 2-4 HL

| | | | Total | 3-Ptr | | Rel | ooun | ds _ | | | | | | | |
|----|---|----|-----------|------------------------------------|--------|-----|------------------------|------|----------------------|----|----|----|-----|-----|--------------------------|
| ## | Player | | FG-FGA | FG-FGA | FT-FTA | Off | Def | Tot | PF | TP | Α | то | Blk | Stl | Min |
| 42 | BOYD, Tori | f | 4-8 | 0-0 | 6-7 | 4 | 2 | 6 | 0 | 14 | 1 | 1 | 0 | 1 | 27 |
| 41 | VANDERMEER, Scott | С | 2-11 | 0-0 | 1-2 | 4 | 6 | 10 | 3 | 5 | 2 | 1 | 1 | 1 | 27 |
| 1 | MAYO, Josh | g | 3-11 | 0-6 | 4-4 | 0 | 2 | 2 | 3 | 10 | 2 | 0 | 0 | 1 | 36 |
| 25 | STEWART, Spencer | g | 2-4 | 1-2 | 4-4 | 0 | 2 | 2 | 3 | 9 | 6 | 0 | 0 | 2 | 33 |
| 3 | KREPS, Robo | g | 8-13 | 3-6 | 4-5 | 1 | 1 | 2 | 2 | 23 | 3 | 3 | 0 | 4 | 35 |
| 15 | HARDING, Jimmy | | 0-1 | 0-1 | 0-0 | 0 | 0 | 0 | 2 | 0 | 0 | 1 | 0 | 1 | 2 |
| 21 | EPPINGER, Rob | | 5-8 | 0-0 | 3-3 | 3 | 5 | 8 | 1 | 13 | 1 | 4 | 0 | 0 | 24 |
| 23 | NEELY, Zavion | | 1-2 | 0-0 | 1-2 | 0 | 0 | 0 | 0 | 3 | 0 | 0 | 0 | 0 | 4 |
| 31 | BUCHANAN, Chris | | 0-0 | 0-0 | 0-0 | 0 | 0 | 0 | 0 | 0 | 1 | 0 | 0 | 1 | 2 |
| 32 | IGNJATOVIC, Jovan | | 0-0 | 0-0 | 0-0 | 0 | 2 | 2 | 2 | 0 | 1 | 0 | 0 | 1 | 10 |
| | Team | | | | | 0 | 1 | 1 | | | | | | | |
| | Totals | | 25-58 | 4-15 | 23-27 | 12 | 21 | 33 | 16 | 77 | 17 | 10 | 1 | 12 | 200 |
| | FG % 1st Half:12-2744.4%FG % 1st Half:2-922.2%FT % 1st Half:9-1090.0% | 2n | d half: 2 | 8-31 41.9 2-6 33.3 I-17 82.4 | 3% Gar | ne: | 25-58 4-15 23-27 | 20 | 3.1% 6.7% 5.2% | | | | | | Deadball ebounds 4 |

Officials: Mike Roberts, Todd Williams, Chris Beaver Technical fouls: Valparaiso-HASKINS, De'Andre. UIC-None. Attendance: 3323

| Score by periods | 1st | 2nd | Total |
|------------------|-----|-----|-------|
| Valparaiso | 27 | 25 | 52 |
| UIC | 35 | 42 | 77 |

Last FG - VALPO 2nd-00:53, UIC 2nd-02:02. Largest lead - VALPO by 7 1st-08:44, UIC by 29 2nd-03:44.

| | In | Off | 2nd | Fast | |
|--------|-------|-----|--------|-------|-------|
| Points | Paint | T/O | Chance | Break | Bench |
| VALPO | 24 | 17 | 8 | 0 | 5 |
| UIC | 24 | 27 | 14 | 0 | 16 |

Score tied - 4 times. Lead changed - 5 times.

2008-2009 Valparaiso Men's Basketball Valparaiso Points-Rebounds-Assists (as of Jan 16, 2009) All games

| a | D . | | 00 | 01 | 02 | 03 | 05 | 10 | 11 |
|------------------------|------------|---------|------------|------------|------------|------------|------------|------------|------------|
| Opponent | Date | Score | IGBAVBOA,U | ROGERS,MIC | FUMEY,BENJ | HASKINS,DE | WITT,CAMER | MCPHERSON, | SHELTON,NI |
| MARIAN | 11/15/08 | 87-56 w | | 23-4-3 | 8-7-0 | 10-5-4 | 16-3-0 | DNP | 0-0-0 |
| UCF | 11/18/08 | 69-52 w | 15-14-0 | 10-11-0 | 9-0-0 | 5-4-2 | 0-1-0 | DNP | DNP |
| vs San Diego | 11/21/08 | 66-73 L | 13-5-2 | 8-4-0 | 7-2-1 | 1-4-1 | 3-0-0 | DNP | DNP |
| vs Iona | 11/22/08 | 55-75 L | 4-1-1 | 3-0-0 | 4-3-0 | 19-6-1 | 7-1-1 | DNP | 0-1-0 |
| vs LaSalle | 11/24/08 | 70-75 L | 9-9-0 | 8-8-1 | 17-7-0 | 20-3-2 | 0-0-0 | DNP | DNP |
| at Cleveland State | 12/2/08 | 42-66 L | 8-4-1 | 9-2-0 | 0-6-0 | 0-7-0 | 3-0-1 | DNP | DNP |
| at Youngstown State | 12/4/08 | 68-57 w | 27-9-2 | 8-7-3 | 1-0-0 | 5-4-0 | 0-0-0 | DNP | DNP |
| IPFW | 12/10/08 | 46-63 L | 5-5-0 | 8-2-1 | 2-3-0 | 5-3-1 | 2-2-0 | DNP | 0-0-0 |
| at Miami | 12/13/08 | 50-62 L | 9-6-3 | 10-1-3 | 6-4-1 | 6-0-1 | 5-0-0 | DNP | DNP |
| vs #1/1 North Carolina | 12/20/08 | 63-85 L | . 16-4-4 | 16-3-0 | 0-1-1 | 4-2-1 | 5-3-1 | 2-1-1 | 0-1-0 |
| at UCF | 12/22/08 | 60-85 L | . 8-2-1 | 8-5-1 | 6-5-0 | 4-2-1 | 10-4-0 | 12-1-1 | 0-0-0 |
| at #10/15 Purdue | 12/28/08 | 45-59 L | 13-4-3 | 6-4-1 | 0-0-0 | 3-1-1 | 0-1-0 | DNP | DNP |
| NORTH PARK | 12/30/08 | 78-47 w | 15-3-3 | 9-5-2 | 4-4-2 | 7-1-1 | 10-1-0 | 2-0-2 | 1-0-0 |
| #25 BUTLER | 01/03/09 | 62-75 L | . 17-7-3 | 4-1-1 | 0-1-0 | 3-4-1 | 0-0-0 | 22-2-2 | DNP |
| at Milwaukee | 01/05/09 | 47-61 L | 12-7-1 | 5-4-0 | 4-4-0 | 0-1-1 | 0-0-0 | 8-1-1 | 0-1-0 |
| DETROIT | 01/08/09 | 64-41 w | 14-2-3 | 4-2-1 | 10-7-0 | 6-4-1 | 0-0-1 | DNP | 2-1-0 |
| WRIGHT STATE | 01/10/09 | 48-64 L | 7-2-3 | 12-15-2 | 2-0-0 | 10-3-3 | 0-1-0 | DNP | DNP |
| at UIC | 01/15/09 | 52-77 L | 9-6-4 | 10-5-1 | DNP | 2-2-0 | 10-3-1 | DNP | 0-1-0 |

| | | | | 12 | 14 | 15 | 22 | 33 |
|------------------------|----------|-------|---|------------|------------|------------|------------|-------------|
| Opponent | Date | Score | | FERRY,ANDR | LITTLE,HOW | BUGGS,ERIK | JONES,LOGA | DIEBLER, JA |
| MARIAN | 11/15/08 | 87-56 | W | 2-0-1 | 8-5-4 | 13-3-4 | 1-8-4 | 6-1-3 |
| UCF | 11/18/08 | 69-52 | W | DNP | 9-7-1 | 11-2-4 | 2-1-0 | 8-5-5 |
| vs San Diego | 11/21/08 | 66-73 | L | 0-0-0 | 7-2-0 | 16-5-0 | 8-0-1 | 3-6-1 |
| vs Iona | 11/22/08 | 55-75 | L | 1-0-0 | 6-14-1 | 2-0-2 | 5-0-1 | 4-1-1 |
| vs LaSalle | 11/24/08 | 70-75 | L | DNP | 9-2-0 | 2-2-3 | 0-0-2 | 5-2-2 |
| at Cleveland State | 12/2/08 | 42-66 | L | 0-0-1 | 14-2-0 | 3-2-2 | 0-0-2 | 5-0-1 |
| at Youngstown State | 12/4/08 | 68-57 | W | 0-0-0 | 3-6-3 | 5-4-2 | 4-3-3 | 15-3-2 |
| IPFW | 12/10/08 | 46-63 | L | 0-0-0 | 11-2-1 | 4-4-3 | 1-0-1 | 8-3-3 |
| at Miami | 12/13/08 | 50-62 | L | DNP | 4-3-4 | 0-2-2 | 0-0-0 | 10-5-1 |
| vs #1/1 North Carolina | 12/20/08 | 63-85 | L | 1-1-0 | 9-4-0 | 8-2-2 | DNP | 2-1-1 |
| at UCF | 12/22/08 | 60-85 | L | 0-1-0 | 6-3-1 | 0-3-8 | DNP | 6-1-2 |
| at #10/15 Purdue | 12/28/08 | 45-59 | L | DNP | 8-10-2 | 2-4-1 | 0-0-0 | 13-3-2 |
| NORTH PARK | 12/30/08 | 78-47 | W | 0-1-0 | 16-6-3 | 10-1-5 | 4-3-2 | 0-3-1 |
| #25 BUTLER | 01/03/09 | 62-75 | L | DNP | 6-3-0 | 0-1-0 | 5-1-4 | 5-1-0 |
| at Milwaukee | 01/05/09 | 47-61 | L | 0-0-0 | 7-9-0 | 2-4-4 | 5-0-0 | 4-2-2 |
| DETROIT | 01/08/09 | 64-41 | W | 3-1-1 | 2-6-0 | 3-5-3 | 5-3-1 | 15-1-0 |
| WRIGHT STATE | 01/10/09 | 48-64 | L | 0-0-0 | 2-2-0 | 3-5-0 | 3-0-1 | 9-3-1 |
| at UIC | 01/15/09 | 52-77 | L | 0-0-0 | 15-7-3 | DNP | 3-3-7 | 3-0-0 |