

CRUSADER GAME NOTES

Valparaiso at UIC January 15, 2009 - 7 p.m.

Men's Basketball Contact: Aaron Leavitt Aaron.Leavitt@valpo.edu 219.464.6953 (phone) * 219.464.5762 (fax) 1009 Union Street * Valparaiso, IN * 46383

www.valpoathletics.com

2008-2009 CRUSADER SCHEDULE

DATE	OPPONENT	TIME	RESULT
Nov. 8	Elmhurst !	7:30 p.m.	W 85-63
Nov. 15	Marian	7:30 p.m.	W 87-56
Nov. 18	Central Florida	7:05 p.m.	W 69-52
Nov. 21	vs. San Diego #	2:30 p.m.	L 73-66
Nov. 22	vs. Iona #	7:30 p.m.	L 75-55
Nov. 24	vs. La Salle #	noon	L 75-70 (ot)
Dec. 2	at Cleveland State *	6 p.m.	L 66-42
Dec. 4	at Youngstown State *	6:05 p.m.	W 68-57
Dec. 10	IPFW	8 p.m.	L 63-46
Dec. 13	at Miami (Ohio)	3 p.m.	L 62-50
Dec. 20	vs. #1/1 North Carolina \$	1 p.m.	L 85-63
Dec. 22	at Central Florida	6 p.m.	L 85-60
Dec. 28	at #10/15 Purdue	3 p.m.	L 59-45
Dec. 30	North Park	7:05 p.m.	W 78-47
Jan. 3	#25/RV Butler *	7:05 p.m.	L 75-62
Jan. 5	at Milwaukee *	7 p.m.	L 61-47
Jan. 8	Detroit *	7:05 p.m.	W 64-41
Jan. 10	Wright State *	7:05 p.m.	L 64-48
Jan. 15	at UIC *	7 p.m.	
Jan. 17	at Loyola *	3 p.m.	
Jan. 22	Milwaukee *	7:05 p.m.	
Jan. 24	Green Bay *	7:05 p.m.	
Jan. 30	at Butler *	6 p.m.	
Feb. 5	at Wright State *	6 p.m.	
Feb. 7	at Detroit *	3 p.m.	
Feb. 13	Loyola *	7:05 p.m.	
Feb. 15	UIC *	3 p.m.	
Feb. 18	at Green Bay *	7 p.m.	
Feb. 21	ESPN BracketBusters	TBA	
Feb. 26	Cleveland State *	7:30 p.m.	
Feb. 28	Youngstown State *	7:05 p.m.	
Mar. 3, 6, 7, 10) at HL Championships	TBA	
All times Central.			
Home games in bold and played at Athletics-Recreation Center.			
! - indicates Exhibition game # at U.S. Virgin Islands Paradisa Jam (St. Thomas, U.S. Virgin Islands)			
# - at U.S. Virgin Islands Paradise Jam (St. Thomas, U.S. Virgin Islands) \$ - at United Center (Chicago, Ill.)			
* - indicates Horizon League game			

2008-2009 CRUSADER ROSTER

#	Name	Pos.	Ht.	Wt.	Yr.	Hometown/High School [Prev. School]
00	Urule Igbavboa	F	6'8"	230	Sr.	Oakdale, Minn./Tartan
1	Michael Rogers	G	6′5"	215	So.	Kingston, Jamaica/Redemption [N.Y.] Christian
2	Benjamin Fumey	F	6'8"	235	So.	Bremen, Germany/Freie Hansestadt
3	De'Andre Haskin	s G	6'4''	180	Fr.	Long Beach, Calif./La Lumiere [Ind.] School
4	Cory Johnson	F	6'7"	225	Jr.*	Duluth, Minn./Duluth East (Iowa State)
5	Cameron Witt	F	6'9″	205	Fr.	Launceston, Tasmania, Australia/Launceston
10	Brandon McPherso	n G	6'2"	210	Sr.	Indianapolis, Ind./Lawrence North
11	Nick Shelton	G	5′11″	145	Fr.	Frankenmuth, Mich./Frankenmuth
12	Andrew Ferry	G	6'2"	170	Fr.	Milwaukee, Wis./Milwaukee Lutheran
14	Howard Little	G	6'3″	210	So.	Chicago, Ill./Stoneridge [Calif.] School
15	Erik Buggs	G	6'0"	150	Fr.	Memphis, Tenn./Mitchell
22	Logan Jones	G	6'2"	170	Fr.	Madison, Ind./Madison
33	Jake Diebler	G	6′3"	180	Sr.	UpperSandusky, Ohio/UpperSandusky
	Head Coad	ch: Ho	mer Dı	ew (V	Villian	n Jewell '66) - 20 th season
						Valparaiso '98) - 4 th season
	Assistant Coaches: Luke Gore (Bethel [Tenn.] '01) - 7 th season;					
	Chris Sparks (Valparaiso '00) - 2 nd season					
Ι	Director of Basketball Operations: Pawel Mrozik (Polish Open '06) - 1st season					
	* - must	sit out	seasor	due t	o NC	AA transfer guidelines

The Matchup: Valparaiso plays the first of two consecutive games within the Chicago city limits on Thursday, as the Crusaders travel to the Windy City to face off against UIC.

Series History: The Crusaders and Flames split two matchups during the 2007-08 season, with each club winning on its home court. UIC holds a 27-10 advantage in the all-time series, including a 77-53 victory at the UIC Pavilion last year on Feb. 11 in the two squads' last meeting. The Crusaders were down just four in that game at the break, but a 22-3 run early in the second half clinched the victory for UIC. Shawn Huff led Valpo with 19 points, knocking down five three-pointers, while Jarryd Loyd added 14 points in his only start of the season.

Last Time Out: Sophomore guard Michael Rogers put up a double-double with 12 points and a game-high 15 rebounds Saturday evening, but Valparaiso came up on the short end of a 64-48 decision against Wright State at the Athletics-Recreation Center. Wright State led by as many as 20 in the first half, but the Crusaders cut the lead down to nine at the break. A 3-pointer coming out of halftime made it a sixpoint game, but that was as close as Valpo would get. Rogers, who picked up his third career double-double and second against the Raiders, grabbed 11 of his 15 boards in the first half alone, helping the Crusaders to a 37-29 advantage on the glass. De'Andre Haskins joined Rogers in double figures in the scoring column with ten points off the bench.

Following the Crusaders: Today's game can be heard live on the Valpo Sports Radio Network, a four-station entity carrying Crusader athletics all over Northwest Indiana. Originiating from WVUR, 95.1 FM in Valparaiso, the VSRN also includes WEFM, 95.9 FM, Michigan City; WAKE, 1500 AM, Valparaiso; and WWLO, 89.1 FM, Lowell. Veteran broadcaster Todd Ickow returns for his 18th season on playby-play for the Crusaders, while WVUR's David Schroeder will handle the color commentary. Live audio will also be available online at www.valpoathletics.com, which will also have links for live stats and video.

SPORTS MEDIA RELATIONS

Requests to cover home games should be made through Aaron Leavitt, Assistant Director of Sports Media Relations, by contacting (219) 464-6953. Seating is available courtside at the ARC for working media. Media guides, game notes and statistics from both schools will be available to working media.

During the week, all player and coach interview requests should be directed to Aaron Leavitt. Media planning to attend practice should call ahead to Leavitt to confirm practice time. Game-day interviews prior to the match are not permitted. Coach Drew and requested players, as well as requested visiting personnel, will be available following the game.



CRUSADER GAME NOTES Valparaiso at UIC

January 15, 2009 - 7 p.m.

Men's Basketball Contact: Aaron Leavitt Aaron.Leavitt@valpo.edu 219.464.6953 (phone) * 219.464.5762 (fax) 1009 Union Street * Valparaiso, IN * 46383 www.valpoathletics.com

HORIZON LEAGUE STANDINGS (as of Jan. 14)

TEAM	HL	OVR
#21/20 Butler	5-0	14-1
Milwaukee	5-1	9-6
Green Bay	4-1	11-5
Cleveland State	4-2	13-5
Wright State	3-3	9-8
Loyola	2-3	10-7
Valparaiso	2-4	5-12
Youngstown State	2-4	5-10
UIC	1-4	8-7
Detroit	0-6	4-11

SCHEDULE

Thursday, January 15 *Butler at Loyola, 7 p.m. *Valparaiso at UIC, 7 p.m. *Cleveland State at Green Bay, 7:30 p.m. *Youngstown State at Milwaukee, 7:30 p.m.

Friday, January 16 *Wright State at Detroit, 8 p.m.

Saturday, January 17 *Butler at UIC, 1 p.m. *Valparaiso at Loyola, 3 p.m. *Cleveland State at Milwaukee, 7 p.m. *Youngstown State at Green Bay, 7 p.m.

Monday, January 19 Houston Baptist at Green Bay, 7 p.m.

Thursday, January 22 *Green Bay at Butler, 6 p.m. *UIC at Detroit, 6:35 p.m. *Loyola at Wright State, 7 p.m. *Milwaukee at Valparaiso, 7:05 p.m. Getting Defensive: Valparaiso allowed Detroit to connect on just 14 field goals last Thursday as the Titans scored just 41 points for the game. The 41 points allowed by the Crusaders was t fewest any Valpo team has allowed since Feb. 26, 2000, wh IUPUI was able to score just 41 points at the ARC in a 68-Valpo victory.

First-Half Defense Stands Out: Detroit scored just 16 first-he points Thursday and Wright State only reached 28 after o half of play Saturday, continuing a trend over the Crusade last six games on the defensive end in the opening half of pla Opponents are shooting just 33.3% in the opening 20 minut over the last six contests, including just a 26.9% clip from behi the arc. Valpo has held its foes to an average of just 22.7 point in the first half over that time span.

No Drama Here: Very rarely this season have Valpo's gam gone down to the wire. Last year, 21 of the Crusaders' contests were decided by single digits, but so far this year, or two of their 17 games have been nine-point spreads or le Valpo has not played a single-digit game since its 75-70 over time loss to La Salle in the Virgin Islands.

Spreading Out the Scoring: The Crusaders have had a varie of different players contribute in the scoring column this sease Six different players are averaging between 6.4 and 11.3 point per game for Valpo at the midway point of the year. In ad tion, nine players have also scored in double figures at lea once so far this year for Valpo, including four players (Bugg Fumey, Haskins, Witt) who are in their first season on the cou and two more (Little, Rogers) who are in just their second seaso

Drew Nears Milestone: Crusader head coach Homer Drew is no just two wins shy of 600 for his career after Valpo's victory ov Detroit last Thursday evening. Drew would become just the 33 Division I head coach to reach the 600-win milestone.

IORIZON	LEAGUE
STATIS	STICS

the	STATISTICS	
alf	SCORING 1. Josh Mayo - UIC 2. J.R. Blount - Loyola 3. Kelvin Bright - YSU 4. J'Nathan Bullock - CSU 5. Tone Boyle - UWM	PPG 18.6 15.5 15.3 15.2 14.8
ers' ay. ites ind ints	REBOUNDING 1. Scott VanderMeer - UIC 2. SirLester Martin - YSU 3. J'Nathan Bullock - CSU 4. Jack Liles - YSU 5. Two tied with	RPG 8.9 7.2 6.7 6.6 6.5
nes 36 nly ess.	ASSISTS 1. Cedric Jackson - CSU 2. Spencer Stewart - UIC 3. J.R. Blount - Loyola Rahmon Fletcher - UWGB 5. Two tied with	APG 5.5 4.5 3.9 3.9 3.8
er- ety on. ints	FIELD GOAL PCT. 1. D'Aundray Brown - CSU 2. Cory Cooperwood - WSU Matt Howard - Butler 4. Darrin Williams - Loyola 5. Jack Liles - YSU	FG% .511 .500 .500 .491 .478
di- ast gs, ourt on.	THREE-POINT PCT.1. Gordon Hayward - Butler2. Ashen Ward - YSU3. Avery Smith - UWM4. Josh Mayo - UIC5. J'Nathan Bullock - CSU	<u>3PT%</u> .462 .455 .436 .413 .400
ow ver 3rd	FREE THROW PCT.1. Mike Schachtner - UWGB2. Josh Mayo - UIC3. Shelvin Mack - Butler4. Todd Brown - WSU5. Vance Cooksey - YSU	<u>FT%</u> .930 .881 .795 .783 .778

National Audience Awaits Valpo: After appearing on national television seven times during the 2007-08 campaign, Valparaiso will make at least three nationally televised appearances during the 2008-09 season. On Dec. 20, Valpo was featured on ESPNU in a showdown with top-ranked North Carolina. The Crusaders' contest at Purdue Dec. 28 was broadcast on the Big Ten Network, while their Jan. 30 league tilt at Butler will be carried on ESPNU.

Postseason Trips: Valparaiso's trip to the inaugural College Basketball Invitational last season was its first postseason berth since the 2003-2004 campaign and extended an impressive streak. 16 consecutive classes of Crusader basketball players have experienced at least one postseason tournament.

HEAD COACH HOMER DREW

Dr. Homer Drew has built a championship legacy at Valpo and developed a program considered by many to be among the best at the NCAA Division I mid-major level. One of the longest-tenured head coaches in the country, the 2008-2009 season marks the sixth season in Drew's second stint at the helm of the Crusader program, and 20th season at Valpo overall. Last season, Drew guided the Crusaders through their transition into the Horizon League and led Valpo back to the postseason for the eighth time in 13 years.

Drew ranks seventh among active Division I head coaches in career victories with 598 wins; a number which places him 36th all-time among coaches with at least 10 years of Division I coaching experience. Just two wins shy of 600 in his coaching career, Drew would become just the 33rd Division I head coach to reach the milestone.



CRUSADER GAME NOTES Valparaiso at UIC

January 15, 2009 - 7 p.m.

Men's Basketball Contact: Aaron Leavitt Aaron.Leavitt@valpo.edu 219.464.6953 (phone) * 219.464.5762 (fax) 1009 Union Street * Valpraiso, IN * 46383

www.valpoathletics.com

CRUSADER ALL-TIME LEADERS

PUINIS				
NAME	YEARS	POINTS		
Bryce Drew	1994-98	2,142		
Tracy Gipson	1989-93	1,785		
Dan Oppland	2002-06	1,780		
Lubos Barton	1998-02	1,675		
Raitis Grafs	1999-03	1,621		
Bruce Lindner	1967-70	1,539		
Dick Jones	1965-68	1,520		
Harry Bell	1984-88	1,508		
David Redmon	1992-95	1,470		
Jim Ford	1985-89	1,436		
John Wolfenberg	1970-73	1,430		
Jeff Simmons	1978-82	1,395		
Mike Jones	1986-90	1,378		
Milo Stovall	1998-02	1,345		
Chuck Kriston	1960-63	1,287		
Darryl Ashby	1974-78	1,247		
Lance Barker	1991-95	1,196		
Scott Anselm	1985-89	1,195		
Vern Curtis	1964-67	1,190		
Fran Clements	1959-62	1,086		
Urule Igbavboa	2005-pres.	1,013		
	NAME Bryce Drew Tracy Gipson Dan Oppland Lubos Barton Raitis Grafs Bruce Lindner Dick Jones Harry Bell David Redmon Jim Ford John Wolfenberg Jeff Simmons Mike Jones Milo Stovall Chuck Kriston Darryl Ashby Lance Barker Scott Anselm Vern Curtis Fran Clements	NAME YEARS Bryce Drew 1994-98 Tracy Gipson 1989-93 Dan Oppland 2002-06 Lubos Barton 1998-02 Raitis Grafs 1999-03 Bruce Lindner 1967-70 Dick Jones 1965-68 Harry Bell 1984-88 David Redmon 1992-95 Jim Ford 1985-89 John Wolfenberg 1970-73 Jeff Simmons 1978-82 Mike Jones 1986-90 Milo Stovall 1998-02 Chuck Kriston 1960-63 Darryl Ashby 1974-78 Lance Barker 1991-95 Scott Anselm 1985-89 Vern Curtis 1964-67 Fran Clements 1959-62		

REBOUNDS

	NAME	YEARS	BOARD
1.	Chris Ensminger	1992-96	910
2.	Raitis Grafs	1999-03	841
3.	Dan Oppland	2002-06	782
4.	Lubos Barton	1998-02	753
5.	Joaquim Gomes	2000-04	704
6.	John Wolfenberg	1970-73	702
7.	Jeff Simmons	1978-82	681
8.	Darryl Ashby	1974-78	662
9.	Harry Bell	1984-88	647
10.	Jim Ford	1985-89	641
11.	Ken Rakow	1964-67	622
12.	Urule Igbavboa	2005-pres.	615
13.	Wally Schultz	1970-73	584
14.	Bill Jenkins	1994-98	574
15.	Zoran Viskovic	1996-99	551
16.	Joel Oberman	1971-75	546
	Jon Robisch	1961-64	546
18.	Jim Stueve	1982-86	545
19.	Donald Bielke	1951-53	521
	Max Kipfer	1975-79	521
	STE	ALS	
	NAME	VEARS	STEAT

	NAME	YEARS	STEALS
1.	Lubos Barton	1998-02	190
2.	Bryce Drew	1994-98	186
3.	Ali Berdiel	2001-06	176
4.	Scott Anselm	1985-89	174
5.	Milo Stovall	1998-02	165
6.	John McIlvain	1980-84	157
7.	Jamie Sykes	1993-98	150
8.	Raitis Grafs	1999-03	142
9.	Tracy Gipson	1989-93	138
10.	Todd Smith	1985-89	121
	Jake Diebler	2005-pres.	115

Doubling Up: Sophomore guard Michael Rogers posted his third career double-double last time out against Wright State, which was the second double-double of his career against the Raiders at the ARC. After going for 21 and 12 versus the Raiders last year, Rogers put up 12 points and a career-best 15 rebounds on Saturday.

Igbavboa Joins 1,000-Point Club: Preseason Second Team All-Horizon League selection Urule Igbavboa, the Crusaders' leading scorer (11.3 ppg), reached the 1,000-point milestone for his career in the second half Thursday, becoming just the 28th player in Valpo basketball history to score in four figures. The senior, who has scored in double figures in five straight contests, is just 73 points outside Valpo's all-time top-20 in the category.

Diebler Shoots and Handles: Senior guard Jake Diebler has been one of the Horizon League's most accurate shooters in league play. Diebler has connected at a 52.2% rate behind the arc in league games, second in the league, and is one of just four players averaging two or more triples per game in league action. Last time out, the senior had an impressive streak snapped, as a turnover in the second half against the Raiders was his first in 206 minutes of court time.

Next Year's Newcomers: Valparaiso will have six new players on the roster next year, four of whom are freshmen, one junior college transfer and one transfer. The six newcomers are:

- **Ryan Broekhoff**, a 6'6" guard from Frankston, Victoria, Australia. Broekhoff was named Australian Junior National Male Player of the Year earlier this year and was the MVP of the U20 Australian national championship.

- **Chris Halvorsen**, a 6'8" forward out of Henry Sibley [Minn.] H.S. Halvorsen helped lead the Warriors to a state championship appearance last year and was selected to the All-Tournament Team. He also has twice earned All-Conference honors.

- **Beas Hamga**, a 7'0" center who transferred to Valpo from UNLV. Hamga started classes in the spring semester, making him eligible to play at the end of the fall semester next year. The native of Cameroon was ranked 26th in the country in his high school class by Rivals.com, where he was rated a five-star recruit.

- **Matt Kenney**, a 6'3" guard out of Mooresville [Ind.] H.S. Kenney was an honorable mention All-State honoree last year, while also earning All-Indianapolis Metro West First Team accolades and All-Conference honors.

- **Tommy Kurth**, a 6'1" guard out of Penn [Ind.] H.S. Kurth was also an honorable mention All-State honoree last year and has been ranked as the #54 point guard in the Class of 2009 by ESPN.com. He has been among the top-25 scorers in the area the last two years.

- **Brandon Wood**, a 6'3" guard from Kokomo, Ind. Wood is playing this year at Highland [III.] C.C. after playing just six games last year at Southern Illinois. A former Indiana All-Star, he is projected as the top incoming point guard in the Horizon League next year by Rivals.com.

CRUSADER		
ALL-TIME LEADERS		
NIANAT	ASSISTS	ACT

	NAME	YEARS	ASTS
1.	Bryce Drew	1994-98	626
2.	John McIlvain	1980-84	582
3.	Ali Berdiel	2001-06	507
4.	Jarryd Loyd	2004-08	405
5.	Todd Smith	1985-89	368
6.	Scott Anselm	1985-89	360
	Lubos Barton	1998-02	360
8.	Jamie Sykes	1993-98	359
9.	Rob Cavanaugh	1990-94	329
10.	Tracy Gipson	1989-93	316
11.	Milo Stovall	1998-02	295
12.	Jared Nuness	1997-02	290
13.	Tim Hostetler	1974-78	284
14.	Greg Tonagel	1998-04	280
15.	Ron Howard	2003-06	247
16.	Mike Jones	1986-90	217
17.	Brandon McPherso	n 2005-pres.	215
18.	Darryl Ashby	1974-78	201
19.	Randy Okrzesik	1980-82	200
20.	David Redmon	1992-95	197

FIELD GOAL PCT.


	NAME	YEARS	FG%
1.	Zoran Viskovic	1996-99	59.5%
2.	Ivan Vujic	1998-00	56.3%
3.	Raitis Grafs	1999-03	55.7%
4.	Urule Igbavboa	2005-pres.	54.1%
5.	Chris Ensminger	1992-96	52.3%
6.	Morris Smith*	1979-81	52.2%
7.	Dan Oppland	2002-06	51.7%
8.	Jeff Simmons	1978-82	51.5%
9.	Bill Jenkins	1994-98	50.4%
10.	Anthony Allison	1994-96	50.1%
	Minimum 500 fi	ald goal attan	unto

Minimum 500 field goal attempts

* - Failed to meet min. attempts requirement, but retains position when given minimum

1	HREE-PO	INT P	CT.
	NAME	YEARS	3PT%
1.	Samuel Haanpää	2006-08	44.5%
2.	Bryce Drew	1994-98	43.5%
	Shawn Huff	2004-08	43.5%
4.	Lance Barker	1991-95	42.8%
5.	Seth Colclasure	2002-06	42.6%
6.	Rob Cavanaugh	1990-94	42.3%
7.	Casey Schmidt	1992-94	41.0%
8.	Mike Jones	1986-90	40.9%
	Brandon McPherson	2005-pres.	40.9%
10.	Scott Anselm	1985-89	39.1%
	14: : 450		

Minimum 150 career attempts



OPPONENT

TEAM COMPARISON

CRUSADER GAME NOTES Valparaiso at UIC

January 15, 2009 - 7 p.m.

Men's Basketball Contact: Aaron Leavitt Aaron.Leavitt@valpo.edu 219.464.6953 (phone) * 219.464.5762 (fax) 1009 Union Street * Valparaiso, IN * 46383

www.valpoathletics.com

REB ASST

23

12

6

8

10

8

15

10

15

11

15

10

21

11

9

11

10

то

17

17

14

12

16

22

20

8

15

25

12

17

9

9

18

10

16

GAME-BY-GAME DATE SCORE W/L FG-FGA PCT 3FG-FGA PCT FT-FTA PCT

	VALPO	UIC
Record	5-12	8-7
Points Scored	60.0	69.8
Points Allowed	64.5	66.1
First Half Pts.	26.4	31.7
Second Half Pts	. 32.9	38.1
FG%	41.0%	41.6%
Opp. FG%	42.9%	40.9%
3-pt. %	30.6%	33.9%
<i>Opp.</i> 3- <i>pt.</i> %	35.3%	30.6%
Free Throw %	60.9%	75.7%
Total Rebounds	32.1	38.4
Offensive Rebs.	10.9	13.4
Reb. Margin	- 1.8	+ 2.9
Assists	12.1	13.9
Turnovers	15.1	13.0
TO Forced	15.6	14.8
Steals	7.9	7.2
Blocks	1.1	3.5
Fouls	20.9	17.9
Home Attendance	2,965	3,748

OLIGITUT	DILL	OCORL	· · · / L	10-10/1	ICI	510-10/1	ICI	11-11/1	ICI	ILLD.
MARIAN	11/15	87-56	W	38-68	.559	6-18	.333	5-9	.556	39
UCF	11/18	69-52	W	25-54	.463	6-17	.353	13-23	.565	48
vs. San Diego	11/21	73-66	L	22-54	.407	6-24	.250	16-27	.593	30
vs. Iona	11/22	75-55	L	17-59	.288	5-16	.313	16-22	.727	28
vs. La Salle	11/24	75-70	L(ot)	24-53	.453	7-20	.350	15-24	.625	34
at CSU *	12/2	66-42	Ĺ	15-48	.313	5-19	.263	7-9	.778	28
at YSU *	12/4	68-57	W	23-51	.451	6-16	.375	16-24	.667	38
IPFW	12/10	63-46	L	19-61	.311	4-21	.190	4-12	.333	31
at Miami	12/13	62-50	L	20-39	.513	4-13	.308	6-12	.500	22
vs. #1/1 UNC	12/20	85-63	L	21-46	.457	4-12	.333	17-27	.630	27
at UCF	12/22	85-60	L	22-55	.400	9-24	.375	7-16	.438	28
at #10/15 Purdue	212/28	59-45	L	15-45	.333	4-17	.235	11-17	.647	34
NORTH PARK		78-47	W	33-62	.532	6-19	.316	6-11	.545	31
#25/RV BUTLER		75-62	L	20-51	.392	7-22	.318	15-18	.833	22
at Milwaukee *	1/5	61-47	L	18-52	.346	5-21	.238	6-11	.545	35
DETROIT *	1/8	64-41	W	21-55	.382	7-19	.368	15-20	.750	34
WRIGHT ST. *	1/10	64-48	L	16-48	.333	7-22	.318	9-20	.450	37

2008-09 TEAM MILESTONES

2000-09 IEANI MILESION	
Most points 87, Marian	
Fewest points 42, at Cleveland	State
Most points allowed 85, twice	
Fewest points allowed 41, Detroit	
Highest FG percentage .559, Marian	
Lowest FG percentage .288, vs. Iona	
Highest opponent FG percentage .633, at UCF	
Lowest opponent FG percentage .304, UCF	
Most three-pointers made 9, at UCF	
Most three-pointers attempted 24, twice	
Most three-point makes allowed 13, at UCF	
Fewest three-point makes allowed 2, twice	
Most free throws made 17, vs. North Ca	rolina
Most free throws attempted 27, twice	
Most free throw makes allowed 30, vs. La Salle	
Fewest free throw makes allowed 4, North Park	
Most rebounds 48, UCF	
Most offensive rebounds 16, Detroit	
Fewest rebounds 22, twice	
Most rebounds allowed 50, vs. San Diego	С
Fewest rebounds allowed 23, North Park	
Most assists 23, Marian	
Fewest assists 6, vs. San Diego	
Most turnovers 25, vs. North Ca	rolina
Fewest turnovers 8, IPFW	
Most turnovers forced 26, North Park	
Fewest opponent turnovers 9, at Purdue	
Most fouls 30, twice	

2008-09 INDIVIDUAL MILESTONES

Most points, game	27, Igbavboa, at Youngstown St.
Most points, half	17, Rogers, Marian
Highest FG percentage	.833, Witt, at UCF
Highest 3-pt. percentage	.833, Haskins, vs. La Salle
Highest free throw percentage	1.000, five times
Most rebounds	15, Rogers, Wright State
Most assists	8, Buggs, at UCF
Most turnovers	6, three times
Most steals	3, 12 times
Most blocks	2, Haskins, at Cleveland St.
Most minutes played	38, twice

VALPO'S RECORD WHEN...

Shooting better than opp.	5-2
Shooting worse than opp.	0-10
Leading at halftime	4-1
Trailing at halftime	1-10
Outrebounding opp.	5-4
Outrebounded by opp.	0-8
Scoring 75+ points	2-0
Scoring 70-74 points	0-1
Scoring 60-69 points	3-4
Scoring less than 60	0-7
Committing more TOs	1-6
Committing fewer TOs	4-6
Game decided by 5 or less pts.	0-1
Game decided by 6-10 pts.	0-1
Game decided by 11-15 pts.	1-4
Game decided by 15+ pts.	4-6
Making more threes than opp	0.2-2



UR IGBA

#00 URULE IGBAVBOA

Forward * Senior * 6'8" Oakdale, Minn./ Tartan

- Leads team in scoring (11.3 ppg) and is second in rebounding (4.9 rpg)

- Became the 28th player in Valpo basketball history to reach 1,000 career points after scoring 14 against Detroit, all in the second half

- Dropped 17 points on 6-of-8 shooting and added team-high seven rebounds Jan. 3 versus #25/RV Butler - Tied for team-high scoring honors against topranked UNC Dec. 20, scoring 16 points

- Tallied a career-best 27 points at Youngstown State Dec. 4, connecting on a career-high nine field goals - Posted 14th career double-double Nov. 18 against UCF at the ARC, scoring 15 points against the Knights while also grabbing a season-best 14 rebounds - Preseason Second Team All-Horizon League selection



#1 MICHAEL ROGERS

Guard * Sophomore * 6'5" Kingston, Jamaica/ Redemption [N.Y.] Christian

- Ranks second among Crusader regulars in scoring (8.9 ppg) and third in rebounding (4.6 rpg)

- Posted third career double-double last time out against Wright State, scoring 12 points and pulling down career-best 15 rebounds

- Matched Igbavboa with 16 points against topranked UNC Dec. 20, connecting on six of eight shot attempts

- Put up ten points on 5-of-8 shooting Dec. 13 at Miami

- Tallied first double-double of season vs. UCF on Nov. 18, scoring ten points and pulling down 11 rebounds

- Set new career high with 23 points in season opener Nov. 15 against Marian, hitting 11 of his 14 attempts from the floor


Men's Basketball Contact: Aaron Leavitt Aaron.Leavitt@valpo.edu 219.464.6953 (phone) * 219.464.5762 (fax) 1009 Union Street * Valparaiso, IN * 46383 www.valpoathletics.com Min FG-FGA StG-FGA FT-FTA O-D REB PF A TO Blk StI Pts MARIAN 11/15 * 2 0-2 0-0 0-0 0 0 0 0 0 0

CRUSADER GAME NOTES Valparaiso at UIC January 15, 2009 - 7 p.m.

• • • • • • • • • • • • • • • • • • • •															
MARIAN	11/15	*	2	0-2	0-0	0-0	0-0	0	0	0	0	0	0	0	
UCF	11/18	*	29	5-12	0-2	5-7	2-12	14	3	0	1	0	0	15	
vs. San Diego	11/21	*	31	2-5	0-1	9-12	1-4	5	2	2	1	1	0	13	
vs. Iona	11/22	*	19	2-4	0-0	0-0	1-0	1	4	1	4	0	1	4	
vs. La Salle	11/24	*	27	4-7	0-2	1-2	1-8	9	5	0	3	0	0	9	
at Cleveland St.	12/2	*	23	2-6	0-2	4-5	2-2	4	1	1	2	1	0	8	
at Youngstown S	St.12/4	*	35	9-15	0-1	9-11	3-6	9	1	2	1	0	1	27	
IPFW	12/10	*	27	2-10	0-0	1-2	2-3	5	2	0	0	0	0	5	
at Miami	12/13	*	35	4-8	0-0	1-5	0-6	6	1	3	2	1	1	9	
vs. #1/1 UNC	12/20	*	32	5-9	0-0	6-10	1-3	4	4	4	6	0	1	16	
at UCF	12/22	*	23	3-7	0-1	2-3	1-1	2	1	1	2	1	1	8	
at #10/15 Purdu	e12/28	*	33	3-8	0-1	7-8	1-3	4	4	3	4	0	0	13	
North Park	12/30	*	21	6-11	0-1	3-5	2-1	3	2	3	2	0	2	15	
#25/RV Butler	1/3	*	31	6-8	0-0	5-7	1-6	7	2	3	0	0	0	17	
at Milwaukee	1/5	*	31	4-9	0-2	4-6	1-6	7	4	1	5	1	1	12	
Detroit	1/8	*	26	5-10	0-0	4-5	1-1	2	2	3	1	1	1	14	
Wright St.	1/10	*	35	2-6	0-0	3-5	1-1	2	4	3	4	0	1	7	
Ũ															

	SEA SA			ΠC				CAT	חומוס	р н		R		
Points Rebounds Assists Steals Blocks FG Made 3Pt Made FT Made	4, vs. 1 2, N 1, si 9, at Y	Your 14, U Nortl Nortl Nortl ix tir Youn	ngstov ICF (1 h Carr n Par nes (1 gstov Nc	HS wn St. (12 11/18/0 olina (12, k (12/30 M.R. 1/3 wn St. (12 one R. 12/4	Assists Steals Blocks FG Ma 3Pt Ma	Rebounds 15, twice (M.R. 2/7/08) Assists 10, at Chicago St. (2/5/07)								
Opponent	Date	GS	Min	FG-FGA	3FG-FGA	FT-FTA	O-D	REB	PF	А	то	Blk	Stl	Pts
MARIAN	11/15	*	24	11-14	1-3	0-0	1-3	4	1	3	2	0	2	23
UCF	11/18	*	32	4-13	2-4	0-0	5-6	11	4	0	4	0	1	10
vs. San Diego	11/21	*	33	3-8	1-5	1-2	0-4	4	1	0	0	0	1	8
vs. Iona	11/22	*	23	1-8	1-5	0-0	0-0	0	0	0	1	0	1	3
vs. La Salle	11/24	*	32	3-6	0-1	2-4	3-5	8	4	1	0	0	1	8
at Cleveland St.	12/2	*	28	3-7	1-4	2-2	2-0	2	4	0	2	0	1	9
at Youngstown	St.12/4	*	33	3-4	0-0	2-2	2-5	7	4	3	2	0	0	8
IPFW	12/10	*	26	4-11	0-3	0-0	2-0	2	0	1	1	0	2	8
at Miami	12/13	*	33	5-8	0-3	0-0	1-0	1	2	3	1	0	0	10
vs. #1/1 UNC	12/20	*	31	6-8	2-4	2-2	2-1	3	4	0	3	1	2	16
at UCF	12/22	*	27	3-9	2-4	0-2	1-4	5	4	1	2	0	0	8
at #10/15 Purdu		*	32	3-10	0-3	0-0	0-4	4	3	1	2	0	1	6
North Park	12/30	*	23	4-7	1-2	0-0	4-1	5	0	2	0	0	3	9
#25/RV Butler	1/3	*	26	2-4	0-2	0-0	1-0	1	2	1	2	0	0	4
at Milwaukee	1/5		21	2-6	1-2	0-1	1-3	4	4	0	3	0	1	5
Detroit	1/8	*	26	2-10	0-2	0-0	1-1	2	0	1	1	0	1	4
Wright St.	1/10	*	36	4-7	2-4	2-4	4-11	15	1	2	1	0	0	12

tr		SEASON HIGHS		CAREER HIGHS
11	Points	23, Marian (11/15/08)	Points	23, Marian (11/15/08)
n	Rebounds	15, Wright St. (1/10/09)	Rebounds	15, Wright St. (1/10/09)
1	Assists	3, three times (M.R. 12/13/08)	Assists	3, four times (M.R. 12/13/08)
'	Steals	3, North Park (12/30/08)	Steals	3, North Park (12/30/08)
r	Blocks	1, vs. North Carolina (12/20/08)	Blocks	2, Wright St. (3/1/08)
71 F_	FG Made	11, Marian (11/15/08)	FG Made	11, Marian (11/15/08)
	3Pt Made	2, four times (M.R. 1/10/09)	3Pt Made	5, Wright St. (3/1/08)
	FT Made	2, five times (M.R. 1/10/09)	FT Made	3, Miami (2/23/08)



#2 BENJAMIN FUMEY

Forward * Sophomore * 6'8" Bremen, Germany/ Freie Hansestadt

at #10/15 Purdue12/28

12/30

1/3

1/5

1/8

1/10

North Park

#25/RV Butler

at Milwaukee

Detroit

Wright St.

5

18

10

22

24

9

0-1

2-4

0-2

2-5

5-10

1-6

Reached double figures for the second time in his career Jan. 8 against Detroit, knocking down five field goals en route to ten points and seven rebounds
Posted six points and five rebounds, including three on the offensive end, Dec. 22 at UCF

- Made first career start Dec. 13 at Miami, scoring six points and pulling down four rebounds

- Stood out in overtime loss against La Salle on Nov.

24, pouring in a career-best 17 points off the bench on 7-of-11 shooting

- Also matched his career high with seven rebounds against the Explorers

- Chipped in eight points and seven rebounds in first career game Nov. 15 versus Marian

- Did not see any action last season in his first year on campus



#3 DE'ANDRE HASKINS

Guard * Freshman * 6'4" Long Beach, Calif,/ La Lumiere [Ind.] School

- Started first three career games as a true freshman

- Reached double figures for the fourth time this year last time out against Wright State

- Picked up career-best three steals to go with a pair of triples Jan. 8 versus Detroit

Set new career high with seven rebounds in 27 minutes off the bench Dec. 2 at Cleveland State
Knocked down five 3-pointers on his way to ca-

reer-best 20 points Nov. 24 against La Salle - Scored 19 points, including a perfect 5-of-5 from the charity stripe, Nov. 22 versus Iona

- Also pulled down six rebounds against the Gaels - Put up ten points, five rebounds and four assists in first collegiate game Nov. 15 against Marian

1009 Union Street * Valparaiso, IN * 46383 www.valpoathletics.com Min FG-FGA 3FG-FGA FT-FTA Pts Opponent Date GS O-D REB PF Α то Blk Stl MARIAN 11/15 26 4-8 0-2 0-2 3-4 4 0 4 0 3 8 7 UCF 4-5 0-0 0 2 0 9 14 1-1 0-0 0 0 11/181 vs. San Diego 11/2115 3-5 0-2 1-2 1-1 2 2 3 0 2 7 1 4 vs. Iona 11/2215 2-4 0-0 0-0 0-33 1 0 0 0 1 vs. La Salle 11/24 29 7-11 0-1 3-4 3-4 3 0 2 0 0 17 at Cleveland St. 27 0-0 3 0 12/20-6 0-0 2-4 6 4 0 0 at Youngstown St.12/4 8 0-1 0-0 1-2 0-0 0 0 0 0 1 1 1 IPFW 12/1011 1-1 0-0 0-2 1-2 3 0 0 0 2 1 at Miami 12/1323 3-6 0-0 0-0 2-2 4 4 1 3 0 1 6 vs. #1/1 UNC 12/208 0-1 0-0 0-0 1-0 0 0 0 0 1 1 at UCF 12/22 17 2-6 0-0 2-4 3-2 0 0 0 0 6 5 1

0-0

0-0

0-0

0-0

0-0

0-0

0-0 0 2 0 0 0 0 0

1-3

0-1 1

0-4 4 2 0 3 0 0 4

3-4 7 4 0

0-0

0 0

1 2

2 0

0 0 4

0

0

0

10

)8)

1

1

1

1

1

0 0 0 0 2

0-0

0-0

0-0

0-0

0-0

0-0

CRUSADER GAME NOTES Valparaiso at UIC January 15, 2009 - 7 p.m. Men's Basketball Contact: Aaron Leavitt Aaron.Leavitt@valpo.edu 219.464.6953 (phone) * 219.464.5762 (fax)

S	EAS	ON I	HIGI	HS				CA	REE	R H	IIGH	[S					
Points	17,	vs. L	a Sall	le (11/2	4/08)	Points		1	7, vs	. La	Salle	e (11/	24/	08)			
Rebounds	7, th	ree ti	mes	(M.R. 1)	/8/09)	Rebou	nds	7,	thre	e tin	nes (1	M.R.	1/8/	(09)			
Assists	2, 1	North	ı Parl	k (12/30)/08)	Assists	5		2, No	orth	Park	(12/)	30/0)8) ́			
Steals				(11/15/	. ,	Steals		3, Marian (11/15/08)									
Blocks	,	Blocks None															
FG Made									de 7, vs. La Salle (11/24/08)								
3Pt Made				1/18/08		3Pt Ma					F (11			~)			
FT Made				e (11/24		FT Ma					Salle			(8)			
	Date	GS		FG-FGA	3FG-FGA		O-D	REB	PF	A	то	Blk	Stl	Pts			
Opponent MARIAN	11/15	*	22	3-6	2-5	2-2	1-4	5	3	A 4	2	ык 1	2	10			
UCF	11/18	*	20	2-5	0-3	1-3	1-3	4	4	2	2	0	0	5			
vs. San Diego	11/21	*	19	0-6	0-3	1-2	0-4	4	4	1	1	0	0	1			
vs. Iona	11/22		23	6-14	2-4	5-5	1-5	6	5	1	1	0	0	19			
vs. La Salle	11/24		34	6-9	5-6	3-6	0-3	3	1	2	5	1	1	20			
at Cleveland St.	12/2		27	0-5	0-3	0-0	1-6	7	2	0	6	2	1	0			
at Youngstown S			15	2-7	1-5	0-0	0-4	4	1	0	3	0	0	5			
IPFW	12/10		17	2-6	1-5	0-0	0-3	3	1	1	4	0	0	5			
at Miami	12/13		11	2-4	2-3	0-0	0-0	0	2	1	0	0	1	6			
vs. #1/1 UNC	12/20		16	1-3	0-1	2-2	1-1	2	4	1	3	0	0	4			
at UCF	12/22		16	1-7	0-3	2-4	1-1	2	3	1	0	0	0	4			
at #10/15 Purdue			17	1-4	1-2	0-0	1-0	1	2	1	1	0	1	3			
#25/RV Butler	1/3		15	1-5	1-5	0-0	1-3	4	3	1	0	0	2	3			
at Milwaukee	1/5		5	0-0	0-0	0-0	0-1	1	0	1	0	0	0	0			
Detroit Wright St.	1/8 1/10		26 29	2-6 4-12	2-6 2-9	0-0 0-3	2-2 1-2	4 3	3 1	1	1	0 1	3 1	6 10			
	., . 5							0			_						

	SEASON HIGHS		CAREER HIGHS
Points	20, vs. La Salle (11/24/08)	Points	20, vs. La Salle (11/24/08
Rebounds	7, at Cleveland St. (12/2/08)	Rebounds	7, at Cleveland St. (12/2/0
Assists	4, Marian (11/15/08)	Assists	4, Marian (11/15/08)
Steals	3, Detroit (1/8/09)	Steals	3, Detroit (1/8/09)
Blocks	2, at Cleveland St. (12/2/08)	Blocks	2, at Cleveland St. (12/2/0
FG Made	6, twice (M.R. 11/24/08)	FG Made	6, twice (M.R. 11/24/08)
3Pt Made	5, vs. La Salle (11/24/08)	3Pt Made	5, vs. La Salle (11/24/08)
FT Made	5, vs. Iona (11/22/08)	FT Made	5, vs. Iona (11/22/08)
	Rebounds Assists Steals Blocks FG Made BPt Made	Points 20, vs. La Salle (11/24/08) Rebounds 7, at Cleveland St. (12/2/08) Assists 4, Marian (11/15/08) Steals 3, Detroit (1/8/09) Blocks 2, at Cleveland St. (12/2/08) & G Made 6, twice (M.R. 11/24/08) & Ft Made 5, vs. La Salle (11/24/08)	Points20, vs. La Salle (11/24/08)PointsRebounds7, at Cleveland St. (12/2/08)ReboundsAssists4, Marian (11/15/08)AssistsSteals3, Detroit (1/8/09)StealsBlocks2, at Cleveland St. (12/2/08)BlocksFG Made6, twice (M.R. 11/24/08)FG MadeFT Made5, vs. La Salle (11/24/08)FT Made



CRUSADER GAME NOTES

Valparaiso at UIC

January 15, 2009 - 7 p.m.

Men's Basketball Contact: Aaron Leavitt Aaron.Leavitt@valpo.edu 219.464.6953 (phone) * 219.464.5762 (fax) 1009 Union Street * Valparaiso, IN * 46383 www.valnoathletics.com



#5 **CAMERON** WI'I''I'

Forward * Freshman * 6'9" Launceston, Tasmania, Australia/Launceston

- Has seen action in all 17 games as a true freshman, including at least ten minutes seven times

- Leads team in field goal percentage (.531)

- Connected on 4-of-5 shots Dec. 30 on his way to ten points against North Park

- Hit five of his six shots from the floor Dec. 22 at UCF to finish with ten points

- Also pulled down career-best four caroms in Orlando

- Put up seven points in 15 minutes of action Nov. 22 against Iona

- Kicked off career by knocking down 8-of-11 shots from the field for 16 points in 21 minutes of playing time Nov. 15 versus Marian



#10 BRANDON **MCPHERSON**

Guard * Senior * 6'2" Indianapolis, Ind./ Lawrence North

- Will sit out remainder of season due to injury - Stood out with valiant effort off the bench Jan. 3 against #25/RV Butler, scoring 22 points, just two off of his career high

- Knocked down six of his ten shots from the field against the Bulldogs and went 7-of-8 from the charity stripe

- Made his season debut Dec. 20 against top-ranked UNC, playing eight minutes

- Led Crusaders in scoring Dec. 22 at UCF, hitting three triples on his way to 12 points


- Missed the first nine games of the 2008-09 campaign while recovering from offseason surgery

- Ranks eighth in Valpo history in career 3-point percentage (.409) and 17th in career assists (215)

						<i>www.</i>	бигроитие	1105.00	m							
	Opponent	Date	GS	Min	FG-FGA	3FG-FGA	FT-FTA	O-D	REB	PF	Α	то	Blk	Stl	Pts	Î
	MARIAN	11/15		21	8-11	0-1	0-0	0-3	3	2	0	1	0	0	16	
	UCF	11/18		5	0-2	0-1	0-1	0-1	1	0	0	0	0	0	0	
	vs. San Diego	11/21		3	1-1	1-1	0-0	0-0	0	1	0	1	0	0	3	
	vs. Iona	11/22		15	3-5	0-0	1-2	1-0	1	0	1	0	1	0	7	
	vs. La Salle	11/24		4	0-1	0-0	0-0	0-0	0	1	0	0	0	0	0	
	at Cleveland St.	12/2		12	1-2	1-2	0-0	0-0	0	1	1	0	0	0	3	
	at Youngstown S	st.12/4		4	0-1	0-0	0-0	0-0	0	0	0	0	0	0	0	
	IPFW	12/10		9	1-3	0-1	0-0	1-1	2	3	0	0	1	0	2	
	at Miami	12/13		11	2-2	0-0	1-1	0-0	0	2	0	2	0	0	5	
'	vs. #1/1 UNC	12/20		17	1-6	0-2	3-3	2-1	3	2	1	3	0	0	5	
	at UCF	12/22		16	5-6	0-0	0-1	1-3	4	2	0	2	0	0	10	
	at #10/15 Purdue	e12/28		8	0-0	0-0	0-0	0-1	1	2	0	1	0	0	0	
	North Park	12/30		11	4-5	0-0	2-2	1-0	1	2	0	2	1	1	10	
	#25/RV Butler	1/3		9	0-1	0-0	0-0	0-0	0	2	0	0	1	0	0	
	at Milwaukee	1/5		5	0-1	0-1	0-0	0-0	0	0	0	0	0	0	0	
•	Detroit	1/8		5	0-2	0-0	0-0	0-0	0	1	1	0	0	0	0	
	Wright St.	1/10		3	0-0	0-0	0-0	0-1	1	3	0	1	0	0	0	

S	EAS	ON H	IIGI	HS		CAREER HIGHS									
S Points Rebounds Assists Steals Blocks FG Made 3Pt Made FT Made	4 1, fc 1, N 1, fo 8 1,	6, Ma , at U our tir North our tin , Mar twice	rian CF (nes (Parl nes (ian ((M.	HS (11/15/ (12/22/) (M.R. 1/ (M.R. 1/ (11/15/) R. 12/2, polina (12)	Points Rebou Assist Steals Blocks FG M 3Pt M FT Ma	s unds s s ade ade	16, Marian (11/15/08) ds 4, at UCF (12/22/08) 1, four times (M.R. 1/8/09) 1, North Park (12/30/08) 1, four times (M.R. 1/3/09) e 8, Marian (11/15/08) e 1, twice (M.R. 12/2/08)								
	Date	GS		、 ,	3FG-FGA		O-D I		PF	A	TO	Blk	Stl	Pts	
Opponent MARIAN UCF vs. San Diego vs. Iona vs. La Salle at Cleveland St. at Youngstown S IPFW at Miami	11/15 11/18 11/21 11/22 11/24 12/2	65		10-104	Did N Did N Did N Did N Did N Did N Did N Did N	Not Play - Not Play -	Injured Injured Injured Injured Injured Injured Injured	LB	FF	~	10	DIK	30	F L3	
vs. #1/1 UNC at UCF	12/20 12/22	*	8 16	1-2 4-7	0-1 3-5	0-0 1-2	0-1 0-1	1 1	0 0	1 1	3 0	0 0	1 0	2 12	
at #10/15 Purdu North Park #25/RV Butler at Milwaukee Detroit Wright St.	e12/28 12/30 1/3 1/5 1/5 1/8 1/10		10 23 18	1-3 6-10 3-10	0-1 3-5 1-5 Did N	Not Play - 0-0 7-8 1-2 Not Play - Not Play -	0-0 0-2 0-1 • Injured	0 2 1	1 3 2	2 2 1	0 2 1	0 0 0	0 1 1	2 22 8	

a		SEASON HIGHS		CAREER HIGHS
n	Points	22, Butler (1/3/09)	Points	24, twice (M.R. 12/23/06)
g	Rebounds	2, Butler (1/3/09)	Rebounds	6, twice (M.R. 2/1/07)
-	Assists	2, twice (M.R. 1/3/09)	Assists	9, Marquette (11/27/06)
-	Steals	1, three times (M.R. 1/5/09)	Steals	3, twice (M.R. 12/22/07)
+	Blocks	None	Blocks	1, ten times (M.R. 3/8/08)
	FG Made	6, Butler (1/3/09)	FG Made	8, at Evansville (12/5/06)
'	3Pt Made	3, twice (M.R. 1/3/09)	3Pt Made	5, twice (M.R. 2/7/08)
	FT Made	7, Butler (1/3/09)	FT Made	8, twice (M.R. 12/23/06)



CRUSADER GAME NOTES Valparaiso at UIC

January 15, 2009 - 7 p.m.

Men's Basketball Contact: Aaron Leavitt Aaron.Leavitt@valpo.edu 219.464.6953 (phone) * 219.464.5762 (fax) 1009 Union Street * Valparaiso, IN * 46383 www.valpoathletics.com



#11 NICK SHELTON

Guard * Freshman * 5'11" Frankenmuth, Mich./ Frankenmuth

- Walk-on has seen action in eight games this year for the Crusaders

- Hit both of his free throw attempts last time out against Detroit

- Pulled down defensive board at Milwaukee

- Scored first career point on a free throw Dec. 30 against North Park

- Grabbed a rebound against top-ranked UNC Dec. 20

- Recorded first career steal Dec. 10 against IPFW

- Picked up first career rebound Nov. 22 versus Iona



#12 ANDREW FERRY

Guard * Freshman * 6'2" Milwaukee, Wis./ Milwaukee Lutheran

- Walk-on has taken to the court 12 times this year for Valpo

- Connected on first career 3-pointer Jan. 8 against Detroit; also registered a rebound and an assist - Saw career-best ten minutes of playing time Dec. 30 against North Park, grabbing one rebound

- Pulled down defensive rebound in two minutes of action Dec. 22 at UCF

- Corraled first career rebound Dec. 20 against top ranked UNC, also registering a steal and hitting a free throw


- Scored first career basket in first game, Nov. 15 against Marian, in eight minutes of action while also handing out an assist

- Registered first career steal Dec. 10 against IPFW

											-		0.1	
Opponent	Date	GS	Min	FG-FGA	3FG-FGA	FT-FTA	O-D	REB	PF	Α	то	Blk	Stl	Pts
MARIAN	11/15		6	0-1	0-0	0-0	0-0	0	0	0	1	0	0	0
UCF	11/18				Did N	lot Play -	Coach	's Deo	cision					
vs. San Diego	11/21				Did N	lot Play -	Coach	's Deo	cision					
vs. Iona	11/22		2	0-0	0-0	0-0	0-1	1	0	0	0	0	0	0
vs. La Salle	11/24				Did N	lot Play -	Coach	's Dec	cision					
at Cleveland St.	12/2				Did N	lot Play -	Coach	's Deo	cision					
at Youngstown S	St.12/4				Did N	lot Play -	Coach	's Deo	cision					
IPFW	12/10		2	0-0	0-0	0-0	0-0	0	0	0	0	0	1	0
at Miami	12/13				Did N	lot Play -	Coach	's Deo	cision					
vs. #1/1 UNC	12/20		2	0-0	0-0	0-0	0-1	1	0	0	0	0	0	0
at UCF	12/22		1	0-1	0-0	0-0	0-0	0	0	0	0	0	0	0
at #10/15 Purdu	ie12/28				Did N	lot Play -	Coach	's Deo	cision					
North Park	12/30		4	0-1	0-1	1-2	0-0	0	0	0	0	0	1	1
#25/RV Butler	1/3				Did N	lot Play -	Coach	's Deo	cision					
at Milwaukee	1/5		1	0-0	0-0	0-0	0-1	1	0	0	0	0	0	0
Detroit	1/8		2	0-0	0-0	2-2	1-0	1	0	0	0	0	0	2
Wright St.	1/10				Did N	lot Play -	Coach	's Dec	sision					

S	SEAS	ON E	IIG	HS				CAI	REE	R H	IGH	IS		
Points		2, De	troit	: (1/8/09	9)	Points			2,	Det	roit ([1/8/	09)	
Rebounds	1, fo	ur tir	nes	(M.R. 1/	8/09)	Rebou	nds	1,	four	tim	ies (N	A.R. 1	1/8/	09)
Assists				ne	, ,	Assist					Nor			ĺ ĺ
Steals	1 (wice		R. 12/30	/08)	Steals	,		1 + 7.47	ice (. 12/3	3070	8)
Blocks	1,	LVV ICC		one $12/30$,00)	Blocks			1, 1, 1, 1, 1, 1, 1, 1, 1, 1, 1, 1, 1, 1		Nor		5070	0)
FG Made				one		FG Ma					Nor			
3Pt Made			No	one		3Pt Ma	ade				Nor	ne		
FT Made		2, De	troit	: (1/8/09	9)	FT Ma	de		2,	Det	roit ((1/8)	09)	
Opponent	Date	GS	Min	FG-FGA	3FG-FGA	FT-FTA	O-D	REB	PF	Α	то	Blk	Stl	Pts
MARIAN	11/15		8	1-2	0-0	0-0	0-0	0	0	1	0	0	0	2
UCF	11/18				Did N	lot Play -	Coach	i's Dec	ision					
vs. San Diego	11/21		0+	0-0	0-0	0-0	0-0	0	0	0	0	0	0	0
vs. Iona	11/22		2	0-0	0-0	1-2	0-0	0	0	0	0	0	0	1
vs. La Salle	11/24					lot Play -			sion					
at Cleveland St.	12/2		3	0-1	0-0	0-0	0-0	0	0	1	1	0	0	0
at Youngstown S			0+	0-0	0-0	0-0	0-0	0	0	0	0	0	0	0
IPFW	12/10		4	0-0	0-0	0-0	0-0	0	0	0	0	0	1	0
at Miami	12/13				Did N	lot Play -	Coach	i's Dec	ision					
vs. #1/1 UNC	12/20		2	0-2	0-1	1-2	1-0	1	1	0	0	0	1	1
at UCF	12/22		2	0-0	0-0	0-0	0-1	1	0	0	1	0	0	0
at #10/15 Purdu	e12/28				Did N	lot Play -	Coach	i's Dec	ision					
North Park	12/30		10	0-1	0-1	0-0	0-1	1	0	0	0	0	0	0
#25/RV Butler	1/3				Did N	lot Play -	Coach	's Dec	ision					
at Milwaukee	1/5		2	0-3	0-2	0-0	0-0	0	0	0	0	0	0	0
Detroit	1/8		5	1-3	1-3	0-0	0-1	1	1	1	1	0	0	3
Wright St.	1/10		5	0-2	0-1	0-0	0-0	0	0	0	0	0	0	0

_		SEASON HIGHS		CAREER HIGHS
p- a	Points	3, Detroit (1/8/09)	Points	3, Detroit (1/8/09)
u	Rebounds	1, four times (M.R. 1/8/09)	Rebounds	1, four times (M.R. 1/8/09)
5	Assists	1, three times (M.R. 1/8/09)	Assists	1, three times (M.R. 1/8/09)
so	Steals	1, twice (M.R. 12/20/08)	Steals	1, twice (M.R. 12/20/08)
30	Blocks	None	Blocks	None
N	FG Made	1, twice (M.R. 1/8/09)	FG Made	1, twice (M.R. 1/8/09)
	3Pt Made	1, Detroit (1/8/09)	3Pt Made	1, Detroit (1/8/09)
	FT Made	1, twice (M.R. 12/20/08)	FT Made	1, twice (M.R. 12/20/08)



HO LI

#14 HOWARD LITTLE

Guard * Sophomore * 6'3" Chicago, Ill./ Stoneridge [Calif.] School

- Third among regulars in scoring (7.5 ppg); leads Crusaders in rebounding (5.1 rpg)

- Led Valpo in rebounding for fifth time this year with nine caroms Jan. 5 at Milwaukee

- Paced Crusaders with career-high 16 points Dec. 30 against North Park

- Saw career-high 37 minutes of action Dec. 28 at #10/15 Purdue, pulling down team-best ten rebounds

- Led Crusaders with 11 points Dec. 10 versus IPFW - Set then-career high with 14 points on 6-of-11 shooting Dec. 2 at Cleveland State

- More than doubled previous career best for rebounds in first start of season Nov. 22 against lona, ripping down 14 caroms, including eight offensive



#15 ERIK BUGGS

Guard * Freshman * 6'0" Memphis, Tenn./ Mitchell

- True freshman started first eight games of career - Scored in double figures in each of his first three career games, the first Valpo freshman to do so since Bryce Drew in 1994-95

- Leads team with 45 assists on the season

- Put up ten points on 4-of-5 shooting Dec. 30 against North Park

- Dished out career-best eight assists at UCF Dec. 22

Scored career-high 16 points on 6-of-10 shooting, including three triples, Nov. 21 versus San Diego while also grabbing season-best five rebounds
Poured in 11 points while handing out four assists and tallying three steals in win over UCF Nov. 18
Debuted with 13 points and four assists against Marian Nov. 15

January 15, 2009 - 7 p.m. Men's Basketball Contact: Aaron Leavitt Aaron.Leavitt@valpo.edu 219.464.6953 (phone) * 219.464.5762 (fax) 1009 Union Street * Valparaiso, IN * 46383


CRUSADER GAME NOTES Valparaiso at UIC

www.valpoathletics.com

					<i>www.</i> t	мірошние		////						
Opponent	Date	GS	Min	FG-FGA	3FG-FGA	FT-FTA	O-D	REB	PF	Α	то	Blk	Stl	Pts
MARIAN	11/15		24	3-4	0-0	2-2	2-3	5	1	4	1	0	3	8
UCF	11/18		27	3-4	0-0	3-4	3-4	7	3	1	2	0	0	9
vs. San Diego	11/21		20	3-8	1-3	0-2	1-1	2	5	0	0	0	1	7
vs. Iona	11/22	*	33	1-12	1-3	3-6	8-6	14	3	1	1	0	2	6
vs. La Salle	11/24	*	35	2-4	1-1	4-6	0-2	2	4	0	1	0	1	9
at Cleveland St.	12/2	*	25	6-11	2-4	0-0	0-2	2	0	0	3	0	3	14
at Youngstown S	St.12/4	*	23	1-2	1-1	0-0	3-3	6	4	3	2	0	0	3
IPFW	12/10	*	24	4-6	1-3	2-4	1-1	2	4	1	1	0	1	11
at Miami	12/13	*	32	1-4	0-2	2-4	1-2	3	1	4	4	0	1	4
vs. #1/1 UNC	12/20	*	28	4-9	1-2	0-2	2-2	4	1	0	2	0	1	9
at UCF	12/22	*	21	2-5	2-4	0-0	1-2	3	3	1	2	0	0	6
at #10/15 Purdu	e12/28	*	37	3-10	0-3	2-3	2-8	10	2	2	3	0	2	8
North Park	12/30	*	27	7-14	2-5	0-2	2-4	6	0	3	0	0	3	16
#25/RV Butler	1/3	*	19	2-8	2-4	0-0	0-3	3	1	0	3	0	1	6
at Milwaukee	1/5	*	27	3-7	1-3	0-0	5-4	9	4	0	1	0	1	7
Detroit	1/8	*	21	0-1	0-1	2-4	4-2	6	2	0	2	0	1	2
Wright St.	1/10	*	21	0-3	0-1	2-4	1-1	2	5	0	2	0	0	2

	SEAS										IGH			•
Points	16, I	Nort	h Par	:k (12/3	0/08)	Points		1	6, N	orth	Park	: (12/	'30/	08)
Rebounds	14	, vs.	Iona	(11/22)	/08)	Rebou	nds		14, '	vs. I	ona (11/2	2/08	3)
Assists	4, t	wice	(M.I	R. 12/13	(08)	Assists	5	4	4, tw	vice (M.R.	12/	13/0	8)
Steals	3. thr	ee tir	nes (1	M.R. 12/	(30/08)	Steals		3.1	three	tim	es (M	.R. 1	, 2/30	/08)
Blocks			Nc		,,	Blocks					(M.R			• •
FG Made	7 N	Jorth		k (12/30	1/08)	FG Ma					Park			
					- /									
3Pt Made				(M.R. 1/		3Pt Ma					ies (N			
FT Made	4, v	rs. La	a Sall	e (11/24	1/08)	FT Ma	de	4	4, tw	rice ((M.R.	11/2	24/0	8)
Opponent	Date	GS	Min	FG-FGA	3FG-FGA	FT-FTA	O-D	REB	PF	Α	то	Blk	Stl	Pts
MARIAN	11/15	*	23	6-10	1-2	0-0	1-2	3	0	4	4	0	2	13
UCF	11/18	*	28	3-7	1-2	4-8	0-2	2	5	4	5	0	3	11
vs. San Diego	11/21	*	29	6-10	3-4	1-2	1-4	5	5	0	6	0	1	16
vs. Iona	11/22	*	24	1-5	0-0	0-1	0-0	0	4	2	4	0	0	2
vs. La Salle	11/24	*	20	1-5	0-3	0-0	0-2	2	4	3	2	1	1	2
at Cleveland St.	12/2	*	27	1-4	0-1	1-2	1-1	2	2	2	3	0	1	3
at Youngstown	St.12/4	*	34	2-9	0-1	1-4	3-1	4	3	2	4	0	2	5
IPFW	12/10	*	28	2-7	0-0	0-2	2-2	4	3	3	1	0	0	4
at Miami	12/13		15	0-1	0-0	0-0	1-1	2	1	2	2	0	0	0
vs. #1/1 UNC	12/20	*	29	2-4	1-1	3-6	0-2	2	5	2	3	0	1	8
at UCF	12/22		27	0-0	0-0	0-0	1-2	3	4	8	2	0	2	0
at #10/15 Purdu	ie12/28	*	29	1-3	0-0	0-4	0-4	4	4	1	4	0	1	2
North Park	12/30	*	22	4-5	2-2	0-0	0-1	1	1	5	2	0	1	10
#25/RV Butler	1/3	*	21	0-6	0-3	0-0	0-1	1	1	0	1	0	0	0
at Milwaukee	1/5	*	26	1-5	0-2	0-0	0-4	4	3	4	4	0	0	2
Detroit	1/8	*	19	1-2	0-0	1-3	2-3	5	2	3	1	0	0	3
Wright St.	1/10	*	16	1-4	1-3	0-0	0-5	5	1	0	3	0	0	3

•		SEASON HIGHS		CAREER HIGHS
	Points	16, vs. San Diego (11/21/08)	Points	16, vs. San Diego (11/21/08)
	Rebounds	5, three times (M.R. 1/10/09)	Rebounds	5, three times (M.R. 1/10/09)
	Assists	8, at UCF (12/22/08)	Assists	8, at UCF (12/22/08)
	Steals	3, UCF (11/18/08)	Steals	3, UCF (11/18/08)
,	Blocks	1, vs. La Salle (11/24/08)	Blocks	1, vs. La Salle (11/24/08)
ŀ	FG Made	6, twice (M.R. 11/21/08)	FG Made	6, twice (M.R. 11/21/08)
	3Pt Made	3, vs. San Diego (11/21/08)	3Pt Made	3, vs. San Diego (11/21/08)
	FT Made	4, UCF (11/18/08)	FT Made	4, UCF (11/18/08)



CRUSADER GAME NOTES

Valparaiso at UIC

January 15, 2009 - 7 p.m.

Men's Basketball Contact: Aaron Leavitt Aaron.Leavitt@valpo.edu 219.464.6953 (phone) * 219.464.5762 (fax) 1009 Union Street * Valparaiso, IN * 46383 www.valpoathletics.com



#22 LOGAN JONES

Guard * Freshman * 6'2" Madison, Ind./ Madison

- Saw action in first nine games of the season as a true freshman

- Played career-high 21 minutes Jan. 8 against Detroit, scoring five points

- Scored five points and dishing out four assists without a turnover Jan. 3 against #25/RV Butler

- Scored four points while grabbing three rebounds and handing out two assists Dec. 30 against North Park

- Filled up stat sheet at Youngstown State Dec. 4, scoring four points while tallying three rebounds, three assists and three steals

- Posted career-best eight points while also registering three steals against San Diego Nov. 21

- Pulled down game-high eight rebounds in debut versus Marian Nov. 15



#33 JAKE DIEBLER

Guard * Senior * 6'3" Upper Sandusky, Ohio/ Upper Sandusky

- Leads Crusaders in steals (25), free throw percentage (.846) and minutes (31.6 mpg)

- Has had just two games with a negative assist/ turnover ratio in the last two seasons

- Had streak of 206 minutes without a turnover snapped in second half last time out vs. Wright State - Matched season best with 15 points Jan. 8 against Detroit, scoring them all in the game's first 18 minutes

- Put up 13 points Dec. 28 at #10/15 Purdue, connecting on three triples

- Finished just one point off career high Dec. 4 at Youngstown State, connecting on four 3-pointers on his way to 15 points

- Handed out season-high five assists in victory over UCF Nov. 18

						mpound	<i>cmc0.c</i> (////						
Opponent	Date	GS	Min	FG-FGA	3FG-FGA	FT-FTA	O-D	REB	PF	Α	то	Blk	Stl	Pts
MARIAN	11/15		18	0-5	0-1	1-3	1-7	8	3	4	2	0	2	1
UCF	11/18		9	1-2	0-1	0-0	0-1	1	0	0	0	0	0	2
vs. San Diego	11/21		14	3-5	0-1	2-4	0-0	0	5	1	1	0	3	8
vs. Iona	11/22		13	1-5	1-2	2-2	0-0	0	2	1	0	0	2	5
vs. La Salle	11/24		11	0-3	0-0	0-0	0-0	0	3	2	1	0	1	0
at Cleveland St.	12/2		8	0-1	0-0	0-0	0-0	0	0	2	1	0	0	0
at Youngstown S	st.12/4		12	2-3	0-1	0-0	0-3	3	2	3	3	0	3	4
IPFW	12/10		16	0-7	0-1	1-2	0-0	0	0	1	0	0	0	1
at Miami	12/13		2	0-0	0-0	0-0	0-0	0	1	0	0	0	0	0
vs. #1/1 UNC	12/20				Did N	lot Play -	Suspe	ension						
at UCF	12/22				Did N	lot Play -	Suspe	ension						
at #10/15 Purdue	e12/28		1	0-0	0-0	0-0	0-0	0	1	0	2	0	0	0
North Park	12/30		7	2-2	0-0	0-0	1-2	3	2	2	1	0	0	4
#25/RV Butler	1/3		17	2-5	0-2	1-1	0-1	1	2	4	0	0	2	5
at Milwaukee	1/5		11	2-3	1-1	0-0	0-0	0	1	0	1	1	1	5
Detroit	1/8		21	1-5	1-2	2-2	2-1	3	1	1	2	0	0	5
Wright St.	1/10		15	1-3	0-0	1-2	0-0	0	5	1	2	0	0	3

Points Rebounds Assists Steals	8 4, 3,	. Saı , Ma twie twic	n Die irian ce (M e (M.	go (11/2 (11/15/ R. 1/3/ .R. 12/4	08) /09) /08)	Points Rebou Assist Steals	nds s	8,	vs. 8 8, 1 4, tv 3, tv	San 1 Mari wice vice	an (1 (M.I (M.R	o (11) 1/15 R. 1/3 R. 1/3	5/08) 3/09 '4/08) 9) 8)
Blocks FG Made 3Pt Made FT Made	3, vs 1,	. Saı twi	n Die ce (M	kee (1/) go (11/) R. 1/5/ (M.R. 1	21/08) /09)	Blocks FG Ma 3Pt Ma FT Ma	ide ide	3,	vs. 9 1, t	San 1 wice	Dieg (M.I	ee (1) o (11) R. 1/S M.R.	/21/ 5/09	(08) 9)
Opponent MARIAN	Date 11/15	GS *	Min 26	FG-FGA 2-5	3FG-FGA 2-4	FT-FTA 0-0	O-D	REB	PF	A 3	TO 0	Blk 0	StI 1	Pts 6
UCF	11/13	*	36	3-4	2-4	0-0	1-4	5	4	5	2	0	3	8
vs. San Diego	11/21	*	36	1-6	0-4	1-1	2-4	6	5	1	1	0	0	3
vs. Iona	11/22	*	31	0-2	0-2	4-4	0-1	1	4	1	1	Ő	2	4
vs. La Salle	11/24	*	33	1-7	1-6	2-2	1-1	2	5	2	1	0	2	5
at Cleveland St.		*	20	2-5	1-3	0-0	0-0	0	0	1	1	0	0	5
at Youngstown	St. 12/4	*	36	4-9	4-7	3-5	2-1	3	3	2	4	0	3	15
IPFW	12/10	*	36	3-10	2-8	0-0	1-2	3	4	3	0	0	2	8
at Miami	12/13	*	38	3-6	2-5	2-2	1-4	5	3	1	1	0	1	10
vs. #1/1 UNC	12/20	*	27	1-2	0-0	0-0	0-1	1	4	1	1	0	2	2
at UCF	12/22	*	34	2-7	2-7	0-0	0-1	1	4	2	1	0	1	6
at #10/15 Purdu	ue12/28	*	38	4-9	3-8	2-2	0-3	3	1	2	0	0	1	13
North Park	12/30	*	31	0-3	0-3	0-0	1-2	3	1	1	0	0	2	0
#25/RV Butler	1/3	*	29	1-2	1-1	2-2	1-0	1	3	0	0	0	1	5
at Milwaukee	1/5	*	31	1-3	1-3	1-2	2-0	2	1	2	0	0	1	4
Detroit	1/8	*	25	4-6	3-5	4-4	0-1	1	2	0	0	0	3	15
Wright St.	1/10	*	31	3-5	2-4	1-2	2-1	3	3	1	1	0	0	9

_				
		SEASON HIGHS		CAREER HIGHS
	Points	15, twice (M.R. 1/8/09)	Points	16, at Centenary $(1/4/07)$
-	Rebounds	6, vs. San Diego (11/21/08)	Rebounds	7, twice (M.R. 2/5/08)
	Assists	5, UCF (11/18/08)	Assists	6, twice (M.R. 3/8/08)
1	Steals	3, three times (M.R. 1/8/09)	Steals	4, four times (M.R. 12/22/07)
n	Blocks	None	Blocks	2, vs. UMES (11/23/07)
	FG Made	4, three times (M.R. 1/8/09)	FG Made	5, three times (M.R. 3/4/08)
ſ	3Pt Made	4, at Youngstown St. $(12/4/08)$	3Pt Made	4, four times (M.R. 12/4/08)
	FT Made	4, twice (M.R. 1/8/09)	FT Made	6, three times (M.R. 12/6/07)

2008-2009 Valparaiso Men's Basketball Valparaiso Combined Team Statistics (as of Jan 10, 2009) All games

RECO	RD:			٥v	'ERA	LL		OME			WAY			NEU	TRA	AL.	_				
ALL GA	AMES				5-12			4-3			1-5				-4						
CONFE					2-4			1-2			1-2				-0						
NON-C	ONFE	RENC	E		3-8			3-1		(0-3			0	-4						
				Total		3-Poir	nt	F-Thro	w		Rebou	inds									
## Player	gp-gs	min	avg	fg-fga	fg%	3fg-fga	3fg%	ft-fta	ft%	off	def	tot	avg	pf	dq	а	to	blk	stl	pts	avg
00 IGBAVBOA, Urule	17-17	460	27.1	64-137	.467	0-13	.000	64-93	.688	21	63	84	4.9	42	1	30	38	6	10	192	11.3
10 McPHERSON, Brando	5-1	75	15.0	15-32	.469	7-17	.412	9-12	.750	0	5	5	1.0	6	0	7	6	0	3	46	9.2
01 ROGERS, Michael	17-16	486	28.6	63-140	.450	14-51	.275	11-19	.579	30	48	78	4.6	38	0	19	27	1	17	151	8.9
14 LITTLE, Howard	17-14	444	26.1	45-112	.402	15-40	.375	22-43	.512	36	50	86	5.1	43	2	20	30	0	21	127	7.5
33 DIEBLER, Jake	17-17	538	31.6	35-91	.385	26-73	.356	22-26	.846	14	27	41	2.4	48	2	28	14	0	25	118	6.9
03 HASKINS, De'Andre	17-3	328	19.3	36-105	.343	20-66	.303	16-27	.593	12	42	54	3.2	42	1	22	32	5	14	108	6.4
15 BUGGS, Erik	17-15	417	24.5	32-87	.368	9-24	.375	11-32	.344	12	37	49	2.9	48	3	45	51	1	15	84	4.9
02 FUMEY, Benjamin	17-2	281	16.5	36-82	.439	1-6	.167	7-16	.438	20	34	54	3.2	33	0	5	25	0	11	80	4.7
05 WITT, Cameron	17-0	158	9.3	26-49	.531	2-9	.222	7-10	.700	6	11	17	1.0	24	0	4	13	4	1	61	3.6
22 JONES, Logan	15-0	175	11.7	15-49	.306	3-12	.250	10-16	.625	4	15	19	1.3	28	2	22	16	1	14	43	2.9
12 FERRY, Andrew	12-0	43	3.6	2-14	.143	1-8	.125	2-4	.500	1	3	4	0.3	2	0	3	3	0	2	7	0.6
11 SHELTON, Nick	8-0	20	2.5	0-3	.000	0-1	.000	3-4	.750	1	3	4	0.5	0	0	0	1	0	2	3	0.4
Team										29	22	51		2			1				
Total	17	3425		369-901	.410	98-320	.306	184-302	.609	186	360	546	32.1	356	11	205	257	18	135	1020	60.0
Opponents	17	3425		358-835	.429	126-357	.353	254-387		177	400	577	33.9	311	-	229	266	57	122 .	1096	64.5
TEAM STATISTICS		VAL		OF				Date		ppone								Scor			<u>Att.</u>
SCORING			020	109				11/15/08		ARIAN	J					W		87-5			396
Points per game			60.0	64	.5			11/18/08	U		N					W		69-52			764
Scoringmargin			-4.5		-			11/21/08 11/22/08		San E Iona	Jiego					L		66-73 55-79)95 257
FIELD GOALS-ATT		369-		358-83				11/24/08		LaSal	le					Lo		70-7			512
Field goal pct			410	.42	29			12/2/08		Cleve		state				L		42-60			574
3 POINT FG-ATT		98-	320	126-35	57			12/4/08	at	Young	gstowi	n Stat	е			W		68-5			667
3-point FG pct			306	.35	53			12/10/08		FW						L		46-6			589
3-pt FG made per game			5.8	7	.4			12/13/08		Miami		o "				L		50-62			467
FREE THROWS-ATT		184-	302	254-38	37			12/20/08 12/22/08		#1/1 UCF	North	Caroli	na			L		63-8 60-8			545 170
Free throw pct			609	.65	56			12/22/08		#10/1	5 Pur	dub				L		45-59			916
F-Throws made per game		1	10.8	14	.9			12/30/08		JRTH						W		78-4 [°])62
REBOUNDS		!	546	57	77			01/03/09		25 BU						L		62-7!			737
Rebounds per game		3	32.1	33	.9		*	01/05/09	at	Milwa	ukee					L		47-6	1	30	006
Reboundingmargin			-1.8		-			01/08/09		etro						W		64-4			452
ASSISTS			205	22	29		*	01/10/09	W	RIGH	T STA	TE				L		48-64	4	20	653
Assists per game		1	12.1	13	.5		1_	U.S. Virgi	n Iclan	de Dar	adico	lam (Ct Th	omac	110	VIN					
TURNOVERS			257	26	66			Conferen			auise	Jaili	SI. 11	iomas,	, 0.3	.v.I.)					
Turnovers per game		1	15.1	15	.6		_	Conterent	cc gan												
Turnovermargin		+	+0.5		-																
Assist/turnoverratio			0.8	0	.9																
STEALS			135	12	22																
Steals per game			7.9	7	.2																
BLOCKS			18		57																
Blocks per game			1.1		.4																
ATTENDANCE			753	4330																	
Homegames-Avg/Game			965	6-430																	
Neutralsite-Avg/Game			-	4-43																	
	st 2nd			otals																	
	48 560			1020																	
Opponents 4	91 588	3 1	1	1096																	

2008-2009 Valparaiso Men's Basketball Valparaiso Combined Team Statistics (as of Jan 10, 2009) Conference games

RECORD:	OVERALL	HOME	AWAY	NEUTRAL
ALL GAMES	2-4	1-2	1-2	0-0
CONFERENCE	2-4	1-2	1-2	0-0
NON-CONFERENCE	0-0	0-0	0-0	0-0

					Total		3-Poi	nt	F-Thro	w		Rebou	nds									
##	Player	gp-gs	min	avg	fg-fga	fg%	3fg-fga	3fg%	ft-fta	ft%	off	def	tot	avg	pf	dq	а	to	blk	stl	pts	avg
10	McPHERSON, Brando	2-0	41	20.5	9-20	.450	4-10	.400	8-10	.800	0	3	3	1.5	5	0	3	3	0	2	30	15.0
00	IGBAVBOA, Urule	6-6	181	30.2	28-54	.519	0-5	.000	29-39	.744	9	22	31	5.2	14	0	13	13	3	4	85	14.2
33	DIEBLER, Jake	6-6	172	28.7	15-30	.500	12-23	.522	11-15	.733	7	3	10	1.7	12	0	6	6	0	8	53	8.8
01	ROGERS, Michael	6-5	170	28.3	16-38	.421	4-14	.286	6-9	.667	11	20	31	5.2	15	0	7	11	0	3	42	7.0
14	LITTLE, Howard	6-6	136	22.7	12-32	.375	6-14	.429	4-8	.500	13	15	28	4.7	16	1	3	13	0	6	34	5.7
03	HASKINS, De'Andre	6-0	117	19.5	9-35	.257	6-28	.214	0-3	.000	5	18	23	3.8	10	0	6	12	3	7	24	4.0
22	JONES, Logan	6-0	84	14.0	8-20	.400	2-6	.333	4-5	.800	2	5	7	1.2	11	1	11	9	1	6	22	3.7
02	FUMEY, Benjamin	6-1	100	16.7	8-30	.267	0-0	.000	1-2	.500	5	13	18	3.0	13	0	0	9	0	3	17	2.8
15	BUGGS, Erik	6-6	143	23.8	6-30	.200	1-10	.100	3-9	.333	6	15	21	3.5	12	0	11	16	0	3	16	2.7
11	SHELTON, Nick	2-0	3	1.5	0-0	.000	0-0	.000	2-2	1.000	1	1	2	1.0	0	0	0	0	0	0	2	1.0
12	FERRY, Andrew	5-0	15	3.0	1-9	.111	1-6	.167	0-0	.000	0	1	1	0.2	1	0	2	2	0	0	3	0.6
05	WITT, Cameron	6-0	38	6.3	1-7	.143	1-3	.333	0-0	.000	0	1	1	0.2	7	0	2	1	1	0	3	0.5
	Team										10	8	18		2							
	Total	6	1200		113-305	.370	37-119	.311	68-102	.667	69	125	194	32.3	118	2	64	95	8	42	331	55.2
	Opponents	6	1200		120-287	.418	41-125	.328	83-125	.664	55	137	192	32.0	109	-	78	87	18	43	364	60.7

*

* * * *

TEAM STATISTICS		VALPO	OPP
SCORING		331	364
Points per game		55.2	60.7
Scoringmargin		-5.5	-
FIELD GOALS-ATT		113-305	120-287
Field goal pct		.370	.418
3 POINT FG-ATT		37-119	41-125
3-point FG pct		.311	.328
3-pt FG made per game		6.2	6.8
FREE THROWS-ATT		68-102	83-125
Free throw pct		.667	.664
F-Throws made per game		11.3	13.8
REBOUNDS		194	192
Rebounds per game		32.3	32.0
Reboundingmargin		+0.3	-
ASSISTS		64	78
Assists per game		10.7	13.0
TURNOVERS		95	87
Turnovers per game		15.8	14.5
Turnovermargin		-1.3	-
Assist/turnoverratio		0.7	0.9
STEALS		42	43
Steals per game		7.0	7.2
BLOCKS		8	18
Blocks per game		1.3	3.0
ATTENDANCE		9842	6247
Homegames-Avg/Game		3-3281	3-2082
Neutralsite-Avg/Game		-	0-0
Score by Periods 1s	t 2nd	Totals	
Valparaiso 150) 181	331	
Opponents 15	9 205	364	

Date	Opponent		Score	Att.
12/2/08	at Cleveland State	L	42-66	1574
12/4/08	at Youngstown State	W	68-57	1667
01/03/09	#25 BUTLER	L	62-75	4737
01/05/09	at Milwaukee	L	47-61	3006
01/08/09	DETROIT	W	64-41	2452
01/10/09	WRIGHT STATE	L	48-64	2653

! = U.S. Virgin Islands Paradise Jam (St. Thomas, U.S.V.I.) * = Conference game

Official Basketball Box Score -- Game Totals -- Final Statistics Wright State vs Valparaiso 01/10/09 7:05 p.m. at Valparaiso, Ind. (ARC)

Wright State 64 • 9-8 (3-3 HL)

			Total	3-Ptr		Reb	our	nds							
##	Player		FG-FG	FG-FG	FT-FT	Off	De	То	PF	ΤP	Α	ТО	BI	Stl	Min
05	COOPERWOOD, Cor	y f	1-3	0-1	0-1	0	6	6	1	2	0	2	1	1	24
40	THOMAS, Ronnie	f	0-3	0-1	0-1	3	4	7	4	0	1	0	0	1	20
04	GARDNER, John Day	∕i g	5-11	2-7	6-7	0	3	3	4	18	0	0	0	1	30
21	BROWN, Todd	g	6-12	3-7	4-6	1	4	5	3	19	2	1	0	1	35
34	GRAHAM, Will	g	1-3	0-1	2-4	1	3	4	3	4	3	4	0	0	26
03	TABLER, Troy		4-5	3-4	0-0	1	0	1	1	11	0	0	0	2	14
11	EVANS, N'Gai		2-3	1-2	1-2	0	0	0	1	6	2	0	0	0	22
14	LAND, Cooper		0-3	0-0	1-2	0	1	1	2	1	2	1	0	0	9
15	PRESSLEY, Kyle		0-0	0-0	0-0	0	0	0	2	0	0	1	0	0	9
30	GROTE, Scott		0-0	0-0	0-0	0	0	0	0	0	0	0	0	0	3
33	HORNE, Gavin		1-1	1-1	0-0	0	0	0	0	3	0	1	1	0	8
	Team					0	2	2							
	Totals		20-44	10-24	14-23	6	23	29	21	64	10	10	2	6	200
FC	G % 1st Half: 9-22 40.9	9%	2nd half:	11-22	50.0%	Ga	me:	20	-44	45.59	%				
	6 % 1st Half: 6-14 42.9		2nd half:		40.0%		me:		-24	41.79					
F	Г% 1st Half: 4-9 44.4	1%	2nd half:	10-14	71.4%	Ga	me:	14	-23	60.99	%				

Valparaiso 48 • 5-12 (2-4 HL)

			Total	3-Ptr		Reb	oour	nds								
##	Player		FG-FG	FG-FG	FT-FT	Off	De	То	PF	TP	Α	ТО	BI	Stl	Min	
00	IGBAVBOA, Urule	f	2-6	0-0	3-5	1	1	2	4	7	3	4	0	1	35	
01	ROGERS, Michael	g	4-7	2-4	2-4	4	11	15	1	12	2	1	0	0	36	
14	LITTLE, Howard	g	0-3	0-1	2-4	1	1	2	5	2	0	2	0	0	21	
15	BUGGS, Erik	g	1-4	1-3	0-0	0	5	5	1	3	0	3	0	0	16	
33	DIEBLER, Jake	g	3-5	2-4	1-2	2	1	3	3	9	1	1	0	0	31	
02	FUMEY, Benjamin		1-6	0-0	0-0	0	0	0	0	2	0	0	0	0	9	
03	HASKINS, De'Andre		4-12	2-9	0-3	1	2	3	1	10	3	2	1	1	29	
05	WITT, Cameron		0-0	0-0	0-0	0	1	1	3	0	0	1	0	0	3	
12	FERRY, Andrew		0-2	0-1	0-0	0	0	0	0	0	0	0	0	0	5	
22	JONES, Logan		1-3	0-0	1-2	0	0	0	5	3	1	2	0	0	15	
	Team					4	2	6								
	Totals		16-48	7-22	9-20	13	24	37	23	48	10	16	1	2	200	
3FC	G % 1st Half: 6-23 26.1 G % 1st Half: 4-12 33.3 F % 1st Half: 3-6 50.0	3%	2nd half: 2nd half: 2nd half:	3-10	40.0% 30.0% 42.9%	Ga	ame: ame: ame:	7-	-48 22 20	33.39 31.89 45.09	%					Deadba Rebound 6

Officials: Lamont Simpson, Tim Hutchinson, John Yorkovich Technical fouls: Wright State-None. Valparaiso-None. Attendance: 2653

Score by periods	1st	2nd	Total
Wright State	28	36	64
Valparaiso	19	29	48

Last FG - WSU 2nd-03:19, VALPO 2nd-03:03. Largest lead - WSU by 20 1st-05:05, VALPO None.

	In	Off	2nd	Fast	
Points	Paint	T/O	Chance	Break	Bench
WSU	14	16	8	3	21
VALPO	16	10	13	7	15

Deadball Rebounds 3,1

Score tied - 1 time. Lead changed - 0 times.

Official Basketball Box Score -- Game Totals -- Final Statistics Detroit vs Valparaiso 01/08/09 7:05 p.m. at Valparaiso, Ind. (ARC)

Detroit 41 • 4-10 (0-5)

			Total	3-Ptr		Reb	boun	ds							
##	Player		FG-FGA	FG-FGA	FT-FTA	Off	Def	Tot	PF	TP	Α	ТО	Blk	Stl	Min
15	KENNEDY, Thomas	f	3-11	0-3	3-4	0	3	3	0	9	0	2	0	1	29
21	JOKIC, Nemanja	f	2-5	1-3	4-6	1	3	4	1	9	1	3	0	1	39
55	BENNETT, Jason	С	3-4	0-0	1-4	2	0	2	4	7	0	0	1	1	18
05	FOSTER, Donovan	g	0-2	0-1	0-0	0	0	0	3	0	1	2	1	1	12
11	PAYNE, Woody	g	0-5	0-1	1-2	1	3	4	1	1	2	5	0	1	22
04	JANER, Ryan		1-1	1-1	0-0	0	0	0	1	3	0	1	0	0	6
14	HARTFIELD, Tryl		0-2	0-1	0-1	0	3	3	2	0	1	2	0	0	13
24	STEPHENS, Eulis		1-3	0-1	2-2	0	1	1	0	4	1	1	0	0	19
25	FEE, Jordan		0-0	0-0	0-0	0	1	1	0	0	3	1	0	0	11
30	BLUE, Eugene		0-0	0-0	0-0	1	4	5	4	0	0	1	0	0	11
42	HARRINGTON, Michael		4-5	0-0	0-0	3	3	6	3	8	0	1	0	0	20
	Team					0	0	0							
	Totals		14-38	2-11	11-19	8	21	29	19	41	9	19	2	5	200
3FG	6 % 1st Half: 1-7 14.3%	2nc	I half: 1	-17 47.1 -4 25.0 -15 53.3	% Gan	ne:	4-38 2-11 1-19	18	9.8% 9.2% 7.9%						Deadball Rebounds 5,1

Valparaiso 64 • 5-11 (2-3)

	Total 3-Ptr Rebounds														
##	Player		FG-FGA	FG-FGA	FT-FTA	Off	Def	Tot	PF	ΤP	Α	ТО	Blk	Stl	Min
00	IGBAVBOA, Urule	f	5-10	0-0	4-5	1	1	2	2	14	3	1	1	1	26
01	ROGERS, Michael	g	2-10	0-2	0-0	1	1	2	0	4	1	1	0	1	26
14	LITTLE, Howard	g	0-1	0-1	2-4	4	2	6	2	2	0	2	0	1	21
15	BUGGS, Erik	g	1-2	0-0	1-3	2	3	5	2	3	3	1	0	0	19
33	DIEBLER, Jake	g	4-6	3-5	4-4	0	1	1	2	15	0	0	0	3	25
02	FUMEY, Benjamin		5-10	0-0	0-0	3	4	7	4	10	0	1	0	1	24
03	HASKINS, De'Andre		2-6	2-6	0-0	2	2	4	3	6	1	1	0	3	26
05	WITT, Cameron		0-2	0-0	0-0	0	0	0	1	0	1	0	0	0	5
11	SHELTON, Nick		0-0	0-0	2-2	1	0	1	0	2	0	0	0	0	2
12	FERRY, Andrew		1-3	1-3	0-0	0	1	1	1	3	1	1	0	0	5
22	JONES, Logan		1-5	1-2	2-2	2	1	3	1	5	1	2	0	0	21
	Team					0	2	2							
	Totals		21-55	7-19	15-20	16	18	34	18	64	11	10	1	10	200
3FG	FG % 1st Half:10-2540.0%2nd half:11-3036.7%Game:21-5538.2%Deadball3FG % 1st Half:4-944.4%2nd half:3-1030.0%Game:7-1936.8%ReboundsFT % 1st Half:7-1070.0%2nd half:8-1080.0%Game:15-2075.0%1,1														

Officials: Lamar Simpson, Eugene Crawford, Randy Heimerman Technical fouls: Detroit-BENNETT, Jason. Valparaiso-None. Attendance: 2452

Score by periods	1st	2nd	Total
Detroit	16	25	41
Valparaiso	31	33	64

Last FG - UDM 2nd-00:19, VALPO 2nd-01:40. Largest lead - UDM by 4 1st-17:24, VALPO by 29 2nd-06:12.

	In	Off	2nd	Fast	
Points	Paint	T/O	Chance	Break	Bench
UDM	18	6	8	7	15
VALPO	26	23	13	9	26

Score tied - 1 time. Lead changed - 3 times.

2008-2009 Valparaiso Men's Basketball Valparaiso Points-Rebounds-Assists (as of Jan 14, 2009) All games

Opponent	Date	Score	00 IGBAVBOA,U	01 ROGERS,MIC	02 FUMEY,BENJ	03 HASKINS,DE	05 WITT,CAMER	10 MCPHERSON,	11 Shelton,ni
MARIAN	11/15/08	87-56 W	0-0-0	23-4-3	8-7-0	10-5-4	16-3-0	DNP	0-0-0
UCF	11/18/08	69-52 w	15-14-0	10-11-0	9-0-0	5-4-2	0-1-0	DNP	DNP
vs San Diego	11/21/08	66-73 L	13-5-2	8-4-0	7-2-1	1-4-1	3-0-0	DNP	DNP
vs Iona	11/22/08	55-75 L	4-1-1	3-0-0	4-3-0	19-6-1	7-1-1	DNP	0-1-0
vs LaSalle	11/24/08	70-75 L	9-9-0	8-8-1	17-7-0	20-3-2	0-0-0	DNP	DNP
at Cleveland State	12/2/08	42-66 L	8-4-1	9-2-0	0-6-0	0-7-0	3-0-1	DNP	DNP
at Youngstown State	12/4/08	68-57 w	27-9-2	8-7-3	1-0-0	5-4-0	0-0-0	DNP	DNP
IPFW	12/10/08	46-63 L	5-5-0	8-2-1	2-3-0	5-3-1	2-2-0	DNP	0-0-0
at Miami	12/13/08	50-62 L	9-6-3	10-1-3	6-4-1	6-0-1	5-0-0	DNP	DNP
vs #1/1 North Carolina	12/20/08	63-85 L	16-4-4	16-3-0	0-1-1	4-2-1	5-3-1	2-1-1	0-1-0
at UCF	12/22/08	60-85 L	8-2-1	8-5-1	6-5-0	4-2-1	10-4-0	12-1-1	0-0-0
at #10/15 Purdue	12/28/08	45-59 L	13-4-3	6-4-1	0-0-0	3-1-1	0-1-0	DNP	DNP
NORTH PARK	12/30/08	78-47 w	15-3-3	9-5-2	4-4-2	7-1-1	10-1-0	2-0-2	1-0-0
#25 BUTLER	01/03/09	62-75 L	17-7-3	4-1-1	0-1-0	3-4-1	0-0-0	22-2-2	DNP
at Milwaukee	01/05/09	47-61 L	12-7-1	5-4-0	4-4-0	0-1-1	0-0-0	8-1-1	0-1-0
DETROIT	01/08/09	64-41 w	14-2-3	4-2-1	10-7-0	6-4-1	0-0-1	DNP	2-1-0
WRIGHT STATE	01/10/09	48-64 L	7-2-3	12-15-2	2-0-0	10-3-3	0-1-0	DNP	DNP

				12	14	15	22	33
Opponent	Date	Score		FERRY,ANDR	LITTLE,HOW	BUGGS,ERIK	JONES,LOGA	DIEBLER, JA
MARIAN	11/15/08	87-56	W	2-0-1	8-5-4	13-3-4	1-8-4	6-1-3
UCF	11/18/08	69-52	W	DNP	9-7-1	11-2-4	2-1-0	8-5-5
vs San Diego	11/21/08	66-73	L	0-0-0	7-2-0	16-5-0	8-0-1	3-6-1
vs Iona	11/22/08	55-75	L	1-0-0	6-14-1	2-0-2	5-0-1	4-1-1
vs LaSalle	11/24/08	70-75	L	DNP	9-2-0	2-2-3	0-0-2	5-2-2
at Cleveland State	12/2/08	42-66	L	0-0-1	14-2-0	3-2-2	0-0-2	5-0-1
at Youngstown State	12/4/08	68-57	W	0-0-0	3-6-3	5-4-2	4-3-3	15-3-2
IPFW	12/10/08	46-63	L	0-0-0	11-2-1	4-4-3	1-0-1	8-3-3
at Miami	12/13/08	50-62	L	DNP	4-3-4	0-2-2	0-0-0	10-5-1
vs #1/1 North Carolina	12/20/08	63-85	L	1-1-0	9-4-0	8-2-2	DNP	2-1-1
at UCF	12/22/08	60-85	L	0-1-0	6-3-1	0-3-8	DNP	6-1-2
at #10/15 Purdue	12/28/08	45-59	L	DNP	8-10-2	2-4-1	0-0-0	13-3-2
NORTH PARK	12/30/08	78-47	W	0-1-0	16-6-3	10-1-5	4-3-2	0-3-1
#25 BUTLER	01/03/09	62-75	L	DNP	6-3-0	0-1-0	5-1-4	5-1-0
at Milwaukee	01/05/09	47-61	L	0-0-0	7-9-0	2-4-4	5-0-0	4-2-2
DETROIT	01/08/09	64-41	W	3-1-1	2-6-0	3-5-3	5-3-1	15-1-0
WRIGHT STATE	01/10/09	48-64	L	0-0-0	2-2-0	3-5-0	3-0-1	9-3-1