

January 3, 2009 - 7:05 p.m.

Men's Basketball Contact: Aaron Leavitt Aaron.Leavitt@valpo.edu 219.464.6953 (phone) * 219.464.5762 (fax) 1009 Union Street * Valparaiso, IN * 46383 www.valpoathletics.com

2008-2009 CRUSADER SCHEDULE

DATE	OPPONENT	TIME	RESULT		
Nov. 8	Elmhurst !	7:30 p.m.	W 85-63		
Nov. 15	Marian	7:30 p.m.	W 87-56		
Nov. 18	Central Florida	7:05 p.m.	W 69-52		
Nov. 21	vs. San Diego #	2:30 p.m.	L 73-66		
Nov. 22	vs. Iona #	7:30 p.m.	L 75-55		
Nov. 24	vs. La Salle #	noon	L 75-70 (ot)		
Dec. 2	at Cleveland State *	6 p.m.	L 66-42		
Dec. 4	at Youngstown State *	6:05 p.m.	W 68-57		
Dec. 10	IPFW	8 p.m.	L 63-46		
Dec. 13	at Miami (Ohio)	3 p.m.	L 62-50		
Dec. 20	vs. #1/1 North Carolina \$	1 p.m.	L 85-63		
Dec. 22	at Central Florida	6 p.m.	L 85-60		
Dec. 28	at #10/15 Purdue	3 p.m.	L 59-45		
Dec. 30	North Park	7:05 p.m.	W 78-47		
Jan. 3	#25/RV Butler *	7:05 p.m.			
Jan. 5	at Milwaukee *	7 p.m.			
Jan. 8	Detroit *	7:05 p.m.			
Jan. 10	Wright State *	7:05 p.m.			
Jan. 15	at UIC *	7 p.m.			
Jan. 17	at Loyola *	3 p.m.			
Jan. 22	Milwaukee *	7:05 p.m.			
Jan. 24	Green Bay *	7:05 p.m.			
Jan. 30	at Butler *	6 p.m.			
Feb. 5	at Wright State *	6 p.m.			
Feb. 7	at Detroit *	3 p.m.			
Feb. 13	Loyola *	7:05 p.m.			
Feb. 15	UIC *	3 p.m.			
Feb. 18	at Green Bay *	7 p.m.			
Feb. 21	ESPN BracketBusters	TBA			
Feb. 26	Cleveland State *	7:30 p.m.			
Feb. 28	Youngstown State *	7:05 p.m.			
Mar. 3, 6, 7, 10) at HL Championships	TBA			
	All times Centra				
Home games in bold and played at Athletics-Recreation Center.					
! – indicates Exhibition game					
# - at U.S. Virgin Islands Paradise Jam (St. Thomas, U.S. Virgin Islands)					
\$ - at United Center (Chicago, Ill.)					
* - indicates Horizon League game					

2008-2009 CRUSADER ROSTER

#	Name	Pos.	Ht.	Wt.	Yr.	Hometown/High School [Prev. School]		
00	Urule Igbavboa	F	6'8"	230	Sr.	Oakdale, Minn./Tartan		
1	Michael Rogers	G	6′5"	215	So.	Kingston, Jamaica/Redemption [N.Y.] Christian		
2	Benjamin Fumey	F	6'8"	235	So.	Bremen, Germany/Freie Hansestadt		
3	De'Andre Haskin	s G	6'4''	180	Fr.	Long Beach, Calif./La Lumiere [Ind.] School		
4	Cory Johnson	F	6'7"	225	Jr.*	Duluth, Minn./Duluth East (Iowa State)		
5	Cameron Witt	F	6'9″	205	Fr.	Launceston, Tasmania, Australia/Launceston		
10	Brandon McPherso	n G	6'2"	210	Sr.	Indianapolis, Ind./Lawrence North		
11	Nick Shelton	G	5'11"	145	Fr.	Frankenmuth, Mich./Frankenmuth		
12	Andrew Ferry	G	6'2"	170	Fr.	Milwaukee, Wis./Milwaukee Lutheran		
14	Howard Little	G	6'3″	210	So.	Chicago, Ill./Stoneridge [Calif.] School		
15	Erik Buggs	G	6'0"	150	Fr.	Memphis, Tenn./Mitchell		
22	Logan Jones	G	6'2"	170	Fr.	Madison, Ind./Madison		
33	Jake Diebler	G	6'3"	180	Sr.	UpperSandusky, Ohio/UpperSandusky		
	Head Coad	ch: Ho	mer Dı	ew (V	Villian	n Jewell '66) - 20 th season		
	Associate He	ead Co	oach: B i	ryce D	rew (Valparaiso '98) - 4 th season		
	Assistant C	oache	s: Luke	Gore	(Bethe	el [Tenn.] '01) - 7 th season;		
						$(00) - 2^{nd}$ season		
Ι	Director of Basketball Operations: Pawel Mrozik (Polish Open '06) - 1st season							
	* - must sit out season due to NCAA transfer guidelines							

The Matchup: The 2009 calendar year kicks off today for the Crusaders as they host their most common all-time opponent and in-state rival #25/RV Butler. This marks the third straight season that the Bulldogs have been ranked when they have visited the ARC.

Series History: This will be the 95th meeting between the two institutions on the hardwood, with Butler holding a 62-32 advantage in the series. The last meeting was an epic battle in front of a record-setting crowd at the ARC, with the Bulldogs pulling out the 71-68 victory on Feb. 5, 2008 on ESPN2. Jarryd Loyd led three Crusaders in double figures with 16 points, and also paced the team with three assists. Brandon McPherson added 14 points, while Urule Igbavboa chipped in 11 of his own.


Last Time Out: Valparaiso snapped its five-game losing streak in emphatic fashion Tuesday evening at the Athletics-Recreation Center, handling Division III opponent North Park easily on its way to a 78-47 victory. Four Valpo players finished in double figures, led by a career-best 16 points by Howard Little, who also paced the Crusaders with six rebounds and three steals. Urule Igbavboa connected for 15 points, while Erik Buggs and Cameron Witt added ten points apiece. Buggs also dished out a game-high five assists.

Following the Crusaders: Today's game can be heard live on the Valpo Sports Radio Network, a four-station entity carrying Crusader athletics all over Northwest Indiana. Originiating from WVUR, 95.1 FM in Valparaiso, the VSRN also includes WEFM, 95.9 FM, Michigan City; WAKE, 1500 AM, Valparaiso; and WWLO, 89.1 FM, Lowell. Veteran broadcaster Todd Ickow returns for his 18th season on playby-play for the Crusaders, while WVUR's David Schroeder will handle the color commentary. Live audio will also be available online at www.valpoathletics.com, which will also have links for live stats and video. The game is also the first of seven men's tilts to be broadcast live on Lakeshore Public Television this season.

SPORTS MEDIA RELATIONS

Requests to cover home games should be made through Aaron Leavitt, Assistant Director of Sports Media Relations, by contacting (219) 464-6953. Seating is available courtside at the ARC for working media. Media guides, game notes and statistics from both schools will be available to working media.

During the week, all player and coach interview requests should be directed to Aaron Leavitt. Media planning to attend practice should call ahead to Leavitt to confirm practice time. Game-day interviews prior to the match are not permitted. Coach Drew and requested players, as well as requested visiting personnel, will be available following the game.



January 3, 2009 - 7:05 p.m.

Men's Basketball Contact: Aaron Leavitt Aaron.Leavitt@valpo.edu 219.464.6953 (phone) * 219.464.5762 (fax) 1009 Union Street * Valparaiso, IN * 46383 www.valpoathletics.com

HORIZON LEAGUE STANDINGS (as of Jan. 2)

	- (ab 01	0 an. 2)
TEAM	HL	OVR
Milwaukee	3-0	7-5
Butler	2-0	11-1
Green Bay	2-0	9-4
UIC	1-1	8-4
Valparaiso	1-1	4-9
Cleveland State	1-2	10-5
Wright State	1-2	7-7
Youngstown State	1-2	4-8
Loyola	0-1	8-5
Detroit	0-3	4-8

SCHEDULE

Saturday, January 3 *Cleveland State at Detroit, 3 p.m. *Milwaukee at Loyola, 3 p.m. *Youngstown State at Wright State, 6 p.m. *Green Bay at UIC, 7 p.m. *Butler at Valparaiso, 7:05 p.m.

Monday, January 5 *Green Bay at Loyola, 7 p.m. *Valparaiso at Milwaukee, 7 p.m.

Thursday, January 8 *Wright State at Butler, 6 p.m. *Loyola at Cleveland State, 6:30 p.m. *UIC at Youngstown State, 6:30 p.m. *Detroit at Valparaiso, 7:05 p.m.

Friday, January 9 *Green Bay at Milwaukee, 8 p.m.

Saturday, January 10 *Detroit at Butler, 1 p.m. *Loyola at Youngstown State, 6:05 p.m. *UIC at Cleveland State, 6:30 p.m. *Wright State at Valparaiso, 7:05 p.m. **Back on the Homefront:** A return to the ARC was just what the doctor ordered for the Crusaders. Prior to this week, Valpo had played just one game out of its last ten contests on its home court. After Tuesday's win, the Crusaders are 3-1 in their four contests on the hardwood of the Athletics-Recreation Center, improving their home record at the ARC since the start of the 1993-94 campaign to a robust 165-32 (.838).

No Drama Here: Very rarely this season have Valpo's games gone down to the wire. Last year, 21 of the Crusaders' 36 contests were decided by single digits, but so far this year, only two of their 13 games have been nine-point spreads or less. Valpo has not played a single-digit game since its 75-70 overtime loss to La Salle in the Virgin Islands.

Spreading Out the Scoring: The Crusaders have had a variety of different players contribute in the scoring column during the non-league season. Six different players are averaging between 5.8 and 10.9 points per game for Valpo in its first ten games. In addition, eight players have also scored in double figures at least once so far this year for Valpo, including four players (Buggs, Fumey, Haskins, Witt) who are in their first season on the court and two more (Little, Rogers) who are in just their second season.

Taking on Ranked Foes: The Crusaders are no strangers to taking on teams ranked among the nation's top-25. Seven times in the past eight seasons, Valpo has faced at least two top-25 opponents over the course of the season, and six times, the Crusaders have faced multiple top-25 teams within a two-week span. While Valpo has not been able to topple any of those ranked squads in the past eight years, they have acquitted themselves well in those contests, playing within single digits of their nationally-ranked opponent seven times. This marks the third ranked opponent Valpo has faced in the last 14 days, after taking on #1/1 North Carolina Dec. 20 and traveling to #10/15 Purdue Dec. 28.

ntests oving 3-94 ames	SCORING 1. Josh Mayo - UIC 2. J.R. Blount - Loyola 3. J'Nathan Bullock - CSU 4. Tone Boyle - UWM 5. Kelvin Bright - YSU	PPG 19.3 15.6 15.1 14.6 14.4
s' 36 only less. over-	REBOUNDING 1. Scott VanderMeer - UIC 2. SirLester Martin - YSU 3. J'Nathan Bullock - CSU Matt Howard - Butler	RPG 9.1 7.7 7.2 7.2
	5. Jack Liles - YSU	6.6
riety g the g be- t ten ouble	ASSISTS 1. Cedric Jackson - CSU 2. Spencer Stewart - UIC 3. J.R. Blount - Loyola Rahmon Fletcher - UWGB 5. DeAndre Mays - YSU	APG 5.1 4.8 4.2 4.2 4.1
four sea- their	FIELD GOAL PCT. 1. D'Aundray Brown - CSU 2. Darrin Williams - Loyola 3. Cory Cooperwood - WSU 4. John David Gardner - WSU Gordon Hayward - Butler	FG% .511 .505 .495 .479 .479
p-25 Cru- span. nked elves	 THREE-POINT PCT. Gordon Hayward - Butler James Eayrs - UWM Josh Mayo - UIC Willie Veasley - Butler Troy Cotton - UWGB 	<u>3PT%</u> .453 .432 .432 .419 .409
nked ng on urdue	FREE THROW PCT.1. Mike Schachtner - UWGB2. Josh Mayo - UIC3. Shelvin Mack - Butler4. Vance Cooksey - YSU5. J.R. Blount - Loyola	<u>FT%</u> .934 .872 .857 .808 .807

HORIZON LEAGUE

STATISTICS

HEAD COACH HOMER DREW

Dr. Homer Drew has built a championship legacy at Valpo and developed a program considered by many to be among the best at the NCAA Division I mid-major level. One of the longest-tenured head coaches in the country, the 2008-2009 season marks the sixth season in Drew's second stint at the helm of the Crusader program, and 20th season at Valpo overall. Last season, Drew guided the Crusaders through their transition into the Horizon League and led Valpo back to the postseason for the eighth time in 13 years.

Drew ranks seventh among active Division I head coaches in career victories with 597 wins; a number which places him 36^{+} all-time among coaches with at least 10 years of Division I coaching experience. Just five wins shy of 600 in his coaching career, Drew would become just the 33^{rd} Division I head coach to reach the milestone.

National Audience Awaits Valpo: After appearing on national television seven times during the 2007-08 campaign, Valparaiso will make at least three nationally televised appearances during the 2008-09 season. On Dec. 20, Valpo was featured on ESPNU in a showdown with top-ranked North Carolina. The Crusaders' contest at Purdue last time out was broadcast on the Big Ten Network, while their Jan. 30 league tilt at Butler will be carried on ESPNU.

Tabbed Seventh: The Crusader men's basketball team has been picked to finish seventh in the Horizon League for the 2008-09 season, according to polling of the league's head coaches, sports information directors and media members. Cleveland State has been tabbed the preseason favorite with 40 of the possible 49 first-place votes. Wright State was picked second with UIC third and Green Bay fourth. 2007-08 league champion Butler was selected fifth, while Milwaukee was picked just ahead of the Crusaders in sixth. Loyola, Detroit and Youngstown State rounded out the polling.



CRUSADER GAME NOTES #25/RV Butler at Valparaiso January 3, 2009 - 7:05 p.m.

Men's Basketball Contact: Aaron Leavitt Aaron.Leavitt@valpo.edu 219.464.6953 (phone) * 219.464.5762 (fax) 1009 Union Street * Valparaiso, IN * 46383

www.valpoathletics.com

CRUSADER ALL-TIME LEADERS

	PUINIS							
	NAME	YEARS	POINTS					
1.	Bryce Drew	1994-98	2,142					
2.	Tracy Gipson	1989-93	1,785					
3.	Dan Oppland	2002-06	1,780					
4.	Lubos Barton	1998-02	1,675					
5.	Raitis Grafs	1999-03	1,621					
6.	Bruce Lindner	1967-70	1,539					
7.	Dick Jones	1965-68	1,520					
8.	Harry Bell	1984-88	1,508					
9.	David Redmon	1992-95	1,470					
10.	Jim Ford	1985-89	1,436					
11.	John Wolfenberg	1970-73	1,430					
12.	Jeff Simmons	1978-82	1,395					
13.	Mike Jones	1986-90	1,378					
14.	Milo Stovall	1998-02	1,345					
15.	Chuck Kriston	1960-63	1,287					
16.	Darryl Ashby	1974-78	1,247					
17.	Lance Barker	1991-95	1,196					
18.	Scott Anselm	1985-89	1,195					
19.	Vern Curtis	1964-67	1,190					
20.	Fran Clements	1959-62	1,086					
	Urule Igbavboa	2005-pres.	963					

REBOUNDS

	NAME	YEARS	BOARD				
1.	Chris Ensminger	1992-96	910				
2.	Raitis Grafs	1999-03	841				
3.	Dan Oppland	2002-06	782				
4.	Lubos Barton	1998-02	753				
5.	Joaquim Gomes	2000-04	704				
6.	John Wolfenberg	1970-73	702				
7.	Jeff Simmons	1978-82	681				
8.	Darryl Ashby	1974-78	662				
9.	Harry Bell	1984-88	647				
10.	Jim Ford	1985-89	641				
11.	Ken Rakow	1964-67	622				
12.	Urule Igbavboa	2005-pres.	597				
13.	Wally Schultz	1970-73	584				
14.	Bill Jenkins	1994-98	574				
15.	Zoran Viskovic	1996-99	551				
16.	Joel Oberman	1971-75	546				
	Jon Robisch	1961-64	546				
18.	Jim Stueve	1982-86	545				
19.	Donald Bielke	1951-53	521				
	Max Kipfer	1975-79	521				
	STEALS						

	NAME	YEARS	STEALS
1.	Lubos Barton	1998-02	190
2.	Bryce Drew	1994-98	186
3.	Ali Berdiel	2001-06	176
4.	Scott Anselm	1985-89	174
5.	Milo Stovall	1998-02	165
6.	John McIlvain	1980-84	157
7.	Jamie Sykes	1993-98	150
8.	Raitis Grafs	1999-03	142
9.	Tracy Gipson	1989-93	138
10.	Todd Smith	1985-89	121
	Jake Diebler	2005-pres.	110

Postseason Trips: Valparaiso's trip to the inaugural College Basketball Invitational last season was its first postseason berth since the 2003-2004 campaign and extended an impressive streak. 16 consecutive classes of Crusader basketball players have experienced at least one postseason tournament.

Igbavboa Leads the Way: Preseason Second Team All-Horizon League selection Urule Igbavboa has led the way for the Crusaders in the early stages of the 2008-09 campaign, pacing the team in both scoring (10.9 ppg) and rebounding (5.1 rpg). The senior is just 37 points shy of reaching the 1,000 point milestone for his career and also ranks 12th in program history in rebounding.

Little Hitting the Boards: Sophomore guard Howard Little has made an impact for the Crusaders on the offensive end this year, improving his scoring average from 2.4 ppg last year to 8.5 ppg this season, including a career-high 16 points last time out against North Park. But more impressively, Little has hit the boards for Valpo extremely hard, tying for the team lead with 5.1 rpg. He led Valpo for the second straight game against the Vikings, grabbing six rebounds.

Return of the Masked Man: Playing without his trademark mask in the first ten games of the season, senior guard Jake Diebler continued to play his trademark style of basketball in his final year. But that style resulted in yet another broken nose for Diebler, who suffered the injury against North Carolina on Dec. 20. But the return of the mask has not inhibited Diebler's shooting, as the senior connected on three triples at Purdue on his way to a team-high 13 points. On the season, Diebler leads the Crusaders with 20 steals and a 1.9 assist/ turnover ratio. The senior has had just two games in the last two seasons with a negative assist/turnover ratio.

Next Year's Newcomers: Valparaiso has signed a quintet of players who will join the program for the 2009-2010 season, four of whom are freshmen and one junior college transfer. The five newcomers are:

- **Ryan Broekhoff**, a 6'6" guard from Frankston, Victoria, Australia. Broekhoff was named Australian Junior National Male Player of the Year earlier this year and was the MVP of the U20 Australian national championship.

- Chris Halvorsen, a 6'8" forward out of Henry Sibley [Minn.] H.S. Halvorsen helped lead the Warriors to a state championship appearance last year and was selected to the All-Tournament Team. He also has twice earned All-Conference honors.

- **Matt Kenney**, a 6'3" guard out of Mooresville [Ind.] H.S. Kenney was an honorable mention All-State honoree last year, while also earning All-Indianapolis Metro West First Team accolades and All-Conference honors.

- **Tommy Kurth**, a 6'1" guard out of Penn [Ind.] H.S. Kurth was also an honorable mention All-State honoree last year and has been ranked as the #54 point guard in the Class of 2009 by ESPN.com. He has been among the top-25 scorers in the area the last two years.

- **Brandon Wood**, a 6'3" guard from Kokomo, Ind. Wood is playing this year at Highland [III.] C.C. after playing just six games last year at Southern Illinois. A former Indiana All-Star, he is projected as the top incoming point guard in the Horizon League next year by Rivals.com.

		LEADE	ILO
	ASSI	STS	
	NAME	YEARS	ASTS
1.	Bryce Drew	1994-98	626
2.	John McIlvain	1980-84	582
3.	Ali Berdiel	2001-06	507
4.	Jarryd Loyd	2004-08	405
5.	Todd Smith	1985-89	368
6.	Scott Anselm	1985-89	360
	Lubos Barton	1998-02	360
8.	Jamie Sykes	1993-98	359
9.	Rob Cavanaugh	1990-94	329
10.	Tracy Gipson	1989-93	316
11.	Milo Stovall	1998-02	295
12.	Jared Nuness	1997-02	290
13.	Tim Hostetler	1974-78	284
14.	Greg Tonagel	1998-04	280
15.	Ron Howard	2003-06	247
16.	Mike Jones	1986-90	217
17.	Brandon McPherson	1 2005-pres.	212
18.	Darryl Ashby	1974-78	201
19.	Randy Okrzesik	1980-82	200

CRUSADER

ALL-TIME LEADERS

FIELD GOAL PCT.

1992-95

197

	NAME	YEARS	FG%
1.	Zoran Viskovic	1996-99	59.5%
2.	Ivan Vujic	1998-00	56.3%
3.	Raitis Grafs	1999-03	55.7%
4.	Urule Igbavboa	2005-pres.	54.1%
5.	Chris Ensminger	1992-96	52.3%
6.	Morris Smith*	1979-81	52.2%
7.	Dan Oppland	2002-06	51.7%
8.	Jeff Simmons	1978-82	51.5%
9.	Bill Jenkins	1994-98	50.4%
10.	Anthony Allison	1994-96	50.1%
	Minimum 500 fi	eld goal attem	inte

Minimum 500 field goal attempts

* - Failed to meet min. attempts requirement, but retains position when given minimum

']	HREE-PO	INT P	CT.
	NAME	YEARS	3PT%
1.	Samuel Haanpää	2006-08	44.5%
2.	Bryce Drew	1994-98	43.5%
	Shawn Huff	2004-08	43.5%
4.	Lance Barker	1991-95	42.8%
5.	Seth Colclasure	2002-06	42.6%
6.	Rob Cavanaugh	1990-94	42.3%
7.	Casey Schmidt	1992-94	41.0%
8.	Mike Jones	1986-90	40.9%
9.	Brandon McPherson	2005-pres.	40.6%
10.	Scott Anselm	1985-89	39.1%
	Minimum 150 c	areer attemn	its



January 3, 2009 - 7:05 p.m.

Men's Basketball Contact: Aaron Leavitt Aaron.Leavitt@valpo.edu 219.464.6953 (phone) * 219.464.5762 (fax) 1009 Union Street * Valparaiso, IN * 46383

www.valpoathletics.com

TEAM COMPARISON			GAME-BY-GAME												
	VALPO	BUTLER	OPPONENT		SCORE	,	FG-FGA				FT-FTA		REB	ASST	то
Record	4-9	11-1	MARIAN UCF	11/15 11/18	87-56 69-52	W W	38-68 25-54	.559 .463	6-18 6-17	.333 .353	5-9 13-23	.556 .565	39 48	23 12	17 17
Points Scored	61.5	68.9	vs. San Diego	11/21	73-66	L	22-54	.407	6-24	.250	16-27	.593	30	6	14
Points Allowed	65.8	56.8	vs. Iona vs. La Salle	11/22 11/24	75-55 75-70	L L(ot)	17-59 24-53	.288 .453	5-16 7-20	.313 .350	16-22 15-24	.727 .625	28 34	8 10	12 16
First Half Pts.	26.5	31.9	at CSU *	12/2	66-42	Ĺ	15-48	.313	5-19	.263	7-9	.778	28	8	22
Second Half Pts.		37.1	at YSU * IPFW	12/4 12/10	68-57 63-46	W L	23-51 19-61	.451 .311	6-16 4-21	.375 .190	16-24 4-12	.667 .333	38 31	15 10	20 8
FG%	42.3%	42.3%	at Miami	12/13	62-50	L	20-39	.513	4-13	.308	6-12	.500	22	15	15
Opp. FG%	42.9%	39.1%	vs. #1/1 UNC at UCF	$\frac{12}{20}$	85-63	L	21-46	.457	4-12 9-24	.333	17-27 7-16	.630 .438	27	11 15	25 12
3-pt. %	30.5%	38.2%	at #10/15 Purdu	12/22 1e 12/28	85-60 59-45	L L	22-55 15-45	.400 .333	9-24 4-17	.375 .235	7-16 11-17	.438 .647	28 34	15	12 17
<i>Opp.</i> 3- <i>pt.</i> %	36.2%	30.8%	NORTH PARK	(12/30	78-47	W	33-62	.532	6-19	.316	6-11	.545	31	21	9
Free Throw %	59.7%	72.2%													
Total Rebounds		34.2													
Offensive Rebs.	10.8	11.4													
Reb. Margin	- 2.7	+ 1.8													
Assists	- 2.7 12.6	13.6													
Turnovers	12.0														
		12.3													
TO Forced	16.5	15.8													
Steals	8.4	7.6													
Blocks	1.0	3.1													
Fouls	21.0	17.8													
Home Attendance	2,728	5,072	1												
			1												

2008-09 TEAM MILESTONES

2000-09 I L'ANI M	ILLOIDES	
Most points	87, Marian	Most poin
Fewest points	42, at Cleveland State	Most poin
Most points allowed	85, twice	Highest F
Fewest points allowed	47, North Park	Highest 3-
Highest FG percentage	.559, Marian	Highest fr
Lowest FG percentage	.288, vs. Iona	Most rebo
Highest opponent FG percentage	.633, at UCF	Most assis
Lowest opponent FG percentage	.304, UCF	Most turn
Most three-pointers made	9, at UCF	Most stea
Most three-pointers attempted	24, twice	Most bloc
Most three-point makes allowed	13, at UCF	Most min
Fewest three-point makes allowed	2, vs. San Diego	T7 A 1
Most free throws made	17, vs. North Carolina	VA
Most free throws attempted	27, twice	
Most free throw makes allowed	30, vs. La Salle	
Fewest free throw makes allowed	4, North Park	
Most rebounds	48, UCF	
Most offensive rebounds	15, North Park	
Fewest rebounds	22, at Miami	
Most rebounds allowed	50, vs. San Diego	
Fewest rebounds allowed	23, North Park	
Most assists	23, Marian	
Fewest assists	6, vs. San Diego	
Most turnovers	25, vs. North Carolina	
Fewest turnovers	8, IPFW	
Most turnovers forced	26, North Park	
Fewest opponent turnovers	9, at Purdue	
Most fouls	30, twice	
Fewest fouls	13, North Park	


U 14

2008-09 INDIVIDUAL MILESTONES

Most points, game	27, Igbavboa, at Youngstown St.
Most points, half	17, Rogers, Marian
Highest FG percentage	.833, Witt, at UCF
Highest 3-pt. percentage	.833, Haskins, vs. La Salle
Highest free throw percentage	1.000, four times
Most rebounds	14, twice
Most assists	8, Buggs, at UCF
Most turnovers	6, three times
Most steals	3, ten times
Most blocks	2, Haskins, at Cleveland St.
Most minutes played	38, twice

LPO'S RECORD WHEN...

Shooting better than opp.	4-2
Shooting worse than opp.	0-7
Leading at halftime	3-0
Trailing at halftime	1-9
Outrebounding opp.	4-2
Outrebounded by opp.	0-7
Scoring 75+ points	2-0
Scoring 70-74 points	0-1
Scoring 60-69 points	2-3
Scoring less than 60	0-5
Committing more TOs	1-4
Committing fewer TOs	3-5
Game decided by 5 or less pts.	0-1
Game decided by 6-10 pts.	0-1
Game decided by 11-15 pts.	1-2
Game decided by 15+ pts.	3-5
Making more threes than opp	.1-2



CRUSADER GAME NOTES

#25/RV Butler at Valparaiso

January 3, 2009 - 7:05 p.m. Men's Basketball Contact: Aaron Leavitt

Aaron.Leavitt@valpo.edu 219.464.6953 (phone) * 219.464.5762 (fax) 1009 Union Street * Valparaiso, IN * 46383



#00 URULE IGBAVBOA

Forward * Senior * 6'8" Oakdale, Minn./ Tartan

- Leads team in scoring (10.9 ppg) and tied for team lead in rebounding (5.1 rpg)

- Led Crusaders in scoring for fourth time this year Dec. 28, dropping in 13 points at #10/15 Purdue - Tied for team-high scoring honors against topranked UNC Dec. 20, scoring 16 points while also dishing out a team-best four assists

- Tallied a career-best 27 points at Youngstown State Dec. 4, connecting on a career-high nine field goals - Posted 14th career double-double Nov. 18 against UCF at the ARC

- Scored 15 points against the Knights while also grabbing a season-best 14 rebounds, just one off his career high

- Preseason Second Team All-Horizon League selection



#1 MICHAEL ROGERS

Guard * Sophomore * 6'5" Kingston, Jamaica/ Redemption [N.Y.] Christian

- Ranks second among Crusaders in scoring (9.7 ppg) and third in rebounding (4.3 rpg)

- Has scored at least eight points in 11 of 13 games this season

- Matched Igbavboa with 16 points against topranked UNC Dec. 20, connecting on six of eight shot attempts

- Put up ten points on 5-of-8 shooting Dec. 13 at Miami

- Tallied second career double-double vs. UCF on Nov. 18, scoring ten points and pulling down 11 rebounds

- Set new career high with 24 points in season opener Nov. 15 against Marian, hitting 11 of his 14 attempts from the floor


					<i>www.</i>	valpoathle	etics.co	om						
Opponent	Date	GS	Min	FG-FGA	3FG-FGA	FT-FTA	O-D	REB	PF	Α	то	Blk	Stl	Pts
MARIAN	11/15	*	2	0-2	0-0	0-0	0-0	0	0	0	0	0	0	0
UCF	11/18	*	29	5-12	0-2	5-7	2-12	14	3	0	1	0	0	15
vs. San Diego	11/21	*	31	2-5	0-1	9-12	1-4	5	2	2	1	1	0	13
vs. Iona	11/22	*	19	2-4	0-0	0-0	1-0	1	4	1	4	0	1	4
vs. La Salle	11/24	*	27	4-7	0-2	1-2	1-8	9	5	0	3	0	0	9
at Cleveland St.	12/2	*	23	2-6	0-2	4-5	2-2	4	1	1	2	1	0	8
at Youngstown S	St.12/4	*	35	9-15	0-1	9-11	3-6	9	1	2	1	0	1	27
IPFW	12/10	*	27	2-10	0-0	1-2	2-3	5	2	0	0	0	0	5
at Miami	12/13	*	35	4-8	0-0	1-5	0-6	6	1	3	2	1	1	9
vs. #1/1 UNC	12/20	*	32	5-9	0-0	6-10	1-3	4	4	4	6	0	1	16
at UCF	12/22	*	23	3-7	0-1	2-3	1-1	2	1	1	2	1	1	8
at #10/15 Purdu	e12/28	*	33	3-8	0-1	7-8	1-3	4	4	3	4	0	0	13
North Park	12/30	*	21	6-11	0-1	3-5	2-1	3	2	3	2	0	2	15

S				CAI	REE	R H	IGH	IS						
Points	27, at	Your	igsto	wn St. (12	2/4/08)	Points		27,	at Yo	oung	stow	n St. ((12/4	4/08)
Rebounds		14, U	ČF (11/18/0)8)	Rebou	nds		15, t	wice	e (M.	R. 2/	7/0	8)
Assists	4, vs.]	Nortl	n Car	olina (12	(20/08)	Assists	5	10, at Chicago St. (2/5/07)						
Steals	2, N	North	ı Par	k (12)/30	0/08)	Steals	teals 3, Ball State (12/1/07)) Ó
Blocks				M.R. 12/		Blocks								<i>'</i>
FG Made				vn St. (12	FG Ma	ıde	9, 8				n Śt. (
3Pt Made			0	one	, , ,	3Pt Ma	ıde			<u> </u>		ı (3/2		
FT Made	9,	twic	e (M.	.R. 12/4	/08)	FT Ma	de					y (3/		/
Opponent	Date	GS	Min	FG-FGA	3FG-FGA	FT-FTA	O-D	REB	PF	Α	то	Blk	Stl	Pts
MARIAN	11/15	*	24	11-14	1-3	0-0	1-3	4	1	3	2	0	2	23
UCF	11/18	*	32	4-13	2-4	0-0	5-6	11	4	0	4	0	1	10
vs. San Diego	11/21	*	33	3-8	1-5	1-2	0-4	4	1	0	0	0	1	8
vs. Iona	11/22	*	23	1-8	1-5	0-0	0-0	0	0	0	1	0	1	3
vs. La Salle	11/24	*	32	3-6	0-1	2-4	3-5	8	4	1	0	0	1	8
at Cleveland St.	12/2	*	28	3-7	1-4	2-2	2-0	2	4	0	2	0	1	9
at Youngstown S	St.12/4	*	33	3-4	0-0	2-2	2-5	7	4	3	2	0	0	8
IPFW	12/10	*	26	4-11	0-3	0-0	2-0	2	0	1	1	0	2	8
at Miami	12/13	*	33	5-8	0-3	0-0	1-0	1	2	3	1	0	0	10
vs. #1/1 UNC	12/20	*	31	6-8	2-4	2-2	2-1	3	4	0	3	1	2	16
at UCF	12/22	*	27	3-9	2-4	0-2	1-4	5	4	1	2	0	0	8
at #10/15 Purdu		*	32	3-10	0-3	0-0	0-4	4	3	1	2	0	1	6
North Park	12/30	*	23	4-7	1-2	0-0	4-1	5	0	2	0	0	3	9

	SEASON HIGHS		CAREER HIGHS
Points	23, Marian (11/15/08)	Points	23, Marian (11/15/08)
Rebounds	11, UCF (11/18/08)	Rebounds	12, Wright St. (3/1/08)
Assists	3, three times (M.R. 12/13/08)	Assists	3, four times (M.R. 12/13)
Steals	3, North Park (12/30/08)	Steals	3, North Park (12/30/08
Blocks	1, vs. North Carolina (12/20/08)	Blocks	2, Wright St. (3/1/08)
FG Made	11, Marian (11/15/08)	FG Made	11, Marian (11/15/08)
3Pt Made	2, three times (M.R. 12/22/08)	3Pt Made	5, Wright St. (3/1/08)
FT Made	2, four times (M.R. 12/20/08)	FT Made	3, Miami (2/23/08)

/08)

8)



January 3, 2009 - 7:05 p.m.

Men's Basketball Contact: Aaron Leavitt Aaron.Leavitt@valpo.edu 219.464.6953 (phone) * 219.464.5762 (fax) 1009 Union Street * Valparaiso, IN * 46383

Calle Calle

#2 BENJAMIN FUMEY

Forward * Sophomore * 6'8" Bremen, Germany/ Freie Hansestadt

- Posted six points and five rebounds, including three on the offensive end, Dec. 22 at UCF

- Made first career start Dec. 13 at Miami, scoring six points and pulling down four rebounds

- Stood out in overtime loss against La Salle on Nov. 24, pouring in a career-best 17 points off the bench on 7-of-11 shooting

- Also matched his career high with seven rebounds against the Explorers

- Chipped in eight points and seven rebounds in

first career game Nov. 15 versus Marian - Did not see any action last season in his first year

on campus



#3 DE'ANDRE HASKINS

Guard * Freshman * 6'4" Long Beach, Calif./ La Lumiere [Ind.] School

- Started first three career games as a true freshman

- Set new career high with seven rebounds in 27 minutes off the bench Dec. 2 at Cleveland State - Knocked down five 3-pointers on his way to career-best 20 points Nov. 24 against La Salle

- Scored 19 points, including a perfect 5-of-5 from the charity stripe, Nov. 22 versus Iona

- Also pulled down six rebounds against the Gaels - Put up ten points, five rebounds and four assists in first collegiate game Nov. 15 against Marian

				1009 (שמונטת אונים געשעיני	valpoathle			4030	5				
Opponent	Date	GS	Min	FG-FGA	3FG-FGA	FT-FTA	O-D	REB	PF	Α	то	Blk	Stl	Pts
MARIAN	11/15		26	4-8	0-2	0-2	3-4	7	4	0	4	0	3	8
UCF	11/18		14	4-5	1-1	0-0	0-0	0	2	0	1	0	0	9
vs. San Diego	11/21		15	3-5	0-2	1-2	1-1	2	2	1	3	0	2	7
vs. Iona	11/22		15	2-4	0-0	0-0	0-3	3	1	0	0	0	1	4
vs. La Salle	11/24		29	7-11	0-1	3-4	3-4	7	3	0	2	0	0	17
at Cleveland St.	12/2		27	0-6	0-0	0-0	2-4	6	4	0	3	0	1	0
at Youngstown S	St.12/4		8	0-1	0-0	1-2	0-0	0	1	0	1	0	0	1
IPFW	12/10		11	1-1	0-0	0-2	1-2	3	1	0	1	0	0	2
at Miami	12/13	*	23	3-6	0-0	0-0	2-2	4	4	1	3	0	1	6
vs. #1/1 UNC	12/20		8	0-1	0-0	0-0	1-0	1	0	1	1	0	0	0
at UCF	12/22		17	2-6	0-0	2-4	3-2	5	0	0	0	0	1	6
at #10/15 Purdu	e12/28		5	0-1	0-0	0-0	0-0	0	2	0	0	0	0	0
North Park	12/30		18	2-4	0-0	0-0	1-3	4	1	2	1	0	0	4

S				CA	REE	R H	IIGH	[S							
Points	י 17,	vs. L	a Sal	le (11/2	4/08)	Points		1	7, vs	. La	Salle	e (11/	'24/	08)	
Rebounds	7, t	wice	e (M.I	R. 11/24	/08)	Rebou	nds	7, twice (M.R. 11/24/08)							
Assists	2, N	Jort	h Parl	k (12/30)/08)	Assists	5	2, North Park (12/30/08)							
Steals	3	, Ma	rian ((11/15/	08)	Steals 3, Marian (11/15/08))	
Blocks			Nc	ne	Blocks None										
FG Made	7, v	s. La	a Sall	e (11/24	FG Ma	ıde		7, vs.	La	Salle	(11/	24/()8)		
3Pt Made		1, U	CF (1	1/18/08	3)	3Pt Ma	ıde		1,	UC	F (11	/18/	08)		
FT Made	3, v	s. L	a Sall	e (11/24	ý 08)	FT Ma	de	,	3, vs.	La	SaÌle	(11/	24/()8)	
Opponent	Date	GS	Min	FG-FGA	3FG-FGA	FT-FTA	O-D	REB	PF	Α	то	Blk	Stl	Pts	
MARIAN	11/15	*	22	3-6	2-5	2-2	1-4	5	3	4	2	1	2	10	
UCF	11/18	*	20	2-5	0-3	1-3	1-3	4	4	2	2	0	0	5	
vs. San Diego	11/21	*	19	0-6	0-3	1-2	0-4	4	4	1	1	0	0	1	
vs. Iona	11/22		23	6-14	2-4	5-5	1-5	6	5	1	1	0	0	19	
vs. La Salle	11/24		34	6-9	5-6	3-6	0-3	3	1	2	5	1	1	20	
at Cleveland St.	12/2		27	0-5	0-3	0-0	1-6	7	2	0	6	2	1	0	
at Youngstown S	St.12/4		15	2-7	1-5	0-0	0-4	4	1	0	3	0	0	5	
IPFW	12/10		17	2-6	1-5	0-0	0-3	3	1	1	4	0	0	5	
at Miami	12/13		11	2-4	2-3	0-0	0-0	0	2	1	0	0	1	6	
vs. #1/1 UNC	12/20		16	1-3	0-1	2-2	1-1	2	4	1	3	0	0	4	
at UCF	12/22		16	1-7	0-3	2-4	1-1	2	3	1	0	0	0	4	
at #10/15 Purdu	ie12/28		17	1-4	1-2	0-0	1-0	1	2	1	1	0	1	3	

SEASON HIGHS

R

A

S

B

F 3]

F

oints	20, vs. La Salle (11/24/08)	Points	20, vs. La S
			20, vs. La c
Rebounds	7, at Cleveland St. (12/2/08)	Rebounds	7, at Clevela
Assists	4, Marian (11/15/08)	Assists	4, Maria
iteals	2, Marian (11/15/08)	Steals	2, Maria
locks	2, at Cleveland St. (12/2/08)	Blocks	2, at Clevela
G Made	6, twice (M.R. 11/24/08)	FG Made	6, twice (N
Pt Made	5, vs. La Salle (11/24/08)	3Pt Made	5, vs. La S
T Made	5, vs. Iona (11/22/08)	FT Made	5, vs. Ior

CAREER HIGHS

Salle (11/24/08)

and St. (12/2/08)


and St. (12/2/08)

M.R. 11/24/08) Salle (11/24/08)

na (11/22/08)

an (11/15/08)

an (11/15/08)



January 3, 2009 - 7:05 p.m. Men's Basketball Contact: Aaron Leavitt

Aaron.Leavitt@valpo.edu 219.464.6953 (phone) * 219.464.5762 (fax) 1009 Union Street * Valparaiso, IN * 46383



#5 CAMERON WI'I''I'

Forward * Freshman * 6'9" Launceston, Tasmania, Australia/Launceston

- Has seen action in all 13 games as a true freshman, including at least ten minutes seven times

- Leads team in field goal percentage (.578)


- Connected on 4-of-5 shots last time out on his way to ten points against North Park

- Hit five of his six shots from the floor Dec. 22 at UCF to finish with ten points

- Also pulled down career-best four caroms in Orlando

- Put up seven points in 15 minutes of action Nov. 22 against Iona

- Kicked off career by knocking down 8-of-11 shots from the field for 16 points in 21 minutes of playing time Nov. 15 versus Marian



#10 BRANDON **MCPHERSON**

Guard * Senior * 6'2" Indianapolis, Ind./ Lawrence North

- Made his season debut Dec. 20 against top-ranked UNC, playing eight minutes

- Led Crusaders in scoring Dec. 22 at UCF, hitting three triples on his way to 12 points

- Missed the first nine games of the 2008-09 campaign while recovering from offseason surgery


- One of five Crusaders to average in double figures last year, scoring 10.1 ppg

- Ranks ninth in Valpo history in career 3-point percentage (.406) and 17th in career assists (212)

						<i>www.</i> t	valpoathle	tics.co	om						
	Opponent	Date	GS	Min	FG-FGA	3FG-FGA	FT-FTA	O-D	REB	PF	Α	то	Blk	Stl	Pts
	MARIAN	11/15		21	8-11	0-1	0-0	0-3	3	2	0	1	0	0	16
	UCF	11/18		5	0-2	0-1	0-1	0-1	1	0	0	0	0	0	0
	vs. San Diego	11/21		3	1-1	1-1	0-0	0-0	0	1	0	1	0	0	3
	vs. Iona	11/22		15	3-5	0-0	1-2	1-0	1	0	1	0	1	0	7
	vs. La Salle	11/24		4	0-1	0-0	0-0	0-0	0	1	0	0	0	0	0
	at Cleveland St.	12/2		12	1-2	1-2	0-0	0-0	0	1	1	0	0	0	3
	at Youngstown S	t.12/4		4	0-1	0-0	0-0	0-0	0	0	0	0	0	0	0
	IPFW	12/10		9	1-3	0-1	0-0	1-1	2	3	0	0	1	0	2
	at Miami	12/13		11	2-2	0-0	1-1	0-0	0	2	0	2	0	0	5
'	vs. #1/1 UNC	12/20		17	1-6	0-2	3-3	2-1	3	2	1	3	0	0	5
	at UCF	12/22		16	5-6	0-0	0-1	1-3	4	2	0	2	0	0	10
	at #10/15 Purdue	e12/28		8	0-0	0-0	0-0	0-1	1	2	0	1	0	0	0
	North Park	12/30		11	4-5	0-0	2-2	1-0	1	2	0	2	1	1	10

	SEAS	ON I	HGI	IS		CAREER HIGHS								
Points	1ϵ	6, Ma	rian	(11/15	/08)	Points			16,	Mar	ian (11/1	5/08	5)
Rebounds	4	, at L	JCF (12/22/	(08)	Rebou	ınds		4, a	at U(CF (1	2/22	(08))
Assists	1, thr	ee tin	nes (Ì	M.R. 12	/20/08)	Assist	s	1,	three	tim	es (M	I.R. 1	2/20	/08)
Steals	1, N	Jorth	ı Parl	k (12/3	0/08)	Steals			1, Nc	orth	Park	(12/	30/()8)
Blocks	1, thr	ee tin	nes (1	M.R. 12	/30/08)	Blocks 1, three times (M.R. 12/30/08)								
FG Made	8	, Mai	rian (11/15	(08)	FG Ma	ade		8, 1	Mari	an (1	1/15	5/08))
3Pt Made	1,	twice	e (M.	R. 12/2	2/08)	3Pt M	ade		1, tv	vice	(M.R	. 12/	2/0	8)
FT Made					2/20/08)	FT Ma	ıde	3,	vs. N					'
Opponent	Date	GS	Min	FG-FGA	3FG-FGA	FT-FTA	O-D	REB	PF	Α	то	Blk	Stl	Pts
MARIAN	11/15					Vot Play -								
UCF	11/18					Not Play -								
vs. San Diego	11/21					Not Play -								
vs. Iona	11/22					Not Play -								
vs. La Salle	11/24					Not Play -								
at Cleveland St.						Not Play -								
at Youngstown						Not Play -								
IPFW	12/10					Not Play -								
at Miami	12/13		~			Not Play -								
vs. #1/1 UNC	12/20		8	1-2	0-1	0-0	0-1	1	0	1	3	0	1	2
at UCF	12/22	*	16	4-7	3-5	1-2	0-1	1	0	1	0	0	0	12
at #10/15 Purdu			10	4.0		Not Play -				~	0	~	~	0
North Park	12/30		10	1-3	0-1	0-0	0-0	0	1	2	0	0	0	2

	SEASON HIGHS		CAREER HIGHS
Points	12, at UCF (12/22/08)	Points	24, twice (M.R. 12/23/06)
Rebounds	1, twice (M.R. 12/22/08)	Rebounds	6, twice (M.R. 2/1/07)
Assists	2, North Park (12/30/08)	Assists	9, Marquette (11/27/06)
Steals	1, vs. North Carolina (12/20/08)	Steals	3, twice (M.R. 12/22/07)
Blocks	None	Blocks	1, ten times (M.R. 3/8/08)
FG Made	4, at UCF (12/22/08)	FG Made	8, at Evansville (12/5/06)
3Pt Made	3, at UCF (12/22/08)	3Pt Made	5, twice (M.R. 2/7/08)
FT Made	1, at UCF (12/22/08)	FT Made	8, twice (M.R. 12/23/06)



CRUSADER GAME NOTES

#25/RV Butler at Valparaiso

January 3, 2009 - 7:05 p.m.

Men's Basketball Contact: Aaron Leavitt Aaron.Leavitt@valpo.edu 219.464.6953 (phone) * 219.464.5762 (fax) 1009 Union Street * Valparaiso, IN * 46383 www.valpoatbletics.com



#11 NICK SHELTON

Guard * Freshman * 5'11" Frankenmuth, Mich./ Frankenmuth

- Walk-on has seen action in six games this year for the Crusaders

- Scored first career point on a free throw last time out against North Park

- Grabbed a rebound against top-ranked UNC Dec. 20

- Recorded first career steal Dec. 10 against IPFW

- Picked up first career rebound Nov. 22 versus Iona



#12 ANDREW FERRY

Guard * Freshman * 6'2" Milwaukee, Wis./ Milwaukee Lutheran

- Walk-on has taken to the court nine times this year for Valpo

- Saw career-best ten minutes of playing time last time out against North Park, grabbing one rebound - Pulled down defensive rebound in two minutes of action Dec. 22 at UCF

- Corraled first career rebound Dec. 20 against topranked UNC, also registering a steal and hitting a free throw

- Scored first career basket in first game, Nov. 15 against Marian, in eight minutes of action while also handing out an assist


- Connected on free throw Nov. 22 versus lona

- Registered first career steal Dec. 10 against IPFW

					<i>www.</i>	vaipoatni	etics.co)m						
Opponent	Date	GS	Min	FG-FGA	3FG-FGA	FT-FTA	O-D	REB	PF	Α	то	Blk	Stl	Pts
MARIAN	11/15		6	0-1	0-0	0-0	0-0	0	0	0	1	0	0	0
UCF	11/18				Did N	lot Play -	Coach	n's Dec	ision					
vs. San Diego	11/21				Did N	lot Play -	Coach	n's Dec	ision					
vs. Iona	11/22		2	0-0	0-0	0-0	0-1	1	0	0	0	0	0	0
vs. La Salle	11/24				Did N	lot Play -	Coach	n's Dec	ision					
at Cleveland St.	12/2				Did N	lot Play -	Coach	n's Dec	ision					
at Youngstown S	St.12/4				Did N	lot Play -	Coach	n's Dec	ision					
IPFW	12/10		2	0-0	0-0	0-0	0-0	0	0	0	0	0	1	0
at Miami	12/13				Did N	lot Play -	Coach	n's Dec	ision					
vs. #1/1 UNC	12/20		2	0-0	0-0	0-0	0-1	1	0	0	0	0	0	0
at UCF	12/22		1	0-1	0-0	0-0	0-0	0	0	0	0	0	0	0
at #10/15 Purdue	e12/28				Did N	lot Play -	Coach	n's Dec	ision					
North Park	12/30		4	0-1	0-1	1-2	0-0	0	0	0	0	0	1	1

S	SEAS	ON H	IIG	HS				CA	REE	RН	IIGH	IS		
Points	1, N	North	Par	k (12/30	0/08)	Points			l, Nc	rth	Park	(12/	30/0)8)
Rebounds	1, 1	twice	(M.)	R. 12/20	/08)	Rebou	inds		1, tw	ice	(M.R.	. 12/2	20/0	8)
Assists			No	one		Assist	s				Nor	ne		·
Steals	1, t	wice	(M.1	R. 12/30	/08)	Steals			1, tw	ice (M.R.	. 12/3	30/0	8)
Blocks			No	one		Blocks	6				Nor	ne		,
FG Made			No	one		FG Ma	ade				Nor	ne		
3Pt Made			No	one		3Pt Ma	ade				Nor	ne		
FT Made	1, N	North	Par	k (12/30	0/08)	FT Ma	de	۔ -	l, Nc	rth	Park	(12/	30/(08)
Opponent	Date	GS	Min	FG-FGA	3FG-FGA	FT-FTA	O-D	REB	PF	Α	то	Blk	Stl	Pts
MARIAN	11/15		8	1-2	0-0	0-0	0-0	0	0	1	0	0	0	2
UCF	11/18					Vot Play -		n's Dec	cision					
vs. San Diego	11/21		0+	0-0	0-0	0-0	0-0	0	0	0	0	0	0	0
vs. Iona	11/22		2	0-0	0-0	1-2	0-0	0	0	0	0	0	0	1
vs. La Salle	11/24				Did N	Vot Play -	Coach	n's Dec	cision					
at Cleveland St.	12/2		3	0-1	0-0	0-0	0-0	0	0	1	1	0	0	0
at Youngstown S	St.12/4		0+	0-0	0-0	0-0	0-0	0	0	0	0	0	0	0
IPFW	12/10		4	0-0	0-0	0-0	0-0	0	0	0	0	0	1	0
at Miami	12/13				Did N	Not Play -	Coach	i's Dec	cision					
vs. #1/1 UNC	12/20		2	0-2	0-1	1-2	1-0	1	1	0	0	0	1	1
at UCF	12/22		2	0-0	0-0	0-0	0-1	1	0	0	1	0	0	0
at #10/15 Purdu	e12/28				Did N	Not Play -	Coach	n's Dec	cision					
North Park	12/30		10	0-1	0-1	0-0	0-1	1	0	0	0	0	0	0

SEASON HIGHS		CAREER HIGHS
2, Marian (11/15/08)	Points	2, Marian (11/15/08)
1, three times (M.R. 12/30/08)	Rebounds	1, three times (M.R. 12/30/08
1, twice (M.R. 12/2/08)	Assists	1, twice (M.R. 12/2/08)
1, twice (M.R. 12/20/08)	Steals	1, twice (M.R. 12/20/08)
None	Blocks	None
1, Marian (11/15/08)	FG Made	1, Marian (11/15/08)
None	3Pt Made	None
1, twice (M.R. 12/20/08)	FT Made	1, twice (M.R. 12/20/08)
	2, Marian (11/15/08) 1, three times (M.R. 12/30/08) 1, twice (M.R. 12/2/08) 1, twice (M.R. 12/20/08) None 1, Marian (11/15/08) None	2, Marian (11/15/08) Points 1, three times (M.R. 12/30/08) Rebounds 1, twice (M.R. 12/20/08) Assists 1, twice (M.R. 12/20/08) Steals None Blocks 1, Marian (11/15/08) FG Made None 3Pt Made



#14 HOWARD LITTLE

O M U

VS VS

VS at

at IF at vs

at

North Park

at #10/15 Purdue12/28

12/30

Guard * Sophomore * 6'3" Chicago, Ill./ Stoneridge [Calif.] School

- Third on team in scoring (8.5 ppg); tied for team lead in rebounding (5.1 rpg)

- Paced Crusaders with career-high 16 points last time out against North Park; also led Valpo for second straight game in rebounding with six caroms - Saw career-high 37 minutes of action Dec. 28 at #10/15 Purdue, pulling down team-best ten rebounds

- Led Crusaders with 11 points Dec. 10 versus IPFW - Set then-career high with 14 points on 6-of-11 shooting Dec. 2 at Cleveland State

- More than doubled previous career best for rebounds in first start of season Nov. 22 against lona, ripping down 14 caroms

- Eight of Little's rebounds against the Gaels came on the offensive end



#15 ERIK BUGGS

Guard * Freshman * 6'0" Memphis, Tenn./ Mitchell

- True freshman started first eight games of career - Scored in double figures in each of his first three career games, the first Valpo freshman to do so since Bryce Drew in 1994-95

- Leads team with 38 assists on the season

- Put up ten points on 4-of-5 shooting last time out against North Park

- Dished out career-best eight assists at UCF Dec. 22

- Scored career-high 16 points on 6-of-10 shooting, including three triples, Nov. 21 versus San Diego while also grabbing season-best five rebounds - Poured in 11 points while handing out four assists and tallying three steals in win over UCF Nov. 18 - Debuted with 13 points and four assists against Marian Nov. 15

				1009 0	Union Stre	1			4638	3				
					พพพ.ส	valpoathle	etics.co	m						
Opponent	Date	GS	Min	FG-FGA	3FG-FGA	FT-FTA	O-D	REB	PF	Α	то	Blk	Stl	Pts
MARIAN	11/15		24	3-4	0-0	2-2	2-3	5	1	4	1	0	3	8
JCF	11/18		27	3-4	0-0	3-4	3-4	7	3	1	2	0	0	9
/s. San Diego	11/21		20	3-8	1-3	0-2	1-1	2	5	0	0	0	1	7
/s. Iona	11/22	*	33	1-12	1-3	3-6	8-6	14	3	1	1	0	2	6
/s. La Salle	11/24	*	35	2-4	1-1	4-6	0-2	2	4	0	1	0	1	9
at Cleveland St.	12/2	*	25	6-11	2-4	0-0	0-2	2	0	0	3	0	3	14
at Youngstown S	st.12/4	*	23	1-2	1-1	0-0	3-3	6	4	3	2	0	0	3
PFW	12/10	*	24	4-6	1-3	2-4	1-1	2	4	1	1	0	1	11
at Miami	12/13	*	32	1-4	0-2	2-4	1-2	3	1	4	4	0	1	4
/s. #1/1 UNC	12/20	*	28	4-9	1-2	0-2	2-2	4	1	0	2	0	1	9
at UCF	12/22	*	21	2-5	2-4	0-0	1-2	3	3	1	2	0	0	6

2-3

0-2

2-8 10

2-4 6 0 3 0 0 3 16

3 0 2 8

0-3

2-5

3-10

7-14

37

27

CRUSADER GAME NOTES #25/RV Butler at Valparaiso January 3, 2009 - 7:05 p.m. Men's Basketball Contact: Aaron Leavitt Aaron.Leavitt@valpo.edu 219.464.6953 (phone) * 219.464.5762 (fax)

	SEAS(ON I	HIG	HS				CAL	REE	RН	IGH	IS					
Points	16, l	Nort	h Par	k (12/3	0/08)	Points		1	6, N	orth	Park	(12 _/	/30/	08)			
Rebounds	14	, vs.	Iona	(11/22)	/08)	Rebou	nds		14,	vs. Io	ona (11/2	2/08	3)			
Assists	4, t	wice	e (M.I	R. 12/13	(08)	Assists	5		4, tw	vice (M.R.	. 12/	13/0)8)			
Steals	3, thr	ee tiı	nes (1	M.R. 12/	30/08)	Steals		3, †	three	e tim	es (M	I.R. 1	2/30)/08)			
Blocks			Nc		. ,	Blocks			1, tv	vice	(M.R	R. 2/2	3/0	8)			
FG Made	7, N	Jortl	h Parl	k (12/30)/08)	FG Ma	ıde	2	7, No	orth 1	Park	(12/	30/()8)			
3Pt Made	2, thr	ee tiı	mes (l	M.R. 12/	30/08)	3Pt Ma	ıde	2,	2, four times (M.R. 12/30/08)								
FT Made	4, v	rs. La	a SalÌ	e (11/24	4/08)	FT Ma	de		4, tw	vice (M.R.	. 11/1	24/0)8)			
Opponent	Date	GS	Min	FG-FGA	3FG-FGA	FT-FTA	O-D	REB	PF	Α	то	Blk	Stl	Pts			
MARIAN	11/15	*	23	6-10	1-2	0-0	1-2	3	0	4	4	0	2	13			
UCF	11/18	*	28	3-7	1-2	4-8	0-2	2	5	4	5	0	3	11			
vs. San Diego	11/21	*	29	6-10	3-4	1-2	1-4	5	5	0	6	0	1	16			
vs. Iona	11/22	*	24	1-5	0-0	0-1	0-0	0	4	2	4	0	0	2			
vs. La Salle	11/24	*	20	1-5	0-3	0-0	0-2	2	4	3	2	1	1	2			
at Cleveland St.	. 12/2	*	27	1-4	0-1	1-2	1-1	2	2	2	3	0	1	3			
at Youngstown		*	34	2-9	0-1	1-4	3-1	4	3	2	4	0	2	5			
IPFW	12/10	*	28	2-7	0-0	0-2	2-2	4	3	3	1	0	0	4			
at Miami	12/13		15	0-1	0-0	0-0	1-1	2	1	2	2	0	0	0			
vs. #1/1 UNC	12/20	*	29	2-4	1-1	3-6	0-2	2	5	2	3	0	1	8			
at UCF	12/22		27	0-0	0-0	0-0	1-2	3	4	8	2	0	2	0			
at #10/15 Purdu		*	29	1-3	0-0	0-4	0-4	4	4	1	4	0	1	2			
North Park	12/30	*	22	4-5	2-2	0-0	0-1	1	1	5	2	0	1	10			


SEASON HIGHS CAREER HIGHS 16, vs. San Diego (11/21/08) **Points Points** 5, vs. San Diego (11/21/08) Rebounds Rebounds Assists 8, at UCF (12/22/08) Assists Steals 3, UCF (11/18/08) Steals Blocks 1, vs. La Salle (11/24/08) Blocks FG Made

3Pt Made

FT Made

FG Made 6, twice (M.R. 11/21/08) 3Pt Made 3, vs. San Diego (11/21/08) FT Made 4, UCF (11/18/08)

16, vs. San Diego (11/21/08)
5, vs. San Diego (11/21/08)
8, at UCF (12/22/08)
3, UCF (11/18/08)
1, vs. La Salle (11/24/08)
6, twice (M.R. 11/21/08)
3, vs. San Diego (11/21/08)
4, UCF (11/18/08)



CRUSADER GAME NOTES

#25/RV Butler at Valparaiso

January 3, 2009 - 7:05 p.m.

Men's Basketball Contact: Aaron Leavitt Aaron.Leavitt@valpo.edu 219.464.6953 (phone) * 219.464.5762 (fax) 1009 Union Street * Valparaiso, IN * 46383 www.valpoatbletics.com

#22 LOGAN JONES

Guard * Freshman * 6'2" Madison, Ind./ Madison

- Saw action in first nine games of the season as a true freshman

- Scored four points while grabbing three rebounds and handing out two assists last time out against North Park

- Filled up stat sheet at Youngstown State Dec. 4, scoring four points while tallying three rebounds, three assists and three steals

- Posted career-best eight points while also regis-

tering three steals against San Diego Nov. 21 - Pulled down game-high eight rebounds in debut



versus Marian Nov. 15

#33 JAKE DIEBLER

Guard * Senior * 6'3" Upper Sandusky, Ohio/ Upper Sandusky

- Leads Crusaders in steals (20), free throw percentage (.875) and minutes (32.5 mpg)

- Has had just two games with a negative assist/ turnover ratio in the last two seasons

- Put up 13 points Dec. 28 at #10/15 Purdue, connecting on three triples

- Played 27 minutes Dec. 20 against top-ranked UNC despite breaking nose just four minutes into the game

- Tied for team-high scoring honors Dec. 13 at Miami, recording ten points

- Finished just one point off career high Dec. 4 at Youngstown State, connecting on four 3-pointers on his way to 15 points

- Handed out season-high five assists in victory over UCF Nov. 18

					www.	valpoathle	etics.co	om						
Opponent	Date	GS	Min	FG-FGA	3FG-FGA	FT-FTA	O-D	REB	PF	Α	то	Blk	Stl	Pts
MARIAN	11/15		18	0-5	0-1	1-3	1-7	8	3	4	2	0	2	1
UCF	11/18		9	1-2	0-1	0-0	0-1	1	0	0	0	0	0	2
vs. San Diego	11/21		14	3-5	0-1	2-4	0-0	0	5	1	1	0	3	8
vs. Iona	11/22		13	1-5	1-2	2-2	0-0	0	2	1	0	0	2	5
vs. La Salle	11/24		11	0-3	0-0	0-0	0-0	0	3	2	1	0	1	0
at Cleveland St.	12/2		8	0-1	0-0	0-0	0-0	0	0	2	1	0	0	0
at Youngstown S	st.12/4		12	2-3	0-1	0-0	0-3	3	2	3	3	0	3	4
IPFW	12/10		16	0-7	0-1	1-2	0-0	0	0	1	0	0	0	1
at Miami	12/13		2	0-0	0-0	0-0	0-0	0	1	0	0	0	0	0
vs. #1/1 UNC	12/20				Did N	Not Play -	Suspe	ension						
at UCF	12/22				Did N	Not Play -	Suspe	ension						
at #10/15 Purdue	e12/28		1	0-0	0-0	0-0	0-0	0	1	0	2	0	0	0
North Park	12/30		7	2-2	0-0	0-0	1-2	3	2	2	1	0	0	4

S	SEAS	ON I	HIG	HS				CA	REE	RΗ	IGH	IS								
Points				go (11/2	21/08)	Points				$\begin{array}{cccccccccccccccccccccccccccccccccccc$										
Rebounds				(11/15/		Rebou	nds		8, 1	Mari	an (1	1/15	/08)						
Assists				(11/15/		Assists							• •							
Steals				R. 12/4		Steals							• •							
Blocks	Ο,			ne	, 00)	Blocks			0, 0	vice			1/ 00	5)						
	2	Car			1 /00			2		C 1			/01	(00)						
FG Made				go (11/2		FG Ma		з,												
3Pt Made				(11/22/	,	3Pt Ma								<i>'</i>						
FT Made	2, t	wice	: (M.I	R. 11/22	2/08)	FT Ma	de		2, tw	vice (M.R.	. 11/1	22/0	18)						
Opponent	Date	GS	Min	FG-FGA	3FG-FGA	FT-FTA	O-D	REB	PF	Α	то	Blk	Stl	Pts						
MARIAN	11/15	*	26	2-5	2-4	0-0	0-1	1	1	3	0	0	1	6						
UCF	11/18	*	36	3-4	2-3	0-0	1-4	5	4	5	_	-								
vs. San Diego	11/21	*	36	1-6	0-4	1-1	2-4	6	5	1	1	0	-	-						
vs. Iona	11/22	*	31	0-2	0-2	4-4	0-1	1	4		1	0	_							
vs. La Salle	11/24	*	33	1-7	1-6	2-2	1-1	2	5	_	1	0	2	5						
at Cleveland St.	12/2	*	20	2-5	1-3	0-0	0-0	0	0			0	-	-						
at Youngstown S		*	36	4-9	4-7	3-5	2-1	3	3	2	4	0	3	15						
IPFW	12/10	*	36	3-10	2-8	0-0	1-2	3	4	3	0	0	2	8						
at Miami	12/13	*	38	3-6	2-5	2-2	1-4	5	3	1	1	0	1	10						
vs. #1/1 UNC	12/20	*	27	1-2	0-0	0-0	0-1	1	4	1	1	0	2	2						
at UCF	12/22	*	34	2-7	2-7	0-0	0-1	1	4	2	1	0	1	6						
at #10/15 Purdu		*	38	4-9	3-8	2-2	0-3	3	1	2	0	0	1	13						
North Park	12/30	*	31	0-3	0-3	0-0	1-2	3	1	1	0	0	2	0						

	SEASON HIGHS		CAREER HIGHS
Points	15, at Youngstown St. (12/4/08)	Points	16, at Centenary $(1/4/07)$
Rebounds	6, vs. San Diego (11/21/08)	Rebounds	7, twice (M.R. 2/5/08)
Assists	5, UCF (11/18/08)	Assists	6, twice (M.R. 3/8/08)
Steals	3, twice (M.R. 12/4/08)	Steals	4, four times (M.R. 12/22/07)
Blocks	None	Blocks	2, vs. UMES (11/23/07)
FG Made	4, twice (M.R. 12/28/08)	FG Made	5, three times (M.R. 3/4/08)
3Pt Made	4, at Youngstown St. $(12/4/08)$	3Pt Made	4, four times (M.R. 12/4/08)
FT Made	4, vs. La Salle (11/24/08)	FT Made	6, three times (M.R. 12/6/07)

2008-2009 Valparaiso Men's Basketball Valparaiso Combined Team Statistics (as of Dec 30, 2008) All games

	RECO ALL GA				ov	ERA	LL	Н	IOME 3-1			WAY 1-4	,		NEU 0	TR / -4	۱L	_				
	CONFE		E			1-1			0-0			 1-1				-0						
	NON-C			Е		3-8			3-1			0-3				-4						
					Total	r	3-Poi		F-Thro			Rebou	inds									
##	Player	gp-gs	min		fg-fga	fg%	3fg-fga	3fg%	ft-fta	ft%	off	def	tot	avg		dq	а		blk		pts	avg
00	IGBAVBOA, Urule	13-13	337	25.9	47-104	.452	0-11	.000	48-70	.686	17	49	66	5.1	30	1	20	28	4	7	142	10.9
01	ROGERS, Michael	13-13			53-113	.469	11-41	.268	9-14	.643	23	33	56	4.3	31	0	15	20	1	15	126	9.7
14	LITTLE, Howard	13-10		27.4	40-93	.430	12-31	.387	18-35	.514	26	40	66	5.1	31	1	20	22	0	18	110	8.5
03	HASKINS, De'Andre	13-3		19.5		.354	15-46	.326	16-24	.667	8	34	42	3.2	35	1	16	29	4	8	89	6.8
33	DIEBLER, Jake	13-13		32.5	26-75	.347	19-60	.317	14-16	.875	9	25	34	2.6	39	2	25	13	0	20	85	6.5
15	BUGGS, Erik	13-11		25.8		.414	8-16	.500	10-29	.345	10	24	34	2.6	41	3	38	42	1	15	76	5.8
10	McPHERSON, Brando	3-1	34	11.3	6-12	.500	3-7	.429	1-2	.500	0	2	2	0.7	1	0	4	3	0	1	16	5.3
02	FUMEY, Benjamin	13-1	216	16.6	28-59	.475	1-6	.167	7-16	.438	17	25	42	3.2	25	0	5	20	0	9	64	4.9
05	WITT, Cameron	13-0	136	10.5	26-45	.578	2-8	.250	7-10	.700	6	10	16	1.2	18	0	3	12	3	1	61	4.7
22	JONES, Logan	11-0	111	10.1	9-33	.273	1-7	.143	6-11	.545	2	13	15	1.4	19	1	16	11	0	11	25	2.3
12	FERRY, Andrew	9-0	31	3.4	1-6	.167	0-2	.000	2-4	.500	1	2	3	0.3	1	0	2	2	0	2	4	0.4
11	SHELTON, Nick	6-0	17	2.8	0-3	.000	0-1	.000	1-2	.500	0	2	2	0.3	0	0	0	1	0	2	1	0.2
	Team										22	18	40		2			1				
	Total	13	2625		294-695	.423	72-236	.305	139-233	.597	141	277	418	32.2	273	9	164	204	13	109	799	61.5
	Opponents	13	2625		282-657	.429	98-271	.362	193-298	.648	148	305	453	34.8	238	-	182	214	45	99	855	65.8
TE	AM STATISTICS		VAL	.PO	OP	P			Date	0	opone	ent							Scor	re		<u>Att.</u>
SC	ORING			799	85	5			11/15/08		ARIAN	N					W		87-5			396
Р	oints per game		6	51.5	65	.8			11/18/08	U(W		69-5			764
S	coring margin			-4.3		-			11/21/08		San I	Diego					L		66-7)95
FIE	ELD GOALS-ATT		294-	695	282-65	57		!	11/22/08 11/24/08		lona LaSa	مال					L		55-7 70-7			257 512
F	ield goal pct			423	.42	29		! *	12/2/08			eland S	State				Lo L		42-6			574
3 F	POINT FG-ATT		72-	236	98-27	/1		*	12/4/08			gstow		е			W		68-5			567
3.	-point FG pct			305	.36	52			12/10/08		FW	0					L		46-6	3	26	589
3.	-pt FG made per game			5.5	7	.5			12/13/08		Miam						L		50-6			167
FR	EE THROWS-ATT		139-	233	193-29	98			12/20/08			North	Carol	ina			L		63-8		100	
F	ree throw pct			597	.64	8			12/22/08 12/28/08		UCF #10/1	5 Pur	duo				L		60-8 45-5		3 139	170
F	Throws made per game		1	10.7	14	.8			12/20/08			PAR					W		45-5 78-4)62
RE	BOUNDS			418	45	53			12/00/00		51(111	1700	`				**		/0 1	,	20	02
R	ebounds per game		3	32.2	34	.8		! =	U.S. Virgi	n Islan	ds Pai	radise	Jam	(St. Th	nomas	s, U.S	S.V.I.)					
R	ebounding margin			-2.7		-		* =	Conferen	ce gan	ne											
	SISTS			164	18	32																
А	ssists per game		1	12.6	14	.0																
	RNOVERS			204	21	4																
Т	urnovers per game		1	15.7	16	.5																
	urnover margin		+	-0.8		-																
	ssist/turnover ratio			0.8	0	.9																
ST	EALS			109		99																
S	teals per game			8.4	7	.6																
	OCKS			13		15																
	locks per game			1.0	3	.5																
	TENDANCE		10	911	4030																	
	ome games-Avg/Game			728	5-455																	
	eutral site-Avg/Game			-	4-437																	
	5																					
Sco	ore by Periods 1	st 2nd	1 O	Τ Τα	otals																	
		44 443			799																	
	•	98 440) 1	7	855																	

2008-2009 Valparaiso Men's Basketball Valparaiso Combined Team Statistics (as of Jan 02, 2009) Conference games

RECORD:	OVERALL	HOME	AWAY	NEUTRAL
ALL GAMES	1-1	0-0	1-1	0-0
CONFERENCE	1-1	0-0	1-1	0-0
NON-CONFERENCE	0-0	0-0	0-0	0-0

					Tota	Ι	3-Poi	nt	F-Thr	w		Rebou	nds									
##	Player	gp-gs	min	avg	fg-fga	fg%	3fg-fga	3fg%	ft-fta	ft%	off	def	tot	avg	pf	dq	а	to	blk	stl	pts	avg
00	IGBAVBOA, Urule	2-2	58	29.0	11-21	.524	0-3	.000	13-16	.813	5	8	13	6.5	2	0	3	3	1	1	35	17.5
33	DIEBLER, Jake	2-2	56	28.0	6-14	.429	5-10	.500	3-5	.600	2	1	3	1.5	3	0	3	5	0	3	20	10.0
01	ROGERS, Michael	2-2	61	30.5	6-11	.545	1-4	.250	4-4	1.000	4	5	9	4.5	8	0	3	4	0	1	17	8.5
14	LITTLE, Howard	2-2	48	24.0	7-13	.538	3-5	.600	0-0	.000	3	5	8	4.0	4	0	3	5	0	3	17	8.5
15	BUGGS, Erik	2-2	61	30.5	3-13	.231	0-2	.000	2-6	.333	4	2	6	3.0	5	0	4	7	0	3	8	4.0
03	HASKINS, De'Andre	2-0	42	21.0	2-12	.167	1-8	.125	0-0	.000	1	10	11	5.5	3	0	0	9	2	1	5	2.5
22	JONES, Logan	2-0	20	10.0	2-4	.500	0-1	.000	0-0	.000	0	3	3	1.5	2	0	5	4	0	3	4	2.0
05	WITT, Cameron	2-0	16	8.0	1-3	.333	1-2	.500	0-0	.000	0	0	0	0.0	1	0	1	0	0	0	3	1.5
02	FUMEY, Benjamin	2-0	35	17.5	0-7	.000	0-0	.000	1-2	.500	2	4	6	3.0	5	0	0	4	0	1	1	0.5
12	FERRY, Andrew	2-0	3	1.5	0-1	.000	0-0	.000	0-0	.000	0	0	0	0.0	0	0	1	1	0	0	0	0.0
	Team										3	4	7		2							
	Total	2	400		38-99	.384	11-35	.314	23-33	.697	24	42	66	33.0	35	0	23	42	3	16	110	55.0
	Opponents	2	400		44-109	.404	13-39	.333	22-36	.611	26	42	68	34.0	36	-	31	35	6	20	123	61.5

TEAM STATISTICS	VALPO	OPP
SCORING	11	0 123
Points per game	55.	0 61.5
Scoring margin	-6.	5 -
FIELD GOALS-ATT	38-9	9 44-109
Field goal pct	.38	4.404
3 POINT FG-ATT	11-3	5 13-39
3-point FG pct	.31	4 .333
3-pt FG made per game	5.	5 6.5
FREE THROWS-ATT	23-3	3 22-36
Free throw pct	.69	7.611
F-Throws made per game	11.	5 11.0
REBOUNDS	6	6 68
Rebounds per game	33.	0 34.0
Rebounding margin	-1.	- C
ASSISTS	2	3 31
Assists per game	11.	5 15.5
TURNOVERS	4	2 35
Turnovers per game	21.	0 17.5
Turnover margin	-3.	5 -
Assist/turnover ratio	0.	5 0.9
STEALS	1	6 20
Steals per game	8.	0 10.0
BLOCKS		3 6
Blocks per game	1.	5 3.0
ATTENDANCE		3241
Home games-Avg/Game	0-	0 2-1620
Neutral site-Avg/Game		- 0-0
Score by Periods 1st	2nd Total	<u>s</u>
Valparaiso 46	64 11	0
Opponents 66	57 12	3

_	Date	Opponent		Score	Att.
*	12/2/08	at Cleveland State	L	42-66	1574
*	12/4/08	at Youngstown State	W	68-57	1667

! = U.S. Virgin Islands Paradise Jam (St. Thomas, U.S.V.I.) * = Conference game

Official Basketball Box Score -- Game Totals -- Final Statistics North Park vs Valparaiso 12/30/08 7:05 p.m. at Valparaiso, Ind. (ARC)

North Park 47 • 8-3

			Total	3-Ptr		Reb	our	ids						_	
##	Player		FG-FGA	FG-FGA	FT-FTA	Off	Def	Tot	PF	TP	Α	ТО	Blk	Stl	Min
30	VENTURA, Mike	f	1-2	0-0	0-0	1	4	5	1	2	1	3	0	0	24
34	SCHNIEDERMEIER, Phil	С	5-6	0-0	2-2	4	5	9	1	12	1	3	0	0	34
02	RUSSELL, Roshawn	g	0-6	0-2	2-2	0	1	1	1	2	3	1	0	0	33
11	CAHILL, Clayton	g	4-12	3-10	0-1	0	0	0	4	11	1	6	0	1	35
15	BEIGIE, Ryan	g	0-1	0-1	0-0	0	0	0	1	0	1	2	0	1	6
04	McNAMEE, Sean		3-5	2-4	0-0	2	1	3	1	8	1	3	0	1	26
12	AVERY, Issa		2-4	2-2	0-0	0	1	1	1	6	3	4	1	1	14
21	MITCHELL, Dawon		0-0	0-0	0-0	0	0	0	0	0	0	1	0	0	2
23	COOPER, DJ		0-1	0-1	0-0	0	1	1	0	0	0	1	0	0	6
35	CROSBY, Emmanuel		0-0	0-0	0-0	0	0	0	0	0	1	0	0	0	2
44	BENSON, Joel		3-3	0-0	0-0	0	3	3	1	6	0	2	0	1	18
	Team					0	0	0							
	Totals		18-40	7-20	4-5	7	16	23	11	47	12	26	1	5	200
3FG	6 % 1st Half: 2-11 18.2%	2nc	half: 5	-19 57.9 -9 55.6 -5 80.0	6% Gan	ne:	8-40 7-20 4-5	35	.0% .0% .0%						Deadball ebounds 0,1

Valparaiso 78 • 4-9

			Total	3-Ptr		Reb	oour	nds							
##	Player		FG-FGA	FG-FGA	FT-FTA	Off	Def	Tot	PF	TP	Α	ТО	Blk	Stl	Min
00	IGBAVBOA, Urule	f	6-11	0-1	3-5	2	1	3	2	15	3	2	0	2	21
01	ROGERS, Michael	g	4-7	1-2	0-0	4	1	5	0	9	2	0	0	3	23
14	LITTLE, Howard	g	7-14	2-5	0-2	2	4	6	0	16	3	0	0	3	27
15	BUGGS, Erik	g	4-5	2-2	0-0	0	1	1	1	10	5	2	0	1	22
33	DIEBLER, Jake	g	0-3	0-3	0-0	1	2	3	1	0	1	0	0	2	31
02	FUMEY, Benjamin		2-4	0-0	0-0	1	3	4	1	4	2	1	0	0	18
03	HASKINS, De'Andre		3-6	1-3	0-0	1	0	1	3	7	1	1	0	2	16
05	WITT, Cameron		4-5	0-0	2-2	1	0	1	2	10	0	2	1	1	11
10	McPHERSON, Brandon		1-3	0-1	0-0	0	0	0	1	2	2	0	0	0	10
11	SHELTON, Nick		0-1	0-1	1-2	0	0	0	0	1	0	0	0	1	4
12	FERRY, Andrew		0-1	0-1	0-0	0	1	1	0	0	0	0	0	0	10
22	JONES, Logan		2-2	0-0	0-0	1	2	3	2	4	2	1	0	0	7
	Team					2	1	3							
	Totals		33-62	6-19	6-11	15	16	31	13	78	21	9	1	15	200
		_		~~ /	~ ~										

FG % 1st Half: 14-29 48.3% 2nd half: 19-33 57.6% Game: 33-62 53.2% 3FG % 1st Half: 1-8 12.5% 2nd half: 5-11 45.5% 0.0% 2nd half: 6-8 Game: 6-11 54.5% FT % 1st Half: 0-3 75.0%

Game: 6-19 31.6%

Deadball Rebounds 2

Officials: Chris Beaver, Jerry Scherzinger, Dan Nowakowski Technical fouls: North Park-None. Valparaiso-None. Attendance: 2062

Score by periods	1st	2nd	Total
North Park	16	31	47
Valparaiso	29	49	78

Last FG - NPU 2nd-00:22, VALPO 2nd-00:46. Largest lead - NPU None, VALPO by 34 2nd-00:28.

	In	Off	2nd	Fast	
Points	Paint	T/O	Chance	Break	Bench
NPU	18	9	7	3	20
VALPO	48	36	19	14	28

Score tied - 0 times. Lead changed - 0 times.

2008-2009 Valparaiso Men's Basketball Valparaiso Points-Rebounds-Assists (as of Jan 02, 2009) All games

			00	01	02	03	05	10	11
Opponent	Date	Score	IGBAVBOA,U	ROGERS,MIC	FUMEY, BENJ	HASKINS, DE	WITT,CAMER	MCPHERSON,	SHELTON,NI
MARIAN	11/15/08	87-56 w	0-0-0	23-4-3	8-7-0	10-5-4	16-3-0	DNP	0-0-0
UCF	11/18/08	69-52 w	15-14-0	10-11-0	9-0-0	5-4-2	0-1-0	DNP	DNP
vs San Diego	11/21/08	66-73 L	13-5-2	8-4-0	7-2-1	1-4-1	3-0-0	DNP	DNP
vs Iona	11/22/08	55-75 L	4-1-1	3-0-0	4-3-0	19-6-1	7-1-1	DNP	0-1-0
vs LaSalle	11/24/08	70-75 L	9-9-0	8-8-1	17-7-0	20-3-2	0-0-0	DNP	DNP
at Cleveland State	12/2/08	42-66 L	8-4-1	9-2-0	0-6-0	0-7-0	3-0-1	DNP	DNP
at Youngstown State	12/4/08	68-57 w	27-9-2	8-7-3	1-0-0	5-4-0	0-0-0	DNP	DNP
IPFW	12/10/08	46-63 L	5-5-0	8-2-1	2-3-0	5-3-1	2-2-0	DNP	0-0-0
at Miami	12/13/08	50-62 L	9-6-3	10-1-3	6-4-1	6-0-1	5-0-0	DNP	DNP
vs #1/1 North Carolina	12/20/08	63-85 L	16-4-4	16-3-0	0-1-1	4-2-1	5-3-1	2-1-1	0-1-0
at UCF	12/22/08	60-85 L	8-2-1	8-5-1	6-5-0	4-2-1	10-4-0	12-1-1	0-0-0
at #10/15 Purdue	12/28/08	45-59 L	13-4-3	6-4-1	0-0-0	3-1-1	0-1-0	DNP	DNP
NORTH PARK	12/30/08	78-47 w	15-3-3	9-5-2	4-4-2	7-1-1	10-1-0	2-0-2	1-0-0

				12	14	15	22	33
Opponent	Date	Score	F	ERRY,ANDR	LITTLE,HOW	BUGGS,ERIK	JONES,LOGA	DIEBLER, JA
MARIAN	11/15/08	87-56	W	2-0-1	8-5-4	13-3-4	1-8-4	6-1-3
UCF	11/18/08	69-52	W	DNP	9-7-1	11-2-4	2-1-0	8-5-5
vs San Diego	11/21/08	66-73	L	0-0-0	7-2-0	16-5-0	8-0-1	3-6-1
vs lona	11/22/08	55-75	L	1-0-0	6-14-1	2-0-2	5-0-1	4-1-1
vs LaSalle	11/24/08	70-75	L	DNP	9-2-0	2-2-3	0-0-2	5-2-2
at Cleveland State	12/2/08	42-66	L	0-0-1	14-2-0	3-2-2	0-0-2	5-0-1
at Youngstown State	12/4/08	68-57	W	0-0-0	3-6-3	5-4-2	4-3-3	15-3-2
IPFW	12/10/08	46-63	L	0-0-0	11-2-1	4-4-3	1-0-1	8-3-3
at Miami	12/13/08	50-62	L	DNP	4-3-4	0-2-2	0-0-0	10-5-1
vs #1/1 North Carolina	12/20/08	63-85	L	1-1-0	9-4-0	8-2-2	DNP	2-1-1
at UCF	12/22/08	60-85	L	0-1-0	6-3-1	0-3-8	DNP	6-1-2
at #10/15 Purdue	12/28/08	45-59	L	DNP	8-10-2	2-4-1	0-0-0	13-3-2
NORTH PARK	12/30/08	78-47	W	0-1-0	16-6-3	10-1-5	4-3-2	0-3-1