

Men's Basketball Game Notes

Contact: AARON LEAVITT Aaron.Leavitt@valpo.edu **Office:** 219.464.6953 **Cell:** 219.476.6680 www.valpoathletics.com Valpo Sports Media Relations Athletics-Recreation Center 1009 Union Street Valparaiso IN 46383

2018-19 Schedule and Results

Date	Opponent	Time/Result
Nov. 1	Indianapolis [exhibition]	L 60-57
Nov. 6	Concordia University Chicag	go W 121-65
Nov. 15	vs. Western Kentucky !	L 83-71
Nov. 16	vs. Monmouth !	W 64-53
Nov. 18	vs. Wake Forest !	L 69-63
Nov. 21	SIUE	W 75-70 (ot)
Nov. 24	at West Virginia #	L 88-76
Nov. 28	at UNLV \$	W 72-64
Dec. 2	UC Riverside	W 82-73
Dec. 4	High Point	L 55-53
Dec. 8	at George Washington	W 82-79
Dec. 17	Ball State	L 77-61
Dec. 19	at Texas A&M	L 71-49
Dec. 29	Purdue Northwest	1 p.m.
Jan. 2	Illinois State *	7 p.m.
Jan. 5	at Missouri State *	1 p.m.
Jan. 8	Bradley *	7 p.m.
Jan. 12	at Southern Illinois *	3 p.m.
Jan. 15	at Loyola *	7 p.m.
Jan. 19	UNI *	3 p.m.
Jan. 23	at Indiana State *	6 p.m.
Jan. 26	Drake *	7 p.m.
Jan. 29	Missouri State *	7 p.m.
Feb. 2	at Evansville *	1 p.m.
Feb. 5	at Illinois State *	7 p.m.
Feb. 10	Loyola *	3 p.m.
Feb. 13	Indiana State *	7 p.m.
Feb. 16	at Drake *	2 p.m.
Feb. 20	Southern Illinois *	7 p.m.
Feb. 23	at UNI *	7 p.m.
Feb. 27	at Bradley *	7 p.m.
Mar. 2	Evansville *	1 p.m.
Mar. 7-10	at State Farm MVC Tournar	nent
	(St. Louis, Mo.)	

All times Central. Home games in bold and played at Athletics-Recreation Center. ! – Myrtle Beach Invitational (Conway, S.C.) # - Myrtle Beach Invitational non-bracketed game \$ - Mountain West/Missouri Valley Challenge * - indicates Missouri Valley Conference game



Valpo Men's Basketball

#GoValpo

Valparaiso (6-6, 0-0 MVC) Game #13 - Dec. 29, 2018 - 1 p.m. Purdue Northwest (4-8, 0-4 GLIAC) Athletics-Recreation Center (5,000) - Valparaiso, Ind.

Next Up in Valpo Basketball: The Valparaiso University men's basketball team comes off a 10-day layoff from competition with its final tuneup before the start of conference play on Saturday afternoon, as Valpo welcomes Purdue Northwest to the ARC for a matinee showdown.

Last Time Out: Valpo fell against SEC opponent Texas A&M on Dec. 19 in College Station, Texas by a 71-49 final. After scoring the first basket of the game, Valpo surrendered a 20-2 run to the Aggies and would get no closer than 11 points the rest of the way.

Following Valpo Basketball: Video – ESPN3 – Todd Ickow and David Huseman

Radio – WVUR (95.1 FM, Valparaiso) – Ben Ariano and Dan Stellfox Links for the video, audio and live stats will be available at ValpoAthletics.com.

Head Coach Matt Lottich: Matt Lottich (45-32) is in his sixth season overall at Valpo and third as head coach in 2018-19. Lottich led Valpo to 15 victories in his second season in charge in 2017-18 and guided the the program through the transition to the MVC, which ended the campaign ranked eighth nationally in conference RPI. In his first year as head coach, Lottich guided Valpo to its fifth Horizon League regular season championship in the last six years as he led the team to 24 wins and an at-large berth into the NIT.

Series Notes: Saturday marks the first meeting all-time between Valpo and Purdue Northwest. PNW formed in 2016 following the merger of Purdue North Central and Purdue Calumet - Valpo played each institution once in program history. Valpo defeated PNC 98-44 on Nov. 18, 2010, a game which is tied for the eighth-largest margin of victory in program history, and beat Purdue Cal 79-51 on Dec. 22, 2012.





Men's Basketball Game Notes

Contact: AARON LEAVITT Aaron.Leavitt@valpo.edu Office: 219.464.6953 Cell: 219.476.6680 www.valpoathletics.com

Valpo Sports Media Relations Athletics-Recreation Center 1009 Union Street Valparaiso IN 46383

@ValpoBasketball...

...and @ValleyHoops

- Valpo was selected to finish in seventh place in the MVC preseason poll with 173 points.

- Valpo has finished worse in the final standings than its preseason projection just once in the last eight years.

...looking back at last year

Valpo went 15-17 in its first season as a member of the Missouri Valley Conference.
The Brown and Gold posted a 6-12 record in MVC play in a conference which ended the season ranked eighth in the nation in conference RPI.

- The 2017-18 campaign marked the first time in the last eight years that Valpo has not earned a bid to postseason tournament play.

- Sophomore Bakari Evelyn was named to the MVC's All-Newcomer Team, while sophomore Markus Golder earned a spot on the conference's All-Bench Team.

... in the loss at Texas A&M

Valpo scored on its first possession of the game on a Bakari Evelyn 3-pointer, but the Aggies went on a 20-2 run to lead by 15 less than eight minutes into the game.
Texas A&M led by 22 with 2:58 to play in the first half before Valpo closed the period with a 7-1 spurt to move within 34-18 at halftime.

- Valpo closed the deficit to 11 points nearing the midway point of the second half and had the ball with a chance to make it a single-digit game, but a turnover led to an Aggies 3-pointer, and Valpo would get no closer the rest of the way.

- Valpo struggled shooting the ball for the second straight game, hitting just 34% overall from the field, including just 3-of-22 from 3-point range.

- It marked the first time Valpo failed to hit the 50-point mark since its 43-41 loss to Milwaukee in the 2017 Horizon League Tournament.

- The losses to Ball State and Texas A&M marked Valpo's first consecutive losses of the season.

... in the loss to Ball State

- The game was tied at 25 with 3:40 to go in the first half before Ball State went on a 10-0 run to close the period.

The Cardinals then extended their lead to 17 with a 10-3 spurt to start the second half.
Valpo cut the deficit to single digits just once in the second half, on a Ryan Fazekas
3-pointer with 2:45 to play which made it a 67-59 game, but Ball State out-scored Valpo 10-2 over the final couple minutes.

- The loss was Valpo's second straight at home in non-conference play, the first time Valpo has dropped consecutive non-conference home games since 2006.

- Ball State held a 27-13 advantage in points off turnovers, forcing 17 Valpo miscues, and out-scored Valpo in the paint, 48-26.

- Fazekas led Valpo with 19 points, overcoming an off night from the perimeter by going 4-of-5 inside the arc and 8-of-9 from the foul line.

...looking ahead

- MVC play opens for Valpo on Wednesday, January 2, as Valpo welcomes Illinois State to the ARC.

- Valpo then faces its first conference road game of the campaign on Saturday, Jan. 5 at Missouri State.

... at the ARC

- Valpo has 15 regular season home games scheduled at the ARC this season and is 3-2 so far this year at home.

Valpo has dropped its last two home games to High Point and Ball State - the first time the program has lost consecutive home non-conference games since losing to #8 Marquette and #18 Butler in a three-day span at the ARC in November of 2006.
Valpo posted a 10-4 record at home last year, its eighth consecutive season reaching double figures in home victories

- Valpo has recorded a 60-10 (.857) mark in home games since the start of the 2014-15 season.

- Over the last 23 years, Valpo owns a 295-66 (.817) record on its home court at

the ARC.

@PNWBasketball

- Purdue Northwest enters Saturday's game at 4-8 overall and 0-4 in GLIAC play, but most recently earned an 89-79 win over Judson on Dec. 18.

- The Pride will be playing Saturday's game as an exhibition game.

- PNW has been involved in a number of high scoring games this year, as the Pride are averaging 83.3 points per game, while their opponents are scoring 88 points per game.

- Freshman guard Dean Tate leads PNW, averaging 11.7 points per game, while freshman forward Anthony Barnard posts 10.1 points and 6.4 rebounds per game.

Shooting - The Highs and the Lows

- The difference in Valpo's 3-point shooting in wins versus losses this year is striking - in its five wins over D-I teams, Valpo is hitting 41.2% from the 3-point line, while in its six losses, Valpo is shooting just 23.8% from deep.

- Valpo has hit more than four 3-pointers just twice in its six losses and has shot better than 29% from deep in a loss just once.

- Meanwhile, in its last two victories, Valpo has shot at least 50% from downtown, including a 15-of-27 effort from deep in its last win over George Washington.

- The 15 triples were the program's highest total against a Division I opponent since going 15-of-26 from deep in a Feb. 5, 2013 win over UIC.

Winning Non-Conference Slate

- Valpo is looking for a ninth consecutive winning record prior to the start of conference play on Saturday, as a victory would put the team at 7-6 heading into MVC action.

- The last time Valpo posted a sub-.500 record in non-conference action before the heart of conference play came in the 2009-10 campaign, when Valpo entered the Horizon League with a 5-7 non-league record.

Looking to Bounce Back

- Saturday's game provides Valpo an opportunity to bounce back on a pair of fronts prior to opening MVC play.

- Valpo has lost consecutive non-conference home games for the first time since November of 2006 - the program has not lost three straight non-conference home games since the 1991-92 campaign.

- Meanwhile, the team has lost by 16 or more points in each of its last two games, the first time a Valpo team has dropped consecutive games by that large a margin in the regular season since losses to Butler and Purdue in December of 2009.

Record Watch

- Just past the one-third mark of the season, a pair of newcomers find themselves in position to potentially challenge program single-season records with at least 20 games remaining.

- Freshman Javon Freeman currently leads the MVC with 1.8 steals/game and has tallied 21 total steals - he would need to average 2.1 steals/game the rest of the way to match Lubos Barton's record of 63 steals, set in the 2001-02 season.

- Meanwhile, graduate transfer Deion Lavender has totaled 65 assists (5.4/game) and would need to average 6.6/game the rest of the way to catch John McIlvain and his 197-assist 1982-83 season.

- Elsewhere, Derrik Smits is shooting 61.3% from the floor so far this year, a mark which would rank fifth in Valpo's single-season history.

Redshirts Aplenty

- Valpo boasts five players who have redshirted on its active roster entering the 2018-19 season.

- Derrik Smits redshirted due to injury in his first year at Valpo, while Bakari Evelyn and Ryan Fazekas each sat out as a redshirt after transferring from Nebraska and Providence, respectively.

Deion Lavender and Markus Golder both redshirted before arriving at Valpo as well.
Only 12 schools nationally have more redshirts on their active roster this year than Valpo's five.



Men's Basketball Game Notes

Contact: AARON LEAVITT Aaron.Leavitt@valpo.edu **Office:** 219.464.6953 **Cell:** 219.476.6680 www.valpoathletics.com

Valpo Sports Media Relations Athletics-Recreation Center 1009 Union Street Valparaiso IN 46383

- Valpo also has a pair of Division I transfers in Eron Gordon and Nick Robinson sitting out this season as redshirts as well.

What's Back

- Seven letterwinners return from last year's team, including three starters.

- The returnees are highlighted by MVC All-Newcomer Team honoree Bakari Evelyn and MVC All-Bench Team selection Markus Golder.

- In all, Valpo returns 63.3% of its scoring, 66.6% of its rebounding and 64.1% of its minutes played from last season in 2018-19.

What's New

- Five players have made their Valpo debuts this season.

Valpo's lone senior is a graduate transfer, as Deion Lavender joined the program for his final season of collegiate eligibility after spending the last two years at UAB.
Junior Ryan Fazekas is eligible this year after sitting out last season as a transfer from Providence.

- Valpo welcomed a trio of true freshmen to the fold this year: Chicago native Javon Freeman, Winnipeg product Daniel Sackey and Bowman Academy graduate Langston Stalling.

Developing Pros

- Valpo has produced a myriad of professional basketball players over the last 25 years, most notably a pair of NBA players in the last two years.

- Ryan Broekhoff (class of 2013) signed a contract with the Dallas Mavericks in the summer of 2018 after spending five seasons playing internationally in Russia and Turkey.

- Alec Peters (class of 2017) was the 54th pick in the 2017 NBA Draft by the Phoenix Suns.

- Peters appeared in 20 games for the Suns in 2017-18, highlighted by a 36-point performance in the season finale against Dallas - a new single-game high by a Valpo alum in the NBA.

- Peters is currently playing for CSKA Moscow in Russia.

- 2018 Valpo graduates Tevonn Walker and Max Joseph are currently playing for

Hamburg Towers in Germany and Nassjo Basket in Sweden, respectively. - Valpo has now produced 50 pro basketball players over the last 25 years.

• valpo has now produced 50 pro basketball players over the last 25 y

The International Flavor

- This year's squad continues the international pipeline that Valpo has cultivated over the past two-plus decades.

- The Crusaders boast a pair of international players on this year's roster.

- Represented are Canada (Sackey) and Spain (Sorolla).

- Over the past 22 years, the Crusaders have welcomed 34 international players from 19 different countries.

Deion Lavender

- Lavender reached 10 assists for the second time this year in the win at George Washington.

- Lavender tallied 12 points and game highs of seven rebounds and seven assists in the win over UC Riverside.

- Lavender became the first Valpo player in over a decade to reach double figures in assists and the first in 21 years to do so without committing a turnover, posting

Media Relations Information

Requests to cover home men's basketball games should be made through Aaron Leavitt, Assistant Director of Athletics for Media Relations, by contacting 219.464.6953 or Aaron.Leavitt@valpo.edu . Credentials and media seating are available at the ARC for working media only. Updated statistics and notes from both schools will be available in the media room.

During the week, all player and coach interview requests should be directed to Aaron Leavitt. Media planning to attend practice should call ahead to confirm practice time. Game-day interviews prior to the contest are not permitted. Coach Lottich and requested players will be available following the game in the media room.

www Standings				
(8	ns of Dece	ember 2	7)	
	MVC		Overall	
Team	W-L	Pct.	W-L	Pct.
Drake	0-0	.000	10-2	.833
Indiana State	0-0	.000	8-4	.667
Bradley	0-0	.000	8-5	.615
Illinois State	0-0	.000	7-6	.538
Loyola	0-0	.000	7-6	.538
Southern Illinois	0-0	.000	7-6	.538
Valparaiso	0-0	.000	6-6	.500
Evansville	0-0	.000	6-6	.500
Missouri State	0-0	.000	5-7	.417
UNI	0-0	.000	5-7	.417

MVC Standings

MVC Schedule

Saturday, December 29

Purdue Northwest at Valparaiso, 1 p.m. McKendree at Drake, 2 p.m. Stony Brook at UNI, 7 p.m.

Sunday, December 30

Evansville at Miami (Ohio), noon William Woods at Missouri State, 5 p.m.

Wednesday, January 2

*Drake at Evansville, 6 p.m.
*Illinois State at Valparaiso, 7 p.m.
*UNI at Bradley, 7 p.m.
*Missouri State at Southern Illinois, 7 p.m.
*Indiana State at Loyola, 8 p.m.

Saturday, January 5

*Valparaiso at Missouri State, 1 p.m. *Bradley at Indiana State, 1 p.m. *Loyola at Drake, 2 p.m. *Evansville at Illinois State, 3 p.m.

*Evansville at Illinois State, 3 p.m. *Southern Illinois at UNI, 7 p.m.

Tuesday, January 8

*Missouri State at Indiana State, 6 p.m.
*Bradley at Valparaiso, 7 p.m.
*Loyola at Evansville, 7 p.m.
*Southern Illinois at Drake, 7 p.m.
*UNI at Illinois State, 7 p.m.



Men's Basketball Game Notes

Contact: AARON LEAVITT Aaron.Leavitt@valpo.edu Office: 219.464.6953 Cell: 219.476.6680 www.valpoathletics.com

Valpo Sports Media Relations Athletics-Recreation Center 1009 Union Street Valparaiso IN 46383

10 assists, six rebounds and five points at West Virginia.

- Lavender was named Honorable Mention All-Tournament at Myrtle Beach.

- Lavender led all players in the win over Monmouth with 18 points and eight rebounds.
- Lavender is a graduate transfer who joins the Valpo program after spending the last two years at UAB.

- Lavender led UAB and ranked eighth in Conference USA with 3.4 assists/game in 2016-17, while also ranking ninth in the conference that season in assist/turnover ratio. - Lavender played as a freshman in the MVC for Southern Illinois (2014-15), averaging 6.6 points/game and raising his scoring average to 8.6 points/game within MVC play.

Bakari Evelyn

- Evelyn connected on a career-best 10 field goals, including a career-high six 3-pointers, in finishing with 27 points in the win at George Washington.

- Evelyn finished with 13 points, a team-high five assists and matched his career best with four steals in the win at UNLV.

- Evelyn notched a team-best 16 points - 15 of which came after halftime - and sent Valpo to overtime with a jumper with 11 seconds to play in the win over SIUE.

- Evelyn tallied 12 points, five rebounds and a team-best five assists in the season-opening win over Concordia.

- Evelyn was an MVC All-Newcomer Team selection last year.

- Evelyn was the lone Valpo player to start all 32 games and averaged 12.6 points/ game to rank second on the team.

- Evelyn led Valpo with 93 assists and averaged a team-best 14.1 points/game in MVC-only play, connecting at a 42.3% clip from 3-point range against MVC opponents.

Markus Golder

- Golder hit 5-of-7 from the field for 14 points against Ball State.

- Golder matched his season best with 16 points (6-8 FG) vs. UC Riverside.

- Golder came up with 13 points and five rebounds at West Virginia.

Golder paced Valpo with 15 points and eight rebounds versus Western Kentucky.
Golder scored 16 points in just 18 minutes off the bench in the season-opening

win over Concordia. - Golder was named to the MVC All-Bench Team last season in his first year at Valpo.

- Golder averaged 22.6 minutes/game, mainly off the bench, and finished third on the team with 9.5 points/game.

- Golder paced Valpo with 138 total rebounds on the year, and also led Valpo in both 3-point percentage (42.9%) and free throw percentage (83.1%).

Ryan Fazekas

- Fazekas paced Valpo with 19 points against Ball State.

- Fazekas knocked down a career-high six 3-pointers for a career-best 22 points, 16 of which came in the second half, in the win at George Washington.

- Fazekas connected on four 3-pointers in a 14-point effort in the win over UCR.

- Fazekas was nearly perfect from the floor (5-6 FG; 3-4 3PT) for 15 points at West Virginia.
- Fazekas was named Honorable Mention All-Tournament at Myrtle Beach.

- Fazekas scored in double figures in two of the three tournament games: 14 points vs. WKU, 13 in the win over Monmouth.

- Fazekas debuted with 18 points on 6-of-8 shooting and seven rebounds in the season-opening win over Concordia.

- Fazekas has two years of eligibility remaining after sitting out last season following a transfer from Providence.

- Fazekas appeared in 58 games in his two years with the Friars, making 19 starts.

- Fazekas helped lead Marquette Catholic H.S. to the Indiana 1A state championship in 2014 and a repeat appearance in the state title game in 2015.

Jaume Sorolla

- Sorolla led Valpo with six rebounds in 25 minutes off the bench against Ball State.

- Sorolla made his season debut at UNLV, scoring two points and grabbing three rebounds in nine minutes of action.

- Sorolla missed Valpo's first six games of the season (ankle).
- Sorolla saw action in 30 games as a sophomore for Valpo, starting 14 times.

- Sorolla averaged 4.9 points and 3.4 rebounds per game as a sophomore and led Valpo with 32 blocked shots.

Derrik Smits

- Smits matched his career high with 12 rebounds and scored a team-best 14 points for his second career double-double against High Point.
- Smits led Valpo with 18 points (8-13 FG) and added six rebounds vs. UCR.
- Smits posted his first career double-double at UNLV, finishing with a team-high 20 points and a career-best 12 rebounds.

- Smits scored 20 points (9-12 FG) and blocked a career-high five shots at West Virginia - the first Valpo player to reach both marks in the same game since 1998.

Smits was named Honorable Mention All-Tournament at Myrtle Beach.
Smits led all players against Wake Forest with a career-high 23 points - 19 of which came in the second half - and added seven rebounds as well.

- Smits went 8-of-9 from the floor for 18 points and seven rebounds in the season-opening win over Concordia.

- Smits appeared in all 32 games for the Crusaders as a sophomore, making 18 starts - including each of the final 16 games of the year.

- Smits averaged 7.5 points and 3.6 rebounds per game in 2017-18, scoring in double figures 10 times as a sophomore.

Micah Bradford

- Bradford has been inactive the last eight games.
- Bradford made his season debut against Monmouth.
- Bradford averaged 16.4 minutes/game off the bench as a sophomore for Valpo in 2017-18.

- Bradford scored 5.1 points/game and finished second on the team with 68 assists, while also posting the team's best assist/turnover ratio (1.79/1).

John Kiser

- Kiser finished with six points and a team-high seven rebounds in the season-opening win over Concordia.

- Kiser was awarded a scholarship prior to his sophomore year in 2017-18.

- Kiser averaged 18.2 minutes/game and grabbed 3.7 rebounds/game last season, leading Valpo in rebounds on eight occasions.

Mileek McMillan

- McMillan scored six points in 10 minutes off the bench last time out at Texas A&M.

- McMillan hit a 3-pointer and tallied a pair of steals in the win at GW.

- McMillan scored seven points against WKU and six points vs. Wake Forest in Myrtle Beach.

- McMillan appeared in all 32 games as a freshman for Valpo, starting each of the season's final 18 games.

- McMillan averaged 10.6 minutes/game as a rookie and shot 36.4% from 3-point range for the season.

Javon Freeman

- Freeman tallied 15 points and seven rebounds in the win at GW.

- Freeman is the only Valpo freshman in the last three decades to open his career with five straight games of 10+ points - only two others had opened their career with three straight such games.

- Freeman posted 11 points, six rebounds and four assists in the win over SIUE.

- Freeman scored in double figures in all three of Valpo's games in Myrtle Beach.

- Freeman was 7-of-8 from the field and 6-of-8 from the foul line for a game-high 22 points to go with four assists and three steals in the season-opening win over

Concordia.

- Freeman became the first Valpo freshman to lead the team in scoring in a season opener and produced the highest scoring output by a freshman in his debut since Lubos Barton in 1998.

- Freeman finished his senior year fifth in voting for Mr. Basketball in the state of Illinois and was a consensus top-10 player in the Illinois Class of 2018.

- Freeman led Whitney Young to the Illinois class 4A state championship in 2017 as a junior and a second straight championship game appearance in 2018.



Men's Basketball Game Notes

Contact: AARON LEAVITT Aaron.Leavitt@valpo.edu **Office:** 219.464.6953 **Cell:** 219.476.6680 www.valpoathletics.com Valpo Sports Media Relations Athletics-Recreation Center 1009 Union Street Valparaiso IN 46383

Daniel Sackey

- Sackey scored four points and led Valpo with three assists against Ball State.
- Sackey handed out a season-high four assists in the win over UC Riverside and added four rebounds.
- Sackey debuted with 13 points, four rebounds and three assists off the bench in the season-opening win over Concordia.
 Sackey played his final season of prep basketball for Thornlea Secondary School, earning First Team All-Star
- honors from the Ontario Scholastic Basketball Association.
- Sackey was selected to the 2018 BioSteel All-Canadian Game, where he won the Slam Dunk Contest leading up to the game.
- Sackey played with the Canadian u17 squad at the 2016 FIBA u17 World Championship in Spain.

Langston Stalling

- Stalling grabbed a rebound in two minutes of action last time out at Texas A&M.
- Stalling knocked down all four of his free throw attempts and grabbed three rebounds in his debut vs. Concordia.
 Stalling is a walk-on attending Valparaiso University on a Lilly Scholarship and was class valedictorian at Bowman Academy.
- Stalling averaged 18.6 points, 4.5 rebounds, 2.6 assists and 2.4 steals as a senior for the Eagles.

Eron Gordon

- Gordon is a transfer from Seton Hall who is sitting out the 2018-19 season and will have two seasons of eligiblity remaining.
- Gordon was an Indiana All-Star selection following his senior year at Cathedral H.S. and was a finalist for Indiana's Mr. Basketball award.
- Gordon is the younger brother of Eric Gordon, who is in his 11th season in the NBA.

Nick Robinson

- Robinson is a transfer from Saint Joseph's who is sitting out the 2018-19 season and will have two years of eligibility remaining.
- Robinson started 30 times over his two years at St. Joe's and closed his sophomore year strong, averaging 9.5 points and 5.7 rebounds per game in Atlantic 10 play.
- Robinson was a Second Team All-State selection from both the Associated Press and the IBCA as a senior at Kenwood Academy.

Superlatives

Double-Digit Scoring:

Valpo - 40 (Evelyn-8; Fazekas-8; Smits-8; Freeman-6; Golder-6; Lavender-3; Sackey-1) Opponents - 33

Double-Digit Rebounding:

Valpo - 2 (Smits-2) Opponents - 3

Double-Digit Assists:

Valpo - 2 (Lavender-2) Opponents - 0

Double Doubles:

Valpo - 3 (Smits-2; Lavender-1) Opponents - 3

Dunks:

Valpo - 36 (Smits-14; Golder-10; Freeman-6; Lavender-4; Fazekas-2; McMillan-1) Opponents - 15

Valpo When...

Playing at home	18-19 3-2 2-2	Under Lottich 28-8 12-20	Outrebounding opponents Outrebounded by opponents	2018-19 4-0 2-6	Under Lottich 39-5 6-25
Playing on the road			Outrebounded by opponents	2-0	0-25
Playing at a neutral site	1-2	5-4	Outscoring opponents Outscored by opponents	6-0 0-6	45-0 0-32
Playing at night (5 p.m. or later local)	4-3	32-24	outsected by opponents	0.0	0.52
Playing during the day (noon-4:59 p.m.)	2-2	13-7	Better FG% than opponents	3-1	37-6
Playing during the morning (before noon)	0-1	0-1	Worse FG% than opponents	3-5	8-25
Leading at halftime	3-1	34-6	Better FT% than opponents	4-4	33-15
Tied at halftime	0-0	2-1	Worse FT% than opponents	2-2	12-17
Trailing at halftime	3-5	9-25			
Playing overtime	1-0	1-1	Fewer turnovers than opponents	3-3	21-13
	10		More turnovers than opponents	3-2	23-18
Playing in November	4-3	19-4	Scoring 80 or more points	3-0	20-1
Playing in December	2-3	7-11	Scoring 80 or more points Scoring 70-79 points	2-2	18-9
Playing in January	0-0	10-7	Scoring 60-69 points	1-2	7-10
Playing in February	0-0	9-7	Scoring less than 60 points	0-2	0-12
Playing in March	0-0	0-3			
, ,			Opponents score 80 or more points	0-2	2-14
Playing on Sunday	1-1	8-4	Opponents score 70-79 points	3-2	11-10
Playing on Monday	0-1	5-1	Opponents score 60-69 points	2-1	20-6
Playing on Tuesday	1-1	5-3	Opponents score less than 60 points	1-1	12-2
	2-1	5-5 7-8		0.1	6.0
Playing on Wednesday			Game decided by 5 points or less	2-1	6-8
Playing on Thursday	0-1	3-7	Game decided by 6-10 points	2-1	14-8
Playing on Friday	1-0	7-2	Game decided by 11-15 points	1-2	8-6
Playing on Saturday	1-1	10-7	Game decided by more than 15 points	1-2	17-10

Men's Basketball Game Notes

Contact: AARON LEAVITT Aaron.Leavitt@valpo.edu **Office:** 219.464.6953 **Cell:** 219.476.6680 www.valpoathletics.com Valpo Sports Media Relations Athletics-Recreation Center 1009 Union Street Valparaiso IN 46383

2018-19 Valparaiso Men's Basketball Roster

#	Name	Pos.	Ht.	Wt.	Yr.	Hometown/High School [Prev. School]
0	Javon Freeman	G	6-3	175	Fr.	Chicago, Ill./Whitney Young
1	Micah Bradford	G	6-2	155	Jr.	Bourbonnais, Ill./Bradley-Bourbonnais
2	Deion Lavender	G	6-3	205	R-Sr.	Alton, Ill./Marquette Catholic [UAB/Southern Illinois]
3	Daniel Sackey	G	5-9	175	Fr.	Winnipeg, Manitoba, Canada/Thornlea
4	Bakari Evelyn	G	6-2	180	R-Jr.	Detroit, Mich./Hillcrest [Ariz.] Academy/Southfield Christian [Nebraska]
5	Markus Golder	G/F	6-6	195	R-Jr.	Portland, Ore./Clackamas [North Idaho]
12	Langston Stalling	G	6-3	210	Fr.	Gary, Ind./Bowman Academy
14	Jaume Sorolla	С	7-0	240	Jr.	Tortosa, Spain/Sunrise Christian [Kan.] Academy
21	Derrik Smits	С	7-1	240	R-Jr.	Zionsville, Ind./Zionsville
23	Mileek McMillan	F	6-8	220	So.	Merrillville, Ind./Merrillville
33	John Kiser	G/F	6-5	205	Jr.	Noblesville, Ind./Noblesville
35	Ryan Fazekas	G/F	6-7	200	R-Jr.	Chesterton, Ind./Marquette Catholic [Providence]
	Eron Gordon	G	6-3	200	Jr.*	Indianapolis, Ind./Cathedral [Seton Hall]
	Nick Robinson	G	6-5	200	Jr.*	Chicago, Ill./Kenwood [Saint Joseph's]

* - indicates player must sit out the 2017-18 season due to NCAA transfer regulations

Coaching Staff

Head Coach: Matt Lottich (Stanford, 2004) – 3rd season Associate Head Coach: Luke Gore – 17th season Assistant Coaches: Todd Townsend – 1st season; Rob Holloway – 1st season Special Assistant to the Head Coach/Director of Basketball Operations: Matt Bowen – 1st season Strength and Conditioning Coach: Derek Bol – 7th season

Among the Missouri Valley Conference Leaders

Individual Leaders (among top 10)

		(8	I /			
	Bakari Evelyn	Assists	10th	3.3		
	Ryan Fazekas	3-Pointers/Game	t-4th	2.3		
	Javon Freeman	Steals	1st	1.8		
	Deion Lavender	Assists	3rd	5.4		
	Deion Lavender	Assist/Turnover Ratio	5th	2.17		
	Deion Lavender	Minutes Played	5th	32.2		
	Deion Lavender	Steals	t-8th	1.3		
	Derrik Smits	Field Goal Pct.	4th	.613		
	Derrik Smits	Rebounds	6th	7.0		
	Derrik Smits	Blocked Shots	t-6th	1.3		
	Team Leaders (among top 3)					
	Assists		3rd	15.3		
Assist/Turnover Ratio			3rd	1.15		

Pronunciation Guide

Bakari Evelyn - buh-KAR-ee EE-vuh-lynn Ryan Fazekas - fuh-ZEEK-iss John Kiser - KY-zer Matt Lottich - lot-ICK Mileek McMillan - muh-LEEK Jaume Sorolla - HAO-may [or goes by Jay] suh-ROY-uh

Valpo Versus Purdue Northwest

First meeting (Valpo defeated Purdue North Central 98-44 on Nov. 18, 2010 and Purdue Calumet 79-51 on Dec. 22, 2012 - PNC and Purdue Calumet merged to form Purdue Northwest in 2016)



Men's Basketball Game Notes

Contact: AARON LEAVITT Aaron.Leavitt@valpo.edu Office: 219.464.6953 Cell: 219.476.6680 www.valpoathletics.com Valpo Sports Media Relations Athletics-Recreation Center 1009 Union Street Valparaiso IN 46383



Matt Lottich Head Coach 3rd Season * Stanford, 2004

45-32 Overall and at Valpo Matt Lottich is in his sixth season overall at Valparaiso University and third season as head coach of the men's basketball program for the 2018-2019 season.

Lottich led Valpo to 15 victories in his second season in charge in 2017-2018 and guided the Crusaders through the move to the Missouri Valley Conference, which ended the campaign ranked eighth nationally in conference RPI.

In his first season at the helm of the Crusader men's basketball program, Lottich guided Valpo to its fifth Horizon League regular season championship in the last six years as he led the Crusaders to 24 wins and an at-large berth into the NIT. Lottich's inaugural season as head coach was highlighted by a home win over a nationally-ranked Rhode Island squad, as well as neutral-site wins over Alabama and BYU to capture the MGM Grand Main Event.

Lottich coached the Horizon League Player of the Year and an NABC Third Team All-American in Alec Peters, guiding the senior as he closed out one of the top careers in program history. Peters enjoyed his finest season as a senior, ranking among the top-20 in the nation in both scoring and rebounding and breaking five of Valpo's career records.

Lottich was hired as the 22nd head coach in the history of the Valpo men's basketball program in April of 2016. Lottich, who had served the previous three seasons as an assistant coach on the Crusaders' staff, became just the program's fifth head coach in the last 36 years.

Lottich arrived at Valparaiso University in summer 2013 and helped guide the Crusaders to 78 victories over his three seasons as an assistant. Valpo won two Horizon League regular season championships and one league tournament title over those three years.

The Crusaders recorded the top two victory totals in program history over Lottich's final two years as an assistant. Valpo broke the previous school record for wins in a season during the 2014-2015 campaign, winning 28 games and earning a berth in the NCAA Tournament. Then, the 2015-2016 season saw Valpo win a program-record 30 games and advance to the NIT championship game at Madison Square Garden.

Lottich brings nearly a decade of professional playing experience to the head coaching position at Valparaiso University. Lottich spent eight years playing professionally in Japan for the Oita Heat Devils and the Osaka Evessa, earning All-Star recognition four times. He also played one season in Germany in the Bundesliga for the Dusseldorf Giants, played one season in New Zealand in the NBL for the Harbor Heat and was a member of the New Jersey Nets' summer league team in 2004.

Lottich played collegiately at Stanford University from 2000 through 2004. As a senior in 2003-2004, he helped lead the Cardinal to the Pac-10 title while earning NABC All-Star plaudits, awarded to the top-15 seniors in college basketball. He was also a member of the Wooden Award midseason watch list and was an Honorable Mention All Pac-10 selection as a senior. Lottich was also a member of the program's conference championship squad as a freshman in 2000-2001 and still ranks among Stanford's single-season and career leaders in 3-pointers made.

Off the court, Lottich came to Valpo from the National Collegiate Scouting Association, where he started in January 2013. Lottich ascended to the position of head scout during his time with the NCSA, which helps high school athletes navigate the world of college recruiting. Lottich also co-founded the TEAM Life Skills basketball camp in 2004 and spent nine years managing and developing the camp.

Lottich played his prep basketball at New Trier [III.] H.S., where he was named the Chicago Tribune Athlete of the Year in 2000 and holds the distinction of being the program's all-time leading scorer. Lottich graduated from Stanford University in 2004 and currently resides in Valparaiso with his wife, Kylan, and their four children: Grace, Matthan, Christian and Landon.

Men's Basketball Game Notes

Contact: AARON LEAVITT Aaron.Leavitt@valpo.edu **Office:** 219.464.6953 **Cell:** 219.476.6680 www.valpoathletics.com Valpo Sports Media Relations Athletics-Recreation Center 1009 Union Street Valparaiso IN 46383

#0 Javon Freeman Guard * 6'3" * 175 lbs. * Freshman Chicago, III. Whitney Young H.S.



2018-19: Opened career with 22 points on 7-of-8 shooting (2-2 3PT) and 6-of-8 from the foul line in Nov. 6 win over Concordia University Chicago ... became first Valpo freshman to pace the Crusaders in their season opener, as well as the highest-scoring Crusader freshman in his Valpo debut, since Lubos Barton scored

27 in a win over South Carolina in November of 1998 ... added four rebounds, four assists and a team-best three steals as well ... tallied 10 points against Western Kentucky on Nov. 15 ... finished with 12 points, four rebounds and three assists in win over Monmouth Nov. 16 ... closed out Myrtle Beach Invitational with 11 points versus Wake Forest Nov. 18 ... tallied 11 points, six rebounds and four assists in overtime win over SIUE Nov. 21 ... first Valpo freshman in at least 30 years to open career with five straight double-figure scoring efforts - only two others (Bryce Drew, Erik Buggs) had opened with even three straight ... had his streak of double-digit scoring totals come to an end Nov. 24 at West Virginia, finishing with nine points ... tallied nine points, three assists and three steals in Nov. 28 win at UNLV ... went 4-of-6 from the floor for eight points and added three assists in Dec. 2 win over UC Riverside ... set a season high with seven rebounds to go with nine points Dec. 4 against High Point ... poured in 15 points and matched season best with seven rebounds, also adding three assists without a turnover in Dec. 8 win at George Washington ... tallied seven points, four rebounds and two steals Dec. 17 against Ball State ... registered nine points and four rebounds Dec. 19 at Texas A&M.

Prep: Standout for Whitney Young H.S. in his final two years of high school ... finished senior year fifth in voting for Mr. Basketball in the state of Illinois ... a consensus top-10 player in the Illinois Class of 2018 ... led Whitney Young to the Illinois class 4A state championship in 2017 as a junior and a second straight championship game appearance in 2018 ... averaged nearly 20 points and six rebounds per game as a senior, earning First Team All-State honors from the Chicago Sun-Times, the Chicago Tribune and the IHSA ... a Third Team All-State selection as a junior by the IHSA, averaging 13.6 points and better than five rebounds per game ... played previously at Seton H.S. ... played his AAU basketball for Meanstreets.

Personal: Son of Deanna Liberty ... major is sports management.

Points	22, Concordia Chicago (11/6/18)
Rebounds	7, twice (M.R. 12/8/18)
Assists	4, twice (M.R. 11/21/18)
Steals	3, three times (M.R. 12/4/18)
Blocks	2, High Point (12/4/18)
FG Made	7, Concordia Chicago (11/6/18)
3PT Made	2, three times (M.R. 12/8/18)
FT Made	6, Concordia Chicago (11/6/18)

Men's Basketball Game Notes

Contact: AARON LEAVITT Aaron.Leavitt@valpo.edu Office: 219.464.6953 Cell: 219.476.6680 www.valpoathletics.com Valpo Sports Media Relations Athletics-Recreation Center 1009 Union Street Valparaiso IN 46383

#1 Micah Bradford Guard * 6'2" * 155 lbs. * Junior Bourbonnais, III. Bradley-Bourbonnais H.S.



2018-19: Inactive for first two games of the season ... made season debut Nov. 16 in win over Monmouth ... inactive last eight games.

2017-18: Saw action in 31 games off the bench for the Crusaders, averaging 16.4 minutes/game ... scored 5.1 points/game and finished second on the team with 68 assists ... posted team's best assist/turnover ratio (1.79/1) ... led Crusaders in assists on five occasions ... opened season with career-best 20-point effort in just 16 minutes off the bench in Nov. 10 win over North Park ... went 8-of-12 from the field in the win over the Vikings ... scored eight points apiece in three straight wins Nov. 15-21 at SIUE and against SE Louisiana and Samford ... posted nine points and four rebounds at Northwestern Dec. 14 ... scored eight points in just 12 minutes of action Dec. 18 in victory at Santa Clara ... set new career bests with five rebounds and six assists, committing just one turnover, while also scoring eight points in Jan. 6 win over Southern Illinois ... broke career best the next time out, dishing out seven assists in Jan. 10 win over Drake ... set a new career high for the third straight game Jan. 13 at UNI, tallying nine assists against just one turnover while also scoring eight points ... posted nine points in win over Indiana State Jan. 31 ... hit all four of his free throw attempts in six-point, four-assist effort in Feb. 17 win over Bradley ... totaled eight points and five assists in MVC Tournament game against Missouri State Mar. 1.

2016-17: Appeared in all 33 games for the Crusaders as a freshman, starting on 11 occasions ... averaged 4.0 points in 14 minutes per game ... scored in double figures three times ... started 11 consecutive Horizon League contests for Valpo Jan. 12-Feb. 17, a stretch during which the Crusaders went 9-2 ... opened career with seven points in 14 minutes of run Nov. 11 versus Southern Utah ... tallied 12 points in Nov. 14 win over Coppin State, including a 4-for-4 effort from the foul line ... also grabbed a season-high five rebounds in the win over the Eagles, a mark he would match Feb. 2 at Milwaukee ... scored eight points apiece in wins over Indiana State (Dec. 17) and Chicago State (Dec. 28) ... made first career start at Youngstown State Jan. 12 ... poured in 11 points in Jan. 16 victory over Green Bay ... knocked down a trio of 3-pointers in win against Northern Kentucky Jan. 29 ... scored season-high 14 points in Feb. 2 victory at Milwaukee, going 5-of-8 from the field - including 3-for-4 from 3-point range - in a season-high 32 minutes of action ... handed out season-best four assists and tallied a pair of steals in Feb. 19 win at Detroit Mercy, as well as recording his first career dunk ... came up with highlight reel play against the Titans as well, hitting a 65-footer that didn't count at halftime buzzer as it ricocheted off of the shot clock before falling through the basket.

Prep: A four-year letterwinner for the Boilermakers ... All-Area choice as a senior, averaged 19.2 points, 5.2 rebounds, 3.9 assists and 3 steals per game ... two-time All-Conference selection ... averaged 21 points per game as a junior ... ranked among the top-20 prospects in the Illinois Class of 2016 ... finished career as Bradley-Bourbonnais' all-time leading scorer.

Personal: Son of Barry and Aisha Bradford ... major is communication.

	CAREER HIGHS	2018-19 SEASON HIGHS
Points	20, North Park (11/10/17)	Points
Rebounds	5, three times (M.R. 1/6/18)	Rebounds
Assists	9, at UNI (1/13/18)	Assists
Steals	2, nine times (M.R. 2/24/18)	Steals
Blocks	1, twice (M.R. 1/17/18)	Blocks
FG Made	8, North Park (11/10/17)	FG Made
3PT Made	3, twice (M.R. 2/2/17)	3PT Made
FT Made	4. twice (M.R. 2/17/18)	FT Made

Men's Basketball Game Notes

Contact: AARON LEAVITT Aaron.Leavitt@valpo.edu Office: 219.464.6953 Cell: 219.476.6680 www.valpoathletics.com

Valpo Sports Media Relations Athletics-Recreation Center 1009 Union Street Valparaiso IN 46383

#2 Deion Lavender Guard * 6'3" * 205 lbs. * R-Senior Alton, III. * Marquette Catholic [UAB/Southern Illinois]

Graduate transfer in his final year of eligibility in 2018-19.



2018-19: Opened Valpo career with nine points, three rebounds, two steals and a team-best five assists (against just one turnover) in Nov. 8 win over Concordia University Chicago ... registered eight points and game-high seven assists Nov. 15 versus Western Kentucky ... led all players with 15 points, eight rebounds and five assists in win over Monmouth Nov. 16 ... tallied six points, five rebounds and six assists Nov. 18 against Wake Forest ... named to Myrtle Beach Invitational Honorable Mention All-Tournament Team ... first Valpo player in at least three decades to record five or more assists in each of the season's first four games ... just missed a double-double in Nov. 21 win over SIUE, tallying 10 points and a game-high nine rebounds ... handed out 10 assists without committing a turnover while also adding five points and six rebounds Nov. 24 at West Virginia ... first Valpo player to reach double figures in assists since February of 2007, and first to tally at least 10 assists without a turnover since January of 1997 ... posted nine points, four rebounds, three assists and a team-high four steals in win at UNLV Nov. 28 ... finished with 12 points (6-8 FG), seven rebounds and seven assists Dec. 2 in win over UC Riverside ... finished with eight points, six rebounds and four assists versus High Point Dec. 4 ... reached double figures in assists again Dec. 8 in win over George Washington, handing out 10 assists ... scored eight points against Ball State Dec. 17 ... finished with four points, four rebounds and four assists Dec. 19 at Texas A&M.

UAB: Played two seasons (2016-18) for the Blazers, appearing in 52 games ... started 14 games as a redshirt sophomore in 2016-17 ... led UAB and ranked eighth in Conference USA with 3.4 assists/game in 2016-17 ... also ranked ninth in the conference that season in assist/turnover ratio ... averaged 6.2 points and 2.8 rebounds per game in 2016-17, while also finishing second on the team with 25 steals.

Southern Illinois: Played one season (2014-15) for the Salukis ... appeared in 32 games as a freshman ... started on 13 occasions ... averaged 6.6 points/game and raised his scoring average to 8.6 points/game within MVC play, good for third on the team ... scored in double figures in seven of SIU's final 10 games, averaging 11.2 points/game over that 10-game stretch.

Prep: Played for Marquette Catholic H.S. in Alton, Ill. ... averaged 25.5 points/game as a high school senior ... led his team to a 22-7 overall record and regional championship as a senior.

Personal: Son of DeLeon Lavender.

Points	15, vs. Monmouth (11/16/18)
Rebounds	9, SIUE (11/21/18)
Assists	10, twice (M.R. 12/8/18)
Steals	4, at UNLV (11/28/18)
Blocks	1, at UNLV (11/28/18)
FG Made	7, vs. Monmouth (11/16/18)
3PT Made	2, SIUE (11/21/18)
FT Made	5, vs. Western Kentucky (11/15/18)

Men's Basketball Game Notes

Contact: AARON LEAVITT Aaron.Leavitt@valpo.edu **Office:** 219.464.6953 **Cell:** 219.476.6680 www.valpoathletics.com

Valpo Sports Media Relations Athletics-Recreation Center 1009 Union Street Valparaiso IN 46383

#3 Daniel Sackey Guard * 5'9" * 175 lbs. * Freshman Winnipeg, Manitoba, Canada Thornlea Secondard School



2018-19: Opened Valpo career Nov. 6 with 13 points, four rebounds and three assists off the bench in win over Concordia University Chicago ... scored two points and picked up a steal Nov. 18 against Wake Forest ... scored three points and grabbed a rebound in Nov. 21 win over SIUE ... scored two points and handed out

two assists at West Virginia Nov. 24 ... went a perfect 4-of-4 from the foul line and also grabbed three rebounds Nov. 28 in win at UNLV ... pulled down four rebounds and handed out four assists in win over UC Riverside Dec. 2 ... scored four points and recorded team-best three assists Dec. 17 versus Ball State.

Prep: Played final season of prep basketball for Thornlea Secondary School in Thornhill, Ontario ... earned First Team All-Star honors from the Ontario Scholastic Basketball Association ... ranked #16 in his class in Canada by North Pole Hoops ... selected to the 2018 BioSteel All-Canadian Game ... won the Slam Dunk Contest in the festivities leading up to the game, and then finished with 17 points on 7-of-9 shooting to go with five rebounds and four assists as a starter in the All-Canadian Game ... has represented Canada on the international level as well ... played with the Canadian u17 squad at the 2016 FIBA u17 World Championship in Spain, helping the team to a 6-1 record and a fifth-place finish at the tournament.

Personal: Son of David and Mercy Sackey ... major is kinesiology.

Points	13, Concordia Chicago (11/6/18)
Rebounds	4, twice (M.R. 12/2/18)
Assists	4, UC Riverside (12/2/18)
Steals	1, four times (M.R. 12/19/18)
Blocks	
FG Made	4, Concordia Chicago (11/6/18)
3PT Made	1, SIUE (11/21/18)
FT Made	5, Concordia Chicago (11/6/18)

Men's Basketball Game Notes

Contact: AARON LEAVITT Aaron.Leavitt@valpo.edu Office: 219.464.6953 Cell: 219.476.6680 www.valpoathletics.com

Valpo Sports Media Relations Athletics-Recreation Center 1009 Union Street Valparaiso IN 46383

#4 Bakari Evelyn Guard * 6'2" * 180 lbs. * R-Junior Detroit, Mich./Hillcrest Academy/ Southfield Christian H.S. [Nebraska]



2018-19: Opened season with 12 points, five rebounds and five assists in victory over Concordia University Chicago Nov. 6 ... knocked down three 3-pointers as part of 11-point, four-rebound, four-assist performance against Western Kentucky Nov. 15 ... registered five points and three assists in Nov. 16 win over Monmouth ... led Valpo with 16 points

- 15 of which came after halftime - in Nov. 21 win over SIUE ... knocked down jumper with 11 seconds to go against the Cougars to force overtime ... finished with 10 points, four rebounds and four assists Nov. 24 at West Virginia ... helped cement win at UNLV Nov. 28, hitting 7-of-8 from the foul line over the final four minutes ... finished with 13 points, a team-best five assists and four steals - matching his career high - in the win over the Runnin' Rebels ... scored 10 points and pulled down four rebounds in Dec. 2 win over UC Riverside ... scored nine points Dec. 4 against High Point ... set new career highs for field goals made (10-15) and 3-pointers made (6-9) in finishing with a game-high 27 points in win at George Washington Dec. 8 ... led Valpo with 10 points at Texas A&M Dec. 19.

2017-18: An MVC All-Newcomer Team selection ... the lone Crusader to start all 32 games, averaged 12.6 points/game to rank second on the team ... led Crusaders with 93 assists ... pushed scoring average to a team-best 14.1 points/game in MVC-only play while connecting at a 42.3% clip from 3-point range ... scored in double figures 22 times on the season, including four efforts of at least 20 points ... scored 14 points and handed out season-high seven assists Nov. 15 in win at SIUE ... tallied six assists to go with 13 points in win over Kent State in Savannah, Ga. Nov. 24 ... followed the next night by exploding for career-high 30 points and eight rebounds as Valpo defeated UNCW ... went 8-of-11 from the floor (3-4 3PT) and 11-of-12 from the foul line in win over the Seahawks ... 30 points marked a Valpo single-game high on the season ... named co-MVP of the Savannah Invitational ... hit season-high five 3-pointers (5-6) en route to 19 points Dec. 28 at Indiana State ... went 5-of-7 from the floor, including 4-of-5 from 3-point range, for 14 points in Jan. 6 win over Southern Illinois ... connected on four 3-pointers on his way to 19 points and four steals Jan. 13 at UNI ... scored 20 points in back-to-back games Jan. 27 at Illinois State and Jan. 31 against Indiana State ... also matched season best with four steals against the Redbirds ... recorded season-high nine rebounds Feb. 3 at Southern Illinois ... finished with team-best 22 points Feb. 11 in win over Illinois State, including four 3-pointers ... posted 19 points in home finale against UNI Feb. 20.

2016-17: Sat out season due to NCAA transfer regulations ... retained three seasons of eligibility.

2015-16 (Nebraska): Appeared in 18 games as a freshman for the Cornhuskers ... scored 24 points and grabbed nine rebounds ... knocked down all eight of his free throw attempts ... scored season-best seven points in win over Mississippi Valley State ... scored four points and grabbed two rebounds in Big Ten victory over Rutgers.

Prep: Played as a senior for Hillcrest (Ariz.) Academy, averaging 25.4 points, 5.3 rebounds and 4.3 assists per game ... scored 30 or more points on three occasions ... spent first three seasons at Southfield (Mich.) Christian, helping team to 73-7 record and three consecutive Class D state titles ... averaged 17.4 points and 4.4 assists per game as a junior ... First Team All-State as a sophomore.

Personal: Son of Gerald Evelyn and Sandee Stone ... major is sports management, with a business minor.

CAREER	

Points	30, vs. UNCW (11/25/17)
Rebounds	9, at Southern Illinois (2/3/18)
Assists	7, at SIUE (11/15/17)
Steals	4, three times (M.R. 11/28/18)
Blocks	1, four times (M.R. 11/24/18)
FG Made	10, at George Washington (12/8/18)
3PT Made	6, at George Washington (12/8/18)
FT Made	11, vs. UNCW (11/25/17)

Points	27, at George Washington (12/8/18)
Rebounds	5, Concordia Chicago (11/6/18)
Assists	5, twice (M.R. 11/28/18)
Steals	4, at UNLV (11/28/18)
Blocks	1, at West Virginia (11/24/18)
FG Made	10, at George Washington (12/8/18)
3PT Made	6, at George Washington (12/8/18)
FT Made	7, at UNLV (11/28/18)

Men's Basketball Game Notes

Contact: AARON LEAVITT Aaron.Leavitt@valpo.edu **Office:** 219.464.6953 **Cell:** 219.476.6680 www.valpoathletics.com Valpo Sports Media Relations Athletics-Recreation Center 1009 Union Street Valparaiso IN 46383

#5 Markus Golder

Guard/Forward * 6'6" * 195 lbs. * R-Junior Portland, Ore. * Clackamas H.S. [North Idaho]



2018-19: Went 6-of-9 from the floor for 16 points to go with five rebounds in season-opening win over Concordia University Chicago Nov. 6 ... led Valpo off the bench with 15 points (5-7 FG) and eight rebounds Nov. 15 against Western Kentucky ... scored eight points in win over Monmouth Nov. 16 ... finished with

eight points, five rebounds and three assists Nov. 21 in win over SIUE ... tallied 13 points off the bench and added five rebounds Nov. 24 at West Virginia ... 10-point performance in Nov. 28 win at UNLV included four dunks, two of which were highlight-reel put-back slams ... also blocked a pair of shots in the win over the Runnin' Rebels ... needed just 19 minutes to score 16 points (6-8 FG, 3-4 3-PT) in Dec. 2 win over UC Riverside ... matched career high with three triples against the Highlanders ... scored 14 points on 5-of-7 shooting and grabbed four rebounds Dec. 17 against Ball State.

2017-18: Named to the MVC All-Bench Team ... saw action in all 32 games in his first year with the Crusaders, starting on five occasions ... averaged 22.6 minutes/game ... finished third on the team, averaging 9.5 points/game ... paced Valpo with 138 total rebounds on the year ... led the Crusaders in both 3-point percentage (42.9%) and free throw percentage (83.1%) ... also tallied a team-best 22 dunks on the season ... posted 19 double-figure scoring efforts ... led Valpo in scoring three times, in rebounding on six occasions and in assists five times ... opened Valpo career by scoring in double figures in each of his first three games - the first Crusader to do so since 2009 ... debuted with 12 points and a season-high 10 rebounds in Nov. 10 win over North Park ... followed with 17 points (6-9 FG) and three blocks in Nov. 13 win over Trinity Christian, and 10 points in win at SIUE Nov. 15 ... hit 5-of-7 from the floor for 15 points in Nov. 24 win over Kent State ... tallied 13 points, including a perfect 5-of-5 from the foul line, and four assists in MVC win over Southern Illinois Jan. 6 ... scored season-high 18 points at UNI Jan. 13, finishing 7-of-11 from the floor, including 3-of-5 from 3-point range ... went for 13 points and dished out season-best five assists at Southern Illinois Feb. 3 ... game against the Salukis kicked off a stretch of eight consecutive double-figure scoring efforts to close the season - the longest-such stretch by a Crusader off the bench since the 2002-03 season ... led Crusaders at Evansville Feb. 7 with 15 points (6-10 FG; 3-7 3PT) despite playing just 19 minutes ... went 7-of-10 from the field for 16 points in Feb. 11 win over Illinois State ... paced Crusaders with 16 points (6-8 FG; 2-3 3PT) and also grabbed seven rebounds in victory over Bradley Feb. 17 ... ended regular season with 13 points on 6-of-10 shooting and nine rebounds in Feb. 24 win at Drake.

North Idaho College: Led the team as he averaged 18.9 points per game on 55% shooting from the floor as a redshirt freshman in 2016-17 ... also hit at a 39% clip from 3-point range and 81% from the foul line ... registered 6.6 rebounds per game ... helped lead the way as North Idaho finished the season with a 25-5 record, including a 13-3 mark in Northwest Athletic Conference play, and earned the NWAC East Region title ... redshirted as a freshman in 2015-16.

Prep: A three-year letterwinner for the Cavaliers ... earned First Team All-State and All-League accolades as a senior, leading Clackamas in scoring and rebounding ... helped the Cavaliers to back-to-back appearances in the state playoffs.

	CAREER HIGHS	Personal: Son of Jessicah Golder	201	18-19 SEASON HIGHS
Points	18, at UNI (1/13/18)		Points	16, twice (M.R. 12/2/18)
Rebounds	10, North Park (11/10/17)	major is communication.	Rebounds	8, vs. Western Kentucky (11/15/18)
Assists	5, at Southern Illinois (2/3/18)		Assists	3, SIUE (11/21/18)
Steals	3, twice (M.R. 1/17/18)		Steals	1, seven times (M.R. 12/19/18)
Blocks	3, Trinity Christian (11/13/17)		Blocks	1, Ball St. (12/17/18)
FG Made	7, twice (M.R. 2/11/18)		FG Made	6, twice (M.R. 12/2/18)
3PT Made	3, four times (M.R. 12/2/18)		3PT Made	3, UC Riverside (12/2/18)
FT Made	5, three times (M.R. 11/15/18)		FT Made	5, vs. Western Kentucky (11/15/18)

Men's Basketball Game Notes

Contact: AARON LEAVITT Aaron.Leavitt@valpo.edu **Office:** 219.464.6953 **Cell:** 219.476.6680 www.valpoathletics.com Valpo Sports Media Relations Athletics-Recreation Center 1009 Union Street Valparaiso IN 46383

#12 Langston Stalling Guard * 6'3" * 210 lbs. * Freshman Gary, Ind. Bowman Academy

Walk-on who is attending Valparaiso University on a Lilly Scholarship.

2018-19: Knocked down all four of his free throw attempts in Valpo debut in Nov. 6 win over Concordia University Chicago, finishing with four points and three rebounds in 11 minutes ... played final minute in win over Monmouth Nov. 16 ... grabbed a rebound in two minutes of action at Texas A&M Dec. 19.

Prep: Played at Bowman Academy in Gary, Ind. ... averaged 18.6 points, 4.5 rebounds, 2.6 assists and 2.4 steals as a senior for the Eagles ... averaged 24.2 points, 6.0 rebounds and 5.0 assists as a junior ... class valedictorian.

Personal: Son of Kenneth and Pamela Stalling ... major is biochemistry.

Points	4, Concordia Chicago (11/6/18)
Rebounds	3, Concordia Chicago (11/6/18)
Assists	1, Concordia Chicago (11/6/18)
Steals	
Blocks	1, Concordia Chicago (11/6/18)
FG Made	
3PT Made	
FT Made	4, Concordia Chicago (11/6/18)

Men's Basketball Game Notes

Contact: AARON LEAVITT Aaron.Leavitt@valpo.edu Office: 219.464.6953 Cell: 219.476.6680 www.valpoathletics.com Valpo Sports Media Relations Athletics-Recreation Center 1009 Union Street Valparaiso IN 46383

#14 Jaume Sorolla Center * 7'0" * 240 lbs. * Junior Tortosa, Spain Sunrise Christian [Kan.] Academy



2018-19: Missed first six games of season (ankle) ... was in uniform Nov. 24 at West Virginia for first time on the season, but did not see action ... made his season debut Nov. 28 in win at UNLV, chipping in two points and three rebounds in nine minutes of play ... scored on only field goal attempt in 11 minutes of action in Dec. 2 win over UC Riverside ...

blocked pair of shots and grabbed two boards versus High Point Dec. 4 ... scored three points and grabbed team-best six rebounds in 25 minutes off the bench Dec. 17 against Ball State ... matched career high with three steals at Texas A&M Dec. 19.

2017-18: Saw action in 30 games as a sophomore for Valpo, starting 14 times ... played 16.3 minutes/game, averaging 4.9 points and 3.4 rebounds per game ... led Crusaders with 32 blocked shots ... scored in double figures three times ... after missing season's first two games, scored eight points on 4-of-6 shooting in his debut Nov. 15 in win at SIUE ... approached double-double in win in Savannah over UNCW Nov. 25, finishing with eight points and eight rebounds ... set then-career best in win over Utah State Nov. 28 as part of MWC/MVC Challenge, going 5-of-6 from the field and 6-of-7 from the foul line for 16 points to go with eight rebounds ... reached double figures in the rebounding column at #21 Purdue Dec. 7, grabbing 10 rebounds ... set new career high with 17 points in Jan. 6 win over Southern Illinois, going 5-of-6 from the floor and hitting a career-best seven free throws (7-8) ... needed just 12 minutes to tally his 17 points against the Salukis, becoming the first Valpo player in at least 30 years to score 17 or more points while playing 12 or fewer minutes ... followed the next two games with back-to-back nine-point efforts, including doing so on perfect 4-of-4 shooting from the field Jan. 13 at UNI ... blocked season-high four shots at Evansville Feb. 7, a mark he would match in Feb. 17 home win over Bradley ... posted 12 points on 6-of-7 shooting and also blocked three shots at Loyola Feb. 14 ... pulled down seven rebounds in regular season finale at Drake Feb. 24.

2016-17: Played in 32 games for the Crusaders during his freshman season, starting on nine occasions ... averaged 5.2 points and 4.4 rebounds per game while playing an average of 19.1 minutes per contest ... scored in double figures five times and grabbed at least 10 rebounds twice ... stepped up game within Horizon League play, averaging 6.9 points and 4.9 rebounds per game on 54.8% shooting (2.9 points and 3.6 rebounds per game on 32.6% shooting in non-league play) ... led Crusaders with 30 blocked shots ... finished year tied for sixth in the Horizon League overall and tied for fifth within league play in blocked shots/game ... debuted against Southern Utah Nov. 11 with two points and three rebounds in eight minutes of action ... enjoyed best game of season to that point Dec. 7 at #6/7 Kentucky, coming off the bench to approach a double-double with eight points and nine rebounds ... stodd out in post Dec. 17 in win over Indiana State with eight points and season-high 12 rebounds ... picked up double-double versus Oakland on Jan. 6, finishing with 11 points and 10 rebounds to go with three blocked shots ... scored 12 points on three occasions within league play - Jan. 12 at Youngstown State (6-11 FG), Jan. 22 versus UIC (5-8 FG) and Feb. 9 versus Cleveland State (5-7 FG), all three of which were Valpo wins ... blocked three shots to match season best Jan. 27 against Wright State and Feb. 11 versus Youngstown State ... set new career best at Oakland on Feb. 17 with 14 points on 5-of-6 shooting from the field and 4-of-4 from the foul line ... also tallied nine rebounds against the Golden Grizzlies.

Prep: Spent last year in the United States, playing at Sunrise Christian Academy in Wichita, Kansas ... has represented his native Spain in a number of FIBA competitions, including U16 and U18 European Championships ... most recently, was a member of Spain's gold-medal winning U20 European Championship gold medalist squad in July of 2016, averaging 4.7 points and 2.1 rebounds per game ... was a member of Spain's team at the 2014 U17 World Championships, averaging 7.3 points and 4.6 rebounds per game as the team came in fourth place ... started playing basketball for CB Cantaires ... spent six years playing in the FC Barcelona program.

	CAREER HIGHS	Personal: Son of Paco Sorolla and Ada	2018-	19 SEASON HIGHS
Points	17, Southern Illinois (1/6/18)	Menasanch major is international business.	Points	3, Ball St. (12/17/18)
Rebounds	12, Indiana St. (12/17/16)		Rebounds	6, Ball St. (12/17/18)
Assists	3, Cleveland St. (2/9/17)		Assists	1, Ball St. (12/17/18)
Steals	3, twice (M.R. 12/19/18)		Steals	3, at Texas A&M (12/19/18)
Blocks	4, twice (M.R. 2/17/18)		Blocks	2, High Point (12/4/18)
FG Made	6, twice (M.R. 2/14/18)		FG Made	1, three times (M.R. 12/17/18)
3PT Made			3PT Made	
FT Made	7, Southern Illinois (1/6/18)		FT Made	1, Ball St. (12/17/18)

Men's Basketball Game Notes

Contact: AARON LEAVITT Aaron.Leavitt@valpo.edu **Office:** 219.464.6953 **Cell:** 219.476.6680 www.valpoathletics.com

Valpo Sports Media Relations Athletics-Recreation Center 1009 Union Street Valparaiso IN 46383

#21 Derrik Smits Center * 7'1" * 240 lbs. * R-Junior Zionsville, Ind. Zionsville H.S.



2018-19: Went 8-of-9 from the floor for 18 points and seven rebounds in just 18 minutes off the bench in season-opening win over Concordia University Chicago Nov. 6 ... registered seven points and seven rebounds in Nov. 16 win over Monmouth ... set new career best Nov. 18 against Wake Forest, scoring 23 points (9-16 FG; 5-6 FT) - 19 of which came

in the second half ... also pulled down a team-high seven rebounds against Wake ... named to Myrtle Beach Invitational Honorable Mention All-Tournament Team ... registered 10 points and matched his then-career best with eight rebounds in Nov. 21 win over SIUE ... led Valpo with 20 points (9-12 FG) and seven rebounds, and set a new career high with five blocked shots Nov. 24 at West Virginia ... led all players with 20 points and set a new career best with 12 rebounds in Nov. 28 win over UNLV, picking up first career double-double ... paced Valpo for fourth time in five-game span with 18 points (8-13 FG) in win over UC Riverside Dec. 2, while also grabbing six rebounds ... recorded second double-double in three games, scoring 14 points and matching career high with 12 boards against High Point Dec. 4 ... narrowly missed another double-double, finishing with 11 points and nine rebounds in Dec. 8 win at George Washington ... also handed out assists on consecutive possessions for a pair of key 3-pointers in final three minutes of the win over the Colonials ... registered eight points and six rebounds at Texas A&M Dec. 19.

2017-18: Appeared in all 32 games for the Crusaders as a sophomore, making 18 starts - including each of the final 16 games of the year ... averaged 7.5 points and 3.6 rebounds per game while playing 17.8 minutes per game ... finished second on the team with 21 blocked shots ... scored in double figures on 10 occasions ... surpassed previous career high in season opener, going for 14 points in Nov. 10 win over North Park ... hit all five of his field goal attempts as he finished with 10 points and a career-best eight rebounds in win over Trinity Christian Nov. 13 ... went a perfect 6-for-6 from the floor, finishing with 12 points in Nov. 19 win over SE Louisiana ... totaled 12 points, including 6-of-8 from the fooul line, and six rebounds Dec. 9 at Ball State ... scored in double figures in back-to-back wins in MVC play, posting 11 points Jan. 6 against Southern Illinois and 10 points Jan. 10 win over Drake ... matched career high with six made free throws, going 6-of-8 from the line in 14-point, six-rebound performance against Loyola Jan. 21 ... surpassed career best with 17 points Jan. 27 at Illinois State ... smashed career high in regular season finale at Drake Feb. 24, hitting 10-of-14 from the floor to lead the way with 22 points and six rebounds in the Crusader victory.

2016-17: Appeared in all 33 games for the Crusaders during his first season of action, starting 15 consecutive games Dec. 28-Feb. 17 ... averaged 3.4 points and 2.2 rebounds per game in 12.8 minutes per game of play ... finished second on the team with 17 blocked shots on the year ... scored first career points in nine-point effort in win over Ball State Nov. 27 ... posted strong game to open Horizon League play at UIC Dec. 30, finishing with 11 points on 5-of-8 shooting and six rebounds - both of which were season highs ... would go on to grab six rebounds in a game four more times over the last two-plus months of the season ... hit all three of his field goal attempts to finish with eight points in Jan. 8 win over Detroit Mercy ... tallied nine points in win at Cleveland State Jan. 14 ... blocked season-high three shots in victory over UIC Jan. 22 ... went 5-of-7 from the floor for 10 points and recorded a season-best five assists in Feb. 9 win against Cleveland State ... went 4-for-5 from the field to finish with eight points at Detroit Mercy Feb. 19.

2015-16: Sat out season due to injury ... awarded medical redshirt and maintained four seasons of eligibility.

Prep: Named an Indiana All-Star following his senior year at Zionsville H.S. ... had eight points, five rebounds and three blocks in Indiana's win over Kentucky to clinch two-game series sweep ... averaged 14.9 points, 5.8 rebounds and 2.6 blocks per game as a senior, helping lead Zionsville to 19 wins ... scored 10.6 points per game as a junior ... a two-time All-Conference honoree ... played AAU for Spiece Indy Heat.

	CAREER HIGHS		2018	-19 SEASON HIGHS
Points	23, vs. Wake Forest (11/18/18)	Personal: Son of Rik and Candice Smits father played 12 seasons in the NBA for the	Points	23, vs. Wake Forest (11/18/18)
Rebounds Assists	12, twice (M.R. 12/4/18) 5, Cleveland St. (2/9/17)	Indiana Pacers and was an NBA All-Star	Rebounds Assists	12, twice (M.R. 12/4/18) 2, twice (M.R. 12/8/18)
Steals	2, at Texas A&M $(12/19/18)$	in 1998 major is communication, with a	Steals	2, twice (M.K. 12/8/18) 2, at Texas A&M $(12/19/18)$
Blocks	5, at West Virginia (11/24/18)	minor in business administration.	Blocks	5, at West Virginia (11/24/18)
FG Made	10, at Drake (2/24/18)		FG Made	9, twice (M.R. 11/24/18)
3PT Made FT Made	6, three times (M.R. 12/4/18)		3PT Made FT Made	6, High Point (12/4/18)



Men's Basketball Game Notes

Contact: AARON LEAVITT Aaron.Leavitt@valpo.edu Office: 219.464.6953 Cell: 219.476.6680 www.valpoathletics.com Valpo Sports Media Relations Athletics-Recreation Center 1009 Union Street Valparaiso IN 46383

#23 Mileek McMillan Forward * 6'8" * 220 lbs. * Sophomore Merrillville, Ind. Merrillville H.S.



2018-19: Opened season with three points, three rebounds and two assists in Nov. 6 win over Concordia University Chicago ... tallied seven points and three rebounds Nov. 15 against Western Kentucky ... scored six points Nov. 18 against Wake Forest ... notched six points, including four free throws, in win over SIUE

Nov. 21 ... recorded two points and three rebounds Nov. 24 at West Virginia ... saw first action in a stretch of four games Dec. 8 in win at George Washington, hitting a 3-pointer and adding two steals, a rebound and an assist in nine minutes ... scored six points in 10 minutes off the bench at Texas A&M Dec. 19.

2017-18: Appeared in all 32 games as a freshman for the Crusaders, starting each of the season's final 18 games ... played 10.6 minutes/ game, averaging 3.2 points and 1.4 rebounds per contest ... shot 36.4% from 3-point range for the season ... debuted for Valpo with eight points and a season-high seven rebounds Nov. 10 in win over North Park ... hit all three of his field goal attempts to finish with seven points in win over Samford Nov. 21 ... tallied six points at UC Riverside Dec. 20 ... debuted in MVC play with six points in 30 minutes of action Dec. 31 against Missouri State ... enjoyed best shooting performance of his rookie year Jan. 24 against Evansville, knocking down 4-of-5 3-point attempts for a season-best 12 points ... averaged 6.7 ppg over stretch of three MVC games Feb. 14-20.

Prep: Played AAU for Indiana Elite ... key contributor to Merrillville's success as a junior, averaging nearly seven rebounds per game for the Pirates as they finished the year with a 22-2 record ... stood out at the Indiana Top 80 camp last October, being named the camp's Mr. Defender.

Personal: Son of Greg Lewis and Latina Cross ... major is sports management.

CAREER HI	GHS
-----------	-----

Points	12, Evansville (1/24/18)
Rebounds	7, North Park (11/10/17)
Assists	2, twice (M.R. 11/6/18)
Steals	3, Drake (1/10/18)
Blocks	2, Concordia Chicago (11/6/18)
FG Made	4, Evansville (1/24/18)
3PT Made	4, Evansville (1/24/18)
FT Made	4, twice (M.R. 11/21/18)

Points	7, vs. Western Kentucky (11/15/18)
Rebounds	3, three times (M.R. 11/24/18)
Assists	2, Concordia Chicago (11/6/18)
Steals	2, at George Washington (12/8/18)
Blocks	2, Concordia Chicago (11/6/18)
FG Made	2, three times (M.R. 12/19/18)
3PT Made	1, three times (M.R. 12/19/18)
FT Made	4, SIUE (11/21/18)

Men's Basketball Game Notes

Contact: AARON LEAVITT Aaron.Leavitt@valpo.edu **Office:** 219.464.6953 **Cell:** 219.476.6680 www.valpoathletics.com Valpo Sports Media Relations Athletics-Recreation Center 1009 Union Street Valparaiso IN 46383

#33 John Kiser Guard/Forward * 6'5" * 205 lbs. * Junior Noblesville, Ind. Noblesville H.S.



2018-19: Kicked off season with six points and tied for team-high honors with seven rebounds in season-opening win over Concordia University Chicago Nov. 6 ... scored four points and grabbed three rebounds in Nov. 16 win over Monmouth ... played final two minutes of Dec. 2 win over UC Riverside, grabbing a rebound and knocking down both ends of a critical 1-and-1.

2017-18: Received scholarship following freshman year ... saw action in 26 games as a sophomore, starting three times ... averaged 18.2 minutes/game and grabbed 3.7 rebounds/game ... averaged seven points per game over the season's first five victories, scoring at least five points in all five games ... opened year with eight points in win over North Park Nov. 10 ... set new career bests with nine points and nine rebounds in Nov. 13 victory over Trinity Christian ... connected on a pair of 3-pointers for six points in Nov. 19 win against SE Louisiana ... finished with five points, six rebounds and a career-best three assists Nov. 21 in win over Samford ... grabbed six rebounds apiece in consecutive starts Dec. 14 at Northwestern and Dec. 18 at Santa Clara, scoring six points in the latter game as well ... after missing six games with an ankle injury, returned to action Jan. 21 against Loyola and pulled down six boards ... tallied seven boards Jan. 27 at Illinois State ... posted six points and six rebounds Feb. 7 at Evansville ... matched career high with nine rebounds Feb. 11 in home win over Illinois State ... followed the next time out with eight rebounds Feb. 14 at Loyola ... named an MVC Honorable Mention Scholar-Athlete.

2016-17: Walk-on saw action in 25 games in his first season with the Crusaders, earning a start Mar. 4 against Milwaukee at the Horizon League Championship ... played an average of 9.8 minutes/game, a mark which increased to 15.4 minutes/game over the season's final 10 games ... finished freshman year with 45 points scored and 53 rebounds, shooting 56.3% from the field ... debuted for Valpo with an assist Nov. 12 in win over Trinity Christian ... not only scored first career basket, but went 4-for-4 from the floor for eight points in Dec. 28 victory over Chicago State ... would match season high with eight points in the Horizon League Championship against Milwaukee Mar. 4 - leading the Crusaders in scoring - and in NIT action at Illinois on Mar. 14, where he went 4-for-6 from the field ... scored four points and grabbed five rebounds in Jan. 12 win at Youngstown State ... pulled down five boards and recorded a pair of steals at Green Bay Feb. 4 ... registered six rebounds in season-high 26 minutes of play in regular season finale at Northern Kentucky Feb. 26 ... totaled a season-best seven rebounds to go with his team-high eight points in league tournament play versus Milwaukee.

Prep: Averaged 21.2 points per game as a senior for the Millers, helping lead the team to a 14-9 record ... also averaged 6.9 rebounds and 3.3 assists per game ... played in the Hoosier Reunion Classic All-Star Game ... named an Indiana Junior All-Star following his junior season.

Personal: Son of Brian and Christina Kiser ... major is mechanical engineering.

2, SE Louisiana (11/19/17)

4, twice (M.R. 11/13/17)

CAREER HIGHS Points 9, Trinity Christian (11/13/17) Rebounds 9, twice (M.R. 2/11/18) Assists 3, Samford (11/21/17) Steals 2, twice (M.R. 11/13/17) Blocks 2, Illinois St. (2/11/18) FG Made 4, twice (M.R. 3/14/17)

3PT Made

FT Made

Points	6, Concordia Chicago (11/6/18)
Rebounds	7, Concordia Chicago (11/6/18)
Assists	2, Concordia Chicago (11/6/18)
Steals	1, Concordia Chicago (11/6/18)
Blocks	1, SIUE (11/21/18)
FG Made	3, Concordia Chicago (11/6/18)
3PT Made	
FT Made	2, twice (M.R. 12/19/18)

Men's Basketball Game Notes

Contact: AARON LEAVITT Aaron.Leavitt@valpo.edu Office: 219.464.6953 Cell: 219.476.6680 www.valpoathletics.com Valpo Sports Media Relations Athletics-Recreation Center 1009 Union Street Valparaiso IN 46383

#35 Ryan Fazekas Guard/Forward * 6'7" * 200 lbs. * R-Junior Chesterton, Ind. * Marquette Catholic H.S. [Providence]



2018-19: Opened Valpo career with 18 points (6-8 FG; 3-4 3PT) and tied for team-high honors with seven rebounds in win over Concordia University Chicago Nov. 6 ... scored 14 points and grabbed four rebounds Nov. 15 against Western Kentucky ... tallied 13 points, including three 3-pointers, and pulled down four

boards in Nov. 16 win over Monmouth ... posted seven points and five rebounds Nov. 18 against Wake Forest ... named to Myrtle Beach Invitational Honorable Mention All-Tournament Team ... knocked down pair of 3-pointers, finishing with 10 points and five rebounds in Nov. 21 win over SIUE ... went 5-of-6 from the field, including 3-of-4 from 3-point range, in 15-point effort at West Virginia Nov. 24 ... grabbed nine rebounds, six of which came on the offensive end, in Nov. 28 win at UNLV ... went 4-of-6 from the 3-point line in 14-point effort Dec. 2 in win over UC Riverside ... hit pair of 3-pointers in eight-point effort Dec. 4 against High Point, including triple which tied game with 19 seconds to play ... set new collegiate high with 22 points, including six 3-pointers, in Dec. 8 win at George Washington ... scored 16 of his 22 points in the second half, including 3-pointers on back-to-back possessions with three minutes to go to turn a tie game into a five-point lead and both ends of a key 1-and-1 with 17 seconds remaining ... also pulled down eight rebounds against the Colonials ... led Valpo with 19 points, hitting 4-of-5 of his two-point attempts and 8-of-9 from the foul line, and grabbed five rebounds Dec. 17 against Ball State.

2017-18: Sat out season due to NCAA transfer regulations ... retained two seasons of eligibility.

Providence: Appeared in 58 games in his two years with the Friars, making 19 starts ... scored 232 points over his two seasons, including 56 3-pointers, and also grabbed 100 rebounds ... scored in double figures seven times, including a career-best 17 points on five 3-pointers as a freshman against Brown.

Prep: Standout at Marquette Catholic H.S. ... helped lead the Blazers to the 1A state championship in 2014 – where he scored 34 points, including a title-game record seven 3-pointers ... also helped Marquette Catholic to a repeat appearance in the state title game in 2015 ... averaged 25 points, 10 rebounds and four assists per game as a senior ... named an Indiana All-Star following his senior year, as well as a Indiana Junior All-Star after junior campaign ... was nominated for the 2015 McDonald's All-American team ... ranked the fourth-best prospect in Indiana in his class by ESPN.com ... played AAU for Mean Streets.

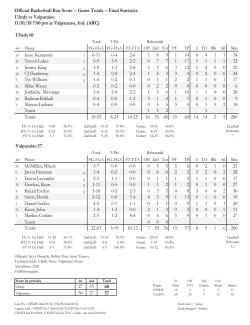
Personal: Son of Bill and Margaret Fazekas ... major is business management.

Points	22, at George Washington (12/8/18)
Rebounds	9, at UNLV (11/28/18)
Assists	3, at Texas A&M (12/19/18)
Steals	1, three times (M.R. 11/18/18)
Blocks	1, High Point (12/4/18)
FG Made	7, at George Washington (12/8/18)
3PT Made	6, at George Washington (12/8/18)
FT Made	8, Ball St. (12/17/18)

Men's Basketball Game Notes

Contact: AARON LEAVITT Aaron.Leavitt@valpo.edu **Office:** 219.464.6953 **Cell:** 219.476.6680 www.valpoathletics.com Valpo Sports Media Relations Athletics-Recreation Center 1009 Union Street Valparaiso IN 46383

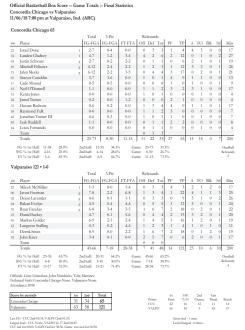
Exhibition Game Thursday, Nov. 1, 2018 Ulndy 60, Valpo 57



Game #3 Friday, Nov. 16, 2018 Valpo 64, Monmouth 53

Va	paraiso 64 • 2-1		Total	3.Pre			bound								
AV4	Player			FG-FGA				Tot	PF	TP		TO	Blk	Stl	Min
21	Dernik Smits			0-0	1-2	2	5	7	3	7	1	5	1	1	28
00	Javon Freeman			1-3	3-6	2	2	- 4	1	12	3	1	0	2	29
02	Deion Lavender		7-8	0.1	1-2	1	7	8	3	15	5	4	0	1	30
04	Bakari Evelyn			1.5	0-1	0	1	- 1	1	5	3	1	- 0	2	33
35	Ryan Fazekas		5-12	3-8	0-0	1	3	- 4	1	13	0	1	0	0	30
01	Micah Bradford		0-0	0-0	0-0	0	0	- 0	0	0	0	1	0	0	3
03	Daniel Sackey		0-1	0-0	0-0	0	0	- 0	0	0	0	1	0	0	7
05	Markus Golder		2-8	2-5	2-2	1	1	2	2	8	1	2	0	0	21
12	Langston Stalling		0-0	0-0	0-0	0	0	- 0	0	0	0	0	0	0	1
23	Mileek McMillan		0-0	0-0	0-0	0	1	- 1	4	0	0	2	0	0	3
33	John Kiser		2-2	0-0	0-0	0	3	3	0	4	1	0	0	0	15
	Team					1	2	3							
	Totals		25-50	7-22	7-13	8	25	33	15	64	14	18	1	6	200
	FG % 1st Half: 11-26 4	12.3%	2nd half: 1	4-24 58	.3% Ga	ame:	25-50	5	0.0%						Deadhal
		21.4%					7-22		1.8%						Rebound
	FT % 1st Half: 4-8 5	50.0%	2nd half:	3-5 60	.0% Gd	ame:	7-13	5	3.8%						0
	Player		Total FG-FGA	3-Ptr FG-FGA	FT-FTA		bound Def		PF	TP	Α	то	Blk	Stl	Min
A14			FG-FGA	FG-FGA		Off	Def	Tot							
444 04	Player Mustapha Traore Ray Salnave		FG-FGA 7-7		FT-FTA 0-0 2-2			Tot 3	PF 3	14	A 1 0	TO 2 2	Blk 0	Stl 1	Min 21 19
444 04	Mustapha Traore Ray Salnave		FG-FGA 7-7 2-7	FG-FGA 0-0	0-0	Off 2	Def 1	Tot 3 2	3	14 7	1	2	0	1	21
04 00 03	Mustapha Traore		FG-FGA 7.7 2.7 2.8	FG-FGA 0-0 1-3	0-0 2-2	Off 2 1	Def 1	Tot 3	3	14	1	2	- 0	1	21 19
04 00 03 05	Mustapha Traore Ray Salnave Deion Hammond		FG-FGA 2-7 2-8 2-8	FG-FGA 0-0 1-3 1-5	0-0 2-2 3-5	Off 2 1 0	Def 1 1 2	Tot 3 2 2	3 0 3	14 7 8	1 0 1	2 2 2	0	1 1 0	21 19 28
04 00 03 05 24	Mustapha Traore Ray Salnave Deion Hammond Nick Rutherford		FG-FGA 2-7 2-8 2-8	FG-FGA 0-0 1-3 1-5 0-1	0-0 2-2 3-5 0-0	Off 2 1 0 0	Def 1 2 3	Tot 3 2 2 3	3 0 3 1	14 7 8 4	1 0 1	2 2 2 1	0 0 0	1 1 0	21 19 28 29
444 00 03 05 24 02	Mustapha Traore Ray Salnave Deion Hammond Nick Rutherford Louie Pillari		FG-FGA 2-7 2-8 2-8 2-8 2-5	FG-FGA 0-0 1-3 1-5 0-1 1-4	0-0 2-2 3-5 0-0 0-0	Off 2 1 0 0 0	Def 1 2 3 3	Tot 3 2 2 3 3	3 0 3 1 2	14 7 8 4 5 2 2	1 0 1 1 0	2 2 2 1	0 0 0 0	1 1 0 1 0	21 19 28 29 19
04 00 03 05 24 10	Mustapha Traore Ray Salnave Deion Hammond Nick Rutherford Louie Pillari Melik Martin		FG-FGA 2-7 2-8 2-8 2-8 2-5 1-1	FG-FGA 0-0 1-3 1-5 0-1 1-4 0-0	0-0 2-2 3-5 0-0 0-0 0-0	Off 2 1 0 0 0 1	Def 1 2 3 3 0	Tot 3 2 3 3 1	3 0 3 1 2 1	14 7 8 4 5 2	1 0 1 1 0 0	2 2 2 1 1 0	0 0 0 0 0 0	1 1 0 1 0 0	21 19 28 29 19 14
444 00 03 05 02 10 11	Mustapha Traore Ray Salnave Deion Hammond Nick Rutherford Louie Pillari Melik Martin Trevon Gross Jr.		FG-FGA 7-7 2-7 2-8 2-8 2-5 1-1 1-3	FG-FGA 0-0 1-3 1-5 0-1 1-4 0-0 0-2	0-0 2-2 3-5 0-0 0-0 0-0 0-0 0-0	Off 2 1 0 0 0 1 0	Def 1 2 3 3 0 0	Tot 3 2 3 3 1 0 0 2	3 0 3 1 2 1 1	14 7 8 4 5 2 2	1 0 1 1 0 0 0 0	2 2 2 1 1 0 0	0 0 0 0 0 0 0	1 0 1 0 0 0 2 1	21 19 28 29 19 14 4
04 00 03 05 24 02 10 11 13	Mustapha Traore Ray Salnave Deion Hammond Nick Rutherfond Louie Pillari Melik Martin Trevon Gross Jr. George Papas Marcus McClary Dave Calloway Jr.		FG-FGA 7-7 2-8 2-8 2-8 2-5 1-1 1-3 2-6 0-0 0-0 0-0	FG-FGA 0-0 1-3 1-5 0-1 1-4 0-0 0-2 1-3 0-0 0-0	0-0 2-2 3-5 0-0 0-0 0-0 0-0 0-0 0-0 0-0 0-0 0-0 0	Off 2 1 0 0 0 1 0 0 0 0 0 0 0 0 0	Def 1 2 3 3 0 0 0 0 2 0	Tot 3 2 3 3 1 0 0 2 0	3 0 3 1 2 1 1 0 2 0	14 7 8 4 5 2 2 2 5 0 0	1 0 1 0 0 0 3 0 0 0 0	2 2 1 1 0 0 0 0 0 0	0 0 0 0 0 0 1 0	1 0 1 0 0 0 2 1 0	21 19 28 29 19 14 4 15 13 2
444 00 03 05 24 02 10 11 13 14	Mustapha Traore Ray Salnave Deion Hammood Nick Rutherford Louie Pillari Melik Martin Trevon Groos Jr. George Papas Marcus McClary Dave Calloway Jr. Michael James Jr.		FG-FGA 7-7 2-7 2-8 2-8 2-5 1-1 1-3 2-6 0-0 0-0 0-0 0-1	FG-FGA 0-0 1-3 1-5 0-1 1-4 0-0 0-2 1-3 0-0 0-2 1-3 0-0 0-0 0-0 0-0	0-0 2-2 3-5 0-0 0-0 0-0 0-0 0-0 0-0 0-0 0-0 0-0 0	Off 2 1 0 0 0 1 0 0 0 0 0 0 0 0 0 0	Def 1 2 3 3 0 0 0 0 2 0 0 0 0 0 0 0 0 0 0 0 0 0	Tot 3 2 3 3 1 0 0 2 0 0 0	3 0 3 1 2 1 1 0 2 0 0 0	14 7 8 4 5 2 2 2 5 0 0 0 0	1 0 1 1 0 0 0 0 3 0 0 0 0 0 0 0	2 2 1 1 0 0 0 0 0 0 0 0 0 0	0 0 0 0 0 0 1 0 0 0 0 0	1 0 1 0 0 2 1 0 0 0 0 0 0 0	21 19 28 29 19 14 4 15 13 2 2 2
04 00 03 05 24 02 10 11 13 14 15 21	Mustapha Traore Ray Salnave Deion Hammond Nick Ratherford Louie Pillari Melik Martin Trevon Gross Jr. George Papas Marcus McClary Dave Calloway Jr. Michael James Jr. Nikkei Rutty		FG-FGA 7-7 2-8 2-8 2-8 2-5 1-1 1-3 2-6 0-0 0-0 0-0 0-1 0-1	FG-FGA 0-0 1-3 1-5 0-1 1-4 0-0 0-2 1-3 0-0 0-0 0-0 0-0 0-0 0-0	0-0 2-2 3-5 0-0 0-0 0-0 0-0 0-0 0-0 0-0 0-0 0-0 0	Off 2 1 0 0 1 0 0 0 0 0 0 0 0 2	Def 1 1 2 3 3 0 0 0 2 0 0 1	Tot 3 2 2 3 3 1 0 0 0 2 0 0 0 3	3 0 3 1 2 1 1 1 0 2 0 0 0 0	14 7 8 4 5 2 2 5 0 0 0 0 2	1 0 1 1 0 0 0 3 0 0 0 0 0 0 0 0 0 0 0 0	2 2 1 1 0 0 0 0 0 0 0 0 0 1	0 0 0 0 0 0 1 0 0 0 0 0 0 0 0 0	1 1 0 1 0 0 2 1 0 0 0 0 0 0 0 0	21 19 28 29 19 14 4 15 13 2 2 2 15
444 00 03 05 24 02 10 11 13 14 15 21 25	Mustapha Traore Ray Salnave Doion Hammond Nick Rutherford Louie Pillari Melik Martin Tervon Groos Jr. George Papas Marcus McClary Dave Calloway Jr. Michael James Jr. Nikkie Rutty Samuel Chaput		FG-FGA 7.7 2.8 2.8 2.5 1.1 1.3 2.6 0.0 0.0 0.1 0.1 0.2	FG-FGA 0-0 1-3 1-5 0-1 1-4 0-0 0-2 1-3 0-0 0-0 0-0 0-0 0-0 0-0 0-0 0-0	0-0 2-2 3-5 0-0 0-0 0-0 0-0 0-0 0-0 0-0 0-0 0-0 0	Off 2 1 0 0 1 0 0 0 0 0 0 0 0 0 0 2 0 0	Def 1 1 2 3 3 0 0 0 2 0 0 0 1 1 1	Tot 3 2 2 3 3 3 1 0 0 0 2 0 0 0 3 1	3 0 3 1 2 1 1 0 2 0 0 0 0 0 0	14 7 8 4 5 2 2 5 0 0 0 0 0 2 0	1 0 1 1 0 0 0 0 3 0 0 0 0 0 0 0 0 0 0 0	2 2 2 1 1 0 0 0 0 0 0 0 0 1 1	0 0 0 0 0 0 1 0 0 0 0 0 0 0 0 0	1 0 1 0 0 2 1 0 0 0 0 0 0 0 0 0 0 0	21 19 28 29 19 14 4 15 13 2 2 2 15 10
444 00 03 05 24 02 10 11 13 14 15 21 25	Mustapha Traore Ray Salnave Decon Hammond Nick Rutherfond Louise Pillni Melik Martin Trevon Gross Jr. George Papas Marcus McClary Dave Calloway Jr. Michael James Jr. Nikkei Ruty Samuel Chaput Daigo Quinn		FG-FGA 7-7 2-8 2-8 2-8 2-5 1-1 1-3 2-6 0-0 0-0 0-0 0-1 0-1	FG-FGA 0-0 1-3 1-5 0-1 1-4 0-0 0-2 1-3 0-0 0-0 0-0 0-0 0-0 0-0	0-0 2-2 3-5 0-0 0-0 0-0 0-0 0-0 0-0 0-0 0-0 0-0 0	Off 2 1 0 0 0 1 0 0 0 0 0 0 0 0 0 0 0 1 0 0 1 0 0 0 0 0 0 0 0 0 0 0 0 0	Def 1 1 2 3 0 0 0 0 0 0 0 0 1 1 6	Tot 3 2 3 3 1 0 0 0 2 0 0 0 3 1 7	3 0 3 1 2 1 1 1 0 2 0 0 0 0	14 7 8 4 5 2 2 5 0 0 0 0 2	1 0 1 1 0 0 0 3 0 0 0 0 0 0 0 0 0 0 0 0	2 2 1 1 0 0 0 0 0 0 0 1 1 1 1	0 0 0 0 0 0 1 0 0 0 0 0 0 0 0 0	1 1 0 1 0 0 2 1 0 0 0 0 0 0 0 0	21 19 28 29 19 14 4 15 13 2 2 2 15
444 00 03 05 24 02 10 11 13 14 15 21 25	Mustapha Traore Ray Salnave Doion Hammond Nick Rutherfond Louis Pilini Melik Mariin Trevon Gross Jr. George Papas Marcus McClary Dave Calloway Jr. Michael James Jr. Nikkei Ratty Samuel Chaput Diago Quinn Team		FG-FGA 7.7 2.8 2.8 2.5 1-1 1.3 2.6 0.0 0.0 0.1 0.1 0.1 2.4	FG-FGA 0-0 1-3 1-5 0-1 1-4 0-0 0-2 1-3 0-0 0-0 0-0 0-0 0-0 0-0 0-0 0-0	0-0 2-2 3-5 0-0 0-0 0-0 0-0 0-0 0-0 0-0 0-0 0-0 2-2 0-0 0-0	Off 2 1 0 0 1 0 0 0 0 0 0 0 2 0 0 1 0 0 1 0	Def 1 1 2 3 3 0 0 0 0 0 0 0 0 0 1 1 6 3	Tot 3 2 3 3 1 0 0 0 2 0 0 0 3 1 7 3	3 0 3 1 2 1 1 0 2 0 0 0 0 0 0 2 2	14 7 8 4 5 2 2 5 0 0 0 0 2 0 4	1 0 1 1 0 0 0 0 0 0 0 0 0 0 0 0 0 0 0 0	2 2 2 2 1 1 1 0 0 0 0 0 0 0 0 0 0 0 1 1 1 1	0 0 0 0 0 0 0 0 0 0 0 0 0 0 0 0 0	1 1 0 1 0 0 0 0 0 0 0 0 0 0 0 0 1	21 19 28 29 19 14 4 15 13 2 2 15 10 9
444 00 03 05 24 02 10 11 13 14 15 21 25	Mustapha Traore Ray Salnave Decon Hammond Nick Rutherfond Louise Pillni Melik Martin Trevon Gross Jr. George Papas Marcus McClary Dave Calloway Jr. Michael James Jr. Nikkei Ruty Samuel Chaput Daigo Quinn		FG-FGA 7.7 2.8 2.8 2.5 1.1 1.3 2.6 0.0 0.0 0.1 0.1 0.2	FG-FGA 0-0 1-3 1-5 0-1 1-4 0-0 0-2 1-3 0-0 0-0 0-0 0-0 0-0 0-0 0-0 0-0	0-0 2-2 3-5 0-0 0-0 0-0 0-0 0-0 0-0 0-0 0-0 0-0 0	Off 2 1 0 0 0 1 0 0 0 0 0 0 0 0 0 0 0 1 0 0 0 1 0 0 0 0 0 0 0 1 0 0 0 0 0 0 0 0 0 0 0 0 0	Def 1 1 2 3 0 0 0 0 0 0 0 0 1 1 6	Tot 3 2 3 3 1 0 0 0 2 0 0 0 3 1 7	3 0 3 1 2 1 1 0 2 0 0 0 0 0 0 2 2	14 7 8 4 5 2 2 5 0 0 0 0 0 2 0	1 0 1 1 0 0 0 0 3 0 0 0 0 0 0 0 0 0 0 0	2 2 1 1 0 0 0 0 0 0 0 1 1 1 1	0 0 0 0 0 0 1 0 0 0 0 0 0 0 0 0	1 0 1 0 0 2 1 0 0 0 0 0 0 0 0 0 0 0	21 19 28 29 19 14 4 15 13 2 2 2 15 10
444 00 03 05 24 02 10 11 13 14 15 21 25	Marapha Traore Ray Salnave Deion Hammond Nick Rutherford Louis Pillini Melik Mariin Trevon Groos Jr. George Papas Marcus McClary Dave Calloway Jr. Michael James Jr. Nikkei Rutty Samuel Chaput Diago Quinn Team Totals		FG-FGA 7-7 2-7 2-8 2-8 2-8 2-8 2-5 1-1 1-3 2-6 0-0 0-0 0-1 0-1 0-1 0-1 0-2 2-4 21-53	FG-FGA 0-0 1-3 1-5 0-1 1-4 0-0 0-2 1-3 0-0 0-0 0-0 0-0 0-0 0-0 0-0 0-0 0-0 0	0.0 2.2 3.5 0.0 0.0 0.0 0.0 0.0 0.0 0.0 0.0 0.0 0	Off 2 1 0 0 0 0 0 0 0 0 0 0 0 0 0 0 0 0 0 0	Def 1 1 2 3 3 0 0 0 0 0 0 0 0 0 1 1 6 3	Tot 3 2 2 3 3 1 0 0 2 0 0 0 3 1 7 3 30	3 0 3 1 2 1 1 0 2 0 0 0 0 0 0 2 2	14 7 8 4 5 2 2 5 0 0 0 0 2 0 4	1 0 1 1 0 0 0 0 0 0 0 0 0 0 0 0 0 0 0 0	2 2 2 2 1 1 1 0 0 0 0 0 0 0 0 0 0 0 1 1 1 1	0 0 0 0 0 0 0 0 0 0 0 0 0 0 0 0 0	1 1 0 0 0 0 2 1 0 0 0 0 0 0 1 7	21 19 28 29 19 14 4 15 13 2 2 15 10 9
444 00 03 05 24 02 10 11 13 14 15 21 25	Marapha Tarore Raya Salanze Raya Salanze Nika Rutharford Nika Rutharford Maran McClary Dave Calloway Je Maran McClary Dave Calloway Je McClary Dave Calloway Je McClary McClary Dave Calloway Je McClary Dave Calloway Je McClary McClary Dave Calloway Je McClary Mc		FG-FGA 7-7 2-7 2-8 2-8 2-8 2-8 2-5 1-1 1-3 2-6 0-0 0-0 0-1 0-1 0-2 2-4 21-53 20d half 1	FG-FGA 0-0 1-3 1-5 0-1 1-4 0-0 0-2 1-3 0-0 0-2 1-3 0-0 0-0 0-0 0-0 0-0 0-0 0-0 0	0-0 2-2 3-5 0-0 0-0 0-0 0-0 0-0 0-0 0-0 0-0 2-2 0-0 0-0	Off 2 1 0 0 0 0 0 0 0 0 0 0 0 0 0	Def 1 1 2 3 3 0 0 0 0 2 0 0 1 1 6 3 23	Tot 3 2 2 3 3 1 0 0 0 0 0 0 0 0 3 1 7 3 30 30 30 30 30 30 30 30 30	3 0 3 1 2 1 1 0 2 0 0 0 0 0 2 15	14 7 8 4 5 2 2 5 0 0 0 0 2 0 4	1 0 1 1 0 0 0 0 0 0 0 0 0 0 0 0 0 0 0 0	2 2 2 2 1 1 1 0 0 0 0 0 0 0 0 0 0 0 1 1 1 1	0 0 0 0 0 0 0 0 0 0 0 0 0 0 0 0 0	1 1 0 0 0 0 2 1 0 0 0 0 0 0 1 7	21 19 28 29 19 14 4 4 15 13 2 2 2 2 15 10 0 9 200 Deathal Rebound
444 00 03 05 24 02 10 11 13 14 15 21 25	Mustaphe Tazore Ray Salanze Deion Hammond Nick Rutherford Louie Pillari Melik Marini Tierong Grongs Papas Marcus McClary Dawe Calloway Jr. Michael James Jr. Nikkei Rutty Samuel Chaput Diago Quinn Team Team Team Teal Pillari Lo 28 21 Salari Chaput Salari Chaput Samuel Chaput Samuel Chaput Samuel Chaput Samuel Chaput Salari Li Chaput Salari Chaput Sala	55.7%	FG-FGA 7-7 2-8 2-8 2-5 1-1 1-3 2-6 0-0 0-0 0-1 0-1 0-2 2-4 21-53 2ad half 1 2ad half 1	FG-FGA 0-0 1-3 1-5 0-1 1-4 0-0 0-2 1-3 0-0 0-2 1-3 0-0 0-0 0-0 0-0 0-0 0-0 0-0 0	0.0 2.2 3.5 0.0 0.0 0.0 0.0 0.0 0.0 0.0 0.0 0.0 0	Off 2 1 0 0 0 0 0 0 0 0 0 0 0 0 0	Def 1 1 2 3 3 0 0 0 0 0 0 0 0 0 0 1 1 1 3 3 0 0 0 0 0 1 1 2 3 3 0 0 0 0 0 1 1 2 3 3 0 0 0 0 0 0 1 1 1 2 3 3 0 0 0 0 0 0 1 1 1 1 2 3 3 0 0 0 0 0 0 1 1 1 1 1 1 1 1 1 1 1 1 1	Tot 3 2 2 3 3 1 0 0 0 0 0 0 0 0 0 0 0 3 1 7 3 30 1 7 3 30 3 2 2 3 3 3 1 0 0 0 0 0 0 3 3 3 1 0 0 0 0 0 0 0 0 0 0 0 0 0	3 0 3 1 2 1 1 1 0 2 0 0 0 0 0 0 2 15 8.6%	14 7 8 4 5 2 2 5 0 0 0 0 2 0 4	1 0 1 1 0 0 0 0 0 0 0 0 0 0 0 0 0 0 0 0	2 2 2 2 1 1 1 0 0 0 0 0 0 0 0 0 0 0 1 1 1 1	0 0 0 0 0 0 0 0 0 0 0 0 0 0 0 0 0	1 1 0 0 0 0 2 1 0 0 0 0 0 0 1 7	21 19 28 29 19 14 4 15 13 2 2 15 10 9 200 Deathal
444 00 03 05 24 02 10 11 13 14 15 21 25 32	Manaphe Trace Ray Salnave Devin Hammond Nack Ratherford Lenie Pillari Milki Martin Milki Martin Tareva Gross Jr. George Papas Marcas McClary Dave Calloway Jr. Michael James Jr. Michael James Jr. Michael James Jr. Machael James Jr. Machael James Jr. Machael James Jr. Daga Quinn Team Team Team Team College Statilation 1.12 PT/5 tor Half 2.22 K	55.7% 8.3% 00.0%	FG-FGA 7.7 2.8 2.8 2.5 1-1 1-3 2.6 0.0 0.0 0.0 0.0 0.0 0.0 0.0 0.0 0.0 0	FG-FGA 0-0 1-3 1-5 0-1 1-4 0-0 0-2 1-3 0-0 0-2 1-3 0-0 0-0 0-0 0-0 0-0 0-0 0-0 0	0.0 2.2 3.5 0.0 0.0 0.0 0.0 0.0 0.0 0.0 0.0 0.0 0	Off 2 1 0 0 0 0 0 0 0 0 0 0 0 0 0	Def 1 1 2 3 3 0 0 0 0 0 0 0 0 0 0 1 1 1 2 3 3 0 0 0 0 0 1 1 2 3 3 0 0 0 0 0 1 1 2 3 3 0 0 0 0 0 1 1 1 1 2 3 3 0 0 0 0 0 1 1 1 1 1 1 1 1 1 1 1 1 1	Tot 3 2 2 3 3 1 0 0 0 0 0 0 0 0 0 0 0 3 1 7 3 30 1 7 3 30 3 2 2 3 3 3 1 0 0 0 0 0 0 3 3 3 1 0 0 0 0 0 0 0 0 0 0 0 0 0	3 0 3 1 2 1 1 0 0 0 0 0 0 0 2 2 15 8.6% 2.2%	14 7 8 4 5 2 2 5 0 0 0 0 2 0 4	1 0 1 1 0 0 0 0 0 0 0 0 0 0 0 0 0 0 0 0	2 2 2 2 1 1 1 0 0 0 0 0 0 0 0 0 0 0 1 1 1 1	0 0 0 0 0 0 0 0 0 0 0 0 0 0 0 0 0	1 1 0 0 0 0 2 1 0 0 0 0 0 0 1 7	21 19 28 29 19 14 4 4 15 13 2 2 2 2 15 10 0 9 200 Deathal Rebound
444 00 03 05 24 02 10 11 13 14 15 22 32 0ff5	Muraphe Trace Ray Sahave Deion Hammond Nick Ruherford Louie Pillar Melik Martin Trevon Gross Je. George Papas Marcas McClany Dave Calloway Je. Michael James Je. Nakar Bany Samad Capate Dagio Quain Team Team Team Team Team Team Coll Statistical 122 PF % is 144 122 122 PF % is 144 223	85.7% 8.3% 00.0%	FG-FGA 7.7 2.7 2.8 2.8 2.5 1-1 1.3 2.6 0.0 0.0 0.1 0.1 0.1 0.1 0.2 2.4 21-53 2ad half 2ad half 2ad half 2ad half	FG-FGA 0-0 1-3 1-5 0-1 1-4 0-0 0-2 1-3 0-0 0-2 1-3 0-0 0-0 0-0 0-0 0-0 0-0 0-0 0	0.0 2.2 3.5 0.0 0.0 0.0 0.0 0.0 0.0 0.0 0.0 0.0 0	Off 2 1 0 0 0 0 0 0 0 0 0 0 0 0 0	Def 1 1 2 3 3 0 0 0 0 0 0 0 0 0 0 1 1 1 2 3 3 0 0 0 0 0 1 1 2 3 3 0 0 0 0 0 1 1 2 3 3 0 0 0 0 0 1 1 1 1 2 3 3 0 0 0 0 0 1 1 1 1 1 1 1 1 1 1 1 1 1	Tot 3 2 2 3 3 1 0 0 0 0 0 0 0 0 0 0 0 3 1 7 3 30 1 7 3 30 3 2 2 3 3 3 1 0 0 0 0 0 0 3 3 3 1 0 0 0 0 0 0 0 0 0 0 0 0 0	3 0 3 1 2 1 1 0 0 0 0 0 0 0 2 2 15 8.6% 2.2%	14 7 8 4 5 2 2 5 0 0 0 0 2 0 4	1 0 1 1 0 0 0 0 0 0 0 0 0 0 0 0 0 0 0 0	2 2 2 2 1 1 1 0 0 0 0 0 0 0 0 0 0 0 1 1 1 1	0 0 0 0 0 0 0 0 0 0 0 0 0 0 0 0 0	1 1 0 0 0 0 2 1 0 0 0 0 0 0 1 7	21 19 28 29 19 14 4 4 15 13 2 2 2 2 15 10 0 9 200 Deathal Rebound
444 00 03 05 24 02 10 11 13 14 15 22 12 25 32	Manaphe Trace Ray Salnave Devin Hammond Nack Ratherford Lenie Pillari Milki Martin Milki Martin Tareva Gross Jr. George Papas Marcas McClary Dave Calloway Jr. Michael James Jr. Michael James Jr. Michael James Jr. Machael James Jr. Machael James Jr. Machael James Jr. Daga Quinn Team Team Team Team College Statilation 1.12 PT/5 tor Half 2.22 K	85.7% 8.3% 00.0%	FG-FGA 7.7 2.7 2.8 2.8 2.5 1-1 1.3 2.6 0.0 0.0 0.1 0.1 0.1 0.1 0.2 2.4 21-53 2ad half 2ad half 2ad half 2ad half	FG-FGA 0-0 1-3 1-5 0-1 1-4 0-0 0-2 1-3 0-0 0-2 1-3 0-0 0-0 0-0 0-0 0-0 0-0 0-0 0	0.0 2.2 3.5 0.0 0.0 0.0 0.0 0.0 0.0 0.0 0.0 0.0 0	Off 2 1 0 0 0 0 0 0 0 0 0 0 0 0 0	Def 1 1 2 3 3 0 0 0 0 0 0 0 0 0 0 1 1 1 2 3 3 0 0 0 0 0 1 1 2 3 3 0 0 0 0 0 1 1 2 3 3 0 0 0 0 0 1 1 1 1 2 3 3 0 0 0 0 0 1 1 1 1 1 1 1 1 1 1 1 1 1	Tot 3 2 2 3 3 1 0 0 0 0 0 0 0 0 0 0 0 3 1 7 3 30 1 7 3 30 3 2 2 3 3 3 1 0 0 0 0 0 0 3 3 3 1 0 0 0 0 0 0 0 0 0 0 0 0 0	3 0 3 1 2 1 1 0 0 0 0 0 0 0 2 2 15 8.6% 2.2%	14 7 8 4 5 2 2 5 0 0 0 0 2 0 4	1 0 1 1 0 0 0 0 0 0 0 0 0 0 0 0 0 0 0 0	2 2 2 2 1 1 1 0 0 0 0 0 0 0 0 0 0 0 1 1 1 1	0 0 0 0 0 0 0 0 0 0 0 0 0 0 0 0 0	1 1 0 0 0 0 2 1 0 0 0 0 0 0 1 7	21 19 28 29 19 14 4 4 15 13 2 2 2 2 15 10 0 9 200 Deathal Rebound
44 14 10 13 14 13 14 15 12 12 13 14 15 12 12 13 14 15 12 12 13 14 15 15 16 17 17 17 17 17 17 17 17 17 17	Manapha Tracee Ray Saharee Davin Hummond Nick Ruherford Louie Pillun Melk Marini Daving Coopie Daving Coopie Daving Coopie Daving Coopie Daving Coopie Diago Quinn Tracin Totals Samad Chaput Diago Quinn Tracin Totals Diago Quinn Tracin Tracin Tracin Totals Diago Quinn Tracin Totals Diago Quinn Tracin	85.7% 8.3% 00.0% is, Mike E Ionmouth-	FG-FGA 7.7 2.8 2.2 2.5 1.1 1.3 2.6 0.0 0.0 0.1 0.1 0.1 0.2 2.4 21-53 2ad hulf 2ad hulf 2ad hulf 2ad hulf bulf 2ad hulf	FG-FGA 0.0 1.3 1.5 0.1 1.4 0.0 0.2 1.3 0.0 0.2 1.3 0.0 1.25 44 3.6 5.7 71	0.0 2.2 3.5 0.0 0.0 0.0 0.0 0.0 0.0 0.0 0.0 0.0 0	Off 2 1 0 0 0 0 0 0 0 0 0 0 0 0 0	Def 1 1 2 3 3 0 0 0 0 0 0 0 0 0 0 1 1 1 2 3 3 0 0 0 0 0 1 1 2 3 3 0 0 0 0 0 1 1 2 3 3 0 0 0 0 0 1 1 1 1 2 3 3 0 0 0 0 0 1 1 1 1 1 1 1 1 1 1 1 1 1	Tot 3 2 2 3 3 1 0 0 0 0 0 0 0 0 0 0 0 3 1 7 3 30 1 7 3 30 3 2 2 3 3 3 1 0 0 0 0 0 0 3 3 3 1 0 0 0 0 0 0 0 0 0 0 0 0 0	3 0 3 1 1 2 1 1 0 2 0 0 0 0 0 0 2 2 15 9.6% 7.8%	14 7 8 4 5 2 2 2 5 0 0 0 0 2 0 0 4 4 53	1 0 1 1 0 0 0 0 0 0 0 0 0 0 0 0 0 0 0 0	2 2 2 2 1 1 1 0 0 0 0 0 0 0 0 0 1 1 1 1	0 0 0 0 0 0 0 0 0 0 0 0 0 0 0 1	1 1 0 0 0 0 0 0 0 0 0 0 1 7	21 19 28 29 19 14 4 4 15 13 2 2 2 2 15 10 0 9 200 Deathal Rebound
04 00 03 05 24 02 10 11 13 14 15 21 25 32 0ffi leci 1cci Sco	Mampho Trace Ray Salave Drion Hammond Louis Pillari Miki Martin Louis Pillari Miki Martin Louis Pillari Martin Michael Janes Je Marca Michael Janes Je Martin Michael Janes Je Martin Michael Janes Je Mikis Barty Samad Chayu Dago Quain Tana Totali Co's Isri Jaff. 10.2 2 H G's Isri Jaff. 10.2 2 H Michael Janes Je Salari Machy, Kens Mathia and Fold Muley, Kens Mathia Color Salave Janes Choy	85.7% 8.3% 00.0% is, Mike E Ionmouth-	FG-FGA 7.7 2.8 2.8 2.8 2.8 1-1 1.3 2.6 0.0 0.1 0.2 2.4 2.1-1 1.3 2.6 0.1 0.2 2.4 2.1-53 2ad half 2ad half wdes None.	FG-FGA 0-0 1-3 1-5 0-1 1-4 0-0 0-2 1-3 0-0 0-0 0-0 0-0 0-0 0-0 0-0 0-0 0-0 0-0 0-0 0-0 0-1 1-25 44 3-6 5-7 71	0.0 2.2 3.5 0.0 0.0 0.0 0.0 0.0 0.0 0.0 0.0 0.0 0	Off 2 1 0 0 0 0 0 0 0 0 0 0 0 0 0	Def 1 1 2 3 3 0 0 0 0 2 0 0 0 1 1 6 3 23 21-53 4-18 7-9	Tot 3 2 2 3 3 1 0 0 0 0 0 0 0 0 0 0 0 3 1 7 3 30 1 7 3 30 3 2 2 3 3 3 1 0 0 0 0 0 0 3 3 3 1 0 0 0 0 0 0 0 0 0 0 0 0 0	3 0 3 1 2 1 1 0 2 0 0 0 0 2 2 15 9.6% 2.2% 7.8%	14 7 8 4 5 2 2 2 2 2 5 0 0 0 0 2 0 4 5 3	1 0 1 1 0 0 0 0 0 0 0 0 0 0 0 0 0 0 0 0	2 2 2 2 1 1 1 0 0 0 0 0 0 0 0 0 0 0 0 0	0 0 0 0 0 0 0 0 0 0 0 0 0 0 0 0 0 0 0	1 1 0 0 0 0 0 0 0 0 0 0 0 0 0 1 7	21 19 28 29 19 14 4 15 13 2 2 2 15 13 2 2 00 9 200 Doublal Rebound 1
Feel Atte Sco Val	Manapha Tracee Ray Saharee Davin Hummond Nick Ruherford Louie Pillun Melk Marini Daving Coopie Daving Coopie Daving Coopie Daving Coopie Daving Coopie Diago Quinn Tracin Totals Samad Chaput Diago Quinn Tracin Totals Diago Quinn Tracin Tracin Tracin Totals Diago Quinn Tracin Totals Diago Quinn Tracin	85.7% 8.3% 00.0% is, Mike E Ionmouth-	FG-FGA 7.7 2.8 2.2 2.5 1.1 1.3 2.6 0.0 0.0 0.1 0.1 0.1 0.2 2.4 21-53 2ad hulf 2ad hulf 2ad hulf 2ad hulf bulf 2ad hulf	FG-FGA 0.0 1.3 1.5 0.1 1.4 0.0 0.2 1.3 0.0 0.2 1.3 0.0 1.25 44 3.6 5.7 71	0.0 2.2 3.5 0.0 0.0 0.0 0.0 0.0 0.0 0.0 0.0 0.0 0	Off 2 1 0 0 0 0 0 0 0 0 0 0 0 0 0	Def 1 1 2 3 3 0 0 0 0 0 0 0 0 0 0 1 1 1 2 3 3 0 0 0 0 0 1 1 2 3 3 0 0 0 0 0 1 1 2 3 3 0 0 0 0 0 1 1 1 1 2 3 3 0 0 0 0 0 1 1 1 1 1 1 1 1 1 1 1 1 1	Tot 3 2 2 3 3 1 0 0 0 0 0 0 0 0 0 0 0 3 1 7 3 3 3 3 3 3 1 7 3 3 3 3 3 3 3 3 3 3 3 3 3	3 0 3 1 1 2 1 1 0 2 0 0 0 0 0 0 2 2 15 9.6% 7.8%	14 7 8 4 5 2 2 2 5 0 0 0 0 2 0 0 4 4 53	1 0 1 1 0 0 0 0 0 0 0 0 0 0 0 0 0 0 0 0	2 2 2 2 1 1 1 0 0 0 0 0 0 0 0 0 1 1 1 1	0 0 0 0 0 0 0 0 0 0 0 0 0 0 0 1	1 1 0 0 0 0 0 0 0 0 0 0 1 7	21 19 28 29 19 14 4 4 15 13 2 2 2 2 15 10 0 9 200 Deathal Rebound

Game #1 Tuesday, Nov. 6, 2018 Valpo 121, Concordia 65



Game #4 Sunday, Nov. 18, 2018 Wake Forest 69, Valpo 63

Official Basketball Box Score -- Game Totals -- Final Statist Wake Forest vs Valparaiso 11/18/18 10:30 am at Conway, S.C. (HTC Arena)

				Total	3-Ptr			bound	15							
	Player			FG-FGA	FG-FGA	FT-FTA	Off	Def	Tot	PF	TP	A	TO	Blk	Stl	Mi
0	Jaylen Hoard		f	5-11	0-0	4-6	3	6	9	2	14	2	1	- 0	1	2
0	Olivier Sarr		с	0-4	0-2	0-0	2	2	- 4	3	- 0	2	1	0	- 0	1
0	Brandon Childress		z	3-5	3.5	3-3	- 0	1	1	2	12	5	- 4	0	1	3
2	Sharone Wright, Jr.		2	4-7	1-3	3.5	1	2	3	1	12	2	0	0	0	2
3	Chaundee Brown			1-5	0-1	4-4	- 4	3	7	0	6	1	3	0	0	1
4	Isaiah Mucius			5.9	3-3	0-0	- 0	1	1	1	13	0	1	0	0	2
4	Torry Johnson			2-6	0-1	0-0	- 0	1	1	1	- 4	1	0	0	1	1
0	Michael Wynn			0-0	0-0	0-0	0	0	0	0	0	0	0	0	0	
s	Jamie Lewis			1-2	0-1	1-2	- 0	1	1	0	3	0	1	0	0	
4	Sunday Okeke			0-0	0-0	1-2	0	0	0	3	1	0	1	0	0	
5	Ikenna Smart			2-3	0-0	0-0	- 0	5	5	3	- 4	- 0	1	0	- 0	1
	Team						3	2	5				2			
	Totals			23-52	7-16	16-22	13	24	37	16	69	13	15	- 0	3	20
	FG % for Half 11.29	37.9%	2	- ad balf = 1:	2,23 52	2% Ge		22.52		4.2%						Death
	3FG % 1st Half: 2-9	22.2%						7-16		3.8%						lebou
	FT % 1st Half: 9-12	75.0%	2	nd half: 7	-10 70.	0% Ga	me:	16-22	1	2.7%						2
7.al	paraiso 63 • 2-2															

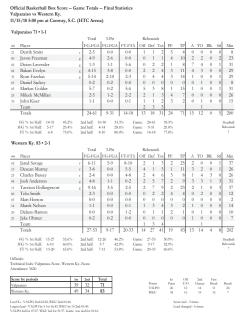
	Player			FG-FGA	FG-FGA	FT-FTA	Off	Def	Tot	PF	TP	- A	TO	Blk	Stl	Min	
21	Derrik Smits		с	9-16	0-0	5-6	2	5	7	3	23	1	2	0	1	29	
0	Javon Freeman		g	4-7	1-2	2-2	1	1	2	2	11	1	1	0	- 0	27	
2	Deion Lavender		8	2-4	0-1	2-2	1	- 4	5	2	6	6	3	0	2	38	
14	Bakari Evelyn		g.	1-9	1-7	0-0	0	2	2	2	- 3	- 4	2	0	- 0	37	
15	Ryan Fazekas		g	2.7	1-5	2-3	2	3	5	2	7	1	- 0	- 0	1	28	
13	Daniel Sackey			1-2	0-1	0.2	0	- 0	- 0	1	2	0	0	- 0	- 1	10	
6	Markus Golder			2-3	1-1	0-0	0	- 3	- 3	3	5	- 0	2	0	- 1	16	
23	Mileek McMillan			2-5	0-2	2-2	0	- 0	- 0	3	6	0	0	0	- 0	9	
33	John Kiser			0-1	0-0	0-0	2	- 0	2	1	- 0	- 0	1	- 0	- 0	6	
	Team						1	2	- 3								
	Totals			23-54	4-19	13-17	9	20	29	19	63	13	11	0	6	200	
	FG % 1st Half: 10-26	38.5%	2	nd half: 13	5-28 46	4% G:	anc	23-54		12.6%						Deadball	
	3FG % 1st Half: 4-13	30.8%	2			.0% G:	ante:	4-19		21.1%						Rebounds	
	FT % 1st Half: 6-9	66.7%	2,	nd half: 1	7-8 87.	5% G:	anc	13-17		16.5%						2	

In Off 2nd Fast Points Paint T/O Chance Break Rench WF 24 8 16 8 25 VALPO 32 14 5 12 13

> Score tied - 3 times. Lead charged - 5 times.

Score by periods	1st	2nd	Total
Wake Forest	33	36	69
Valparaiso	30	33	63

Game #2 Thursday, Nov. 15, 2018 Western Kentucky 83, Valpo 71



Game #5 Wednesday, Nov. 21, 2018 Valpo 75, SIUE 70 (ot)

Official Basketball Box Score -- Game Totals -- Final Statistics SIUE vs Valparaiso 11/21/18 7:02 p.m. at Valparaiso, Ind. (ARC) SIUE 70 • 0-3 ## Player FG-FGA FG-FGA FT-FTA Off Def Tot Anselm Uzuegbun
 Brandon Jackson
 Tyrese Williford
 David McFarland 2-4 3-5 10-17 1-5 10-18 0-1 0-1 1-4 1-4 1-1 1-3 2 0 0 0 0 4 0 0 4 7 0 1 31 40-19 2 4 2 5 0 0 0-2 2-8 0-0 0-0 1-3 0-0 0-0 0-0 0-0 0-0 0-3 0 0 David McFarland Cameron Williams Treavon Martin D.J. Jackson Daniel Kinchen Bill Awet Christian Ellis Elcadudusm Ena 0 39 15 Elochukwu Eze Jaylen McCoy 0-0 0-4 1 13 Team 29-63 4-21 8-15 7 224 70 10 15 FG % 1st Half: 14-28 3FG % 1st Half: 1-9 FT % 1st Half: 4-6 2nd half: 14-29 2nd half: 3-10 2nd half: 4-9 48.3% OT: 1-6 30.0% OT: 0-2 44.4% OT: 0-0 16.7% 0.0% Game: 29-63 46.0% Deadball Game: 4-21 19.0% Rebounds Game: 8-15 53.3% 4 50.0% 11.1% 66.7% Valparaiso 75 • 3-2 ## Player 21 Derrik St Off Def To 33 37 41 33 21 8 5-8 4-11 3-7 5-8 2-5 1-5 3-6 1-2 0-1 0 0-0 0-3 2-4 1-3 2-3 1-2 0-3 3-6 2-4 5-6 4-4 0-0 2-2 4-6 1-2 00 Javon Freeman 02 Deion Lavende 04 Bakari Evelyn 0 2 3 1 0 35 Ryan Fazekas 03 Daniel Sackey Markus Golder Mileek McMilli John Kiser 0-1 0-1 0-0 225 24-53
 FG % 1s; Half:
 10-22
 45.5%
 2nd half:
 12-25
 48.0%
 OT:
 2.6

 3FG % 1s; Half:
 3.8
 37.5%
 2nd half:
 3.9
 33.3%
 OT:
 0.0

 FT % 1s; Half:
 8.14
 57.1%
 2nd half:
 10-15
 66.7%
 OT:
 3.4
 Game: 24-53 45.3% Deadball Game: 6-17 35.3% Rebounds Game: 21.33 63.6% 3 is: Gerry Pollard, John Hendricks, O Off 2nd Fast T/O Chance Break Bench 6 12 6 7 18 13 8 18 In Paint 38 30 Points SIUE VALPO 33 35 2 70 31 37 7 75

Score tied - 17 times.

Last FG - SIUE OT-01:55, VALPO OT-00:14. Langest lead - SIUE by 7 18:40206, VALPO by 6 2nd-11:29. SIUE 164 for 13:47 VALPO by 16:02406, Comp. prov. biol.for 16:01

Men's Basketball Game Notes

Contact: AARON LEAVITT Aaron.Leavitt@valpo.edu

Office: 219.464.6953 Cell: 219.476.6680 www.valpoathletics.com


Valpo Sports Media Relations Athletics-Recreation Center 1009 Union Street Valparaiso IN 46383

Game #6 Saturday, Nov. 24, 2018 West Virginia 88, Valpo 76

	paraiso 76 • 3-3														
			Total	3-Ptr		Rc	bound	is .							
**	Player		FG-FGA	FG-FGA	FT-FTA	Off	Def	Tot	PF	TP	A	TO	Blk	Stl	M
35	Ryan Fazekas	ſ	5-6	3-4	2-3	0	0	0	3	15	2	0	0	- 0	- 2
21	Derrik Smits	c	9-12	0-0	2-3	1	6	7	2	20	0	6	5	0	3
00	Javon Freeman	5	3.9	1-3	2-3	2	0	2	- 4	9	1	2	0	2	- 2
02	Deion Lavender	5	2.5	1-2	0-0	0	6	6	2	5	10	0	0	1	3
04	Bakari Evelyn	5	4-11	2-6	0-0	1	3	- 4	2	10	- 4	2	1	- 0	- 3
03	Daniel Sackey		1-2	0-0	0-0	0	0	0	0	2	2	0	0	0	1
05	Markus Golder		5-8	2-4	1-1	1	4	5	3	13	0	3	0	0	- 2
23	Mileek McMillan		1-3	0-1	0-0	1	2	3	3	2	0	1	0	0	
33	John Kiser		0.0	0-0	0-0	0	0	0	1	- 0	0	0	0	0	
	Team					0	1	1							
_	Totals		30-56	9-20	7-10	6	22	28	20	76	19	14	6	3	20
				-27 59. -11 54.		ime: ime:	30-56 9-20		i3.6% i5.0%						Dead Rebox
				-11 54.		ime: ime:	9-20 7-10		10.0%						2
15	West, Lamont	6	4-7	1-3	2-3	3	3	6	1	11	- 3	2	- 0	- 0	- 2
15															- 2
23	Ahmad, Esa	f	12-15	1-1	5-6	-4	0	4	2	30	2	1	- 0	2	- 2
50	Konate, Sagaba	f	9-15	5-8	3-3	2	8	10	2	26	2	0	0	1	- 2
02	Knapper, Brandon	g	1-4	0-0	0-0	0	3	3		2	7	2	- 0	0	
			1-3	0-1	1-1	- 0	- 0	- 0	- 3	- 3	- 0	- 0	0	1	1 2
14	Harler, Chase	5	0.5											0	
05	McCabe, Jordan		0.5	0-2	1-2	0	0	0	1	1	2	0	0	0	
05 10	McCabe, Jordan Haley, Jermaine		2-4	0-0	0-0	2	- 4	6	1	- 4	1	- 0	- 0	2	1
05 10 11	McCabe, Jordan Haley, Jermaine Matthews Jr., Emmitt	8	2-4 1-5	0-0 0-2	0-0 3-4	2	4	6 5	1	4	1	0	0	2	1
05 10 11 12	McCabe, Jordan Haley, Jermaine Matthews Jr., Emmitt Gordon, Andrew	8	2-4 1-5 2-4	0-0 0-2 0-0	0-0 3-4 2-3	2 2 0	4 3 0	6 5 0	1 1 0	4 5 6	1 0 0	0 1 1	0 1 0	2 0 0	1
05 10 11 12	McCabe, Jordan Haley, Jermaine Matthews Jr., Emmitt Gordon, Andrew Routt, Logan	5	2-4 1-5	0-0 0-2	0-0 3-4	2 2 0 0	4 3 0	6 5 0	1	4	1	0	0	2	1
05 10 11 12	McCabe, Jordan Haley, Jermaine Matthews Jr., Emmitt Gordon, Andrew Routt, Logan Team	5	2-4 1-5 2-4 0-3	0-0 0-2 0-0 0-0	0-0 3-4 2-3 0-0	2 2 0 0	4 3 0 0 0	6 5 0 0	1 1 0	4 5 6 0	1 0 0	0 1 1 0	0 1 0 1 1 1	2 0 0	1
05 10 11 12	McCabe, Jordan Haley, Jermaine Matthews Jr., Emmitt Gordon, Andrew Routt, Logan Team Totals		2-4 1-5 2-4 0-3 32-65	0-0 0-2 0-0 0-0 7-17	0-0 3-4 2-3 0-0 17-22	2 2 0 0 1 14	4 3 0 0 0 21	6 5 0 1 35	1 0 0	4 5 6	1 0 0	0 1 1	0 1 0	2 0 0	1
05 10 11 12 31	McCabe, Jordan Haley, Jermaine Matthews Jr., Emmitt Gordon, Andrew Routt, Logan Team Totals FG % 1st Half. 13-30 43	3% 2	2-4 1-5 2-4 0-3 32-65 ad half 15	0-0 0-2 0-0 0-0 7-17	0-0 3-4 2-3 0-0 17-22 3% Ga	2 2 0 1 14 mc:	4 3 0 0 21 32-65	6 5 0 1 35	1 0 0 11 9.2%	4 5 6 0	1 0 0	0 1 1 0	0 1 0 1 1 1	2 0 0 0	1 2 20 Dead
05 10 11 12 31	McCabe, Jordan Haley, Jernaine Matthews Jr., Emmitt Gordon, Andrew Routt, Logan Team Totab PG % 1st Half: 13-30 43 WG % 1st Half: 15 20	3% 1 0% 2	2-4 1-5 2-4 0-3 32-65 ad half 15 ad half 6	0-0 0-2 0-0 0-0 7-17	0-0 3-4 2-3 0-0 17-22 3% Ga 0% Ga	2 2 0 1 14 me: ime:	4 3 0 0 0 21	6 5 0 1 35	1 0 0	4 5 6 0	1 0 0	0 1 1 0	0 1 0 1 1 1	2 0 0 6	1

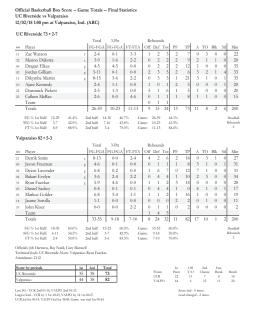
Game #7 Wednesday, Nov. 28, 2018 Valpo 72, UNLV 64

Official Basketball Box Score – Game Totals – Final Statistics Valparaiso vs UNLV 11/28/18 7:30 p.m. at Las Vegas, Nev. (Thomas & Mack Center)





Game #8 Sunday, Dec. 2, 2018 Valpo 82, UC Riverside 73



Game #9 Tuesday, Dec. 4, 2018 High Point 55, Valpo 53

Official Basketball Box Score – Game Totals -- Final Statistic High Point vs Valparaiso 12/04/18 7:00 pm at Valparaiso, Ind. (ARC) High Point 55 • 4-5 PG-PG 2-6 1-4 7-14 1-6 8-14 2-5 1-3 0-1 2-3 Ricky Madison Jordan Whitehead Brandonn Kamga Curtis Holland III Jahaad Proctor 0-0 0-0 2 6 8 0 5 5 29 20 35 26 34 20 13 6 17 0-0 0-0 2-2 3 3 1 4 0 2 1 1 0 0 0 1 0 1 0-2 0-2 1-4 1-2 0-0 0-0 0-0 3-4 0-0 0-0 0-0 0-0 Jahaad Proctor Jamal Wright Rob Peterson III Sam Berlin Caden Sanchez 0 1 3 4 2 3 200
 FG % 1st Half:
 11-28
 39.3%

 3FG % 1st Half:
 1-8
 12.5%

 FT % 1st Half:
 0-0
 0.0%
 2nd half: 13-28 2nd half: 1-5 2nd half: 5-6 46.4% Game: 24-56 20.0% Game: 2-13 83.3% Game: 5-6 Deadball Rebounds 42.9% Valparaiso 53 • 5-4 T-FTA Off Def 1 A TO Blk Min 25 39 36 32 28 7 19 14 Payer Derrik Smits Javon Freeman Deion Lavender Bakari Evelyn Ryan Fazekas Daniel Sackey Markus Golder Lurme Scordla 4-6 3-10 2-7 4-15 3-7 0-2 2-7 0-1 0-0 0-3 0-3 1-7 2-5 0-1 0-3 0-0 6-9 3-4 4-4 1 3 2 0 0 0 1 0 0-0 0-0 0-0 1-3 1 1 2 Team 18-55 200 3.22 14.20
 FG % 1st Half:
 7-24
 29.2%
 2nd half:
 11-31
 35.5%
 Game:
 18-55

 3FG % 1st Half:
 1-8
 12.5%
 2nd half:
 2-14
 14.3%
 Game:
 3-22

 FT % 1st Half:
 9-12
 75.0%
 2nd half:
 5-8
 62.5%
 Game:
 14-20
 Deadball Rebounds 2,1 Score by periods 1st 2nd Total
 In
 Off
 2nd
 Fast

 Points
 Paint
 T/O
 Chance
 Beeak
 Beench

 HPU
 36
 6
 4
 4
 12

 VALPO
 26
 8
 10
 7
 5
 23 32 55 24 29 53 Last FG - HPU 2nd-00:01, VALPO 2nd-00:19. Largest lead - HPU by 7 2nd-02:37, VALPO by 8 2nd-14:15. HPU led for 12:40. VALPO led for 21:10. Game was isol for 00:01 Score tied - 10 times. Lead changed - 17 times

Game #10 Saturday, Dec. 8, 2018 Valpo 82, George Washington 79

Official Basketball Box Score -- Game Totals -- Final Statistics Valparaiso vs George Washington 12/08/18 4:02 p.m. at Charles E. Smith Center, Washington, DC



Game #11 Monday, Dec. 17, 2018 Ball State 77, Valpo 61

Official Part of the Second Construction Figure

Bai	ll St. 77 • 7-4														
			Total	3-Ptr		Rel	bound	s .							
***	Player		FG-FGA	FG-FGA	FT-FTA	Off	Def	Tot	PF	TP	Α	TO	Blk	Stl	M
14	Kyle Mallers		1-4	0-3	0-0	0	0	0	5	2	- 0	0	0	2	2
25	Tahjai Teague		6-14	0.2	7-9	6	6	12	3	19	0	-4	0	2	3
24	Trey Moses		5.9	0-0	2-6	0	5	5	- 4	12	-4	1	0	1	2
00	K.J. Walton	,	8-10	0-0	1-2	2	3	5	0	17	2	0	0	1	3
02	Tayler Persons			2-3	4-4	0	5	5	2	14	7	-4	0	- 4	3
03	Josh Thompson		1-5	0-3	0-0	1	0	1	2	2	3	0	0	0	2
05	Ishmael El-Amin		3-5	1-2	1-2	0	3	- 3	1	8	1	0	0	- 0	1
15	Zach Gunn		1-2	1-2	0-0	0	3	3	5	3	1	1	0	0	1
	Team					0	1	1							
	Totals		29-57	4-15	15-23	9	26	35	22	77	18	10	- 0	10	20
	3FG % 1st Half: 1-10	10.0%	2nd half:		0% Ga	me:	29-57 4-15 15-23	2	0.9% 8.7% 3.2%						Dead Rebou 5
v au	paraiso 61 • 6-5		Total	3-Ptr		p	bound								
														Stl	М
**	Player		FG-FGA				Def		PF	TP	A	TO	Blk		
21	Derrik Smits		1-2	0-0	0-0	0	1	1	4	2	0	3	- 0	0	_
21 00	Derrik Smits Javon Freeman	5	1-2 1-6	0.0 0.2	0-0 5-7	0	1	1	4	2 7	0	3	0	0	3
21 00 02	Derrik Smits Javon Freeman Deion Lavender	1	1-2 1-6 3-5	0-0 0-2 0-0	0-0 5-7 2-2	0 1 0	1 3 1	1 4 1	4 3 0	2 7 8	012	3 2 3	000000000000000000000000000000000000000	0 2 0	11
21 00 02 04	Derrik Smits Javon Freeman Deion Lavender Bakari Evelyn	1	1-2 1-6 3-5 2-7	0-0 0-2 0-0 0-3	0-0 5-7 2-2 0-0	0 1 0 0	1 3 1 3	1 4 1 3	4 3 0 1	2 7 8 4	0 1 2 1	3 2 3 1	0 0 0 0	0 2 0 0 0	10.00
21 00 02 04 35	Derrik Smits Javon Freeman Deion Lavender Bakari Evelyn Ryan Fazekas	1	1-2 1-6 3-5 2-7 5-14	0-0 0-2 0-0 0-3 1-9	0-0 5-7 2-2 0-0 8-9	0 1 0 0 1	1 3 1 3 4	1 4 1 3 5	4 3 0 1 3	2 7 8 4 19	0 1 2 1	3 2 3 1 2	0 0 0 0	0 2 0 0 0 0	3 2 2 3
21 00 02 04 35 03	Derrik Smits Javon Freeman Deion Lavender Bakari Evelyn Ryan Fazekas Daniel Sackey	1	1-2 1-6 3-5 2-7 5-14 2-4	0-0 0-2 0-0 0-3 1-9 0-0	0-0 5-7 2-2 0-0 8-9 0-1	0 1 0 0 1 0	1 3 1 3 4 1	1 4 1 3 5	4 3 0 1 3 0	2 7 8 4 19 4	0 1 2 1 1 3	3 2 3 1 2 5	0 0 0 0 0	0 2 0 0 0 0 0 0 0	3 2 2 3 1
21 00 02 04 35 03 05	Derrik Smits Javon Freeman Deion Lavender Bakari Evelyn Ryan Fazekas Daniel Sackey Markus Golder	1	1-2 1-6 3-5 2-7 5-14 2-4 5-7	0.0 0.2 0.0 0.3 1.9 0.0 2.2	0-0 5-7 2-2 0-0 8-9 0-1 2-3	0 1 0 0 1 0 2	1 3 1 3 4 1 2	1 4 1 3 5 1 4	4 3 0 1 3 0 3	2 7 8 4 19 4 14	0 1 2 1 1 3 0	3 2 3 1 2 5 1	0 0 0 0 0 0 1	0 2 0 0 0 0 0 1	3 2 2 3 1 2
21 00 02 04 35 03 05 14	Derrik Smits Javon Freeman Deion Lavender Bakari Evelyn Ryan Fazekas Daniel Sackey Markus Golder Jaume Sorolla	1	1-2 1-6 3-5 2-7 5-14 2-4 5-7 1-5	0.0 0.2 0.0 0.3 1.9 0.0 2.2 0.0	0-0 5-7 2-2 0-0 8-9 0-1 2-3 1-1	0 1 0 1 0 1 0 2 2	1 3 1 3 4 1 2 4	1 4 1 3 5 1 4 6	4 3 0 1 3 0 3 5	2 7 8 4 19 4 14 3	0 1 2 1 1 3 0 1	3 2 3 1 2 5 1 0	0 0 0 0 0 0 1 1	0 2 0 0 0 0 1 1	3 2 2 3 1 2 2 2
21 00 02 04 35 03 05 14 23	Derrik Smits Javon Freeman Deion Lavender Bakari Evelyn Ryan Fazekas Daniel Sackey Markus Golder Jaume Sorolla Mileek McMillan	1	1-2 1-6 3-5 2-7 5-14 2-4 5-7 1-5 0-0	0-0 0-2 0-0 0-3 1-9 0-0 2-2 0-0 0-0 0-0	0-0 5-7 2-2 0-0 8-9 0-1 2-3 1-1 0-0	0 1 0 1 0 2 2 0	1 3 1 3 4 1 2 4 1 2 4 1	1 4 1 3 5 1 4 6 1	4 3 0 1 3 0 3 5 1	2 7 8 4 19 4 14 3 0	0 1 2 1 1 3 0 1 0 1 0	3 2 3 1 2 5 1 0 0 0	0 0 0 0 0 1 1 0	0 2 0 0 0 0 1 1 0	3 2 2 3 1 2 2
21 00 02 04 35 03 05 14	Derrik Smits Javon Freeman Deion Lavender Bakari Evelyn Ryan Fazekas Daniel Sackey Markus Golder Jaune Sorolla Mileek McMillan John Kiser	1	1-2 1-6 3-5 2-7 5-14 2-4 5-7 1-5	0.0 0.2 0.0 0.3 1.9 0.0 2.2 0.0	0-0 5-7 2-2 0-0 8-9 0-1 2-3 1-1	0 1 0 0 1 0 2 2 0 0	1 3 1 3 4 1 2 4 1 0	1 4 1 3 5 1 4 6 1 0	4 3 0 1 3 0 3 5	2 7 8 4 19 4 14 3	0 1 2 1 1 3 0 1	3 2 3 1 2 5 1 0	0 0 0 0 0 0 1 1	0 2 0 0 0 0 1 1	
21 00 02 04 35 03 05 14 23	Derrik Smits Javon Freeman Deion Lavender Bakari Evelyn Ryan Fazekas Dariel Sackey Markus Golder Jaume Sorolla Mileek McMillan John Kiser Team	1	1-2 1-6 3-5 2-7 5-14 2-4 5-7 1-5 0-0 0-0 0-0	0-0 0-2 0-0 0-3 1-9 0-0 2-2 0-0 0-0 0-0 0-0	0-0 5-7 2-2 0-0 8-9 0-1 2-3 1-1 0-0 0-0	0 1 0 1 0 2 2 0	1 3 4 1 2 4 1 0 0	1 4 1 3 5 1 4 6 1 0 1	4 3 0 1 3 0 3 5 1 0	2 7 8 4 19 4 14 3 0 0	0 1 2 1 3 0 1 0 0 0	3 2 3 1 2 5 1 0 0 0 0	0 0 0 0 1 1 0 0	0 2 0 0 0 0 1 1 0 0 0	3 2 2 3 1 2 2
21 00 02 04 35 03 05 14 23	Derrik Smits Javon Freeman Deion Lavender Bakari Evelyn Ryan Fazekas Daniel Sackey Markus Golder Jaune Sorolla Mileek McMillan John Kiser	1	1-2 1-6 3-5 2-7 5-14 2-4 5-7 1-5 0-0	0-0 0-2 0-0 0-3 1-9 0-0 2-2 0-0 0-0 0-0	0-0 5-7 2-2 0-0 8-9 0-1 2-3 1-1 0-0	0 1 0 0 1 0 2 2 0 0	1 3 1 3 4 1 2 4 1 0	1 4 1 3 5 1 4 6 1 0	4 3 0 1 3 0 3 5 1	2 7 8 4 19 4 14 3 0	0 1 2 1 1 3 0 1 0 1 0	3 2 3 1 2 5 1 0 0 0	0 0 0 0 0 1 1 0	0 2 0 0 0 0 1 1 0	3 2 2 3 1 2 2
21 00 02 04 35 03 05 14 23	Derrik Smits Javon Freeman Deion Lavender Bakari Evelyn Ryan Fazekas Daniel Sackey Markus Golder Jaume Sorolla Mileck McMillan John Kiser Team Totals F 6 % tst Half. 11-29	37.9%	1-2 1-6 3-5 2-7 5-14 2-4 5-7 1-5 0-0 0-0 0-0 20-50 2nd half: 5	0-0 0-2 0-0 0-3 1-9 0-0 2-2 0-0 0-0 0-0 0-0 0-0 3-16	0-0 5-7 2-2 0-0 8-9 0-1 2-3 1-1 0-0 0-0 18-23 9% Ga	0 1 0 1 0 2 2 0 0 0 1 7	1 3 4 1 2 4 1 0 0	1 4 1 3 5 1 4 6 1 0 1 27	4 3 0 1 3 0 3 5 1 0 20 0 00%	2 7 8 4 19 4 14 3 0 0	0 1 2 1 3 0 1 0 0 0	3 2 3 1 2 5 1 0 0 0 0	0 0 0 0 1 1 0 0	0 2 0 0 0 0 1 1 1 0 0 4	3 2 2 3 1 2 2 2 2 20 20 Deadl
21 00 02 04 35 03 05 14 23	Derrik Smits Javon Freeman Deion Lavender Bakari Evelyn Ryan Fazekas Daniel Sackey Markus Golder Jaume Sorolla Mileek McMillan John Kiser Team Totals FG % ist Half 11-29 38G % ist Half 2-10	8 8 8 37.9% 20.0%	1-2 1-6 3-5 2-7 5-14 2-4 5-7 1-5 0-0 0-0 20-50 2nd half: 5 2nd half: 5	0-0 0-2 0-0 0-3 1-9 0-0 2-2 0-0 0-0 0-0 0-0 3-16 -21 42 1-6 16	0-0 5-7 2-2 0-0 8-9 0-1 2-3 1-1 0-0 0-0 18-23 9% Ga 7% Ga	0 1 0 0 1 0 2 2 0 0 0 1 7 7 me:	1 3 1 3 4 1 2 4 1 2 4 1 0 0 20 20-50 3-16	1 4 1 3 5 1 4 6 1 0 1 27 4 1	4 3 0 1 3 0 3 5 1 0 20 20 0.0% 8.8%	2 7 8 4 19 4 14 3 0 0	0 1 2 1 3 0 1 0 0 0	3 2 3 1 2 5 1 0 0 0 0	0 0 0 0 1 1 0 0	0 2 0 0 0 0 1 1 1 0 0 4	3 2 2 3 1 2 2 2 20 20 Deadl Rebox
21 00 02 04 35 03 05 14 23	Derrik Smits Javon Freeman Deion Lavender Bakari Evelyn Ryan Fazekas Daniel Sackey Markus Golder Jaume Sorolla Mileek McMillan John Kiser Team Totals FG % ist Half 11-29 38G % ist Half 2-10	8 8 8 37.9% 20.0%	1-2 1-6 3-5 2-7 5-14 2-4 5-7 1-5 0-0 0-0 20-50 2nd half: 5 2nd half: 5	0-0 0-2 0-0 0-3 1-9 0-0 2-2 0-0 0-0 0-0 0-0 3-16 -21 42 1-6 16	0-0 5-7 2-2 0-0 8-9 0-1 2-3 1-1 0-0 0-0 18-23 9% Ga 7% Ga	0 1 0 0 1 0 2 2 0 0 0 1 7 7 me:	1 3 1 3 4 1 2 4 1 2 4 1 0 0 20 20-50 3-16	1 4 1 3 5 1 4 6 1 0 1 27 4 1	4 3 0 1 3 0 3 5 1 0 20 20 0.0% 8.8%	2 7 8 4 19 4 14 3 0 0	0 1 2 1 3 0 1 0 0 0	3 2 3 1 2 5 1 0 0 0 0	0 0 0 0 1 1 0 0	0 2 0 0 0 0 1 1 1 0 0 4	De
21 00 02 04 35 03 05 14 23 33 05	Derrik Smits Javon Freeman Deion Lavender Bakari Evelyn Ryan Fazekas Daniel Sackey Markus Golder Jaume Sorolla Mileek McMillan John Kiser Team Totals FG % ist Half 11-29 38G % ist Half 2-10	37.9% 20.0% 50.0% r Kumpf	1-2 1-6 3-5 2-7 5-14 2-4 5-7 1-5 0-0 0-0 20-50 2nd half 2nd half 1	0-0 0-2 0-0 0-3 1-9 0-0 2-2 0-0 0-0 0-0 0-0 3-16 -21 42 1-6 16	0-0 5-7 2-2 0-0 8-9 0-1 2-3 1-1 0-0 0-0 18-23 9% Ga 7% Ga	0 1 0 0 1 0 2 2 0 0 0 1 7 7 me:	1 3 4 1 2 4 1 0 0 20 20-50	1 4 1 3 5 1 4 6 1 0 1 27 4 1	4 3 0 1 3 0 3 5 1 0 20 0 00%	2 7 8 4 19 4 14 3 0 0	0 1 2 1 3 0 1 0 0 0	3 2 3 1 2 5 1 0 0 0 0	0 0 0 0 1 1 0 0	0 2 0 0 0 0 1 1 1 0 0 4	2 Dear Rabo
21 00 02 04 35 05 14 23 33 33 Offic Tech Attec	Dernik Nenis Javon Freeman Deion Lavender Bakari Rivolyn Ryna Fazekas Daniel Sackey Markus Golder James Sorolla Mäeck McMallan John Kiser Team Team Totals Rei Statidá 11.20 PT% ist ildá 12.00 PT%	37.9% 20.0% 50.0% r Kumpf aniso-None	1-2 1-6 3-5 2-7 5-14 2-4 5-7 1-5 0-0 0-0 20-50 2nd half 1 2nd 1 2nd 1	0.0 0.2 0.0 0.3 1.9 0.0 2.2 0.0 0.0 2.2 0.0 0.0 0.0 0.0 3.16 -21 42 1.4 1.4 1.4 1.4 1.4 1.4 1.4 1.4 1.4 1.4	0-0 5-7 2-2 0-0 8-9 0-1 2-3 1-1 0-0 0-0 18-23 9% Ga 7% Ga	0 1 0 0 1 0 2 2 0 0 0 1 7 7 me:	1 3 1 3 4 1 2 4 1 2 0 20 20 20 20 3-16 18-23	1 4 1 3 5 1 4 6 1 0 1 27 4 1	4 3 0 1 3 0 3 5 1 0 20 00% 88%	2 7 8 4 19 4 14 3 0 0 0 61	0 1 2 1 1 3 0 1 0 0 1 0 0 9	3 2 3 1 2 5 1 0 0 0 0 17	0 0 0 0 0 0 1 1 0 0 2	0 2 0 0 0 0 1 1 1 0 0 4	2 Dead tebor 2,2
21 00 02 04 35 03 05 14 23 33 05 14 23 33	Dernik Nenis Javon Freeman Deion Lavender Bakari Rivolyn Ryna Fazekas Daniel Sackey Markus Golder James Sorolla Mäeck McMallan John Kiser Team Team Totals Rei Statidá 11.20 PT% ist ildá 12.00 PT%	37.9% 20.0% 50.0% rr Kumpf araiso-None	1-2 1-6 3-5 2-7 5-14 2-4 5-7 1-5 0-0 0-0 20-50 2nd half 1 2nd half 1 2nd half 1 2nd half 1 2nd half 1 2nd half 1 2nd half 1 2nd half 2nd hal	0.0 0.2 0.0 0.3 1.9 0.0 2.2 0.0 0.0 0.0 0.0 3.16 -21 42 1.4 16 7.21 81.	0-0 5-7 2-2 0-0 8-9 0-1 2-3 1-1 0-0 0-0 18-23 9% Ga 7% Ga	0 1 0 0 1 0 2 2 0 0 0 1 7 7 me:	1 3 1 3 4 1 2 4 1 2 4 1 0 0 20 20-50 3-16	1 4 1 3 5 1 4 6 1 0 1 27 4 1	4 3 0 1 3 0 3 5 1 0 20 20 0,0% 8,8% 8,3%	2 7 8 4 19 4 4 3 0 0 0 61	0 1 2 1 1 3 0 1 0 0 9	3 2 3 1 2 5 1 0 0 0 0 17	0 0 0 0 0 0 1 1 0 0 2	0 2 0 0 0 0 0 1 1 1 0 0 4	2 2 Dead



Men's Basketball Game Notes

Contact: AARON LEAVITT Aaron.Leavitt@valpo.edu **Office:** 219.464.6953 **Cell:** 219.476.6680 www.valpoathletics.com Valpo Sports Media Relations Athletics-Recreation Center 1009 Union Street Valparaiso IN 46383

Game #12 Wednesday, Dec. 19, 2018 Texas A&M 71, Valpo 49

Va	lparaiso 49 • 6-6													
			Total	3-Ptr		Rel	ounds							
AN	Player			FG-FGA	FT-FTA		Def 1		TP	Α	TO	Blk	Stl	Λ
00	Javon Freeman		4-8	0-3	1-2	2	2	4 4	- 9	0	3	0	- 0	
02	Deion Lavender		1-7	0-1	2-2	0	4	4 1	- 4	- 4	2	0	1	
04	Bakari Evelyn		2-9	2-9	4-6	0	1	1 4	10	2	6	- 0	- 0	
21	Derrik Smits		4-7	0-0	0-0	1	5	6 1	8	1	1	1	2	
35	Ryan Fazekas		2-5	0-3	0-0	1	0	1 4	- 4	3	0	- 0	- 0	
63	Daniel Sackey		0-2	0-1	0-0	0	1	1 0	0	1	1	0	1	
05	Markus Golder		2-8	0-3	0-0	- 0	3	3 1	- 4	1	2	0	1	
12	Langston Stalling		0-0	0-0	0-0	0	1	1 0	- 0	0	0	0	0	
14	Jaume Sorolla		1-2	0-0	0-0	1	2	3 4	2	0	1	0	3	
23	Mileek McMillan		2-5	1-2	1-2	1	0	1 1	6	0	0	0	0	
33	John Kiser		0-0	0-0	2-2	0	1	1 0	2	0	0	0	0	
	Team					3	1	4					_	
	Totals		18-53	3-22	10-14	9	21	30 20	49	12	16	1	8	2
	FG % 1st Half: 7-24 2	9.2% 2	nd half: 1	1-29 37.	9% G:	ime:	18-53	34.0%						Dea
						ime:	3-22	13.6% 71.4%						Reb
Те	xas A&M 71 • 5-4		Total	3-Ptr		Rel	ounds							
**	Player		FG-FGA	FG-FGA		Off	Def 1		TP	A	TO	Blk	Stl	1
AVAR 01	Player Flagg,Savion		FG-FGA 0-3	FG-FGA 0-3	0-0	Off 2	Def 1 2	4 0	0	- 0	2	- 0	2	
## 01	Player Flagg,Savion Starks,TJ		FG-FGA 0-3 2-8	FG-FGA 0-3 1-4	0-0 1-1	Off 2 0	Def 1 2 4	4 0 4 2	0	0	2	0	2	
### 01 02 11	Player Flagg,Savion	•	FG-FGA 0-3	FG-FGA 0-3	0-0	Off 2	Def 1 2	4 0	0	- 0	2	- 0	2	
01 02 11 13	Player Flagg,Savion Starks,[J] Mitchell,Wendell Mahan,Brandon	•	FG-FGA 0-3 2-8 3-8	FG-FGA 0-3 1-4 2-5	0-0 1-1 0-0	Off 2 0 0	Def 1 2 4 9	4 0 4 2 9 3	0 6 8	0 1 5	2 3 2	0	2 0 3	
**	Player Flagg,Savion Starks,TJ Mitchell,Wendell Mahan,Brandon Mekowulu,Christian	-	FG-FGA 0-3 2-8 3-8 7-10	FG-FGA 0-3 1-4 2-5 4-7	0-0 1-1 0-0 2-3	Off 2 0 0 0	Def 7 2 4 9 1	4 0 4 2 9 3 1 1	0 6 8 20	0 1 5 2	2 3 2 0	000000000000000000000000000000000000000	2 0 3 2	
11 13 21	Player Flagg,Savion Starks,[J] Mitchell,Wendell Mahan,Brandon	-	FG-FGA 0-3 2-8 3-8 7-10 8-9	PG-PGA 0-3 1-4 2-5 4-7 1-1	0-0 1-1 0-0 2-3 3-7	Off 2 0 0 0 3	Def 1 2 4 9 1 1	4 0 4 2 9 3 1 1 4 0	0 6 8 20 20	0 1 5 2 1	2 3 2 0	0 0 0 0 2	2 0 3 2 0	
01 02 11 13 21 00	Player Flagg,Savion Starks,TJ Mirchell,Wendell Mahan,Brandon Mekowulu,Christian Chandler,Jay Jay	•	FG-FGA 0-3 2-8 3-8 7-10 8-9 1-4	FG-FGA 0-3 1-4 2-5 4-7 1-1 0-1	0-0 1-1 0-0 2-3 3-7 3-4	Off 2 0 0 0 3 1	Def 1 2 4 9 1 1 4	4 0 4 2 9 3 1 1 4 0 5 4	0 6 8 20 20 5	0 1 5 2 1 2	2 3 2 0 1	0 0 0 2 0	2 0 3 2 0 1	
01 02 11 13 21 00 04	Player Flagg,Savion Starks,TJ Mitchell,Wendell Mahan,Brandon Mekowulu,Christian Chandler,Jay Jay French,Mark	•	FG-FGA 0-3 2-8 3-8 7-10 8-9 1-4 0-0	FG-FGA 0-3 1-4 2-5 4-7 1-1 0-1 0-0	0-0 1-1 0-0 2-3 3-7 3-4 0-0	Off 2 0 0 0 3 1 0	Def 1 2 4 9 1 1 4 0	4 0 4 2 9 3 1 1 4 0 5 4 0 0	0 6 8 20 20 5 0	0 1 5 2 1 2 1 2	2 3 2 0 1 1 0	0 0 0 2 0 0	2 0 3 2 0 1 0	
01 02 11 13 21 00 04 05	Player Flagg,Savion Starks,TJ Mitchell,Wendell Mahan,Brandon Mekowulu,Christian Chandler,Jay Jay French,Mark Walker,Zachary	- - - - -	FG-FGA 0-3 2-8 3-8 7-10 8-9 1-4 0-0 0-1	FG-FGA 0-3 1-4 2-5 4-7 1-1 0-1 0-0 0-1	0-0 1-1 0-0 2-3 3-7 3-4 0-0 0-0	Off 2 0 0 3 1 0 0	Def 1 2 4 9 1 1 4 0 0	4 0 4 2 9 3 1 1 4 0 5 4 0 0 0 0 0 0	0 6 8 20 20 5 0 0	0 1 5 2 1 2 1 2 1 0	2 3 2 0 1 1 0 0 0	0 0 0 2 0 0 0 0	2 0 3 2 0 1 0 0	Ν
111 02 111 13 21 00 04 05 12	Player Flagg,Savion Starks,TJ Mitchell,Wendell Mahan,Brandon Mekowulu,Christian Chandler,Jay Jay French,Mark Walker,Zachary Collins,Chris	- - - -	FG-FGA 0-3 2-8 3-8 7-10 8-9 1-4 0-0 0-1 0-2	FG-FGA 0-3 1-4 2-5 4-7 1-1 0-1 0-0 0-1 0-2	0-0 1-1 0-0 2-3 3-7 3-4 0-0 0-0 0-0 0-0	Off 2 0 0 3 1 0 0 0 0 0	Def 7 2 4 9 1 1 4 0 0 0 0	$\begin{array}{cccccccccccccccccccccccccccccccccccc$	0 6 8 20 20 5 0 0 0 0	0 1 5 2 1 2 1 0 0	2 3 2 0 1 1 0 0 0 0 0	0 0 0 2 0 0 0 0 0 0	2 0 3 2 0 1 0 0 0 0 0	
111 13 121 00 04 05 12 20	Player Flagg,Sarion Starks,[] Mitchell,Wendell Mahan,Brandon Mekowulu,Christian Chandler,Jay Jay French,Mark Walker,Zachary Collins,Chris Brown,John	- - - -	FG-FGA 0-3 2-8 3-8 7-10 8-9 1-4 0-0 0-1 0-2 0-0	FG-FGA 0-3 1-4 2-5 4-7 1-1 0-1 0-0 0-1 0-2 0-0	0-0 1-1 0-0 2-3 3-7 3-4 0-0 0-0 0-0 0-0 0-0 0-0	Off 2 0 0 3 1 0 0 0 0 0 0 0	Def 7 2 4 9 1 1 4 0 0 0 0 0	4 0 4 2 9 3 1 1 4 0 5 4 0 0 0 0 0 0 2 2 7 1	0 6 8 20 20 5 0 0 0 0 0 0	0 1 5 2 1 2 1 0 0 0 0	2 3 2 0 1 1 0 0 0 0 0 0	0 0 0 2 0 0 0 0 0 0 0 0 0	2 0 3 2 0 1 0 0 0 0 0	
111 13 13 21 00 04 05 12 20 24	Player Plagg, Savion Starks, IJ Mirchell, Wendell Mahan, Brandon Melcowulu, Christian Chandler, Jay French, Mark Walker, Zachany Colling, Chris Borwen, John Walker, John Nebol, John Team	-	FG-FGA 0-3 2-8 3-8 7-10 8-9 1-4 0-0 0-1 0-2 0-0 2-4 3-4	FG-FGA 0.3 1.4 2.5 4.7 1.1 0.1 0.0 0.1 0.2 0.0 1.2 0.0	0.0 1.1 0.0 2.3 3.7 3.4 0.0 0.0 0.0 0.0 1.3 0.0	Off 2 0 0 3 1 0 0 0 0 0 0 1 2 1	Def 1 2 4 9 1 1 4 0 0 0 0 0 1 5 1	4 0 4 2 9 3 1 1 4 0 5 4 0 0 0 0 0 0 2 2 7 1 2	0 6 8 20 20 5 0 0 0 0 0 0 6 6	0 1 5 2 1 2 1 0 0 0 0 1	2 3 2 0 1 1 0 0 0 0 0 3 4	0 0 2 0 0 0 0 0 0 0 0 3	2 0 3 2 0 1 0 0 0 0 0 0 0 0 0 0 0 0	
111 13 13 21 00 04 05 12 20 24	Player Plagg Savion Starks, TJ Mitchell Wendell Mahan, Brandon Mekowuh, Christian Chandler, Jay Jay Prench, Mark Walker, Zachary Collins, Chris Brown, John Walker, John Nebo Josh	- - - -	FG-FGA 0-3 2-8 3-8 7-10 8-9 1-4 0-0 0-1 0-2 0-0 2-4	FG-FGA 0-3 1-4 2-5 4-7 1-1 0-1 0-0 0-1 0-2 0-0 1-2	0-0 1-1 0-0 2-3 3-7 3-4 0-0 0-0 0-0 0-0 0-0 1-3	Off 2 0 0 3 1 0 0 0 0 0 0 1 2	Def 1 2 4 9 1 1 4 0 0 0 0 0 1 5 1	4 0 4 2 9 3 1 1 4 0 5 4 0 0 0 0 0 0 2 2 7 1	0 6 8 20 20 5 0 0 0 0 0 0 0 0 0 0	0 1 5 2 1 2 1 0 0 0 0 0 0	2 3 2 0 1 1 0 0 0 0 0 0 3	0 0 0 2 0 0 0 0 0 0 0 0 0 0 0 0	2 0 3 2 0 1 0 0 0 0 0 0 0 0	
111 13 13 21 00 04 05 12 20 24	Player Playe, Savion Starks, I.J Mitchell, Wendell Mahan, Brandon Mckowalu, Christian Chandler, Jay Jay French, Mark Walker, John Nebo, John	•	FG-FGA 0-3 2-8 3-8 7-10 8-9 1-4 0-0 0-1 0-2 0-0 2-4 3-4 26-53	FG-FGA 0.3 1.4 2.5 4.7 1.1 0.1 0.0 0.1 0.2 0.0 1.2 0.0	0.0 1.1 0.0 2.3 3.7 3.4 0.0 0.0 0.0 0.0 1.3 0.0 10.18	Off 2 0 0 3 1 0 0 0 0 0 0 1 2 1 10	Def 1 2 4 9 1 1 4 0 0 0 0 0 1 5 1	4 0 4 2 9 3 1 1 4 0 5 4 0 0 0 2 0 0 2 2 7 1 2 38 15	0 6 8 20 20 5 0 0 0 0 0 0 6 6	0 1 5 2 1 2 1 0 0 0 0 1	2 3 2 0 1 1 0 0 0 0 0 3 4	0 0 2 0 0 0 0 0 0 0 0 3	2 0 3 2 0 1 0 0 0 0 0 0 0 0 0 8	2
111 13 13 21 00 04 05 12 20 24	Player FlaggSwion Saraks[1] Mahan Jhrandon Macheal Wendell Mahan Jhrandon Chandler[20] Jip French, Mark Walker John Nebodjosh Team Nebodjosh Team Toats Tosta Tosta 1055 tstrilat 226 4 4	* * 46.2% 2 80.0% 2	FG-FGA 0.3 2-8 3-8 7-10 8-9 1-4 0-0 0-1 0-2 0-0 2-4 3-4 26-53 nd half 1 nd half 1	FG-FGA 0-3 1-4 2-5 4-7 1-1 0-1 0-2 0-0 1-2 0-0 1-2 0-0 9-26 4-7 51. -16 37.	0.0 1-1 0.0 2.3 3.7 3.4 0.0 0.0 0.0 0.0 1.3 0.0 1.3 0.0 1.5 5% Gz	Off 2 0 0 0 0 3 1 0 0 0 0 0 0 0 1 2 1 10 10 mmc:	Def 1 2 4 9 1 1 1 4 0 0 0 0 0 0 0 1 5 1 28 553 9-26	4 0 4 2 9 3 1 1 4 0 5 4 0 0 0 2 0 0 0 2 0 0 2 2 7 1 2 38 15 49.1% 34.6%	0 6 8 20 20 5 0 0 0 0 0 0 6 6	0 1 5 2 1 2 1 0 0 0 0 1	2 3 2 0 1 1 0 0 0 0 0 3 4	0 0 2 0 0 0 0 0 0 0 0 3	2 0 3 2 0 1 0 0 0 0 0 0 0 0 0 8	Des
111 13 13 21 00 04 05 12 20 24	Plarer PlageSavion Starks[] Michell, Wendell Miahan, Brandon Michoulu, Christian Chandler, Jay Jay French, Mark Walker, John NeboJosh Brown, John NeboJosh Team Totals Gownsthile 12.26 4	*	FG-FGA 0.3 2.8 3.8 7-10 8-9 1.4 0.0 0.1 0.2 0.0 2.4 3.4 26-53 ad half 1	FG-FGA 0-3 1-4 2-5 4-7 1-1 0-1 0-0 0-1 0-2 0-0 1-2 0-0 9-26 4-7 51.	0.0 1.1 0.0 2.3 3.7 3.4 0.0 0.0 0.0 0.0 1.3 0.0 10.18 5% Gi	Off 2 0 0 0 0 3 1 0 0 0 0 0 0 0 0 1 2 1 10	Def 1 2 4 9 1 1 4 0 0 0 0 0 1 5 1 28 86-53	4 0 4 2 9 3 1 1 4 0 5 4 0 0 0 0 0 2 0 0 2 2 7 1 2 42.1%	0 6 8 20 20 5 0 0 0 0 0 0 6 6	0 1 5 2 1 2 1 0 0 0 0 1	2 3 2 0 1 1 0 0 0 0 0 3 4	0 0 2 0 0 0 0 0 0 0 0 3	2 0 3 2 0 1 0 0 0 0 0 0 0 0 0 8	
11 13 21 00 04 05 12 20 24 32 00ff	Physe Physes Physes Sardski JJ Mitchell Wendell Mitchell Wendell Mitchell Wendell Mitchell Wendell Mitchell Wendell Mitchell Wendell Mitchell Wendell Mitchell Wendell Mitchell Mitchell Pronch Andre Walker, John Nebay John Nebay John Team Totals PT's Istila 12.5 Mitchell 2.5 Mitchell 2.5	* * * * * * * * * * * * * * * * * * *	FG-FGA 0-3 2-8 3-8 7-10 0-1 0-2 0-0 0-1 0-2 0-0 2-4 3-4 26-53 and half 26-53 and half 3-6 cert Felder	FG-FGA 0-3 1-4 2-5 4-7 1-1 0-1 0-2 0-0 1-2 0-0 1-2 0-0 9-26 4-7 51. -16 37.	0.0 1-1 0.0 2.3 3.7 3.4 0.0 0.0 0.0 0.0 1.3 0.0 1.3 0.0 1.5 5% Gz	Off 2 0 0 0 0 3 1 0 0 0 0 0 0 0 1 2 1 10 10 mmc:	Def 1 2 4 9 1 1 4 0 0 0 0 0 1 5 1 28 86-53	4 0 4 2 9 3 1 1 4 0 5 4 0 0 0 0 0 2 0 0 2 2 7 1 2 42.1%	0 6 8 20 20 5 0 0 0 0 0 0 6 6	0 1 5 2 1 2 1 0 0 0 0 1	2 3 2 0 1 1 0 0 0 0 0 3 4	0 0 2 0 0 0 0 0 0 0 0 3	2 0 3 2 0 1 0 0 0 0 0 0 0 0 0 8	
01 02 11 13 21 00 04 05 12 20 24 32	Payer PlageSrivin Starker] PlageSrivin Starker] MedwoldeCheinia ChandleeLpweide MedwoldeCheinia ChandleeLpweide WalterZohn WalterZohn WalterZohn Team Totals ReviseInde Team (Totals ReviseInde Revise	* * * * * * * * * * * * * * * * * * *	FG-FGA 0-3 2-8 3-8 7-10 0-1 0-2 0-0 0-1 0-2 0-0 2-4 3-4 26-53 and half 26-53 and half 3-6 cert Felder	FG-FGA 0-3 1-4 2-5 4-7 1-1 0-1 0-2 0-0 1-2 0-0 1-2 0-0 9-26 4-7 51. -16 37.	0.0 1-1 0.0 2.3 3.7 3.4 0.0 0.0 0.0 0.0 1.3 0.0 1.3 0.0 1.5 5% Gz	Off 2 0 0 0 0 3 1 0 0 0 0 0 0 0 1 2 1 10 10 mmc:	Def 1 2 4 9 1 1 1 4 0 0 0 0 0 0 0 1 5 1 28 553 9-26	4 0 4 2 9 3 1 1 4 0 5 4 0 0 0 2 0 0 0 2 0 0 2 2 7 1 2 38 15 49.1% 34.6%	0 6 8 20 20 5 0 0 0 0 0 0 6 6	0 1 5 2 1 2 1 0 0 0 0 1	2 3 2 0 1 1 0 0 0 0 0 3 4	0 0 2 0 0 0 0 0 0 0 0 3	2 0 3 2 0 1 0 0 0 0 0 0 0 0 8	De
01 02 11 13 21 00 04 05 12 20 24 32 00 04 05 12 20 24 32	Playsr Playsrivin Svirks(T) Mitchell Wendell Mitchell Wendell Mahan, Pranshon Melowolu, Christian Colland, Carlos Ji Perench, Mark Walter, Zachary Colland, Christian Melowolu, Christian M	* * * * * * * * * * * * * * * * * * *	FG-FGA 0-3 2-8 3-8 7-10 8-9 1-4 0-0 0-1 0-2 0-0 2-4 3-4 26-53 ad half 1 ad half 2 act Felder one	FG-FGA 0-3 1-4 2-5 4-7 1-1 0-1 0-2 0-0 1-2 0-0 1-2 0-0 9-26 4-7 51. -16 37.	0.0 1-1 0.0 2.3 3.7 3.4 0.0 0.0 0.0 0.0 1.3 0.0 1.3 0.0 1.5 5% Gz	Off 2 0 0 0 0 3 1 0 0 0 0 0 0 0 0 1 2 1 10 10 10 10 10	Def 1 2 4 9 1 1 4 0 0 0 0 0 0 1 5 5 1 28 26-53 9-26 10-18	4 0 4 2 9 3 1 1 4 0 5 4 0 0 0 0 0 2 0 0 0 2 2 2 7 1 2 38 15 49.1% 55.6%	0 6 8 20 20 5 0 0 0 0 0 6 6 71	0 1 5 2 1 1 2 1 0 0 0 0 0 1 1 3	2 3 2 0 1 1 1 0 0 0 0 0 0 3 4 16	0 0 0 0 0 0 0 0 0 0 0 0 0 0 0 0 0 0 5	2 0 3 2 0 1 0 0 0 0 0 0 0 0 0 8 8	Des
01 02 11 13 21 00 04 05 12 20 24 32 00 6 5 12 20 24 32	Physer Flaggsreion Sardsci JJ Mitchell Wendell Mitchell Wendell Mitchell Wendell Michandhrandon Mekorudu Christian Chandler, Jay Jie French, Mark Wilker, John Nebar, John Wilker, John Nebar, John Prost, John Miller, John Prost, John Miller, John Prost, John Miller, John Prost, John Miller,	• • • • • • • • • • • • • • • • • • •	FG-FGA 0-3 2-8 3-8 7-10 8-9 1-4 0-0 0-1 0-2 0-0 2-4 3-4 26-53 and half: 1 ad half: 0 ad half: 3 xert Fekker fonc.	FG-FGA 0-3 1-4 2-5 4-7 1-1 0-1 0-2 0-0 1-2 0-0 1-2 0-0 1-2 0-0 1-2 0-0 1-2 0-0 1-2 0-0 1-2 0-0 1-3 0-1 0-2 0-1 0-1 0-2 0-0 1-4 0-1 0-2 0-2 0-0 1-1 0-2 0-0 1-2 0-2 0-0 1-2 0-2 0-0 1-2 0-2 0-0 0-1 0-2 0-0 0-1 0-2 0-0 0-1 0-2 0-0 0-1 0-2 0-0 0-1 0-2 0-0 0-1 0-2 0-0 0-1 0-2 0-0 0-1 0-2 0-0 0-1 0-2 0-0 0-1 0-2 0-0 0-1 0-2 0-0 0-1 0-2 0-0 0-1 0-2 0-0 0-1 0-2 0-0 0-1 0-2 0-0 0-1 0-2 0-0 0-1 0-2 0-0 0-1 0-2 0-0 0-1 0-2 0-0 0-0 0-1 0-2 0-0 0-0 0-0 0-0 0-0 0-0 0-0	0.0 1-1 0.0 2.3 3.7 3.4 0.0 0.0 0.0 0.0 1.3 0.0 1.3 0.0 1.5 5% Gz	Off 2 0 0 0 3 1 0 0 0 0 0 1 2 1 10 10 10 10 10 10 10 10 10 10 10 10 1	Def 1 2 4 9 1 1 1 4 0 0 0 0 0 0 0 1 5 1 28 553 9-26	4 0 4 2 9 3 1 1 4 0 5 4 0 0 0 2 2 2 7 1 2 49.1% 34.6% 55.6%	0 6 8 20 20 5 0 0 0 0 6 6 71	0 1 5 2 1 1 2 1 1 2 1 1 0 0 0 0 0 0 1 1 3	2 3 2 0 1 1 1 0 0 0 0 0 0 3 4 16	0 0 2 0 0 0 0 0 0 0 0 3 5	2 0 3 2 0 1 0 0 0 0 0 0 0 0 0 0 0 0 8 8	

2018-19 Valparaiso Men's Basketball Valparaiso Combined Team Statistics (as of Dec 19, 2018) All games

RECORD:	OVERALL	HOME	AWAY	NEUTRAL
ALL GAMES	6-6	3-2	2-2	1-2
CONFERENCE	0-0	0-0	0-0	0-0
NON-CONFERENCE	6-6	3-2	2-2	1-2

					Total		3-Poi	nt	F-Thro	w		Rebou	inds									
##	Player	gp-gs	min	avg	fg-fga	fg%	3fg-fga	3fg%	ft-fta	ft%	off	def	tot	avg	pf	dq	а	to	blk	stl	pts	avg
21	Derrik Smits	12-11	297	24.8	65-106	.613	0-0	.000	25-39	.641	26	58	84	7.0	34	1	8	27	16	6	155	12.9
35	Ryan Fazekas	12-12	339	28.3	49-110	.445	28-71	.394	23-29	.793	17	37	54	4.5	30	1	13	10	1	3	149	12.4
00	Javon Freeman	12-12	363	30.3	48-99	.485	10-34	.294	26-40	.650	16	28	44	3.7	27	0	26	19	3	21	132	11.0
04	Bakari Evelyn	12-12	376	31.3	43-125	.344	21-72	.292	23-30	.767	5	24	29	2.4	26	0	40	30	1	8	130	10.8
05	Markus Golder	12-0	275	22.9	44-85	.518	12-31	.387	16-22	.727	17	25	42	3.5	18	0	10	16	4	9	116	9.7
02	Deion Lavender	12-12	387	32.2	36-71	.507	5-20	.250	19-23	.826	4	53	57	4.8	13	0	65	30	1	16	96	8.0
23	Mileek McMillan	9-1	95	10.6	10-25	.400	3-9	.333	10-16	.625	5	8	13	1.4	21	0	3	5	2	2	33	3.7
03	Daniel Sackey	12-0	131	10.9	9-34	.265	1-10	.100	9-14	.643	0	14	14	1.2	5	0	13	13	0	4	28	2.3
33	John Kiser	9-0	73	8.1	6-9	.667	0-1	.000	5-7	.714	5	11	16	1.8	6	0	3	3	1	1	17	1.9
14	Jaume Sorolla	6-0	72	12.0	4-12	.333	0-0	.000	1-1	1.000	6	8	14	2.3	13	1	1	4	3	4	9	1.5
12	Langston Stalling	3-0	14	4.7	0-3	.000	0-2	.000	4-4	1.000	1	3	4	1.3	1	0	1	0	1	0	4	1.3
01	Micah Bradford	1-0	3	3.0	0-0	.000	0-0	.000	0-0	.000	0	0	0	0.0	0	0	0	1	0	0	0	0.0
	Team										13	16	29					1				
	Total	12	2425		314-679	.462	80-250	.320	161-225	.716	115	285	400	33.3	194	3	183	159	33	74	869	72.4
	Opponents	12	2427		318-703	.452	74-231	.320	137-204	.672	128	292	420	35.0	215	5	150	162	28	85	847	70.6

TEAM STATISTICS			VALPC) OPP
SCORING			869	847
Points per game			72.4	70.6
Scoring margin			+1.8	- 3
FIELD GOALS-ATT			314-679	318-703
Field goal pct			.462	
3 POINT FG-ATT			80-250) 74-231
3-point FG pct			.320	
3-pt FG made per game	Э		6.7	•.=
FREE THROWS-ATT			161-225	
Free throw pct			.716	
F-Throws made per ga	me		13.4	
REBOUNDS			400	
Rebounds per game			33.3	
Rebounding margin			-1.7	
ASSISTS			183	
Assists per game			15.3	
TURNOVERS			159	· · · · -
Turnovers per game			13.3	
Turnover margin			+0.3	
Assist/turnover ratio			1.2	0.0
STEALS			74	
Steals per game			6.2	
BLOCKS			33	
Blocks per game			2.8	
ATTENDANCE			12265	
Home games-Avg/Gam	ie		5-2453	
Neutral site-Avg/Game				- 3-2363
Score by Periods	1st	2nd	ОТ	Totals
Valparaiso	412	450	7	869
Opponents	414	431	2	847

_	Date	Opponent		Score	Att.
	11/06/18	CONCORDIA CHICAGO	W	121-65	2098
!	11/15/18	vs Western Ky.	L	71-83	3620
!	11/16/18	vs Monmouth	W	64-53	2830
!	11/18/18	vs Wake Forest	L	63-69	639
	11/21/18	SIUE	Wot	75-70	1940
	11/24/18	at West Virginia	L	76-88	9188
	11/28/18	at UNLV	W	72-64	7587
	12/02/18	UC RIVERSIDE	W	82-73	2112
	12/04/18	HIGH POINT	L	53-55	2479
	12/08/18	at George Washington	W	82-79	2107
	12/17/18	BALL ST.	L	61-77	3636
	12/19/18	at Texas A&M	L	49-71	6684

! - Myrtle Beach Invitational (Conway, S.C.) * - Missouri Valley Conference game

2018-19 Valparaiso Men's Basketball Valparaiso Team Game-by-Game (as of Dec 28, 2018) All games

TEAM STATISTICS

				Total		3-Point	ers	Free thr	ows		Rebou	nds								
Opponent	Date	Score		fg-fga	pct	3fg-fga	pct	ft-fta	pct	off	def	tot	avg	pf	а	t/o	blk	stl	pts	avg
CONCORDIA CHICAGO	11/06/18	121-65	W	43-66	.652	7-18	.389	28-38	.737	7	41	48	48.0	14	23	10	6	10	121	121.0
vs Western Ky.	11/15/18	71-83	L	24-61	.393	9-31	.290	14-18	.778	13	18	31	39.5	24	15	12	0	5	71	96.0
vs Monmouth	11/16/18	64-53	W	25-50	.500	7-22	.318	7-13	.538	8	25	33	37.3	15	14	18	1	6	64	85.3
vs Wake Forest	11/18/18	63-69	L	23-54	.426	4-19	.211	13-17	.765	9	20	29	35.2	19	13	11	0	6	63	79.8
SIUE	11/21/18	75-70	Wot	24-53	.453	6-17	.353	21-33	.636	12	24	36	35.4	17	14	13	3	5	75	78.8
at West Virginia	11/24/18	76-88	L	30-56	.536	9-20	.450	7-10	.700	6	22	28	34.2	20	19	14	6	3	76	78.3
at UNLV	11/28/18	72-64	W	26-70	.371	5-18	.278	15-18	.833	17	24	41	35.1	13	16	17	4	13	72	77.4
UC RIVERSIDE	12/02/18	82-73	W	33-55	.600	9-18	.500	7-10	.700	8	24	32	34.8	11	17	10	1	2	82	78.0
HIGH POINT	12/04/18	53-55	L	18-55	.327	3-22	.136	14-20	.700	12	24	36	34.9	9	10	9	7	7	53	75.2
at George Washington	12/08/18	82-79	W	30-56	.536	15-27	.556	7-11	.636	7	22	29	34.3	12	21	12	2	5	82	75.9
BALL ST.	12/17/18	61-77	L	20-50	.400	3-16	.188	18-23	.783	7	20	27	33.6	20	9	17	2	4	61	74.5
at Texas A&M	12/19/18	49-71	L	18-53	.340	3-22	.136	10-14	.714	9	21	30	33.3	20	12	16	1	8	49	72.4
Valparaiso		869		314-679	.462	80-250	.320	161-225	.716	115	285	400	33.3	194	183	159	33	74	869	72.4
Opponents		847		318-703	.452	74-231	.320	137-204	.672	128	292	420	35.0	215	150	162	28	85	847	70.6

Games played: 12 Points/game: 72.4 FG Pct: 46.2 3FG Pct: 32.0 FT Pct: 71.6 Rebounds/game: 33.3 Assists/game: 15.3 Turnovers/game: 13.3 Assist/turnover ratio: 1.2 Steals/game: 6.2 Blocks/game: 2.8

2018-19 Valparaiso Men's Basketball Valparaiso Points-Rebounds-Assists (as of Dec 28, 2018) All games

				00	01	02	03	04	05	12
Opponent	Date	Score		FREEMAN, JA	BRADFORD,M	LAVENDER,D	SACKEY, DAN	EVELYN,BAK	GOLDER,MAR	STALLING,L
CONCORDIA CHICAGO	11/06/18	121-65	W	22-4-4	DNP	9-3-5	13-4-3	12-5-5	16-5-1	4-3-1
vs Western Ky.	11/15/18	71-83	L	10-1-2	DNP	8-2-7	0-0-0	11-4-4	15-8-1	DNP
vs Monmouth	11/16/18	64-53	W	12-4-3	0-0-0	15-8-5	0-0-0	5-1-3	8-2-1	0-0-0
vs Wake Forest	11/18/18	63-69	L	11-2-1	DNP	6-5-6	2-0-0	3-2-4	5-3-0	DNP
SIUE	11/21/18	75-70	W	11-6-4	DNP	10-9-2	3-1-0	16-0-3	8-5-3	DNP
at West Virginia	11/24/18	76-88	L	9-2-1	DNP	5-6-10	2-0-2	10-4-4	13-5-0	DNP
at UNLV	11/28/18	72-64	W	9-2-3	DNP	9-4-3	4-3-0	13-1-5	10-3-2	DNP
UC RIVERSIDE	12/02/18	82-73	W	8-1-3	DNP	12-7-7	0-4-4	10-4-2	16-2-1	DNP
HIGH POINT	12/04/18	53-55	L	9-7-1	DNP	8-6-4	0-0-0	9-2-3	5-2-0	DNP
at George Washington	12/08/18	82-79	W	15-7-3	DNP	2-2-10	0-0-0	27-2-4	2-0-0	DNP
BALL ST.	12/17/18	61-77	L	7-4-1	DNP	8-1-2	4-1-3	4-3-1	14-4-0	DNP
at Texas A&M	12/19/18	49-71	L	9-4-0	DNP	4-4-4	0-1-1	10-1-2	4-3-1	0-1-0

				14	21	23	33	35
Opponent	Date	Score		SOROLLA, JA	SMITS, DERR	MCMILLAN,M	KISER, JOHN	FAZEKAS,RY
CONCORDIA CHICAGO	11/06/18	121-65	W	DNP	18-7-0	3-3-2	6-7-2	18-7-0
vs Western Ky.	11/15/18	71-83	L	DNP	4-2-0	7-3-0	2-2-0	14-4-1
vs Monmouth	11/16/18	64-53	W	DNP	7-7-1	0-1-0	4-3-1	13-4-0
vs Wake Forest	11/18/18	63-69	L	DNP	23-7-1	6-0-0	0-2-0	7-5-1
SIUE	11/21/18	75-70	W	DNP	10-8-1	6-0-0	1-0-0	10-5-1
at West Virginia	11/24/18	76-88	L	DNP	20-7-0	2-3-0	0-0-0	15-0-2
at UNLV	11/28/18	72-64	W	2-3-0	20-12-2	DNP	DNP	5-9-1
UC RIVERSIDE	12/02/18	82-73	W	2-0-0	18-6-0	DNP	2-1-0	14-2-0
HIGH POINT	12/04/18	53-55	L	0-2-0	14-12-0	DNP	DNP	8-4-2
at George Washington	12/08/18	82-79	W	0-0-0	11-9-2	3-1-1	DNP	22-8-1
BALL ST.	12/17/18	61-77	L	3-6-1	2-1-0	0-1-0	0-0-0	19-5-1
at Texas A&M	12/19/18	49-71	L	2-3-0	8-6-1	6-1-0	2-1-0	4-1-3

2018-19 Valparaiso Men's Basketball Valparaiso Game-by-Game Highs (as of Dec 28, 2018) All games

Opponent	Date	Score	Points	Rebounds	Assists	Steals	Blocked shots
CONCORDIA CHICAGO	11/06/18	121-65	22-Javon Freeman	7-John Kiser Derrik Smits Ryan Fazekas	5-Bakari Evelyn Deion Lavender	3-Javon Freeman	2-Mileek McMillan Derrik Smits
vs Western Ky.	11/15/18	71-83	15-Markus Golder	8-Markus Golder	7-Deion Lavender	2-Javon Freeman	None
vs Monmouth	11/16/18	64-53	15-Deion Lavender	8-Deion Lavender	5-Deion Lavender	2-Bakari Evelyn Javon Freeman	1-Derrik Smits
vs Wake Forest	11/18/18	63-69	23-Derrik Smits	7-Derrik Smits	6-Deion Lavender	2-Deion Lavender	None
SIUE	11/21/18	75-70	16-Bakari Evelyn	9-Deion Lavender	4-Javon Freeman	2-Javon Freeman Markus Golder	1-Markus Golder Derrik Smits John Kiser
at West Virginia	11/24/18	76-88	20-Derrik Smits	7-Derrik Smits	10-Deion Lavender	2-Javon Freeman	5-Derrik Smits
at UNLV	11/28/18	72-64	20-Derrik Smits	12-Derrik Smits	5-Bakari Evelyn	4-Deion Lavender Bakari Evelyn	2-Markus Golder
UC RIVERSIDE	12/02/18	82-73	18-Derrik Smits	7-Deion Lavender	7-Deion Lavender	1-Javon Freeman Daniel Sackey	1-Derrik Smits
HIGH POINT	12/04/18	53-55	14-Derrik Smits	12-Derrik Smits	4-Deion Lavender	3-Javon Freeman	2-Javon Freeman Derrik Smits Jaume Sorolla
at George Washington	12/08/18	82-79	27-Bakari Evelyn	9-Derrik Smits	10-Deion Lavender	2-Mileek McMillan Deion Lavender	2-Derrik Smits
BALL ST.	12/17/18	61-77	19-Ryan Fazekas	6-Jaume Sorolla	3-Daniel Sackey	2-Javon Freeman	1-Markus Golder Jaume Sorolla
at Texas A&M	12/19/18	49-71	10-Bakari Evelyn	6-Derrik Smits	4-Deion Lavender	3-Jaume Sorolla	1-Derrik Smits

Individual Career History

							Micah Bra	adford												
			Total		3-Point		F-Throw	s		Rebo	unds								Scori	ng
Season	gp-gs	min/avg	fg-fga	pct	fg-fga						tot	avg	pf	fo	ast	to	blk	stl	pts	avg
2016-17	33-11	461/14.0	46-149	.309	25-85	.294	14-25	.560	5	42	47	1.4	48	0	26	38	0	12	131	4.0
2017-18	31-0	507/16.4	55-161	.342	25-91	.275	24-49	.490	4	41	45	1.5	60	1	68	38	2	21	159	5.1
2018-19	1-0	3/3.0	0-0	.000	0-0	.000	0-0	.000	0	0	0	0.0	0	0	0	1	0	0	0	0.0
TOTAL	65-11	971/14.9	101-310	.326	50-176	.284	38-74	.514	9	83	92	1.4	108	1	94	77	2	33	290	4.5
		•																•		
							Bakari E													

		.,	Total		3-Point		F-Throv	-			ounds								Scori	•
Season	gp-gs	min/avg	fg-fga	pct	fg-fga	pct	ft-fta	pct	off	def	tot	avg	pf	to	ast	to	blk	stl	pts	avg
2015-16*	18-0	88/4.9	7-23	.304	2-15	.133	8-8	1.000	2	7	9	0.5	14	0	4	8	0	0	24	1.3
2017-18	32-32	1006/31.4	140-312	.449	57-149	.383	65-85	.765	8	90	98	3.1	71	0	93	88	3	44	402	12.6
2018-19	12-12	376/31.3	43-125	.344	21-72	.292	23-30	.767	5	24	29	2.4	26	0	40	30	1	8	130	10.8
TOTAL	44-44	1382/31.4	183-437	.419	78-221	.353	88-115	.765	13	114	127	2.9	97	0	133	118	4	52	532	12.1
All*	62-44	1470/23.7	190-460	.413	80-236	.339	96-123	.780	15	121	136	2.2	111	0	137	126	4	52	556	9.0

* Statistics from prior team/school

							Ryan Fa	zekas												
			Total		3-Point		F-Throw	s		Rebo	unds								Scori	ing
Season	gp-gs	min/avg	fg-fga	pct	fg-fga	pct	ft-fta	pct	off	def	tot	avg	pf	fo	ast	to	blk	stl	pts	avg
2015-16*	25-12	511/20.4	46-124	.371	33-95	.347	14-19	.737	21	45	66	2.6	35	0	9	8	5	11	139	5.6
2016-17*	30-7	353/11.8	31-80	.388	22-59	.373	6-9	.667	0	33	33	1.1	28	0	9	5	2	11	90	3.0
2018-19	12-12	339/28.3	49-110	.445	28-71	.394	23-29	.793	17	37	54	4.5	30	1	13	10	1	3	149	12.4
TOTAL	12-12	339/28.3	49-110	.445	28-71	.394	23-29	.793	17	37	54	4.5	30	1	13	10	1	3	149	12.4
All*	67-31	1203/18.0	126-314	.401	83-225	.369	43-57	.754	38	115	153	2.3	93	1	31	23	8	25	378	5.6

* Statistics from prior team/school

							Javon Fre	eeman												
			Total		3-Point		F-Throw	s		Rebo	unds								Scori	ing
Season	gp-gs	min/avg	fg-fga	pct	fg-fga	pct	ft-fta	pct	off	def	tot	avg	pf	fo	ast	to	blk	stl	pts	avg
2018-19	12-12	363/30.3	48-99	.485	10-34	.294	26-40	.650	16	28	44	3.7	27	0	26	19	3	21		11.0
TOTAL	12-12	363/30.3	48-99	.485	10-34	.294	26-40	.650	16	28	44	3.7	27	0	26	19	3	21	132	11.0

							Markus C	Golder												
			Total		3-Point		F-Throw	s		Rebo	unds								Scori	ng
Season	gp-gs	min/avg	fg-fga	pct	fg-fga	pct	ft-fta	pct	off	def	tot	avg	pf	fo	ast	to	blk	stl	pts	avg
2017-18	32-5	724/22.6	109-221	.493	33-77	.429	54-65	.831	27	111	138	4.3	74	3	41	50	16	26	305	9.5
2018-19	12-0	275/22.9	44-85	.518	12-31	.387	16-22	.727	17	25	42	3.5	18	0	10	16	4	9	116	9.7
TOTAL	44-5	999/22.7	153-306	.500	45-108	.417	70-87	.805	44	136	180	4.1	92	3	51	66	20	35	421	9.6

							John K	iser												
			Total		3-Point		F-Throw	s		Rebo	ounds								Scori	ng
Season	gp-gs	min/avg	fg-fga	pct	fg-fga	pct	ft-fta	pct	off	def	tot	avg	pf	fo	ast	to	blk	stl	pts	avg
2016-17	25-1	245/9.8	18-32	.563	1-9	.111	8-10	.800	17	36	53	2.1	27	0	16	6	6	4	45	1.8
2017-18	26-3	472/18.2	19-48	.396	9-26	.346	25-33	.758	27	69	96	3.7	45	1	23	12	6	12	72	2.8
2018-19	9-0	73/8.1	6-9	.667	0-1	.000	5-7	.714	5	11	16	1.8	6	0	3	3	1	1	17	1.9
TOTAL	60-4	790/13.2	43-89	.483	10-36	.278	38-50	.760	49	116	165	2.8	78	1	42	21	13	17	134	2.2

							Deion Lav	/ende	ſ											
			Total		3-Point		F-Throw	s		Rebo	ounds								Scori	ng
Season	gp-gs	min/avg	fg-fga	pct	fg-fga	pct	ft-fta	pct	off	def	tot	avg	pf	fo	ast	to	blk	stl	pts	avg
2014-15*	32-13	733/22.9	74-171	.433	24-76	.316	38-46	.826	9	71	80	2.5	33	0	26	36	1	14	210	6.6
2016-17*	33-14	773/23.4	73-184	.397	7-40	.175	50-69	.725	8	83	91	2.8	52	2	113	65	2	25	203	6.2
2018-19	12-12	387/32.2	36-71	.507	5-20	.250	19-23	.826	4	53	57	4.8	13	0	65	30	1	16	96	8.0
TOTAL	12-12	387/32.2	36-71	.507	5-20	.250	19-23	.826	4	53	57	4.8	13	0	65	30	1	16	96	8.0
All*	77-39	1893/24.6	183-426	.430	36-136	.265	107-138	.775	21	207	228	3.0	98	2	204	131	4	55	509	6.6

* Statistics from prior team/school

Individual Career History

				16-112 .411 19-53 .358 24-34 .706 13 46 59 1.4																
			Total		3-Point		F-Throw	s		Rebo	ounds								Scori	ng
Season	gp-gs	min/avg	fg-fga	pct	fg-fga	pct	ft-fta	pct	off	def	tot	avg	pf	fo	ast	to	blk	stl	pts	avg
2017-18	32-18	338/10.6	36-87	.414	16-44	.364	14-18	.778	8	38	46	1.4	64	2	11	36	7	5	102	3.2
2018-19	9-1	95/10.6		.400	3-9	.333	10-16	.625	5			1.4	21	0	3	5	2	2	33	3.7
TOTAL	41-19	433/10.6	46-112	.411	19-53	.358	24-34	.706	13	46	59	1.4	85	2	14	41	9	7	135	3.3
							Daniel Sa	ackey												
		1	Total		3-Point	1	F-Throw	.		Paha	ounds	1						I	Scori	00
Saaaan			fg-fga				ft-fta	-	off					fo		4.0	blk	-41		•
Season	gp-gs	min/avg	<u>9-34</u>	pct .265	fg-fga		9-14	 .643		<u>def</u> 14	<u>tot</u> 14	avg	pf		ast	<u>to</u>		stl	pts	avg
2018-19 TOTAL	12-0 12-0	131/10.9 131/10.9	9-34 9-34	.265 .265	1-10 1-10	.100 .100	9-14 9-14	.643	0 0	14 14	14 14	1.2 1.2	5 5	0 0	13 13	13 13	0 0	4 4	28 28	2.3 2.3
TOTAL	12-0	131/10.9	9-34	.205	1-10	. 100	9-14	.043	U	14	14	1.2	5	0	15	15	0	4	20	2.3
							Derrik S	mits												
		1	Total		3-Point		F-Throw	s		Rebo	ounds								Scori	ng
Season	gp-gs	min/avg	fg-fga	pct fg-fga pct ft-fta pct off def			def	tot	avg	pf	fo	ast	to	blk	stl	pts	avg			
2016-17	33-15	424/12.8	48-100	.480	0-3	.000	16-38	.421	24	47	71	2.2	75	2	25	36	17	4	112	3.4
2017-18	32-18	570/17.8	91-160	.569	0-0	.000	57-87	.655	43	71	114	3.6	76	1	23	62	21	6	239	7.5
2018-19	12-11	297/24.8	65-106	.613	0-0	.000	25-39	.641	26	58	84	7.0	34	1	8	27	16	6	155	12.9
TOTAL	77-44	1291/16.8	204-366	.557	0-3	.000	98-164	.598	93	176	269	3.5	185	4	56	125	54	16	506	6.6
							Jaume S	orolla												
		I.	Tatal	1	2 Daint	1	F T hansa	.		Daha		1						I	Coord	
•		. ,	Total		3-Point		F-Throw				ounds								Scori	•
Season	gp-gs	min/avg	fg-fga	pct	fg-fga	pct	ft-fta	pct	off	def	tot	avg	pf	fo	ast	to	blk	stl	pts	avg
2016-17	32-9	611/19.1	65-136	.478	0-1	.000	35-50 37-48	.700 .771	51	89	140	4.4 3.4	63	1	21	26	30	5	165	5.2
2017-18 2018-19	30-14 6-0	488/16.3 72/12.0	55-101 4-12	.545 .333	0-1 0-0	.000. .000.		1.000	44 6	59 8	103 14	3.4 2.3	74 13	2 1	7 1	25 4	32 3	11 4	147	4.9 1.5
TOTAL	68-23	1171/17.2	4-12 124-249	.333 .498	0-0 0-2	.000	73-99	.737	101	o 156	257	2.3 3.8	150	4	29	4 55	о 65	20	9 321	1.5 4.7
TOTAL	00-23	11/1/1/.2	124-249	.490	0-2	1000	15-99	./3/	101	150	251	5.0	150	4	29	55	05	20	521	4.1
						l	angston S	Stallin	g											
		1	Total		3-Point		F-Throw	s		Rebo	ounds								Scori	ng
Season	gp-gs	min/avg	fg-fga	pct	fg-fga	pct	ft-fta	pct	off	def	tot	avg	pf	fo	ast	to	blk	stl	pts	avg
2018-19	<u>3-0</u>	14/4.7	0-3	.000	0-2	.000		1.000	1	3	4	1.3	 1	0	1	0	1	0	4	1.3
TOTAL	3-0	14/4.7	0-3	.000	0-2	.000		1.000	1	3	4	1.3	1	Ő	1	0	1	Ő	4	1.3
•		•		•		•		•				•						•		