

Men's Basketball Game Notes

Contact: AARON LEAVITT Aaron.Leavitt@valpo.edu Office: 219.464.6953 Cell: 219.476.6680 www.valpoathletics.com Valpo Sports Media Relations Athletics-Recreation Center 1009 Union Street Valparaiso IN 46383

2018-19 Schedule and Results

Date	Opponent	Time/Result
Nov. 1	Indianapolis [exhibition]	L 60-57
Nov. 6	Concordia University Chica	
Nov. 15	vs. Western Kentucky!	L 83-71
Nov. 16	vs. Monmouth!	W 64-53
Nov. 18	vs. Wake Forest!	L 69-63
Nov. 21	SIUE	W 75-70 (ot)
Nov. 24	at West Virginia #	L 88-76
Nov. 28	at UNLV \$	W 72-64
Dec. 2	UC Riverside	W 82-73
Dec. 4	High Point	L 55-53
Dec. 8	at George Washington	W 82-79
Dec. 17	Ball State	L 77-61
Dec. 19	at Texas A&M	L 71-49
Dec. 29	Purdue Northwest	W 97-61
Jan. 2	Illinois State *	W 58-56
Jan. 5	at Missouri State *	W 82-66
Jan. 8	Bradley *	W 61-50
Jan. 12	at Southern Illinois *	W 65-61
Jan. 15	at Loyola *	L 71-54
Jan. 19	UNI *	W 75-66
Jan. 23	at Indiana State *	L 70-53
Jan. 26	Drake *	L 70-59
Jan. 29	Missouri State *	L 55-54 (ot)
Feb. 2	at Evansville *	L 64-53
Feb. 5	at Illinois State *	W 69-53
Feb. 10	Loyola *	L 56-51
Feb. 13	Indiana State *	L 87-82 (ot)
Feb. 16	at Drake *	L 84-79
Feb. 20	Southern Illinois *	W 55-52
Feb. 23	at UNI *	L 64-53
Feb. 27	at Bradley *	L 67-42
Mar. 2	Evansville *	L 65-63
Mar. 7-10	at State Farm MVC Tourna	
1.201. / 10	(St. Louis, Mo.)	
	(50. 2500), 1.10.)	

All times Central. Home games in bold and played at Athletics-Recreation Center.

- ! Myrtle Beach Invitational (Conway, S.C.)
- # Myrtle Beach Invitational non-bracketed game
 - \$ Mountain West/Missouri Valley Challenge
 - * indicates Missouri Valley Conference game

Valparaiso (14-17, 7-11 MVC) Game #32 - Thursday, March 7, 2019 - 6 p.m. First Round - State Farm MVC Tournament vs. Indiana State (15-15, 7-11 MVC) Enterprise Center (17,625) - St. Louis, Mo.

Next Up in Valpo Basketball: The Valparaiso University men's basketball team opens Arch Madness Thursday evening as the tournament's ninth seed, taking on eighth-seeded Indiana State in a first-round matchup. Valpo will have to win four games in four days to claim the tournament title.

Last Time Out: Valpo held a nine-point lead with seven minutes remaining in its regular season finale at the ARC Saturday afternoon against Evansville, but the Purple Aces rallied as Valpo fell by a 65-63 final. Derrik Smits and Bakari Evelyn came off the bench to pace Valpo with 15 and 13 points, respectively.

Following Valpo Basketball: *TV* – MVC TV Network (FOX Sports Midwest/Indiana/Kansas City; NBC Sports Chicago Plus) – Mitch Holthus and Kevin Lehman

Video – ESPN+ (blacked out within MVC TV Network footprint)
Radio – WVUR (95.1 FM, Valparaiso) – Todd Ickow and David Huseman
Links for the video, audio and live stats will be available at ValpoAthletics.com.

Head Coach Matt Lottich: Matt Lottich (53-43) is in his sixth season overall at Valpo and third as head coach in 2018-19. Lottich led Valpo to 15 victories in his second season in charge in 2017-18 and guided the the program through the transition to the MVC, which ended the campaign ranked eighth nationally in conference RPI. In his first year as head coach, Lottich guided Valpo to its fifth Horizon League regular season championship in the last six years as he led the team to 24 wins and an at-large berth into the NIT.

Series Notes: The fourth-most common opponent in Valpo men's basketball history, Indiana State holds a 53-32 advantage in the all-time series. Valpo claimed non-conference wins over the Sycamores in the 2015-16 and 2016-17 seasons, but Indiana State has won three of four meetings between the two squads in Valpo's first two years in The Valley, including a season sweep this year - 70-53 in Terre Haute and 87-82 in overtime in Valparaiso.



Valpo Men's Basketball

@ValpoBasketball





Contact: AARON LEAVITT Aaron.Leavitt@valpo.edu

Office: 219.464.6953 Cell: 219.476.6680 www.valpoathletics.com

Valpo Sports Media Relations Athletics-Recreation Center 1009 Union Street Valparaiso IN 46383

@ValpoBasketball...

- ...in the road loss at Indiana State
- A pair of free throws from junior Markus Golder 3:34 into the game tied it at 8-8, but ISU's Tyreke Key nailed a 3-pointer on the Sycamores' next possession to give Indiana State the lead for good.
- Indiana State outscored Valpo 17-5 over a stretch of 10 minutes in the first half to extend its lead to 13 points, and would eventually lead 32-21 at the half.
- Valpo would get no closer than 10 points in the second half.
- Valpo gave up 70 points to the Sycamores on just 59 possessions, the third-worst defensive efficiency for Valpo this season, only coming in ahead of the West Virginia and Western Kentucky defeats.
- Valpo committed 14 turnovers against the Sycamores' eight as Indiana State held a 22-6 advantage in points off turnovers. ISU also outscored Valpo in the paint, 40-30.
- Derrik Smits and Golder tied for team-high honors with 14 points apiece, while
- Definite Smits and Golder tied for team-nigh nonors with 14 points apiece, will Deion Lavender added 10 points and a game-high seven rebounds off the bench.

...in the home loss to Indiana State

- Neither team led by more than three points for the final nine minutes of regulation.
- Holding the lead inside the final four minutes, Valpo misfired on five consecutive free throw attempts to allow Indiana State to stay within striking distance.
- Valpo's Ryan Fazekas hit two free throws with 46 seconds to play in regulation to give the Crusaders a two-point lead, but Indiana State hit a pair with 33.4 to play to tie.
- Valpo got a pair of looks on its final possession, but could not knock either down as the game headed to overtime.
- Indiana State went on top for good 12 seconds into the extra period. The Sycamores pulled out to a seven-point advantage at 79-72 with 2:53 to play, and Valpo could get no closer than three the rest of the way.
- The overtime loss was the second in a three-game home span for Valpo, as the Crusaders fell to Missouri State in overtime on Jan. 29.
- The foul line proved to be the difference, as Valpo went just 27-for-40 (67.5%) from the stripe as compared to a 25-of-28 (89.3%) mark for Indiana State.
- Valpo also committed a season-worst 21 turnovers which the Sycamores turned into 29 points.

...looking ahead

- With a win in its first-round game, Valpo would advance to play Loyola in the quarterfinals Friday at noon.
- The Ramblers have won all four matchups with the Crusaders since Valpo joined the MVC prior to last season, including two wins this year 71-54 in Chicago and 56-51 in Valparaiso.

...at neutral sites

- Valpo owns a 1-2 record in neutral-site games this year, beating Monmouth while falling to Western Kentucky and Wake Forest at the Myrtle Beach Invitational.

@IndStMBB

- Indiana State enters Arch Madness with a 15-15 overall record and finished tied with Valpo at 7-11 in conference play.
- The Sycamores sat at just 3-7 in MVC play through 10 games, but have played .500 ball since, going 4-4 over the final eight games of the regular season. That includes a 71-54 win last time out over UNI.
- Tyreke Key has been one of the conference's top scorers all season long and averaged a team-best 17.5 points/game within MVC-only play. That mark includes 54 points over the Sycamores' two wins against Valpo.

Valpo and Conference Tournaments

- This year is just Valpo's second appearance at Arch Madness.
- Last season, Valpo was the 10-seed and fell to seventh-seeded Missouri State in the opening round, 83-79.
- In fact, Valpo has lost its first conference tournament game in each of the last three years the Crusaders were defeated by Green Bay in the 2016 Horizon League

Tournament semifinal, 99-92 in overtime, and by Milwaukee in the 2017 Horizon League Tournament quarterfinal, 43-41.

- Prior to that stretch, Valpo won the 2013 and 2015 Horizon League Tournaments and went 1-1 at the 2014 Horizon League Tournament.

Valpo in St. Louis

- Last year's Arch Madness game was not Valpo's first time playing in what is now known as the Enterprise Center.
- Valpo's Sweet Sixteen game against Rhode Island in 1998 was played at the building, which was then known as the Kiel Center.
- Valpo also appeared in 2002 NCAA Tournament action in St. Louis, but that year's first round game against Kentucky was played at the Edward Jones Dome.

3rd Time the Charm?

- Valpo's matchup against Indiana State is the fourth time in the last 15 years that the Crusaders have faced a team in conference tournament play it has lost to twice in the regular season.
- It's a case of history repeating itself, as Valpo played two such games in its first two years in the Horizon League (Cleveland State, 2007-08; Wright State, 2008-09) and now is playing its second in its first two years in the MVC (Missouri State, 2017-18).
- Valpo is 0-3 in those previous third matchups of the season.
- On the flip side, Valpo has played a team for a third time which it has beaten twice in the regular season 14 times in the last 15 years, and is just 8-6 in those games.

Record Book Watch

- Three Crusaders are making their mark on Valpo's record books this year.
- Junior Jaume Sorolla has blocked 30 shots this year, giving him 92 career blocked shots through three years seventh-most in program history and just two shy of Harry Bell in sixth position.
- Junior Derrik Smits just surpassed the minimum 500 field goal attempts needed to qualify for Valpo's career field goal percentage chart last time out his career clip of 566% over his first three years ranks third in program history.
- Smits is shooting at a 59.9% mark from the field this season, a percentage which would be seventh-best on Valpo's single-season chart should he maintain it for the duration.
- Freshman Javon Freeman broke Valpo's freshman record for steals in a season earlier this year at Drake. With 56 steals on the year, Freeman is currently tied with Stalin Ortiz's 2002-03 campaign for sixth in a single season in program history. He is just seven steals shy of Lubos Barton's single-season record of 63, set in 2001-02.

Leading the League

- Not only is Freeman on track to threaten Valpo's single-season steals mark, he also currently paces the Missouri Valley Conference with 1.8 steals/game.
- Freeman would become the first Valpo freshman to lead a conference in one of the five major statistical categories, and would also become the first Valpo player since at least 1982 to pace the conference in steals.
- Alec Peters was the last Valpo player to lead a league in a major stat category, leading the Horizon League in both scoring (23.0 ppg) and rebounding (10.0 rpg) in 2016-17.
- Vashil Fernandez was the last to post a league-best block total, averaging 3.3 bpg to lead the Horizon League in 2015-16.
- Since 1982, no Valpo player has led their conference in assists or steals.

Freeman Feats

- Javon Freeman was named MVC Newcomer of the Week on Feb. 11 after averaging 22 points per game on 66.7% shooting over the previous two games.
- Freeman's week was highlighted by a 27-point effort on 11-of-13 shooting at Illinois State, a game which included a 20-point first half.
- Freeman grabbed 15 rebounds in Valpo's home game against Missouri State, becoming the shortest Valpo player in at least 30 years with a 15-board effort.
- Freeman opened his career with five straight double-figure scoring efforts, the only Valpo freshman to do so in the last 30 years only two others had even scored in double figures in three straight to open their careers.





Contact: AARON LEAVITT Aaron.Leavitt@valpo.edu

Office: 219.464.6953 Cell: 219.476.6680 www.valpoathletics.com Valpo Sports Media Relations Athletics-Recreation Center 1009 Union Street Valparaiso IN 46383

MVC Standings

(END OF REGULAR SEASON)

`	MVC		Overall	
Team	W-L	Pct.	W-L	Pct.
Loyola	12-6	.667	19-12	.613
Drake	12-6	.667	23-8	.742
Southern Illinois	10-8	.556	17-14	.548
Missouri State	10-8	.556	16-15	.516
Bradley	9-9	.500	17-14	.548
UNI	9-9	.500	14-17	.452
Illinois State	9-9	.500	16-15	.516
Indiana State	7-11	.389	15-15	.500
Valparaiso	<i>7-11</i>	.389	<i>14-17</i>	.452
Evansville	5-13	.278	11-20	.355

Arch Madness Schedule

Thursday, March 7

#9 Valparaiso vs. #8 Indiana State, 6 p.m. #10 Evansville vs. #7 Illinois State, 8:30 p.m.

Friday, March 8

Valpo/INS winner vs. #1 Loyola, noon #5 Bradley vs. #4 Missouri State, 2:30 p.m. UE/ILS winner vs. #2 Drake, 6 p.m. #6 UNI vs. #3 Southern Illinois, 8:30 p.m.

Saturday, March 9

Valpo/INS/LUC winner vs. BU/MSU winner, 2:30 p.m. UE/ILS/DU winner vs. UNI/SIU winner, 5 p.m.

Sunday, March 10

Championship game, 1 p.m.

- Freeman scored 22 in his debut, the highest-scoring debut by a freshman since Lubos Barton scored 27 in 1998.
- In addition to his freshman steal record, Freeman is also just 11 points and nine rebounds shy of cracking Valpo's top-five totals by freshmen in those categories as well.

Smits Stays Strong

- Junior Derrik Smits has been a consistent scorer for Valpo this season, leading the team with 12.5 points per game on 59.9% shooting from the field.
- Smits has scored in double figures a team-high 22 times this year.
- Smits also paces Valpo on the glass, averaging 5.7 rebounds per game, and is second on the team with 29 blocked shots.
- Smits enters Arch Madness second in the league in field goal percentage, ninth in blocked shots and 12th in rebounding.

Shooting - The Highs and the Lows

- The difference in Valpo's 3-point shooting in wins versus losses this year is striking in its 14 victories, Valpo is hitting 40% from the 3-point line, while in its 17 losses, Valpo is shooting just 24.5% from deep.
- Valpo has hit better than 33% from 3-point range in a loss just twice this season and is averaging just 4.1 3-pointers/game in defeats.
- Meanwhile, Valpo has enjoyed a number of strong shooting performances in wins, including a 15-of-27 effort from deep in its win at George Washington, a 12-of-24 performance in the win at Missouri State, and most recently a 10-of-23 mark in the win at Illinois State.
- The 15 triples at GW were the program's highest total against a Division I opponent since going 15-of-26 from deep in a Feb. 5, 2013 win over UIC.

Similar Starts in New Conference

- Valpo's first two seasons in the Missouri Valley Conference have played out quite similar to the program's first two seasons in the Horizon League.
- In Valpo's first two seasons in the Horizon League (2007-09), the program posted a 31-36 overall record and went 14-22 in league play.
- To date, in its first two MVC seasons, Valpo owns a 29-34 overall record and a 13-23 mark in conference play.
- After its first two seasons in the Horizon League, Valpo would not finish worse than fourth place in its final eight years as a league member and claimed five league regular season titles.

Redshirts Aplenty

- Valpo boasts five players on this year's team who have redshirted.
- Derrik Smits redshirted due to injury in his first year at Valpo, while Bakari Evelyn and Ryan Fazekas each sat out as a redshirt after transferring from Nebraska and Providence, respectively.
- Deion Lavender and Markus Golder both redshirted before arriving at Valpo as well.
- Only 12 schools nationally have more redshirts on their active roster this year than Valpo's five.
- Valpo also has a pair of Division I transfers in Eron Gordon and Nick Robinson sitting out this season as redshirts as well.

Media Relations Information

Requests to cover home men's basketball games should be made through Aaron Leavitt, Assistant Director of Athletics for Media Relations, by contacting 219.464.6953 or Aaron.Leavitt@valpo.edu . Credentials and media seating are available at the ARC for working media only. Updated statistics and notes from both schools will be available in the media room.

During the week, all player and coach interview requests should be directed to Aaron Leavitt. Media planning to attend practice should call ahead to confirm practice time. Game-day interviews prior to the contest are not permitted. Coach Lottich and requested players will be available following the game in the media room.





Contact: AARON LEAVITT Aaron.Leavitt@valpo.edu

Office: 219.464.6953 Cell: 219.476.6680 www.valpoathletics.com

Valpo Sports Media Relations Athletics-Recreation Center 1009 Union Street Valparaiso IN 46383

Developing Pros

- Valpo has produced a myriad of professional basketball players over the last 25 years, most notably a pair of NBA players in the last two years.
- Ryan Broekhoff (class of 2013) signed a contract with the Dallas Mavericks in the summer of 2018 after spending five seasons playing internationally in Russia and Turkey.
- Broekhoff tallied a season-high 15 points on 6-of-8 shooting from the floor (3-5 3PT) in 22 minutes of action Jan. 5 in a 106-100 loss against Philadelphia.
- Alec Peters (class of 2017) was the 54th pick in the 2017 NBA Draft by the Phoenix Suns.
- Peters appeared in 20 games for the Suns in 2017-18, highlighted by a 36-point performance in the season finale against Dallas a new single-game high by a Valpo alum in the NBA.
- Peters is currently playing for CSKA Moscow in Russia.
- 2018 Valpo graduates Tevonn Walker and Max Joseph are currently playing for Hamburg Towers in Germany and Nassjo Basket in Sweden, respectively.
- Valpo has now produced 50 pro basketball players over the last 25 years.

The International Flavor

- This year's squad continues the international pipeline that Valpo has cultivated over the past two-plus decades.
- The Crusaders boast a pair of international players on this year's roster.
- Represented are Canada (Sackey) and Spain (Sorolla).
- Over the past 22 years, the Crusaders have welcomed 34 international players from 19 different countries.

Deion Lavender

- Lavender closed the regular season with eight points and game highs of seven rebounds, four assists and three steals last time out against Evansville.
- Lavender scored 10 points, including three key baskets in the final four minutes, and led Valpo with seven rebounds in its home win over SIU.
- Lavender led Valpo with his second straight 16-point effort at Drake and also tied for team-high honors with six rebounds.
- Lavender set a season best with 16 points just one off his career high from UAB
- and added four assists against Indiana State.
- Lavender pulled down 10 rebounds to go with seven points and five assists in the win at Missouri State
- Lavender reached 10 assists for the second time this year in the win at George Washington.
- Lavender tallied 12 points and game highs of seven rebounds and seven assists in the win over UC Riverside.
- Lavender became the first Valpo player in over a decade to reach double figures in assists and the first in 21 years to do so without committing a turnover, posting 10 assists, six rebounds and five points at West Virginia.
- Lavender was named Honorable Mention All-Tournament at Myrtle Beach.
- Lavender led all players in the win over Monmouth with 18 points and eight boards.
- Lavender is a graduate transfer who joins the Valpo program after spending the last two years at UAB.
 Lavender led UAB and ranked eighth in Conference USA with 3.4 assists/game in
- 2016-17, while also ranking ninth in the conference that season in assist/turnover ratio.
- Lavender played as a freshman in the MVC for Southern Illinois (2014-15), averaging 6.6 points/game and raising his scoring average to 8.6 points/game within MVC play.

Bakari Evelyn

- Evelyn closed the regular season with 13 points on 6-of-8 shooting against Evansville.
- Evelyn scored 11 points off the bench against Indiana State.
- Evelyn connected on three 3-pointers and finished with 11 points versus Missouri State.
- Evelyn scored 14 points off the bench, including three 3-pointers, in the win over UNI.

- Evelyn hit a 3-pointer and dished out an assist on back-to-back possessions inside the final three minutes in the win over Bradley, helping extend a five-point lead to 10 points.
- Evelyn knocked down a trio of 3-pointers in a 13-point effort in the win at Missouri State.
- Evelyn connected on a career-best 10 field goals, including a career-high six 3-pointers, in finishing with 27 points in the win at George Washington.
- Evelyn finished with 13 points, a team-high five assists and matched his career best with four steals in the win at UNLV.
- Evelyn notched a team-best 16 points 15 of which came after halftime and sent Valpo to overtime with a jumper with 11 seconds to play in the win over SIUE.
- Evelyn was an MVC All-Newcomer Team selection last year.
- Evelyn was the lone Valpo player to start all 32 games and averaged 12.6 points/game to rank second on the team.
- Evelyn led Valpo with 93 assists and averaged a team-best 14.1 points/game in MVC-only play, connecting at a 42.3% clip from 3-point range against MVC opponents.

Markus Golder

- Golder returned to action at Evansville, tying for team-high honors with 12 points.
- Golder exited Valpo's home game against Drake due to injury less than five minutes in, and missed Valpo's game versus Missouri State. Golder then missed Valpo's last game against SIU as well, recovering from the same injury.
- Golder scored all 13 of his points in the first half in the win over UNI and added six rebounds as well.
- Golder led Valpo at Loyola with 16 points, going 6-of-8 from the field.
- Golder hit a 50-foot buzzer-beater for the win over Illinois State, a play which was number one on SportsCenter's Top 10.
- Golder also had three rebounds, a second-chance basket, a pair of free throws and drew two charges in the final 90 seconds of the win.
- Golder matched his career best with 18 points in the win over PNW, including five dunks.
- Golder matched his season best with 16 points (6-8 FG) vs. UC Riverside.
- Golder paced Valpo with 15 points and eight rebounds versus Western Kentucky.
- Golder scored 16 points in just 18 minutes off the bench in the season-opening win over Concordia.
- Golder was named to the MVC All-Bench Team last season in his first year at Valpo.
- Golder averaged 22.6 minutes/game, mainly off the bench, and finished third on the team with 9.5~points/game.
- Golder paced Valpo with 138 total rebounds on the year, and also led Valpo in both 3-point percentage (42.9%) and free throw percentage (83.1%).

Ryan Fazekas

- Fazekas suffered a season-ending thumb injury in the game at UNI and missed the final two regular season games.
- Fazekas scored 15 points on 6-of-10 shooting at Drake.
- Fazekas returned to action versus Indiana State Feb. 13, scoring seven points in 34 minutes.
- Fazekas missed nine games after exiting the Jan. 8 game against Bradley with an ankle injury seven minutes in.
- Fazekas matched his season high with six 3-pointers, leading the team with 18 points in the win at Missouri State.
- Fazekas paced Valpo with 19 points against Ball State, and again in the win over PNW.
- Fazekas knocked down a career-high six 3-pointers for a career-best 22 points, 16 of which came in the second half, in the win at George Washington.
- Fazekas was nearly perfect from the floor (5-6 FG; 3-4 3PT) for 15 points at West Virginia.
- Fazekas was named Honorable Mention All-Tournament at Myrtle Beach.
- Fazekas has two years of eligibility remaining after sitting out last season following a transfer from Providence.
- Fazekas appeared in $58\ \text{games}$ in his two years with the Friars, making $19\ \text{starts}.$
- Fazekas helped lead Marquette Catholic H.S. to the Indiana 1A state championship in 2014 and a repeat appearance in the state title game in 2015.



Men's Basketball Game Notes

Contact: AARON LEAVITT Aaron.Leavitt@valpo.edu

Office: 219.464.6953 Cell: 219.476.6680 www.valpoathletics.com Valpo Sports Media Relations Athletics-Recreation Center 1009 Union Street Valparaiso IN 46383

Jaume Sorolla

- Sorolla returned to the starting lineup in the win over SIU, finishing with eight points and three blocked shots.
- Sorolla tallied seven points and six rebounds at Drake.
- Sorolla scored a season-high 13 points on 6-of-7 shooting and set a career best with five blocked shots against Drake.
- Sorolla scored nine points (4-5 FG) and grabbed six rebounds in the win at Missouri State
- Sorolla narrowly missed a double-double in the win over PNW, finishing with 11 points and nine rebounds.
- Sorolla led Valpo with six rebounds in 25 minutes off the bench against Ball State.
- Sorolla made his season debut at UNLV, scoring two points and grabbing three rebounds in nine minutes of action.
- Sorolla missed Valpo's first six games of the season (ankle).
- Sorolla saw action in 30 games as a sophomore for Valpo, starting 14 times.
- Sorolla averaged 4.9 points and 3.4 rebounds per game as a sophomore and led Valpo with 32 blocked shots.

Derrik Smits

- Smits led Valpo in scoring in each of its final two regular season games, scoring 12 points at Bradley and 15 points against Evansville.
- Smits matched his career high with 23 points against Indiana State, going a perfect 7-of-7 from the floor while also grabbing 11 rebounds.
- Smits scored all 16 of his points in the second half in the win at Illinois State, going 8-of-9 from the field over the final 20 minutes.
- Smits finished with his third double-double of the year in the win over UNI, tallying 21 points and 11 rebounds.
- Smits led Valpo with 16 points, 14 of which came in the second half, and eight rebounds in the win at Southern Illinois.
- Smits matched his career high with 12 rebounds and scored a team-best 14 points for his second career double-double against High Point.
- Smits led Valpo with 18 points (8-13 FG) and added six rebounds vs. UCR.
- Smits posted his first career double-double at UNLV, finishing with a team-high 20 points and a career-best 12 rebounds.
- Smits scored 20 points (9-12 FG) and blocked a career-high five shots at West Virginia the first Valpo player to reach both marks in the same game since 1998.
- Smits was named Honorable Mention All-Tournament at Myrtle Beach.
- Smits led all players against Wake Forest with a career-high 23 points 19 of which came in the second half and added seven rebounds as well.
- Smits appeared in all 32 games for the Crusaders as a sophomore, making 18 starts
- including each of the final 16 games of the year.
- Smits averaged 7.5 points and 3.6 rebounds per game in 2017-18, scoring in double figures 10 times as a sophomore.

John Kiser

- Kiser tied for team-high honors with seven rebounds and was in the starting lineup at Bradley
- Kiser missed Valpo's game at Drake due to an ankle injury.
- Kiser matched a career high with a game-best nine rebounds versus Loyola.
- Kiser returned to the starting lineup in the win at Illinois State with six points, seven rebounds, three assists and three steals the latter two marks career bests.
- Kiser tallied six points, four rebounds and two assists at Indiana State.
- Kiser scored a season-best seven points in the win over UNI while also pulling down six rebounds and matching a career best with three assists.
- Kiser earned his first start in over a calendar year in the win at SIU, scoring five points in 13 minutes of action.
- Kiser finished with six points and a team-high seven rebounds in the season-opening win over Concordia.
- Kiser was awarded a scholarship prior to his sophomore year in 2017-18.
- Kiser averaged 18.2 minutes/game and grabbed 3.7 rebounds/game last season, leading Valpo in rebounds on eight occasions.

Mileek McMillan

- McMillan hit two 3-pointers for six points and added three boards vs. Indiana State.
- McMillan finished with seven points against Drake.
- McMillan tallied nine points in 14 minutes off the bench, going a perfect 6-of-6 from the foul line, at Loyola.
- McMillan finished with nine points and six rebounds in the win over PNW.
- McMillan scored seven points against WKU and six points vs. Wake Forest.
- McMillan appeared in all 32 games as a freshman for Valpo, starting each of the season's final 18 games.
- McMillan averaged 10.6 minutes/game as a rookie and shot 36.4% from 3-point range for the season.

Javon Freeman

- Freeman scored 15 points and set a Valpo season best with five steals at Drake.
- Freeman led Valpo in scoring for a fourth straight game with 17 points against Lovola.
- Freeman scored 20 first-half points and went on to lead all players with 27 points (11-13 FG; 4-6 3PT) in the win at Illinois State, adding four assists and three steals.
- Freeman posted his first career double-double against Missouri State, finishing with a team-high 12 points and a Valpo season-high 15 rebounds.
- Freeman led Valpo with 17 points on 7-of-10 shooting in the win over Bradley.
- Freeman tallied 15 points and seven rebounds in the win at GW.
- Freeman is the only Valpo freshman in the last 30 years to open his career with five straight games of 10+ points only two others had started with three straight such games
- Freeman scored in double figures in all three of Valpo's games in Myrtle Beach.
- Freeman was 7-of-8 from the field and 6-of-8 from the foul line for a game-high
- 22 points to go with four assists and three steals in the season-opening win over Concordia.
- Freeman became the first Valpo freshman to lead the team in scoring in a season opener and produced the highest scoring output by a freshman in his debut since Lubos Barton in 1998.
- Freeman finished his senior year fifth in voting for Mr. Basketball in the state of Illinois and was a consensus top-10 player in the Illinois Class of 2018.
- Freeman led Whitney Young to the Illinois class 4A state championship in 2017 as a junior and a second straight championship game appearance in 2018.

Daniel Sackey

- Sackey scored 10 points and tied a season high with four steals against Indiana State.
- Sackey scored in double figures for the third straight game, tallying $10\ \mathrm{points}$ at Evansville.
- Sackey went 4-of-6 from the field for 10 points in 40 minutes against Missouri State.
- Sackey matched his season high with 13 points in 37 minutes of action against Drake and also set a season best with four steals.
- Sackey matched his season high with six assists in the win over Bradley, four of which came before the first media timeout.
- Sackey finished with five points, four rebounds and six assists in his first career start against PNW.
- Sackey debuted with 13 points, four rebounds and three assists off the bench in the season-opening win over Concordia.
- Sackey played his final season of prep basketball for Thornlea Secondary School, earning First Team All-Star honors from the Ontario Scholastic Basketball Association
- Sackey was selected to the 2018 BioSteel All-Canadian Game, where he won the Slam Dunk Contest leading up to the game.
- Sackey played with the Canadian u17 squad at the 2016 FIBA u17 World Championship in Spain.



Contact: AARON LEAVITT Aaron.Leavitt@valpo.edu

Office: 219.464.6953 **Cell:** 219.476.6680 www.valpoathletics.com

Valpo Sports Media Relations Athletics-Recreation Center 1009 Union Street Valparaiso IN 46383

Langston Stalling

- Stalling grabbed a rebound in two minutes of action at Texas A&M.
- Stalling knocked down all four of his free throw attempts and grabbed three rebounds in his debut vs. Concordia.
- Stalling is a walk-on attending Valparaiso University on a Lilly Scholarship and was class valedictorian at Bowman Academy.
- Stalling averaged 18.6 points, 4.5 rebounds, 2.6 assists and 2.4 steals as a senior for the Eagles.

Micah Bradford

- Bradford has been inactive the last 23 games due to injury.
- Bradford averaged 16.4 minutes/game off the bench as a sophomore for Valpo.
- Bradford scored 5.1 points/game last year and finished second on the team with 68 assists, while also posting the team's best assist/turnover ratio (1.79/1).

Eron Gordon

- Gordon is a transfer from Seton Hall who is sitting out the 2018-19 season and will have two seasons of eligiblity remaining.
- Gordon was an Indiana All-Star selection following his senior year at Cathedral H.S. and was a finalist for Indiana's Mr. Basketball award.
- Gordon is the younger brother of Eric Gordon, who is in his 11th season in the NBA.

Nick Robinson

- Robinson is a transfer from Saint Joseph's who is sitting out the 2018-19 season and will have two years of eligibility remaining.
- Robinson started 30 times over his two years at St. Joe's and closed his sophomore year strong, averaging 9.5 points and 5.7 rebounds per game in Atlantic 10 play.
- Robinson was a Second Team All-State selection from both the Associated Press and the IBCA as a senior at Kenwood Academy.

Superlatives

Double-Digit Scoring:

Valpo - 91

(Smits-22; Freeman-16; Golder-14; Evelyn-13; Fazekas-12; Lavender-7; Sackev-5: Sorolla-2)

Opponents - 86

Double-Digit Rebounding:

Valpo - 6 (Smits-4; Freeman-1; Lavender-1) Opponents - 5

Double-Digit Assists:

Valpo - 2 (Lavender-2) Opponents - 0

Double Doubles:

Valpo - 5 (Smits-4; Freeman-1) Opponents - 5

Dunks:

Valpo - 76

(Golder-22; Smits-19; Freeman-17; Lavender-10; Fazekas-3; McMillan-2; Sorolla-2; Kiser-1)

Opponents - 32

		Valpo \	When		
	2018-19	Under Lottich		2018-19	Under Lottich
Playing at home	8-7	33-13	Outrebounding opponents	9-6	44-11
Playing on the road	5-8	15-26	Outrebounded by opponents	5-11	9-30
Playing at a neutral site	1-2	5-4			
., 8			Outscoring opponents	14-0	53-0
Playing at night (5 p.m. or later local)	8-10	36-31	Outscored by opponents	0-17	0-43
Playing during the day (noon-4:59 p.m.)	6-6	17-11	Better FG% than opponents	10-4	44-9
Playing during the morning (before noo		0-1	Worse FG% than opponents	4-12	9-32
., 8 8 8 (, -		worse I G/0 than opponents	7-12	7-32
Leading at halftime	9-4	40-9	Better FT% than opponents	8-7	37-18
Tied at halftime	1-1	3-2	Worse FT% than opponents	6-10	16-25
Trailing at halftime	4-12	10-32	**		
Playing overtime	1-2	1-3	Fewer turnovers than opponents	8-4	26-14
i my mg o vervinio			More turnovers than opponents	6-12	26-28
Playing in November	4-3	19-4	Scaring 80 or more points	5-1	22-2
Playing in December	3-3	8-11	Scoring 80 or more points Scoring 70-79 points	3-3	19-10
Playing in January	5-4	15-11	Scoring 60-69 points	4-3	10-11
Playing in February	2-6	11-13	Scoring less than 60 points	2-10	2-20
Playing in March	0-1	0-4			
			Opponents score 80 or more points	0-4	2-16
Playing on Sunday	1-2	8-5	Opponents score 70-79 points	3-5	11-13
Playing on Monday	0-1	5-1	Opponents score 60-69 points	6-5	24-10
Playing on Tuesday	3-3	7-5	Opponents score less than 60 points	5-3	16-4
Playing on Wednesday	4-4	9-11	Game decided by 5 points or less	5-6	9-13
Playing on Thursday	0-1	3-7	Game decided by 5 points or less Game decided by 6-10 points	3-0	15-8
Playing on Friday	1-0	7-2	Game decided by 11-15 points	2-5	9-9
Playing on Saturday	5-6	14-12	Game decided by more than 15 points	4-5	20-13
Truying on buturday	3-0	17-12	Passas		





Contact: AARON LEAVITT Aaron.Leavitt@valpo.edu **Office:** 219.464.6953 **Cell:** 219.476.6680 www.valpoathletics.com

Valpo Sports Media Relations Athletics-Recreation Center 1009 Union Street Valparaiso IN 46383

2018-19 Valparaiso Men's Basketball Roster

#	Name	Pos.	Ht.	Wt.	Yr.	Hometown/High School [Prev. School]
0	Javon Freeman	G	6-3	175	Fr.	Chicago, Ill./Whitney Young
1	Micah Bradford	G	6-2	155	Jr.	Bourbonnais, Ill./Bradley-Bourbonnais
2	Deion Lavender	G	6-3	205	R-Sr.	Alton, Ill./Marquette Catholic [UAB/Southern Illinois]
3	Daniel Sackey	G	5-9	175	Fr.	Winnipeg, Manitoba, Canada/Thornlea
4	Bakari Evelyn	G	6-2	180	R-Jr.	Detroit, Mich./Hillcrest [Ariz.] Academy/Southfield Christian [Nebraska]
5	Markus Golder	G/F	6-6	195	R-Jr.	Portland, Ore./Clackamas [North Idaho]
12	Langston Stalling	G	6-3	210	Fr.	Gary, Ind./Bowman Academy
14	Jaume Sorolla	C	7-0	240	Jr.	Tortosa, Spain/Sunrise Christian [Kan.] Academy
21	Derrik Smits	C	7-1	240	R-Jr.	Zionsville, Ind./Zionsville
23	Mileek McMillan	F	6-8	220	So.	Merrillville, Ind./Merrillville
33	John Kiser	G/F	6-5	205	Jr.	Noblesville, Ind./Noblesville
35	Ryan Fazekas	G/F	6-7	200	R-Jr.	Chesterton, Ind./Marquette Catholic [Providence]
	Eron Gordon	G	6-3	200	Jr.*	Indianapolis, Ind./Cathedral [Seton Hall]
	Nick Robinson	G	6-5	200	Jr.*	Chicago, Ill./Kenwood [Saint Joseph's]

^{* -} indicates player must sit out the 2018-19 season due to NCAA transfer regulations

Coaching Staff

Head Coach: **Matt Lottich** (Stanford, 2004) – 3rd season Associate Head Coach: **Luke Gore** – 17th season Assistant Coaches: **Todd Townsend** – 1st season; **Rob Holloway** – 1st season

Special Assistant to the Head Coach/Director of Basketball Operations: **Matt Bowen** – 1st season Strength and Conditioning Coach: **Derek Bol** – 7th season

Pronunciation Guide

Bakari Evelyn - buh-KAR-ee EE-vuh-lynn Ryan Fazekas - fuh-ZEEK-iss John Kiser - KY-zer Matt Lottich - lot-ICK Mileek McMillan - muh-LEEK

Jaume Sorolla - HAO-may [or goes by Jay] suh-ROY-uh

Among the Missouri Valley Conference Leaders

Individual Leaders (among top 5) Javon Freeman Steals 1st 1.8 3.9 Deion Lavender Assists 2nd Deion Lavender Assist/TO Ratio 4th 1.85 Field Goal Pct. .599 Derrik Smits 2nd Jaume Sorolla Blocked Shots 4th 1.2

Team Leaders (among top 3) 3-Point Pct. Defense 3rd .334 Offensive Reb. Percentage 3rd .272

Valpo Versus Indiana State

All-time series: Indiana State leads 53-32
At Valpo: Indiana State leads 24-18
At Indiana State: Indiana State leads 29-14
At neutral site: No meetings
Current streak: Indiana State W2
Current streak at Valpo: Indiana State W1
Current streak at Indiana State: Indiana State W2
Last 10: Valpo leads 6-4

Last 10 Meetings					
Date	Site	W/L	Score		
Feb. 13, 2019	Valparaiso, Ind.	L(ot)	87-82		
Jan. 23, 2019	Terre Haute, Ind.	L	70-53		
Jan. 31, 2018	Valparaiso, Ind.	W	69-63		
Dec. 28, 2017	Terre Haute, Ind.	L	73-64		
Dec. 17, 2016	Valparaiso, Ind.	W	89-71		
Dec. 9, 2015	Terre Haute, Ind.	W	69-63		
Dec. 9, 2004	Terre Haute, Ind.	L(ot)	70-68		
Dec. 8, 2003	Valparaiso, Ind.	W	59-53		
Nov. 26, 2002	Valparaiso, Ind.	W	81-56		
Nov. 21, 2001	Terre Haute, Ind.	W	71-54		





Contact: AARON LEAVITT Aaron.Leavitt@valpo.edu

Office: 219.464.6953 Cell: 219.476.6680 www.valpoathletics.com

Valpo Sports Media Relations Athletics-Recreation Center 1009 Union Street Valparaiso IN 46383



Matt Lottich

Head Coach 3rd Season * Stanford, 2004 53-43 Overall and at Valpo

Matt Lottich is in his sixth season overall at Valparaiso University and third season as head coach of the men's basketball program for the 2018-2019 season.

Lottich led Valpo to 15 victories in his second season in charge in 2017-2018 and guided the Crusaders through the move to the Missouri Valley Conference, which ended the campaign ranked eighth nationally in conference RPI.

In his first season at the helm of the Crusader men's basketball program, Lottich guided Valpo to its fifth Horizon League regular season championship in the last six years as he led the Crusaders to 24 wins and an at-large berth into the NIT. Lottich's inaugural season as head coach was highlighted by a home win over a nationally-ranked Rhode Island squad, as well as neutral-site wins over Alabama and BYU to capture the MGM Grand Main Event.

Lottich coached the Horizon League Player of the Year and an NABC Third Team All-American in Alec Peters, guiding the senior as he closed out one of the top careers in program history. Peters enjoyed his finest season as a senior, ranking among the top-20 in the nation in both scoring and rebounding and breaking five of Valpo's career records.

Lottich was hired as the 22nd head coach in the history of the Valpo men's basketball program in April of 2016. Lottich, who had served the previous three seasons as an assistant coach on the Crusaders' staff, became just the program's fifth head coach in the last 36 years.

Lottich arrived at Valparaiso University in summer 2013 and helped guide the Crusaders to 78 victories over his three seasons as an assistant. Valpo won two Horizon League regular season championships and one league tournament title over those three years.

The Crusaders recorded the top two victory totals in program history over Lottich's final two years as an assistant. Valpo broke the previous school record for wins in a season during the 2014-2015 campaign, winning 28 games and earning a berth in the NCAA Tournament. Then, the 2015-2016 season saw Valpo win a program-record 30 games and advance to the NIT championship game at Madison Square Garden.

Lottich brings nearly a decade of professional playing experience to the head coaching position at Valparaiso University. Lottich spent eight years playing professionally in Japan for the Oita Heat Devils and the Osaka Evessa, earning All-Star recognition four times. He also played one season in Germany in the Bundesliga for the Dusseldorf Giants, played one season in New Zealand in the NBL for the Harbor Heat and was a member of the New Jersey Nets' summer league team in 2004.

Lottich played collegiately at Stanford University from 2000 through 2004. As a senior in 2003-2004, he helped lead the Cardinal to the Pac-10 title while earning NABC All-Star plaudits, awarded to the top-15 seniors in college basketball. He was also a member of the Wooden Award midseason watch list and was an Honorable Mention All Pac-10 selection as a senior. Lottich was also a member of the program's conference championship squad as a freshman in 2000-2001 and still ranks among Stanford's single-season and career leaders in 3-pointers made.

Off the court, Lottich came to Valpo from the National Collegiate Scouting Association, where he started in January 2013. Lottich ascended to the position of head scout during his time with the NCSA, which helps high school athletes navigate the world of college recruiting. Lottich also co-founded the TEAM Life Skills basketball camp in 2004 and spent nine years managing and developing the camp.

Lottich played his prep basketball at New Trier [Ill.] H.S., where he was named the Chicago Tribune Athlete of the Year in 2000 and holds the distinction of being the program's all-time leading scorer. Lottich graduated from Stanford University in 2004 and currently resides in Valparaiso with his wife, Kylan, and their four children: Grace, Matthan, Christian and Landon.



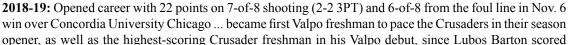


Contact: AARON LEAVITT Aaron.Leavitt@valpo.edu

Office: 219.464.6953 Cell: 219.476.6680 www.valpoathletics.com Valpo Sports Media Relations Athletics-Recreation Center 1009 Union Street Valparaiso IN 46383

#0 Javon Freeman

Guard * 6'3" * 175 lbs. * Freshman Chicago, III. Whitney Young H.S.





27 in a win over South Carolina in November of 1998 ... added four rebounds, four assists and a team-best three steals as well ... tallied 10 points against Western Kentucky on Nov. 15 ... finished with 12 points, four rebounds and three assists in win over Monmouth Nov. 16 ... closed out Myrtle Beach Invitational with 11 points versus Wake Forest Nov. 18 ... tallied 11 points, six rebounds and four assists in overtime win over SIUE Nov. 21 ... first Valpo freshman in at least 30 years to open career with five straight double-figure scoring efforts - only two others (Bryce Drew, Erik Buggs) had opened with even three straight ... had his streak of double-digit scoring totals come to an end Nov. 24 at West Virginia, finishing with nine points ... tallied nine points, three assists and three steals in Nov. 28 win at UNLV ... went 4-of-6 from the floor for eight points and added three assists in Dec. 2 win over UC Riverside ... set a season high with seven rebounds to go with nine points Dec. 4 against High Point ... poured in 15 points and matched season best with seven rebounds, also adding three assists without a turnover in Dec. 8 win at George Washington ... tallied seven points, four rebounds and two steals Dec. 17 against Ball State ... registered nine points and four rebounds Dec. 19 at Texas A&M ... scored 15 points on 6-of-10 shooting and matched season highs with seven rebounds and four assists in Dec. 29 win over Purdue Northwest ... finished with five points and six rebounds Jan. 2 in win over Illinois State ... notched nine points and four rebounds in Jan. 5 win at Missouri State ... led all players with 17 points on 7-of-10 shooting in win against Bradley Jan. 8 ... also tallied three steals against the Braves to tie a season best ... registered 11 points, six rebounds, three assists and a pair of steals in Jan. 12 win at Southern Illinois ... tallied eight points and four rebounds Jan. 15 at Loyola ... matched season high with four assists while not committing a turnover in Jan. 19 win over UNI ... recorded six points, three rebounds and two blocks Jan. 23 at Indiana State ... played full 40 minutes Jan. 26 against Drake, finishing with nine points, four rebounds and four assists ... first Valpo player to play full 40 in a regulation game since March of 2012 ... tallied first career double-double Jan. 29 against Missouri State, finishing with a team-high 12 points and a Valpo season-high 15 rebounds in 42 minutes of action ... tied for team-high honors with 12 points and led the Crusaders with six rebounds Feb. 2 at Evansville ... set new career high with 27 points in win at Illinois State Feb. 5 ... went 11-of-13 from the floor, including a 4-of-6 mark from 3-point range ... scored 20 of his points in the first half, the first 20-point half by a Valpo freshman since November of 2013 ... also matched his career highs with four assists and three steals ... paced Valpo with 17 points against Loyola on Feb. 10 ... named MVC Newcomer of the Week for his efforts against the Redbirds and the Ramblers ... scored 15 points and set season high with five steals Feb. 16 at Drake ... scored eight points and grabbed three rebounds in win over SIU Feb. 20 ... led Valpo with 11 points and and tallied three steals Feb. 23 at UNI ... totaled eight points and seven rebounds at Bradley Feb. 27 ... scored 10 points in regular season finale against Evansville March 2.

Prep: Standout for Whitney Young H.S. in his final two years of high school ... finished senior year fifth in voting for Mr. Basketball in the state of Illinois ... a consensus top-10 player in the Illinois Class of 2018 ... led Whitney Young to the Illinois class 4A state championship in 2017 as a junior and a second straight championship game appearance in 2018 ... averaged nearly 20 points and six rebounds per game as a senior, earning First Team All-State honors from the Chicago Sun-Times, the Chicago Tribune and the IHSA ... a Third Team All-State selection as a junior by the IHSA, averaging 13.6 points and better than five rebounds per game ... played previously at Seton H.S. ... played his AAU basketball for Meanstreets.

Personal: Son of Deanna Liberty ... major is sports management.

2018-19 SEASON HIGHS				
Points	27, at Illinois St. (2/5/19)			
Rebounds	15, Missouri St. (1/29/19)			
Assists	4, six times (M.R. 2/5/19)			
Steals	5, at Drake (2/16/19)			
Blocks	2, three times (M.R. 2/10/19)			
FG Made	11, at Illinois St. (2/5/19)			
3PT Made	4, at Illinois St. (2/5/19)			
FT Made	6, twice (M.R. 2/16/19)			





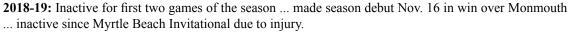
Contact: AARON LEAVITT Aaron.Leavitt@valpo.edu


Office: 219.464.6953 Cell: 219.476.6680 www.valpoathletics.com

Valpo Sports Media Relations Athletics-Recreation Center 1009 Union Street Valparaiso IN 46383

#1 Micah Bradford

Guard * 6'2" * 155 lbs. * Junior Bourbonnais, III. **Bradley-Bourbonnais H.S.**





2017-18: Saw action in 31 games off the bench for the Crusaders, averaging 16.4 minutes/game ... scored 5.1 points/game and finished second on the team with 68 assists ... posted team's best assist/turnover ratio (1.79/1) ... led Crusaders in assists on five occasions ... opened season with career-best 20-point effort in just 16 minutes off the bench in Nov. 10 win over North Park ... went 8-of-12 from the field in the win over the Vikings ... scored eight points apiece in three straight wins Nov. 15-21 at SIUE and against SE Louisiana and Samford ... posted nine points and four rebounds at Northwestern Dec. 14 ... scored eight points in just 12 minutes of action Dec. 18 in victory at Santa Clara ... set new career bests with five rebounds and six assists, committing just one turnover, while also scoring eight points in Jan. 6 win over Southern Illinois ... broke career best the next time out, dishing out seven assists in Jan. 10 win over Drake ... set a new career high for the third straight game Jan. 13 at UNI, tallying nine assists against just one turnover while also scoring eight points ... posted nine points in win over Indiana State Jan. 31 ... hit all four of his free throw attempts in six-point, four-assist effort in Feb. 17 win over Bradley ... totaled eight points and five assists in MVC Tournament game against Missouri State Mar. 1.

2016-17: Appeared in all 33 games for the Crusaders as a freshman, starting on 11 occasions ... averaged 4.0 points in 14 minutes per game ... scored in double figures three times ... started 11 consecutive Horizon League contests for Valpo Jan. 12-Feb. 17, a stretch during which the Crusaders went 9-2 ... opened career with seven points in 14 minutes of run Nov. 11 versus Southern Utah ... tallied 12 points in Nov. 14 win over Coppin State, including a 4-for-4 effort from the foul line ... also grabbed a season-high five rebounds in the win over the Eagles, a mark he would match Feb. 2 at Milwaukee ... scored eight points apiece in wins over Indiana State (Dec. 17) and Chicago State (Dec. 28) ... made first career start at Youngstown State Jan. 12 ... poured in 11 points in Jan. 16 victory over Green Bay ... knocked down a trio of 3-pointers in win against Northern Kentucky Jan. 29 ... scored season-high 14 points in Feb. 2 victory at Milwaukee, going 5-of-8 from the field - including 3-for-4 from 3-point range - in a season-high 32 minutes of action ... handed out season-best four assists and tallied a pair of steals in Feb. 19 win at Detroit Mercy, as well as recording his first career dunk ... came up with highlight reel play against the Titans as well, hitting a 65-footer that didn't count at halftime buzzer as it ricocheted off of the shot clock before falling through the basket.

Prep: A four-year letterwinner for the Boilermakers ... All-Area choice as a senior, averaged 19.2 points, 5.2 rebounds, 3.9 assists and 3 steals per game ... two-time All-Conference selection ... averaged 21 points per game as a junior ... ranked among the top-20 prospects in the Illinois Class of 2016 ... finished career as Bradley-Bourbonnais' all-time leading scorer.

Personal: Son of Barry and Aisha Bradford ... major is communication.

	CAREER HIGHS
Points	20, North Park (11/10/17)
Rebounds	5, three times (M.R. 1/6/18)
Assists	9, at UNI (1/13/18)
Steals	2, nine times (M.R. 2/24/18)
Blocks	1, twice (M.R. 1/17/18)
FG Made	8, North Park (11/10/17)
3PT Made	3, twice (M.R. 2/2/17)
FT Made	4, twice (M.R. 2/17/18)

2018-19 SEASON HIGHS Rebounds

Steals Blocks FG Made **3PT Made** FT Made

Points

Assists





Contact: AARON LEAVITT Aaron.Leavitt@valpo.edu Office: 219.464.6953 Cell: 219.476.6680 www.valpoathletics.com Valpo Sports Media Relations Athletics-Recreation Center 1009 Union Street Valparaiso IN 46383

#2 Deion Lavender

Guard * 6'3" * 205 lbs. * R-Senior Alton, III. * Marquette Catholic [UAB/Southern Illinois]

Graduate transfer in his final year of eligibility in 2018-19.



2018-19: Opened Valpo career with nine points, three rebounds, two steals and a team-best five assists (against just one turnover) in Nov. 8 win over Concordia University Chicago ... registered eight points and game-high seven assists Nov. 15 versus Western Kentucky ... led all players with 15 points, eight rebounds and five assists in win over Monmouth Nov. 16 ... tallied six points, five rebounds and six assists Nov. 18 against Wake Forest ... named to Myrtle Beach Invitational Honorable Mention All-Tournament Team ... first Valpo player in at least three decades to record five or more assists in each of the season's first four games ... just missed a double-double in Nov. 21 win over SIUE, tallying 10 points and a game-high nine rebounds ... handed out 10 assists without committing a turnover while also adding five points and six rebounds Nov. 24 at West Virginia ... first Valpo player to reach double figures in assists since February of 2007, and first to tally at least 10 assists without a turnover since January of 1997 ... posted nine points, four rebounds, three assists and a team-high four steals in win at UNLV Nov. 28 ... finished with 12 points (6-8 FG), seven rebounds and seven assists Dec. 2 in win over UC Riverside ... finished with eight points, six rebounds and four assists versus High Point Dec. 4 ... reached double figures in assists again Dec. 8 in win over George Washington, handing out 10 assists ... scored eight points against Ball State Dec. 17 ... finished with four points, four rebounds and four assists Dec. 19 at Texas A&M ... came off bench with seven points and five assists without committing a turnover Dec. 29 in win over Purdue Northwest ... scored eight points on 4-of-6 shooting and added four rebounds and three assists in Jan. 2 win over Illinois State ... set a new season high with 10 rebounds and added seven points and five assists without a turnover Jan. 5 in victory at Missouri State ... posted eight points, five rebounds and five assists in Jan. 8 win over Bradley ... finished with nine points and four assists in win at Southern Illinois Jan. 12, including game-securing layup with under 13 seconds to play ... totaled four points and four rebounds Jan. 15 at Loyola ... scored seven points, including key 3-pointer with 90 seconds to play, and recorded three rebounds and four assists in Jan. 19 win over UNI ... knocked down all four of his field goal attempts, including a pair of 3-pointers, in finishing with 10 points and a game-high seven rebounds at Indiana State Jan. 23 ... pulled down a game-high nine rebounds against Drake Jan. 26 ... posted eight points, five rebounds and four assists Jan. 29 against Missouri State ... finished with four points and five rebounds Feb. 2 at Evansville ... finished one point off his season best against Loyola Feb. 10, scoring 12 points (3-4 FG; 6-6 FT) ... grabbed five rebounds and handed out team-best four assists against the Ramblers as well ... set season high with 16 points (5-6 FG; 5-7 FT) Feb. 13 against Indiana State, while also tallying four rebounds and four assists ... matched that mark the next time out, scoring 16 points on 8-of-13 shooting at Drake Feb. 16 ... scored 10 points and led team with seven rebounds in Feb. 20 win over SIU ... scored baskets on three straight possessions in final four minutes against the Salukis ... tallied nine points and five rebounds at UNI Feb. 23 ... finished with four points and five rebounds at Bradley Feb. 27 ... closed out regular season with eight points and recorded game highs of seven rebounds, four assists and three steals March 2 against Evansville.

UAB: Played two seasons (2016-18) for the Blazers, appearing in 52 games ... started 14 games as a redshirt sophomore in 2016-17 ... led UAB and ranked eighth in Conference USA with 3.4 assists/game in 2016-17 ... also ranked ninth in the conference that season in assist/turnover ratio ... averaged 6.2 points and 2.8 rebounds per game in 2016-17, while also finishing second on the team with 25 steals.

Southern Illinois: Played one season (2014-15) for the Salukis ... appeared in 32 games as a freshman ... started on 13 occasions ... averaged 6.6 points/game and raised his scoring average to 8.6 points/game within MVC play, good for third on the team ... scored in double figures in seven of SIU's final 10 games, averaging 11.2 points/game over that 10-game stretch.

2018-19 SEASON HIGHS
16, twice (M.R. 2/16/19)

Prep: Played for Marquette Catholic H.S. in Alton, Ill. ... averaged 25.5 points/game as a high school senior ... led his team to a 22-7 overall record and regional championship as a senior.

Personal: Son of DeLeon Lavender.

2018-19 SEASON HIGHS				
Points	16, twice (M.R. 2/16/19)			
Rebounds	10, at Missouri St. (1/5/19)			
Assists	10, twice (M.R. 12/8/18)			
Steals	4, at UNLV (11/28/18)			
Blocks	1, three times (M.R. 2/20/19)			
FG Made	8, at Drake (2/16/19)			
3PT Made	2, twice (M.R. 1/23/19)			
FT Made	6, Loyola (2/10/19)			



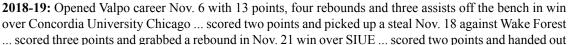


Contact: AARON LEAVITT Aaron.Leavitt@valpo.edu

Office: 219.464.6953 Cell: 219.476.6680 www.valpoathletics.com Valpo Sports Media Relations Athletics-Recreation Center 1009 Union Street Valparaiso IN 46383

#3 Daniel Sackey

Guard * 5'9" * 175 lbs. * Freshman Winnipeg, Manitoba, Canada Thornlea Secondard School





two assists at West Virginia Nov. 24 ... went a perfect 4-of-4 from the foul line and also grabbed three rebounds Nov. 28 in win at UNLV ... pulled down four rebounds and handed out four assists in win over UC Riverside Dec. 2 ... scored four points and recorded team-best three assists Dec. 17 versus Ball State ... made first career start in Dec. 29 win over Purdue Northwest, scoring five points, grabbing four rebounds and handing out season-best six assists ... knocked down a 3-pointer and handed out three assists in Jan. 5 win at Missouri State ... tied season high with six assists - four of which came prior to the first media timeout - and chipped in three points and three rebounds in win over Bradley Jan. 8 ... finished with four points and a pair of assists in Jan. 12 win at Southern Illinois ... scored seven points and grabbed a pair of rebounds Jan. 15 at Loyola ... scored seven points on 3-of-5 shooting in win over UNI Jan. 19 ... played season-high 37 minutes against Drake Jan. 26, matching career high with 13 points ... also handed out four assists and set new career best with four steals against the Bulldogs ... played 40 minutes Jan. 29 against Missouri State, finishing with 10 points and three rebounds ... scored in double figures for a third straight game Feb. 2 at Evansville, scoring 10 points ... scored four points and matched career high with six assists Feb. 5 in win at Illinois State ... tallied five points and a pair of assists Feb. 10 against Loyola ... scored 10 points and tied season best with four steals Feb. 13 against Indiana State ... finished with five points and three rebounds in Feb. 20 win over Southern Illinois.

Prep: Played final season of prep basketball for Thornlea Secondary School in Thornhill, Ontario ... earned First Team All-Star honors from the Ontario Scholastic Basketball Association ... ranked #16 in his class in Canada by North Pole Hoops ... selected to the 2018 BioSteel All-Canadian Game ... won the Slam Dunk Contest in the festivities leading up to the game, and then finished with 17 points on 7-of-9 shooting to go with five rebounds and four assists as a starter in the All-Canadian Game ... has represented Canada on the international level as well ... played with the Canadian u17 squad at the 2016 FIBA u17 World Championship in Spain, helping the team to a 6-1 record and a fifth-place finish at the tournament.

Personal: Son of David and Mercy Sackey ... major is kinesiology.

2018-19	SEASON HIGHS
Points	13, twice (M.R. 1/26/19)
Rebounds	4, three times (M.R. 12/29/18)
Assists	6, three times (M.R. 2/5/19)
Steals	4, twice (M.R. 2/13/19)
Blocks	
FG Made	4, four times (M.R. 2/2/19)
3PT Made	1, eight times (M.R. 2/20/19)
FT Made	5, three times (M.R. 2/13/19)





Contact: AARON LEAVITT Aaron.Leavitt@valpo.edu

Office: 219.464.6953 Cell: 219.476.6680 www.valpoathletics.com Valpo Sports Media Relations Athletics-Recreation Center 1009 Union Street Valparaiso IN 46383

#4 Bakari Evelyn

Guard * 6'2" * 180 lbs. * R-Junior Detroit, Mich./Hillcrest Academy/ Southfield Christian H.S. [Nebraska]

2018-19: Opened season with 12 points, five rebounds and five assists in victory over Concordia University Chicago Nov. 6 ... knocked down three 3-pointers as part of 11-point, four-rebound, four-assist performance against Western Kentucky Nov. 15 ... registered five points and three assists in Nov. 16 win over Monmouth ... led Valpo with 16 points



- 15 of which came after halftime - in Nov. 21 win over SIUE ... knocked down jumper with 11 seconds to go against the Cougars to force overtime ... finished with 10 points, four rebounds and four assists Nov. 24 at West Virginia ... helped cement win at UNLV Nov. 28, hitting 7-of-8 from the foul line over the final four minutes ... finished with 13 points, a team-best five assists and four steals - matching his career high - in the win over the Runnin' Rebels ... scored 10 points and pulled down four rebounds in Dec. 2 win over UC Riverside ... scored nine points Dec. 4 against High Point ... set new career highs for field goals made (10-15) and 3-pointers made (6-9) in finishing with a game-high 27 points in win at George Washington Dec. 8 ... led Valpo with 10 points at Texas A&M Dec. 19 ... missed game against Purdue Northwest Dec. 29 due to injury ... returned to action Jan. 2 against Illinois State with eight points in a winning effort ... connected on three 3-pointers in a 13-point showing in Jan. 5 win at Missouri State ... made big plays on back-to-back possessions late in Jan. 8 win over Bradley, hitting 3-pointer to extend lead to eight points and then assisting on a dunk the next time down the floor ... finished with six points, four rebounds and three assists in the win over the Braves ... limited to 12 minutes due to illness at Loyola Jan. 15 ... scored 14 points, including three 3-pointers, in Jan. 19 win over UNI ... had two assists and a 3-pointer on three straight possessions in final four minutes after UNI had cut Valpo's lead to three points ... scored eight points and tallied season-high six rebounds Jan. 26 against Drake ... knocked down three 3-pointers in 11-point effort against Missouri State Jan. 29 ... hit pair of 3-pointers, finishing with six points, three rebounds and three assists in Feb. 5 win at Illinois State ... recorded 11 points and four rebounds against Indiana State Feb. 13 ... knocked down trio of 3-pointers for nine points Feb. 23 at UNI ... scored five points and tallie

2017-18: An MVC All-Newcomer Team selection ... the lone Crusader to start all 32 games, averaged 12.6 points/game to rank second on the team ... led Crusaders with 93 assists ... pushed scoring average to a team-best 14.1 points/game in MVC-only play while connecting at a 42.3% clip from 3-point range ... scored in double figures 22 times on the season, including four efforts of at least 20 points ... scored 14 points and handed out season-high seven assists Nov. 15 in win at SIUE ... tallied six assists to go with 13 points in win over Kent State in Savannah, Ga. Nov. 24 ... followed the next night by exploding for career-high 30 points and eight rebounds as Valpo defeated UNCW ... went 8-of-11 from the floor (3-4 3PT) and 11-of-12 from the foul line in win over the Seahawks ... 30 points marked a Valpo single-game high on the season ... named co-MVP of the Savannah Invitational ... hit season-high five 3-pointers (5-6) en route to 19 points Dec. 28 at Indiana State ... went 5-of-7 from the floor, including 4-of-5 from 3-point range, for 14 points in Jan. 6 win over Southern Illinois ... connected on four 3-pointers on his way to 19 points and four steals Jan. 13 at UNI ... scored 20 points in back-to-back games Jan. 27 at Illinois State and Jan. 31 against Indiana State ... also matched season best with four steals against the Redbirds ... recorded season-high nine rebounds Feb. 3 at Southern Illinois ... finished with team-best 22 points Feb. 11 in win over Illinois State, including four 3-pointers ... posted 19 points in home finale against UNI Feb. 20.

2016-17: Sat out season due to NCAA transfer regulations ... retained three seasons of eligibility.

2015-16 (Nebraska): Appeared in 18 games as a freshman for the Cornhuskers ... scored 24 points and grabbed nine rebounds ... knocked down all eight of his free throw attempts ... scored season-best seven points in win over Mississippi Valley State ... scored four points and grabbed two rebounds in Big Ten victory over Rutgers.

Prep: Played as a senior for Hillcrest (Ariz.) Academy, averaging 25.4 points, 5.3 rebounds and 4.3 assists per game ... scored 30 or more points on

	CAREER HIGHS
Points	30, vs. UNCW (11/25/17)
Rebounds	9, at Southern Illinois (2/3/18)
Assists	7, at SIUE (11/15/17)
Steals	4, three times (M.R. 11/28/18)
Blocks	1, six times (M.R. 1/12/19)
FG Made	10, at George Washington (12/8/18)
3PT Made	6, at George Washington (12/8/18)
FT Made	11, vs. UNCW (11/25/17)

three occasions ... spent first three seasons at Southfield (Mich.) Christian, helping team to 73-7 record and three consecutive Class D state titles ... averaged 17.4 points and 4.4 assists per game as a junior ... First Team All-State as a sophomore.

Personal: Son of Gerald Evelyn and Sandee Stone ... major is sports management, with a business minor.

2018-19 SEASON HIGHS				
Points	27, at George Washington (12/8/18)			
Rebounds	6, Drake (1/26/19)			
Assists	5, twice (M.R. 11/28/18)			
Steals	4, at UNLV (11/28/18)			
Blocks	1, three times (M.R. 1/12/19)			
FG Made	10, at George Washington (12/8/18)			
3PT Made	6, at George Washington (12/8/18)			
FT Made	7, at UNLV (11/28/18)			





Contact: AARON LEAVITT Aaron.Leavitt@valpo.edu **Office:** 219.464.6953 **Cell:** 219.476.6680 www.valpoathletics.com

Valpo Sports Media Relations Athletics-Recreation Center 1009 Union Street Valparaiso IN 46383

#5 Markus Golder

Guard/Forward * 6'6" * 195 lbs. * R-Junior Portland, Ore. * Clackamas H.S. [North Idaho]

2018-19: Went 6-of-9 from the floor for 16 points to go with five rebounds in season-opening win over Concordia University Chicago Nov. 6 ... led Valpo off the bench with 15 points (5-7 FG) and eight rebounds Nov. 15 against Western Kentucky ... scored eight points in win over Monmouth Nov. 16 ... finished with eight points, five rebounds and three



assists Nov. 21 in win over SIUE ... tallied 13 points off the bench and added five rebounds Nov. 24 at West Virginia ... 10-point performance in Nov. 28 win at UNLV included four dunks, two of which were highlight-reel put-back slams ... also blocked a pair of shots in the win over the Runnin' Rebels ... needed just 19 minutes to score 16 points (6-8 FG, 3-4 3-PT) in Dec. 2 win over UC Riverside ... matched career high with three triples against the Highlanders ... scored 14 points on 5-of-7 shooting and grabbed four rebounds Dec. 17 against Ball State ... made first start of season Dec. 29 against Purdue Northwest and matched career high with 18 points, adding six rebounds and three steals as well ... nailed game-winning 50-foot buzzer-beater for victory over Illinois State Jan. 2 ... shot was Valpo's first buzzer-beater for a win from beyond halfcourt in 20 years ... shot earned number 1 spot on ESPN SportsCenter Top 10 ... capped night where he finished with 10 points and seven rebounds ... had a key offensive rebound and putback with 75 seconds to play against the Redbirds, and drew two offensive fouls in final 40 seconds ... went 4-of-6 from the floor for 11 points in win at Missouri State Jan. 5 ... tied season high with eight rebounds and scored nine points Jan. 8 in win over Bradley ... tallied 10 points and handed out three assists in win at Southern Illinois Jan. 12 ... led Valpo with 16 points on 6-of-8 shooting, including three 3-pointers, at Loyola Jan. 15 ... scored 13 first-half points in Jan. 19 win over UNI and also tallied six rebounds and two steals ... tied for team-high honors with 14 points at Indiana State Jan. 23 ... suffered and lei nijury less than five minutes into Jan. 26 game against Drake and did not return, finishing with three points and four rebounds ... missed Jan. 29 game due to injury ... returned to action Feb. 2 at Evansville, tying for team-high honors with 12 points (5-9 FG) ... returned to court Feb. 23 at UNI, scoring five points ... scored nine points and grabbed thre

2017-18: Named to the MVC All-Bench Team ... saw action in all 32 games in his first year with the Crusaders, starting on five occasions ... averaged 22.6 minutes/game ... finished third on the team, averaging 9.5 points/game ... paced Valpo with 138 total rebounds on the year ... led the Crusaders in both 3-point percentage (42.9%) and free throw percentage (83.1%) ... also tallied a team-best 22 dunks on the season ... posted 19 double-figure scoring efforts ... led Valpo in scoring three times, in rebounding on six occasions and in assists five times ... opened Valpo career by scoring in double figures in each of his first three games - the first Crusader to do so since 2009 ... debuted with 12 points and a season-high 10 rebounds in Nov. 10 win over North Park ... followed with 17 points (6-9 FG) and three blocks in Nov. 13 win over Trinity Christian, and 10 points in win at SIUE Nov. 15 ... hit 5-of-7 from the floor for 15 points in Nov. 24 win over Kent State ... tallied 13 points, including a perfect 5-of-5 from the foul line, and four assists in MVC win over Southern Illinois Jan. 6 ... scored season-high 18 points at UNI Jan. 13, finishing 7-of-11 from the floor, including 3-of-5 from 3-point range ... went for 13 points and dished out season-best five assists at Southern Illinois Feb. 3 ... game against the Salukis kicked off a stretch of eight consecutive double-figure scoring efforts to close the season - the longest-such stretch by a Crusader off the bench since the 2002-03 season ... led Crusaders at Evansville Feb. 7 with 15 points (6-10 FG; 3-7 3PT) despite playing just 19 minutes ... went 7-of-10 from the field for 16 points in Feb. 11 win over Illinois State ... paced Crusaders with 16 points (6-8 FG; 2-3 3PT) and also grabbed seven rebounds in victory over Bradley Feb. 17 ... ended regular season with 13 points on 6-of-10 shooting and nine rebounds in Feb. 24 win at Drake.

North Idaho College: Led the team as he averaged 18.9 points per game on 55% shooting from the floor as a redshirt freshman in 2016-17 ... also hit at a 39% clip from 3-point range and 81% from the foul line ... registered 6.6 rebounds per game ... helped lead the way as North Idaho finished the season with a 25-5 record, including a 13-3 mark in Northwest Athletic Conference play, and earned the NWAC East Region title ... redshirted as a freshman in 2015-16.

CAREER HIGHS

18, twice (M.R. 12/29/18) **Points** 10, North Park (11/10/17) Rebounds 5, at Southern Illinois (2/3/18) Assists 3, three times (M.R. 12/29/18) Steals **Blocks** 3, Trinity Christian (11/13/17) FG Made 7, three times (M.R. 12/29/18) **3PT Made** 3, five times (M.R. 1/15/19) 5, three times (M.R. 11/15/18) FT Made

Prep: A three-year letterwinner for the Cavaliers ... earned First Team All-State and All-League accolades as a senior, leading Clackamas in scoring and rebounding ... helped the Cavaliers to back-to-back appearances in the state playoffs.

Personal: Son of Jessicah Golder ... major is communication.

2018-19 SEASON HIGHS

Points 18, Purdue Northwest (12/29/18) Rebounds 8, twice (M.R. 1/8/19) 3, three times (M.R. 1/12/19) Assists Steals 3, Purdue Northwest (12/29/18) Blocks 1, four times (M.R. 3/2/19) **FG Made** 7, Purdue Northwest (12/29/18) **3PT Made** 3, twice (M.R. 1/15/19) FT Made 5, vs. Western Kentucky (11/15/18)



Men's Basketball Game Notes

Contact: AARON LEAVITT Aaron.Leavitt@valpo.edu

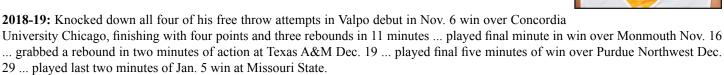
Office: 219.464.6953 Cell: 219.476.6680 www.valpoathletics.com

Valpo Sports Media Relations Athletics-Recreation Center 1009 Union Street Valparaiso IN 46383

#12 Langston Stalling

Guard * 6'3" * 210 lbs. * Freshman Gary, Ind.
Bowman Academy

Walk-on who is attending Valparaiso University on a Lilly Scholarship.



Prep: Played at Bowman Academy in Gary, Ind. ... averaged 18.6 points, 4.5 rebounds, 2.6 assists and 2.4 steals as a senior for the Eagles ... averaged 24.2 points, 6.0 rebounds and 5.0 assists as a junior ... class valedictorian.

Personal: Son of Kenneth and Pamela Stalling ... major is biochemistry.



2018-1	9 SEASON HIGHS
Points	4, Concordia Chicago (11/6/18)
Rebounds	3, Concordia Chicago (11/6/18)
Assists	1, Concordia Chicago (11/6/18)
Steals	
Blocks	1, Concordia Chicago (11/6/18)
FG Made	
3PT Made	
FT Made	4, Concordia Chicago (11/6/18)





Contact: AARON LEAVITT Aaron.Leavitt@valpo.edu **Office:** 219.464.6953 **Cell:** 219.476.6680 www.valpoathletics.com

Valpo Sports Media Relations Athletics-Recreation Center 1009 Union Street Valparaiso IN 46383

#14 Jaume Sorolla

Center * 7'0" * 240 lbs. * Junior Tortosa, Spain Sunrise Christian [Kan.] Academy

2018-19: Missed first six games of season (ankle) ... was in uniform Nov. 24 at West Virginia for first time on the season, but did not see action ... made his season debut Nov. 28 in win at UNLV, chipping in two points and three rebounds in nine minutes of play ... scored on only field goal attempt in 11 minutes of action in Dec. 2 win over UC Riverside ... blocked pair of shots and grabbed two boards versus High Point Dec. 4 ... scored three points and grabbed team-best six rebounds in 25 minutes off the bench Dec. 17 against



Ball State ... matched career high with three steals at Texas A&M Dec. 19 ... narrowly missed double-double in Dec. 29 win over Purdue Northwest, tallying 11 points and a game-high nine rebounds off the bench ... went 4-of-5 from the floor for nine points and grabbed six rebounds in Jan. 5 win at Missouri State ... knocked down first career 3-pointer in Jan. 8 win over Bradley, part of six-point, three-rebound effort ... went 3-of-4 from the floor in finishing with seven points in Jan. 12 win at Southern Illinois ... blocked three shots at Loyola Jan. 15 ... hit both of his field goal attempts and pulled down three rebounds in Jan. 19 win at UNI ... made first start of season Jan. 26 against Drake and scored season-high 13 points, going 6-of-7 from the field ... also set a career high against the Bulldogs with five blocked shots ... recorded six rebounds and three blocked shots Jan. 29 against Missouri State ... grabbed four rebounds and blocked three shots against Loyola Feb. 10 ... tallied seven points and six rebounds Feb. 16 at Drake ... made second start of year Feb. 20 in win over Southern Illinois, finishing with eight points and three blocked shots.

2017-18: Saw action in 30 games as a sophomore for Valpo, starting 14 times ... played 16.3 minutes/game, averaging 4.9 points and 3.4 rebounds per game ... led Crusaders with 32 blocked shots ... scored in double figures three times ... after missing season's first two games, scored eight points on 4-of-6 shooting in his debut Nov. 15 in win at SIUE ... approached double-double in win in Savannah over UNCW Nov. 25, finishing with eight points and eight rebounds ... set then-career best in win over Utah State Nov. 28 as part of MWC/MVC Challenge, going 5-of-6 from the field and 6-of-7 from the foul line for 16 points to go with eight rebounds ... reached double figures in the rebounding column at #21 Purdue Dec. 7, grabbing 10 rebounds ... set new career high with 17 points in Jan. 6 win over Southern Illinois, going 5-of-6 from the floor and hitting a career-best seven free throws (7-8) ... needed just 12 minutes to tally his 17 points against the Salukis, becoming the first Valpo player in at least 30 years to score 17 or more points while playing 12 or fewer minutes ... followed the next two games with back-to-back nine-point efforts, including doing so on perfect 4-of-4 shooting from the field Jan. 13 at UNI ... blocked season-high four shots at Evansville Feb. 7, a mark he would match in Feb. 17 home win over Bradley ... posted 12 points on 6-of-7 shooting and also blocked three shots at Loyola Feb. 14 ... pulled down seven rebounds in regular season finale at Drake Feb. 24.

2016-17: Played in 32 games for the Crusaders during his freshman season, starting on nine occasions ... averaged 5.2 points and 4.4 rebounds per game while playing an average of 19.1 minutes per contest ... scored in double figures five times and grabbed at least 10 rebounds twice ... stepped up game within Horizon League play, averaging 6.9 points and 4.9 rebounds per game on 54.8% shooting (2.9 points and 3.6 rebounds per game on 32.6% shooting in non-league play) ... led Crusaders with 30 blocked shots ... finished year tied for sixth in the Horizon League overall and tied for fifth within league play in blocked shots/game ... debuted against Southern Utah Nov. 11 with two points and three rebounds in eight minutes of action ... enjoyed best game of season to that point Dec. 7 at #6/7 Kentucky, coming off the bench to approach a double-double with eight points and nine rebounds ... stodd out in post Dec. 17 in win over Indiana State with eight points and season-high 12 rebounds ... picked up double-double versus Oakland on Jan. 6, finishing with 11 points and 10 rebounds to go with three blocked shots ... scored 12 points on three occasions within league play - Jan. 12 at Youngstown State (6-11 FG), Jan. 22 versus UIC (5-8 FG) and Feb. 9 versus Cleveland State (5-7 FG), all three of which were Valpo wins ... blocked three shots to match season best Jan. 27 against Wright State and Feb. 11 versus Youngstown State ... set new career best at Oakland on Feb. 17 with 14 points on 5-of-6 shooting from the field and 4-of-4 from the foul line ... also tallied nine rebounds against the Golden Grizzlies.

Prep: Spent last year in the United States, playing at Sunrise Christian Academy in Wichita, Kansas ... has represented his native Spain in a number of FIBA competitions, including U16 and U18 European Championships ... most recently, was a member of Spain's gold-medal winning U20 European Championship gold medalist squad in July of 2016, averaging 4.7 points and 2.1 rebounds per game ... was a member of Spain's team at the 2014 U17 World Championships, averaging 7.3 points and 4.6 rebounds per game as the team came in fourth place ... started playing basketball for CB Cantaires ... spent six years playing in the FC Barcelona program.

Personal: Son of Paco Sorolla and Ada Menasanch ... major is international business.

	CAREER HIGHS
Points	17, Southern Illinois (1/6/18)
Rebounds	12, Indiana St. (12/17/16)
Assists	3, Cleveland St. (2/9/17)
Steals	3, twice (M.R. 12/19/18)
Blocks	5, Drake (1/26/19)
FG Made	6, three times (M.R. 1/26/19)
3PT Made	1, Bradley (1/8/19)
FT Made	7, Southern Illinois (1/6/18)

2018-19 SEASON HIGHS										
Points	13, Drake (1/26/19)									
Rebounds	9, Purdue Northwest (12/29/18)									
Assists	2, four times (M.R. 2/20/19)									
Steals	3, at Texas A&M (12/19/18)									
Blocks	5, Drake (1/26/19)									
FG Made	6, Drake (1/26/19)									
3PT Made	1, Bradley (1/8/19)									
FT Made	2, twice (M.R. 2/27/19)									



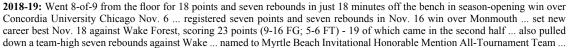


Contact: AARON LEAVITT Aaron.Leavitt@valpo.edu

Office: 219.464.6953 Cell: 219.476.6680 www.valpoathletics.com Valpo Sports Media Relations Athletics-Recreation Center 1009 Union Street Valparaiso IN 46383

#21 Derrik Smits

Center * 7'1" * 240 lbs. * R-Junior Zionsville, Ind. Zionsville H.S.





registered 10 points and matched his then-career best with eight rebounds in Nov. 21 win over SIUE ... led Valpo with 20 points (9-12 FG) and seven rebounds, and set a new career high with five blocked shots Nov. 24 at West Virginia ... led all players with 20 points and set a new career best with 12 rebounds in Nov. 28 win over UNLV, picking up first career double-double ... paced Valpo for fourth time in five-game span with 18 points (8-13 FG) in win over UC Riverside Dec. 2, while also grabbing six rebounds ... recorded second double-double in three games, scoring 14 points and matching career high with 12 boards against High Point Dec. 4 ... narrowly missed another double-double, finishing with 11 points and nine rebounds in Dec. 8 win at George Washington ... also handed out assists on consecutive possessions for a pair of key 3-pointers in final three minutes of the win over the Colonials ... registered eight points and six rebounds at Texas A&M Dec. 19 ... went a perfect 5-of-5 from the field for 10 points in just 11 minutes in Dec. 29 win over Purdue Northwest, blocking four shots as well ... narrowly missed a double-double in Jan. 2 win over Illinois State, finishing with 10 points and a game-high nine rebounds ... needed just 18 minutes to finish with 10 points (4-6 FG) and seven rebounds in win at Missouri State Jan. 5 ... went 3-of-5 from the field for six points in Jan. 8 win over Bradley ... paced Valpo with 16 points and eight rebounds, going a career-best 8-of-9 from the foul line, in Jan. 12 win at Southern Illinois ... scored eight points, including a perfect 4-of-4 effort from the foul line, and dished out a team-best three assists Jan. 15 at Loyola ... had one of best career efforts in Jan. 19 win over UNI, finishing with 21 points and 11 rebounds ... went for 13 and 8 in the second half alone in the win ... tied for team-high honors with 14 points at Indiana State Jan. 23 ... missed Jan. 26 game against Drake due to injury ... returned to lineup Jan. 29 against Missouri State, finishing with seven points and four rebounds ... recorded 10 points and four rebounds Feb. 2 at Evansville ... scored all 16 of his points in the second half of Feb. 5 win at Illinois State ... went 8-of-9 from the floor in the final 20 minutes against the Redbirds, and rebounded his only miss himself for a basket ... recorded six points and three rebounds versus Loyola Feb. 10 ... matched career high with 23 points against Indiana State Feb. 13, going a perfect 7-of-7 from the field ... also grabbed 11 rebounds against the Sycamores for his fourth double-double of the year ... finished with 15 points on 6-of-8 shooting and six rebounds at Drake Feb. 16 ... led Valpo with 11 points and grabbed four rebounds Feb. 20 in win over Southern Illinois ... recorded 10 points and tied season best with three assists Feb. 23 at UNI ... led Valpo with 12 points Feb. 27 at Bradley ... paced Valpo with 15 points and grabbed five rebounds in regular season finale March 2 against Evansville.

2017-18: Appeared in all 32 games for the Crusaders as a sophomore, making 18 starts - including each of the final 16 games of the year ... averaged 7.5 points and 3.6 rebounds per game while playing 17.8 minutes per game ... finished second on the team with 21 blocked shots ... scored in double figures on 10 occasions ... surpassed previous career high in season opener, going for 14 points in Nov. 10 win over North Park ... hit all five of his field goal attempts as he finished with 10 points and a career-best eight rebounds in win over Trinity Christian Nov. 13 ... went a perfect 6-for-6 from the floor, finishing with 12 points in Nov. 19 win over SE Louisiana ... totaled 12 points, including 6-of-8 from the fooul line, and six rebounds Dec. 9 at Ball State ... scored in double figures in back-to-back wins in MVC play, posting 11 points Jan. 6 against Southern Illinois and 10 points Jan. 10 win over Drake ... matched career high with six made free throws, going 6-of-8 from the line in 14-point, six-rebound performance against Loyola Jan. 21 ... surpassed career best with 17 points Jan. 27 at Illinois State ... smashed career high in regular season finale at Drake Feb. 24, hitting 10-of-14 from the floor to lead the way with 22 points and six rebounds in the Crusader victory.

2016-17: Appeared in all 33 games for the Crusaders during his first season of action, starting 15 consecutive games Dec. 28-Feb. 17 ... averaged 3.4 points and 2.2 rebounds per game in 12.8 minutes per game of play ... finished second on the team with 17 blocked shots on the year ... scored first career points in nine-point effort in win over Ball State Nov. 27 ... posted strong game to open Horizon League play at UIC Dec. 30, finishing with 11 points on 5-of-8 shooting and six rebounds - both of which were season highs ... would go on to grab six rebounds in a game four more times over the last two-plus months of the season ... hit all three of his field goal attempts to finish with eight points in Jan. 8 win over Detroit Mercy ... tallied nine points in win at Cleveland State Jan. 14 ... blocked season-high three shots in victory over UIC Jan. 22 ... went 5-of-7 from the floor for 10 points and recorded a season-best five assists in Feb. 9 win against Cleveland State ... went 4-for-5 from the field to finish with eight points at Detroit Mercy Feb. 19.

2015-16: Sat out season due to injury ... awarded medical redshirt and maintained four seasons of eligibility.

Prep: Named an Indiana All-Star following his senior year at Zionsville H.S. ... had eight points, five rebounds and three blocks in Indiana's win over Kentucky to clinch

CAREER HIGHS										
Points 23, twice (M.R. 2/13/19)										
Rebounds	12, twice (M.R. 12/4/18)									
Assists	5, Cleveland St. (2/9/17)									
Steals	2, at Texas A&M (12/19/18)									
Blocks	5, at West Virginia (11/24/18)									
FG Made	10, at Drake (2/24/18)									
3PT Made										
FT Made	9, twice (M.R. 3/2/19)									

two-game series sweep ... averaged 14.9 points, 5.8 rebounds and 2.6 blocks per game as a senior, helping lead Zionsville to 19 wins ... scored 10.6 points per game as a junior ... a two-time All-Conference honoree ... played AAU for Spiece Indy Heat.

Personal: Son of Rik and Candice Smits ... father played 12 seasons in the NBA for the Indiana Pacers and was an NBA All-Star in 1998 ... major is communication, with a minor in business administration.

2018-19	SEASON HIGHS
Points	23, twice (M.R. 2/13/19)
Rebounds	12, twice (M.R. 12/4/18)
Assists	3, twice (M.R. 2/23/19)
Steals	2, at Texas A&M (12/19/18)
Blocks	5, at West Virginia (11/24/18)
FG Made	9, three times (M.R. 1/19/19)
3PT Made	
FT Made	9, twice (M.R. 3/2/19)





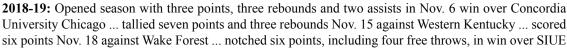
Contact: AARON LEAVITT Aaron.Leavitt@valpo.edu

Office: 219.464.6953 Cell: 219.476.6680 www.valpoathletics.com

Valpo Sports Media Relations Athletics-Recreation Center 1009 Union Street Valparaiso IN 46383

#23 Mileek McMillan

Forward * 6'8" * 220 lbs. * Sophomore Merrillville, Ind. Merrillville H.S.





Nov. 21 ... recorded two points and three rebounds Nov. 24 at West Virginia ... saw first action in a stretch of four games Dec. 8 in win at George Washington, hitting a 3-pointer and adding two steals, a rebound and an assist in nine minutes ... scored six points in 10 minutes off the bench at Texas A&M Dec. 19 ... tallied nine points and six rebounds in 13 minutes of action Dec. 29 in win over Purdue Northwest ... knocked down a 3-pointer and grabbed four rebounds in 10 minutes in Jan. 8 win over Bradley ... scored nine points, including a career-best 6-of-6 effort from the foul line, Jan. 15 at Loyola ... scored seven points Jan. 26 against Drake ... knocked down 3-pointer against Missouri State Jan. 29 ... hit both his field goal attempts for four points and added a pair of rebounds Feb. 10 versus Loyola ... hit pair of triples for six points and grabbed three rebounds against Indiana State Feb. 13 ... pulled down four rebounds in regular season finale March 2 against Evansville.

2017-18: Appeared in all 32 games as a freshman for the Crusaders, starting each of the season's final 18 games ... played 10.6 minutes/game, averaging 3.2 points and 1.4 rebounds per contest ... shot 36.4% from 3-point range for the season ... debuted for Valpo with eight points and a season-high seven rebounds Nov. 10 in win over North Park ... hit all three of his field goal attempts to finish with seven points in win over Samford Nov. 21 ... tallied six points at UC Riverside Dec. 20 ... debuted in MVC play with six points in 30 minutes of action Dec. 31 against Missouri State ... enjoyed best shooting performance of his rookie year Jan. 24 against Evansville, knocking down 4-of-5 3-point attempts for a season-best 12 points ... averaged 6.7 ppg over stretch of three MVC games Feb. 14-20.

Prep: Played AAU for Indiana Elite ... key contributor to Merrillville's success as a junior, averaging nearly seven rebounds per game for the Pirates as they finished the year with a 22-2 record ... stood out at the Indiana Top 80 camp last October, being named the camp's Mr. Defender.

Personal: Son of Greg Lewis and Latina Cross ... major is sports management.

CAREER HIGHS										
Points	12, Evansville (1/24/18)									
Rebounds	7, North Park (11/10/17)									
Assists	2, twice (M.R. 11/6/18)									
Steals	3, Drake (1/10/18)									
Blocks	2, Concordia Chicago (11/6/18)									
FG Made	4, Evansville (1/24/18)									
3PT Made	4, Evansville (1/24/18)									
FT Made	6, at Loyola (1/15/19)									

201	8-19 SEASON HIGHS
Points	9, twice (M.R. 1/15/19)
Rebounds	6, Purdue Northwest (12/29/18)
Assists	2, Concordia Chicago (11/6/18)
Steals	2, at George Washington (12/8/18)
Blocks	2, Concordia Chicago (11/6/18)
FG Made	2, six times (M.R. 2/13/19)
3PT Made	2, Indiana St. (2/13/19)
FT Made	6, at Loyola (1/15/19)





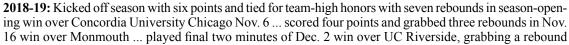
Contact: AARON LEAVITT Aaron.Leavitt@valpo.edu

Office: 219.464.6953 Cell: 219.476.6680 www.valpoathletics.com

Valpo Sports Media Relations Athletics-Recreation Center 1009 Union Street Valparaiso IN 46383

#33 John Kiser

Guard/Forward * 6'5" * 205 lbs. * Junior Noblesville, Ind. Noblesville H.S.





and knocking down both ends of a critical 1-and-1 ... scored three points, pulled down six rebounds and tallied a pair of steals in Dec. 29 win over Purdue Northwest ... knocked down only field goal attempt and added two rebounds and two assists in Jan. 5 win at Missouri State ... played 14 minutes in Jan. 8 win over Bradley ... earned first start in over a calendar year in Jan. 12 win at Southern Illinois, finishing with five points ... set season high with seven points while adding six rebounds and matching his career best with three assists in 27 minutes of action in Jan. 19 win over UNI ... tallied six points, four rebounds and two assists Jan. 23 at Indiana State ... hit pair of 3-pointers for six points in return to starting lineup in win at Illinois State Feb. 5 ... also tied season high with seven rebounds, matched career high with three assists and set new career best with three steals against the Redbirds ... matched career best with a season-high nine rebounds Feb. 10 against Loyola ... inactive Feb. 16 at Drake due to ankle injury ... returned to action Feb. 20 in win over Southern Illinois, tallying four points and four rebounds ... returned to starting lineup Feb. 27 at Bradley and tied for team-high honors with seven rebounds ... went 3-of-4 from the floor, finishing with six points and four rebounds March 2 in regular season finale against Evansville.

2017-18: Received scholarship following freshman year ... saw action in 26 games as a sophomore, starting three times ... averaged 18.2 minutes/game and grabbed 3.7 rebounds/game ... averaged seven points per game over the season's first five victories, scoring at least five points in all five games ... opened year with eight points in win over North Park Nov. 10 ... set new career bests with nine points and nine rebounds in Nov. 13 victory over Trinity Christian ... connected on a pair of 3-pointers for six points in Nov. 19 win against SE Louisiana ... finished with five points, six rebounds and a career-best three assists Nov. 21 in win over Samford ... grabbed six rebounds apiece in consecutive starts Dec. 14 at Northwestern and Dec. 18 at Santa Clara, scoring six points in the latter game as well ... after missing six games with an ankle injury, returned to action Jan. 21 against Loyola and pulled down six boards ... tallied seven boards Jan. 27 at Illinois State ... posted six points and six rebounds Feb. 7 at Evansville ... matched career high with nine rebounds Feb. 11 in home win over Illinois State ... followed the next time out with eight rebounds Feb. 14 at Loyola ... named an MVC Honorable Mention Scholar-Athlete.

2016-17: Walk-on saw action in 25 games in his first season with the Crusaders, earning a start Mar. 4 against Milwaukee at the Horizon League Championship ... played an average of 9.8 minutes/game, a mark which increased to 15.4 minutes/game over the season's final 10 games ... finished freshman year with 45 points scored and 53 rebounds, shooting 56.3% from the field ... debuted for Valpo with an assist Nov. 12 in win over Trinity Christian ... not only scored first career basket, but went 4-for-4 from the floor for eight points in Dec. 28 victory over Chicago State ... would match season high with eight points in the Horizon League Championship against Milwaukee Mar. 4 - leading the Crusaders in scoring - and in NIT action at Illinois on Mar. 14, where he went 4-for-6 from the field ... scored four points and grabbed five rebounds in Jan. 12 win at Youngstown State ... pulled down five boards and recorded a pair of steals at Green Bay Feb. 4 ... registered six rebounds in season-high 26 minutes of play in regular season finale at Northern Kentucky Feb. 26 ... totaled a season-best seven rebounds to go with his team-high eight points in league tournament play versus Milwaukee.

Prep: Averaged 21.2 points per game as a senior for the Millers, helping lead the team to a 14-9 record ... also averaged 6.9 rebounds

	CAREER HIGHS
Points	9, Trinity Christian (11/13/17)
Rebounds	9, three times (M.R. 2/10/19)
Assists	3, three times (M.R. 2/5/19)
Steals	3, at Illinois St. (2/5/19)
Blocks	2, Illinois St. (2/11/18)
FG Made	4, twice (M.R. 3/14/17)
3PT Made	2, twice (M.R. 2/5/19)
FT Made	4, three times (M.R. 1/19/19)

and 3.3 assists per game ... played in the Hoosier Reunion Classic All-Star Game ... named an Indiana Junior All-Star following his junior season.

Personal: Son of Brian and Christina Kiser ... major is mechanical engineering.

2018-19 SEASON HIGHS									
Points	7, UNI (1/19/19)								
Rebounds	9, Loyola (2/10/19)								
Assists	3, twice (M.R. 2/5/19)								
Steals	3, at Illinois St. (2/5/19)								
Blocks	1, twice (M.R. 2/5/19)								
FG Made	3, twice (M.R. 3/2/19)								
3PT Made	2, at Illinois St. (2/5/19)								
FT Made	4, UNI (1/19/19)								





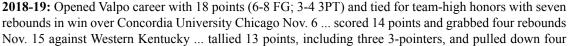
Contact: AARON LEAVITT Aaron.Leavitt@valpo.edu

Office: 219.464.6953 **Cell:** 219.476.6680 www.valpoathletics.com

Valpo Sports Media Relations Athletics-Recreation Center 1009 Union Street Valparaiso IN 46383

#35 Ryan Fazekas

Guard/Forward * 6'7" * 200 lbs. * R-Junior Chesterton, Ind. * Marquette Catholic H.S. [Providence]





boards in Nov. 16 win over Monmouth ... posted seven points and five rebounds Nov. 18 against Wake Forest ... named to Myrtle Beach Invitational Honorable Mention All-Tournament Team ... knocked down pair of 3-pointers, finishing with 10 points and five rebounds in Nov. 21 win over SIUE ... went 5-of-6 from the field, including 3-of-4 from 3-point range, in 15-point effort at West Virginia Nov. 24 ... grabbed nine rebounds, six of which came on the offensive end, in Nov. 28 win at UNLV ... went 4-of-6 from the 3-point line in 14-point effort Dec. 2 in win over UC Riverside ... hit pair of 3-pointers in eight-point effort Dec. 4 against High Point, including triple which tied game with 19 seconds to play ... set new collegiate high with 22 points, including six 3-pointers, in Dec. 8 win at George Washington ... scored 16 of his 22 points in the second half, including 3-pointers on back-to-back possessions with three minutes to go to turn a tie game into a five-point lead and both ends of a key 1-and-1 with 17 seconds remaining ... also pulled down eight rebounds against the Colonials ... led Valpo with 19 points, hitting 4-of-5 of his two-point attempts and 8-of-9 from the foul line, and grabbed five rebounds Dec. 17 against Ball State ... led all players with 19 points, including five 3-pointers, Dec. 29 in win over Purdue Northwest ... named MVC Newcomer of the Week Jan. 2 for his performance against PNW ... scored a team-best 14 points in Jan. 2 win over Illinois State ...played all 20 minutes of second half against the Redbirds after being limited to four first-half minutes due to foul trouble, scoring 11 of his 14 in the second half ... scored a team-high 18 points in Jan. 5 win at Missouri State, going 6-of-11 from 3-point range ... after missing first three attempts from deep, hit six of his next seven from downtown ... repeated as MVC Newcomer of the Week Jan. 7 ... connected on early 3-pointer in Jan. 8 win over Bradley, but departed game after just seven minutes due to ankle injury ... missed next nine games due to injury ... returned to action and the starting lineup Feb. 13 versus Indiana State, scoring seven points and grabbing three rebounds ... posted 15 points on 6-of-10 shooting Feb. 16 at Drake ... missed Feb. 27 game at Bradley and is out remainder of the season due to thumb injury.

2017-18: Sat out season due to NCAA transfer regulations ... retained two seasons of eligibility.

Providence: Appeared in 58 games in his two years with the Friars, making 19 starts ... scored 232 points over his two seasons, including 56 3-pointers, and also grabbed 100 rebounds ... scored in double figures seven times, including a career-best 17 points on five 3-pointers as a freshman against Brown.

Prep: Standout at Marquette Catholic H.S. ... helped lead the Blazers to the 1A state championship in 2014 – where he scored 34 points, including a title-game record seven 3-pointers ... also helped Marquette Catholic to a repeat appearance in the state title game in 2015 ... averaged 25 points, 10 rebounds and four assists per game as a senior ... named an Indiana All-Star following his senior year, as well as a

Indiana Junior All-Star after junior campaign ... was nominated for the 2015 McDonald's All-American team ... ranked the fourth-best prospect in Indiana in his class by ESPN. com ... played AAU for Mean Streets.

Personal: Son of Bill and Margaret Fazekas ... major is business management.

2018-19 SEASON HIGHS										
Points	22, at George Washington (12/8/18)									
Rebounds	9, at UNLV (11/28/18)									
Assists	3, twice (M.R. 12/29/18)									
Steals	1, five times (M.R. 2/23/19)									
Blocks	1, three times (M.R. 2/20/19)									
FG Made	7, twice (M.R. 12/29/18)									
3PT Made	6, twice (M.R. 1/5/19)									
FT Made	8, Ball St. (12/17/18)									





Contact: AARON LEAVITT Aaron.Leavitt@valpo.edu

Office: 219.464.6953 Cell: 219.476.6680 www.valpoathletics.com

Valpo Sports Media Relations Athletics-Recreation Center 1009 Union Street Valparaiso IN 46383

Exhibition Game Thursday, Nov. 1, 2018 Ulndy 60, Valpo 57

Official Basketball Box Score -- Game Totals -- Final Statistics UIndy vs Valparaiso 11/01/18 7:00 pm at Valparaiso, Ind. (ARC)

UIndy 60

		Total	3-Ptr		Re	bouni	ds							
All	Player	FG-FGA	FG-FGA	FT-FTA	Off	Def	Tot	PF	TP	A	TO	Blk	Stl	Min
10	Jesse Kempson 6	6-11	0-4	2-6	1	- 8	9	1	14	6	- 4	1	1	34
31	Trevor Lakes 6	5-9	5-9	2-2	- 0	7	7	1	17	- 1	1	1	1	32
11	Jimmy King g	3-9	1-3	5-8	3	3	6	3	12	5	2	0	0	32
14	CJ Hardaway g	1-4	0.0	2-4	1	2	3	3	- 4	0	2	0	0	24
5	Tye Wilburn g	1-6	0-2	0-1	-0	1	1	2	2	- 1	1	0	1	17
21	Miles Wayer	0-2	0-2	0-0	- 0	2	2	0	0	0	0	0	0	6
22	Jordache Mavunga	3-6	2-4	2-2	1	5	6	1	10	- 1	1	0	0	28
24	Radwan Bakkali	0-4	0.0	1-2	3	1	4	1	- 1	0	1	0	0	9
3	Marcus Latham	0-4	0.0	0-0	- 0	5	5	3	- 0	0	1	0	2	18
	Team				1	1	2				1			
_	Totals	19-55	8-24	14-25	10	35	45	15	60	14	14	2	5	200
	FG % 1st Half: 9-28 32.1% 2	nd half: 10-	27 37.09	6 Ga	me: 1	9-55	34	.5%						Deadhall
		nd half: 4-				8-24		3%						Rebounds
	FT % 1st Half: 5-7 71.4% 2	nd half: 9-	18 50.09	6 Ga	me: 1	4-25	56	.0%						7

Val	paraiso 57													
		Total	3-Ptr		Ro	boun	ds							
NN	Player	FG-FGA	FG-FGA	FT-FTA	Off	Def	Tot	PF	TP	A	то	Blk	Stl	Mir
23	McMillan, Mileek f	3-7	0-0	0-0	- 0	5	5	5	6	0	2	1	0	2
0	Javon Freeman g	1-4	0-2	0-0	- 0	6	6	2	2	3	2	0	2	21
2	Deion Lavender g	2-5	1-1	0.0	- 0	1	1	1	5	- 1	1	0	0	11
35	Fazekas, Ryan g	1-11	0-5	0-0	1	1	2	1	2	0	1	0	0	2
4	Bakari Evelyn g	3-10	0-5	2-3	- 0	3	3	- 4	8	3	0	0	2	- 3
21	Smits, Dernik	5-12	0-0	3-4	- 4	5	9	1	13	0	1	0	0	15
3	Daniel Sackey	4-5	0-1	1-1	- 0	1	1	0	9	- 1	1	0	1	20
33	Kiser, John	1-4	1-3	0-0	2	1	3	0	3	0	0	0	1	1
5	Markus Golder	2-5	1-2	4-4	- 0	6	6	5	9	0	1	0	0	2

FG % 1st Half: 11-30 36.7% 2nd half: 11-33 33.3% Game: 22-63 34.9% 3FG % 1st Half: 5-10 30.0% 2nd half: 0-9 0.0% Game: 3-19 15.8% FT % 1st Half: 5-7 71.4% 2nd half: 5-5 100.0% Game: 10-12 83.3%

Score by periods	İst	2nd	Total		In	Off	2:
UIndy	27	33	60	Points	Paint	T/O	Chu
Valparaiso	30	27	57	UINDY VALPO	28	16	- 9
Loo DC LUNDV 2nd 03-24 VALBO 2nd 00					s	maint 7	

Game #3 Friday, Nov. 16, 2018 Valpo 64, Monmouth 53

Official Basketball Box Score -- Game Totals -- Final Statistics Valparaiso vs Monmouth 11/16/18 6:30 pm at Conway, S.C. (HTC Arena)

Valparai	so 64 • 2-1		

	•		Total	3-Ptr		Re	bouni	İs							
44	Player		FG-FGA	FG-FGA	FT-FTA	Off	Def	Tot	PF	TP	A	то	Blk	Stl	Min
21	Derrik Smits	c	3-5	0.0	1-2	2	5	7	3	7	1	5	1	1	28
00	Javon Freeman	5	4-6	1-3	3-6	2	2	4	- 1	12	3	1	0	2	29
02	Deion Lavender		7-8	0-1	1-2	- 1	7	8	3	15	5	- 4	0	- 1	30
04	Bakari Evelyn		2-8	1-5	0-1	0	1	1	- 1	5	3	1	0	2	33
35	Ryan Fazekas		5-12	3-8	0-0	- 1	3	4	- 1	13	0	1	0	0	30
01	Micah Bradford		0.0	0.0	0-0	0	0	0	0	0	0	1	0	0	3
03	Daniel Sackey		0-1	0.0	0-0	0	0	0	0	0	0	1	0	0	7
05	Markus Golder		2-8	2-5	2-2	- 1	1	2	2	8	1	2	0	0	21
12	Langston Stalling		0.0	0.0	0-0	0	0	0	0	0	0	0	0	0	- 1
23	Mileek McMillan		0.0	0.0	0-0	0	1	- 1	4	0	0	2	0	0	3
33	John Kiser		2-2	0.0	0-0	0	3	3	0	4	1	0	0	0	15
	Team					- 1	2	3							
	Totals		25-50	7-22	7-13	- 8	25	33	15	64	14	18	1	6	200
	FG % 1st Half: 11-26	42.3% 2	nd half: 1-	1-24 58.	3% Ga	ıme:	25-50		50:0%						Deadhall
	3FG % 1st Half: 3-14					ime:	7-22		31.8%						Rebound
	FT% for Holf: 4.8	50.0% 2	nd balf	1.5 60	0% G:	mer	7.13		358 22						0

amouth 53 • 0-5

			Total	3-Ptr		Re	bouni	İs							
**	Player		FG-FGA	FG-FGA	FT-FTA	Off	Def	Tot	PF	TP	A	TO	Blk	Stl	Min
04	Mustapha Traore	- 1	7-7	0.0	0-0	2	1	3	3	14	1	2	0	1	21
00	Ray Salnave	8	2-7	1-3	2-2	- 1	1	2	0	7	0	2	0	1	19
03	Deion Hammond		2-8	1-5	3-5	0	2	2	3	8	1	2	0	0	28
05	Nick Rutherford	5	2-8	0-1	0-0	0	3	3	- 1	4	1	1	0	1	29
24	Louie Pillari		2-5	1-4	0-0	0	3	3	2	5	0	1	0	0	19
02	Melik Martin		1-1	0.0	0-0	- 1	0	1	- 1	2	0	0	0	0	14
10	Trevon Gross Jr.		1-3	0-2	0-0	0	0	0	- 1	2	0	0	0	0	4
11	George Papas		2-6	1-3	0-0	- 0	0	0	0	5	3	0	1	2	15
13	Marcus McClary		0-0	0.0	0-0	0	2	2	2	- 0	0	0	0	1	13
14	Dave Calloway Jr.		0.0	0.0	0-0	0	0	0	0	0	0	0	0	0	2
15	Michael James Jr.		0-1	0.0	0-0	0	0	0	0	- 0	0	0	0	0	2
21	Nikkei Rutty		0-1	0.0	2-2	2	1	3	0	2	0	1	0	0	15
25	Samuel Chaput		0.2	0.0	0-0	0	- 1	- 1	0	- 0	0	1	0	0	10
32	Diago Quinn		2-4	0.0	0-0	- 1	6	7	2	4	0	1	0	1	9
	Team					- 0	3	3				- 1			
	Totals		21-53	4-18	7-9	7	23	30	15	53	6	12	1	7	200
	FG % 1st Half: 10-28 3FG % 1st Half: 1-12	8.3% 2	nd half:	1-25 44. 3-6 50.	0% Ga	ime:	21-53 4-18		9.6%						Deadha Reboun
	FT % 1st Half: 2-2	100.0% 2	nd half:	5-7 71.	4% Ga	imc:	7-9		7.8%						1

Score by periods	1st	2nd	Total	
Valparaiso	29	35	64	
Monmouth	23	30	53	

Game #1 **Tuesday, Nov. 6, 2018** Valpo 121, Concordia 65

Concordia Chicago vs Valparaiso 11/06/187:00 pm at Valparaiso, Ind. (ARC)

Concordia Chicago 65

пπ	Player		FG-FGA	FG-FGA	FT-FTA	Off	Def	Tot	PF	TP	A	TO	Blk	Stl	Min
23	Israel Dosie	f	2-7	0.4	0.0	- 0	3	3	- 1	4	4	5	- 0	0	17
34	Landen Gladney	£	4-7	1-2	3-4	4	2	6	2	12	0	- 1	0	2	27
03	Justin Schwarz	g	2-7	0.2	2-2	- 0	1	- 1	0	6	2	- 1	0	- 1	19
10	Mitchell Pelissier	g	4-12	2-4	2-2	- 1	2	3	1	12	3	3	0	- 1	26
13	Jalen Meeks	g	6-12	2-2	3-5	- 0	4	- 4	3	17	0	2	0	- 1	21
01	Sawyer Concklin		3-7	3-6	0.0	- 1	0	- 1	4	9	- 1	- 1	0	0	13
11	Cade Mousel		0-5	0.5	0.0	- 0	0	- 0	- 1	0	- 1	0	0	- 1	9
12	Neil O'Donnell		1-1	0.0	0.0	- 1	1	2	3	2	3	- 1	0	0	17
15	Kenta Jones		0-0	0.0	0.0	- 1	0	- 1	0	0	0	- 1	0	- 0	4
24	Jamal Turner		0-2	0-0	1-2	- 0	0	0	2	1	0	0	0	0	4
33	Hassan Basbous		0-6	0.2	0.0	- 1	3	- 4	4	0	- 1	- 1	0	- 1	17
35	Raymond Falk		0-0	0.0	0.0	- 1	1	2	3	0	0	0	0	0	7
42	Jonathan Turner III		0-6	0.3	0.0	- 1	0	- 1	- 1	0	0	- 1	0	- 0	7
43	Izak Ruddell		1-1	0.0	0.0	- 0	1	- 1	2	2	0	0	0	0	8
44	Louis Fernando		0-0	0-0	0-0	- 0	- 1	1	0	0	0	- 1	0	- 0	4
	Team					- 0	3	3							
	Totals		23-73	8-30	11-15	11	22	33	27	65	15	18	0	7	200
3	FG % 1st Half: 11-38 28.9% FG % 1st Half: 4-16 25.0% FT % 1st Half: 5-6 83.3%	2:	nd half: 12- nd half: 4- nd half: 6-	14 28.65	i Ga	me:	3-73 3-30 1-15	26	.5% .7% .3%						Dendbal Rebound 2

Valparaiso 121 • 1-0

			Total	3-Ptr		Re	boun	ds							
пπ	Player		FG-FGA	FG-FGA	FT-FTA	Off	Def	Tot	$_{\mathrm{PF}}$	TP	A	TO	Blk	Stl	Min
23	Mileek McMillan	f	1-3	0.0	1-4	0	3	3	4	3	2	- 1	2	0	17
00	Javon Freeman	g	7-8	2-2	6-8	- 1	3	4	1	22	4	- 1	1	3	25
((2	Deion Lavender	g	4-6	0-1	1-1	- 0	3	3	0	9	5	- 1	0	2	26
04	Bakari Evelyn	g	4-9	0-4	4-4	- 0	5	5	1	12	5	0	0	- 1	24
35	Ryan Fazekas	g	6-8	3-4	3-5	- 1	6	7	2	18	- 0	2	0	- 1	22
03	Daniel Sackey		4-7	0-1	5-6	- 0	4	- 4	2	13	3	2	0	- 1	20
(6	Markus Golder		6-9	2-3	2-4	- 1	- 4	5	1	16	- 1	2	0	- 1	19
12	Langston Stalling		0-3	0-2	4-4	- 1	2	3	1	4	- 1	0	- 1	0	11
21	Derrik Smits		8-9	0-0	2-2	- 1	- 6	7	2	18	0	- 1	2	0	19
33	John Kiser		3-4	0-1	0.0	2	5	7	0	6	2	0	0	- 1	17
	Team					- 0	- 0	- 0							
	Totals		43-66	7-18	28-38	7	41	48	14	121	23	10	6	10	200
			nd half: 20-				3-66		2%						Deadball
	3FG % 1st Half: 4-8 50	U0% 2s	nd half: 3-	0 30.05	6 Gar	mc:	7-18	38.	9%					3	lcbounds
	ET 90 to \$556 13 17 76	DN: 74	A March 15	21 21 45	Co.	7	0.10	71	79.0						4

	In	Off
recordia Chicaro 31 34 65 Points	Paint	T/O
/alperaiso 63 58 121 CUC	22	16

Game #4 Sunday, Nov. 18, 2018 Wake Forest 69, Valpo 63

Official Basketball Box Score — Game Totals — Final Statistics Wake Forest vs Valparaiso 11/18/18 10:30 am at Conway, S.C. (HTC Arena)

Wake Forest 69 • 3-1

au	Player		FG-FGA	FG-FGA	FT-FTA	Off	Def	Tot	PF	TP	A	TO	Blk	Stl	Mir
10	Jaylen Hoard	f	5-11	0.0	4-6	3	6	9	2	14	2	- 1	- 0	1	29
30	Olivier Sarr	c	0-4	0-2	0.0	2	2	- 4	3	0	2	1	0	0	15
00	Brandon Childress	g	3-5	3-5	3-3	- 0	1	1	2	12	5	4	0	1	34
02	Sharone Wright, Jr.	g	4-7	1-3	3-5	- 1	2	3	1	12	2	0	0	0	26
23	Chaundee Brown	g	1-5	0-1	4-4	- 4	3	7	0	6	- 1	3	0	0	15
01	Isaiah Mucius		5-9	3-3	0.0	- 0	1	1	1	13	0	1	0	0	25
14	Torry Johnson		2-6	0-1	0.0	- 0	1	1	1	4	1	0	0	1	15
20	Michael Wynn		0-0	0.0	0.0	- 0	0	0	0	0	0	0	0	0	1
5	Jamie Lewis		1-2	0-1	1-2	- 0	1	1	0	3	- 0	- 1	0	- 0	- 8
34	Sunday Okeke		0-0	0.0	1-2	- 0	0	0	3	1	0	1	0	0	- 4
35	Ikenna Smart		2-3	0.0	0.0	- 0	5	5	3	- 4	0	1	0	0	17
	Team					3	2	5				2			
	Totals		23-52	7-16	16-22	13	24	37	16	69	13	15	0	3	201
	FG % 1st Half: 11-29						23-52		4.2%						Deadbo
	3FG % 1st Half: 2-9						7-16		3.8%						Reboun
	FT % 1st Half: 9-12	75.0%	2nd half: 7	-10 70:	.0% Gs	enc	16-22	- 1	2.7%						-

Valparaiso 63 • 2-2

au	Player		FG-FGA	FG-FGA	FT-FTA	Off	Def	Tot	PF	TP	A	TO	Blk	Stl	Min
21	Derrik Smits	c	9-16	0.0	5-6	2	5	7	3	23	1	2	- 0	1	29
00	Javon Freeman	g	4-7	1-2	2-2	1	1	2	2	11	1	1	0	- 0	27
02	Deion Lavender		2-4	0-1	2-2	- 1	- 4	5	2	6	6	3	0	2	38
04	Bakari Evelyn	g	1-9	1-7	0-0	- 0	2	2	2	3	4	2	0	- 0	37
35	Ryan Fazekas	g	2-7	1-5	2-3	2	3	5	2	7	- 1	- 0	0	1	28
03	Daniel Sackey		1-2	0-1	0-2	0	0	0	1	2	0	0	0	1	10
(6	Markus Golder		2-3	1-1	0.0	- 0	3	3	3	5	0	2	0	1	16
23	Mileek McMillan		2-5	0-2	2-2	0	0	0	3	6	0	0	0	- 0	9
33	John Kiser		0-1	0.0	0.0	2	0	2	1	- 0	- 0	- 1	0	- 0	6
	Team					1	2	3							
_	Totals		23-54	4-19	13-17	9	20	29	19	63	13	11	0	6	200
	FG % 1st Half: 10-26	38.5%	and half: 13	5-28 46.	4% G:	enc	23-54		2.6%						Deadball
	3FG % 1st Half: 4-13						4-19		1.1%					F	lebounds
	FT% 1st Half 6.9	66.7%	And half "	7.8 87	9% G	anner.	13,17		V6 5%						2

Score by periods	1st	2nd	Total
Wake Forest	33	36	69
Valparaiso	30	33	63

| In Oif 2nd First | Points | Paint T/O Chance | Becak | Becak WF | 24 | 8 | 16 | 8 | 25 | VALPO | 32 | 14 | 5 | 12 | 13 Score tied - 3 times. Lead charged - 5 times.

Game #2 Thursday, Nov. 15, 2018 Western Kentucky 83, Valpo 71

Official Basketball Box Score -- Game Totals -- Final Statistics Valparaiso vs Western Ky. 11/15/18 5:00 pm at Conway, S.C. (HTC Arena)

V:	alparaiso 71 • 1-1														
			Total	3-Ptr		Re	boun	ds							
MW	Player		FG-FGA	FG-FGA	FT-FTA	Off	Def	Tot	PF	TP	A	ТО	Blk	Stl	Min
21	Derrik Smits	с	2-5	0-0	0-0	- 1	1	2	5	- 4	0	0	- 0	- 0	8
00	Javon Freeman	8	4-9	2-6	0-0	- 0	1	- 1	- 4	10	2	2	0	2	23
02	Deion Lavender	g	1-3	1-1	5-6	- 0	2	2	1	8	7	4	0	- 1	31
64	Bakari Evelyn	8	4-15	3-8	0-0	2	2	- 4	3	11	4	3	0	- 0	29
35	Ryan Fazekas	8	5-14	2-10	2-3	- 0	4	- 4	3	14	1	- 0	0	- 1	29
03	Daniel Sackey		0-2	0-2	0-0	- 0	0	0	0	0	0	1	0	- 0	8
05	Markus Golder		5-7	0-2	5-6	- 5	3	8	1	15	1	0	0	- 1	31
23	Mileek McMillan		2-5	1-2	2-2	2	1	3	- 4	7	0	0	0	- 0	26
33	John Kiser		1-1	0-0	0-1	- 1	1	2	3	2	- 0	1	0	- 0	15
	Team					2	3	5				1			
	Totals		24-61	9-31	14-18	13	18	31	24	71	15	12	0	5	200
	FG % 1st Half: 14-31 45. 3FG % 1st Half: 5-17 29.			1-30 33. -14 28.		ime:	24-61 9-31		99.3%						Deadbal Rebound

			Total	3-Ptr		Re	boun	ds							
MA	Player		FG-FGA	FG-FGA	FT-FTA	Off	Def	Tot	PF	TP	A	ТО	Blk	Stl	Min
02	Jared Savage	f	6-11	5-9	8-10	2	- 1	3	2	25	2	- 0	- 0	1	37
13	Desean Murray	f	3-8	0-0	5-5	- 4	1	5	1	11	3	2	0	- 1	26
23	Charles Bassey	c	2-4	0-0	4-8	2	4	6	3	8	1	4	3	- 0	26
64	Josh Anderson	g	4-8	1-1	0-2	2	5	7	2	9	3	3	- 1	3	31
11	Taveion Hollingswort	g	9-16	3-5	2-5	2	7	9	2	23	2	1	0	3	37
00	Tolu Smith		2-3	0-0	0-0	- 0	2	2	- 4	- 4	0	2	0	- 0	12
05	Matt Horton		0.0	0-0	0.0	- 0	0	0	- 0	0	- 0	- 0	0	- 0	2
14	Marek Nelson		1-1	0-0	0-1	- 1	3	4	3	2	1	0	0	- 0	14
20	Dalano Banton		0.0	0-0	1-2	- 0	1	- 1	2	1	0	1	0	- 0	10
21	Jake Ohmer		0-2	0-2	0-0	- 0	0	0	- 0	0	1	0	0	- 0	7
	Team					1	3	4				1			
	Totals		27-53	9-17	20-33	14	27	41	19	83	13	14	4	8	202
	FG % 1st Half: 15-27 55.69	% 2	ind half: 12	2-26 46.	2% G:	ıme:	27-53		50.9%						Deadball
	3PG % 1st Half: 6-10 60.09						9-17		52.9%						Rebounds
	FT % 1st Half: 13-20 65.05	% 2	ind half: 7	-13 53.	8% G:	imc:	20-33		50.6%						

Score by periods	1st	2nd	Total
Valparaiso	39	32	71
Western Kv.	49	34	83

Game #5 Wednesday, Nov. 21, 2018 Valpo 75, SIUE 70 (ot)

Official Basketball Box Score — Game Totals — Final Statistics SIUE vs Valparaiso 11/21/18 7:02 p.m. at Valparaiso, Ind. (ARC)

			Total	3-Ptr		Re	boun	ds							
AN	Player		FG-FGA	FG-FGA	FT-FTA	Off	Def	Tot	PF	TP	A	ТО	Blk	Stl	Min
30	Anselm Uzuegbunem	f	2-4	0-1	2-4	- 4	2	6	- 4	6	2	0	0	0	23
32	Brandon Jackson	f	3-5	0-0	3-4	3	4	7	5	9	0	4	0	0	31
05	Tyrese Williford	g	10-17	1-4	3-5	3	- 1	4	2	24	4	7	0	- 1	40-
15	David McFarland	g	1-5	0-2	0-0	- 0	4	4	- 4	2	0	0	0	0	19
24	Cameron Williams	g	10-18	2-8	0-2	- 0	2	2	2	22	0	2	0	4	39
00	Treavon Martin		0-1	0-0	0-0	- 0	3	3	5	0	1	1	- 1	- 1	15
- 01	D.J. Jackson		0-1	0-0	0.0	- 0	- 1	- 1	- 0	0	0	0	0	0	- 4
03	Daniel Kinchen		1-4	1-3	0-0	- 0	- 1	- 1	- 0	3	1	1	0	0	19
10	Bill Awet		1-1	0-0	0-0	- 0	0	0	1	2	0	0	0	0	1
13	Christian Ellis		1-3	0-0	0-0	- 0	7	7	2	2	1	0	0	0	17
23	Elochukwu Eze		0-0	0-0	0-0	- 0	0	0	1	0	0	0	0	0	3
25	Jaylen McCoy		0-4	0-3	0-0	- 1	- 1	2	1	0	1	0	0	- 1	13
	Team					2	0	2							
	Totals		29-63	4-21	8-15	13	26	39	27	70	10	15	1	7	224
	FG % 1st Half: 14-28 50.0%				.3% OT:	1-0		16.7		Game:	29-6		46.05		Deadball
	3FG % 1st Half: 1-9 11.1%				10% OT:	0-2		0.09		Game:	4-2		19.05		Rebounds
	FT % 1st Half: 4-6 66.7%	2	ind half: 4	1-9 4	.4% OT:	0-0	1	0.09	16	Game:	8-1	5	53.35	6	4

Valparaiso 75 • 3-2

AN	Player		FG-FGA	FG-FGA	FT-FTA	Off	Def	Tot	PF	TP	A	TO	Blk	Stl	Min
21	Derrik Smits	c	5-8	0-0	0-3	3	5	8	3	10	1	0	- 1	0	33
00	Javon Freeman	g	4-11	0-3	3-6	3	3	6	2	11	4	4	0	2	37
02	Deion Lavender	g	3-7	2-4	2-4	1	8	9	1	10	2	2	0	0	41
64	Bakari Evelyn	g	5-8	1-3	5-6	0	0	- 0	3	16	3	1	0	-1	33
35	Ryan Fazekas	g	2-5	2-3	4-4	1	4	5	5	10	1	1	0	0	21
03	Daniel Sackey		1-5	1-2	0-0	0	- 1	- 1	0	3	0	0	0	0	8
05	Markus Golder		3-6	0-1	2-2	3	2	5	1	8	3	3	- 1	2	33
23	Mileek McMillan		1-2	0-1	4-6	- 0	0	- 0	1	6	0	1	0	0	11
33	John Kiser		0-1	0-0	1-2	0	0	- 0	1	1	0	1	1	0	8
	Team					1	- 1	2							
	Totals		24-53	6-17	21-33	12	24	36	17	75	14	13	3	5	225
	FG % 1st Half: 10-22	45.5% 2	ind half: 12	2-25 48:	0% OT:	2-6		33.35	6	Game:	24-	53	45.3%		Ocadball
	3FG % 1st Half: 3-8			1-9 33.		0-0		0.05		Game:	6-1		35.3%		cbounds
	FT % 1st Half: 8-14	57.1% 2	ind half: 10	l-15 66.	7% OT:	3-4		75.09	6	Game:	21-	33	63.6%		3

Score by periods	1st	2nd	OT	Total
SIUE	33	35	2	70
Valnaraiso	31	37	7	75





Men's Basketball Game Notes

Contact: AARON LEAVITT Aaron.Leavitt@valpo.edu

Office: 219.464.6953 Cell: 219.476.6680 www.valpoathletics.com Valpo Sports Media Relations Athletics-Recreation Center 1009 Union Street Valparaiso IN 46383

Game #6 **Saturday, Nov. 24, 2018** West Virginia 88, Valpo 76

Valparaiso vs West Virginia 11/24/18 2:00 p.m. at WVU Coliseum, Morgantown, W.Va. Valparaiso 76 • 3-3

			Total	3-Ptr		Re	boun	ds							
w	Player		FG-FGA	FG-FGA	FT-FTA	Off	Def	Tot	PF	TP	A	то	Blk	Stl	Min
35	Ryan Fazekas	ſ	5-6	3-4	2-3	- 0	- 0	0	3	15	2	- 0	- 0	0	29
21	Derrik Smits	c	9-12	0.0	2-3	- 1	6	7	2	20	0	6	5	0	34
00	Javon Freeman		3.9	1-3	2-3	2	0	2	4	9	1	2	0	2	24
02	Deion Lavender		2-5	1-2	0-0	- 0	6	6	2	5	10	0	0	1	33
04	Bakari Evelyn		4-11	2-6	0.0	- 1	3	4	2	10	- 4	2	1	0	32
03	Daniel Sackey		1-2	0-0	0-0	- 0	0	0	0	2	2	0	0	0	12
05	Markus Golder		5-8	2-4	1-1	1	4	5	3	13	0	3	0	0	26
23	Mileek McMillan		1-3	0-1	0-0	- 1	2	3	3	2	0	1	0	0	6
33	John Kiser		0.0	0.0	0.0	- 0	0	0	- 1	- 0	- 0	- 0	0	0	4
	Team					- 0	1	1							
_	Totals		30-56	9-20	7-10	6	22	28	20	76	19	14	6	3	200
				5-27 59.			30-56		53.6%						Deadhal
	3FG % 1st Half: 3-9 3	3.3% 2	nd half: 6	-11 54.	5% Ga	imc:	9-20		45.0%						Rebound

		Total	3-Ptr		Re	bouni	ls							
rer.	Player	FG-FGA	FG-FGA	FT-FTA	Off	Def	Tot	PF	TP	A	TO	Blk	Stl	Min
5	West, Lamont	 4-7	1-3	2-3	3	3	6	- 1	11	3	2	- 0	- 0	28
3	Ahmad, Esa	 12-15	1-1	5-6	- 4	0	4	2	30	2	1	0	2	29
0	Konate, Sagaba	 9-15	5-8	3-3	2	- 8	10	2	26	2	0	0	1	23
2	Knapper, Brandon	1-4	0.0	0-0	- 0	3	3	0	2	7	2	0	- 0	27
4	Harler, Chase	1-3	0-1	1-1	0	0	0	3	3	0	0	0	1	20
6	McCabe, Jordan	0.5	0-2	1-2	0	0	0	1	- 1	2	0	0	- 0	18
0	Haley, Jermaine	2-4	0.0	0-0	2	4	6	- 1	- 4	1	0	0	2	17
1	Matthews Jr., Emmitt	1-5	0-2	3-4	2	3	5	- 1	5	0	1	1	- 0	21
2	Gordon, Andrew	2-4	0.0	2-3	0	0	0	0	6	0	1	0	- 0	8
11	Routt, Logan	0-3	0.0	0-0	0	0	0	0	0	0	0	1	- 0	9
	Team				1	0	1							
	Totals	32-65	7-17	17-22	14	21	35	11	88	17	7	2	6	200

Score by periods	1st	2nd	Total
Valparaiso	36	40	76
West Virginia	39	49	88

	In	Off	2nd	Fast	
Points	Paint	T/O	Chance	Break	Bench
VALPO	34	8	5	0	17
WVU	36	11	15	6	16

Game #7 Wednesday, Nov. 28, 2018 Valpo 72, UNLV 64

Official Basketball Box Score — Game Totals — Final Statistics Valparaiso vs UNLV 11/28/187:30 p.m. at Las Vegas, Nev. (Thomas & Mack Center)

Valparaiso 72 • 4-3

			Total	3-Ptr		Re	boun	ds							
au	Player		FG-FGA	FG-FGA	FT-FTA	Off	Def	Tot	PF	TP	A	TO	Blk	Stl	Min
21	Derrik Smits		8-16	0.0	4-6	3	9	12	- 4	20	2	3	1	1	31
00	Javon Freeman		4-8	1-2	0.0	- 0	2	2	0	9	3	1	0	3	32
02	Deion Lavender		4-6	1-3	0.0	- 0	- 4	- 4	1	9	3	4	1	- 4	35
04	Bakari Evelyn		2-13	2-7	7-8	- 1	0	1	3	13	5	5	0	- 4	32
35	Ryan Fazekas		2-10	1-3	0.0	6	3	9	1	5	- 1	3	0	- 0	26
03	Daniel Sackey		0-3	0-1	4-4	- 0	3	3	1	- 4	- 0	0	0	0	11
(6	Markus Golder		5-11	0-2	0.0	2	1	3	1	10	2	0	2	- 1	24
14	Jaume Sorolla		1-3	0.0	0.0	3	0	3	2	2	0	- 1	0	0	9
	Team					2	2	- 4							
	Totals		26-70	5-18	15-18	17	24	41	13	72	16	17	- 4	13	200
	FG % 1st Half: 14-37 3FG % 1st Half: 1-6	37.8% 16.7%					26-70 5-18		37.1% 27.8%						Deadha Reboune
	FT % 1st Half: 2-2	100.0%	2nd half: 1	3-16 81	.3% G:	imc	15-18	1	83.3%						1

			1000	3-14		, ICC	DOGIE	us							
es.	Player		FG-FGA	FG-FGA	FT-FTA	Off	Def	Tot	PF	TP	A	TO	Blk	Stl	Min
10	Shakur Juiston	f	7-15	0-2	0.0	- 4	15	19	3	14	- 1	5	2	1	37
24	Joel Ntambwe	É	1-2	1-1	2-2	1	2	3	2	5	0	1	1	1	12
34	Cheikh Mbacke Diong	É	2-3	0.0	0.0	- 1	2	3	5	4	- 0	3	3	- 0	20
01	Kris Clyburn	g	4-11	0-2	4-4	2	2	- 4	0	12	- 1	0	0	0	27
(6	Noah Robotham	g	4-11	1-6	1-1	- 0	0	- 0	1	10	- 5	- 1	0	2	28
03	Amauri Hardy		3-9	1-3	0.0	- 0	1	1	2	7	- 1	5	0	0	19
13	Bryce Hamilton		2-5	0-2	0.0	- 0	1	1	2	4	- 1	2	0	2	18
14	Tervell Beck		3-4	0.0	0.0	2	1	3	3	6	- 1	4	0	2	21
15	Cheickna Dembele		1-3	0.0	0-2	3	2	5	1	2	- 0	3	1	- 0	11
22	Trey Woodbury		0-1	0-1	0.0	0	1	1	0	0	0	1	0	0	4
30	Jonathan Tchamwa Tch		0-2	0.0	0.0	- 1	0	1	0	0	0	0	0	- 0	3
	Team					2	2	- 4							
	Totals	Т	27-66	3-17	7-9	16	29	45	19	64	10	25	7	8	200
	FG % 1st Half: 15-25 60.0%			2-41 29.			27-66		90.9%						Deadball
	3FG % 1st Half: 1-3 33.3%	2	nd half: 2	-14 14.	3% Ga	enco	3-17		17.6%						Rebounds
	FT % 1st Half: 4-4 100.0%	2	nd half:	5-5 60.	0% Gs	ettoc:	7-9		77.8%						1

Score by periods	1st	2nd	Total
Valparaiso	31	41	72
UNLV	35	29	64

| In Oif 2nd Fast | Points | Points | Points | T/O | Chance | Becak | Becak | CALPO | 42 | 32 | 18 | 16 | UNLV | 38 | 13 | 6 | 19 | 19 |

Game #8 Sunday, Dec. 2, 2018 Valpo 82, UC Riverside 73

Official Basketball Box Score -- Game Totals -- Final Statistics UC Riverside vs Valparaiso 12/02/18 1:00 pm at Valparaiso, Ind. (ARC)

U	C Riverside 73 • 2-7														
			Total	3-Ptr		Re	bounc	ls							
**	Player		FG-FGA	FG-FGA	FT-FTA	Off	Def	Tot	PF	TP	A	то	Blk	Stl	Min
11	Zac Watson	f	2-4	0-1	3-3	1	2	3	2	7	- 0	3	- 0	- 0	22
32	Menno Dijkstra	c	3.9	1-6	2-2	- 0	2	2	2	9	2	1	1	0	20
00	Dragan Elkaz	8	4-5	4-5	0-0	- 0	2	2	2	12	1	0	0	0	35
02	Jordan Gilliam	g	3-11	0-1	0-0	2	3	5	2	6	3	2	1	4	33
15	Dikymbe Martin	8	8-15	3-6	2-2	- 0	3	3	1	21	3	1	0	- 1	35
10	Ajani Kennedy		2-4	1-1	0-0	1	0	1	2	5	0	0	0	1	20
22	Dominick Pickett		2-5	1-3	0.0	5	1	6	1	5	1	0	0	0	20
25	Callum McRae		2-6	0-0	4-6	- 0	1	1	1	8	1	1	0	0	15
	Team					- 0	1	- 1							
Т	Totals		26-59	10-23	11-13	9	15	24	13	73	11	8	2	6	200
	FG % 1st Half: 12-29	41.4% 2	and half: 14	4-30 46.	7% G:	ımc:	26-59		14.1%						Deadball
	3FG % 1st Half: 3-7	42.9% 2	and half: 7	-16 43.	8% G:	imc:	10-23	-	3.5%						Rebound
	FT % 1st Half: 8-9	88.9% 2	and half:	3-4 75.	0% G:	imc:	11-13	- 1	34.6%						2

			Total	3-Ptr		Re	boun.	ds							
**	Player		FG-FGA	FG-FGA	FT-FTA	Off	Def	Tot	PF	TP	A	TO	Blk	Stl	Min
21	Derrik Smits	c	8-13	0-0	2-4	- 4	2	6	2	18	0	3	1	- 0	27
00	Javon Freeman	g	4-6	0-1	0-0	- 0	- 1	- 1	1	8	3	1	0	- 1	31
02	Deion Lavender	g	6-8	0-2	0-0	- 1	6	7	0	12	7	1	0	- 0	31
04	Bakari Evelyn	g	3-6	2-4	2-2	- 0	4	4	1	10	2	3	0	- 0	34
35	Ryan Fazekas	g	5-9	4-6	0-0	1	- 1	2	3	14	0	0	0	- 0	28
03	Daniel Sackey		0-4	0-1	0-1	- 0	4	4	1	0	- 4	1	0	- 1	17
05	Markus Golder		6-8	3-4	1-1	- 1	- 1	2	1	16	1	0	0	- 0	19
14	Jaume Sorolla		1-1	0-0	0-0	- 0	0	0	2	2	0	1	0	- 0	11
33	John Kiser		0.0	0-0	2-2	- 0	- 1	- 1	-0	2	0	0	0	- 0	2
	Team					- 1	- 4	5							
	Totals		33-55	9-18	7-10	- 8	24	32	11	82	17	10	1	2	200
	FG % 1st Half: 18-30 3FG % 1st Half: 6-11 FT % 1st Half: 2-4	54.5% 2	nd half: 3	i-25 60. i-7 42 i-6 83.	9% G:	ime: ime:	33-55 9-18 7-10		50.0% 50.0% 70.0%						Deadbal Rebound 2

Score by periods	1st	2nd	Total
UC Riverside	35	38	73
Valparaiso	44	38	82

Points UCR	In Paint 22	T/O 13	2nd Chance 7	Fast Break 8	Bench 18
VALPO	44	6	12	11	20
		re tied - 0 d changed	times. - 2 times.		

Game #9 **Tuesday, Dec. 4, 2018** High Point 55, Valpo 53

Official Basketball Box Score — Game Totals — Final Statistics High Point vs Valparaiso 12/04/18 7:00 pm at Valparaiso, Ind. (ARC)

High Point 55 • 4-5

			Total	3-Ptr		Re	boun	ds							
W.	Player		FG-FGA	FG-FGA	FT-FTA	Off	Def	Tot	PF	TP	A	то	Blk	Stl	Mir
25	Ricky Madison	í	2-6	0-0	0-0	2	6	- 8	4	4	- 1	- 0	- 0	1	29
34	Jordan Whitehead	- 6	1-4	0-0	0-0	- 0	5	5	2	2	- 1	0	1	0	20
01	Brandonn Kamga	8	7-14	0-3	2-2	- 0	5	5	2	16	3	3	1	2	35
05	Curtis Holland III		1-6	0-2	0-0	- 0	1	1	3	2	1	4	0	1	26
13	Jahaad Proctor		8-14	0-2	3-4	- 0	1	1	1	19	- 0	2	- 0	1	34
03	Jamal Wright		2-5	1-4	0-0	- 0	1	1	1	5	- 1	- 1	0	1	20
22	Rob Peterson III		1-3	1-2	0-0	- 0	2	2	2	3	- 0	0	- 0	- 0	13
33	Sam Berlin		0-1	0-0	0-0	1	3	4	1	0	0	- 1	0	- 0	- 6
35	Caden Sanchez		2-3	0-0	0-0	- 0	3	3	2	4	0	1	1	- 0	17
	Team					5	2	7							
	Totals		24-56	2-13	5-6	- 8	29	37	18	55	7	12	3	6	200
	FG % 1st Half: 11-28	39.3% 2	nd half: 13	5-28 46.	4% Ga	ime:	24-56		42.9%						Deadbal
	3FG % 1st Half: 1-8	12.5% 2	nd half: 1	1-5 20.	0% Ga	ime:	2-13		15.4%						Rebound

	iipiii iiii ii ii ii ii ii ii ii ii ii i														
			Total	3-Ptr		Re	boun	ds							
w	Player		FG-FGA	FG-FGA	FT-FTA	Off	Def	Tot	PF	TP	A	то	Blk	Stl	Min
21	Derrik Smits	c	4-6	0-0	6-9	5	7	12	2	14	- 0	1	2	1	25
00	Javon Freeman		3-10	0-3	3-4	2	5	7	2	9	- 1	1	2	3	39
02	Deion Lavender		2-7	0-3	4-4	- 0	6	6	0	8	4	- 0	0	2	36
04	Bakari Evelyn	5	4-15	1-7	0.0	1	1	2	2	9	3	3	0	0	32
35	Ryan Fazekas		3-7	2-5	0.0	2	2	- 4	2	8	2	1	1	- 0	28
03	Daniel Sackey		0-2	0-1	0.0	- 0	0	0	0	0	0	1	0	0	7
05	Markus Golder		2-7	0-3	1-3	1	1	2	1	5	0	1	0	1	19
14	Jaume Sorolla		0-1	0-0	0-0	- 0	2	2	0	- 0	0	1	2	0	14
	Team					1	- 0	1							
	Totals		18-55	3-22	14-20	12	24	36	9	53	10	9	7	7	200
	FG % 1st Half: 7-24	29.2% 2	nd half: 1	1-31 35.	5% G:	ime:	18-55		2.7%						Deadba
	3FG % 1st Half: 1-8						3-22		3.6%					1	Reboune

ore by periods	1st	2nd	Total	1	In	Off	2nd	Fas
igh Point	23	32	55	Points	Paint	T/O	Chance	Break
/alnaraiso	24	29	53	HPU VALPO	36	6	10	4

Game #10 Saturday, Dec. 8, 2018 Valpo 82, George Washington 79

Official Basketball Box Score — Game Totals — Final Statistics Valparaiso vs George Washington 12/08/18 4-02 p.m. at Charles E. Smith Center, Washington, DC

				Total	3-Ptr		Re	boun	ls .							
au	Player			FG-FGA	FG-FGA	FT-FTA	Off	Def	Tot	PF	TP	A	TO	Blk	Stl	Min
21	Derrik Smits		c	4-7	0.0	3-4	3	6	9	3	11	2	2	2	- 0	28
00	Javon Freeman		g	6-11	2-4	1-2	2	5	7	3	15	3	0	0	- 1	35
02	Deion Lavender		g	1-5	0-1	0.0	- 0	2	2	2	2	10	6	0	2	37
04	Bakari Evelyn		g	10-15	6-9	1-3	- 0	2	2	3	27	- 4	3	0	0	36
35	Ryan Fazekas		g	7-13	6-11	2-2	- 1	7	8	1	22	- 1	0	0	0	36
03	Daniel Sackey			0-0	0.0	0-0	- 0	0	0	0	0	- 0	1	0	0	2
(6	Markus Golder			1-3	0-1	0.0	- 0	0	0	0	2	- 0	0	0	0	14
14	Jaume Sorolla			0-0	0.0	0.0	- 0	0	0	0	0	0	0	0	0	3
23	Mileek McMillan			1-2	1-1	0.0	- 1	0	1	0	3	- 1	0	0	2	9
	Team						- 0	0	0							
	Totals			30-56	15-27	7-11	7	22	29	12	82	21	12	2	5	200
	FG % 1st Half: 16-32	50.0%	2	nd half: 14	1-24 58.	3% Ga		30-56		3.6%						Deadbal
	3FG % 1st Half: 6-13	46.2%			-14 64.			15-27		5.6%						Rebound
	FT % 1st Half: 4-6	66.7%	2	nd half:	5-5 60.	0% Gs	enco	7-11	- 6	3.6%						1,1

George Washington 79 • (2-8)

			Total	3-Ptr		Re	boung	ds							
įκυ	Player		FG-FGA	FG-FGA	FT-FTA	Off	Def	Tot	PF	TP	A	TO	Blk	Stl	Min
32	LANGARICA, Javier	f	3-8	1-5	2-3	- 0	- 4	- 4	4	9	2	2	2	1	31
00	MAZZULLA, Justin	g	6-12	0-1	0-1	3	2	5	2	12	7	1	0	3	37
01	NOLAN JR, Terry	g	5-9	2-6	4-10	- 1	- 4	5	1	16	3	- 1	0	2	39
13	WILLIAMS, DJ	g	5-7	0.0	1-2	- 0	5	5	4	11	- 0	3	0	2	32
14	JACK, Maceo	g	8-11	4-5	3-3	- 0	- 4	- 4	0	23	2	- 1	0	0	35
04	WILLIAMS, Justin		2-2	0.0	0.0	- 0	1	1	0	4	- 1	0	1	1	13
12	BROWN, Shandon		0.0	0.0	0.0	- 0	0	0	0	- 0	- 1	- 1	0	0	4
15	OFFURUM, Mezie		2-4	0-1	0-0	- 0	1	1	2	- 4	- 1	1	0	0	9
	Team					- 0	- 1	- 1							
	Totals		31-53	7-18	10-19	- 4	22	26	13	79	17	10	3	9	200
	3FG % 1st Half: 4-9	44.4% 2	nd half:	5-9 33.	3% Ga	enc	31-53 7-18 10-19		8.5% 8.9% (2.6%						Deadball lebounds 4

core by periods	1st	2nd	Total		
alparaiso	42	40	82	Points VALPO	
icorge Washington	44	35	79	GW	

Monday, Dec. 17, 2018 Ball State 77, Valpo 61

Game #11

Official Basketball Box Score -- Game Totals -- Final Statistics Ball St. vs Valparaiso 12/17/18 7:00 pm at Valparaiso, Ind. (ARC)

Ball St 77 • 7-4

			Total	3-Ptr		Re	boun	ds							
MW	Player		FG-FGA	FG-FGA	FT-FTA	Off	Def	Tot	PF	TP	A	TO	Blk	Stl	Min
14	Kyle Mallers		1-4	0-3	0-0	- 0	- 0	0	5	2	- 0	- 0	- 0	2	26
25	Tahjai Teague		6-14	0-2	7-9	- 6	6	12	3	19	0	4	0	2	30
24	Trey Moses		5-9	0-0	2-6	- 0	5	5	- 4	12	- 4	1	0	1	22
00	K.J. Walton		8-10	0-0	1-2	2	3	5	0	17	2	0	0	1	33
02	Tayler Persons		4-8	2-3	4-4	- 0	5	5	2	14	7	4	0	4	33
03	Josh Thompson		1-5	0-3	0-0	- 1	0	- 1	2	2	3	0	0	- 0	20
05	Ishmael El-Amin		3-5	1-2	1-2	- 0	3	3	- 1	8	1	0	0	- 0	18
15	Zach Gunn		1-2	1-2	0-0	- 0	3	3	5	3	1	1	0	- 0	18
	Team					- 0	1	- 1							
	Totals		29-57	4-15	15-23	9	26	35	22	77	18	10	0	10	200
	FG % 1st Half: 16-31	51.6%	2nd half: 1	-26 50.	0% G:	ime:	29-57		50.9%						Deadball
	3FG % 1st Half: 1-10	10.0%	2nd half:	5 60.	0% G:	ime:	4-15	- 2	26.7%					1	Rebound
	FT % 1st Half: 2-3	66.7%	2nd half: 1:	-20 65.	0% G:	ime:	15-23		55.2%						5

Valnaraiso 61 • 6-5

MA	Player		FG-FGA	FG-FGA	FT-FTA	Off	Def	Tot	PF	TP	A	TO	Blk	Stl	Mir
21	Derrik Smits	c	1-2	0-0	0-0	- 0	1	- 1	-4	2	-0	3	- 0	-0	9
00	Javon Freeman	g	1-6	0-2	5-7	1	3	4	3	7	1	2	0	2	30
02	Deion Lavender	g	3-5	0-0	2-2	- 0	1	- 1	- 0	8	2	3	0	- 0	20
64	Bakari Evelyn	g	2-7	0-3	0-0	- 0	3	3	1	- 4	1	1	0	- 0	23
35	Ryan Fazekas		5-14	1-9	8-9	1	4	5	3	19	1	2	0	- 0	31
03	Daniel Sackey		2-4	0-0	0-1	- 0	1	- 1	0	- 4	3	5	0	0	15
05	Markus Golder		5-7	2-2	2-3	2	2	- 4	3	14	0	1	1	1	29
14	Jaume Sorolla		1-5	0-0	1-1	2	4	6	5	3	1	0	1	1	25
23	Mileek McMillan		0-0	0-0	0-0	- 0	1	- 1	- 1	- 0	0	- 0	0	- 0	- 4
33	John Kiser		0-0	0-0	0-0	- 0	0	0	0	0	0	0	0	0	- 2
	Team					1	- 0	- 1							
Т	Totals		20-50	3-16	18-23	7	20	27	20	61	9	17	2	4	200
	PG % 1st Half: 11-29						20-50		60.0%						Deadle
	3FG % 1st Half: 2-10						3-16		8.8%					1	Reboun
	FT% 1st Half: 1-2	50.0% 2	nd half: 11	-21 81.	0% G:	ime:	18-23		8.3%						2,2





Contact: AARON LEAVITT Aaron.Leavitt@valpo.edu

Office: 219.464.6953 Cell: 219.476.6680 www.valpoathletics.com Valpo Sports Media Relations Athletics-Recreation Center 1009 Union Street Valparaiso IN 46383

Game #12 Wednesday, Dec. 19, 2018 Texas A&M 71, Valpo 49

Official Basketball Box Score — Game Totals — Final Statistics Valparaiso vs Texas A&M 12/19/18 7:31 PM at Reed Arena, College Station, Texas Total 3-Ptr Rebounds
FG-FGA FG-FGA FT-FTA Off Def Tot PF TP A TO Blk Stl Min

ANT	Player			PO-PGA	PO-POA	FI-FIA	OII	Det	1 ot	PF	112	$-\alpha$	10	DIK	Sti	Min	
00	Javon Freeman		٠	4-8	0-3	1-2	2	2	4	- 4	9	0	3	- 0	- 0	25	
02	Deion Lavender			1-7	0-1	2-2	0	4	4	1	4	4	2	0	1	29	
04	Bakari Evelyn		٠	2-9	2-9	4-6	0	1	1	- 4	10	2	- 6	0	0	31	
21	Derrik Smits			4-7	0-0	0.0	1	5	6	1	8	- 1	- 1	1	2	26	
35	Ryan Fazekas			2-5	0-3	0-0	1	0	1	- 4	4	3	0	0	0	25	
03	Daniel Sackey			0-2	0-1	0.0	0	1	1	0	0	- 1	- 1	0	1	14	
05	Markus Golder			2-8	0-3	0-0	- 0	3	3	1	- 4	- 1	2	0	1	24	
12	Langston Stalling			0-0	0-0	0.0	0	1	1	0	0	0	0	0	0	2	
14	Jaume Sorolla			1-2	0-0	0-0	1	2	3	- 4	2	0	1	0	3	10	
23	Mileek McMillan			2-5	1-2	1-2	1	0	1	1	6	0	0	0	0	10	
33	John Kiser			0-0	0-0	2-2	- 0	- 1	1	0	2	0	0	0	- 0	4	
	Team						3	1	4								
	Totals			18-53	3-22	10-14	9	21	30	20	49	12	16	1	8	200	
	FG % 1st Half: 7-24	29.2%	2	nd half: 1:	1-29 37	.9% G	ame:	18-53		34.0%						Deadball	
	3FG % 1st Half: 2-10	20.0%					ame:	3-22		13.6%						Rebounds	
	FT% 1st Half: 2-2	100.0%	2	nd half: 8	-12 66	.7% G	ame:	10-14		71.4%						2	

			Total	3-Ptr		Rel	boun	ds							
ere.	Player		FG-FGA	FG-FGA	FT-FTA	Off	Def	Tot	PF	TP	A	TO	Blk	Stl	Min
01	Flagg,Savion		0-3	0-3	0-0	2	2	- 4	0	0	0	2	0	2	23
02	Starks,TJ		2-8	1-4	1-1	- 0	- 4	- 4	2	6	- 1	3	0	0	17
11	Mitchell,Wendell		3-8	2-5	0-0	0	9	9	3	8	5	2	0	3	33
13	Mahan,Brandon		7-10	4-7	2-3	0	1	1	1	20	2	0	0	2	31
21	Mekowulu,Christian		8-9	1-1	3-7	3	1	- 4	0	20	- 1	1	2	0	25
00	Chandler, Jay Jay		1-4	0-1	3-4	1	- 4	5	4	5	2	- 1	0	1	18
04	French,Mark		0-0	0-0	0-0	0	0	- 0	0	- 0	- 1	0	0	0	2
05	Walker, Zachary		0-1	0-1	0-0	0	0	θ	θ	0	0	0	0	0	1
12	Collins,Chris		0-2	0-2	0-0	- 0	0	0	2	0	0	0	0	0	11
20)	Brown,John		0-0	0-0	0-0	0	0	0	0	0	0	0	0	0	1
24	Walker, John		2-4	1-2	1-3	1	1	2	2	6	0	3	0	0	23
32	Nebo,Josh		3-4	0-0	0-0	2	5	7	1	6	- 1	4	3	0	15
	Team					1	1	2							
	Totals		26-53	9-26	10-18	10	28	38	15	71	13	16	5	8	200
	PG % 1st Half: 12-26	46.2% 2	nd half: 1-	1-27 51.	9% Ga	ime: 3	26-53	4	9.1%						Deadbal
	3FG % 1st Half: 3-10						9-26		4.6%					- 1	Rebound

Score by periods	1st	2nd	Total
Valparaiso	18	31	49
Texas A&M	34	37	71

Game #13 Saturday, Dec. 29, 2018 Valpo 97, Purdue Northwest 61

				Total	3-Ptr			Re	bounc	ls							
nu.	Player			FG-FGA	FG-FG/	FT-F1	fa c)ff	Def	Tot	PF	TP	Α	то	BIk	Stl	Min
12	Durante Lee		£	1-2	0-1	3-4		1	0	- 1	3	5	0	- 0	0	- 0	13
13	Anthony Barnard		£	4-11	0-0	0-2		1	4	5	1	8	2	0	0	- 0	24
23	Lukas Vilkovsky		£	1-2	0-1	0-0		0	- 1	- 1	- 1	2	1	0	0	- 0	16
04	Richard Robertson		g	5-9	3-4	0-0		1	- 1	2	2	13	1	4	0	- 1	19
21	Timothy Gilmore		g	1-5	1-3	2-3		1	3	4	1	5	0	- 1	0	- 0	19
01	Chase Rankin			0-1	0-0	0-0		0	0	0	3	0	0	2	0	- 0	12
02	Gregory Boyle			0-2	0-2	0-0		0	0	- 0	- 0	0	4	3	- 1	- 1	14
03	Chandler Spring			5-8	5-8	0-0		1	- 1	2	3	15	2	1	0	- 0	17
10	Dean Tate			0-8	0-3	0-0		0	0	0	2	0	3	2	0	- 0	19
11	Franklin Nunn			1-4	0-2	1-2		0	0	0	0	3	0	0	0	- 0	7
15	Mike Vukas			0.0	0-0	0-0		0	0	- 0	- 0	0	0	0	0	- 1	3
22	Ronald Karenzi			1-4	0-0	1-3	- 1	1	2	3	2	3	0	0	0	2	19
24	Brennon Palmer			1-2	0-0	0-0		1	3	4	2	2	0	1	0	- 1	11
32	Brennan Schofield			2-5	0-2	1-1		0	- 1	- 1	1	5	0	0	0	- 0	7
	Team							2	- 1	3							
	Totals			22-63	9-26	8-15	5	9	17	26	21	61	13	14	- 1	6	200
	FG % 1st Half: 10-31	32.3%	2	nd half: 12	-32 3	7.5%	Game	-	22-63		34.9%						Deadball
	3FG % 1st Half: 4-12 FT % 1st Half: 5-8	33.3%				5.7% 2.9%	Game		9-26		34.6%					1	Rebound

al	paraiso 97 • 7-6															
				Total	3-Ptr		Ro	boun	ds							
	Player			FG-FGA	FG-FGA	FT-FTA	Off	Def	Tot	PF	TP	A	TO	Blk	Stl	Min
	Markus Golder		f	7-13	1-3	3-4	3	3	- 6	1	18	3	2	0	3	27
	Dernik Smits		c	5-5	0-0	0-0	- 0	- 1	- 1	4	10	1	0	4	- 1	11
	Javon Freeman		g	6-10	1-3	2-2	3	4	7	2	15	4	- 1	0	- 1	27
	Daniel Sackey		g	2-4	0-1	1-2	- 0	4	4	1	5	6	3	0	2	27
	Ryan Fazekas		g	7-12	5-9	0-0	- 1	4	5	0	19	3	0	0	- 0	25
	Deion Lavender		Ĥ	1-1	0-0	5-6	0	3	3	0	7	5	0	0	0	23
	Langston Stalling			0-3	0-0	0-0	- 0	0	0	2	0	0	0	0	- 0	5
	Jaume Sorolla			5-11	0-0	1-4	5	4	9	2	11	2	2	2	- 0	23
	Mileek McMillan			2-4	1-2	4-6	2	4	- 6	0	9	θ	3	0	- 0	13
	John Kiser			1-1	0-0	1-2	- 1	5	6	1	3	1	1	0	2	19
	Team						- 0	3	3							
	Totals		П	36-64	8-18	17-26	15	35	50	13	97	25	12	6	9	200
	FG % 1st Half: 17-33	51.5%	2:	nd half: 15	7-31 61.	3% Ga	umc:	36-64		6.3%						Deadbal
	3FG % 1st Half: 3-8	37.5%					ume:	8-18		4.4%					1	tebound
	FT % 1st Half: 11-17	64.7%	2:	nd half: 6	5-9 66.	7% Ga	umc:	17-26		5.4%						5

Score by periods	1st	2nd	Total
Purdue Northwest	29	32	61
Valruraiso	48	49	97

Game #15 Saturday, Jan. 5, 2019 Valpo 82, Missouri State 66

| In Off 2nd Fast | Points | Points | T/O | Chance | Break | Bench | VALPO | 22 | 17 | 10 | 9 | 14 | TAMU | 30 | 25 | 6 | 10 | 17 |

Valparaiso vs Missouri State 01/05/19 1:05 p.m. at JQH Arena, Springfield, Mo.

			Total	3-Ptr		Re	bouni	ls							
AVF	Player		FG-FGA	FG-FGA	FT-FTA	Off	Def	Tot	PF	TP	A	то	Blk	Stl	Min
35	Ryan Fazekas	- 1	6-14	6-11	0-0	- 0	3	3	3	18	0	1	0	- 0	30
21	Derrik Smits	c	4-6	0.0	2-5	3	4	7	2	10	1	0	0	- 0	18
00	Javon Freeman		3.9	1-2	2-2	1	3	- 4	2	9	2	2	0	2	25
03	Daniel Sackey	8	1-2	1-1	0.0	0	2	2	1	3	3	- 4	0	1	15
05	Markus Golder		4-6	1-2	2-3	0	3	3	4	11	2	2	0	- 0	18
02	Deion Lavender		3-7	0-1	1-2	- 1	9	10	1	- 7	5	0	0	- 0	32
04	Bakari Evelyn		3-5	3-5	4-4	- 0	2	2	0	13	3	2	0	- 0	22
12	Langston Stalling		0-1	0-1	0.0	- 0	0	0	0	0	0	0	0	0	2
14	Jaume Sorolla		4-5	0.0	1-2	1	5	6	4	9	1	1	1	- 0	20
23	Mileek McMillan		0-1	0-1	0.0	- 0	2	2	2	0	0	1	0	- 0	6
33	John Kiser		1-1	0.0	0-0	1	1	2	3	2	2	0	0	- 0	12
	Team					2	0	2							
	Totals		29-57	12-24	12-18	9	34	43	22	82	19	13	1	3	200
	FG % 1st Half: 17-32			2-25 48.			29-57		60.9%						Deadhal
	3FG % 1st Half: 5-12			-12 58.			12-24		60.0%					1	Rebound
	FT % 1st Half: 7-9	77.8% 2	and half:	5-9 55.	.6% Ga	imc:	12-18		6.7%						- 3

				Total	3-Ptr		Ro	bouni	ds							
m	Player			FG-FGA	FG-FGA	FT-FTA	Off	Def	Tot	PF	TP	A	TO	Blk	Stl	Min
23	Kabir Mohammed		í	5-9	0-1	3-3	3	5	8	3	13	0	- 0	2	0	22
30	Tulio Da Silva		£	4-8	0-2	0-2	1	3	- 4	4	8	0	0	0	2	19
00	Josh Webster		8	1-5	0-2	0-0	2	2	- 4	0	2	- 3	0	0	1	31
11	Jarred Dixon		8	7-18	1-6	8-9	3	1	- 4	1	23	2	0	0	2	35
20	Ryan Kreklow		8	1-6	1-6	1-4	- 0	3	3	3	4	- 4	1	0	0	34
01	Keandre Cook			2-6	1-3	1-2	0	1	1	1	6	0	2	0	0	13
15	Jan Wojcik			1-3	1-3	0-0	1	4	5	3	3	1	2	3	- 0	20
21	Ross Owens			0.0	0.0	0.0	0	0	0	0	0	0	0	0	- 0	2
25	Darian Scott			0.0	0.0	0-0	- 0	0	0	0	- 0	0	0	0	0	3
34	Jared Ridder			2-8	2-6	1-2	1	2	3	0	7	0	1	1	0	21
	Team						- 0	- 0	0							
	Totals			23-63	6-29	14-22	11	21	32	15	66	10	6	6	5	200
	FG % 1st Half: 9-29	31.0%	2	nd half: 14	1-34 41	.2% Go	ımc:	23-63		6.5%						Deadhall
	3FG % 1st Half: 2-16	12.5%	2	nd half: 4	-13 30	.8% Ga	imc:	6-29	- 3	0.7%					1	Rebounds
	FT % 1st Half: 4-6	66.7%	2	nd half: 10)-16 62	.5% Ga	imc:	14-22		3.6%						3,1

Score by periods	İst	2nd	Total		In	Off	2nd
Valparaiso	46	36	82	Points VALPO	Paint 32	T/O 10	Chan 14
Missouri State	24	42	66	MSU	32	18	13
Last FG - VALPO 2nd-03-49, M2 Largest lead - VALPO by 25 2nd VALPO led for 37:27. MSU led it	03:49, MSU None.	ied for (t	233.			ne tied - 2 ad changed	

Game #16 Tuesday, Jan. 8, 2019 Valpo 61, Bradley 50

Official Basketball Box Score — Game Totals — Final Sta Bradley vs Valparaiso 01/08/19 7:00 pm at Valparaiso, Ind. (ARC)

Bradley 50 • 8-8

**	Player		FG-FGA	FG-FGA	FT-FTA	Off	Def	Tot	PF	TP	Α	то	Blk	Stl	Min
10	Elijah Childs	f	3-12	0-1	1-2	3	2	5	4	7	1	2	2	2	31
12	Koch Bar	c	0-1	0-0	0-0	- 1	1	2	0	0	0	0	- 1	0	15
02	Luqman Lundy	g	2-4	0-0	0-1	0	0	0	1	4	2	- 1	0	- 1	16
05	Darrell Brown	8	6-18	1-5	1-1	1	2	3	4	14	1	5	0	2	34
23	Dwayne Lautier-Ogunl		1-4	1-2	8-8	0	9	9	1	11	3	- 1	0	3	38
01	Ari Boya		1-2	0-0	0-1	- 1	1	2	1	2	0	- 1	0	0	8
04	Armon Brummett		0-0	0-0	0-0	0	0	0	0	0	0	0	0	0	1
13	Luuk van Bree		4-6	3-5	1-1	0	1	1	3	12	0	- 1	0	0	24
25	Nate Kennell		0-6	0-3	0-0	0	4	- 4	2	0	0	- 1	0	- 1	24
35	Jayden Hodgson		0-2	0-2	0-0	0	0	0	0	0	0	- 1	0	0	9
	Team					3	0	3				- 1			
_	Totals		17-55	5-18	11-14	9	20	29	16	50	- 7	14	3	9	200
	FG % 1st Half: 6-27 22.29		and half: 1	1-28 39.	3% G:	lettic:	17-55	3	0.9%						Deadball
	3FG % 1st Half: 2-9 22.25						5-18		7.8%					- 1	lebounds
	FT % 1st Half: 4-6 66.75		and half:	7-8 87.	5% G:	imc:	11-14	7	8.6%						1,1
Val	paraiso 61 • 10-6														
*	paraiso or - 10-0		Total	3.Pre		P.o	bouna	Ł.							
	Player			FG-FGA	FT-FTA			Tot	PF	TP	Α	то	Blk	Stl	Min
05	Markus Golder	- 6	3-8	1.4	2-3	1	7	8	3	9	1	4	0	0	30
21	Derrik Smits		3-5	0-0	0-1	0	1	1	4	6	1	2	1	1	15
00	Javon Freeman		7-10	1-3	2-2	0	2	2	1	17	0	1	- 1	3	26
03	Daniel Sackey	g	1-3	1.1	0.0	0	3	3	2	3	6	2	0	1	21
35	Ryan Fazekas	g	1-2	1-1	0.0	1	1	2	0	3	0	0	0	0	7
02	Deion Lavender	8	4-8	0-3	0.1	0	5	5	1	8	5	1	0	2	28
04	Bakari Evelyn		2-6	2-5	0.0	0	4	4	1	6	3	2	1	0	27
14	Jaume Sorolla		2-3	1-1	1.2	0	3	3	3	6	2	1	0	0	22
23	Mileek McMillan		1-2	1-2	0.0	2	2	4	2	3	0	0	0	0	10
33	John Kiser		0-2	0-2	0-0	0	0	0	1	0	0	1	0	1	14
	Team		0.2	0-2	0-0	3	3	6		U		4		- 1	
_	Totals		24-49	8-22	5-9	7	31	38	18	61	18	18	3	8	200
	FG % 1st Half: 13-26 50.09		and half: 1	-23 47	8% G:	imc	24-49		19.0%						Deadball
	3FG % 1st Half: 4-11 36.49					ame: lene:	8-22		6.4%						tehornda
	FT% 1st Half: 1-3 33.35					inte:	5-9		5.6%						1
Atter	cials: Jeb Hartness, Ed Crenshaw, Joe nical fouls: Bradley-None. Valparaise dance: 2535	-None													
	e by periods	1st		otal			Points		In Paint	Of T/0		2nd Chance	F: Bn		Rench
Brac	lley	18	32	50			PORTE		22	1/0	-	Chance	DB		nenen

BU 22 12 0 10 14 VALPO 30 11 0 12 23

Game #14 Wednesday, Jan. 2, 2019 Valpo 58, Illinois State 56

Official Basketball Box Score -- Game Totals -- Final Statistics Illinois St. vs Valparaiso 01/02/19 7:00 pm at Valparaiso, Ind. (ARC)

			Total	3-Ptr		Re	boun	ds							
**	Player	- 1	FG-FGA	FG-FGA	FT-FTA	Off	Def	Tot	PF	TP	A	TO	Blk	Stl	Min
10	Phil Fayne	f	7-13	0-0	0-0	- 1	5	6	4	14	1	1	2	-0	30
52	Milik Yarbrough	f	2-7	1-3	1-1	0	7	7	4	6	2	6	1	3	31
02	Zach Copeland	g	8-12	5-8	0-1	0	6	6	3	21	3	4	0	0	26
03	Keyshawn Evans	g	1-5	0-4	2-3	0	0	0	2	4	3	2	1	0	31
22	Matt Chastain	g	2-2	0-0	0-0	1	8	9	2	- 4	1	1	0	- 0	25
05	Matt Hein		0-1	0.0	0-0	0	- 1	1	2	0	1	3	0	1	18
11	Josh Jefferson	1	1-7	1-4	0-0	0	- 1	- 1	1	3	2	0	0	0	21
13	Rev Idowu		1-2	0.0	2-4	3	- 1	4	1	4	0	0	0	1	9
23	William Tinsley		0.0	0-0	0-0	0	- 1	- 1	0	- 0	0	0	0	- 0	5
	Team					0	0	0							
	Totals	٦	22-49	7-19	5-9	5	30	35	19	56	13	17	4	5	200
	FG % 1st Half: 11-28 39.3%	21	nd half: 11	-21 52	4% Ga	ımc:	22-49		14.9%						Deadba
	3FG % 1st Half: 4-12 33.3%					imc:	7-19		6.8%					1	Reboun
	FT % 1st Half: 0-0 0.0%	2r	nd half: 5	-9 55.	6% Ga	imc:	5-9		55.6%						2,1

				Total	3-Ptr		Re	boun	ds							
**	Player			FG-FGA	FG-FGA	FT-FTA	Off	Def	Tot	PF	TP	A	TO	Blk	Stl	Mir
05	Markus Golder		f	3-10	1-3	3-5	3	4	- 7	- 4	10	0	2	1	2	33
21	Derrik Smits		с	4-8	0-1	2-7	3	6	9	0	10	1	1	0	- 0	25
00	Javon Freeman		g	1-6	0-2	3-4	2	4	6	1	5	2	2	0	2	32
03	Daniel Sackey		g	0-3	0-2	0-0	0	- 1	1	- 1	0	1	2	0	- 1	13
35	Ryan Fazekas		g	4-8	4-8	2-2	- 1	- 1	2	3	14	1	2	0	- 0	24
02	Deion Lavender			4-6	0.0	0-0	0	4	4	1	8	3	1	0	- 0	25
04	Bakari Evelyn			3-10	2-5	0-0	0	2	2	2	8	1	2	0	2	26
14	Jaume Sorolla			1-2	0.0	1-2	0	2	2	2	3	0	1	0	- 1	15
23	Mileek McMillan			0.0	0-0	0-0	0	0	- 0	0	0	0	0	0	- 0	3
33	John Kiser			0.0	0.0	0-0	0	0	0	0	0	0	0	0	- 0	4
	Team						- 1	- 0	- 1				- 1			
	Totals			20-53	7-21	11-20	10	24	34	14	58	9	14	- 1	8	200
	FG % 1st Half: 11-26	42.3%	2	nd half: 5	-27 33.	3% G:	ımc:	20-53		97.7%						Deadba
	3FG % 1st Half: 2-7	28.6%					imc:	7-21		3.3%					1	Reboun
				nd holf 5	L16 56			11,20		55.0%						

Score by periods	1st	2nd	Total
Illinois St.	26	30	56
Valparaiso	26	32	58

| In Off 2nd Fast | Points | Paint | T/O | Chance | Break | Bench | ILS | 18 | 12 | 2 | 0 | 7 | VALIPO | 24 | 16 | 11 | 7 | 19 |

Game #17 Saturday, Jan. 12, 2019 Valpo 65, Southern Illinois 61

				Total	3-Ptr		Re	boun	ds							
w	Player			FG-FGA	FG-FGA	FT-FTA	Off	Def	Tot	PF	TP	A	то	Blk	Stl	Min
00	Javon Freeman		٠	4-7	2-3	1-2	1	5	6	1	11	3	1	1	2	35
03	Daniel Sackey			2-3	0-1	0-0	0	- 1	- 1	2	- 4	2	1	0	1	17
05	Markus Golder		٠	5-12	0-2	0-1	2	- 1	3	2	10	3	0	0	2	33
21	Derrik Smits			4-7	0-0	8-9	2	6	8	3	16	1	0	- 1	1	26
33	John Kiser		٠	2-4	1-3	0.0	0	- 1	- 1	0	5	0	0	0	- 0	13
02	Deion Lavender			4-7	0-0	1-1	0	3	3	0	9	4	2	0	1	25
04	Bakari Evelyn			1-7	1-5	0.0	0	- 1	- 1	1	3	0	1	- 1	- 0	28
14	Jaume Sorolla			3-4	0-0	1-2	1	0	- 1	2	7	0	1	1	0	14
23	Mileek McMillan			0-1	0-1	0.0	1	- 1	2	4	0	θ	0	0	- 0	9
	Team						0	2	2				1			
	Totals			25-52	4-15	11-15	- 7	21	28	15	65	13	7	4	- 7	200
	FG % 1st Half: 13-27	48.1%	2	nd half: 12	2-25 48.	0% Ga	mc:	25-52	4	8.1%						Deadball
	3FG % 1st Half: 2-8	25.0%			2.7 28.		mc:	4-15		6.7%					- 1	Rebounds
	FT % 1st Half: 4-5	80.0%	2	nd half: 7	-10 70.	0% Ga	mc:	11-15	7	3.3%						1

So	uthern Illinois 61 • 9-8,	2-2 MVC													
			Total	3-Ptr		Re	boun	ds							
mw	Player		FG-FGA	FG-FGA	FT-FTA	Off	Def	Tot	PF	TP	A	TO	Blk	Stl	Min
33	Pippen,Kavion	c	10-19	1-2	2-3	3	5	8	3	23	2	5	2	1	32
04	McGill,Eric	g	0-3	0-1	0-0	- 1	3	- 4	3	0	1	1	0	2	20
10	Cook,Aaron	g	3-8	2-5	0.0	- 0	3	3	0	8	6	3	0	- 1	33
13	Lloyd,Sean	g	2-5	1-1	0-0	0	2	2	1	5	0	0	0	0	26
22	Fletcher,Armon	g	5-13	2-5	1-2	- 6	4	10	2	13	1	0	1	- 1	37
03	Bartley, Marcus		1-6	1-5	0-0	θ	4	- 4	3	3	3	0	0	2	24
05	Beane,Darius		2-6	0-1	0-2	7	- 1	8	0	- 4	1	1	0	- 0	20
24	Stradnieks,Rudy		2-4	1-2	0-0	- 1	0	- 1	2	5	0	0	1	0	4
40	Bol,Thik		0-1	0-0	0.0	- 1	- 1	2	0	0	0	2	0	0	4
	Team					3	- 0	3				- 1			
	Totals		25-65	8-22	3-7	22	23	45	14	61	14	13	4	7	200
	FG % 1st Half: 11-31	35.5% 2	and half: 14	1-34 41.	2% G:	ime:	25-65	3	8.5%						Deadball
	3FG % 1st Half: 3-9			-13 38.		imc:	8-22		6.4%					1	kebounds
	FT % 1st Half: 0-0	0.0%	and half: 3	-7 42	9% G:	imc:	3-7	- 4	2.9%						1

Valparaiso	32	33	65
Southern Illinois	25	36	61

| In Off 2nd Fast | Points | Paint T/O Chance Break Bench VALIPO 40 18 7 10 19 SIU 34 4 19 4 12



Men's Basketball Game Notes

Contact: AARON LEAVITT Aaron.Leavitt@valpo.edu

Office: 219.464.6953 Cell: 219.476.6680 www.valpoathletics.com Valpo Sports Media Relations Athletics-Recreation Center 1009 Union Street Valparaiso IN 46383

Game #18 Tuesday, Jan. 15, 2019 Loyola 71, Valpo 54

Official Basketball Box Score — Game Totals -- Final Statistics Valparaiso vs Loyola Chicago 01/15/19 7:00 p.m. at Gentile Arena - Chicago, Ill.

Valparaiso 54 • 11-7 (4-1 MVC)

			10020	3-PW		. K	cooun	as .							
44	Player		FG-FGA	FG-FGA	FT-FTA	Off	Def	Tot	PF	TP	A	TO	Blk	Stl	Min
33	John Kiser	f	0-1	0-1	0-0	- 0	1	1	4	0	- 1	0	0	1	18
21	Derrik Smits	c	2-3	0-0	4-4	- 0	1	1	4	8	3	2	1	0	19
00	Javon Freeman		3-9	1-5	1-3	1	3	- 4	1	8	2	3	0	0	31
03	Daniel Sackey	8	2-6	1-1	2-2	- 0	2	2	1	7	0	- 1	0	0	31
05	Markus Golder		6-8	3-5	1-2	1	3	- 4	3	16	0	1	0	1	33
02	Deion Lavender		2-4	0-0	0-0	- 0	4	- 4	0	- 4	2	5	0	2	21
04	Bakari Evelyn		0-2	0-1	0-0	- 0	1	1	0	- 0	0	0	0	0	12
14	Jaume Sorolla		1-2	0-0	0-0	1	2	3	0	2	0	1	3	0	21
23	Mileek McMillan		1-5	1-5	6-6	- 0	1	1	1	9	0	- 1	0	0	14
	Team					- 0	0	0							
	Totals		17-40	6-18	14-17	3	18	21	14	54	8	14	4	4	200
	3FG % 1st Half: 2-7	28.6% 2	nd half: 4	-20 35. -11 36. i-15 86.	4% Ga	ime: ime:	17-40 6-18 14-17		12.5% 13.3% 12.4%						Deadball Rebounds

Loyola Chicago 71 • 11-7 (4-1 MVC)

			1002	3-PW		. Kc	poun	as .							
m	Player		FG-FGA	FG-FGA	FT-FTA	Off	Def	Tot	PF	TP	A	то	Blk	Stl	Mir
30	Uguak, Aher	f	3-5	0-0	6-6	1	3	4	1	12	3	0	0	1	20
25	Krutwig, Cameron	c	5-10	0-0	2-2	1	- 4	5	3	12	2	2	0	1	21
01	Williamson, Lucas	5	3-5	2-4	3-6	1	- 6	7	0	11	3	2	0	2	34
05	Townes, Marques	s	4-10	1-3	2-3	- 0	2	2	2	11	2	- 1	0	1	34
13	Custer, Clayton	s	4-8	1-3	2-2	0	1	1	3	11	3	3	0	1	32
02	Baughman, Jake		0-0	0-0	0-0	- 0	0	0	0	0	- 0	0	0	- 0	04
04	Skokna, Bruno		0-1	0-0	0-0	- 0	0	0	1	0	- 0	1	0	- 0	
12	Negron, Christian		0-0	0-0	0-0	0	0	0	0	0	0	0	0	- 0	-
22	Bujdoso, Isaiah		0-0	0-0	0-0	0	0	- 0	2	0	- 0	0	0	- 0	- 0
23	Kaifes, Cooper		4-5	4-5	0-0	- 0	5	5	0	12	- 1	0	1	1	2
33	Agunanne, Franklin		1-1	0-0	0-0	- 0	1	1	2	2	- 1	1	0	1	- 1
45	Alcock, Will		0-0	0-0	0-0	- 0	0	0	0	0	- 0	0	0	- 0	04
	Team					1	- 0	1				- 1			
	Totals		24-45	8-15	15-19	4	22	26	14	71	15	11	1	8	201
	FG % 1st Half: 12-26 46.2% 3FG % 1st Half: 5-8 62.5%			2-19 63. 3-7 42.		ime:	24-45 8-15		3.3%						Deadb Rebour
	PTR In II-16 A.A. TODORS			17 72			17 10		no mar						3

Score by periods	1st	2nd	Total
Valparaiso	23	31	54
Lovola Chicago	33	38	71



Game #19 Saturday, Jan. 19, 2019 Valpo 75, UNI 66

UNI vs Valparaiso 01/19/19 3:00 pm at Valparaiso, Ind. (ARC)

			Total	3-Ptr		Rel	bound	ls .							
nu	Player		FG-FGA	FG-FGA	FT-FTA	Off	Def	Tot	PF	TP	A	TO	Blk	Stl	Min
34	Luke McDonnell	f	3-8	1-4	6-6	2	3	5	- 4	13	3	2	0	2	27
04	AJ Green	g	7-15	1-5	10-10	2	2	4	1	25	2	2	0	- 0	36
11	Trae Berhow	g	3-7	2-5	0-0	- 0	- 1	- 1	5	8	0	- 1	0	- 1	26
22	Wyatt Lohaus	g	3-6	1-3	0-0	- 0	1	-1	1	7	1	1	0	- 1	29
24	Isaiah Brown	g	3-6	1-3	0-0	- 0	3	3	3	7	2	2	3	3	35
03	Tywhon Pickford		0-0	0-0	1-4	- 1	3	- 4	0	1	1	1	0	- 0	21
15	Justin Dahl		1-1	0-0	0-0	- 0	0	0	2	2	0	0	1	- 1	10
30	Spencer Haldeman		1-5	1-4	0-0	- 0	1	-1	0	3	2	1	0	- 1	16
	Team					- 1	- 0	-1							
	Totals		21-48	7-24	17-20	6	14	20	16	66	11	10	4	9	200
	FG % 1st Half: 8-19			5-29 44			21-48		3.8%						Deadba
	3FG % 1st Half: 4-10			-14 21			7-24		9.2%					1	Reboune
	FT % 1st Half: 10-13	76.9% 2	and half:	7-7 100.	0% Ga	lettic:	17-20		15.0%						2

Valnaraiso 75 • 12-7 (5-1)

			Total	3-Ptr		Re	eboun	ds							
au	Player		FG-FGA	FG-FGA	FT-FTA	Off	Def	Tot	PF	TP	A	TO	BIk	Stl	Min
(6	Markus Golder	f	4-6	1-2	4-4	2	- 4	6	1	13	1	- 0	0	2	33
33	John Kiser	f	1-2	1-1	4-4	- 1	5	6	0	7	3	0	0	-0	27
21	Dernik Smits	c	9-18	0-0	3-4	- 4	7	11	3	21	1	5	- 1	- 0	25
00	Javon Freeman	g	1-5	0-2	0-0	- 0	- 1	1	3	2	4	0	0	- 1	34
63	Daniel Sackey	g	3-5	1-3	0-0	- 0	0	- 0	2	7	1	- 1	0	- 0	21
02	Deion Lavender		2-5	1-2	2-2	- 0	3	3	4	7	4	3	0	0	17
04	Bakari Evelyn		4-8	3-6	3-5	- 1	- 1	2	1	14	2	- 1	0	- 0	27
14	Jaume Sorolla		2-2	0-0	0-0	2	- 1	3	1	- 4	1	2	- 1	- 1	14
23	Mileek McMillan		0.0	0-0	0-0	- 0	0	- 0	1	0	0	1	0	- 0	2
	Team					2	0	2				- 1			
_	Totals		26-51	7-16	16-19	12	22	34	16	75	17	14	2	4	200
	PG % 1st Half: 13-23	56.5%	and half: 13	5-28 46.	4% Ga	inte:	26-51		1.0%						Deadball
	3FG % 1st Half: 3-8	37.5% 2	and half:	I-8 50.	0% Ga	intic:	7-16		3.8%					1	Rebounds
	FT % 1st Half: 7-8	87.5%	2nd half: 9	-11 81.	8% Ga	ime:	16-19	1	14.2%						2
069	rists Roland Simmons Jeff C	mobell Rec N	intilia.												

Score by periods	1st	2nd	Total
UNI	30	36	66
Valnaraiso	36	39	75



Game #20 Wednesday, Jan. 23, 2019 Indiana State 70, Valpo 53

Valparaiso vs Indiana St. 01/23/19 7:00 pm ET at Terre Haute, Ind. (Hulman Center)

Valparaiso 53 • 12-8 (5-2)

				Total	3-Ptr		Re	boun	ds							
**	Player			FG-FGA	FG-FGA	FT-FTA	Off	Def	Tot	PF	TP	A	TO	Blk	Stl	Min
05	Markus Golder		f	5-10	0-3	4-4	- 0	3	3	3	14	2	1	- 0	- 0	30
33	John Kiser		f	2-2	0.0	2-2	2	2	4	1	6	2	0	0	1	29
21	Derrik Smits		c	5-12	0-0	4-6	2	1	3	2	14	0	2	1	- 0	21
00	Javon Freeman		2	2-7	0-1	2-2	1	2	3	2	6	1	2	2	1	31
03	Daniel Sackey		g	0.2	0.0	0-0	- 1	1	2	- 1	- 0	1	1	0	- 0	22
02	Deion Lavendo	r		4-4	2-2	0-0	- 0	7	7	0	10	2	0	0	0	24
04	Bakari Evelyn			0-4	0-3	1-2	- 0	- 0	- 0	3	1	0	3	0	- 1	22
14	Jaume Sorolla			1-3	0.0	0-0	- 0	3	3	2	2	2	3	0	- 0	19
23	Mileek McMilla	ın		0-1	0-1	0-0	- 0	- 0	- 0	0	0	0	1	0	- 0	2
	Team						1	0	1				1			
	Totals			19-45	2-10	13-16	- 7	19	26	14	53	10	14	3	3	200
	FG % 1st Half: 7-	20 35	:0% 2	nd half: 12-	25 48.00	i Ga	me: 1	9-45	42	2%						Deadbal
				nd half: 1-				2-10		10%					- 1	Rebound
	FT % 1st Half: 6	-7 85	.7% 2	nd half: 7-	9 77.85	i Ga	mc: 1	3-16	81	.3%						2
Ind	iana St. 70 • 11-	8 (3-4)														

			Lotai	3-PW		Re	nuoo	as .							
**	Player		FG-FGA	FG-FGA	FT-FTA	Off	Def	Tot	PF	TP	A	то	Blk	Stl	Min
41	Emondre Rickman	с	6.9	0.0	0.0	- 0	3	3	2	12	- 0	1	- 0	1	19
00	Allante Holston	g	0.2	0.0	0.0	2	2	- 4	3	0	1	0	0	0	29
02	Jordan Barnes	g	2-5	0-3	0-0	- 0	2	2	1	4	2	0	0	- 1	28
10	Christian Williams	g	1-2	0.0	4-4	- 0	4	- 4	1	6	5	2	0	2	32
11	Tyreke Key	g	7-12	4-6	4-4	1	4	5	-0	22	- 4	2	0	2	33
64	Cooper Neese		4-9	2-4	4-4	- 0	2	2	2	14	1	1	0	1	26
05	Bronson Kessinger		5-8	0.0	0-2	1	0	- 1	2	10	0	1	0	- 1	18
12	Tyeshon Martin		0.0	0.0	0-0	- 0	0	0	0	0	0	0	0	- 0	3
20	Daniel Huenermann		0.0	0.0	0-0	- 0	1	- 1	-0	- 0	0	0	0	- 0	3
23	De'Avion Washington		1-4	0-2	0-0	1	2	3	3	2	0	1	0	1	9
	Team					2	0	2							
	Totals		26-51	6-15	12-14	7	20	27	14	70	13	8	- 0	9	200
3	FG % 1st Half: 13-27 48.1% FG % 1st Half: 2-9 22.2% FT % 1st Half: 4-4 100.0%	21	nd half: 13- nd half: 4- nd half: 8-1	6 66.79	i Gar	nc:	6-51 6-15 12-14	40	.0% .0% .7%						Deadball Rebounds 1

Score by periods	1st	2nd	Tota
Valparaiso	21	32	53
Indiana St.	32	38	70



Game #21 Saturday, Jan. 26, 2019 Drake 70, Valpo 59

Official Basketball Box Score -- Game Totals -- Final Statistics Drake vs Valparaiso 01/26/19 7:00 pm at Valparaiso, Ind. (ARC)

Dr	ake 70 • 16-5 (5-3)														
			Total	3-Ptr		Re	boun	ds							
**	Player		FG-FGA	FG-FGA	FT-FTA	Off	Def	Tot	PF	TP	A	TO	Blk	Stl	Min
02	Tremell Murphy	f	3-5	0.0	5-8	3	5	8	1	11	0	3	1	- 0	26
35	Nick McGlynn	f	5-12	0.2	1-2	- 0	7	7	2	11	1	1	3	1	32
00	D.J. Wilkins	8	7-12	4-8	2-3	1	5	6	2	20	4	5	0	1	33
14	Noah Thomas	8	0-3	0.2	0-0	- 0	1	1	3	0	2	3	0	1	21
22	Brady Ellingson	8	3-6	1-4	3-5	- 0	1	1	1	10	2	2	0	- 0	29
03	Garrett Sturtz		1-2	1-1	0-0	- 0	2	2	1	3	1	3	0	- 0	21
04	Anthony Murphy		4-8	1-3	3-3	2	7	9	3	12	4	- 0	1	- 0	30
21	Liam Robbins		1-3	0-2	1-2	- 1	1	2	3	3	1	0	2	- 0	8
	Team					0	3	3							
_	Totals		24-51	7-22	15-23	7	32	39	16	70	15	17	- 7	3	200
	FG % 1st Half: 11-23 47.8%	21	nd half: 13-	28 46.49	6 Ga	me: 2	4-51	47.	.1%						Deadhal
	3FG % 1st Half: 4-11 36.4%		nd half: 3-				7-22		.8%					1	lebouné 3
	FT % 1st Half: 3-3 100.0%	21	nd half: 12-	20 60.05	6 Ga	mc: 1	5-23	65.	.2%						3

Valparaiso 59 • 12-9 (5-3)

				10030	3-PTf		Kc	pouni	as							
**	Player			FG-FGA	FG-FGA	FT-FTA	Off	Def	Tot	PF	TP	A	TO	Blk	Stl	Min
05	Markus Golder		ſ	1-4	0.0	1-2	3	1	4	- 0	3	- 0	0	0	0	5
33	John Kiser		£	2-5	0-1	0.0	- 0	2	2	- 4	- 4	- 1	2	0	0	15
14	Jaume Sorolla		c	6-7	0.0	1-1	1	3	4	2	13	- 1	2	5	- 0	28
00	Javon Freeman		8	3-10	0-2	3-4	- 0	4	4	3	9	4	0	0	2	40
03	Daniel Sackey		8	4-10	0-2	5-10	2	0	2	- 4	13	4	2	0	4	37
02	Deion Lavender			1-4	0-1	0-0	1	8	9	1	2	3	3	1	0	32
04	Bakari Evelyn			3-14	2-8	0-0	- 0	6	6	- 4	8	- 1	2	0	1	32
23	Mileek McMillan			2-4	0-2	3-3	- 0	1	1	3	7	0	2	0	1	11
	Team						2	0	2							
	Totals			22-58	2-16	13-20	9	25	34	21	59	14	13	6	8	200
	PG % 1st Half: 10-31	32.3%	21	nd half: 12	27 44.41	6 Ga	mc 2	2-58	37	.9%						Deadhal
3	FG % 1st Half: 1-8	12.5%	2:	ad half: 1-	8 12.55	6 Ga	mc:	2-16	12	.5%						Rebound
	FT % 1st Half: 5-7	71,4%	2:	ad half: 8-	13 61.59	6 Ga	m- 1	3-20	65	.0%						2

ore by periods	İst	2nd	Total		In	Off	2nd	Fast
hake	29	41	70	Points DRAKE	Paint 28	T/O	Chance	Break
/almaniso	26	33	59	VALPO	28	21	9	12

Game #22 Tuesday, Jan. 29, 2019 Missouri State 55, Valpo 54 (ot)

Official Basketball Box Score — Game Totals — Final Statist Missouri State vs Valparaiso 01/29/197:00 pm at Valparaiso, Ind. (ARC)

Missouri State 55 • 11-11

пп	Player	FG-FGA	FG-FGA	FT-FTA	Off	Def	Tot	PF	TP	A	то	Blk	Stl	λ
30	Tulio Da Silva f	1-9	0-2	2-2	3	3	- 6	2	- 4	1	1	1	- 0	П
00	Josh Webster g	4-12	0-1	4-4	- 1	3	- 4	1	12	3	3	- 1	0	
01	Keandre Cook g	6-16	3-7	2-3	- 1	4	5	2	17	- 0	3	- 1	1	
11	Jarred Dixon g	1-8	0-1	2-2	- 0	2	2	2	4	1	- 1	0	0	
20	Ryan Kreklow g	0.0	0-0	2-2	- 1	3	- 4	5	2	1	0	0	- 0	
23	Kabir Mohammed	1-3	0-0	1-2	3	- 1	- 4	2	3	- 0	0	0	0	
25	Darian Scott	0.0	0-0	0-0	- 0	0	- 0	2	0	- 0	0	0	- 0	
34	Jared Ridder	4-7	4-6	1-1	- 0	5	5	1	13	- 0	0	- 1	- 1	
	Team				1	- 4	5				2			

Valparaiso 54 • 12-10

			1 0031	3-1-0			DOGIS								
пп	Player		FG-FGA	FG-FGA	FT-FTA	Off	Def	Tot	PF	TP	A	TO	Blk	Stl	Min
21	Derrik Smits		2-7	0-0	3-6	2	2	- 4	5	7	- 0	- 1	1	1	13
00	Javon Freeman	8	5-12	0-3	2-3	3	12	15	3	12	1	2	0	2	42
(2	Deion Lavender	8	2-7	0-0	4-7	- 1	- 4	5	1	8	- 4	3	0	- 0	40
63	Daniel Sackey	8	4-6	0-0	2-2	- 0	3	3	- 0	10	2	0	0	- 0	40
04	Bakari Evelyn	8	4-9	3-6	0-0	- 0	- 0	- 0	1	11	2	- 1	0	- 0	39
14	Jaume Sorolla		1-4	0-0	1-2	- 0	6	6	5	3	- 0	- 1	3	2	24
23	Mileek McMillan		1-1	1-1	0-0	- 0	- 0	- 0	2	3	- 0	- 1	0	- 0	8
33	John Kiser		0-3	0-2	0-0	1	0	1	1	0	2	0	0	- 0	19
	Team					- 1	2	3				2			
	Totals		19-49	4-12	12-20	8	29	37	18	54	11	11	4	5	225
	FG % 1st Half: 8-20	40.0%	and half: 9-	-24 37.55	6 OT:	2-5	4	0.0%		Game:	19-4		58.8%		Deadball
	FG % 1st Half: 3-8			-3 33.35		0-1		0.0%		Game:	4-12		33.3%	- 1	kebounds
	FT% 1st Half: 6-11	54.5%	and half: 5	6 83.35	6 OT:	1-3	3	3.3%		Game:	12-2) (60.0%		4

Game #23 Saturday, Feb. 2, 2019 Evansville 64, Valpo 53

Official Basketball Box Score -- Game Totals -- Final Statistics Valparaiso vs Evansville 2/2/19 1 p.m. at Ford Center, Evansville, Ind.

Valparaiso 53 • 12-11, 5-5 MVC

MW	Player		FG-FGA	FG-FGA	FT-FTA	Off	Def	Tot	PF	TP	A	ТО	Blk	Stl	Min
21	Derrik Smits	c	3-8	0-0	4-8	1	3	- 4	1	10	1	1	- 1	- 0	26
00	Javon Freeman	g	5-12	1-3	1-2	- 1	5	6	3	12	0	2	0	2	38
02	Deion Lavender	g	2-7	0-0	0.0	- 0	5	5	- 0	- 4	2	1	0	- 0	32
03	Daniel Sackey	g	4-7	0-0	2-4	0	2	2	4	10	2	2	0	0	20
64	Bakari Evelyn	g	1-5	0-4	1-1	- 0	3	3	- 4	3	2	1	0	2	39
05	Markus Golder		5.9	1-3	1-2	θ	2	2	1	12	1	2	0	- 1	22
12	Langston Stalling		0.0	0-0	0.0	- 0	0	0	- 0	0	0	0	0	- 0	0+
14	Jaume Sorolla		1-1	0-0	0-0	0	0	0	2	2	0	1	- 1	0	12
23	Mileek McMillan		0.0	0-0	0.0	- 0	2	2	1	0	0	0	0	- 0	2
33	John Kiser		0.0	0-0	0-0	0	2	2	1	0	0	0	0	- 1	9
	Team					- 0	2	2				- 1			
	Totals		21-49	2-10	9-17	2	26	28	17	53	8	11	2	6	200
	FG % 1st Half: 11-24 3FG % 1st Half: 1-4			0-25 40. 1.6 16		ime:	21-49 2-10		42.9%						Deadball Rebounds
	3PG % 18t Hall: 1-4			1-6 16.		unc:	2-10		2000%						A

Evansville 64 • 10-13 4-6 MVC

			Total	3-Ptr		Re	boun	ds							
MW	Player		FG-FGA	FG-FGA	FT-FTA	Off	Def	Tot	PF	TP	A	то	Blk	Stl	Min
10	Kuhlman, Evan	f	2-7	1-4	0.0	- 0	- 1	- 1	2	5	4	1	- 0	- 1	28
35	Hall, John	f	3-8	1-3	0-0	0	3	3	0	7	0	1	0	- 1	28
01	Hill, Marty	g	5.9	2-5	2-2	- 0	6	6	3	14	1	1	0	- 1	27
30	Frederking, Noah	g	3-7	1-4	0-0	θ	2	2	3	7	1	1	0	- 1	26
33	Riley, K.J.	g	2-6	0-0	6-8	2	10	12	1	10	0	2	0	- 1	35
03	Newton, Jawaun		1-1	0-0	3-3	0	3	3	2	5	2	0	1	1	9
05	Givance, Shamar		2-5	1-2	3-6	2	2	- 4	1	8	5	1	0	- 1	22
14	Chatkevicius, Dainius		1-3	0-1	1-2	0	- 1	- 1	2	3	1	2	1	0	13
21	Feehan, Shea		2-3	1-1	0.0	0	- 1	- 1	- 1	5	1	0	0	- 1	12
	Team					- 1	- 1	2				1			
	Totals		21-49	7-20	15-21	5	30	35	15	64	15	10	2	8	200
	FG % 1st Half: 9-24 37.5%			2-25 48.			21-49		12.9%						Deadball
	3PG % 1st Half: 3-9 33.3%					ime:	7-20		55.0%						Rebounds
	FT % 1st Half: 3-5 60.0%	2	nd half: 12	2-16 75.	0% G:	ime:	15-21	-	1.4%						3

Score by periods	1st	2nd	Total
Valparaiso	27	26	53
Evansville	24	40	64





Men's Basketball Game Notes

Contact: AARON LEAVITT Aaron.Leavitt@valpo.edu

Office: 219.464.6953 Cell: 219.476.6680 www.valpoathletics.com Valpo Sports Media Relations Athletics-Recreation Center 1009 Union Street Valparaiso IN 46383

Game #24 Tuesday, Feb. 5, 2019 Valpo 69, Illinois State 53

Valparaiso vs Illinois St. 02/05/19 7 p.m. at Doug Collins Court at Redbird Arena

Valparaiso 69 • 13-11, 6-5 MVC

m	Player		FG-FGA	FG-FGA	FT-FTA	Off	Def	Tot	PF	TP	A	TO	Blk	Stl	Min
21	Derrik Smits	c	8-10	0.0	0-1	2	3	5	- 4	16	- 0	3	0	1	25
00	Javon Freeman		11-13	4-6	1-3	1	4	5	0	27	- 4	2	1	3	34
03	Daniel Sackey		2-6	0.3	0-0	-0	2	2	- 1	4	- 6	4	0	1	28
05	Markus Golder		3-13	2-7	0.0	-0	1	1	1	8	1	0	0	0	28
33	John Kiser		2-6	2-4	0-0	-0	7	7	0	6	3	1	1	3	36
02	Deion Lavender		0-1	0.0	2-2	2	1	3	1	2	0	0	0	0	10
04	Bakari Evelyn		2-5	2-3	0-0	- 0	3	3	1	6	3	1	0	0	21
11	Langston Stalling		0.0	0.0	0.0	-0	0	0	0	0	0	0	0	0	0+
14	Jaume Sorolla		0-1	0.0	0-0	-0	3	3	3	0	0	0	0	- 0	12
23	Mileek McMillan		0.0	0.0	0-0	-0	0	0	2	0	1	1	0	0	6
	Team					- 0	0	0							
	Totals		28-55	10-23	3-6	5	24	29	13	69	18	12	2	- 8	200
	FG % 1st Half: 15-28 3FG % 1st Half: 8-13 FT % 1st Half: 3-5	61.5% 2	nd half: 2	10 20.	0% Ga		28-55 10-23 3-6	- 4	90.9% 13.5% 90.0%						Deadhal Rebound 0

			Total	3-Ptr		Re	bouni	ds							
**	Player		FG-FGA	FG-FGA	FT-FTA	Off	Def	Tot	PF	TP	A	то	Blk	Stl	Min
10	Phil Fayne	ſ	3-7	0.0	2-3	1	1	2	5	8	0	0	- 0	0	16
02	Zach Copeland	8	5-10	4-7	3-4	- 0	2	2	1	17	3	5	0	3	28
03	Keyshawn Evans	8	2-7	2-7	0-0	- 0	1	1	0	6	0	5	0	- 0	31
22	Matt Chastain		1-3	0-2	0-0	1	3	4	2	2	2	1	0	1	30
52	Milik Yarbrough	8	4-11	0.5	1-2	0	5	5	2	9	3	3	0	2	27
00	Gassman, Isaac		1-3	0-1	4-5	- 1	2	3	1	6	0	0	0	1	26
13	Rey Idowu		1-1	0.0	0-0	0	1	1	0	2	0	1	0	- 0	15
23	William Tinsley		1-3	1-3	0-0	- 0	3	3	0	3	0	1	1	- 0	27
	Team					- 0	2	2				1			
_	Totals		18-45	7-25	10-14	3	20	23	11	53	8	17	1	7	200
	FG % 1st Half: 8-20 40	1.0% 2	nd half: 10)-25 40.	0% Ga	ımc:	18-45		40.0%						Deadhal
	3FG % 1st Half: 4-12 33	.3% 2	nd half: 3	-13 23.	1% G:	imc:	7-25		28.0%					1	Rebound
	PPER TAILING A C. CO.				mr c		10.14		77 407						

fficials: Tom Eades, Jeb Hartness, Ervin Wilson chnical fouls: Valparaiso-None. Illinois St.-None. tendance: 4662

Score by periods	1st	2nd	Total
Valparaiso	41	28	69
Illinois St.	24	29	53



Game #25 Sunday, Feb. 10, 2019 Loyola 56, Valpo 51

			Total	3-Ptr		Re	boun	ds							
пп	Player		FG-FGA	FG-FGA	FT-FTA	Off	Def	Tot	PF	TP	A	TO	Blk	Stl	Min
30	Uguak, Aher	£	0-2	0-0	4-6	2	5	- 7	0	- 4	1	1	- 0	- 0	37
25	Krutwig, Cameron	c	5-8	0-0	2-2	- 1	7	8	4	12	1	2	- 1	- 0	28
04	Skokna, Bruno	g	0.0	0-0	0-1	- 0	0	- 0	2	- 0	0	2	0	1	20
(6	Townes, Marques	g	7-17	2-4	2-4	- 0	5	5	2	18	3	1	0	- 1	38
13	Custer, Clayton	g	2-7	1-5	4-4	- 1	- 1	2	4	9	3	- 1	0	2	35
22	Bujdoso, Isaiah		0.0	0-0	0-0	- 0	0	- 0	0	- 0	0	1	0	- 0	2
23	Kaifes, Cooper		2-4	2-4	0.0	- 0	- 1	1	0	6	2	0	0	- 0	26
33	Agunanne, Franklin		3-6	0-0	1-2	- 0	5	5	2	7	0	1	2	- 0	14
	Team					- 1	- 0	1							
	Totals		19-44	5-13	13-19	5	24	29	14	56	10	9	3	4	200
	FG % 1st Half: 9-23 39.1%	2:	nd half: 10-	21 47.65	6 Gar	me: 1	9-44	43.	2%						Deadbal
	3FG % 1st Half: 2-6 33.3%		nd half: 3-				5-13		5%					- 1	Rebound
	FT % 1st Half: 2-4 50.0%		d half: 11-	15 73.35		mc: 1	3-19		4%						

			1 0031	3-Pff		Ro	boun	as .							
пп	Player		FG-FGA	FG-FGA	FT-FTA	Off	Def	Tot	PF	TP	A	TO	Blk	Stl	Min
(6	Markus Golder	f	0-8	0-1	0-0	- 0	2	2	1	0	- 0	- 0	- 0	- 0	26
33	John Kiser	f	0-1	0-1	0-0	- 1	8	9	5	0	0	0	0	0	20
21	Derrik Smits	c	3-5	0-0	0-4	2	- 1	3	- 4	6	- 1	3	- 1	1	18
00	Javon Freeman	g	5-11	2-6	5-7	- 1	- 1	2	2	17	2	- 1	2	2	33
03	Daniel Sackey	g	2-7	1-2	0.0	- 0	2	2	2	5	2	2	0	1	25
((2	Deion Lavender		3-4	0-0	6-6	- 0	5	5	0	12	- 4	- 1	0	- 0	22
04	Bakari Evelyn		2-5	1-3	0.0	- 0	- 1	1	3	5	- 0	- 1	0	- 0	25
14	Jaume Sorolla		1-5	0-0	0-0	- 1	3	- 4	2	2	- 0	0	3	- 0	21
23	Mileek McMillan		2-2	0-0	0-0	- 0	2	2	0	- 4	- 1	0	0	0	10
	Team					3	0	3				2			
	Totals		18-48	4-13	11-17	8	25	33	19	51	10	10	6	- 4	200
3	FG % 1st Half: 10-22 45.5 FG % 1st Half: 3-6 50.0 FT % 1st Half: 1-6 16.7	% 2	nd half: 8- nd half: 1- nd half: 10-	7 14.35	i Ga	mc:	18-48 4-13 11-17	30.	5% 8% 7%						Deadball lebounds 4

Score by periods	1st	2nd	Total
Loyola Chicago	22	34	56
Valruraiso	24	27	51

Largest lead - LUC by 6 1st-11:55, VALPO by 9 2nd-07:41.

Game #26 Wednesday, Feb. 13, 2019 Indiana State 87, Valpo 82 (ot)

Indiana St. vs Valparaiso 02/13/19 7:00 pm at Valparaiso, Ind. (ARC)

			Total	3-Ptr		Re	boun	ds							
MW	Player		FG-FGA	FG-FGA	FT-FTA	Off	Def	Tot	PF	TP	A	то	Blk	Stl	Min
05	Bronson Kessinger	f	5-9	1-3	1-2	2	1	3	- 4	12	1	- 4	0	1	28
02	Jordan Barnes	g	4-9	2-2	1-1	0	1	- 1	5	11	3	1	2	0	24
04	Cooper Neese	g	2-7	1-3	8-8	- 1	3	4	- 1	13	1	0	0	0	41
10	Christian Williams	g	4-12	1-3	0-0	2	7	9	- 1	9	- 4	1	0	2	38
11	Tyreke Key	g	8-16	1-4	15-17	-0	3	3	- 4	32	- 4	1	0	6	42
01	Allante Holston		0-0	0-0	0-0	-0	0	0	- 1	0	0	1	0	0	12
13	Clayton Hughes		0-0	0-0	0-0	-0	0	0	- 0	0	0	0	0	0	4
23	De'Avion Washington		3-5	2-4	0-0	2	0	2	3	8	0	1	0	2	21
41	Emondre Rickman		1-5	0-0	0-0	- 1	1	2	5	2	0	1	1	1	15
	Team					- 4	- 1	5				2			
Т	Totals		27-63	8-19	25-28	12	17	29	24	87	13	12	3	12	225
					1% OT:	3-6 2-3		50.05		Game:	27- 8-1		42.99		Deadha Reboun

Valparaiso 82 • 13-13 (6-7)

MW	Player		FG-FGA	FG-FGA	FT-FTA	Off	Def	Tot	PF	TP	Α	то	Blk	Stl	Min
05	Markus Golder	f	0-1	0-1	3-4	- 0	1	- 1	1	3	1	1	1	1	23
21	Derrik Smits	c	7-7	0.0	9-14	- 4	7	11	2	23	1	- 4	1	0	29
00	Javon Freeman	g	1-5	0-2	2-2	1	4	5	5	- 4	1	- 4	0	2	17
03	Daniel Sackey	g	2-7	1-2	5-9	- 0	1	- 1	2	10	3	- 4	0	4	33
35	Ryan Fazekas	8	2-6	1-3	2-2	1	2	3	3	- 7	0	θ	1	0	34
02	Deion Lavender		5-6	1-2	5-7	1	3	4	- 1	16	- 4	- 4	0	0	30
04	Bakari Evelyn		4-9	2-4	1-2	1	3	4	5	11	1	2	0	0	30
14	Jaume Sorolla		1-2	0.0	0-0	- 0	2	2	2	2	0	1	0	0	14
23	Mileek McMillan		2-3	2-2	0-0	1	2	3	- 1	6	1	1	0	0	8
33	John Kiser		0-2	0-2	0-0	1	θ	- 1	- 0	0	1	0	0	0	7
	Team					2	0	2							
Т	Totals		24-48	7-18	27-40	12	25	37	22	82	13	21	3	7	225
	PG % 1st Half: 15-24	62.5% 2	nd half: 6	-16 37.	5% OT:	3-8		37.5	16	Game:	24-	48	50.0%		Deadbal
	3FG % 1st Half: 3-9	33.3% 2	nd half:	3-6 50.	0% OT:	1-3		33.3	16	Game:	7-1	18	38.9%		Rebound

Score by periods	İst	2nd	OT	Total
Indiana St.	39	32	16	87
Valeuraiso	36	35	11	82



Game #27 Saturday, Feb. 16, 2019 Drake 84, Valpo 79

Official Basketball Box Score — Game Totals — Final Statistics Valparaiso vs Drake 02/16/19 2:00 pm at Des Moines, Iowa (Knapp Center)

Valparaiso 79 • 13-14 (6-8)

m	Player		FG-FGA	FG-FGA	FT-FTA	Off	Def	Tot	PF	TP	Α	то	Blk	Stl	Min
05	Markus Golder	ſ	2-8	0-2	0-0	2	2	- 4	1	4	0	- 0	0	0	21
21	Derrik Smits	c	6-8	0-0	3-4	2	4	6	3	15	0	5	0	0	22
00	Javon Freeman		4-14	1-3	6-6	1	2	3	2	15	2	1	0	5	34
03	Daniel Sackey		2-3	0-0	0-0	- 0	1	1	2	- 4	2	- 1	0	0	19
35	Ryan Fazekas		6-10	2-5	1-1	1	2	3	4	15	0	3	0	1	30
02	Deion Lavender		8-13	0-0	0-1	1	5	6	0	16	0	- 1	0	0	27
04	Bakari Evelyn		1-7	0-2	0-0	- 0	3	3	1	2	2	2	0	0	25
14	Jaume Sorolla		3-5	0-0	1-2	2	4	6	4	7	0	- 1	0	1	16
23	Mileek McMillan		0-0	0-0	1-2	0	0	- 0	2	- 1	0	- 1	0	0	- 6
	Team					7	- 1	- 8							
	Totals		32-68	3-12	12-16	16	24	40	19	79	6	15	0	7	200
	FG % 1st Half: 15-32 46.95	6 2	nd half: 17	7-36 47.	2% Ga	ıme:	32-68	4	7.1%						Deadba
	3FG % 1st Half: 1-5 20.09	6 2	nd half:	2-7 28.	6% Ga	ime:	3-12	- 2	5.0%					- 1	leboune

D	ake 84 • 20-7 (9-5)														
			Total	3-Ptr		Rel	oound	ls							
m	Player		FG-FGA	FG-FGA	FT-FTA	Off	Def	Tot	PF	TP	A	TO	Blk	Stl	Mir
02	Tremell Murphy	f	3-5	0-1	1-2	1	0	1	2	7	5	3	0	1	25
35	Nick McGlynn	- 1	7-12	0-0	2-2	1	8	9	4	16	2	- 1	2	0	30
00	D.J. Wilkins		3-8	1-4	2-2	- 0	3	3	2	9	- 1	0	0	0	33
14	Noah Thomas		3-8	2-6	0.0	1	4	5	1	8	3	2	0	1	22
22	Brady Ellingson		6-12	4-8	5-5	0	0	0	1	21	2	2	1	2	38
03	Garrett Sturtz		1-1	0-0	3-4	- 0	0	0	1	5	0	2	0	- 1	11
04	Anthony Murphy		3-8	0-1	3-3	2	3	5	2	9	3	- 1	- 1	2	27
21	Liam Robbins		3-7	0-0	3-4	4	2	6	2	9	- 1	- 1	1	1	10
	Team					1	2	3							
	Totals		29-61	7-20	19-22	10	22	32	15	84	17	12	5	8	200
	FG % 1st Half: 16-30						29-61		7.5%						Deadbo
	3FG % 1st Half: 3-10						7-20		5.0%						Reboun
	FT% 1st Half: 3-4	75.0%	2nd half: 1	6-18 88	.9% G:	ime:	19-22	8	6.4%						1

Score by periods	1st	2nd	Total
Valparaiso	32	47	79
Drake	38	46	84

Game #28 Wednesday, Feb. 20, 2019 Valpo 55, Southern Illinois 52

Official Basketball Box Score — Game Totals — Final Statistics Southern Illinois vs Valparaiso 02/20/197:00 pm at Valparaiso, Ind. (ARC)

Southern Illinois 52 • 14-14 (7-8)

$\sigma\sigma$	Player		FG-FGA	FG-FGA	FT-FTA	Off	Def	Tot	PF	TP	A	TO	Blk	Stl	Min
22	Armon Fletcher	f	7-13	0-1	4-5	2	6	- 8	2	18	1	2	- 0	3	39
33	Kavion Pippen	c	3-9	0-1	1-2	- 1	3	- 4	0	7	1	7	5	- 1	26
04	Eric McGill	g	1-5	0-2	0.0	2	2	- 4	3	2	1	4	0	1	25
10	Aaron Cook	g	1-9	1-6	4-6	2	4	6	1	7	2	2	0	3	36
13	Sean Lloyd	g	1-2	1-1	1-2	- 0	- 7	- 7	3	4	2	3	0	- 0	34
63	Marcus Bartley		4-5	2-3	0-0	- 0	- 1	1	4	10	2	- 1	0	- 1	20
(6	Darius Beane		0-1	0-1	0.0	- 1	- 1	2	0	0	1	- 0	0	- 0	6
40	Thik Bol		2-5	0-0	0-3	- 0	- 1	1	1	4	1	0	- 1	- 0	14
	Team					- 1	2	3							
	Totals		19-49	4-15	10-18	9	27	36	14	52	11	19	6	9	200
	FG % 1st Half: 12-26 46.2% FG % 1st Half: 1-5 20.0% FT % 1st Half: 3-4 75.0%	2:	nd half: 7-s nd half: 3- nd half: 7-	10 30.05	6 Gar	mc:	19-49 4-15 10-18	26	8% 7% 6%						Deadball Rebounds 3

Valparaiso 55 • 14-14 (7-8)

			Total	3-Ptr		Re	:boun	ds							
44	Player	- 1	FG-FGA	FG-FGA	FT-FTA	Off	Def	Tot	PF	TP	A	то	Blk	Stl	Min
14	Jaume Sorolla	c	3-5	0-0	2-2	1	- 1	2	3	- 8	2	- 1	3	- 0	24
00	Javon Freeman	g	3-8	0-1	2-6	- 0	3	3	2	8	0	2	1	2	32
(2	Deion Lavender	g	5-9	0-1	0.0	- 1	6	7	1	10	3	3	- 1	3	33
63	Daniel Sackey	g	2-4	1-2	0-0	- 0	3	3	1	5	2	5	0	2	24
35	Ryan Fazekas	g	2-5	1-2	1-2	- 0	2	2	3	6	0	- 1	- 1	- 0	26
04	Bakari Evelyn	- 1	1-7	1-5	0-0	- 0	0	- 0	1	3	1	- 1	0	- 0	23
21	Derrik Smits	П	4-10	0-0	3-4	2	2	- 4	3	11	0	- 1	0	- 0	16
23	Mileek McMillan	- 1	0.0	0-0	0-0	- 0	0	- 0	1	- 0	0	0	0	- 0	4
33	John Kiser	П	2-3	0-0	0.0	- 0	4	- 4	1	4	0	- 1	0	- 0	18
	Team	- 1				2	5	7							
	Totals	Т	22-51	3-11	8-14	6	26	32	16	55	8	15	6	- 7	200
3	FG % 1st Half: 10-29 34.5% FG % 1st Half: 2-7 28.6% FT % 1st Half: 2-2 100.0%	2m	d half: 12- d half: 1- d half: 6-1	4 25.05	i Ga	mc:	22-51 3-11 8-14	27	.1% .3% .1%						Deadball Ichounds 2

Score by periods	1st	2nd	Total
Southern Illinois	28	24	52
Valparaiso	24	31	55

Game #29 Saturday, Feb. 23, 2019 **UNI 64, Valpo 53**

Official Basketball Box Score — Game Totals — Final Statis Valparaiso vs UNI 02/23/19 7p.m. at McLeod Center

Valparaiso 53 • 14-15, 7-9 MVC

		Total	3-Ptr		Rel	bound	ls							
w	Player	FG-FGA	FG-FGA	FT-FTA	Off	Def	Tot	PF	TP	A	ТО	Blk	Stl	Min
00	Javon Freeman	4-10	1-5	2-2	- 1	1	2	0	11	1	2	- 1	3	27
02	Deion Lavender	4-9	0-1	1-4	- 1	4	5	1	9	1	3	0	- 1	27
03	Daniel Sackey	0-1	0-1	0.0	- 0	0	-0	1	0	1	3	0	2	9
14	Jaume Sorolla	1-3	0-0	1-2	1	2	3	4	3	0	0	- 1	0	18
35	Ryan Fazekas	2-5	0-1	0.0	- 0	2	2	4	4	1	2	0	- 1	30
04	Bakari Evelyn	3-5	3-4	0-0	1	4	5	1	9	1	3	0	- 1	28
05	Markus Golder	2-7	1-3	0.0	- 0	2	2	1	5	0	2	0	- 0	21
21	Derrik Smits	4-6	0-0	2-2	- 1	2	3	5	10	3	1	0	- 1	21
23	Mileek McMillan	0.0	0-0	0.0	- 0	- 1	- 1	0	0	0	0	0	- 0	2
33	John Kiser	1-2	0-0	0-0	0	3	3	0	2	0	0	0	0	17
	Team				- 0	3	3							
	Totals	21-48	5-15	6-10	5	24	29	17	53	8	16	2	9	200
						21-48		3.8%						Deadball
						5-15		3.3%						Rebound
	FT % 1st Half: 1-2 50.0%	2nd half:	5-8 62	5% G:	imc:	6-10	6	0.0%						
UN	Π 64 • 14-15, 9-7 MVC													
		Total	3-Ptr		Rel	bound	s							

**	Player		FG-FGA	FG-FGA	FT-FTA	Off	Def	Tot	PF	TP	A	TO	Blk	Stl	Min
04	Green, AJ		9-16	3-6	1-2	- 0	5	5	1	22	0	3	- 0	- 0	36
11	Berhow, Trae		0-1	0-1	0-0	-0	4	4	0	0	0	1	0	- 0	19
22	Lohaus, Wyatt		3-11	1-3	0.0	1	4	5	2	7	3	2	0	- 1	30
24	Brown, Isaiah		3-6	0-0	3-3	- 0	3	3	3	9	1	1	0	- 4	31
34	McDonnell, Luke		3-6	0-1	7-8	- 1	3	- 4	3	13	3	3	- 1	2	29
03	Pickford, Tywhon		1-2	0-0	0-0	- 0	3	3	0	2	1	1	0	0	19
15	Dahl, Justin		2-4	0-0	2-2	1	- 1	2	1	6	0	0	- 1	- 1	11
30	Haldeman, Spencer		1-4	1-4	2-2	0	2	2	1	5	2	θ	0	0	25
	Team					2	- 1	3				1			
	Totals		22-50	5-15	15-17	5	26	31	11	64	10	12	2	8	200
	FG % 1st Half: 12-26	46.2% 2	nd half: 10	-24 41.	7% G:	ime:	22-50		14.0%						Deadball
	3FG % 1st Half: 3-8	37.5% 2	nd half: 2	2.7 28.	6% G:	imc:	5-15		3.3%						Rebound
	ET % to Unit 3.3	100.0%	will half to	14 05	784 G		15 17	4	287.99						1

Score by periods	1st	2nd	Total
Valparaiso	23	30	53
INI	30	34	64





Men's Basketball Game Notes

Contact: AARON LEAVITT Aaron.Leavitt@valpo.edu

Office: 219.464.6953 **Cell:** 219.476.6680 www.valpoathletics.com Valpo Sports Media Relations Athletics-Recreation Center 1009 Union Street Valparaiso IN 46383

Game #30 Wednesday, Feb. 27, 2019 Bradley 67, Valpo 42

Official Basketball Box Score -- Game Totals -- Final Statistics Valparaiso vs Bradley 02-27-19 7:02 p.m. at Peoria, Ill. -- Carver Arena

				Total	3-Ptr		Re	boun	ds .							
w	Player			FG-FGA	FG-FGA	FT-FTA	Off	Def	Tot	PF	TP	A	TO	Blk	Stl	Min
5	Markus Golder		f	1-7	0-4	0.0	2	2	- 4	- 4	2	- 1	0	0	0	21
1	Jaume Sorolla		c	1-4	0.0	2-2	- 0	2	2	2	4	1	1	1	0	17
)	Javon Freeman		8	3.9	0.3	2-2	2	5	7	2	8	2	1	0	- 0	34
	Deion Lavender		8	2-7	0-1	0.0	0	5	5	1	4	0	2	0	0	31
	John Kiser		8	1-4	1-3	0-1	2	5	7	0	3	0	1	0	1	27
	Daniel Sackey			1-3	0-1	0.0	1	2	3	1	2	1	1	0	0	17
	Bakari Evelyn			1-9	1-6	2-2	1	1	2	3	5	3	4	0	3	24
	Derrik Smits			4-6	0.0	4-6	2	0	2	4	12	0	1	0	0	22
	Mileek McMillan			1-7	0-4	0-0	0	1	1	0	2	1	1	0	- 0	7
	Team						3	0	3				1			
_	Totals			15-56	2-22	10-13	13	23	36	17	42	9	13	1	4	200
	FG % 1st Half: 8-25	32.0%	2	nd half 7	.31 22	9% Gs	me	15.56		NS 8%						Desello
	3FG % 1st Half: 1-11	9.1%	2	nd half: 1	-11 9.	1% Ga	mc:	2-22		9.1%					1	Rebound
	FT % 1st Half: 5-6	83.3%	2	nd half:	5-7 71.	4% Ga	mc:	10-13	1	6.9%						1
Br:	dley 67 • 17-13, 9-8 M	VC														
				Total	3-Ptr		Ro	boun	ds							
*	Player			FG-FGA	FG-FGA	FT-FTA	Off	Def	Tot	PF	TP	A	TO	Blk	Stl	Min
_	Luuk van Bree		- (1-2	1-2	0-0	1	2	3	3	3	2	- 0	1	0	19

			Total	3-Ptr		Re	boun	ds							
m	Player		FG-FGA	FG-FGA	FT-FTA	Off	Def	Tot	PF	TP	A	TO	Blk	Stl	Min
13	Luuk van Bree	- 6	1-2	1-2	0-0	1	2	3	3	3	2	- 0	1	0	19
14	Peter Hanley	£	0-1	0.0	2-2	0	0	0	2	2	0	0	0	0	8
02	Luqman Lundy	8	0-3	0-3	2-2	1	1	2	0	2	2	0	0	0	12
03	Antoine Pittman	8	2-3	0.0	0-0	- 0	1	1	0	- 4	1	0	0	0	11
23	Dwayne Lautier-Ogunl	8	1-6	0-4	1-2	- 1	7	8	- 1	3	7	1	0	2	32
01	Ari Boya		0.0	0-0	1-4	- 0	2	2	0	- 1	0	0	2	0	6
04	Armon Brummett		0.0	0.0	0-0	- 0	0	0	0	- 0	0	0	0	0	- 1
05	Darrell Brown		3-5	1-3	3-3	- 0	2	2	3	10	3	- 4	0	2	31
10	Elijah Childs		8-11	2-2	0-0	- 0	8	8	2	18	0	2	1	1	23
12	Koch Bar		0-4	0-0	0-0	- 0	1	1	- 1	0	0	1	2	0	15
22	Ja'Shon Henry		2-2	0.0	0-0	1	2	3	0	- 4	1	1	0	2	11
25	Nate Kennell		7-11	3-6	3-4	0	4	4	1	20	0	0	1	0	30
35	Jayden Hodgson		0.0	0.0	0-0	0	0	0	0	- 0	0	0	0	0	- 1
	Team					- 1	0	- 1				- 1			
	Totals		24-48	7-20	12-17	5	30	35	13	67	16	10	7	7	200
	FG % 1st Half: 13-26 50.0%	,	nd half 1:	-22 50.	0% Ga	ımc:	24.48		50.0%						Deviloil
	3FG % 1st Half: 3-11 27.3%	2				ime:	7-20		35.0%						Rebound
	FT % 1st Half: 2-6 33.3%	2	nd half: 10	-11 90.	9% Ga	imc:	12-17		70.6%						1

Score by periods	1st	2nd	Total
Valparaiso	22	20	42
Bradley	31	36	67

Points	In Paint	Off T/O	2nd Chance	Fast Break	Bench
VALPO	20	6	9	2	21
BU	26	13	5	13	53

Game #31 Saturday, March 2, 2019 Evansville 65, Valpo 63

Official Basketball Box Score -- Game Totals -- Final Statistics

03/02/19	1:00	pm	at	Valparaiso,	Ind.	(ARC)

	ansville 65 • 11-20 (5-13)														
			Total	3-Ptr	i .		bound			- 1					ı
RU	Player			FG-FGA	FT-FTA		Def		PF	TP	A	TO	Blk	Stl	
35	Hall, John			2-5	1-2	1	0	1	2	11	0	0	0	2	l
14	Chatkevicius, Dainius			0-1	1-3	0	4	4	5	3		4	0	- 1	l
01	Hill, Marty			4-7	3-4	2	3	5	2	21	3	2	0	2	
(6	Givance, Shamar	9		0-1	0-0	0	3	3	3	0	0	1	0	0	
33	Riley, K.J.			0-0	4-8	2	5	7	2	16	4	3	0	- 1	
63	Newton, Jawaun		0-3	0-3	0-0			0		0	1	1	0	0	
04	Straub, Devan		0-1	0-0	2-2	0	1	1	0	2	0	- 1	0	- 1	
10	Kuhlman, Evan		0-3	0-2	0-0	0	2	2	5	0	0	1	0	1	
30	Frederking, Noah		4-6	3-3	1-5	2	3	5	2	12	0	0	0	0	I
_	Team					4	1	5		-			-	_	ļ
	Totals		22-55	9-22	12-24	11	22	33	21	65	10	13	0	8	l
	FG % 1st Half: 10-27 37.	0%	2nd half: 1	2-28 42	9% Gs	me: 2	22-55	400	056						
			2nd half: 0				9-22	403	9%						ž
	FT % 1st Half: 4-8 50	0%	2nd half: 1	3-16 50.	0% Gs	mc:	12-24	500	0%						
(6	Markus Golder	-	4-12	1-5	0-0	0	3	3	1	9	1	2	- 1	- 1	Ī
en co	Player Morlow Codolor	_		FG-FGA			Def		PF 1	TP	A		Blk	Stl	t
33	John Kiser		3-4	0-0	0-0	0	4	4	3	6	1	2	- 1	0	١
14	Jaume Sorolla		1-3	0-0	0.0	1	2	3	3	2	0	- 0	2	0	I
00	Javon Freeman		4-8	0-1	2-2	0	2	2	5	10	1	1	- 1	0	
	Javon Freeman Deion Lavender			0-1 0-0	2-2 4-4	0	6	7	5	10 8	1 4	2	1 0	0	
00									5	10					I
00	Deion Lavender		2-5	0-0	4-4	- 1	6	7 1 4	5	10 8	4	2	0	3	I
00 02 03	Deion Lavender Daniel Sackey		2-5 0-1	0-0 0-1	4-4 0-0	1 0	6	7	5 1 1	10 8 0	4	2	0	3	
00 02 03 04	Deion Lavender Daniel Sackey Bakari Evelyn		2-5 0-1 6-8	0-0 0-1 1-3	4-4 0-0 0-0	1 0 1	6 1 3	7 1 4	5 1 1	10 8 0 13	4 1 0	2 4	0	0 0	
00 02 03 04 21	Deion Lavender Daniel Sackey Bakari Evelyn Derrik Smits		2-5 0-1 6-8 3-5 0-1	0-0 0-1 1-3 0-0 0-0	4-4 0-0 0-0 9-14 0-0	1 0 1 1 0	6 1 3 4	7 1 4 5 4	5 1 1 1 3	10 8 0 13 15	4 1 0	2 4 3	0 0 0	3 0 0 1	
00 02 03 04 21	Deion Lavender Daniel Sackey Bakari Evelyn Derrik Smits Mileek McMillan		2-5 0-1 6-8 3-5	0-0 0-1 1-3 0-0	4-4 0-0 0-0 9-14	1 0 1 1 0	6 1 3 4 4	7 1 4 5 4	5 1 1 1 3	10 8 0 13 15	4 1 0	2 4 3 0	0 0 0	3 0 0	
00 02 03 04 21	Deion Lavender Daniel Sackey Bakari Evelyn Derrik Smits Mileek McMillan Team Totals		2-5 0-1 6-8 3-5 0-1 23-47	0-0 0-1 1-3 0-0 0-0	4-4 0-0 0-0 9-14 0-0	1 0 1 1 0	6 1 3 4 4 0 29	7 1 4 5 4	5 1 1 1 3 2	10 8 0 13 15 0	4 1 0 1 0	2 4 3 0	0 0 0 0	3 0 0 1	
00 02 03 04 21	Deion Lavender Daniel Sackey Bakari Evelyn Derrik Smits Mileck McMillan Team Totals FG % 1st Half: 11-25 44	0%	2-5 0-1 6-8 3-5 0-1 23-47 2nd half: 1	0-0 0-1 1-3 0-0 0-0 2-10 2-22 54	4-4 0-0 0-0 9-14 0-0 15-20 5% G ₂	1 0 1 1 0 1 5 me: 3	6 1 3 4 4 0 29	7 1 4 5 4 1	5 1 1 1 3 2	10 8 0 13 15 0	4 1 0 1 0	2 4 3 0	0 0 0 0	3 0 0 1 0	
00 02 03 04 21	Deion Lavender Daniel Sackey Bakari Evelyn Derrik Smits Mileck McMillan Team Totals FG % 1st Half: 11-25 44	0%	2-5 0-1 6-8 3-5 0-1 23-47 2nd half: 1 2nd half: 1	0-0 0-1 1-3 0-0 0-0 2-10 2-22 54 1-4 25	4-4 0-0 0-0 9-14 0-0 15-20 5% G ₂	1 0 1 1 0 1 5 me: 3	6 1 3 4 4 0 29 23-47 2-10	7 1 4 5 4 1 34	5 1 1 1 3 2 20 9%	10 8 0 13 15 0	4 1 0 1 0	2 4 3 0	0 0 0 0	3 0 0 1 0	
00 02 03 04 21 23	Deion Lavender Daniel Sackey Bakari Evelyn Derrik Smits Mileck McMillan Team Totals FG % ist Half: 11-25 44 SFG % ist Half: 5-6 83	0% 7% 3%	2-5 0-1 6-8 3-5 0-1 23-47 2nd half: 1 2nd half: 1	0-0 0-1 1-3 0-0 0-0 2-10 2-22 54 1-4 25	4-4 0-0 0-0 9-14 0-0 15-20 5% G ₂	1 0 1 1 0 1 5 mc: 3	6 1 3 4 4 0 29 23-47 2-10	7 1 4 5 4 1 34 48: 20:	5 1 1 1 3 2 20 9%	10 8 0 13 15 0	4 1 0 1 0	2 4 3 0	0 0 0 0	3 0 0 1 0	
00 02 03 04 21 23	Deion Lavender Daniel Sackey Bakari Evelyn Derrik Smits Mileck McMillan Team Totals FG % 1st Half: 11-25 44 376 % 1st Half: 16 16 FF7 % 1st Half: 56 83 ściols Nathan Bemis Jeff Malham, T	0% 7% 3% om O'N	2-5 0-1 6-8 3-5 0-1 23-47 2nd half: 1 2nd half: 1 sill	0-0 0-1 1-3 0-0 0-0 2-10 2-22 54 1-4 25	4-4 0-0 0-0 9-14 0-0 15-20 5% G ₂	1 0 1 1 0 1 5 mc: 3	6 1 3 4 4 0 29 23-47 2-10	7 1 4 5 4 1 34 48: 20:	5 1 1 1 3 2 20 9%	10 8 0 13 15 0	4 1 0 1 0	2 4 3 0	0 0 0 0	3 0 0 1 0	
00 02 03 04 21 23 Offi Tec	Deion Lavender Daniel Sackey Bakari Evelyn Derrik Smits Mileck McMillan Team Totals FG % ist Half: 11-25 44 SFG % ist Half: 5-6 83	0% 7% 3% om O'N	2-5 0-1 6-8 3-5 0-1 23-47 2nd half: 1 2nd half: 1 sill	0-0 0-1 1-3 0-0 0-0 2-10 2-22 54 1-4 25	4-4 0-0 0-0 9-14 0-0 15-20 5% G ₂	1 0 1 1 0 1 5 mc: 3	6 1 3 4 4 0 29 23-47 2-10	7 1 4 5 4 1 34 48: 20:	5 1 1 1 3 2 20 9%	10 8 0 13 15 0	4 1 0 1 0	2 4 3 0	0 0 0 0	3 0 0 1 0	
00 02 03 04 21 23 Offi Tec	Deino Lavender Daniel Sackey Bakari Evelyn Dernk Smits Mileck McMilan Team Totals FG % 1st Half 11-25 44 3FG % 1st Half 14-5 44 3FG % 1st Half 14-5 16 sickle Nathan Benni, Jeff Multur, Thinkiel Gode Evansville-None: Valpradance: 2992	0% 7% 3% om O'N araiso-N	2-5 0-1 6-8 3-5 0-1 23-47 2nd half: 1 2nd half: 1 iill one.	0-0 0-1 1-3 0-0 0-0 2-10 2-22 54 1-4 25 0-14 71	4-4 0-0 0-0 9-14 0-0 15-20 5% G ₂	1 0 1 1 0 1 5 mc: 3	6 1 3 4 4 0 29 23-47 2-10	7 1 4 5 4 1 34 48: 20:	5 1 1 1 3 2 20 9%	10 8 0 13 15 0	4 1 0 1 0	2 4 3 0 1	0 0 0 0 0 5	3 0 0 1 0	
00 02 03 04 21 23 Off Tec Ame	Deion Lavender Daniel Sackey Bakart Ferchyn Dernk Smits Milcek McMillan Team Tomis KG 9s te Half 11-25 HG 9s te Half 16-6 HG 9s	0% 7% 3% om O'N araiso-N	2-5 0-1 6-8 3-5 0-1 23-47 2nd half: 1 2nd half: 1 iill one.	0-0 0-1 1-3 0-0 0-0 2-10 2-22 54 1-4 25 0-14 71	4-4 0-0 0-0 9-14 0-0 15-20 5% G ₂	1 0 1 1 5 mmc: 1 mmc: 1	6 1 3 4 4 0 29 23-47 2-10	7 1 4 5 4 1 34 483 200 750	5 1 1 1 3 2 20 9%	10 8 0 13 15 0	4 1 0 1 0	2 4 3 0	0 0 0 0 0	3 0 0 1 0 5	
Off Off Off Tec And	Deino Lavender Daniel Sackey Bakari Evelyn Dernk Smits Mileck McMilan Team Totals FG % 1st Half 11-25 44 3FG % 1st Half 14-5 44 3FG % 1st Half 14-5 16 sickle Nathan Benni, Jeff Multur, Thinkiel Gode Evansville-None: Valpradance: 2992	0% 7% 3% om O'N araiso-N	2-5 0-1 6-8 3-5 0-1 23-47 2nd half: 1 2nd half: 1 iiii one.	0-0 0-1 1-3 0-0 0-0 2-10 2-22 54 1-4 25 0-14 71	4-4 0-0 0-0 9-14 0-0 15-20 5% G ₂	1 0 1 0 1 5 mmc: 2 mmc: 1	6 1 3 4 4 0 29 23-47 2-10 15-20	7 1 4 5 4 1 34 48 20 75	5 1 1 1 1 1 3 2 2 2 2 2 0 9%	10 8 0 13 15 0 63	9	2 4 3 0 1 17	0 0 0 0 0	3 0 0 1 1 0 5 5 5	

2018-19 Valparaiso Men's Basketball Valparaiso Combined Team Statistics (as of Mar 02, 2019) All games

RECORD:	OVERALL	HOME	AWAY	NEUTRAL
ALL GAMES	14-17	8-7	5-8	1-2
CONFERENCE	7-11	4-5	3-6	0-0
NON-CONFERENCE	7-6	4-2	2-2	1-2

					Total		3-Poir	nt	F-Thro	w		Rebou	ınds									
##	Player	gp-gs	min	avg	fg-fga	fg%	3fg-fga	3fg%	ft-fta	ft%	off	def	tot	avg	pf	dq	а	to	blk	stl	pts	avg
21	Derrik Smits	30-25	670	22.3	145-242	.599	0-1	.000	85-138	.616	59	113	172	5.7	90	3	24	62	29	14	375	12.5
35	Ryan Fazekas	20-20	545	27.3	79-172	.459	48-111	.432	29-36	.806	22	54	76	3.8	50	1	18	19	3	5	235	11.8
00	Javon Freeman	31-31	962	31.0	123-274	.449	25-90	.278	67-96	.698	36	95	131	4.2	67	2	62	49	13	56	338	10.9
05	Markus Golder	29-15	711	24.5	99-227	.436	25-81	.309	40-56	.714	36	69	105	3.6	50	0	27	35	7	22	263	9.1
04	Bakari Evelyn	30-14	856	28.5	84-250	.336	48-150	.320	35-46	.761	10	62	72	2.4	59	1	65	63	3	18	251	8.4
02	Deion Lavender	31-18	897	28.9	94-185	.508	9-34	.265	50-66	.758	14	143	157	5.1	28	0	120	65	3	28	247	8.0
14	Jaume Sorolla	25-5	425	17.0	42-84	.500	1-1	1.000	14-24	.583	23	56	79	3.2	61	2	13	24	30	9	99	4.0
03	Daniel Sackey	31-17	559	18.0	43-117	.368	8-34	.235	26-43	.605	4	45	49	1.6	35	0	59	54	0	24	120	3.9
23	Mileek McMillan	28-1	231	8.3	22-57	.386	9-30	.300	24-33	.727	11	31	42	1.5	45	0	7	19	2	3	77	2.8
33	John Kiser	27-9	395	14.6	24-52	.462	5-21	.238	12-16	.750	15	61	76	2.8	31	1	20	12	3	11	65	2.4
12	Langston Stalling	7-0	21	3.0	0-7	.000	0-3	.000	4-4	1.000	1	3	4	0.6	3	0	1	0	1	0	4	0.6
01	Micah Bradford	1-0	3	3.0	0-0	.000	0-0	.000	0-0	.000	0	0	0	0.0	0	0	0	1	0	0	0	0.0
	Team										43	37	80					16				
	Total	31	6275		755-1667	.453	178-556	.320	386-558	.692	274	769	1043	33.6	519	10	416	419	94	190	2074	66.9
	Opponents	31	6277		740-1712	.432	203-607	.334	382-543	.704	283	734	1017	32.8	515	12	377	396	91	219	2065	66.6

TEAM STATISTICS	VALPO	OPP		Date	Opponent		Score	Att.
SCORING	2074	2065	_	11/06/18	CONCORDIA CHICAGO	W	121-65	2098
Points per game	66.9	66.6	!	11/15/18	vs Western Ky.	L	71-83	3620
Scoring margin	+0.3	-	!	11/16/18	vs Monmouth	W	64-53	2830
FIELD GOALS-ATT	755-1667	740-1712	!	11/18/18	vs Wake Forest	L	63-69	639
Field goal pct	.453	.432		11/21/18	SIUE	Wot	75-70	1940
3 POINT FG-ATT	178-556	203-607		11/24/18	at West Virginia	L	76-88	9188
3-point FG pct	.320	.334		11/28/18	at UNLV	W	72-64	7587
3-pt FG made per game	5.7	6.5		12/02/18	UC RIVERSIDE	W	82-73	2112
FREE THROWS-ATT	386-558	382-543		12/04/18	HIGH POINT	L	53-55	2479
Free throw pct	.692	.704		12/08/18	at George Washington	W	82-79	2107
F-Throws made per game	12.5	12.3		12/17/18	BALL ST.	L	61-77	3636
REBOUNDS	1043	1017		12/19/18	at Texas A&M	L	49-71	6684
Rebounds per game	33.6	32.8		12/29/18	PURDUE NORTHWEST	W	97-61	1925
Rebounding margin	+0.8	-	*	01/02/19	ILLINOIS ST.	W	58-56	3818
ASSISTS	416	377	*	01/05/19	at Missouri State	W	82-66	4179
Assists per game	13.4	12.2	*	01/08/19	BRADLEY	W	61-50	2535
TURNOVERS	419	396	*	1/12/19	at Southern Illinois	W	65-61	4671
Turnovers per game	13.5	12.8	*	01/15/19	at Loyola Chicago	L	54-71	3412
Turnover margin	-0.7	-	*	01/19/19	UNI	W	75-66	3160
Assist/turnover ratio	1.0	1.0	*	01/23/19	at Indiana St.	L	53-70	3460
STEALS	190	219	*	01/26/19	DRAKE	L	59-70	4160
Steals per game	6.1	7.1	*	01/29/19	MISSOURI STATE	Lot	54-55	1333
BLOCKS	94	91	*	2/2/19	at Evansville	L	53-64	5805
Blocks per game	3.0	2.9	*	02/05/19	at Illinois St.	W	69-53	4662
ATTENDANCE	42321	72558	*	02/10/19	LOYOLA CHICAGO	L	51-56	5148
Home games-Avg/Game	15-2821	13-5036	*	02/13/19	INDIANA ST.	Lot	82-87	3014
Neutral site-Avg/Game	-	3-2363	*	02/16/19	at Drake	L	79-84	4035
			*	02/20/19	SOUTHERN ILLINOIS	W	55-52	2371
		<u>otals</u>	*	02/23/19	at UNI	L	53-64	3812
		2074	*	02-27-19	at Bradley	L	42-67	5867
Opponents 94	18 1093 24	2065	*	03/02/19	EVANSVILLE	L	63-65	2592

^{! -} Myrtle Beach Invitational (Conway, S.C.) * - Missouri Valley Conference game

2018-19 Valparaiso Men's Basketball Valparaiso Combined Team Statistics (as of Mar 02, 2019) Conference games only

RECORD:	OVERALL	HOME	AWAY	NEUTRAL
ALL GAMES	7-11	4-5	3-6	0-0
CONFERENCE	7-11	4-5	3-6	0-0
NON-CONFERENCE	0-0	0-0	0-0	0-0

					Total		3-Poir	nt	F-Thro	w		Rebou	ınds									
##	Player	gp-gs	min	avg	fg-fga	fg%	3fg-fga	3fg%	ft-fta	ft%	off	def	tot	avg	pf	dq	а	to	blk	stl	pts	avg
21	Derrik Smits	17-13	362	21.3	75-131	.573	0-1	.000	60-99	.606	33	54	87	5.1	52	2	15	35	9	7	210	12.4
00	Javon Freeman	18-18	572	31.8	69-165	.418	14-53	.264	39-54	.722	17	63	80	4.4	38	2	32	29	10	34	191	10.6
35	Ryan Fazekas	7-7	181	25.9	23-50	.460	15-31	.484	6-7	.857	4	13	17	2.4	20	0	2	9	2	2	67	9.6
05	Markus Golder	16-14	409	25.6	48-129	.372	12-47	.255	21-30	.700	16	41	57	3.6	31	0	14	17	3	10	129	8.1
02	Deion Lavender	18-6	487	27.1	57-113	.504	4-14	.286	26-37	.703	10	87	97	5.4	15	0	50	35	2	12	144	8.0
04	Bakari Evelyn	18-2	480	26.7	41-125	.328	27-78	.346	12-16	.750	5	38	43	2.4	33	1	25	33	2	10	121	6.7
03	Daniel Sackey	18-16	401	22.3	32-79	.405	7-23	.304	16-27	.593	4	27	31	1.7	29	0	40	38	0	18	87	4.8
14	Jaume Sorolla	18-5	330	18.3	33-61	.541	1-1	1.000	12-19	.632	12	44	56	3.1	46	1	10	18	25	5	79	4.4
33	John Kiser	17-9	303	17.8	17-42	.405	5-20	.250	6-7	.857	9	45	54	3.2	24	1	16	8	2	8	45	2.6
23	Mileek McMillan	18-0	123	6.8	10-28	.357	5-19	.263	10-11	.909	4	19	23	1.3	24	0	4	11	0	1	35	1.9
12	Langston Stalling	3-0	2	0.7	0-1	.000	0-1	.000	0-0	.000	0	0	0	0.0	0	0	0	0	0	0	0	0.0
	Team										30	18	48					15				
	Total	18	3650		405-924	.438	90-288	.313	208-307	.678	144	449	593	32.9	312	7	208	248	55	107	1108	61.6
	Opponents	18	3650		400-946	.423	120-350	.343	237-324	.731	146	425	571	31.7	279	7	214	220	62	128	1157	64.3

TEAM STATISTICS	VALPO	OPP
SCORING	1108	1157
Points per game	61.6	64.3
Scoring margin	-2.7	-
FIELD GOALS-ATT	405-924	400-946
Field goal pct	.438	.423
3 POINT FG-ATT	90-288	120-350
3-point FG pct	.313	.343
3-pt FG made per game	5.0	6.7
FREE THROWS-ATT	208-307	237-324
Free throw pct	.678	.731
F-Throws made per game	11.6	13.2
REBOUNDS	593	571
Rebounds per game	32.9	31.7
Rebounding margin	+1.2	-
ASSISTS	208	214
Assists per game	11.6	11.9
TURNOVERS	248	220
Turnovers per game	13.8	12.2
Turnover margin	-1.6	-
Assist/turnover ratio	0.8	1.0
STEALS	107	128
Steals per game	5.9	7.1
BLOCKS	55	62
Blocks per game	3.1	3.4
ATTENDANCE	28131	39903
Home games-Avg/Game	9-3126	9-4434
Neutral site-Avg/Game	-	0-0

Score by Periods	1st	2nd	OT	Totals
Valparaiso	523	569	16	1108
Opponents	505	630	22	1157

	Date	Opponent		Score	Att.
×	01/02/19	ILLINOIS ST.	W	58-56	3818
×	01/05/19	at Missouri State	W	82-66	4179
×	01/08/19	BRADLEY	W	61-50	2535
*	1/12/19	at Southern Illinois	W	65-61	4671
*	01/15/19	at Loyola Chicago	L	54-71	3412
*	01/19/19	UNI	W	75-66	3160
*	01/23/19	at Indiana St.	L	53-70	3460
*	01/26/19	DRAKE	L	59-70	4160
×	01/29/19	MISSOURI STATE	Lot	54-55	1333
*	2/2/19	at Evansville	L	53-64	5805
×	02/05/19	at Illinois St.	W	69-53	4662
*	02/10/19	LOYOLA CHICAGO	L	51-56	5148
×	02/13/19	INDIANA ST.	Lot	82-87	3014
*	02/16/19	at Drake	L	79-84	4035
*	02/20/19	SOUTHERN ILLINOIS	W	55-52	2371
*	02/23/19	at UNI	L	53-64	3812
*	02-27-19	at Bradley	L	42-67	5867
*	03/02/19	EVANSVILLE	L	63-65	2592

^{! -} Myrtle Beach Invitational (Conway, S.C.) * - Missouri Valley Conference game

2018-19 Valparaiso Men's Basketball Valparaiso Team Game-by-Game (as of Mar 04, 2019) All games

TEAM STATISTICS

				Total		3-Point	ers	Free thre	ows		Rebou	ınds								
Opponent	Date	Score		fg-fga	pct	3fg-fga	pct	ft-fta	pct	off	def	tot	avg	pf	а	t/o	blk	stl	pts	avg
CONCORDIA CHICAGO	11/06/18	121-65	W	43-66	.652	7-18	.389	28-38	.737	7	41	48	48.0	14	23	10	6	10	121	121.0
vs Western Ky.	11/15/18	71-83	L	24-61	.393	9-31	.290	14-18	.778	13	18	31	39.5	24	15	12	0	5	71	96.0
vs Monmouth	11/16/18	64-53	W	25-50	.500	7-22	.318	7-13	.538	8	25	33	37.3	15	14	18	1	6	64	85.3
vs Wake Forest	11/18/18	63-69	L	23-54	.426	4-19	.211	13-17	.765	9	20	29	35.2	19	13	11	0	6	63	79.8
SIUE	11/21/18	75-70	Wot	24-53	.453	6-17	.353	21-33	.636	12	24	36	35.4	17	14	13	3	5	75	78.8
at West Virginia	11/24/18	76-88	L	30-56	.536	9-20	.450	7-10	.700	6	22	28	34.2	20	19	14	6	3	76	78.3
at UNLV	11/28/18	72-64	W	26-70	.371	5-18	.278	15-18	.833	17	24	41	35.1	13	16	17	4	13	72	77.4
UC RIVERSIDE	12/02/18	82-73	W	33-55	.600	9-18	.500	7-10	.700	8	24	32	34.8	11	17	10	1	2	82	78.0
HIGH POINT	12/04/18	53-55	L	18-55	.327	3-22	.136	14-20	.700	12	24	36	34.9	9	10	9	7	7	53	75.2
at George Washington	12/08/18	82-79	W	30-56	.536	15-27	.556	7-11	.636	7	22	29	34.3	12	21	12	2	5	82	75.9
BALL ST.	12/17/18	61-77	L	20-50	.400	3-16	.188	18-23	.783	7	20	27	33.6	20	9	17	2	4	61	74.5
at Texas A&M	12/19/18	49-71	L	18-53	.340	3-22	.136	10-14	.714	9	21	30	33.3	20	12	16	1	8	49	72.4
PURDUE NORTHWEST	12/29/18	97-61	W	36-64	.563	8-18	.444	17-26	.654	15	35	50	34.6	13	25	12	6	9	97	74.3
ILLINOIS ST.	01/02/19	58-56	W	20-53	.377	7-21	.333	11-20	.550	10	24	34	34.6	14	9	14	1	8	58	73.1
at Missouri State	01/05/19	82-66	W	29-57	.509	12-24	.500	12-18	.667	9	34	43	35.1	22	19	13	1	3	82	73.7
BRADLEY	01/08/19	61-50	W	24-49	.490	8-22	.364	5-9	.556	7	31	38	35.3	18	18	18	3	8	61	72.9
at Southern Illinois	1/12/19	65-61	W	25-52	.481	4-15	.267	11-15	.733	7	21	28	34.9	15	13	7	4	7	65	72.5
at Loyola Chicago	01/15/19	54-71	L	17-40	.425	6-18	.333	14-17	.824	3	18	21	34.1	14	8	14	4	4	54	71.4
UNI	01/19/19	75-66	W	26-51	.510	7-16	.438	16-19	.842	12	22	34	34.1	16	17	14	2	4	75	71.6
at Indiana St.	01/23/19	53-70	L	19-45	.422	2-10	.200	13-16	.813	7	19	26	33.7	14	10	14	3	3	53	70.7
DRAKE	01/26/19	59-70	L	22-58	.379	2-16	.125	13-20	.650	9	25	34	33.7	21	14	13	6	8	59	70.1
MISSOURI STATE	01/29/19	54-55	Lot	19-49	.388	4-12	.333	12-20	.600	8	29	37	33.9	18	11	11	4	5	54	69.4
at Evansville	2/2/19	53-64	L	21-49	.429	2-10	.200	9-17	.529	2	26	28	33.6	17	8	11	2	6	53	68.7
at Illinois St.	02/05/19	69-53	W	28-55	.509	10-23	.435	3-6	.500	5	24	29	33.4	13	18	12	2	8	69	68.7
LOYOLA CHICAGO	02/10/19	51-56	L	18-48	.375	4-13	.308	11-17	.647	8	25	33	33.4	19	10	10	6	4	51	68.0
INDIANA ST.	02/13/19	82-87	Lot	24-48	.500	7-18	.389	27-40	.675	12	25	37	33.5	22	13	21	3	7	82	68.5
at Drake	02/16/19	79-84	L	32-68	.471	3-12	.250	12-16	.750	16	24	40	33.8	19	6	15	0	7	79	68.9
SOUTHERN ILLINOIS	02/20/19	55-52	W	22-51	.431	3-11	.273	8-14	.571	6	26	32	33.7	16	8	15	6	7	55	68.4
at UNI	02/23/19	53-64	L	21-48	.438	5-15	.333	6-10	.600	5	24	29	33.6	17	8	16	2	9	53	67.9
at Bradley	02-27-19	42-67	L	15-56	.268	2-22	.091	10-13	.769	13	23	36	33.6	17	9	13	1	4	42	67.0
EVANSVILLE	03/02/19	63-65	L	23-47	.489	2-10	.200	15-20	.750	5	29	34	33.6	20	9	17	5	5	63	66.9
Valparaiso		2074		755-1667	.453	178-556	.320	386-558	.692	274	769	1043	33.6	519	416	419	94	190	2074	66.9
Opponents		2065		740-1712	.432	203-607	.334	382-543	.704	283	734	1017	32.8	515	377	396	91	219	2065	66.6

Games played: 31 Points/game: 66.9 FG Pct: 45.3 3FG Pct: 32.0 FT Pct: 69.2 Rebounds/game: 33.6 Assists/game: 13.4 Turnovers/game: 13.5 Assist/turnover ratio: 1.0 Steals/game: 6.1

Blocks/game: 3.0

2018-19 Valparaiso Men's Basketball Valparaiso Points-Rebounds-Assists (as of Mar 04, 2019) All games

All games										
				00	01	02	03	04	05	11
Opponent	Date	Score		FREEMAN,JA	BRADFORD,M	LAVENDER,D	SACKEY,DAN	EVELYN,BAK	GOLDER,MAR	STALLING,L
CONCORDIA CHICAGO	11/06/18	121-65	W	22-4-4	DNP	9-3-5	13-4-3	12-5-5	16-5-1	4-3-1
vs Western Ky.	11/15/18	71-83	L	10-1-2	DNP	8-2-7	0-0-0	11-4-4	15-8-1	DNP
vs Monmouth	11/16/18	64-53	W	12-4-3	0-0-0	15-8-5	0-0-0	5-1-3	8-2-1	0-0-0
vs Wake Forest	11/18/18	63-69	L	11-2-1	DNP	6-5-6	2-0-0	3-2-4	5-3-0	DNP
SIUE	11/21/18	75-70	W	11-6-4	DNP	10-9-2	3-1-0	16-0-3	8-5-3	DNP
at West Virginia	11/24/18	76-88	L	9-2-1	DNP	5-6-10	2-0-2	10-4-4	13-5-0	DNP
at UNLV	11/28/18	72-64	W	9-2-3	DNP	9-4-3	4-3-0	13-1-5	10-3-2	DNP
UC RIVERSIDE	12/02/18	82-73	W	8-1-3	DNP	12-7-7	0-4-4	10-4-2	16-2-1	DNP
HIGH POINT	12/04/18	53-55	L	9-7-1	DNP	8-6-4	0-0-0	9-2-3	5-2-0	DNP
at George Washington	12/08/18	82-79	W	15-7-3	DNP	2-2-10	0-0-0	27-2-4	2-0-0	DNP
BALL ST.	12/17/18	61-77	L	7-4-1	DNP	8-1-2	4-1-3	4-3-1	14-4-0	DNP
at Texas A&M	12/19/18	49-71	L	9-4-0	DNP	4-4-4	0-1-1	10-1-2	4-3-1	0-1-0
PURDUE NORTHWEST	12/29/18	97-61	W	15-7-4	DNP	7-3-5	5-4-6	DNP	18-6-3	0-0-0
ILLINOIS ST.	01/02/19	58-56	W	5-6-2	DNP	8-4-3	0-1-1	8-2-1	10-7-0	DNP
at Missouri State	01/05/19	82-66	W	9-4-2	DNP	7-10-5	3-2-3	13-2-3	11-3-2	0-0-0
BRADLEY	01/08/19	61-50	W	17-2-0	DNP	8-5-5	3-3-6	6-4-3	9-8-1	DNP
at Southern Illinois	1/12/19	65-61	W	11-6-3	DNP	9-3-4	4-1-2	3-1-0	10-3-3	DNP
at Loyola Chicago	01/15/19	54-71	L	8-4-2	DNP	4-4-2	7-2-0	0-1-0	16-4-0	DNP
UNI	01/19/19	75-66	W	2-1-4	DNP	7-3-4	7-0-1	14-2-2	13-6-1	DNP
at Indiana St.	01/23/19	53-70	L	6-3-1	DNP	10-7-2	0-2-1	1-0-0	14-3-2	DNP
DRAKE	01/26/19	59-70	L	9-4-4	DNP	2-9-3	13-2-4	8-6-1	3-4-0	DNP
MISSOURI STATE	01/29/19	54-55	L	12-15-1	DNP	8-5-4	10-3-2	11-0-2	DNP	DNP
at Evansville	2/2/19	53-64	L	12-6-0	DNP	4-5-2	10-2-2	3-3-2	12-2-1	0-0-0
at Illinois St.	02/05/19	69-53	W	27-5-4	DNP	2-3-0	4-2-6	6-3-3	8-1-1	0-0-0
LOYOLA CHICAGO	02/10/19	51-56	L	17-2-2	DNP	12-5-4	5-2-2	5-1-0	0-2-0	DNP
INDIANA ST.	02/13/19	82-87	L	4-5-1	DNP	16-4-4	10-1-3	11-4-1	3-1-1	DNP
at Drake	02/16/19	79-84	L	15-3-2	DNP	16-6-0	4-1-2	2-3-2	4-4-0	DNP
SOUTHERN ILLINOIS	02/20/19	55-52	W	8-3-0	DNP	10-7-3	5-3-2	3-0-1	DNP	DNP
at UNI	02/23/19	53-64	L	11-2-1	DNP	9-5-1	0-0-1	9-5-1	5-2-0	DNP
at Bradley	02-27-19	42-67	L	8-7-2	DNP	4-5-0	2-3-1	5-2-3	2-4-1	DNP
EVANSVILLE	03/02/19	63-65	L	10-2-1	DNP	8-7-4	0-1-1	13-4-0	9-3-1	DNP
				14	21	23	33	35		
Opponent	Date	Score		SOROLLA,JA	SMITS,DERR	MCMILLAN,M	KISER,JOHN	FAZEKAS,RY	_	
CONCORDIA CHICAGO	11/06/18	121-65	W	DNP	18-7-0	3-3-2	6-7-2	18-7-0		
vs Western Ky.	11/15/18	71-83	L	DNP	4-2-0	7-3-0	2-2-0	14-4-1		
vs Monmouth	11/16/18	64-53	W	DNP	7-7-1	0-1-0	4-3-1	13-4-0		
vs Wake Forest	11/18/18	63-69	L	DNP	23-7-1	6-0-0	0-2-0	7-5-1		
SIUE	11/21/18	75-70	W	DNP	10-8-1	6-0-0	1-0-0	10-5-1		
at West Virginia	11/24/18	76-88	L	DNP	20-7-0	2-3-0	0-0-0	15-0-2		
at UNLV	11/28/18	72-64	W	2-3-0	20-12-2	DNP	DNP	5-9-1		
UC RIVERSIDE	12/02/18	82-73	W	2-0-0	18-6-0	DNP	2-1-0	14-2-0		
HIGH POINT	12/04/18	53-55	L	0-2-0	14-12-0	DNP	DNP	8-4-2		
at George Washington	12/08/18	82-79	W	0-0-0	11-9-2	3-1-1	DNP	22-8-1		
BALL ST.	12/17/18	61-77	L	3-6-1	2-1-0	0-1-0	0-0-0	19-5-1		

Opponent	Date	Score		SOROLLA,JA	SMITS,DERR	MCMILLAN,M	KISER,JOHN	FAZEKAS,RY
CONCORDIA CHICAGO	11/06/18	121-65	W	DNP	18-7-0	3-3-2	6-7-2	18-7-0
vs Western Ky.	11/15/18	71-83	L	DNP	4-2-0	7-3-0	2-2-0	14-4-1
vs Monmouth	11/16/18	64-53	W	DNP	7-7-1	0-1-0	4-3-1	13-4-0
vs Wake Forest	11/18/18	63-69	L	DNP	23-7-1	6-0-0	0-2-0	7-5-1
SIUE	11/21/18	75-70	W	DNP	10-8-1	6-0-0	1-0-0	10-5-1
at West Virginia	11/24/18	76-88	L	DNP	20-7-0	2-3-0	0-0-0	15-0-2
at UNLV	11/28/18	72-64	W	2-3-0	20-12-2	DNP	DNP	5-9-1
UC RIVERSIDE	12/02/18	82-73	W	2-0-0	18-6-0	DNP	2-1-0	14-2-0
HIGH POINT	12/04/18	53-55	L	0-2-0	14-12-0	DNP	DNP	8-4-2
at George Washington	12/08/18	82-79	W	0-0-0	11-9-2	3-1-1	DNP	22-8-1
BALL ST.	12/17/18	61-77	L	3-6-1	2-1-0	0-1-0	0-0-0	19-5-1
at Texas A&M	12/19/18	49-71	L	2-3-0	8-6-1	6-1-0	2-1-0	4-1-3
PURDUE NORTHWEST	12/29/18	97-61	W	11-9-2	10-1-1	9-6-0	3-6-1	19-5-3
ILLINOIS ST.	01/02/19	58-56	W	3-2-0	10-9-1	0-0-0	0-0-0	14-2-1
at Missouri State	01/05/19	82-66	W	9-6-1	10-7-1	0-2-0	2-2-2	18-3-0
BRADLEY	01/08/19	61-50	W	6-3-2	6-1-1	3-4-0	0-0-0	3-2-0
at Southern Illinois	1/12/19	65-61	W	7-1-0	16-8-1	0-2-0	5-1-0	DNP
at Loyola Chicago	01/15/19	54-71	L	2-3-0	8-1-3	9-1-0	0-1-1	DNP
UNI	01/19/19	75-66	W	4-3-1	21-11-1	0-0-0	7-6-3	DNP
at Indiana St.	01/23/19	53-70	L	2-3-2	14-3-0	0-0-0	6-4-2	DNP
DRAKE	01/26/19	59-70	L	13-4-1	DNP	7-1-0	4-2-1	DNP
MISSOURI STATE	01/29/19	54-55	L	3-6-0	7-4-0	3-0-0	0-1-2	DNP
at Evansville	2/2/19	53-64	L	2-0-0	10-4-1	0-2-0	0-2-0	DNP
at Illinois St.	02/05/19	69-53	W	0-3-0	16-5-0	0-0-1	6-7-3	DNP
LOYOLA CHICAGO	02/10/19	51-56	L	2-4-0	6-3-1	4-2-1	0-9-0	DNP
INDIANA ST.	02/13/19	82-87	L	2-2-0	23-11-1	6-3-1	0-1-1	7-3-0
at Drake	02/16/19	79-84	L	7-6-0	15-6-0	1-0-0	DNP	15-3-0
SOUTHERN ILLINOIS	02/20/19	55-52	W	8-2-2	11-4-0	0-0-0	4-4-0	6-2-0
at UNI	02/23/19	53-64	L	3-3-0	10-3-3	0-1-0	2-3-0	4-2-1
at Bradley	02-27-19	42-67	L	4-2-1	12-2-0	2-1-1	3-7-0	DNP
EVANSVILLE	03/02/19	63-65	L	2-3-0	15-5-1	0-4-0	6-4-1	DNP

2018-19 Valparaiso Men's Basketball Valparaiso Game-by-Game Highs (as of Mar 04, 2019) All games

Opponent	Date	Score	Points	Rebounds	Assists	Steals	Blocked shots
CONCORDIA CHICAGO	11/06/18	121-65	22-Javon Freeman	7-John Kiser Derrik Smits Ryan Fazekas	5-Bakari Evelyn Deion Lavender	3-Javon Freeman	2-Mileek McMillan Derrik Smits
vs Western Ky.	11/15/18	71-83	15-Markus Golder	8-Markus Golder	7-Deion Lavender	2-Javon Freeman	None
vs Monmouth	11/16/18	64-53	15-Deion Lavender	8-Deion Lavender	5-Deion Lavender	2-Bakari Evelyn Javon Freeman	1-Derrik Smits
vs Wake Forest	11/18/18	63-69	23-Derrik Smits	7-Derrik Smits	6-Deion Lavender	2-Deion Lavender	None
SIUE	11/21/18	75-70	16-Bakari Evelyn	9-Deion Lavender	4-Javon Freeman	2-Javon Freeman Markus Golder	1-Markus Golder Derrik Smits John Kiser
at West Virginia	11/24/18	76-88	20-Derrik Smits	7-Derrik Smits	10-Deion Lavender	2-Javon Freeman	5-Derrik Smits
at UNLV	11/28/18	72-64	20-Derrik Smits	12-Derrik Smits	5-Bakari Evelyn	4-Deion Lavender Bakari Evelyn	2-Markus Golder
UC RIVERSIDE	12/02/18	82-73	18-Derrik Smits	7-Deion Lavender	7-Deion Lavender	1-Javon Freeman Daniel Sackey	1-Derrik Smits
HIGH POINT	12/04/18	53-55	14-Derrik Smits	12-Derrik Smits	4-Deion Lavender	3-Javon Freeman	2-Javon Freeman Derrik Smits Jaume Sorolla
at George Washington	12/08/18	82-79	27-Bakari Evelyn	9-Derrik Smits	10-Deion Lavender	2-Mileek McMillan Deion Lavender	2-Derrik Smits
BALL ST.	12/17/18	61-77	19-Ryan Fazekas	6-Jaume Sorolla	3-Daniel Sackey	2-Javon Freeman	1-Markus Golder Jaume Sorolla
at Texas A&M	12/19/18	49-71	10-Bakari Evelyn	6-Derrik Smits	4-Deion Lavender	3-Jaume Sorolla	1-Derrik Smits
PURDUE NORTHWEST	12/29/18	97-61	19-Ryan Fazekas	9-Jaume Sorolla	6-Daniel Sackey	3-Markus Golder	4-Derrik Smits
ILLINOIS ST.	01/02/19	58-56	14-Ryan Fazekas	9-Derrik Smits	3-Deion Lavender	2-Bakari Evelyn Markus Golder Javon Freeman	1-Markus Golder
at Missouri State	01/05/19	82-66	18-Ryan Fazekas	10-Deion Lavender	5-Deion Lavender	2-Javon Freeman	1-Jaume Sorolla
BRADLEY	01/08/19	61-50	17-Javon Freeman	8-Markus Golder	6-Daniel Sackey	3-Javon Freeman	1-Javon Freeman Derrik Smits Bakari Evelyn
at Southern Illinois	1/12/19	65-61	16-Derrik Smits	8-Derrik Smits	4-Deion Lavender	2-Markus Golder Javon Freeman	1-Bakari Evelyn Javon Freeman Derrik Smits Jaume Sorolla
at Loyola Chicago	01/15/19	54-71	16-Markus Golder	4-Javon Freeman Markus Golder Deion Lavender	3-Derrik Smits	2-Deion Lavender	3-Jaume Sorolla
UNI	01/19/19	75-66	21-Derrik Smits	11-Derrik Smits	4-Javon Freeman Deion Lavender	2-Markus Golder	1-Derrik Smits Jaume Sorolla
at Indiana St.	01/23/19	53-70	14-Markus Golder Derrik Smits	7-Deion Lavender	2-Markus Golder Deion Lavender Jaume Sorolla John Kiser	1-John Kiser Javon Freeman Bakari Evelyn	2-Javon Freeman
DRAKE	01/26/19	59-70	13-Jaume Sorolla Daniel Sackey	9-Deion Lavender	4-Daniel Sackey Javon Freeman	4-Daniel Sackey	5-Jaume Sorolla
MISSOURI STATE	01/29/19	54-55	12-Javon Freeman	15-Javon Freeman	4-Deion Lavender	2-Javon Freeman Jaume Sorolla	3-Jaume Sorolla
at Evansville	2/2/19	53-64	12-Markus Golder Javon Freeman	6-Javon Freeman	2-Daniel Sackey Bakari Evelyn Deion Lavender	2-Bakari Evelyn Javon Freeman	1-Jaume Sorolla Derrik Smits
at Illinois St.	02/05/19	69-53	27-Javon Freeman	7-John Kiser	6-Daniel Sackey	3-John Kiser Javon Freeman	1-John Kiser Javon Freeman

2018-19 Valparaiso Men's Basketball Valparaiso Game-by-Game Highs (as of Mar 04, 2019) All games

Opponent	Date	Score	Points	Rebounds	Assists	Steals	Blocked shots
LOYOLA CHICAGO	02/10/19	51-56	17-Javon Freeman	9-John Kiser	4-Deion Lavender	2-Javon Freeman	3-Jaume Sorolla
INDIANA ST.	02/13/19	82-87	23-Derrik Smits	11-Derrik Smits	4-Deion Lavender	4-Daniel Sackey	1-Derrik Smits Markus Golder Ryan Fazekas
at Drake	02/16/19	79-84	16-Deion Lavender	6-Derrik Smits Jaume Sorolla Deion Lavender	2-Bakari Evelyn Javon Freeman Daniel Sackey	5-Javon Freeman	None
SOUTHERN ILLINOIS	02/20/19	55-52	11-Derrik Smits	7-Deion Lavender	3-Deion Lavender	3-Deion Lavender	3-Jaume Sorolla
at UNI	02/23/19	53-64	11-Javon Freeman	5-Bakari Evelyn Deion Lavender	3-Derrik Smits	3-Javon Freeman	1-Javon Freeman Jaume Sorolla
at Bradley	02-27-19	42-67	12-Derrik Smits	7-John Kiser Javon Freeman	3-Bakari Evelyn	3-Bakari Evelyn	1-Jaume Sorolla
EVANSVILLE	03/02/19	63-65	15-Derrik Smits	7-Deion Lavender	4-Deion Lavender	3-Deion Lavender	2-Jaume Sorolla

2018-19 Valparaiso Men's Basketball Valparaiso Team Game-by-Game Comparison (as of Mar 04, 2019) All games

Opponent	1st 2nd	Score	Mar	Total FG	FG Pct	3-Pointers	3FG Pct	Free Throws	FT Pct	Rebo	unds	Assist	T/Over	Block	Steal	Fouls
CONCORDIA CHICAGO	63/31 58/34	121-65	+56	43-66/23-73	.652/.315	7-18/8-30	.389/.267	28-38/11-15	.737/.733	48/33	+15	23/15	10/18	6/0	10/7	14/27
Western Ky.	39/49 32/34	71-83	(12)	24-61/27-53	.393/.509	9-31/9-17	.290/.529	14-18/20-33	.778/.606	31/41	(10)	15/13	12/14	0/4	5/8	24/19
Monmouth	29/23 35/30	64-53	+11	25-50/21-53	.500/.396	7-22/4-18	.318/.222	7-13/7-9	.538/.778	33/30	+3	14/6	18/12	1/1	6/7	15/15
Wake Forest	30/33 33/36	63-69	(6)	23-54/23-52	.426/.442	4-19/7-16	.211/.438	13-17/16-22	.765/.727	29/37	(8)	13/13	11/15	0/0	6/3	19/16
SIUE	31/33 37/3	75-70	+5	24-53/29-63	.453/.460	6-17/4-21	.353/.190	21-33/8-15	.636/.533	36/39	(3)	14/10	13/15	3/1	5/7	17/27
West Virginia	36/39 40/49	76-88	(12)	30-56/32-65	.536/.492	9-20/7-17	.450/.412	7-10/17-22	.700/.773	28/35	(7)	19/17	14/7	6/2	3/6	20/11
UNLV	31/35 41/29	72-64	+8	26-70/27-66	.371/.409	5-18/3-17	.278/.176	15-18/7-9	.833/.778	41/45	(4)	16/10	17/25	4/7	13/8	13/19
UC RIVERSIDE	44/35 38/38	82-73	+9	33-55/26-59	.600/.441	9-18/10-23	.500/.435	7-10/11-13	.700/.846	32/24	+8	17/11	10/8	1/2	2/6	11/13
HIGH POINT	24/23 29/32	53-55	(2)	18-55/24-56	.327/.429	3-22/2-13	.136/.154	14-20/5-6	.700/.833	36/37	(1)	10/7	9/12	7/3	7/6	9/18
George Washington	42/44 40/3	82-79	+3	30-56/31-53	.536/.585	15-27/7-18	.556/.389	7-11/10-19	.636/.526	29/26	+3	21/17	12/10	2/3	5/9	12/13
BALL ST.	25/35 36/42	61-77	(16)	20-50/29-57	.400/.509	3-16/4-15	.188/.267	18-23/15-23	.783/.652	27/35	(8)	9/18	17/10	2/0	4/10	20/22
Texas A&M	18/34 31/3	49-71	(22)	18-53/26-53	.340/.491	3-22/9-26	.136/.346	10-14/10-18	.714/.556	30/38	(8)	12/13	16/16	1/5	8/8	20/15
PURDUE NORTHWEST	48/29 49/32	97-61	+36	36-64/22-63	.563/.349	8-18/9-26	.444/.346	17-26/8-15	.654/.533	50/26	+24	25/13	12/14	6/1	9/6	13/21
ILLINOIS ST.	26/26 32/30	58-56	+2	20-53/22-49	.377/.449	7-21/7-19	.333/.368	11-20/5-9	.550/.556	34/35	(1)	9/13	14/17	1/4	8/5	14/19
Missouri State	46/24 36/42	82-66	+16	29-57/23-63	.509/.365	12-24/6-29	.500/.207	12-18/14-22	.667/.636	43/32	+11	19/10	13/6	1/6	3/5	22/15
BRADLEY	31/18 30/32	61-50	+11	24-49/17-55	.490/.309	8-22/5-18	.364/.278	5-9/11-14	.556/.786	38/29	+9	18/7	18/14	3/3	8/9	18/16
Southern Illinois	32/25 33/36	65-61	+4	25-52/25-65	.481/.385	4-15/8-22	.267/.364	11-15/3-7	.733/.429	28/45	(17)	13/14	7/13	4/4	7/7	15/14
Loyola Chicago	23/33 31/38	54-71	(17)	17-40/24-45	.425/.533	6-18/8-15	.333/.533	14-17/15-19	.824/.789	21/26	(5)	8/15	14/11	4/1	4/8	14/14
UNI	36/30 39/36	75-66	+9	26-51/21-48	.510/.438	7-16/7-24	.438/.292	16-19/17-20	.842/.850	34/20	+14	17/11	14/10	2/4	4/9	16/16
Indiana St.	21/32 32/38	53-70	(17)	19-45/26-51	.422/.510	2-10/6-15	.200/.400	13-16/12-14	.813/.857	26/27	(1)	10/13	14/8	3/0	3/9	14/14
DRAKE	26/29 33/4	59-70	(11)	22-58/24-51	.379/.471	2-16/7-22	.125/.318	13-20/15-23	.650/.652	34/39	(5)	14/15	13/17	6/7	8/3	21/16
MISSOURI STATE	25/25 24/24	54-55	(1)	19-49/17-55	.388/.309	4-12/7-17	.333/.412	12-20/14-16	.600/.875	37/35	+2	11/6	11/10	4/4	5/2	18/17
Evansville	27/24 26/40	53-64	(11)	21-49/21-49	.429/.429	2-10/7-20	.200/.350	9-17/15-21	.529/.714	28/35	(7)	8/15	11/10	2/2	6/8	17/15
Illinois St.	41/24 28/29	69-53	+16	28-55/18-45	.509/.400	10-23/7-25	.435/.280	3-6/10-14	.500/.714	29/23	+6	18/8	12/17	2/1	8/7	13/11
LOYOLA CHICAGO	24/22 27/3	51-56	(5)	18-48/19-44	.375/.432	4-13/5-13	.308/.385	11-17/13-19	.647/.684	33/29	+4	10/10	10/9	6/3	4/4	19/14
INDIANA ST.	36/39 35/32	82-87	(5)	24-48/27-63	.500/.429	7-18/8-19	.389/.421	27-40/25-28	.675/.893	37/29	+8	13/13	21/12	3/3	7/12	22/24
Drake	32/38 47/46	79-84	(5)	32-68/29-61	.471/.475	3-12/7-20	.250/.350	12-16/19-22	.750/.864	40/32	+8	6/17	15/12	0/5	7/8	19/15
SOUTHERN ILLINOIS	24/28 31/24	55-52	+3	22-51/19-49	.431/.388	3-11/4-15	.273/.267	8-14/10-18	.571/.556	32/36	(4)	8/11	15/19	6/6	7/9	16/14
UNI	23/30 30/34	53-64	(11)	21-48/22-50	.438/.440	5-15/5-15	.333/.333	6-10/15-17	.600/.882	29/31	(2)	8/10	16/12	2/2	9/8	17/11
Bradley	22/31 20/36	42-67	(25)	15-56/24-48	.268/.500	2-22/7-20	.091/.350	10-13/12-17	.769/.706	36/35	+1	9/16	13/10	1/7	4/7	17/13
EVANSVILLE	28/27 35/38	63-65	(2)	23-47/22-55	.489/.400	2-10/9-22	.200/.409	15-20/12-24	.750/.500	34/33	+1	9/10	17/13	5/0	5/8	20/21

Note: Game totals are displayed in the format TEAM/OPPONENT for each category

Individual Career History

					Bakari Evelyn															
			Total 3-F		3-Point	3-Point F-Throws		Rebounds									Scori	ng		
Season	gp-gs	min/avg	fg-fga	pct	fg-fga	pct	ft-fta	pct	off	def	tot	avg	pf	fo	ast	to	blk	stl	pts	avg
2015-16*	18-0	88/4.9	7-23	.304	2-15	.133	8-8	1.000	2	7	9	0.5	14	0	4	8	0	0	24	1.3
2017-18	32-32	1006/31.4	140-312	.449	57-149	.383	65-85	.765	8	90	98	3.1	71	0	93	88	3	44	402	12.6
2018-19	30-14	856/28.5	84-250	.336	48-150	.320	35-46	.761	10	62	72	2.4	59	1	65	63	3	18	251	8.4
TOTAL	62-46	1862/30.0	224-562	.399	105-299	.351	100-131	.763	18	152	170	2.7	130	1	158	151	6	62	653	10.5
All*	80-46	1950/24.4	231-585	.395	107-314	.341	108-139	.777	20	159	179	2.2	144	1	162	159	6	62	677	8.5

^{*} Statistics from prior team/school

						Ryan Fazekas														
			Total		3-Point	-	F-Throw	s	Rebounds			- 1							Scori	ing
Season	gp-gs	min/avg	fg-fga	pct	fg-fga	pct	ft-fta	pct	off	def	tot	avg	pf	fo	ast	to	blk	stl	pts	avg
2015-16*	25-12	511/20.4	46-124	.371	33-95	.347	14-19	.737	21	45	66	2.6	35	0	9	8	5	11	139	5.6
2016-17*	30-7	353/11.8	31-80	.388	22-59	.373	6-9	.667	0	33	33	1.1	28	0	9	5	2	11	90	3.0
2018-19	20-20	545/27.3	79-172	.459	48-111	.432	29-36	.806	22	54	76	3.8	50	1	18	19	3	5	235	11.8
TOTAL	20-20	545/27.3	79-172	.459	48-111	.432	29-36	.806	22	54	76	3.8	50	1	18	19	3	5	235	11.8
All*	75-39	1409/18.8	156-376	.415	103-265	.389	49-64	.766	43	132	175	2.3	113	1	36	32	10	27	464	6.2

^{*} Statistics from prior team/school

* Statistics from prior team/school																				
					Javon Freeman															
			Total		3-Point F-Throws		Rebounds									Scorii	ng			
Season	gp-gs	min/avg	fg-fga	pct	fg-fga	pct	ft-fta	pct	off	def	tot	avg	pf	fo	ast	to	blk	stl	pts	avg
2018-19	31-31	962/31.0	123-274	.449	25-90	.278	67-96	.698	36	95	131	4.2	67	2	62	49	13	56	338	10.9
TOTAL	31-31	962/31.0	123-274	.449	25-90	.278	67-96	.698	36	95	131	4.2	67	2	62	49	13	56	338	10.9
							Markus G	Golder												
			Total		3-Point F-Throws		Rebounds										Scori	ng		
Season	gp-gs	min/avg	fg-fga	pct	fg-fga	pct	ft-fta	pct	off	def	tot	avg	pf	fo	ast	to	blk	stl	pts	avg
2017-18	32-5	724/22.6	109-221	.493	33-77	.429	54-65	.831	27	111	138	4.3	74	3	41	50	16	26	305	9.5
2018-19	29-15	711/24.5	99-227	.436	25-81	.309	40-56	.714	36	69	105	3.6	50	0	27	35	7	22	263	9.1
TOTAL	61-20	1435/23.5	208-448	.464	58-158	.367	94-121	.777	63	180	243	4.0	124	3	68	85	23	48	568	9.3
John Missy																				
John Kiser																				
			Total		3-Point		F-Throw	s		Rebo	ounds								Scori	ng
Season	gp-gs	min/avg	fg-fga	pct	3-Point fg-fga	pct	F-Throw ft-fta	pct	off	def	tot	avg	pf	fo	ast	to	blk	stl	Scorii pts	avg
2016-17	25-1	245/9.8	fg-fga 18-32	.563	fg-fga 1-9	.111	ft-fta 8-10	pct .800	17	def 36	tot 53	2.1	27	0	16	6	6	4	pts 45	avg 1.8
2016-17 2017-18	25-1 26-3	245/9.8 472/18.2	fg-fga 18-32 19-48	.563 .396	fg-fga 1-9 9-26	.111	8-10 25-33	.800 .758	17 27	def 36 69	53 96	2.1 3.7	27 45	0	16 23	6 12	6 6	4 12	pts 45 72	1.8 2.8
2016-17 2017-18 2018-19	25-1 26-3 27-9	245/9.8 472/18.2 395/14.6	fg-fga 18-32 19-48 24-52	.563 .396 .462	fg-fga 1-9 9-26 5-21	.111 .346 .238	8-10 25-33 12-16	.800 .758 .750	17 27 15	36 69 61	53 96 76	2.1 3.7 2.8	27 45 31	0 1 1	16 23 20	6 12 12	6 6 3	4 12 11	pts 45 72 65	1.8 2.8 2.4
2016-17 2017-18	25-1 26-3	245/9.8 472/18.2	fg-fga 18-32 19-48	.563 .396	fg-fga 1-9 9-26	.111	8-10 25-33	.800 .758	17 27	def 36 69	53 96	2.1 3.7	27 45	0	16 23	6 12	6 6	4 12	pts 45 72	1.8 2.8
2016-17 2017-18 2018-19	25-1 26-3 27-9	245/9.8 472/18.2 395/14.6	fg-fga 18-32 19-48 24-52	.563 .396 .462	fg-fga 1-9 9-26 5-21	.111 .346 .238 .268	8-10 25-33 12-16	.800 .758 .750 .763	17 27 15 59	36 69 61	53 96 76	2.1 3.7 2.8	27 45 31	0 1 1	16 23 20	6 12 12	6 6 3	4 12 11	pts 45 72 65	1.8 2.8 2.4
2016-17 2017-18 2018-19	25-1 26-3 27-9	245/9.8 472/18.2 395/14.6	fg-fga 18-32 19-48 24-52	.563 .396 .462	fg-fga 1-9 9-26 5-21	.111 .346 .238 .268	8-10 25-33 12-16 45-59	.800 .758 .750 .763	17 27 15 59	36 69 61 166	53 96 76	2.1 3.7 2.8	27 45 31	0 1 1	16 23 20	6 12 12	6 6 3	4 12 11	pts 45 72 65	1.8 2.8 2.4 2.3
2016-17 2017-18 2018-19	25-1 26-3 27-9	245/9.8 472/18.2 395/14.6	fg-fga 18-32 19-48 24-52 61-132	.563 .396 .462	fg-fga 1-9 9-26 5-21 15-56	.111 .346 .238 .268	8-10 25-33 12-16 45-59 Deion Lav	.800 .758 .750 .763	17 27 15 59	36 69 61 166	53 96 76 225	2.1 3.7 2.8	27 45 31	0 1 1	16 23 20	6 12 12	6 6 3	4 12 11	9ts 45 72 65 182	1.8 2.8 2.4 2.3
2016-17 2017-18 2018-19 TOTAL	25-1 26-3 27-9 78-13	245/9.8 472/18.2 395/14.6 1112/14.3	fg-fga 18-32 19-48 24-52 61-132	.563 .396 .462 .462	fg-fga 1-9 9-26 5-21 15-56	.111 .346 .238 .268	ft-fta 8-10 25-33 12-16 45-59 Deion Lav	901 .800 .758 .750 .763 /ender	17 27 15 59	36 69 61 166	53 96 76 225	2.1 3.7 2.8 2.9	27 45 31 103	0 1 1 2	16 23 20 59	6 12 12 30	6 6 3 15	4 12 11 27	9ts 45 72 65 182 Scorii	1.8 2.8 2.4 2.3
2016-17 2017-18 2018-19 TOTAL	25-1 26-3 27-9 78-13	245/9.8 472/18.2 395/14.6 1112/14.3	fg-fga 18-32 19-48 24-52 61-132 Total fg-fga	.563 .396 .462 .462	fg-fga 1-9 9-26 5-21 15-56 3-Point fg-fga	.111 .346 .238 .268	ft-fta 8-10 25-33 12-16 45-59 Deion Lav F-Throw ft-fta	pct .800 .758 .750 .763 .763 .763 .763 .763 .763 .763 .763	17 27 15 59	def 36 69 61 166 Rebo def 71 83	tot 53 96 76 225 bunds tot 80 91	2.1 3.7 2.8 2.9 avg 2.5 2.8	27 45 31 103	0 1 1 2	16 23 20 59 ast 26 113	6 12 12 30 to 36 65	6 6 3 15	4 12 11 27 stl	9ts 45 72 65 182 Scoring pts	1.8 2.8 2.4 2.3 ng avg 6.6 6.2
2016-17 2017-18 2018-19 TOTAL Season 2014-15* 2016-17* 2017-18*	25-1 26-3 27-9 78-13 gp-gs 32-13 33-14 19-0	245/9.8 472/18.2 395/14.6 1112/14.3 min/avg 733/22.9 773/23.4 212/11.2	fg-fga 18-32 19-48 24-52 61-132 Total fg-fga 74-171 73-184 22-40	.563 .396 .462 .462 .462 .433 .397 .550	fg-fga 1-9 9-26 5-21 15-56 3-Point fg-fga 24-76 7-40 0-2	.111 .346 .238 .268 .268 .268	ft-fta 8-10 25-33 12-16 45-59 Deion Lav F-Throw ft-fta 38-46 50-69 10-18	pct .800 .758 .750 .763 .763 .763 .763 .763 .763 .765 .725 .556	17 27 15 59 off 9 8 4	def 36 69 61 166 Rebo def 71 83 32	tot 53 96 76 225 bunds tot 80 91 36	2.1 3.7 2.8 2.9 avg 2.5 2.8 1.9	27 45 31 103 pf 33 52 10	0 1 1 2 fo 0 2 0	16 23 20 59 ast 26 113 27	6 12 12 30 to 36 65 14	6 6 3 15 blk 1 2 0	4 12 11 27 stl 14 25 5	9ts 45 72 65 182 Scorin 9ts 210 203 54	1.8 2.8 2.4 2.3 ng avg 6.6 6.2 2.8
2016-17 2017-18 2018-19 TOTAL Season 2014-15* 2016-17*	25-1 26-3 27-9 78-13 gp-gs 32-13 33-14	245/9.8 472/18.2 395/14.6 1112/14.3 min/avg 733/22.9 773/23.4 212/11.2 897/28.9	fg-fga 18-32 19-48 24-52 61-132 Total fg-fga 74-171 73-184 22-40 94-185	.563 .396 .462 .462 .462	fg-fga 1-9 9-26 5-21 15-56 3-Point fg-fga 24-76 7-40 0-2 9-34	.111 .346 .238 .268 .268 .268 .316 .175 .000 .265	ft-fta 8-10 25-33 12-16 45-59 Deion Lav F-Throw ft-fta 38-46 50-69 10-18 50-66	pct .800 .758 .750 .763 vender s pct .826 .725 .556 .758	17 27 15 59 off 9 8	def 36 69 61 166 Rebo def 71 83	tot 53 96 76 225 bunds tot 80 91	2.1 3.7 2.8 2.9 avg 2.5 2.8 1.9 5.1	27 45 31 103 pf 33 52 10 28	0 1 1 2 fo 0 2	16 23 20 59 ast 26 113 27 120	6 12 12 30 to 36 65 14 65	6 6 3 15 blk 1 2 0 3	4 12 11 27 stl 14 25 5 28	9ts 45 72 65 182 Scorii 9ts 210 203	1.8 2.8 2.4 2.3 ng avg 6.6 6.2
2016-17 2017-18 2018-19 TOTAL Season 2014-15* 2016-17* 2017-18*	25-1 26-3 27-9 78-13 gp-gs 32-13 33-14 19-0	245/9.8 472/18.2 395/14.6 1112/14.3 min/avg 733/22.9 773/23.4 212/11.2	fg-fga 18-32 19-48 24-52 61-132 Total fg-fga 74-171 73-184 22-40	.563 .396 .462 .462 .462 .433 .397 .550	fg-fga 1-9 9-26 5-21 15-56 3-Point fg-fga 24-76 7-40 0-2	.111 .346 .238 .268 .268 .268	ft-fta 8-10 25-33 12-16 45-59 Deion Lav F-Throw ft-fta 38-46 50-69 10-18	pct .800 .758 .750 .763 .763 .763 .763 .763 .763 .765 .725 .556	17 27 15 59 off 9 8 4	def 36 69 61 166 Rebo def 71 83 32	tot 53 96 76 225 bunds tot 80 91 36	2.1 3.7 2.8 2.9 avg 2.5 2.8 1.9	27 45 31 103 pf 33 52 10	0 1 1 2 fo 0 2 0	16 23 20 59 ast 26 113 27	6 12 12 30 to 36 65 14	6 6 3 15 blk 1 2 0	4 12 11 27 stl 14 25 5	9ts 45 72 65 182 Scorin 9ts 210 203 54	1.8 2.8 2.4 2.3 ng avg 6.6 6.2 2.8

^{*} Statistics from prior team/school

Individual Career History

Mileek McMillan																				
		1	Total		3-Point F-Throws			Rebo	unds	- 1							Scori	ng		
Season	gp-gs	min/avg	fg-fga	pct	fg-fga	pct	ft-fta	pct	off	def	tot	avg	pf	fo	ast	to	blk	stl	pts	avg
2017-18	32-18	338/10.6	36-87	.414	16-44	.364	14-18	.778	8	38	46	1.4	64	2	11	36	7	5	102	3.2
2018-19	28-1	231/8.3	22-57	.386	9-30	.300	24-33	.727	11	31	42	1.5	45	0	7	19	2	3	77	2.8
TOTAL	60-19	569/9.5	58-144	.403	25-74	.338	38-51	.745	19	69	88	1.5	109	2	18	55	9	8	179	3.0
							Daniel Sa	ackey												
		1		1		1	F 71	1				1						ı		
_			Total		3-Point		F-Throw			Rebounds			_	_					Scori	•
Season	gp-gs	min/avg	fg-fga	pct	fg-fga	pct	ft-fta	pct	off	def	tot	avg	pf_	fo_	ast	to	blk	stl	pts	
2018-19	31-17	559/18.0	43-117	.368	8-34	.235	26-43	.605	4	45	49	1.6	35	0	59	54	0	24	120	3.9
TOTAL	31-17	559/18.0	43-117	.368	8-34	.235	26-43	.605	4	45	49	1.6	35	0	59	54	0	24	120	3.9
							Derrik S	mits												
		1	Total		3-Point	1	F-Throw	<u> </u>		Rebo	unds	1						1	Scori	na
Season	gp-gs	min/avg	fg-fga	pct	fg-fga	pct	ft-fta	pct			def tot		pf	fo	ast	to	blk	stl	pts	avg
2016-17	33-15	424/12.8	48-100	.480	0-3	.000	16-38	.421	24	47	71	2.2	75	2	25	36	17	4	112	3.4
2017-18	32-18	570/17.8	91-160	.569	0-0	.000	57-87	.655	43	71	114	3.6	76	1	23	62	21	6	239	7.5
2018-19	30-25	670/22.3	145-242	.599	0-1	.000	85-138	.616	59	113	172	5.7	90	3	24	62	29	14	375	12.5
TOTAL	95-58	1664/17.5	284-502	.566	0-4	.000	158-263	.601	126	231	357	3.8	241	6	72	160	67	24	726	7.6
							Jaume S	orolla												
		1		1		1		1				1						1		
			Total		3-Point		F-Throw	s			unds								Scori	ng
Season	gp-gs	min/avg	fg-fga	pct	fg-fga	pct	ft-fta	pct	off	def	tot	avg	pf	fo	ast	to	blk	stl	pts	avg
2016-17	32-9	611/19.1	65-136	.478	0-1	.000	35-50	.700	51	89	140	4.4	63	1	21	26	30	5	165	5.2
2017-18	30-14	488/16.3	55-101	.545	0-1	.000	37-48	.771	44	59	103	3.4	74	2	7	25	32	11	147	4.9
2018-19	25-5	425/17.0	42-84	.500		1.000	14-24	.583	23 118	56 204	79 322	3.2 3.7	61 198	2 5	13 41	24 75	30 92	9 25	99 411	4.0 4.7
TOTAL	87-28	1524/17.5	162-321	.505	1-3	.333	86-122	.705	110	204	322	3.7	190	Э	41	75	92	20	411	4.7
							_angston \$	Stallin	g											
			Total		3-Point		F-Throw	s		Rebo	unds								Scori	ng
Season	gp-gs	min/avg	fg-fga	pct	fg-fga	pct	ft-fta	pct	off	def	tot	avg	pf	fo	ast	to	blk	stl	pts	avg
2018-19	7-0	21/3.0	0-7	.000	0-3	.000	4-4	1.000	1	3	4	0.6	3	0	1	0	1	0	4	0.6
TOTAL	7-0	21/3.0	0-7	.000	0-3	.000	4-4	1.000	1	3	4	0.6	3	0	1	0	1	0	4	0.6