

# Men's Basketball Game Notes

Contact: AARON LEAVITT Aaron.Leavitt@valpo.edu **Office:** 219.464.6953 **Cell:** 219.476.6680 www.valpoathletics.com Valpo Sports Media Relations Athletics-Recreation Center 1009 Union Street Valparaiso IN 46383

## 2018-19 Schedule and Results

Date	Opponent	Time/Result
Nov. 1	Indianapolis [exhibition]	L 60-57
Nov. 6	Concordia University Chica	ago W 121-65
Nov. 15	vs. Western Kentucky !	L 83-71
Nov. 16	vs. Monmouth !	W 64-53
Nov. 18	vs. Wake Forest !	L 69-63
Nov. 21	SIUE	W 75-70 (ot)
Nov. 24	at West Virginia #	L 88-76
Nov. 28	at UNLV \$	W 72-64
Dec. 2	UC Riverside	W 82-73
Dec. 4	High Point	L 55-53
Dec. 8	at George Washington	W 82-79
Dec. 17	Ball State	L 77-61
Dec. 19	at Texas A&M	L 71-49
Dec. 29	Purdue Northwest	W 97-61
Jan. 2	Illinois State *	W 58-56
Jan. 5	at Missouri State *	W 82-66
Jan. 8	Bradley *	W 61-50
Jan. 12	at Southern Illinois *	W 65-61
Jan. 15	at Loyola *	L 71-54
Jan. 19	UNI *	W 75-66
Jan. 23	at Indiana State *	L 70-53
Jan. 26	Drake *	L 70-59
Jan. 29	Missouri State *	L 55-54 (ot)
Feb. 2	at Evansville *	L 64-53
Feb. 5	at Illinois State *	W 69-53
Feb. 10	Loyola *	L 56-51
Feb. 13	Indiana State *	L 87-82 (ot)
Feb. 16	at Drake *	2 p.m.
Feb. 20	Southern Illinois *	7 p.m.
Feb. 23	at UNI *	7 p.m.
Feb. 27	at Bradley *	7 p.m.
Mar. 2	Evansville *	1 p.m.
Mar. 7-10	at State Farm MVC Tourna (St. Louis, Mo.)	ament
	(50. 150015, 100.)	

All times Central. Home games in bold and played at Athletics-Recreation Center. ! – Myrtle Beach Invitational (Conway, S.C.) # - Myrtle Beach Invitational non-bracketed game \$ - Mountain West/Missouri Valley Challenge \* - indicates Missouri Valley Conference game

## Valparaiso (13-13, 6-7 MVC) Game #27 - Saturday, Feb. 16, 2019 - 2 p.m. at Drake (19-7, 8-5 MVC) Knapp Center (7,152) - Des Moines, Iowa

**Next Up in Valpo Basketball:** The Valparaiso University men's basketball team faces three road tests in its next four games, starting on Saturday afternoon as Valpo heads to Des Moines to take on one of the MVC's hottest teams in Drake. Valpo is in search of its fourth road win in conference play.

Last Time Out: Career nights from junior Derrik Smits and senior Deion Lavender were not enough Wednesday evening for Valpo to come out victorious, as Valpo dropped its second overtime home game of MVC play to Indiana State, 87-82. Valpo had two shots to potentially win the game at the end of regulation, but then never led in overtime. Smits finished with 23 points and 11 rebounds, while Lavender scored 16 points.

#### Following Valpo Basketball: Video – ESPN3

*Radio* – WVUR (95.1 FM, Valparaiso) – Todd Ickow and Aaron Leavitt Links for the video, audio and live stats will be available at ValpoAthletics.com.

**Head Coach Matt Lottich:** Matt Lottich (52-39) is in his sixth season overall at Valpo and third as head coach in 2018-19. Lottich led Valpo to 15 victories in his second season in charge in 2017-18 and guided the the program through the transition to the MVC, which ended the campaign ranked eighth nationally in conference RPI. In his first year as head coach, Lottich guided Valpo to its fifth Horizon League regular season championship in the last six years as he led the team to 24 wins and an at-large berth into the NIT.

**Series Notes:** While Valpo and Drake have shared membership in the Pioneer Football League since 1993, they became members of the same all-sports conference for the first time last year. The history on the hardwood, while it dates back to 1944, is sparse - the two programs have met just nine times on the basketball court, including just once in a 50-year span prior to their two MVC meetings last year. The Crusaders hold a 6-3 advantage in the series, but Drake came out victorious at the ARC earlier this year, 70-59, in a game which Valpo played most of without its three leading scorers.



Valpo Men's Basketball

#GoValpo





## **Men's Basketball Game Notes**

Contact: AARON LEAVITT Aaron.Leavitt@valpo.edu Office: 219.464.6953 Cell: 219.476.6680 www.valpoathletics.com

Valpo Sports Media Relations Athletics-Recreation Center 1009 Union Street Valparaiso IN 46383

#### @ValpoBasketball...

#### ...and @ValleyHoops

- Valpo was selected to finish in seventh place in the MVC preseason poll with 173 points.

- Valpo has finished worse in the final standings than its preseason projection just once in the last eight years.

- Valpo is looking to buck MVC history this year - in 110 years of Valley basketball, only 28 teams have gone from last place one year to an upper division finish the following year.

#### ...looking back at last year

Valpo went 15-17 in its first season as a member of the Missouri Valley Conference.
The Brown and Gold posted a 6-12 record in MVC play in a conference which ended the season ranked eighth in the nation in conference RPI.

- The 2017-18 campaign marked the first time in the last eight years that Valpo has not earned a bid to postseason tournament play.

- Sophomore Bakari Evelyn was named to the MVC's All-Newcomer Team, while sophomore Markus Golder earned a spot on the conference's All-Bench Team.

#### ... in the loss to Indiana State

Neither team led by more than three points for the final nine minutes of regulation.
Holding the lead inside the final four minutes, Valpo misfired on five consecutive free throw attempts to allow Indiana State to stay within striking distance.

Valpo's Ryan Fazekas hit two free throws with 46 seconds to play in regulation to give the Crusaders a two-point lead, but Indiana State hit a pair with 33.4 to play to tie.
Valpo got a pair of looks on its final possession, but could not knock either down as the game headed to overtime.

- Indiana State went on top for good 12 seconds into the extra period. The Sycamores pulled out to a seven-point advantage at 79-72 with 2:53 to play, and Valpo could get no closer than three the rest of the way.

- The overtime loss was the second in Valpo's last three home games, as the Crusaders fell to Missouri State in overtime on Jan. 29.

- The foul line proved to be the difference, as Valpo went just 27-for-40 (67.5%) from the stripe as compared to a 25-of-28 (89.3%) mark for Indiana State.

- Valpo also committed a season-worst 21 turnovers which the Sycamores turned into 29 points.

#### ... in the loss to Loyola

- Valpo led 24-22 at the half and held the outright lead for the first 16 minutes of the second half.

- A pull-up jumper from the edge of the paint by Javon Freeman with 7:41 to play gave Valpo a 43-34 lead.

- But the Crusaders would then be kept off the board by the Ramblers on their next seven trips down the court on offense, going 0-for-7 with a turnover during that stretch as Loyola went on a 13-0 run to take hte lead for good.

- It was the second straight defeat Valpo has held a nine-point lead and lost (at Evansville), marking the largest lead lost in a defeat this season. On the flip side, Valpo has overcome double-digit deficits for wins three times.

- Javon Freeman continued his recent strong play with a team-high 17 points on Sunday, while Deion Lavender added 12 points.

#### ...looking ahead

Valpo returns home to the ARC to host Southern Illinois on Wednesday, Feb. 20.
The Crusaders then will spend a second straight Saturday in Iowa, playing at UNI next Saturday night.

#### ... on the road

Saturday is the 11th of 13 true road games for Valpo in the 2018-19 regular season, as it is currently 5-5 in true road games this year and 3-3 in MVC road games.
Valpo has surpassed its overall and MVC-only road win totals from last year, as it went just 3-12 in true road games last season and just 1-8 on the road in MVC play.

- Prior to last year, Valpo had finished above .500 in true road games in four of the

last five seasons.

#### @DrakeBulldogsMB

- Drake enters Saturday's game with an MVC-best 19-7 overall record and sits in a tie for second place at 8-5 in conference play.

- After starting MVC play 1-3, Drake has won seven of its last nine games, including a 72-69 win at Southern Illinois last time out.

- Nick McGlynn leads the Bulldogs, averaging 15.4 points and 8.3 rebounds per game.

#### The Conference Race

- Through 13 of 18 conference game, the standings are as jumbled as ever, and Valpo finds itself right in the heart of the jumble.

- Valpo currently sits at 6-7, in a four-way tie for fifth place.

- Valpo is just two games out of second place, but is also just two games out of last place.

- Three of Valpo's final five games of the regular season are against teams it is currently tied with.

#### Looking to Snap the Skid

- Valpo has lost six of its last seven games, dating back to a Jan. 23 loss at Indiana State.

- Valpo actually went through a similar stretch last season, losing seven out of eight games in a stretch that ended with the 13th game of MVC play. The Crusaders then won three of their final five games of the regular season.

- Included in this year's stretch of games is four straight home losses - the first time Valpo has dropped four consecutive conference home games since the 1990-91 season.

#### Smits Steps Up

- Junior Derrik Smits had one of the top games of his career last time out against Indiana State.

- Smits was a perfect 7-for-7 from the floor and added nine free throws for 23 points, matching his career high set earlier this season against Wake Forest.

- Smits also grabbed 11 rebounds, one off his career best, to finish with his fourth double-double of the season.

- Smits became the first Valpo player to not miss a shot from the floor with at least seven attempts since Matt Kenney went 7-for-7 at Green Bay on March 2, 2013.

#### **Freeman Feats**

- Freshman Javon Freeman was named MVC Newcomer of the Week on Monday after averaging 22 points per game on 66.7% shooting last week.

- Freeman's week was highlighted by a 27-point effort on 11-of-13 shooting at Illinois State, a game which included a 20-point first half.

Freeman currently leads the MVC in steals - he would become the first Valpo freshman to lead a conference in a major stat category since at least 1982, while only three MVC freshmen have led the conference in a category in the last 40 years.
Freeman grabbed 15 rebounds in Valpo's home game against Missouri State, becoming the shortest Valpo player in at least 30 years with a 15-board effort.

- Freeman opened his career with five straight double-figure scoring efforts, the only Valpo freshman to do so in the last 30 years - only two others had even scored in double figures in three straight to open their careers.

- Freeman scored 22 in his debut, the highest-scoring debut by a freshman since Lubos Barton scored 27 in 1998.

#### **Rounding Back to Health**

- Junior Ryan Fazekas returned to action last time out against Indiana State after missing nine games with an ankle injury.

- With Fazekas' return, Valpo had its full complement of 10 rotation players for the first time since he got hurt early in the Jan. 8 game against Bradley.



# Men's Basketball Game Notes

Contact: AARON LEAVITT Aaron.Leavitt@valpo.edu **Office:** 219.464.6953 **Cell:** 219.476.6680 www.valpoathletics.com Valpo Sports Media Relations Athletics-Recreation Center 1009 Union Street Valparaiso IN 46383

- In that stretch, Valpo played the Jan. 26 game against Drake without Fazekas and Derrik Smits, and then Markus Golder got hurt early in the contest as well, leaving the Crusaders without their then-three leading scorers.

- Smits returned to action Jan. 29 against Missouri State, while Golder missed the MSU game as well before suiting up Feb. 2 at Evansville.

- Going back 30 years, there hasn't been a single instance of Valpo's two leading scorers at the end of the year both missing the same game within that season.

- Valpo has just three players - Deion Lavender, Javon Freeman and Daniel Sackey - who have played in all 26 games this season.

#### Shooting - The Highs and the Lows

- The difference in Valpo's 3-point shooting in wins versus losses this year is striking - in its 13 victories, Valpo is hitting 40.5% from the 3-point line, while in its 13 losses, Valpo is shooting just 25.6% from deep.

- Valpo has hit better than 33% from 3-point range in a loss just twice this season and is averaging just 4.5 3-pointers/game in defeats.

- Meanwhile, Valpo has enjoyed a number of strong shooting performances in wins, including a 15-of-27 effort from deep in its win at George Washington, a 12-of-24 performance in the win at Missouri State, and most recently a 10-of-23 mark in the win at Illinois State.

- The 15 triples at GW were the program's highest total against a Division I opponent since going 15-of-26 from deep in a Feb. 5, 2013 win over UIC.

#### **Buzzer Beaters**

- Markus Golder's 50-foot buzzer-beater for the win Jan. 2 against Illinois State added to the lore of last-second shots in Valpo history.

- It was Valpo's first game-winner with the clock at zero since Ryan Broekhoff connected on a 3-pointer to give Valpo the 70-69 win in the 2013 Horizon League semifinal at the ARC over Green Bay.

- It was Valpo's first game-winner from beyond halfcourt since Greg Tonagel drilled a heave from the opposite 3-point line for a 71-68 win over Belmont at the ARC on Jan. 11, 1999.

Of course, the most famous buzzer-beater in program history came courtesy of Bryce Drew in the first round of the 1998 NCAA Tournament versus Ole Miss.
Golder's shot came in at the top spot on SportsCenter's Top 10 that night.

#### **Earning Honors**

- Freeman is the second Valpo player to receive Newcomer of the Week accolades from the MVC this season.

- Fazekas became the first Valpo player since joining the MVC to earn a weekly award, as he was named the MVC Newcomer of the Week on Jan. 2.

- Fazekas earned the honor after leading all players in scoring with 19 points - including five 3-pointers - in Valpo's win over Purdue Northwest.

- Fazekas repeated as MVC Newcomer of the Week Jan. 7 after pouring in 10 3-pointers over Valpo's first two MVC wins over Illinois State and Missouri State.

### Media Relations Information

Requests to cover home men's basketball games should be made through Aaron Leavitt, Assistant Director of Athletics for Media Relations, by contacting 219.464.6953 or Aaron.Leavitt@valpo.edu . Credentials and media seating are available at the ARC for working media only. Updated statistics and notes from both schools will be available in the media room.

During the week, all player and coach interview requests should be directed to Aaron Leavitt. Media planning to attend practice should call ahead to confirm practice time. Game-day interviews prior to the contest are not permitted. Coach Lottich and requested players will be available following the game in the media room.

**MVC Standings** (as of February 14) MVC Overall Pct. W-L Team W-L Pct. Lovola 9-4 .692 16-10 .615 Drake 8-5 .615 19-7 .731 Missouri State 8-5 .615 14-12 .538 **Illinois State** 7-6 .538 14-12 .538 6-7 .500 .462 13-13 Valparaiso Bradley 6-7 .462 14-12 .538 Southern Illinois 6-7 .462 13-13 .500 UNI 6-7 .462 11-15 .423 Indiana State .385 13-12 .520 5-8 Evansville 4-9 .308 10-16 .385

## **MVC Schedule**

#### Saturday, February 16

\*Southern Illinois at Indiana State, 11 a.m. \*Valparaiso at Drake, 2 p.m. \*Bradley at Illinois State, 7 p.m.

#### Sunday, February 17

\*Missouri State at Loyola, 3 p.m. \*UNI at Evansville, 3 p.m.

#### **Tuesday, February 19** \*Bradley at Drake, 7 p.m.

Wednesday, February 20

\*Evansville at Loyola, 6 p.m.
\*Illinois State at Indiana State, 6 p.m.
\*UNI at Missouri State, 7 p.m.
\*Southern Illinois at Valparaiso, 7 p.m.

#### Saturday, February 23

\*Evansville at Bradley, 1 p.m. \*Indiana State at Missouri State, 1 p.m. \*Valparaiso at UNI, 7 p.m.

#### Sunday, February 24

\*Drake at Illinois State, 1 p.m. \*Loyola at Southern Illinois, 3 p.m.

#### Wednesday, February 27

\*Southern Illinois at Evansville, 6 p.m.
\*Missouri State at Illinois State, 6 p.m.
\*Loyola at UNI, 7 p.m.
\*Indiana State at Drake, 7 p.m.
\*Valparaiso at Bradley, 7 p.m.



## **Men's Basketball Game Notes**

Contact: AARON LEAVITT Aaron.Leavitt@valpo.edu **Office:** 219.464.6953 **Cell:** 219.476.6680 www.valpoathletics.com

Valpo Sports Media Relations Athletics-Recreation Center 1009 Union Street Valparaiso IN 46383

#### **Redshirts Aplenty**

- Valpo boasts five players on this year's team who have redshirted.

- Derrik Smits redshirted due to injury in his first year at Valpo, while Bakari Evelyn and Ryan Fazekas each sat out as a redshirt after transferring from Nebraska and Providence, respectively.

Deion Lavender and Markus Golder both redshirted before arriving at Valpo as well.
 Only 12 schools nationally have more redshirts on their active roster this year than Valpo's five.

- Valpo also has a pair of Division I transfers in Eron Gordon and Nick Robinson sitting out this season as redshirts as well.

#### What's Back

- Seven letterwinners return from last year's team, including three starters.

- The returnees are highlighted by MVC All-Newcomer Team honoree Bakari Evelyn and MVC All-Bench Team selection Markus Golder.

- In all, Valpo returns 63.3% of its scoring, 66.6% of its rebounding and 64.1% of its minutes played from last season in 2018-19.

#### What's New

- Five players have made their Valpo debuts this season.

Valpo's lone senior is a graduate transfer, as Deion Lavender joined the program for his final season of collegiate eligibility after spending the last two years at UAB.
Junior Ryan Fazekas is eligible this year after sitting out last season as a transfer from Providence.

- Valpo welcomed a trio of true freshmen to the fold this year: Chicago native Javon Freeman, Winnipeg product Daniel Sackey and Bowman Academy graduate Langston Stalling.

#### **Developing Pros**

- Valpo has produced a myriad of professional basketball players over the last 25 years, most notably a pair of NBA players in the last two years.

- Ryan Broekhoff (class of 2013) signed a contract with the Dallas Mavericks in the summer of 2018 after spending five seasons playing internationally in Russia and Turkey.

- Broekhoff tallied a season-high 15 points on 6-of-8 shooting from the floor (3-5 3PT) in 22 minutes of action Jan. 5 in a 106-100 loss against Philadelphia.

- Alec Peters (class of 2017) was the 54th pick in the 2017 NBA Draft by the Phoenix Suns.

- Peters appeared in 20 games for the Suns in 2017-18, highlighted by a 36-point performance in the season finale against Dallas - a new single-game high by a Valpo alum in the NBA.

- Peters is currently playing for CSKA Moscow in Russia.

- 2018 Valpo graduates Tevonn Walker and Max Joseph are currently playing for Hamburg Towers in Germany and Nassjo Basket in Sweden, respectively.

- Valpo has now produced 50 pro basketball players over the last 25 years.

#### The International Flavor

- This year's squad continues the international pipeline that Valpo has cultivated over the past two-plus decades.

- The Crusaders boast a pair of international players on this year's roster.

- Represented are Canada (Sackey) and Spain (Sorolla).

- Over the past 22 years, the Crusaders have welcomed 34 international players from 19 different countries.

#### **Deion Lavender**

- Lavender set a season best with 16 points - just one off his career high from UAB - and added four assists last time out against Indiana State.

- Lavender scored 12 points, pulled down five boards and handed out four assists against Loyola.

Lavender scored 10 points and led all players with seven rebounds at Indiana State.
Lavender pulled down 10 rebounds to go with seven points and five assists in the win at Missouri State.

Lavender reached 10 assists for the second time this year in the win at George Washington.
 Lavender tallied 12 points and game highs of seven rebounds and seven assists in the win over UC Riverside.

- Lavender became the first Valpo player in over a decade to reach double figures in assists and the first in 21 years to do so without committing a turnover, posting 10 assists, six rebounds and five points at West Virginia.

- Lavender was named Honorable Mention All-Tournament at Myrtle Beach.

- Lavender led all players in the win over Monmouth with 18 points and eight boards.

- Lavender is a graduate transfer who joins the Valpo program after spending the last two years at UAB.

Lavender led UAB and ranked eighth in Conference USA with 3.4 assists/game in 2016-17, while also ranking ninth in the conference that season in assist/turnover ratio.
Lavender played as a freshman in the MVC for Southern Illinois (2014-15), averaging 6.6 points/game and raising his scoring average to 8.6 points/game within MVC play.

#### Bakari Evelyn

- Evelyn scored 11 points off the bench last time out against Indiana State.

- Evelyn connected on three 3-pointers and finished with 11 points versus Missouri State.

Evelyn scored 14 points off the bench, including three 3-pointers, in the win over UNI.
Evelyn hit a 3-pointer and dished out an assist on back-to-back possessions inside the final three minutes in the win over Bradley, helping extend a five-point lead to 10 points.
Evelyn knocked down a trio of 3-pointers in a 13-point effort in the win at Missouri State.

- Evelyn connected on a career-best 10 field goals, including a career-high six 3-pointers, in finishing with 27 points in the win at George Washington.

- Evelyn finished with 13 points, a team-high five assists and matched his career best with four steals in the win at UNLV.

- Evelyn notched a team-best 16 points - 15 of which came after halftime - and sent Valpo to overtime with a jumper with 11 seconds to play in the win over SIUE.

- Evelyn was an MVC All-Newcomer Team selection last year.

- Evelyn was the lone Valpo player to start all 32 games and averaged 12.6 points/ game to rank second on the team.

- Evelyn led Valpo with 93 assists and averaged a team-best 14.1 points/game in MVC-only play, connecting at a 42.3% clip from 3-point range against MVC opponents.

#### **Markus Golder**

Golder returned to action at Evansville, tying for team-high honors with 12 points.
 Golder exited Valpo's home game against Drake due to injury less than five minutes in, and missed Valpo's game versus Missouri State.

- Golder scored all 13 of his points in the first half in the win over UNI and added six rebounds as well.

- Golder led Valpo at Loyola with 16 points, going 6-of-8 from the field.

- Golder hit a 50-foot buzzer-beater for the win over Illinois State, a play which was number one on SportsCenter's Top 10.

- Golder also had three rebounds, a second-chance basket, a pair of free throws and drew two charges in the final 90 seconds of the win.

- Golder matched his career best with 18 points in the win over PNW, including five dunks.

- Golder matched his season best with 16 points (6-8 FG) vs. UC Riverside.

Golder paced Valpo with 15 points and eight rebounds versus Western Kentucky.
Golder scored 16 points in just 18 minutes off the bench in the season-opening win over Concordia.

- Golder was named to the MVC All-Bench Team last season in his first year at Valpo. - Golder averaged 22.6 minutes/game, mainly off the bench, and finished third on

the team with 9.5 points/game.

- Golder paced Valpo with 138 total rebounds on the year, and also led Valpo in both 3-point percentage (42.9%) and free throw percentage (83.1%).

#### Ryan Fazekas

- Fazekas returned to action last time out versus Indiana State, scoring seven points in 34 minutes.

- Fazekas missed nine games after exiting the Jan. 8 game against Bradley with an



## Men's Basketball Game Notes

**Contact: AARON LEAVITT** Aaron.Leavitt@valpo.edu

Office: 219.464.6953 Cell: 219.476.6680 www.valpoathletics.com Valpo Sports Media Relations Athletics-Recreation Center 1009 Union Street Valparaiso IN 46383

ankle injury seven minutes in.

- Fazekas matched his season high with six 3-pointers, leading the team with 18 points in the win at Missouri State.

- Fazekas paced Valpo with 19 points against Ball State, and again in the win over PNW. - Fazekas knocked down a career-high six 3-pointers for a career-best 22 points, 16 of which came in the second half, in the win at George Washington.
- Fazekas was nearly perfect from the floor (5-6 FG; 3-4 3PT) for 15 points at West Virginia. - Fazekas was named Honorable Mention All-Tournament at Myrtle Beach.
- Fazekas has two years of eligibility remaining after sitting out last season following a transfer from Providence.
- Fazekas appeared in 58 games in his two years with the Friars, making 19 starts. - Fazekas helped lead Marquette Catholic H.S. to the Indiana 1A state championship

in 2014 and a repeat appearance in the state title game in 2015.

#### Jaume Sorolla

- Sorolla finished with three points, six rebounds and three blocked shots against Missouri State.

- Sorolla scored a season-high 13 points on 6-of-7 shooting and set a career best with five blocked shots against Drake.

- Sorolla knocked down his first career 3-pointer and finished with six points and three rebounds in the win over Bradley.

- Sorolla scored nine points (4-5 FG) and grabbed six rebounds in the win at Missouri State. - Sorolla narrowly missed a double-double in the win over PNW, finishing with 11 points and nine rebounds.

- Sorolla led Valpo with six rebounds in 25 minutes off the bench against Ball State.

- Sorolla made his season debut at UNLV, scoring two points and grabbing three rebounds in nine minutes of action.
- Sorolla missed Valpo's first six games of the season (ankle).
- Sorolla saw action in 30 games as a sophomore for Valpo, starting 14 times.
- Sorolla averaged 4.9 points and 3.4 rebounds per game as a sophomore and led Valpo with 32 blocked shots.

#### **Derrik Smits**

- Smits matched his career high with 23 points last time out against Indiana State, going a perfect 7-of-7 from the floor while also grabbing 11 rebounds.

- Smits scored all 16 of his points in the second half in the win at Illinois State, going 8-of-9 from the field over the final 20 minutes.
- Smits finished with his third double-double of the year in the win over UNI, tallying 21 points and 11 rebounds.

- Smits led Valpo with 16 points, 14 of which came in the second half, and eight rebounds in the win at Southern Illinois.

- Smits matched his career high with 12 rebounds and scored a team-best 14 points for his second career double-double against High Point.

- Smits led Valpo with 18 points (8-13 FG) and added six rebounds vs. UCR.

- Smits posted his first career double-double at UNLV, finishing with a team-high 20 points and a career-best 12 rebounds.

- Smits scored 20 points (9-12 FG) and blocked a career-high five shots at West Virginia - the first Valpo player to reach both marks in the same game since 1998. - Smits was named Honorable Mention All-Tournament at Myrtle Beach.

- Smits led all players against Wake Forest with a career-high 23 points - 19 of which came in the second half - and added seven rebounds as well.

- Smits appeared in all 32 games for the Crusaders as a sophomore, making 18 starts - including each of the final 16 games of the year.

- Smits averaged 7.5 points and 3.6 rebounds per game in 2017-18, scoring in double figures 10 times as a sophomore.

#### **Micah Bradford**

- Bradford has been inactive the last 21 games due to injury.
- Bradford averaged 16.4 minutes/game off the bench as a sophomore for Valpo.
- Bradford scored 5.1 points/game last year and finished second on the team with 68 assists, while also posting the team's best assist/turnover ratio (1.79/1).

#### John Kiser

- Kiser matched a career high with a game-best nine rebounds versus Loyola.
- Kiser returned to the starting lineup in the win at Illinois State with six points,
- seven rebounds, three assists and three steals the latter two marks career bests.
- Kiser tallied six points, four rebounds and two assists at Indiana State.
- Kiser scored a season-best seven points in the win over UNI while also pulling down six rebounds and matching a career best with three assists.
- Kiser earned his first start in over a calendar year in the win at SIU, scoring five points in 13 minutes of action.

- Kiser finished with six points and a team-high seven rebounds in the season-opening win over Concordia.

- Kiser was awarded a scholarship prior to his sophomore year in 2017-18.

- Kiser averaged 18.2 minutes/game and grabbed 3.7 rebounds/game last season, leading Valpo in rebounds on eight occasions.

#### Mileek McMillan

- McMillan hit two 3-pointers for six points and added three boards last time out vs. Indiana State.

- McMillan finished with seven points against Drake.

- McMillan tallied nine points in 14 minutes off the bench, going a perfect 6-of-6 from the foul line, at Loyola.

- McMillan finished with nine points and six rebounds in the win over PNW.
- McMillan scored seven points against WKU and six points vs. Wake Forest.
- McMillan appeared in all 32 games as a freshman for Valpo, starting each of the season's final 18 games.

- McMillan averaged 10.6 minutes/game as a rookie and shot 36.4% from 3-point range for the season.

#### **Javon Freeman**

- Freeman led Valpo in scoring for a fourth straight game with 17 points against Loyola.

- Freeman scored 20 first-half points and went on to lead all players with 27 points
- (11-13 FG; 4-6 3PT) in the win at Illinois State, adding four assists and three steals. - Freeman tied for team-high honors with 12 points and led Valpo with six rebounds at Evansville.

- Freeman posted his first career double-double against Missouri State, finishing with a team-high 12 points and a Valpo season-high 15 rebounds.

- Freeman led Valpo with his season high against a D-I opponent, scoring 17 points on 7-of-10 shooting in the win over Bradley.

- Freeman tallied 15 points and seven rebounds in the win at GW.

- Freeman is the only Valpo freshman in the last 30 years to open his career with five straight games of 10+ points - only two others had started with three straight such games.

- Freeman posted 11 points, six rebounds and four assists in the win over SIUE.
- Freeman scored in double figures in all three of Valpo's games in Myrtle Beach. - Freeman was 7-of-8 from the field and 6-of-8 from the foul line for a game-high 22

points to go with four assists and three steals in the season-opening win over Concordia. - Freeman became the first Valpo freshman to lead the team in scoring in a season opener and produced the highest scoring output by a freshman in his debut since Lubos Barton in 1998.

- Freeman finished his senior year fifth in voting for Mr. Basketball in the state of Illinois and was a consensus top-10 player in the Illinois Class of 2018.

- Freeman led Whitney Young to the Illinois class 4A state championship in 2017 as
- a junior and a second straight championship game appearance in 2018.

#### **Daniel Sackey**

- Sackey scored 10 points and tied a season high with four steals last time out against Indiana State

- Sackey scored in double figures for the third straight game, tallying 10 points at Evansville.
- Sackey went 4-of-6 from the field for 10 points in 40 minutes against Missouri State.
- Sackey matched his season high with 13 points in 37 minutes of action against Drake and also set a season best with four steals.
- Sackey matched his season high with six assists in the win over Bradley, four of
- which came before the first media timeout.



## Men's Basketball Game Notes

Contact: AARON LEAVITT Aaron.Leavitt@valpo.edu **Office:** 219.464.6953 **Cell:** 219.476.6680 www.valpoathletics.com Valpo Sports Media Relations Athletics-Recreation Center 1009 Union Street Valparaiso IN 46383

- Sackey finished with five points, four rebounds and six assists in his first career start against PNW.
- Sackey debuted with 13 points, four rebounds and three assists off the bench in the season-opening win over
- Concordia. - Sackey played his final season of prep basketball for Thornlea Secondary School, earning First Team All-Star honors from the Ontario Scholastic Basketball Association.
- Sackey was selected to the 2018 BioSteel All-Canadian Game, where he won the Slam Dunk Contest leading up to the game.
- Sackey played with the Canadian u17 squad at the 2016 FIBA u17 World Championship in Spain.

#### Langston Stalling

- Stalling grabbed a rebound in two minutes of action at Texas A&M.

Stalling knocked down all four of his free throw attempts and grabbed three rebounds in his debut vs. Concordia.
Stalling is a walk-on attending Valparaiso University on a Lilly Scholarship and was class valedictorian at Bowman Academy.

- Stalling averaged 18.6 points, 4.5 rebounds, 2.6 assists and 2.4 steals as a senior for the Eagles.

#### **Eron Gordon**

- Gordon is a transfer from Seton Hall who is sitting out the 2018-19 season and will have two seasons of eligiblity remaining.

- Gordon was an Indiana All-Star selection following his senior year at Cathedral H.S. and was a finalist for Indiana's Mr. Basketball award.

- Gordon is the younger brother of Eric Gordon, who is in his 11th season in the NBA.

#### Nick Robinson

- Robinson is a transfer from Saint Joseph's who is sitting out the 2018-19 season and will have two years of eligibility remaining.

- Robinson started 30 times over his two years at St. Joe's and closed his sophomore year strong, averaging 9.5 points and 5.7 rebounds per game in Atlantic 10 play.

- Robinson was a Second Team All-State selection from both the Associated Press and the IBCA as a senior at Kenwood Academy.

### **Superlatives**

#### **Double-Digit Scoring:**

Valpo - 79 (Smits-17; Golder-14; Freeman-13; Evelyn-12; Fazekas-11; Lavender-5; Sackey-5; Sorolla-2) Opponents - 73

#### **Double-Digit Rebounding:**

Valpo - 6 (Smits-4; Freeman-1; Lavender-1) Opponents - 5

#### Double-Digit Assists:

Valpo - 2 (Lavender-2) Opponents - 0

#### **Double Doubles:**

Valpo - 5 (Smits-4; Freeman-1) Opponents - 5

#### Dunks:

Valpo - 70 (Golder-20; Freeman-17; Smits-17; Lavender-9; Fazekas-3; McMillan-2; Kiser-1; Sorolla-1) Opponents - 25

### Valpo When...

20	18-19	- Under Lottich		2018-19	<b>Under Lottich</b>
Playing at home	7-6	32-12	Outrebounding opponents	9-3	44-8
Playing on the road	5-5	15-23	Outrebounded by opponents	4-10	8-29
Playing at a neutral site	1-2	5-4			
, ,			Outscoring opponents	13-0	52-0
Playing at night (5 p.m. or later local)	7-8	35-29	Outscored by opponents	0-13	0-39
Playing during the day (noon-4:59 p.m.)	6-4	17-9	Better FG% than opponents	9-3	43-8
Playing during the morning (before noon)	0-1	0-1	Worse FG% than opponents	4-9	9-29
T 11 (1.16)	0.0	10.0			26.16
Leading at halftime	9-3	40-8	Better FT% than opponents	7-5	36-16
Tied at halftime	1-1	3-2	Worse FT% than opponents	6-8	16-23
Trailing at halftime	3-9	9-29	Former turnessers then ennements	7-4	25-14
Playing overtime	1-1	1-2	Fewer turnovers than opponents More turnovers than opponents	6-8	26-24
			whole turnovers than opponents	00	2021
Playing in November	4-3	19-4	Scoring 80 or more points	5-1	22-2
Playing in December	3-3	8-11	Scoring 70-79 points	3-2	19-9
Playing in January	5-4	15-11	Scoring 60-69 points	4-2	10-10
Playing in February	1-3	10-10	Scoring less than 60 points	1-8	1-18
Playing in March	0-0	0-3			
			Opponents score 80 or more points	0-3	2-15
Playing on Sunday	1-2	8-5	Opponents score 70-79 points	3-5	11-13
Playing on Monday	0-1	5-1	Opponents score 60-69 points	6-2	24-7
Playing on Tuesday	3-3	7-5	Opponents score less than 60 points	4-3	15-4
Playing on Wednesday	3-3	8-10	Game decided by 5 points or less	4-4	8-11
Playing on Thursday	0-1	3-7	Game decided by 5 points of less Game decided by 6-10 points	3-1	15-8
Playing on Friday	1-0	7-2	Game decided by 0-10 points Game decided by 11-15 points	2-4	9-8
Playing on Saturday	5-3	14-9	Game decided by more than 15 points	4-4	20-12
They mg on Saturday	5-5	14-9	- · · · · · · · · · · · · · · · · · · ·		



# Men's Basketball Game Notes

Contact: AARON LEAVITT Aaron.Leavitt@valpo.edu **Office:** 219.464.6953 **Cell:** 219.476.6680 www.valpoathletics.com Valpo Sports Media Relations Athletics-Recreation Center 1009 Union Street Valparaiso IN 46383

## 2018-19 Valparaiso Men's Basketball Roster

#	Name	Pos.	Ht.	Wt.	Yr.	Hometown/High School [Prev. School]
0	Javon Freeman	G	6-3	175	Fr.	Chicago, Ill./Whitney Young
1	Micah Bradford	G	6-2	155	Jr.	Bourbonnais, Ill./Bradley-Bourbonnais
2	<b>Deion Lavender</b>	G	6-3	205	R-Sr.	Alton, Ill./Marquette Catholic [UAB/Southern Illinois]
3	Daniel Sackey	G	5-9	175	Fr.	Winnipeg, Manitoba, Canada/Thornlea
4	Bakari Evelyn	G	6-2	180	R-Jr.	Detroit, Mich./Hillcrest [Ariz.] Academy/Southfield Christian [Nebraska]
5	Markus Golder	G/F	6-6	195	R-Jr.	Portland, Ore./Clackamas [North Idaho]
12	Langston Stalling	G	6-3	210	Fr.	Gary, Ind./Bowman Academy
14	Jaume Sorolla	С	7-0	240	Jr.	Tortosa, Spain/Sunrise Christian [Kan.] Academy
21	<b>Derrik Smits</b>	С	7-1	240	R-Jr.	Zionsville, Ind./Zionsville
23	Mileek McMillan	F	6-8	220	So.	Merrillville, Ind./Merrillville
33	John Kiser	G/F	6-5	205	Jr.	Noblesville, Ind./Noblesville
35	Ryan Fazekas	G/F	6-7	200	R-Jr.	Chesterton, Ind./Marquette Catholic [Providence]
	Eron Gordon	G	6-3	200	Jr.*	Indianapolis, Ind./Cathedral [Seton Hall]
	Nick Robinson	G	6-5	200	Jr.*	Chicago, Ill./Kenwood [Saint Joseph's]

\* - indicates player must sit out the 2017-18 season due to NCAA transfer regulations

## **Coaching Staff**

Head Coach: **Matt Lottich** (Stanford, 2004) – 3rd season Associate Head Coach: **Luke Gore** – 17th season Assistant Coaches: **Todd Townsend** – 1st season; **Rob Holloway** – 1st season Special Assistant to the Head Coach/Director of Basketball Operations: **Matt Bowen** – 1st season Strength and Conditioning Coach: **Derek Bol** – 7th season

## Among the Missouri Valley Conference Leaders

Individual Leaders (among top 5)					
Ryan Fazekas	3-Pointers/Game	1st	2.6		
Ryan Fazekas	3-Point Pct.	5th	.437		
Javon Freeman	Steals	1st	1.8		
Deion Lavender	Assists	2nd	4.3		
Derrik Smits	Field Goal Pct.	2nd	.599		
Derrik Smits	Blocked Shots	5th	1.2		
Team Leaders (among top 3)					
3-Point Pct. Defense 2nd .332					
Assists	2nd	14.5			
Scoring Defense	3rd	66.7			
Field Goal Pct. I	3rd	.431			
Assist/TO Ratio	3rd	1.10			

## **Pronunciation Guide**

Bakari Evelyn - buh-KAR-ee EE-vuh-lynn Ryan Fazekas - fuh-ZEEK-iss John Kiser - KY-zer Matt Lottich - lot-ICK Mileek McMillan - muh-LEEK Jaume Sorolla - HAO-may [or goes by Jay] suh-ROY-uh

## Valpo Versus Drake

All-time series: Valpo leads 6-3 At Valpo: Valpo leads 3-2 At Drake: Tied 1-1 At neutral sites: Valpo leads 2-0 Current streak: Drake W1 Current streak at Valpo: Drake W1 Current streak at Drake: Valpo W1 Current streak at neutral sites: Valpo W2

Date	Site	W/L	Score
Jan. 26, 2019	Valparaiso, Ind.	L	70-59
Feb. 24, 2018	Des Moines, Iowa	W	69-64
Jan. 10, 2018	Valparaiso, Ind.	W	77-60
Nov. 28, 2014	Nashville, Tenn.	W	66-46
Dec. 20, 1967	Valparaiso, Ind.	L	92-76
Mar. 1, 1966	Des Moines, Iowa	L	78-74
Dec. 15, 1945	Valparaiso, Ind.	W	56-54
Dec. 23, 1944	Michigan City, Ind.	W	66-41
Dec. 22, 1944	Valparaiso, Ind.	W	62-42



## Men's Basketball Game Notes

Contact: AARON LEAVITT Aaron.Leavitt@valpo.edu **Office:** 219.464.6953 **Cell:** 219.476.6680 www.valpoathletics.com Valpo Sports Media Relations Athletics-Recreation Center 1009 Union Street Valparaiso IN 46383



## Matt Lottich Head Coach

### Head Coach 3rd Season \* Stanford, 2004 52-39 Overall and at Valpo

Matt Lottich is in his sixth season overall at Valparaiso University and third season as head coach of the men's basketball program for the 2018-2019 season.

Lottich led Valpo to 15 victories in his second season in charge in 2017-2018 and guided the Crusaders through the move to the Missouri Valley Conference, which ended the campaign ranked eighth nationally in conference RPI.

In his first season at the helm of the Crusader men's basketball program, Lottich guided Valpo to its fifth Horizon League regular season championship in the last six years as he led the Crusaders to 24 wins and an at-large berth into the NIT. Lottich's inaugural season as head coach was highlighted by a home win over a nationally-ranked Rhode Island squad, as well as neutral-site wins over Alabama and BYU to capture the MGM Grand Main Event.

Lottich coached the Horizon League Player of the Year and an NABC Third Team All-American in Alec Peters, guiding the senior as he closed out one of the top careers in program history. Peters enjoyed his finest season as a senior, ranking among the top-20 in the nation in both scoring and rebounding and breaking five of Valpo's career records.

Lottich was hired as the 22nd head coach in the history of the Valpo men's basketball program in April of 2016. Lottich, who had served the previous three seasons as an assistant coach on the Crusaders' staff, became just the program's fifth head coach in the last 36 years.

Lottich arrived at Valparaiso University in summer 2013 and helped guide the Crusaders to 78 victories over his three seasons as an assistant. Valpo won two Horizon League regular season championships and one league tournament title over those three years.

The Crusaders recorded the top two victory totals in program history over Lottich's final two years as an assistant. Valpo broke the previous school record for wins in a season during the 2014-2015 campaign, winning 28 games and earning a berth in the NCAA Tournament. Then, the 2015-2016 season saw Valpo win a program-record 30 games and advance to the NIT championship game at Madison Square Garden.

Lottich brings nearly a decade of professional playing experience to the head coaching position at Valparaiso University. Lottich spent eight years playing professionally in Japan for the Oita Heat Devils and the Osaka Evessa, earning All-Star recognition four times. He also played one season in Germany in the Bundesliga for the Dusseldorf Giants, played one season in New Zealand in the NBL for the Harbor Heat and was a member of the New Jersey Nets' summer league team in 2004.

Lottich played collegiately at Stanford University from 2000 through 2004. As a senior in 2003-2004, he helped lead the Cardinal to the Pac-10 title while earning NABC All-Star plaudits, awarded to the top-15 seniors in college basketball. He was also a member of the Wooden Award midseason watch list and was an Honorable Mention All Pac-10 selection as a senior. Lottich was also a member of the program's conference championship squad as a freshman in 2000-2001 and still ranks among Stanford's single-season and career leaders in 3-pointers made.

Off the court, Lottich came to Valpo from the National Collegiate Scouting Association, where he started in January 2013. Lottich ascended to the position of head scout during his time with the NCSA, which helps high school athletes navigate the world of college recruiting. Lottich also co-founded the TEAM Life Skills basketball camp in 2004 and spent nine years managing and developing the camp.

Lottich played his prep basketball at New Trier [III.] H.S., where he was named the Chicago Tribune Athlete of the Year in 2000 and holds the distinction of being the program's all-time leading scorer. Lottich graduated from Stanford University in 2004 and currently resides in Valparaiso with his wife, Kylan, and their four children: Grace, Matthan, Christian and Landon.

## Men's Basketball Game Notes

Contact: AARON LEAVITT Aaron.Leavitt@valpo.edu Office: 219.464.6953 Cell: 219.476.6680 www.valpoathletics.com Valpo Sports Media Relations Athletics-Recreation Center 1009 Union Street Valparaiso IN 46383

## **#0 Javon Freeman** Guard \* 6'3" \* 175 lbs. \* Freshman Chicago, III. Whitney Young H.S.



**2018-19:** Opened career with 22 points on 7-of-8 shooting (2-2 3PT) and 6-of-8 from the foul line in Nov. 6 win over Concordia University Chicago ... became first Valpo freshman to pace the Crusaders in their season opener, as well as the highest-scoring Crusader freshman in his Valpo debut, since Lubos Barton

scored 27 in a win over South Carolina in November of 1998 ... added four rebounds, four assists and a team-best three steals as well ... tallied 10 points against Western Kentucky on Nov. 15 ... finished with 12 points, four rebounds and three assists in win over Monmouth Nov. 16 ... closed out Myrtle Beach Invitational with 11 points versus Wake Forest Nov. 18 ... tallied 11 points, six rebounds and four assists in overtime win over SIUE Nov. 21 ... first Valpo freshman in at least 30 years to open career with five straight double-figure scoring efforts - only two others (Bryce Drew, Erik Buggs) had opened with even three straight ... had his streak of double-digit scoring totals come to an end Nov. 24 at West Virginia, finishing with nine points ... tallied nine points, three assists and three steals in Nov. 28 win at UNLV ... went 4-of-6 from the floor for eight points and added three assists in Dec. 2 win over UC Riverside ... set a season high with seven rebounds to go with nine points Dec. 4 against High Point ... poured in 15 points and matched season best with seven rebounds, also adding three assists without a turnover in Dec. 8 win at George Washington ... tallied seven points, four rebounds and two steals Dec. 17 against Ball State ... registered nine points and four rebounds Dec. 19 at Texas A&M ... scored 15 points on 6-of-10 shooting and matched season highs with seven rebounds and four assists in Dec. 29 win over Purdue Northwest ... finished with five points and six rebounds Jan. 2 in win over Illinois State ... notched nine points and four rebounds in Jan. 5 win at Missouri State ... led all players with 17 points on 7-of-10 shooting in win against Bradley Jan. 8 ... also tallied three steals against the Braves to tie a season best ... registered 11 points, six rebounds, three assists and a pair of steals in Jan. 12 win at Southern Illinois ... tallied eight points and four rebounds Jan. 15 at Loyola ... matched season high with four assists while not committing a turnover in Jan. 19 win over UNI ... recorded six points, three rebounds and two blocks Jan. 23 at Indiana State ... played full 40 minutes Jan. 26 against Drake, finishing with nine points, four rebounds and four assists ... first Valpo player to play full 40 in a regulation game since March of 2012 ... tallied first career double-double Jan. 29 against Missouri State, finishing with a team-high 12 points and a Valpo season-high 15 rebounds in 42 minutes of action ... tied for team-high honors with 12 points and led the Crusaders with six rebounds Feb. 2 at Evansville ... set new career high with 27 points in win at Illinois State Feb. 5 ... went 11-of-13 from the floor, including a 4-of-6 mark from 3-point range ... scored 20 of his points in the first half, the first 20-point half by a Valpo freshman since November of 2013 ... also matched his career highs with four assists and three steals ... paced Valpo with 17 points against Loyola on Feb. 10 ... named MVC Newcomer of the Week for his efforts against the Redbirds and the Ramblers.

**Prep:** Standout for Whitney Young H.S. in his final two years of high school ... finished senior year fifth in voting for Mr. Basketball in the state of Illinois ... a consensus top-10 player in the Illinois Class of 2018 ... led Whitney Young to the Illinois class 4A state championship in 2017 as a junior and a second straight championship game appearance in 2018 ... averaged nearly 20 points and six rebounds per game as a senior, earning First Team All-State honors from the Chicago Sun-Times, the Chicago Tribune and the IHSA ... a Third

Team All-State selection as a junior by the IHSA, averaging 13.6 points and better than five rebounds per game ... played previously at Seton H.S. ... played his AAU basketball for Meanstreets.

Personal: Son of Deanna Liberty ... major is sports management.

#### 2018-19 SEASON HIGHS

Points	27, at Illinois St. (2/5/19)
Rebounds	15, Missouri St. (1/29/19)
Assists	4, six times (M.R. 2/5/19)
Steals	3, five times (M.R. 2/5/19)
Blocks	2, three times (M.R. 2/10/19)
FG Made	11, at Illinois St. (2/5/19)
<b>3PT Made</b>	4, at Illinois St. (2/5/19)
FT Made	6, Concordia Chicago (11/6/18)

## Men's Basketball Game Notes

Contact: AARON LEAVITT Aaron.Leavitt@valpo.edu **Office:** 219.464.6953 **Cell:** 219.476.6680 www.valpoathletics.com

Valpo Sports Media Relations Athletics-Recreation Center 1009 Union Street Valparaiso IN 46383

## **#1 Micah Bradford** Guard \* 6'2" \* 155 lbs. \* Junior Bourbonnais, III. Bradley-Bourbonnais H.S.



**2018-19:** Inactive for first two games of the season ... made season debut Nov. 16 in win over Monmouth ... inactive last 22 games due to injury.

**2017-18:** Saw action in 31 games off the bench for the Crusaders, averaging 16.4 minutes/game ... scored 5.1 points/game and finished second on the team with 68 assists ... posted team's best assist/turnover ratio (1.79/1) ... led Crusaders in assists on five occasions ... opened season with career-best 20-point effort in just 16 minutes off the bench in Nov. 10 win over North Park ... went 8-of-12 from the field in the win over the Vikings ... scored eight points apiece in three straight wins Nov. 15-21 at SIUE and against SE Louisiana and Samford ... posted nine points and four rebounds at Northwestern Dec. 14 ... scored eight points in just 12 minutes of action Dec. 18 in victory at Santa Clara ... set new career bests with five rebounds and six assists, committing just one turnover, while also scoring eight points in Jan. 6 win over Southern Illinois ... broke career best the next time out, dishing out seven assists in Jan. 10 win over Drake ... set a new career high for the third straight game Jan. 13 at UNI, tallying nine assists against just one turnover while also scoring eight points ... posted nine points in win over Indiana State Jan. 31 ... hit all four of his free throw attempts in six-point, four-assist effort in Feb. 17 win over Bradley ... totaled eight points and five assists in MVC Tournament game against Missouri State Mar. 1.

**2016-17:** Appeared in all 33 games for the Crusaders as a freshman, starting on 11 occasions ... averaged 4.0 points in 14 minutes per game ... scored in double figures three times ... started 11 consecutive Horizon League contests for Valpo Jan. 12-Feb. 17, a stretch during which the Crusaders went 9-2 ... opened career with seven points in 14 minutes of run Nov. 11 versus Southern Utah ... tallied 12 points in Nov. 14 win over Coppin State, including a 4-for-4 effort from the foul line ... also grabbed a season-high five rebounds in the win over the Eagles, a mark he would match Feb. 2 at Milwaukee ... scored eight points apiece in wins over Indiana State (Dec. 17) and Chicago State (Dec. 28) ... made first career start at Youngstown State Jan. 12 ... poured in 11 points in Jan. 16 victory over Green Bay ... knocked down a trio of 3-pointers in win against Northern Kentucky Jan. 29 ... scored season-high 14 points in Feb. 2 victory at Milwaukee, going 5-of-8 from the field - including 3-for-4 from 3-point range - in a season-high 32 minutes of action ... handed out season-best four assists and tallied a pair of steals in Feb. 19 win at Detroit Mercy, as well as recording his first career dunk ... came up with highlight reel play against the Titans as well, hitting a 65-footer that didn't count at halftime buzzer as it ricocheted off of the shot clock before falling through the basket.

**Prep:** A four-year letterwinner for the Boilermakers ... All-Area choice as a senior, averaged 19.2 points, 5.2 rebounds, 3.9 assists and 3 steals per game ... two-time All-Conference selection ... averaged 21 points per game as a junior ... ranked among the top-20 prospects in the Illinois Class of 2016 ... finished career as Bradley-Bourbonnais' all-time leading scorer.

Personal: Son of Barry and Aisha Bradford ... major is communication.

	CAREER HIGHS	2018-19 SEASON HIGHS
Points	20, North Park (11/10/17)	Points
Rebounds	5, three times (M.R. 1/6/18)	Rebounds
Assists	9, at UNI (1/13/18)	Assists
Steals	2, nine times (M.R. 2/24/18)	Steals
Blocks	1, twice (M.R. 1/17/18)	Blocks
FG Made	8, North Park (11/10/17)	FG Made
<b>3PT Made</b>	3, twice (M.R. 2/2/17)	<b>3PT Made</b>
FT Made	4. twice (M.R. 2/17/18)	FT Made

## Men's Basketball Game Notes

Contact: AARON LEAVITT Aaron.Leavitt@valpo.edu Office: 219.464.6953 Cell: 219.476.6680 www.valpoathletics.com Valpo Sports Media Relations Athletics-Recreation Center 1009 Union Street Valparaiso IN 46383

## **#2 Deion Lavender** Guard \* 6'3" \* 205 lbs. \* R-Senior Alton, III. \* Marquette Catholic [UAB/Southern Illinois]

Graduate transfer in his final year of eligibility in 2018-19.



2018-19: Opened Valpo career with nine points, three rebounds, two steals and a team-best five assists (against just one turnover) in Nov. 8 win over Concordia University Chicago ... registered eight points and game-high seven assists Nov. 15 versus Western Kentucky ... led all players with 15 points, eight rebounds and five assists in win over Monmouth Nov. 16 ... tallied six points, five rebounds and six assists Nov. 18 against Wake Forest ... named to Myrtle Beach Invitational Honorable Mention All-Tournament Team ... first Valpo player in at least three decades to record five or more assists in each of the season's first four games ... just missed a double-double in Nov. 21 win over SIUE, tallying 10 points and a game-high nine rebounds ... handed out 10 assists without committing a turnover while also adding five points and six rebounds Nov. 24 at West Virginia ... first Valpo player to reach double figures in assists since February of 2007, and first to tally at least 10 assists without a turnover since January of 1997 ... posted nine points, four rebounds, three assists and a team-high four steals in win at UNLV Nov. 28 ... finished with 12 points (6-8 FG), seven rebounds and seven assists Dec. 2 in win over UC Riverside ... finished with eight points, six rebounds and four assists versus High Point Dec. 4 ... reached double figures in assists again Dec. 8 in win over George Washington, handing out 10 assists ... scored eight points against Ball State Dec. 17 ... finished with four points, four rebounds and four assists Dec. 19 at Texas A&M ... came off bench with seven points and five assists without committing a turnover Dec. 29 in win over Purdue Northwest ... scored eight points on 4-of-6 shooting and added four rebounds and three assists in Jan. 2 win over Illinois State ... set a new season high with 10 rebounds and added seven points and five assists without a turnover Jan. 5 in victory at Missouri State ... posted eight points, five rebounds and five assists in Jan. 8 win over Bradley ... finished with nine points and four assists in win at Southern Illinois Jan. 12, including game-securing layup with under 13 seconds to play ... totaled four points and four rebounds Jan. 15 at Loyola ... scored seven points, including key 3-pointer with 90 seconds to play, and recorded three rebounds and four assists in Jan. 19 win over UNI ... knocked down all four of his field goal attempts, including a pair of 3-pointers, in finishing with 10 points and a game-high seven rebounds at Indiana State Jan. 23 ... pulled down a game-high nine rebounds against Drake Jan. 26 ... posted eight points, five rebounds and four assists Jan. 29 against Missouri State ... finished with four points and five rebounds Feb. 2 at Evansville ... finished one point off his season best against Loyola Feb. 10, scoring 12 points (3-4 FG; 6-6 FT) ... grabbed five rebounds and handed out team-best four assists against the Ramblers as well ... set season high with 16 points (5-6 FG; 5-7 FT) Feb. 13 against Indiana State, while also tallying four rebounds and four assists.

**UAB:** Played two seasons (2016-18) for the Blazers, appearing in 52 games ... started 14 games as a redshirt sophomore in 2016-17 ... led UAB and ranked eighth in Conference USA with 3.4 assists/game in 2016-17 ... also ranked ninth in the conference that season in assist/turnover ratio ... averaged 6.2 points and 2.8 rebounds per game in 2016-17, while also finishing second on the team with 25 steals.

Southern Illinois: Played one season (2014-15) for the Salukis ... appeared in 32 games as a freshman ... started on 13 occasions ...

averaged 6.6 points/game and raised his scoring average to 8.6 points/game within MVC play, good for third on the team ... scored in double figures in seven of SIU's final 10 games, averaging 11.2 points/game over that 10-game stretch.

**Prep:** Played for Marquette Catholic H.S. in Alton, Ill. ... averaged 25.5 points/game as a high school senior ... led his team to a 22-7 overall record and regional championship as a senior.

2018-19 SEASON HIGHS **Points** 16, Indiana St. (2/13/19) Rebounds 10, at Missouri St. (1/5/19) Assists 10, twice (M.R. 12/8/18) Steals 4, at UNLV (11/28/18) Blocks 1, twice (M.R. 1/26/19) FG Made 7, vs. Monmouth (11/16/18) **3PT Made** 2, twice (M.R. 1/23/19) FT Made 6, Loyola (2/10/19)

Personal: Son of DeLeon Lavender.

## Men's Basketball Game Notes

Contact: AARON LEAVITT Aaron.Leavitt@valpo.edu **Office:** 219.464.6953 **Cell:** 219.476.6680 www.valpoathletics.com

Valpo Sports Media Relations Athletics-Recreation Center 1009 Union Street Valparaiso IN 46383

## **#3 Daniel Sackey** Guard \* 5'9" \* 175 lbs. \* Freshman Winnipeg, Manitoba, Canada Thornlea Secondard School



**2018-19:** Opened Valpo career Nov. 6 with 13 points, four rebounds and three assists off the bench in win over Concordia University Chicago ... scored two points and picked up a steal Nov. 18 against Wake Forest ... scored three points and grabbed a rebound in Nov. 21 win over SIUE ... scored two points and handed out

two assists at West Virginia Nov. 24 ... went a perfect 4-of-4 from the foul line and also grabbed three rebounds Nov. 28 in win at UNLV ... pulled down four rebounds and handed out four assists in win over UC Riverside Dec. 2 ... scored four points and recorded team-best three assists Dec. 17 versus Ball State ... made first career start in Dec. 29 win over Purdue Northwest, scoring five points, grabbing four rebounds and handing out season-best six assists ... knocked down a 3-pointer and handed out three assists in Jan. 5 win at Missouri State ... tied season high with six assists - four of which came prior to the first media timeout - and chipped in three points and three rebounds in win over Bradley Jan. 8 ... finished with four points and a pair of assists in Jan. 12 win at Southern Illinois ... scored seven points and grabbed a pair of rebounds Jan. 15 at Loyola ... scored seven points on 3-of-5 shooting in win over UNI Jan. 19 ... played season-high 37 minutes against Drake Jan. 26, matching career high with 13 points ... also handed out four assists and set new career best with four steals against the Bulldogs ... played 40 minutes Jan. 29 against Missouri State, finishing with 10 points and three rebounds ... scored in double figures for a third straight game Feb. 2 at Evansville, scoring 10 points ... scored four points and matched career high with six assists Feb. 5 in win at Illinois State ... tallied five points and a pair of assists Feb. 10 against Loyola ... scored 10 points and tied season best with four steals Feb. 13 against Indiana State.

**Prep:** Played final season of prep basketball for Thornlea Secondary School in Thornhill, Ontario ... earned First Team All-Star honors from the Ontario Scholastic Basketball Association ... ranked #16 in his class in Canada by North Pole Hoops ... selected to the 2018 BioSteel All-Canadian Game ... won the Slam Dunk Contest in the festivities leading up to the game, and then finished with 17 points on 7-of-9 shooting to go with five rebounds and four assists as a starter in the All-Canadian Game ... has represented Canada on the international level as well ... played with the Canadian u17 squad at the 2016 FIBA u17 World Championship in Spain, helping the team to a 6-1 record and a fifth-place finish at the tournament.

Personal: Son of David and Mercy Sackey ... major is kinesiology.

#### 2018-19 SEASON HIGHS

/18)
(10)
/19)
/19)
/19)
/19)
/19)

## Men's Basketball Game Notes

Contact: AARON LEAVITT Aaron.Leavitt@valpo.edu Office: 219.464.6953 Cell: 219.476.6680 www.valpoathletics.com Valpo Sports Media Relations Athletics-Recreation Center 1009 Union Street Valparaiso IN 46383

## **#4 Bakari Evelyn** Guard \* 6'2" \* 180 lbs. \* R-Junior Detroit, Mich./Hillcrest Academy/ Southfield Christian H.S. [Nebraska]



**2018-19:** Opened season with 12 points, five rebounds and five assists in victory over Concordia University Chicago Nov. 6 ... knocked down three 3-pointers as part of 11-point, four-rebound, four-assist performance against Western Kentucky Nov. 15 ... registered five points and three assists in Nov. 16 win over Monmouth ... led Valpo with 16 points

- 15 of which came after halftime - in Nov. 21 win over SIUE ... knocked down jumper with 11 seconds to go against the Cougars to force overtime ... finished with 10 points, four rebounds and four assists Nov. 24 at West Virginia ... helped cement win at UNLV Nov. 28, hitting 7-of-8 from the foul line over the final four minutes ... finished with 13 points, a team-best five assists and four steals - matching his career high - in the win over the Runnin' Rebels ... scored 10 points and pulled down four rebounds in Dec. 2 win over UC Riverside ... scored nine points Dec. 4 against High Point ... set new career highs for field goals made (10-15) and 3-pointers made (6-9) in finishing with a game-high 27 points in win at George Washington Dec. 8 ... led Valpo with 10 points at Texas A&M Dec. 19 ... missed game against Purdue Northwest Dec. 29 due to injury ... returned to action Jan. 2 against Illinois State with eight points in a winning effort ... connected on three 3-pointers in a 13-point showing in Jan. 5 win at Missouri State ... made big plays on back-to-back possessions late in Jan. 8 win over Bradley, hitting 3-pointer to extend lead to eight points and then assisting on a dunk the next time down the floor ... finished with six points, four rebounds and three assists in the win over the Braves ... limited to 12 minutes due to illness at Loyola Jan. 15 ... scored 14 points, including three 3-pointers... scored eight points and tallied season-high six rebounds Jan. 26 against Drake ... knocked down three 3-pointers in 11-point effort against Missouri State Jan. 29 ... hit pair of 3-pointers, finishing with six points, three rebounds and three assists in Feb. 5 win at Illinois State ... recorded 11 points and four rebounds against Indiana State Feb. 13.

**2017-18:** An MVC All-Newcomer Team selection ... the lone Crusader to start all 32 games, averaged 12.6 points/game to rank second on the team ... led Crusaders with 93 assists ... pushed scoring average to a team-best 14.1 points/game in MVC-only play while connecting at a 42.3% clip from 3-point range ... scored in double figures 22 times on the season, including four efforts of at least 20 points ... scored 14 points and handed out season-high seven assists Nov. 15 in win at SIUE ... tallied six assists to go with 13 points in win over Kent State in Savannah, Ga. Nov. 24 ... followed the next night by exploding for career-high 30 points and eight rebounds as Valpo defeated UNCW ... went 8-of-11 from the floor (3-4 3PT) and 11-of-12 from the foul line in win over the Seahawks ... 30 points marked a Valpo single-game high on the season ... named co-MVP of the Savannah Invitational ... hit season-high five 3-pointers (5-6) en route to 19 points Dec. 28 at Indiana State ... went 5-of-7 from the floor, including 4-of-5 from 3-point range, for 14 points in Jan. 6 win over Southern Illinois ... connected on four 3-pointers on his way to 19 points and four steals Jan. 13 at UNI ... scored 20 points in back-to-back games Jan. 27 at Illinois State and Jan. 31 against Indiana State ... also matched season best with four steals against the Redbirds ... recorded season-high nine rebounds Feb. 3 at Southern Illinois ... finished with team-best 22 points Feb. 11 in win over Illinois State, including four 3-pointers ... posted 19 points in home finale against UNI Feb. 20.

2016-17: Sat out season due to NCAA transfer regulations ... retained three seasons of eligibility.

2015-16 (Nebraska): Appeared in 18 games as a freshman for the Cornhuskers ... scored 24 points and grabbed nine rebounds ... knocked down all eight of his free throw attempts ... scored season-best seven points in win over Mississippi Valley State ... scored four points and grabbed two rebounds in Big Ten victory over Rutgers.

Prep: Played as a senior for Hillcrest (Ariz.) Academy, averaging 25.4 points, 5.3 rebounds and 4.3 assists per game ... scored 30 or more points on three occasions ... spent first three seasons at Southfield (Mich.) Christian, helping team to 73-7 record and three consecutive Class D state titles ... averaged

CAREER HIGHS		CAREER HIGHS	17.4 points and 4.4 assists per game as a junior First Team All-State as a sophomore.	201	18-19 SEASON HIGHS
	Points	30, vs. UNCW (11/25/17)		Points	27, at George Washington (12/8/18)
	Rebounds	9, at Southern Illinois (2/3/18)	<b>Personal:</b> Son of Gerald Evelyn and Sandee	Rebounds	6, Drake (1/26/19)
	Assists	7, at SIUE (11/15/17)	Stone major is sports management, with a	Assists	5, twice (M.R. 11/28/18)
	Steals	4, three times (M.R. 11/28/18)	business minor.	Steals	4, at UNLV (11/28/18)
	Blocks	1, six times (M.R. 1/12/19)		Blocks	1, three times (M.R. 1/12/19)
	FG Made	10, at George Washington (12/8/18)		FG Made	10, at George Washington (12/8/18)
	<b>3PT Made</b>	6, at George Washington (12/8/18)		<b>3PT Made</b>	6, at George Washington (12/8/18)
	FT Made	11, vs. UNCW (11/25/17)		FT Made	7, at UNLV (11/28/18)

## Men's Basketball Game Notes

Contact: AARON LEAVITT Aaron.Leavitt@valpo.edu **Office:** 219.464.6953 **Cell:** 219.476.6680 www.valpoathletics.com

Valpo Sports Media Relations Athletics-Recreation Center 1009 Union Street Valparaiso IN 46383

## **#5 Markus Golder** Guard/Forward \* 6'6" \* 195 lbs. \* R-Junior Portland, Ore. \* Clackamas H.S. [North Idaho]



**2018-19:** Went 6-of-9 from the floor for 16 points to go with five rebounds in season-opening win over Concordia University Chicago Nov. 6 ... led Valpo off the bench with 15 points (5-7 FG) and eight rebounds Nov. 15 against Western Kentucky ... scored eight points in win over Monmouth Nov. 16 ... finished with eight points, five rebounds and three

assists Nov. 21 in win over SIUE ... tallied 13 points off the bench and added five rebounds Nov. 24 at West Virginia ... 10-point performance in Nov. 28 win at UNLV included four dunks, two of which were highlight-reel put-back slams ... also blocked a pair of shots in the win over the Runnin' Rebels ... needed just 19 minutes to score 16 points (6-8 FG, 3-4 3-PT) in Dec. 2 win over UC Riverside ... matched career high with three triples against the Highlanders ... scored 14 points on 5-of-7 shooting and grabbed four rebounds Dec. 17 against Ball State ... made first start of season Dec. 29 against Purdue Northwest and matched career high with 18 points, adding six rebounds and three steals as well ... nailed game-winning 50-foot buzzer-beater for victory over Illinois State Jan. 2 ... shot was Valpo's first buzzer-beater for a win from beyond halfcourt in 20 years ... shot earned number 1 spot on ESPN SportsCenter Top 10 ... capped night where he finished with 10 points and seven rebounds ... had a key offensive rebound and putback with 75 seconds to play against the Redbirds, and drew two offensive fouls in final 40 seconds ... went 4-of-6 from the floor for 11 points in win at Missouri State Jan. 5 ... tied season high with eight rebounds and scored nine points Jan. 8 in win over Bradley ... tallied 10 points and handed out three assists in win at Southern Illinois Jan. 12 ... led Valpo with 16 points on 6-of-8 shooting, including three 3-pointers, at Loyola Jan. 15 ... scored 13 first-half points in Jan. 19 win over UNI and also tallied six rebounds and two steals ... tied for team-high honors with 14 points at Indiana State Jan. 23 ... suffered injury less than five minutes into Jan. 26 game against Drake and did not return, finishing with three points and four rebounds ... missed Jan. 29 game due to injury ... returned to action Feb. 2 at Evansville, tying for team-high honors with 12 points (5-9 FG) ... returned to starting lineup Feb. 5 at Illinois State, scoring eight points in the win.

**2017-18:** Named to the MVC All-Bench Team ... saw action in all 32 games in his first year with the Crusaders, starting on five occasions ... averaged 22.6 minutes/game ... finished third on the team, averaging 9.5 points/game ... paced Valpo with 138 total rebounds on the year ... led the Crusaders in both 3-point percentage (42.9%) and free throw percentage (83.1%) ... also tallied a team-best 22 dunks on the season ... posted 19 double-figure scoring efforts ... led Valpo in scoring three times, in rebounding on six occasions and in assists five times ... opened Valpo career by scoring in double figures in each of his first three games - the first Crusader to do so since 2009 ... debuted with 12 points and a season-high 10 rebounds in Nov. 10 win over North Park ... followed with 17 points (6-9 FG) and three blocks in Nov. 13 win over Trinity Christian, and 10 points in win at SIUE Nov. 15 ... hit 5-of-7 from the floor for 15 points in Nov. 24 win over Kent State ... tallied 13 points, including a perfect 5-of-5 from the foul line, and four assists in MVC win over Southern Illinois Jan. 6 ... scored season-high 18 points at UNI Jan. 13, finishing 7-of-11 from the floor, including 3-of-5 from 3-point range ... went for 13 points and dished out season-best five assists at Southern Illinois Feb. 3 ... game against the Salukis kicked off a stretch of eight consecutive double-figure scoring efforts to close the season - the longest-such stretch by a Crusader off the bench since the 2002-03 season ... led Crusaders at Evansville Feb. 7 with 15 points (6-10 FG; 3-7 3PT) despite playing just 19 minutes ... went 7-of-10 from the field for 16 points in Feb. 11 win over Illinois State ... paced Crusaders with 16 points (6-8 FG; 2-3 3PT) and also grabbed seven rebounds in victory over Bradley Feb. 17 ... ended regular season with 13 points on 6-of-10 shooting and nine rebounds in Feb. 24 win at Drake.

**North Idaho College:** Led the team as he averaged 18.9 points per game on 55% shooting from the floor as a redshirt freshman in 2016-17 ... also hit at a 39% clip from 3-point range and 81% from the foul line ... registered 6.6 rebounds per game ... helped lead the way as North Idaho finished the season with a 25-5 record, including a 13-3 mark in Northwest Athletic Conference play, and earned the NWAC East Region title ... redshirted as a freshman in 2015-16.

#### **CAREER HIGHS**

Points	18, twice (M.R. 12/29/18)
Rebounds	10, North Park (11/10/17)
Assists	5, at Southern Illinois (2/3/18)
Steals	3, three times (M.R. 12/29/18)
Blocks	3, Trinity Christian (11/13/17)
FG Made	7, three times (M.R. 12/29/18)
3PT Made	3, five times (M.R. 1/15/19)
FT Made	5, three times (M.R. 11/15/18)

**Prep:** A three-year letterwinner for the Cavaliers ... earned First Team All-State and All-League accolades as a senior, leading Clackamas in scoring and rebounding ... helped the Cavaliers to back-to-back appearances in the state playoffs.

**Personal:** Son of Jessicah Golder ... major is communication.

3

10-19 SEASUN HIGHS
18, Purdue Northwest (12/29/18)
8, twice (M.R. 1/8/19)
3, three times (M.R. 1/12/19)
3, Purdue Northwest (12/29/18)
1, three times (M.R. 2/13/19)
7, Purdue Northwest (12/29/18)
3, twice (M.R. 1/15/19)
5, vs. Western Kentucky (11/15/18)

2019 10 SEASON LICUS



## Men's Basketball Game Notes

Contact: AARON LEAVITT Aaron.Leavitt@valpo.edu Office: 219.464.6953 Cell: 219.476.6680 www.valpoathletics.com Valpo Sports Media Relations Athletics-Recreation Center 1009 Union Street Valparaiso IN 46383

## **#12 Langston Stalling** Guard \* 6'3" \* 210 lbs. \* Freshman Gary, Ind. Bowman Academy

Walk-on who is attending Valparaiso University on a Lilly Scholarship.



2018-19: Knocked down all four of his free throw attempts in Valpo debut in Nov. 6 win over Concordia
University Chicago, finishing with four points and three rebounds in 11 minutes ... played final minute in win over Monmouth Nov. 16
... grabbed a rebound in two minutes of action at Texas A&M Dec. 19 ... played final five minutes of win over Purdue Northwest Dec.
29 ... played last two minutes of Jan. 5 win at Missouri State.

**Prep:** Played at Bowman Academy in Gary, Ind. ... averaged 18.6 points, 4.5 rebounds, 2.6 assists and 2.4 steals as a senior for the Eagles ... averaged 24.2 points, 6.0 rebounds and 5.0 assists as a junior ... class valedictorian.

Personal: Son of Kenneth and Pamela Stalling ... major is biochemistry.

#### 2018-19 SEASON HIGHS

Points	4, Concordia Chicago (11/6/18)
Rebounds	3, Concordia Chicago (11/6/18)
Assists	1, Concordia Chicago (11/6/18)
Steals	
Blocks	1, Concordia Chicago (11/6/18)
FG Made	
<b>3PT Made</b>	
FT Made	4, Concordia Chicago (11/6/18)

## Men's Basketball Game Notes

Contact: AARON LEAVITT Aaron.Leavitt@valpo.edu Office: 219.464.6953 Cell: 219.476.6680 www.valpoathletics.com Valpo Sports Media Relations Athletics-Recreation Center 1009 Union Street Valparaiso IN 46383

## **#14 Jaume Sorolla** Center \* 7'0" \* 240 lbs. \* Junior Tortosa, Spain Sunrise Christian [Kan.] Academy



**2018-19:** Missed first six games of season (ankle) ... was in uniform Nov. 24 at West Virginia for first time on the season, but did not see action ... made his season debut Nov. 28 in win at UNLV, chipping in two points and three rebounds in nine minutes of play ... scored on only field goal attempt in 11 minutes of action in Dec. 2 win over UC Riverside

... blocked pair of shots and grabbed two boards versus High Point Dec. 4 ... scored three points and grabbed team-best six rebounds in 25 minutes off the bench Dec. 17 against Ball State ... matched career high with three steals at Texas A&M Dec. 19 ... narrowly missed double-double in Dec. 29 win over Purdue Northwest, tallying 11 points and a game-high nine rebounds off the bench ... went 4-of-5 from the floor for nine points and grabbed six rebounds in Jan. 5 win at Missouri State ... knocked down first career 3-pointer in Jan. 8 win over Bradley, part of six-point, three-rebound effort ... went 3-of-4 from the floor in finishing with seven points in Jan. 12 win at Southern Illinois ... blocked three shots at Loyola Jan. 15 ... hit both of his field goal attempts and pulled down three rebounds in Jan. 19 win at UNI ... made first start of season Jan. 26 against Drake and scored season-high 13 points, going 6-of-7 from the field ... also set a career high against the Bulldogs with five blocked shots ... recorded six rebounds and three blocked shots Jan. 29 against Missouri State ... grabbed four rebounds and blocked three shots against Loyola Feb. 10.

**2017-18:** Saw action in 30 games as a sophomore for Valpo, starting 14 times ... played 16.3 minutes/game, averaging 4.9 points and 3.4 rebounds per game ... led Crusaders with 32 blocked shots ... scored in double figures three times ... after missing season's first two games, scored eight points on 4-of-6 shooting in his debut Nov. 15 in win at SIUE ... approached double-double in win in Savannah over UNCW Nov. 25, finishing with eight points and eight rebounds ... set then-career best in win over Utah State Nov. 28 as part of MWC/MVC Challenge, going 5-of-6 from the field and 6-of-7 from the foul line for 16 points to go with eight rebounds ... reached double figures in the rebounding column at #21 Purdue Dec. 7, grabbing 10 rebounds ... set new career high with 17 points in Jan. 6 win over Southern Illinois, going 5-of-6 from the floor and hitting a career-best seven free throws (7-8) ... needed just 12 minutes to tally his 17 points against the Salukis, becoming the first Valpo player in at least 30 years to score 17 or more points while playing 12 or fewer minutes ... followed the next two games with back-to-back nine-point efforts, including doing so on perfect 4-of-4 shooting from the field Jan. 13 at UNI ... blocked season-high four shots at Evansville Feb. 7, a mark he would match in Feb. 17 home win over Bradley ... posted 12 points on 6-of-7 shooting and also blocked three shots at Loyola Feb. 14 ... pulled down seven rebounds in regular season finale at Drake Feb. 24.

**2016-17:** Played in 32 games for the Crusaders during his freshman season, starting on nine occasions ... averaged 5.2 points and 4.4 rebounds per game while playing an average of 19.1 minutes per contest ... scored in double figures five times and grabbed at least 10 rebounds twice ... stepped up game within Horizon League play, averaging 6.9 points and 4.9 rebounds per game on 54.8% shooting (2.9 points and 3.6 rebounds per game on 32.6% shooting in non-league play) ... led Crusaders with 30 blocked shots ... finished year tied for sixth in the Horizon League overall and tied for fifth within league play in blocked shots/game ... debuted against Southern Utah Nov. 11 with two points and three rebounds in eight minutes of action ... enjoyed best game of season to that point Dec. 7 at #6/7 Kentucky, coming off the bench to approach a double-double with eight points and nine rebounds ... stodd out in post Dec. 17 in win over Indiana State with eight points and season-high 12 rebounds ... picked up double-double versus Oakland on Jan. 6, finishing with 11 points and 10 rebounds to go with three blocked shots ... scored 12 points on three occasions within league play - Jan. 12 at Youngstown State (6-11 FG), Jan. 22 versus UIC (5-8 FG) and Feb. 9 versus Cleveland State (5-7 FG), all three of which were Valpo wins ... blocked three shots to match season best Jan. 27 against Wright State and Feb. 11 versus Youngstown State ... set new career best at Oakland on Feb. 17 with 14 points on 5-of-6 shooting from the field and 4-of-4 from the foul line ... also tallied nine rebounds against the Golden Grizzlies.

**Prep:** Spent last year in the United States, playing at Sunrise Christian Academy in Wichita, Kansas ... has represented his native Spain in a number of FIBA competitions, including U16 and U18 European Championships ... most recently, was a member of Spain's gold-medal winning U20 European Championship gold medalist squad in July of 2016, averaging 4.7 points and 2.1 rebounds per game ... was a member of Spain's team at the 2014 U17

	CAREER HIGHS
Points	17, Southern Illinois (1/6/18)
Rebounds	12, Indiana St. (12/17/16)
Assists	3, Cleveland St. (2/9/17)
Steals	3, twice (M.R. 12/19/18)
Blocks	5, Drake (1/26/19)
FG Made	6, three times (M.R. 1/26/19)
<b>3PT Made</b>	1, Bradley (1/8/19)
FT Made	7, Southern Illinois (1/6/18)

World Championships, averaging 7.3 points and 4.6 rebounds per game as the team came in fourth place ... started playing basketball for CB Cantaires ... spent six years playing in the FC Barcelona program.

**Personal:** Son of Paco Sorolla and Ada Menasanch... major is international business.

2018-	19 SEASON HIGHS
Points	13, Drake (1/26/19)
Rebounds	9, Purdue Northwest (12/29/18)
Assists	2, three times (M.R. 1/23/19)
Steals	3, at Texas A&M (12/19/18)
Blocks	5, Drake (1/26/19)
FG Made	6, Drake (1/26/19)
<b>3PT Made</b>	1, Bradley (1/8/19)
FT Made	1, eight times (M.R. 1/29/19)



## Men's Basketball Game Notes

Contact: AARON LEAVITT Aaron.Leavitt@valpo.edu **Office:** 219.464.6953 **Cell:** 219.476.6680 www.valpoathletics.com Valpo Sports Media Relations Athletics-Recreation Center 1009 Union Street Valparaiso IN 46383

## **#21 Derrik Smits** Center \* 7'1" \* 240 lbs. \* R-Junior Zionsville, Ind. Zionsville H.S.



**2018-19:** Went 8-of-9 from the floor for 18 points and seven rebounds in just 18 minutes off the bench in season-opening win over Concordia University Chicago Nov. 6 ... registered seven points and seven rebounds in Nov. 16 win over Monmouth ... set new career best Nov. 18 against Wake Forest, scoring 23 points (9-16 FG; 5-6 FT) - 19 of which came in the second half ... also pulled down a team-high seven rebounds against Wake ... named to Myrtle Beach Invitational Honorable Mention All-Tournament Team ...

registered 10 points and matched his then-career best with eight rebounds in Nov. 21 win over SIUE ... led Valpo with 20 points (9-12 FG) and seven rebounds, and set a new career high with five blocked shots Nov. 24 at West Virginia ... led all players with 20 points and set a new career best with 12 rebounds in Nov. 28 win over UNLV, picking up first career double-double ... paced Valpo for fourth time in five-game span with 18 points (8-13 FG) in win over UC Riverside Dec. 2, while also grabbing six rebounds ... recorded second double-double in three games, scoring 14 points and matching career high with 12 boards against High Point Dec. 4 ... narrowly missed another double-double, finishing with 11 points and nine rebounds in Dec. 8 win at George Washington ... also handed out assists on consecutive possessions for a pair of key 3-pointers in final three minutes of the win over the Colonials ... registered eight points and six rebounds at Texas A&M Dec. 19 ... went a perfect 5-of-5 from the field for 10 points in just 11 minutes in Dec. 29 win over Purdue Northwest, blocking four shots as well ... narrowly missed a double-double in Jan. 2 win over Illinois State, finishing with 10 points and a game-high nine rebounds ... needed just 18 minutes to finish with 10 points (4-6 FG) and seven rebounds in win at Missouri State Jan. 5 ... went 3-of-5 from the field for six points in Jan. 8 win over Bradley ... paced Valpo with 16 points and eight rebounds, going a career-best 8-of-9 from the foul line, in Jan. 12 win at Southern Illinois ... scored eight points, including a perfect 4-of-4 effort from the foul line, and dished out a team-best three assists Jan. 15 at Loyola ... had one of best career efforts in Jan. 19 win over UNI, finishing with 21 points and 11 rebounds ... went for 13 and 8 in the second half alone in the win ... tied for teamhigh honors with 14 points at Indiana State Jan. 23 ... missed Jan. 26 game against Drake due to injury ... returned to lineup Jan. 29 against Missouri State, finishing with seven points and four rebounds ... recorded 10 points and four rebounds Feb. 2 at Evansville ... scored all 16 of his points in the second half of Feb. 5 win at Illinois State ... went 8-of-9 from the floor in the final 20 minutes against the Redbirds, and rebounded his only miss himself for a basket ... recorded six points and three rebounds versus Loyola Feb. 10 ... matched career high with 23 points against Indiana State Feb. 13, going a perfect 7-of-7 from the field ... also grabbed 11 rebounds against the Sycamores for his fourth double-double of the year.

**2017-18:** Appeared in all 32 games for the Crusaders as a sophomore, making 18 starts - including each of the final 16 games of the year ... averaged 7.5 points and 3.6 rebounds per game while playing 17.8 minutes per game ... finished second on the team with 21 blocked shots ... scored in double figures on 10 occasions ... surpassed previous career high in season opener, going for 14 points in Nov. 10 win over North Park ... hit all five of his field goal attempts as he finished with 10 points and a career-best eight rebounds in win over Trinity Christian Nov. 13 ... went a perfect 6-for-6 from the floor, finishing with 12 points in Nov. 19 win over SE Louisiana ... totaled 12 points, including 6-of-8 from the fooul line, and six rebounds Dec. 9 at Ball State ... scored in double figures in back-to-back wins in MVC play, posting 11 points Jan. 6 against Southern Illinois and 10 points Jan. 10 win over Drake ... matched career high with six made free throws, going 6-of-8 from the line in 14-point, six-rebound generotic against Loyola Jan. 21 ... surpassed career best with 17 points Jan. 27 at Illinois State ... smashed career high in regular season finale at Drake Feb. 24, hitting 10-of-14 from the floor to lead the way with 22 points and six rebounds in the Crusader victory.

**2016-17:** Appeared in all 33 games for the Crusaders during his first season of action, starting 15 consecutive games Dec. 28-Feb. 17 ... averaged 3.4 points and 2.2 rebounds per game in 12.8 minutes per game of play ... finished second on the team with 17 blocked shots on the year ... scored first career points in nine-point effort in win over Ball State Nov. 27 ... posted strong game to open Horizon League play at UIC Dec. 30, finishing with 11 points on 5-of-8 shooting and six rebounds - both of which were season highs ... would go on to grab six rebounds in a game four more times over the last two-plus months of the season ... hit all three of his field goal attempts to finish with eight points in Jan. 8 win over Detroit Mercy ... tallied nine points in win at Cleveland State Jan. 14 ... blocked season-high three shots in victory over UIC Jan. 22 ... went 5-of-7 from the floor for 10 points and recorded a season-best five assists in Feb. 9 win against Cleveland State ... went 4-for-5 from the field to finish with eight points at Detroit Mercy Feb. 19.

2015-16: Sat out season due to injury ... awarded medical redshirt and maintained four seasons of eligibility.

Prep: Named an Indiana All-Star following his senior year at Zionsville H.S. ... had eight points, five rebounds and three blocks in Indiana's win over Kentucky to clinch two-game series sweep ... averaged 14.9 points, 5.8 rebounds and 2.6 blocks per game as a senior, helping lead Zionsville to 19 wins ... scored 10.6 points per game as

	CAREER HIGHS	a junior a two-time All-Conference honoree	2018-	19 SEASON HIGHS
Points	23, twice (M.R. 2/13/19)	played AAU for Spiece Indy Heat.	Points	23, twice (M.R. 2/13/19)
Rebounds	12, twice (M.R. 12/4/18)	Personal: Son of Rik and Candice Smits father	Rebounds	12, twice (M.R. 12/4/18)
Assists	5, Cleveland St. (2/9/17)	played 12 seasons in the NBA for the Indiana	Assists	3, at Loyola (1/15/19)
Steals	2, at Texas A&M (12/19/18)	Pacers and was an NBA All-Star in 1998 ma-	Steals	2, at Texas A&M (12/19/18)
Blocks	5, at West Virginia (11/24/18)	jor is communication, with a minor in business administration.	Blocks	5, at West Virginia (11/24/18)
FG Made	10, at Drake (2/24/18)	administration.	FG Made	9, three times (M.R. 1/19/19)
<b>3PT Made</b>			<b>3PT Made</b>	
FT Made	9, Indiana St. (2/13/19)		FT Made	9, Indiana St. (2/13/19)

## Men's Basketball Game Notes

Contact: AARON LEAVITT Aaron.Leavitt@valpo.edu **Office:** 219.464.6953 **Cell:** 219.476.6680 www.valpoathletics.com Valpo Sports Media Relations Athletics-Recreation Center 1009 Union Street Valparaiso IN 46383

## **#23 Mileek McMillan** Forward \* 6'8" \* 220 lbs. \* Sophomore Merrillville, Ind. Merrillville H.S.



**2018-19:** Opened season with three points, three rebounds and two assists in Nov. 6 win over Concordia University Chicago ... tallied seven points and three rebounds Nov. 15 against Western Kentucky ... scored six points Nov. 18 against Wake Forest ... notched six points, including four free throws, in win over SIUE

Nov. 21 ... recorded two points and three rebounds Nov. 24 at West Virginia ... saw first action in a stretch of four games Dec. 8 in win at George Washington, hitting a 3-pointer and adding two steals, a rebound and an assist in nine minutes ... scored six points in 10 minutes off the bench at Texas A&M Dec. 19 ... tallied nine points and six rebounds in 13 minutes of action Dec. 29 in win over Purdue Northwest ... knocked down a 3-pointer and grabbed four rebounds in 10 minutes in Jan. 8 win over Bradley ... scored nine points, including a career-best 6-of-6 effort from the foul line, Jan. 15 at Loyola ... scored seven points Jan. 26 against Drake ... knocked down 3-pointer against Missouri State Jan. 29 ... hit both his field goal attempts for four points and added a pair of rebounds Feb. 10 versus Loyola ... hit pair of triples for six points and grabbed three rebounds against Indiana State Feb. 13.

**2017-18:** Appeared in all 32 games as a freshman for the Crusaders, starting each of the season's final 18 games ... played 10.6 minutes/ game, averaging 3.2 points and 1.4 rebounds per contest ... shot 36.4% from 3-point range for the season ... debuted for Valpo with eight points and a season-high seven rebounds Nov. 10 in win over North Park ... hit all three of his field goal attempts to finish with seven points in win over Samford Nov. 21 ... tallied six points at UC Riverside Dec. 20 ... debuted in MVC play with six points in 30 minutes of action Dec. 31 against Missouri State ... enjoyed best shooting performance of his rookie year Jan. 24 against Evansville, knocking down 4-of-5 3-point attempts for a season-best 12 points ... averaged 6.7 ppg over stretch of three MVC games Feb. 14-20.

**Prep:** Played AAU for Indiana Elite ... key contributor to Merrillville's success as a junior, averaging nearly seven rebounds per game for the Pirates as they finished the year with a 22-2 record ... stood out at the Indiana Top 80 camp last October, being named the camp's Mr. Defender.

Personal: Son of Greg Lewis and Latina Cross ... major is sports management.

#### CAREER HIGHS 12, Evansville (1/24/18) 7, North Park (11/10/17)

**Points** 

7, North Park (11/10/17)
2, twice (M.R. $11/6/18$ )
3, Drake (1/10/18)
2, Concordia Chicago (11/6/18)
4, Evansville (1/24/18)
4, Evansville (1/24/18)
6, at Loyola (1/15/19)

#### 2018-19 SEASON HIGHS

Points	9, twice (M.R. 1/15/19)
Rebounds	6, Purdue Northwest (12/29/18)
Assists	2, Concordia Chicago (11/6/18)
Steals	2, at George Washington (12/8/18)
Blocks	2, Concordia Chicago (11/6/18)
FG Made	2, six times (M.R. 2/13/19)
<b>3PT Made</b>	2, Indiana St. (2/13/19)
FT Made	6, at Loyola (1/15/19)

## Men's Basketball Game Notes

Contact: AARON LEAVITT Aaron.Leavitt@valpo.edu **Office:** 219.464.6953 **Cell:** 219.476.6680 www.valpoathletics.com Valpo Sports Media Relations Athletics-Recreation Center 1009 Union Street Valparaiso IN 46383

## **#33 John Kiser** Guard/Forward \* 6'5" \* 205 lbs. \* Junior Noblesville, Ind. Noblesville H.S.



**2018-19:** Kicked off season with six points and tied for team-high honors with seven rebounds in season-opening win over Concordia University Chicago Nov. 6 ... scored four points and grabbed three rebounds in Nov. 16 win over Monmouth ... played final two minutes of Dec. 2 win over UC Riverside, grabbing a rebound

and knocking down both ends of a critical 1-and-1 ... scored three points, pulled down six rebounds and tallied a pair of steals in Dec. 29 win over Purdue Northwest ... knocked down only field goal attempt and added two rebounds and two assists in Jan. 5 win at Missouri State ... played 14 minutes in Jan. 8 win over Bradley ... earned first start in over a calendar year in Jan. 12 win at Southern Illinois, finishing with five points ... set season high with seven points while adding six rebounds and matching his career best with three assists in 27 minutes of action in Jan. 19 win over UNI ... tallied six points, four rebounds and two assists Jan. 23 at Indiana State ... hit pair of 3-pointers for six points in return to starting lineup in win at Illinois State Feb. 5 ... also tied season high with seven rebounds, matched career high with three assists and set new career best with three steals against the Redbirds ... matched career best with a season-high nine rebounds Feb. 10 against Loyola.

**2017-18:** Received scholarship following freshman year ... saw action in 26 games as a sophomore, starting three times ... averaged 18.2 minutes/game and grabbed 3.7 rebounds/game ... averaged seven points per game over the season's first five victories, scoring at least five points in all five games ... opened year with eight points in win over North Park Nov. 10 ... set new career bests with nine points and nine rebounds in Nov. 13 victory over Trinity Christian ... connected on a pair of 3-pointers for six points in Nov. 19 win against SE Louisiana ... finished with five points, six rebounds and a career-best three assists Nov. 21 in win over Samford ... grabbed six rebounds apiece in consecutive starts Dec. 14 at Northwestern and Dec. 18 at Santa Clara, scoring six points in the latter game as well ... after missing six games with an ankle injury, returned to action Jan. 21 against Loyola and pulled down six boards ... tallied seven boards Jan. 27 at Illinois State ... posted six points and six rebounds Feb. 7 at Evansville ... matched career high with nine rebounds Feb. 11 in home win over Illinois State ... followed the next time out with eight rebounds Feb. 14 at Loyola ... named an MVC Honorable Mention Scholar-Athlete.

**2016-17:** Walk-on saw action in 25 games in his first season with the Crusaders, earning a start Mar. 4 against Milwaukee at the Horizon League Championship ... played an average of 9.8 minutes/game, a mark which increased to 15.4 minutes/game over the season's final 10 games ... finished freshman year with 45 points scored and 53 rebounds, shooting 56.3% from the field ... debuted for Valpo with an assist Nov. 12 in win over Trinity Christian ... not only scored first career basket, but went 4-for-4 from the floor for eight points in Dec. 28 victory over Chicago State ... would match season high with eight points in the Horizon League Championship against Milwaukee Mar. 4 - leading the Crusaders in scoring - and in NIT action at Illinois on Mar. 14, where he went 4-for-6 from the field ... scored four points and grabbed five rebounds in Jan. 12 win at Youngstown State ... pulled down five boards and recorded a pair of steals at Green Bay Feb. 4 ... registered six rebounds in season-high 26 minutes of play in regular season finale at Northern Kentucky Feb. 26 ... totaled a season-best seven rebounds to go with his team-high eight points in league tournament play versus Milwaukee.

**Prep:** Averaged 21.2 points per game as a senior for the Millers, helping lead the team to a 14-9 record ... also averaged 6.9 rebounds and 3.3 assists per game ... played in the Hoosier Reunion Classic All-Star Game ... named an Indiana Junior All-Star following his

	CAREER HIGHS	junior season.	2018	-19 SEASON HIGHS
Points	9, Trinity Christian (11/13/17)	Personal: Son of Brian and Christina	Points	7, UNI (1/19/19)
Rebounds	9, three times (M.R. 2/10/19)	Kiser major is mechanical engineer-	Rebounds	9, Loyola (2/10/19)
Assists	3, three times (M.R. 2/5/19)	ing.	Assists	3, twice (M.R. 2/5/19)
Steals	3, at Illinois St. (2/5/19)	iiig.	Steals	3, at Illinois St. (2/5/19)
Blocks	2, Illinois St. (2/11/18)		Blocks	1, twice (M.R. 2/5/19)
FG Made	4, twice (M.R. 3/14/17)		FG Made	3, Concordia Chicago (11/6/18)
<b>3PT Made</b>	2, twice (M.R. 2/5/19)		3PT Made	2, at Illinois St. (2/5/19)
FT Made	4, three times (M.R. 1/19/19)		FT Made	4, UNI (1/19/19)

## Men's Basketball Game Notes

Contact: AARON LEAVITT Aaron.Leavitt@valpo.edu Office: 219.464.6953 Cell: 219.476.6680 www.valpoathletics.com Valpo Sports Media Relations Athletics-Recreation Center 1009 Union Street Valparaiso IN 46383

## **#35 Ryan Fazekas** Guard/Forward \* 6'7" \* 200 lbs. \* R-Junior Chesterton, Ind. \* Marquette Catholic H.S. [Providence]



**2018-19:** Opened Valpo career with 18 points (6-8 FG; 3-4 3PT) and tied for team-high honors with seven rebounds in win over Concordia University Chicago Nov. 6 ... scored 14 points and grabbed four rebounds Nov. 15 against Western Kentucky ... tallied 13 points, including three 3-pointers, and pulled down four

boards in Nov. 16 win over Monmouth ... posted seven points and five rebounds Nov. 18 against Wake Forest ... named to Myrtle Beach Invitational Honorable Mention All-Tournament Team ... knocked down pair of 3-pointers, finishing with 10 points and five rebounds in Nov. 21 win over SIUE ... went 5-of-6 from the field, including 3-of-4 from 3-point range, in 15-point effort at West Virginia Nov. 24 ... grabbed nine rebounds, six of which came on the offensive end, in Nov. 28 win at UNLV ... went 4-of-6 from the 3-point line in 14-point effort Dec. 2 in win over UC Riverside ... hit pair of 3-pointers in eight-point effort Dec. 4 against High Point, including triple which tied game with 19 seconds to play ... set new collegiate high with 22 points, including six 3-pointers, in Dec. 8 win at George Washington ... scored 16 of his 22 points in the second half, including 3-pointers on back-to-back possessions with three minutes to go to turn a tie game into a five-point lead and both ends of a key 1-and-1 with 17 seconds remaining ... also pulled down eight rebounds against the Colonials ... led Valpo with 19 points, hitting 4-of-5 of his two-point attempts and 8-of-9 from the foul line, and grabbed five rebounds Dec. 17 against Ball State ... led all players with 19 points, including five 3-pointers, Dec. 29 in win over Purdue Northwest ... named MVC Newcomer of the Week Jan. 2 for his performance against PNW ... scored a team-best 14 points in Jan. 2 win over Illinois State ...played all 20 minutes of second half against the Redbirds after being limited to four first-half minutes due to foul trouble, scoring 11 of his 14 in the second half ... scored a team-high 18 points in Jan. 5 win at Missouri State, going 6-of-11 from 3-point range ... after missing first three attempts from deep, hit six of his next seven from downtown ... repeated as MVC Newcomer of the Week Jan. 7 ... connected on early 3-pointer in Jan. 8 win over Bradley, but departed game after just seven minutes due to ankle injury ... missed next nine games due to injury ... returned to action and the starting lineup Feb. 13 versus Indiana State, scoring seven points and grabbing three rebounds.

2017-18: Sat out season due to NCAA transfer regulations ... retained two seasons of eligibility.

**Providence:** Appeared in 58 games in his two years with the Friars, making 19 starts ... scored 232 points over his two seasons, including 56 3-pointers, and also grabbed 100 rebounds ... scored in double figures seven times, including a career-best 17 points on five 3-pointers as a freshman against Brown.

**Prep:** Standout at Marquette Catholic H.S. ... helped lead the Blazers to the 1A state championship in 2014 – where he scored 34 points, including a title-game record seven 3-pointers ... also helped Marquette Catholic to a repeat appearance in the state title game in 2015 ... averaged 25 points, 10 rebounds and four assists per game as a senior ... named an Indiana All-Star following his senior year, as well as a Indiana Junior All-Star after junior campaign ... was nominated for the 2015 McDonald's All-American team ... ranked the fourth-best prospect in Indiana in his class by ESPN.com ... played AAU for Mean Streets.

Personal: Son of Bill and Margaret Fazekas ... major is business management.

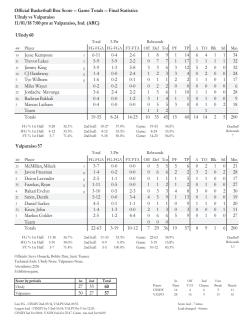
#### 2018-19 SEASON HIGHS

Points	22, at George Washington (12/8/18)
Rebounds	9, at UNLV (11/28/18)
Assists	3, twice (M.R. 12/29/18)
Steals	1, three times (M.R. 11/18/18)
Blocks	1, twice (M.R. 2/13/19)
FG Made	7, twice (M.R. 12/29/18)
<b>3PT Made</b>	6, twice (M.R. 1/5/19)
FT Made	8, Ball St. (12/17/18)

## Men's Basketball Game Notes

Contact: AARON LEAVITT Aaron.Leavitt@valpo.edu **Office:** 219.464.6953 **Cell:** 219.476.6680 www.valpoathletics.com Valpo Sports Media Relations Athletics-Recreation Center 1009 Union Street Valparaiso IN 46383

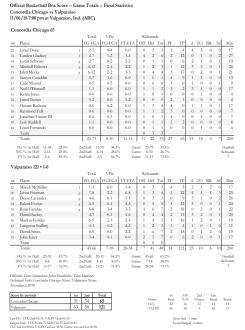
### Exhibition Game Thursday, Nov. 1, 2018 Ulndy 60, Valpo 57



### Game #3 Friday, Nov. 16, 2018 Valpo 64, Monmouth 53

Va	paraiso 64 • 2-1		Total	3.Pre			bound								
AV4	Player			FG-FGA				Tot	PF	TP		TO	Blk	Stl	Min
21	Dernik Smits			0-0	1-2	2	5	7	3	7	1	5	1	1	28
00	Javon Freeman			1-3	3-6	2	2	- 4	1	12	3	1	0	2	29
02	Deion Lavender		7-8	0.1	1-2	1	7	8	3	15	5	4	0	1	30
04	Bakari Evelyn			1.5	0-1	0	1	- 1	1	5	3	1	- 0	2	33
35	Ryan Fazekas		5-12	3-8	0-0	1	3	- 4	1	13	0	1	0	0	30
01	Micah Bradford		0-0	0-0	0-0	0	0	- 0	0	0	0	1	0	0	3
03	Daniel Sackey		0-1	0-0	0-0	0	0	- 0	0	0	0	1	0	0	7
05	Markus Golder		2-8	2-5	2-2	1	1	2	2	8	1	2	0	0	21
12	Langston Stalling		0-0	0-0	0-0	0	0	- 0	0	0	0	0	0	0	1
23	Mileek McMillan		0-0	0-0	0-0	0	1	- 1	4	0	0	2	0	0	3
33	John Kiser		2-2	0-0	0-0	0	3	3	0	4	1	0	0	0	15
	Team					1	2	3							
	Totals		25-50	7-22	7-13	8	25	33	15	64	14	18	1	6	200
	FG % 1st Half: 11-26 4	12.3%	2nd half: 1	4-24 58	.3% Ga	ame:	25-50	5	0.0%						Deadhal
		21.4%					7-22		1.8%						Rebound
	FT % 1st Half: 4-8 5	50.0%	2nd half:	3-5 60	.0% Gd	ame:	7-13	5	3.8%						0
	Player		Total FG-FGA	3-Ptr FG-FGA	FT-FTA		bound Def		PF	TP	Α	то	Blk	Stl	Min
A14			FG-FGA	FG-FGA		Off	Def	Tot							
444 04	Player Mustapha Traore Ray Salnave		FG-FGA 7-7		FT-FTA 0-0 2-2			Tot 3	PF 3	14	A 1 0	TO 2 2	Blk 0	Stl	Min 21 19
444 04	Mustapha Traore Ray Salnave		FG-FGA 7-7 2-7	FG-FGA 0-0	0-0	Off 2	Def 1	Tot 3 2	3	14 7	1	2	0	1	21
04 00 03	Mustapha Traore		FG-FGA 7.7 2.7 2.8	FG-FGA 0-0 1-3	0-0 2-2	Off 2 1	Def 1	Tot 3	3	14	1	2	- 0	1	21 19
04 00 03 05	Mustapha Traore Ray Salnave Deion Hammond		FG-FGA 2-7 2-8 2-8	FG-FGA 0-0 1-3 1-5	0-0 2-2 3-5	Off 2 1 0	Def 1 1 2	Tot 3 2 2	3 0 3	14 7 8	1 0 1	2 2 2	000000000000000000000000000000000000000	1 1 0	21 19 28
04 00 03 05 24	Mustapha Traore Ray Salnave Deion Hammond Nick Rutherford		FG-FGA 2-7 2-8 2-8	FG-FGA 0-0 1-3 1-5 0-1	0-0 2-2 3-5 0-0	Off 2 1 0 0	Def 1 2 3	Tot 3 2 3	3 0 3 1	14 7 8 4	1 0 1	2 2 2 1	0 0 0	1 1 0	21 19 28 29
444 00 03 05 24 02	Mustapha Traore Ray Salnave Deion Hammond Nick Rutherford Louie Pillari		FG-FGA 2-7 2-8 2-8 2-8 2-5	FG-FGA 0-0 1-3 1-5 0-1 1-4	0-0 2-2 3-5 0-0 0-0	Off 2 1 0 0 0	Def 1 2 3 3	Tot 3 2 2 3 3	3 0 3 1 2	14 7 8 4 5 2 2	1 0 1 1 0	2 2 2 1	0 0 0 0	1 1 0 1 0	21 19 28 29 19
04 00 03 05 24 10	Mustapha Traore Ray Salnave Deion Hammond Nick Rutherford Louie Pillari Melik Martin		FG-FGA 2-7 2-8 2-8 2-8 2-5 1-1	FG-FGA 0-0 1-3 1-5 0-1 1-4 0-0	0-0 2-2 3-5 0-0 0-0 0-0	Off 2 1 0 0 0 1	Def 1 2 3 3 0	Tot 3 2 3 3 1	3 0 3 1 2 1	14 7 8 4 5 2	1 0 1 1 0 0	2 2 2 1 1 0	0 0 0 0 0 0	1 1 0 1 0 0	21 19 28 29 19 14
444 00 03 05 02 10 11	Mustapha Traore Ray Salnave Deion Hammond Nick Rutherford Louie Pillari Melik Martin Trevon Gross Jr.		FG-FGA 7-7 2-7 2-8 2-8 2-5 1-1 1-3	FG-FGA 0-0 1-3 1-5 0-1 1-4 0-0 0-2	0-0 2-2 3-5 0-0 0-0 0-0 0-0 0-0	Off 2 1 0 0 0 1 0	Def 1 2 3 3 0 0	Tot 3 2 3 3 1 0 0 2	3 0 3 1 2 1 1	14 7 8 4 5 2 2	1 0 1 1 0 0 0 0	2 2 2 1 1 0 0	0 0 0 0 0 0 0	1 0 1 0 0 0 2 1	21 19 28 29 19 14 4
04 00 03 05 24 02 10 11 13	Mustapha Traore Ray Salnave Deion Hammond Nick Rutherfond Louie Pillari Melik Martin Trevon Gross Jr. George Papas Marcus McClary Dave Calloway Jr.		FG-FGA 7-7 2-8 2-8 2-8 2-5 1-1 1-3 2-6 0-0 0-0 0-0	FG-FGA 0-0 1-3 1-5 0-1 1-4 0-0 0-2 1-3 0-0 0-0	0-0 2-2 3-5 0-0 0-0 0-0 0-0 0-0 0-0 0-0 0-0 0-0 0	Off 2 1 0 0 0 1 0 0 0 0 0 0 0 0 0	Def 1 2 3 3 0 0 0 0 2 0	Tot 3 2 3 3 1 0 0 2 0	3 0 3 1 2 1 1 0 2 0	14 7 8 4 5 2 2 2 5 0 0	1 0 1 0 0 0 3 0 0 0 0	2 2 1 1 0 0 0 0 0 0	0 0 0 0 0 0 1 0	1 0 1 0 0 0 2 1 0	21 19 28 29 19 14 4 15 13 2
444 00 03 05 24 02 10 11 13 14	Mustapha Traore Ray Salnave Deion Hammood Nick Rutherford Louie Pillari Melik Martin Trevon Groos Jr. George Papas Marcus McClary Dave Calloway Jr. Michael James Jr.		FG-FGA 7-7 2-7 2-8 2-8 2-5 1-1 1-3 2-6 0-0 0-0 0-0 0-1	FG-FGA 0-0 1-3 1-5 0-1 1-4 0-0 0-2 1-3 0-0 0-2 1-3 0-0 0-0 0-0 0-0	0-0 2-2 3-5 0-0 0-0 0-0 0-0 0-0 0-0 0-0 0-0 0-0 0	Off 2 1 0 0 0 1 0 0 0 0 0 0 0 0 0 0	Def 1 2 3 3 0 0 0 0 2 0 0 0 0 0 0 0 0 0 0 0 0 0	Tot 3 2 3 3 1 0 0 2 0 0 0	3 0 3 1 2 1 1 0 2 0 0 0	14 7 8 4 5 2 2 2 5 0 0 0 0	1 0 1 1 0 0 0 0 3 0 0 0 0 0 0 0	2 2 1 1 0 0 0 0 0 0 0 0 0 0	0 0 0 0 0 0 1 0 0 0 0 0	1 0 1 0 0 2 1 0 0 0 0 0 0 0	21 19 28 29 19 14 4 15 13 2 2 2
04 00 03 05 24 02 10 11 13 14 15 21	Mustapha Traore Ray Salnave Deion Hammond Nick Ratherford Louie Pillari Melik Martin Trevon Gross Jr. George Papas Marcus McClary Dave Calloway Jr. Michael James Jr. Nikkei Rutty		FG-FGA 7-7 2-8 2-8 2-8 2-5 1-1 1-3 2-6 0-0 0-0 0-0 0-1 0-1	FG-FGA 0-0 1-3 1-5 0-1 1-4 0-0 0-2 1-3 0-0 0-0 0-0 0-0 0-0 0-0	0-0 2-2 3-5 0-0 0-0 0-0 0-0 0-0 0-0 0-0 0-0 0-0 0	Off 2 1 0 0 1 0 0 0 0 0 0 0 0 2	Def 1 1 2 3 3 0 0 0 2 0 0 1	Tot 3 2 2 3 3 1 0 0 0 2 0 0 0 3	3 0 3 1 2 1 1 1 0 2 0 0 0 0	14 7 8 4 5 2 2 5 0 0 0 0 2	1 0 1 1 0 0 0 3 0 0 0 0 0 0 0 0 0 0 0 0	2 2 1 1 0 0 0 0 0 0 0 0 0 1	0 0 0 0 0 0 1 0 0 0 0 0 0 0 0 0	1 1 0 1 0 0 2 1 0 0 0 0 0 0 0 0	21 19 28 29 19 14 4 15 13 2 2 2 15
444 00 03 05 24 02 10 11 13 14 15 21 25	Mustapha Traore Ray Salnave Doion Hammond Nick Rutherford Louie Pillari Melik Martin Tervon Groos Jr. George Papas Marcus McClary Dave Calloway Jr. Michael James Jr. Nikkie Rutty Samuel Chaput		FG-FGA 7.7 2.8 2.8 2.5 1.1 1.3 2.6 0.0 0.0 0.1 0.1 0.2	FG-FGA 0-0 1-3 1-5 0-1 1-4 0-0 0-2 1-3 0-0 0-0 0-0 0-0 0-0 0-0 0-0 0-0	0-0 2-2 3-5 0-0 0-0 0-0 0-0 0-0 0-0 0-0 0-0 0-0 0	Off 2 1 0 0 1 0 0 0 0 0 0 0 0 0 0 2 0 0	Def 1 1 2 3 3 0 0 0 2 0 0 0 1 1 1	Tot 3 2 2 3 3 3 1 0 0 0 2 0 0 0 3 1	3 0 3 1 2 1 1 0 2 0 0 0 0 0 0	14 7 8 4 5 2 2 5 0 0 0 0 0 2 0	1 0 1 1 0 0 0 0 3 0 0 0 0 0 0 0 0 0 0 0	2 2 2 1 1 0 0 0 0 0 0 0 0 1 1	0 0 0 0 0 0 1 0 0 0 0 0 0 0 0 0	1 0 1 0 0 2 1 0 0 0 0 0 0 0 0 0 0 0	21 19 28 29 19 14 4 15 13 2 2 2 15 10
444 00 03 05 24 02 10 11 13 14 15 21 25	Mustapha Traore Ray Salnave Decon Hammond Nick Rutherfond Louise Pillni Melik Martin Trevon Gross Jr. George Papas Marcus McClary Dave Calloway Jr. Michael James Jr. Nikkei Ruty Samuel Chaput Daigo Quinn		FG-FGA 7-7 2-8 2-8 2-8 2-5 1-1 1-3 2-6 0-0 0-0 0-0 0-1 0-1	FG-FGA 0-0 1-3 1-5 0-1 1-4 0-0 0-2 1-3 0-0 0-0 0-0 0-0 0-0 0-0	0-0 2-2 3-5 0-0 0-0 0-0 0-0 0-0 0-0 0-0 0-0 0-0 0	Off 2 1 0 0 0 1 0 0 0 0 0 0 0 0 0 0 0 1 0 0 0 1 0 0 0 0 0 0 0 1 0 0 0 0 0 0 0 0 0 0 0 0 0	Def 1 1 2 3 0 0 0 0 0 0 0 0 1 1 6	Tot 3 2 3 3 1 0 0 0 2 0 0 0 3 1 7	3 0 3 1 2 1 1 1 0 2 0 0 0 0	14 7 8 4 5 2 2 5 0 0 0 0 2	1 0 1 1 0 0 0 3 0 0 0 0 0 0 0 0 0 0 0 0	2 2 1 1 0 0 0 0 0 0 0 1 1 1 1	0 0 0 0 0 0 1 0 0 0 0 0 0 0 0 0	1 1 0 1 0 0 2 1 0 0 0 0 0 0 0 0	21 19 28 29 19 14 4 15 13 2 2 2 15
444 00 03 05 24 02 10 11 13 14 15 21 25	Mustapha Traore Ray Salnave Doion Hammond Nick Rutherfond Louis Pilini Melik Mariin Trevon Gross Jr. George Papas Marcus McClary Dave Calloway Jr. Michael James Jr. Nickei Ratty Samuel Chaput Diago Quinn Team		FG-FGA 7.7 2.8 2.8 2.5 1-1 1.3 2.6 0.0 0.0 0.1 0.1 0.1 2.4	FG-FGA 0-0 1-3 1-5 0-1 1-4 0-0 0-2 1-3 0-0 0-0 0-0 0-0 0-0 0-0 0-0 0-0	0-0 2-2 3-5 0-0 0-0 0-0 0-0 0-0 0-0 0-0 0-0 0-0 2-2 0-0 0-0	Off 2 1 0 0 1 0 0 0 0 0 0 0 2 0 0 1 0 0 1 0	Def 1 1 2 3 3 0 0 0 0 0 0 0 0 0 1 1 6 3	Tot 3 2 3 3 1 0 0 0 2 0 0 0 3 1 7 3	3 0 3 1 2 1 1 0 2 0 0 0 0 0 0 2 2	14 7 8 4 5 2 2 5 0 0 0 0 2 0 4	1 0 1 1 0 0 0 0 0 0 0 0 0 0 0 0 0 0 0 0	2 2 2 2 1 1 1 0 0 0 0 0 0 0 0 0 0 0 1 1 1 1	0 0 0 0 0 0 0 0 0 0 0 0 0 0 0 0 0 0	1 1 0 1 0 0 0 0 0 0 0 0 0 0 0 0 1	21 19 28 29 19 14 4 15 13 2 2 15 10 9
444 00 03 05 24 02 10 11 13 14 15 21 25	Mustapha Traore Ray Salnave Decon Hammond Nick Rutherfond Louise Pillni Melik Martin Trevon Gross Jr. George Papas Marcus McClary Dave Calloway Jr. Michael James Jr. Nikkei Ruty Samuel Chaput Daigo Quinn		FG-FGA 7.7 2.8 2.8 2.5 1.1 1.3 2.6 0.0 0.0 0.1 0.1 0.2	FG-FGA 0-0 1-3 1-5 0-1 1-4 0-0 0-2 1-3 0-0 0-0 0-0 0-0 0-0 0-0 0-0 0-0	0-0 2-2 3-5 0-0 0-0 0-0 0-0 0-0 0-0 0-0 0-0 0-0 0	Off 2 1 0 0 0 1 0 0 0 0 0 0 0 0 0 0 0 1 0 0 1 0 0 0 0 0 0 0 0 0 0 0 0 0	Def 1 1 2 3 0 0 0 0 0 0 0 0 1 1 6	Tot 3 2 3 3 1 0 0 0 2 0 0 0 3 1 7	3 0 3 1 2 1 1 0 2 0 0 0 0 0 0 2 2	14 7 8 4 5 2 2 5 0 0 0 0 0 2 0	1 0 1 1 0 0 0 0 3 0 0 0 0 0 0 0 0 0 0 0	2 2 1 1 0 0 0 0 0 0 0 1 1 1 1	0 0 0 0 0 0 1 0 0 0 0 0 0 0 0 0	1 0 1 0 0 2 1 0 0 0 0 0 0 0 0 0 0 0	21 19 28 29 19 14 4 15 13 2 2 2 15 10
444 00 03 05 24 02 10 11 13 14 15 21 25	Marapha Traore Ray Salnave Deion Hammond Nick Rutherford Louis Pillini Melik Mariin Trevon Groos Jr. George Papas Marcus McClary Dave Calloway Jr. Michael James Jr. Nikkei Rutty Samuel Chaput Diago Quinn Team Totals		FG-FGA 7-7 2-7 2-8 2-8 2-8 2-8 2-5 1-1 1-3 2-6 0-0 0-0 0-1 0-1 0-1 0-1 0-2 2-4 21-53	FG-FGA 0-0 1-3 1-5 0-1 1-4 0-0 0-2 1-3 0-0 0-0 0-0 0-0 0-0 0-0 0-0 0-0 0-0 0	0.0 2.2 3.5 0.0 0.0 0.0 0.0 0.0 0.0 0.0 0.0 0.0 0	Off 2 1 0 0 0 0 0 0 0 0 0 0 0 0 0 0 0 0 0 0	Def 1 1 2 3 3 0 0 0 0 0 0 0 0 0 1 1 6 3	Tot 3 2 2 3 3 1 0 0 2 0 0 0 3 1 7 3 30	3 0 3 1 2 1 1 0 2 0 0 0 0 0 0 2 2	14 7 8 4 5 2 2 5 0 0 0 0 2 0 4	1 0 1 1 0 0 0 0 0 0 0 0 0 0 0 0 0 0 0 0	2 2 2 2 1 1 1 0 0 0 0 0 0 0 0 0 0 0 1 1 1 1	0 0 0 0 0 0 0 0 0 0 0 0 0 0 0 0 0 0	1 1 0 0 0 0 2 1 0 0 0 0 0 0 1 7	21 19 28 29 19 14 4 15 13 2 2 15 10 9
444 00 03 05 24 02 10 11 13 14 15 21 25	Marapha Tarore Raya Salanze Raya Salanze Nika Rutharford Nika Rutharford Maran McClary Dave Calloway Je Maran McClary Dave Calloway Je McClary Dave Calloway Je McClary McClary Dave Calloway Je McClary Dave Calloway Je McClary McClary Dave Calloway Je McClary Mc		FG-FGA 7-7 2-7 2-8 2-8 2-8 2-8 2-5 1-1 1-3 2-6 0-0 0-0 0-1 0-1 0-2 2-4 21-53 20d half 1	FG-FGA 0-0 1-3 1-5 0-1 1-4 0-0 0-2 1-3 0-0 0-2 1-3 0-0 0-0 0-0 0-0 0-0 0-0 0-0 0	0-0 2-2 3-5 0-0 0-0 0-0 0-0 0-0 0-0 0-0 0-0 2-2 0-0 0-0	Off 2 1 0 0 0 0 0 0 0 0 0 0 0 0 0	Def 1 1 2 3 3 0 0 0 0 2 0 0 1 1 6 3 23	Tot 3 2 2 3 3 1 0 0 0 0 0 0 0 0 3 1 7 3 30 30 30 30 30 30 30 30 30	3 0 3 1 2 1 1 0 2 0 0 0 0 0 0 2 15	14 7 8 4 5 2 2 5 0 0 0 0 2 0 4	1 0 1 1 0 0 0 0 0 0 0 0 0 0 0 0 0 0 0 0	2 2 2 2 1 1 1 0 0 0 0 0 0 0 0 0 0 0 1 1 1 1	0 0 0 0 0 0 0 0 0 0 0 0 0 0 0 0 0 0	1 1 0 0 0 0 2 1 0 0 0 0 0 0 1 7	21 19 28 29 19 14 4 4 15 13 2 2 2 2 15 10 0 9 200 Deathal Rebound
444 00 03 05 24 02 10 11 13 14 15 21 25	Mustaphe Tazore Ray Salanze Deion Hammond Nick Rutherford Louie Pillari Melik Marini Tierong Grongs Papas Marcus McClary Dawe Calloway Jr. Michael James Jr. Nikkei Rutty Samuel Chaput Diago Quinn Team Team Team Teal Pillari Lo 28 21 Salari Chaput Salari Chaput Samuel Chaput Samuel Chaput Samuel Chaput Samuel Chaput Salari Li Chaput Salari Chaput Sala	55.7%	FG-FGA 7-7 2-8 2-8 2-5 1-1 1-3 2-6 0-0 0-0 0-1 0-1 0-2 2-4 21-53 2ad half 1 2ad half 1	FG-FGA 0-0 1-3 1-5 0-1 1-4 0-0 0-2 1-3 0-0 0-2 1-3 0-0 0-0 0-0 0-0 0-0 0-0 0-0 0	0.0 2.2 3.5 0.0 0.0 0.0 0.0 0.0 0.0 0.0 0.0 0.0 0	Off 2 1 0 0 0 0 0 0 0 0 0 0 0 0 0	Def 1 1 2 3 3 0 0 0 0 0 0 0 0 0 0 1 1 1 3 3 0 0 0 0 0 1 1 2 3 3 0 0 0 0 0 1 1 2 3 3 0 0 0 0 0 0 1 1 1 2 3 3 0 0 0 0 0 0 1 1 1 1 2 3 3 0 0 0 0 0 0 1 1 1 1 1 1 1 1 1 1 1 1 1	Tot 3 2 2 3 3 1 0 0 0 0 0 0 0 0 0 0 0 3 1 7 3 30 1 7 3 30 3 2 2 3 3 3 1 0 0 0 0 0 0 3 3 3 3 3 1 0 0 0 0 0 0 0 0 0 0 0 0 0	3 0 3 1 2 1 1 1 0 2 0 0 0 0 0 0 2 15 8.6%	14 7 8 4 5 2 2 5 0 0 0 0 2 0 4	1 0 1 1 0 0 0 0 0 0 0 0 0 0 0 0 0 0 0 0	2 2 2 2 1 1 1 0 0 0 0 0 0 0 0 0 0 0 1 1 1 1	0 0 0 0 0 0 0 0 0 0 0 0 0 0 0 0 0 0	1 1 0 0 0 0 2 1 0 0 0 0 0 0 1 7	21 19 28 29 19 14 4 15 13 2 2 15 10 9 200 Deathal
444 00 03 05 24 02 10 11 13 14 15 21 25 32	Manaphe Trace Ray Salnave Devin Hammond Nack Ratherford Lenie Pillari Milki Martin Milki Martin Tareva Gross Jr. George Papas Marcas McClary Dave Calloway Jr. Michael James Jr. Michael James Jr. Michael James Jr. Machael James Jr. Machael James Jr. Machael James Jr. Daga Quinn Team Team Team Team College Statilation 1.12 PT/5 tor Half 2.22 K	55.7% 8.3% 00.0%	FG-FGA 7.7 2.8 2.8 2.5 1-1 1-3 2.6 0.0 0.0 0.0 0.0 0.0 0.0 0.0 0.0 0.0 0	FG-FGA 0-0 1-3 1-5 0-1 1-4 0-0 0-2 1-3 0-0 0-2 1-3 0-0 0-0 0-0 0-0 0-0 0-0 0-0 0	0.0 2.2 3.5 0.0 0.0 0.0 0.0 0.0 0.0 0.0 0.0 0.0 0	Off 2 1 0 0 0 0 0 0 0 0 0 0 0 0 0	Def 1 1 2 3 3 0 0 0 0 0 0 0 0 0 0 1 1 1 2 3 3 0 0 0 0 0 1 1 2 3 3 0 0 0 0 0 1 1 2 3 3 0 0 0 0 0 1 1 1 1 2 3 3 0 0 0 0 0 1 1 1 1 1 1 1 1 1 1 1 1 1	Tot 3 2 2 3 3 1 0 0 0 0 0 0 0 0 0 0 0 3 1 7 3 30 1 7 3 30 3 2 2 3 3 3 1 0 0 0 0 0 0 3 3 3 3 3 1 0 0 0 0 0 0 0 0 0 0 0 0 0	3 0 3 1 2 1 1 0 0 0 0 0 0 0 2 2 15 8.6% 2.2%	14 7 8 4 5 2 2 5 0 0 0 0 2 0 4	1 0 1 1 0 0 0 0 0 0 0 0 0 0 0 0 0 0 0 0	2 2 2 2 1 1 1 0 0 0 0 0 0 0 0 0 0 0 1 1 1 1	0 0 0 0 0 0 0 0 0 0 0 0 0 0 0 0 0 0	1 1 0 0 0 0 2 1 0 0 0 0 0 0 1 7	21 19 28 29 19 14 4 4 15 13 2 2 2 2 15 10 0 9 200 Deathal Rebound
444 00 03 05 24 02 10 11 13 14 15 22 32 0ff5	Muraphe Trace Ray Sahave Deion Hammond Nick Ruherford Louie Pillar Melik Martin Trevon Gross Je. George Papas Marcas McClany Dave Calloway Je. Michael James Je. Nakar Bany Samad Capate Dagio Quain Team Team Team Team Team Team Coll Statistical 122 PF % is 144 122 122 PF % is 144 223	85.7% 8.3% 00.0%	FG-FGA 7.7 2.7 2.8 2.8 2.5 1-1 1.3 2.6 0.0 0.0 0.1 0.1 0.1 0.1 0.2 2.4 21-53 2ad half 2ad half 2ad half 2ad half	FG-FGA 0-0 1-3 1-5 0-1 1-4 0-0 0-2 1-3 0-0 0-2 1-3 0-0 0-0 0-0 0-0 0-0 0-0 0-0 0	0.0 2.2 3.5 0.0 0.0 0.0 0.0 0.0 0.0 0.0 0.0 0.0 0	Off 2 1 0 0 0 0 0 0 0 0 0 0 0 0 0	Def 1 1 2 3 3 0 0 0 0 0 0 0 0 0 0 1 1 1 2 3 3 0 0 0 0 0 1 1 2 3 3 0 0 0 0 0 1 1 2 3 3 0 0 0 0 0 1 1 1 1 2 3 3 0 0 0 0 0 1 1 1 1 1 1 1 1 1 1 1 1 1	Tot 3 2 2 3 3 1 0 0 0 0 0 0 0 0 0 0 0 3 1 7 3 30 1 7 3 30 3 2 2 3 3 3 1 0 0 0 0 0 0 3 3 3 3 3 1 0 0 0 0 0 0 0 0 0 0 0 0 0	3 0 3 1 2 1 1 0 0 0 0 0 0 0 2 2 15 8.6% 2.2%	14 7 8 4 5 2 2 5 0 0 0 0 2 0 4	1 0 1 1 0 0 0 0 0 0 0 0 0 0 0 0 0 0 0 0	2 2 2 2 1 1 1 0 0 0 0 0 0 0 0 0 0 0 1 1 1 1	0 0 0 0 0 0 0 0 0 0 0 0 0 0 0 0 0 0	1 1 0 0 0 0 2 1 0 0 0 0 0 0 1 7	21 19 28 29 19 14 4 4 15 13 2 2 2 2 15 10 0 9 200 Deathal Rebound
444 00 03 05 24 02 10 11 13 14 15 22 1 25 32 0ffa	Manaphe Trace Ray Salnave Devin Hammond Nack Ratherford Lenie Pillari Milki Martin Milki Martin Tareva Gross Jr. George Papas Marcas McClary Dave Calloway Jr. Michael James Jr. Michael James Jr. Michael James Jr. Machael James Jr. Machael James Jr. Machael James Jr. Daga Quinn Team Team Team Team College Statilation 1.12 PT/5 tor Half 2.22 K	85.7% 8.3% 00.0%	FG-FGA 7.7 2.7 2.8 2.8 2.5 1-1 1.3 2.6 0.0 0.0 0.1 0.1 0.1 0.1 0.2 2.4 21-53 2ad half 2ad half 2ad half 2ad half	FG-FGA 0-0 1-3 1-5 0-1 1-4 0-0 0-2 1-3 0-0 0-2 1-3 0-0 0-0 0-0 0-0 0-0 0-0 0-0 0	0.0 2.2 3.5 0.0 0.0 0.0 0.0 0.0 0.0 0.0 0.0 0.0 0	Off 2 1 0 0 0 0 0 0 0 0 0 0 0 0 0	Def 1 1 2 3 3 0 0 0 0 0 0 0 0 0 0 1 1 1 2 3 3 0 0 0 0 0 1 1 2 3 3 0 0 0 0 0 1 1 2 3 3 0 0 0 0 0 1 1 1 1 2 3 3 0 0 0 0 0 1 1 1 1 1 1 1 1 1 1 1 1 1	Tot 3 2 2 3 3 1 0 0 0 0 0 0 0 0 0 0 0 3 1 7 3 30 1 7 3 30 3 2 2 3 3 3 1 0 0 0 0 0 0 3 3 3 3 3 1 0 0 0 0 0 0 0 0 0 0 0 0 0	3 0 3 1 2 1 1 0 0 0 0 0 0 0 2 2 15 8.6% 2.2%	14 7 8 4 5 2 2 5 0 0 0 0 2 0 4	1 0 1 1 0 0 0 0 0 0 0 0 0 0 0 0 0 0 0 0	2 2 2 2 1 1 1 0 0 0 0 0 0 0 0 0 0 0 1 1 1 1	0 0 0 0 0 0 0 0 0 0 0 0 0 0 0 0 0 0	1 1 0 0 0 0 2 1 0 0 0 0 0 0 1 7	21 19 28 29 19 14 4 4 15 13 2 2 2 2 15 10 0 9 200 Deathal Rebound
44 14 10 13 14 13 14 15 12 12 13 14 15 12 12 13 14 15 12 12 13 14 15 15 16 17 17 17 17 17 17 17 17 17 17	Manapha Tracee Ray Saharee Davin Hummond Nick Ruherford Louie Pillun Melk Marini Daving Coopie Daving Coopie Daving Coopie Daving Coopie Daving Coopie Diago Quinn Tracin Totals Samad Chaput Diago Quinn Tracin Totals Diago Quinn Tracin Tracin Tracin Totals Diago Quinn Tracin Totals Diago Quinn Tracin	85.7% 8.3% 00.0% is, Mike E Ionmouth-	FG-FGA 7.7 2.8 2.2 2.5 1.1 1.3 2.6 0.0 0.0 0.1 0.1 0.1 0.2 2.4 21-53 2ad hulf 2ad hulf 2ad hulf 2ad hulf bulf 2ad hulf	FG-FGA           0.0           1.3           1.5           0.1           1.4           0.0           0.2           1.3           0.0           0.2           1.3           0.0           1.25           44           3.6           5.7           71	0.0 2.2 3.5 0.0 0.0 0.0 0.0 0.0 0.0 0.0 0.0 0.0 0	Off 2 1 0 0 0 0 0 0 0 0 0 0 0 0 0	Def 1 1 2 3 3 0 0 0 0 0 0 0 0 0 0 1 1 1 2 3 3 0 0 0 0 0 1 1 2 3 3 0 0 0 0 0 1 1 2 3 3 0 0 0 0 0 1 1 1 1 2 3 3 0 0 0 0 0 1 1 1 1 1 1 1 1 1 1 1 1 1	Tot 3 2 2 3 3 1 0 0 0 0 0 0 0 0 0 0 0 3 1 7 3 30 1 7 3 30 3 2 2 3 3 3 1 0 0 0 0 0 0 3 3 3 3 3 1 0 0 0 0 0 0 0 0 0 0 0 0 0	3 0 3 1 1 2 1 1 0 2 0 0 0 0 0 0 2 2 15 9.6% 7.8%	14 7 8 4 5 2 2 2 5 0 0 0 0 2 0 0 4 4 53	1 0 1 1 0 0 0 0 0 0 0 0 0 0 0 0 0 0 0 0	2 2 2 2 1 1 1 0 0 0 0 0 0 0 0 0 1 1 1 1	000000000000000000000000000000000000000	1 1 0 0 0 0 0 0 0 0 0 0 1 7	21 19 28 29 19 14 4 4 15 13 2 2 2 2 15 10 0 9 200 Deathal Rebound
04 00 03 05 24 02 10 11 13 14 15 21 25 32 0ffi leci 1cci Sco	Mampho Trace Ray Salave Davin Hammond Louis Pillari Miki Martin Louis Pillari Miki Martin Louis Pillari Makas Bang Jang Louis Mikas Jang Jang Martin Mikas Jang Jang Martin Martin Makas Bany Samad Chayu Dang Qaian Tana Totali Co's Isri Iafa 10.2 Co's Isri Iafa 10.2 C	85.7% 8.3% 00.0% is, Mike E Ionmouth-	FG-FGA           7.7           2.8           2.8           2.8           2.8           1-1           1.3           2.6           0.0           0.1           0.2           2.4           2.1-1           1.3           2.6           0.1           0.2           2.4           21-53           2ad half           2ad half           wdes           None.	FG-FGA           0-0           1-3           1-5           0-1           1-4           0-0           0-2           1-3           0-0           0-0           0-0           0-0           0-0           0-0           0-0           0-0           0-0           0-0           0-0           0-0           0-1           1-25           44           3-6           5-7           71	0.0 2.2 3.5 0.0 0.0 0.0 0.0 0.0 0.0 0.0 0.0 0.0 0	Off 2 1 0 0 0 0 0 0 0 0 0 0 0 0 0	Def 1 1 2 3 3 0 0 0 0 2 0 0 0 1 1 6 3 23 21-53 4-18 7-9	Tot 3 2 2 3 3 1 0 0 0 0 0 0 0 0 0 0 0 3 1 7 3 30 1 7 3 30 3 2 2 3 3 3 1 0 0 0 0 0 0 3 3 3 3 3 1 0 0 0 0 0 0 0 0 0 0 0 0 0	3 0 3 1 2 1 1 0 2 0 0 0 0 2 2 15 9.6% 2.2% 7.8%	14 7 8 4 5 2 2 2 2 2 5 0 0 0 0 2 0 4 5 3	1 0 1 1 0 0 0 0 0 0 0 0 0 0 0 0 0 0 0 0	2 2 2 2 1 1 1 0 0 0 0 0 0 0 0 0 0 0 0 0	0 0 0 0 0 0 0 0 0 0 0 0 0 0 0 0 0 0 0	1 1 0 0 0 0 0 0 0 0 0 0 0 0 1 7	21 19 28 29 19 14 4 15 13 2 2 2 15 13 2 2 00 9 200 Doublal Rebound 1
Feel Atte Sco Val	Manapha Tracee Ray Saharee Davin Hummond Nick Ruherford Louie Pillun Mikel Marrin Daving Coorog Je, George Papas Marcea McClary Dave Calloway Le Dave Calloway Le Dave Calloway Le Mikel Martin Dave Calloway Le Mikel Martin Samad Caput Dave Calloway Le Mikel Martin Samad Caput Dave Calloway Le Mikel Martin Cool Le Mikel Mart	85.7% 8.3% 00.0% is, Mike E Ionmouth-	FG-FGA 7.7 2.8 2.2 2.5 1.1 1.3 2.6 0.0 0.0 0.1 0.1 0.1 0.2 2.4 21-53 2ad hulf 2ad hulf 2ad hulf 2ad hulf bulf 2ad hulf	FG-FGA           0.0           1.3           1.5           0.1           1.4           0.0           0.2           1.3           0.0           0.2           1.3           0.0           1.25           44           3.6           5.7           71	0.0 2.2 3.5 0.0 0.0 0.0 0.0 0.0 0.0 0.0 0.0 0.0 0	Off 2 1 0 0 0 0 0 0 0 0 0 0 0 0 0	Def 1 1 2 3 3 0 0 0 0 0 0 0 0 0 0 1 1 1 2 3 3 0 0 0 0 0 1 1 2 3 3 0 0 0 0 0 1 1 2 3 3 0 0 0 0 0 1 1 1 1 2 3 3 0 0 0 0 0 1 1 1 1 1 1 1 1 1 1 1 1 1	Tot 3 2 2 3 3 1 0 0 0 2 0 0 0 3 1 7 3 30 30 30 30 30 30 30 30 30	3 0 3 1 1 2 1 1 0 2 0 0 0 0 0 0 2 2 15 9.6% 7.8%	14 7 8 4 5 2 2 2 5 0 0 0 0 2 0 0 4 4 53	1 0 1 1 0 0 0 0 0 0 0 0 0 0 0 0 0 0 0 0	2 2 2 2 1 1 1 0 0 0 0 0 0 0 0 0 1 1 1 1	000000000000000000000000000000000000000	1 1 0 0 0 0 0 0 0 0 0 0 1 7	21 19 28 29 19 14 4 4 15 13 2 2 2 2 15 10 0 9 200 Deathal Rebound

### Game #1 Tuesday, Nov. 6, 2018 Valpo 121, Concordia 65



### Game #4 Sunday, Nov. 18, 2018 Wake Forest 69, Valpo 63

#### Official Basketball Box Score -- Game Totals -- Final Statist Wake Forest vs Valparaiso 11/18/18 10:30 am at Conway, S.C. (HTC Arena)

				Total	3-Ptr			bound	15							
	Player			FG-FGA	FG-FGA	FT-FTA	Off	Def	Tot	PF	TP	A	TO	Blk	Stl	Mi
0	Jaylen Hoard		f	5-11	0-0	4-6	3	6	9	2	14	2	1	- 0	1	2
0	Olivier Sarr		с	0-4	0-2	0-0	2	2	- 4	3	- 0	2	1	0	- 0	1
0	Brandon Childress		z	3-5	3.5	3-3	- 0	1	1	2	12	5	- 4	0	1	3
2	Sharone Wright, Jr.		2	4-7	1-3	3.5	1	2	3	1	12	2	0	0	0	2
3	Chaundee Brown		2	1-5	0-1	4-4	- 4	3	7	0	6	1	3	0	0	1
4	Isaiah Mucius			5.9	3-3	0-0	- 0	1	1	1	13	0	1	0	0	2
4	Torry Johnson			2-6	0-1	0-0	- 0	1	1	1	- 4	1	0	0	1	1
0	Michael Wynn			0-0	0-0	0-0	0	0	0	0	0	0	0	0	0	
s	Jamie Lewis			1-2	0-1	1-2	- 0	1	1	0	3	0	1	0	0	
4	Sunday Okeke			0-0	0-0	1-2	0	0	0	3	1	0	1	0	0	
5	Ikenna Smart			2-3	0-0	0-0	- 0	5	5	3	- 4	- 0	1	0	- 0	1
	Team						3	2	5				2			
	Totals			23-52	7-16	16-22	13	24	37	16	69	13	15	- 0	3	20
	FG % for Half 11.29	37.9%	2	- ad balf = 1:	2,23 52	2% Ge		22.52		4.2%						Death
	3FG % 1st Half: 2-9	22.2%						7-16		3.8%						lebou
	FT % 1st Half: 9-12	75.0%	2	nd half: 7	-10 70.	0% Ga	me:	16-22	1	2.7%						2
7.al	paraiso 63 • 2-2															

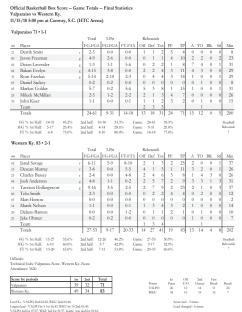
	Player			FG-FGA	FG-FGA	FT-FTA	Off	Def	Tot	PF	TP	- A	TO	Blk	Stl	Min	
21	Derrik Smits		с	9-16	0-0	5-6	2	5	7	3	23	1	2	0	1	29	
0	Javon Freeman		g	4-7	1-2	2-2	1	1	2	2	11	1	1	0	- 0	27	
2	Deion Lavender		8	2-4	0-1	2-2	1	- 4	5	2	6	6	3	0	2	38	
14	Bakari Evelyn		g.	1-9	1-7	0-0	0	2	2	2	- 3	- 4	2	0	- 0	37	
15	Ryan Fazekas		g	2.7	1-5	2-3	2	3	5	2	7	1	- 0	- 0	1	28	
13	Daniel Sackey			1-2	0-1	0.2	0	- 0	- 0	1	2	0	0	- 0	- 1	10	
6	Markus Golder			2-3	1-1	0-0	0	- 3	- 3	3	5	- 0	2	0	- 1	16	
23	Mileek McMillan			2-5	0-2	2-2	0	- 0	- 0	3	6	0	0	0	- 0	9	
33	John Kiser			0-1	0-0	0-0	2	- 0	2	1	- 0	- 0	1	- 0	- 0	6	
	Team						1	2	- 3								
	Totals			23-54	4-19	13-17	9	20	29	19	63	13	11	0	6	200	
	FG % 1st Half: 10-26	38.5%	2	nd half: 13	5-28 46	4% G:	anc	23-54		12.6%						Deadball	
	3FG % 1st Half: 4-13	30.8%	2			.0% G:	anc:	4-19		21.1%						Rebounds	
	FT % 1st Half: 6-9	66.7%	2,	nd half: 1	7-8 87.	5% G:	anc	13-17		16.5%						2	

In Off 2nd Fast Points Paint T/O Chance Break Rench WF 24 8 16 8 25 VALPO 32 14 5 12 13

> Score tied - 3 times. Lead charged - 5 times.

Score by periods	1st	2nd	Total
Wake Forest	33	36	69
Valparaiso	30	33	63

### Game #2 Thursday, Nov. 15, 2018 Western Kentucky 83, Valpo 71



### Game #5 Wednesday, Nov. 21, 2018 Valpo 75, SIUE 70 (ot)

Official Basketball Box Score -- Game Totals -- Final Statistics SIUE vs Valparaiso 11/21/18 7:02 p.m. at Valparaiso, Ind. (ARC) SIUE 70 • 0-3 ## Player FG-FGA FG-FGA FT-FTA Off Def Tot Anselm Uzuegbun
 Brandon Jackson
 Tyrese Williford
 David McFarland 2-4 3-5 10-17 1-5 10-18 0-1 0-1 1-4 1-4 1-1 1-3 2 0 0 0 0 4 0 0 4 7 0 1 31 40-19 2 4 2 5 0 0 0-2 2-8 0-0 0-0 1-3 0-0 0-0 0-0 0-0 0-0 0-3 0 0 David McFarland Cameron Williams Treavon Martin D.J. Jackson Daniel Kinchen Bill Awet Christian Ellis Eleashuluma Eras 0 39 15 Elochukwu Eze Jaylen McCoy 0-0 0-4 1 13 Team 29-63 4-21 8-15 7 224 70 10 15 FG % 1st Half: 14-28 3FG % 1st Half: 1-9 FT % 1st Half: 4-6 2nd half: 14-29 2nd half: 3-10 2nd half: 4-9 48.3% OT: 1-6 30.0% OT: 0-2 44.4% OT: 0-0 16.7% 0.0% Game: 29-63 46.0% Deadball Game: 4-21 19.0% Rebounds Game: 8-15 53.3% 4 50.0% 11.1% 66.7% Valparaiso 75 • 3-2 ## Player 21 Derrik St Off Def To 33 37 41 33 21 8 5-8 4-11 3-7 5-8 2-5 1-5 3-6 1-2 0-1 0 0-0 0-3 2-4 1-3 2-3 1-2 0-3 3-6 2-4 5-6 4-4 0-0 2-2 4-6 1-2 00 Javon Freeman 02 Deion Lavende 04 Bakari Evelyn 0 2 3 1 0 35 Ryan Fazekas 03 Daniel Sackey Markus Golder Mileek McMilli John Kiser 0-1 0-1 0-0 225 24-53 
 FG % 1s; Half:
 10-22
 45.5%
 2nd half:
 12-25
 48.0%
 OT:
 2.6

 3FG % 1s; Half:
 3.8
 37.5%
 2nd half:
 3.9
 33.3%
 OT:
 0.0

 FT % 1s; Half:
 8.14
 57.1%
 2nd half:
 10-15
 66.7%
 OT:
 3.4
 Game: 24-53 45.3% Deadball Game: 6-17 35.3% Rebounds Game: 21.33 63.6% 3 is: Gerry Pollard, John Hendricks, O Off 2nd Fast T/O Chance Break Bench 6 12 6 7 18 13 8 18 In Paint 38 30 Points SIUE VALPO 33 35 2 70 31 37 7 75

Score tied - 17 times.

Last FG - SIUE OT-01:55, VALPO OT-00:14. Langest lead - SIUE by 7 18:40206, VALPO by 6 2nd-11:29. SIUE 164 for 13:47 VALPO by 16:02408. Come unit for 160.

## Men's Basketball Game Notes

Contact: AARON LEAVITT Aaron.Leavitt@valpo.edu

Office: 219.464.6953 Cell: 219.476.6680 www.valpoathletics.com

Valpo Sports Media Relations Athletics-Recreation Center 1009 Union Street Valparaiso IN 46383

### Game #6 Saturday, Nov. 24, 2018 West Virginia 88, Valpo 76

	paraiso 76 • 3-3														
			Total	3-Ptr		Rc	bound	is .							
**	Player		FG-FGA	FG-FGA	FT-FTA	Off	Def	Tot	PF	TP	A	TO	Blk	Stl	M
35	Ryan Fazekas	ſ	5-6	3-4	2-3	0	0	0	3	15	2	0	0	- 0	- 2
21	Derrik Smits	c	9-12	0-0	2-3	1	6	7	2	20	0	6	5	0	3
00	Javon Freeman	5	3.9	1-3	2-3	2	0	2	- 4	9	1	2	0	2	- 2
02	Deion Lavender	5	2.5	1-2	0-0	0	6	6	2	5	10	0	0	1	3
04	Bakari Evelyn	5	4-11	2-6	0-0	1	3	- 4	2	10	- 4	2	1	- 0	- 3
03	Daniel Sackey		1-2	0-0	0-0	0	0	0	0	2	2	0	0	0	1
05	Markus Golder		5-8	2-4	1-1	1	4	5	3	13	0	3	0	0	- 2
23	Mileek McMillan		1-3	0-1	0-0	1	2	3	3	2	0	1	0	0	
33	John Kiser		0.0	0-0	0-0	0	0	0	1	- 0	0	0	0	0	
	Team					0	1	1							
_	Totals		30-56	9-20	7-10	6	22	28	20	76	19	14	6	3	20
				-27 59. -11 54.		ime: ime:	30-56 9-20		i3.6% i5.0%						Dead Rebox
				-11 54.		ime: ime:	9-20 7-10		10.0%						2
15	West, Lamont	6	4-7	1-3	2-3	3	3	6	1	11	- 3	2	- 0	- 0	- 2
15															- 2
23	Ahmad, Esa	f	12-15	1-1	5-6	-4	0	4	2	30	2	1	- 0	2	- 2
50	Konate, Sagaba	6	9-15	5-8	3-3	2	8	10	2	26	2	0	0	1	- 2
02	Knapper, Brandon	g	1-4	0-0	0-0	0	3	3		2	7	2	- 0	0	
			1-3	0-1	1-1	- 0	- 0	- 0	- 3	- 3	- 0	- 0	0	1	1 2
14	Harler, Chase	5	0.5											0	
05	McCabe, Jordan		0.5	0-2	1-2	0	0	0	1	1	2	0	0	0	
05 10	McCabe, Jordan Haley, Jermaine		2-4	0-0	0-0	2	- 4	6	1	- 4	1	- 0	- 0	2	1
05 10 11	McCabe, Jordan Haley, Jermaine Matthews Jr., Emmitt	8	2-4 1-5	0-0 0-2	0-0 3-4	2	4	6 5	1	4	1	0	0	2	1
05 10 11 12	McCabe, Jordan Haley, Jermaine Matthews Jr., Emmitt Gordon, Andrew	8	2-4 1-5 2-4	0-0 0-2 0-0	0-0 3-4 2-3	2 2 0	4 3 0	6 5 0	1 1 0	4 5 6	1 0 0	0 1 1	0 1 0	2 0 0	1
05 10 11 12	McCabe, Jordan Haley, Jermaine Matthews Jr., Emmitt Gordon, Andrew Routt, Logan	5	2-4 1-5	0-0 0-2	0-0 3-4	2 2 0 0	4 3 0	6 5 0	1	4	1	0	0	2	1
05 10 11 12	McCabe, Jordan Haley, Jermaine Matthews Jr., Emmitt Gordon, Andrew Routt, Logan Team	5	2-4 1-5 2-4 0-3	0-0 0-2 0-0 0-0	0-0 3-4 2-3 0-0	2 2 0 0	4 3 0 0 0	6 5 0 0	1 1 0	4 5 6 0	1 0 0	0 1 1 0	0 1 0 1 1 1	2 0 0	1
05 10 11 12	McCabe, Jordan Haley, Jermaine Matthews Jr., Emmitt Gordon, Andrew Routt, Logan Team Totals		2-4 1-5 2-4 0-3 32-65	0-0 0-2 0-0 0-0 7-17	0-0 3-4 2-3 0-0 17-22	2 2 0 0 1 14	4 3 0 0 0 21	6 5 0 1 35	1 0 0	4 5 6	1 0 0	0 1 1	0 1 0	2 0 0	1
05 10 11 12 31	McCabe, Jordan Haley, Jermaine Matthews Jr., Emmitt Gordon, Andrew Routt, Logan Team Totals FG % 1st Half. 13-30 43	3% 2	2-4 1-5 2-4 0-3 32-65 ad half 15	0-0 0-2 0-0 0-0 7-17	0-0 3-4 2-3 0-0 17-22 3% Ga	2 2 0 1 14 mc:	4 3 0 0 21 32-65	6 5 0 1 35	1 0 0 11 9.2%	4 5 6 0	1 0 0	0 1 1 0	0 1 0 1 1 1	2 0 0 0	1 2 20 Dead
05 10 11 12 31	McCabe, Jordan Haley, Jernaine Matthews Jr., Emmitt Gordon, Andrew Routt, Logan Team Totab PG % 1st Half: 13-30 43 WG % 1st Half: 15 20	3% 1 0% 2	2-4 1-5 2-4 0-3 32-65 ad half 15 ad half 6	0-0 0-2 0-0 0-0 7-17	0-0 3-4 2-3 0-0 17-22 3% Ga 0% Ga	2 2 0 1 14 me: ime:	4 3 0 0 0 21	6 5 0 1 35	1 0 0	4 5 6 0	1 0 0	0 1 1 0	0 1 0 1 1 1	2 0 0 0	1

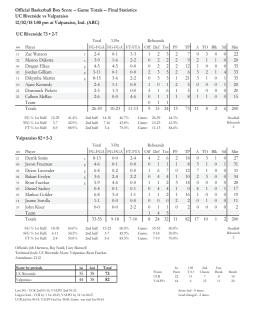
### Game #7 Wednesday, Nov. 28, 2018 Valpo 72, UNLV 64

## Official Basketball Box Score – Game Totals – Final Statistics Valparaiso vs UNLV 11/28/18 7:30 p.m. at Las Vegas, Nev. (Thomas & Mack Center)





### Game #8 Sunday, Dec. 2, 2018 Valpo 82, UC Riverside 73



### Game #9 Tuesday, Dec. 4, 2018 High Point 55, Valpo 53

Official Basketball Box Score – Game Totals -- Final Statistic High Point vs Valparaiso 12/04/18 7:00 pm at Valparaiso, Ind. (ARC) High Point 55 • 4-5 PG-PG 2-6 1-4 7-14 1-6 8-14 2-5 1-3 0-1 2-3 Ricky Madison Jordan Whitehead Brandonn Kamga Curtis Holland III Jahaad Proctor 0-0 0-0 2 6 8 0 5 5 29 20 35 26 34 20 13 6 17 0-0 0-0 2-2 3 3 1 4 0 2 1 1 0 0 0 1 0 1 0-2 0-2 1-4 1-2 0-0 0-0 0-0 3-4 0-0 0-0 0-0 0-0 Jahaad Proctor Jamal Wright Rob Peterson III Sam Berlin Caden Sanchez 0 1 3 4 2 3 200 
 FG % 1st Halé
 11-28
 39.3%

 3FG % 1st Halé
 1-8
 12.5%

 FT % 1st Halé
 0-0
 0.0%
 2nd half: 13-28 2nd half: 1-5 2nd half: 5-6 46.4% Game: 24-56 20.0% Game: 2-13 83.3% Game: 5-6 Deadball Rebounds 42.9% Valparaiso 53 • 5-4 T-FTA Off Def 1 A TO Blk Min 25 39 36 32 28 7 19 14 Payer Derrik Smits Javon Freeman Deion Lavender Bakari Evelyn Ryan Fazekas Daniel Sackey Markus Golder Lurme Scordla 4-6 3-10 2-7 4-15 3-7 0-2 2-7 0-1 0-0 0-3 0-3 1-7 2-5 0-1 0-3 0-0 6-9 3-4 4-4 1 3 2 0 0 0 1 0 0-0 0-0 0-0 1-3 1 1 2 Team 18-55 200 3.22 14.20 
 FG % 1st Half:
 7-24
 29.2%
 2nd half:
 11-31
 35.5%
 Game:
 18-55

 3FG % 1st Half:
 1-8
 12.5%
 2nd half:
 2-14
 14.3%
 Game:
 3-22

 FT % 1st Half:
 9-12
 75.0%
 2nd half:
 5-8
 62.5%
 Game:
 14-20
 Deadball Rebounds 2,1 Score by periods 1st 2nd Total 
 In
 Off
 2nd
 Fast

 Points
 Paint
 T/O
 Chance
 Beeak
 Beench

 HPU
 36
 6
 4
 4
 12

 VALPO
 26
 8
 10
 7
 5
 23 32 55 24 29 53 Last FG - HPU 2nd-00:01, VALPO 2nd-00:19. Largest lead - HPU by 7 2nd-02:37, VALPO by 8 2nd-14:15. HPU led for 12:40. VALPO led for 21:10. Game was isol for 00:01 Score tied - 10 times. Lead changed - 17 times

### Game #10 Saturday, Dec. 8, 2018 Valpo 82, George Washington 79

Official Basketball Box Score -- Game Totals -- Final Statistics Valparaiso vs George Washington 12/08/18 4:02 p.m. at Charles E. Smith Center, Washington, DC



## Game #11 Monday, Dec. 17, 2018 Ball State 77, Valpo 61

Official Part of the Second Construction Figure

Bai	ll St. 77 • 7-4														
			Total	3-Ptr		Rel	bound	s .							
***	Player		FG-FGA	FG-FGA	FT-FTA	Off	Def	Tot	PF	TP	Α	TO	Blk	Stl	M
14	Kyle Mallers		1-4	0-3	0-0	0	0	0	5	2	- 0	0	0	2	2
25	Tahjai Teague		6-14	0.2	7-9	6	6	12	3	19	0	-4	0	2	3
24	Trey Moses		5.9	0-0	2-6	0	5	5	- 4	12	-4	1	0	1	2
00	K.J. Walton	,	8-10	0-0	1-2	2	3	5	0	17	2	0	0	1	3
02	Tayler Persons			2-3	4-4	0	5	5	2	14	7	-4	0	- 4	3
03	Josh Thompson		1-5	0-3	0-0	1	0	1	2	2	3	0	0	0	2
05	Ishmael El-Amin		3-5	1-2	1-2	0	3	- 3	1	8	1	0	0	- 0	1
15	Zach Gunn		1-2	1-2	0-0	0	3	3	5	3	1	1	0	0	1
	Team					0	1	1							
	Totals		29-57	4-15	15-23	9	26	35	22	77	18	10	- 0	10	20
	3FG % 1st Half: 1-10	10.0%	2nd half:		0% Ga	me:	29-57 4-15 15-23	2	0.9% 8.7% 3.2%						Dead Rebou 5
v au	paraiso 61 • 6-5		Total	3-Ptr		D -1	bound								
														Stl	М
**	Player		FG-FGA				Def		PF	TP	A	TO	Blk		
21	Derrik Smits		1-2	0-0	0-0	0	1	1	4	2	0	3	- 0	0	_
21 00	Derrik Smits Javon Freeman	5	1-2 1-6	0.0 0.2	0-0 5-7	0	1	1	4	2 7	0	3	0	0	3
21 00 02	Derrik Smits Javon Freeman Deion Lavender	1	1-2 1-6 3-5	0-0 0-2 0-0	0-0 5-7 2-2	0 1 0	1 3 1	1 4 1	4 3 0	2 7 8	0 1 2	3 2 3	000000000000000000000000000000000000000	0 2 0	11
21 00 02 04	Derrik Smits Javon Freeman Deion Lavender Bakari Evelyn	1	1-2 1-6 3-5 2-7	0-0 0-2 0-0 0-3	0-0 5-7 2-2 0-0	0 1 0 0	1 3 1 3	1 4 1 3	4 3 0 1	2 7 8 4	0 1 2 1	3 2 3 1	0 0 0 0	0 2 0 0 0	10.00
21 00 02 04 35	Derrik Smits Javon Freeman Deion Lavender Bakari Evelyn Ryan Fazekas	1	1-2 1-6 3-5 2-7 5-14	0-0 0-2 0-0 0-3 1-9	0-0 5-7 2-2 0-0 8-9	0 1 0 0 1	1 3 1 3 4	1 4 1 3 5	4 3 0 1 3	2 7 8 4 19	0 1 2 1	3 2 3 1 2	0 0 0 0	0 2 0 0 0 0	3 2 2 3
21 00 02 04 35 03	Derrik Smits Javon Freeman Deion Lavender Bakari Evelyn Ryan Fazekas Daniel Sackey	1	1-2 1-6 3-5 2-7 5-14 2-4	0-0 0-2 0-0 0-3 1-9 0-0	0-0 5-7 2-2 0-0 8-9 0-1	0 1 0 0 1 0	1 3 1 3 4 1	1 4 1 3 5	4 3 0 1 3 0	2 7 8 4 19 4	0 1 2 1 1 3	3 2 3 1 2 5	0 0 0 0 0	0 2 0 0 0 0 0 0 0	3 2 2 3 1
21 00 02 04 35 03 05	Derrik Smits Javon Freeman Deion Lavender Bakari Evelyn Ryan Fazekas Daniel Sackey Markus Golder	1	1-2 1-6 3-5 2-7 5-14 2-4 5-7	0.0 0.2 0.0 0.3 1.9 0.0 2.2	0-0 5-7 2-2 0-0 8-9 0-1 2-3	0 1 0 0 1 0 2	1 3 1 3 4 1 2	1 4 1 3 5 1 4	4 3 0 1 3 0 3	2 7 8 4 19 4 14	0 1 2 1 1 3 0	3 2 3 1 2 5 1	0 0 0 0 0 0 1	0 2 0 0 0 0 0 1	3 2 2 3 1 2
21 00 02 04 35 03 05 14	Derrik Smits Javon Freeman Deion Lavender Bakari Evelyn Ryan Fazekas Daniel Sackey Markus Golder Jaume Sorolla	1	1-2 1-6 3-5 2-7 5-14 2-4 5-7 1-5	0.0 0.2 0.0 0.3 1.9 0.0 2.2 0.0	0-0 5-7 2-2 0-0 8-9 0-1 2-3 1-1	0 1 0 1 0 1 0 2 2	1 3 1 3 4 1 2 4	1 4 1 3 5 1 4 6	4 3 0 1 3 0 3 5	2 7 8 4 19 4 14 3	0 1 2 1 1 3 0 1	3 2 3 1 2 5 1 0	0 0 0 0 0 0 1 1	0 2 0 0 0 0 1 1	3 2 2 3 1 2 2 2
21 00 02 04 35 03 05 14 23	Derrik Smits Javon Freeman Deion Lavender Bakari Evelyn Ryan Fazekas Daniel Sackey Markus Golder Jaume Sorolla Mileek McMillan	1	1-2 1-6 3-5 2-7 5-14 2-4 5-7 1-5 0-0	0-0 0-2 0-0 0-3 1-9 0-0 2-2 0-0 0-0 0-0	0-0 5-7 2-2 0-0 8-9 0-1 2-3 1-1 0-0	0 1 0 1 0 2 2 0	1 3 1 3 4 1 2 4 1 2 4 1	1 4 1 3 5 1 4 6 1	4 3 0 1 3 0 3 5 1	2 7 8 4 19 4 14 3 0	0 1 2 1 1 3 0 1 0 1 0	3 2 3 1 2 5 1 0 0 0	0 0 0 0 0 1 1 0	0 2 0 0 0 0 1 1 0	3 2 2 3 1 2 2
21 00 02 04 35 03 05 14	Derrik Smits Javon Freeman Deion Lavender Bakari Evelyn Ryan Fazekas Daniel Sackey Markus Golder Jaune Sorolla Mileek McMillan John Kiser	1	1-2 1-6 3-5 2-7 5-14 2-4 5-7 1-5	0.0 0.2 0.0 0.3 1.9 0.0 2.2 0.0	0-0 5-7 2-2 0-0 8-9 0-1 2-3 1-1	0 1 0 0 1 0 2 2 0 0	1 3 1 3 4 1 2 4 1 0	1 4 1 3 5 1 4 6 1 0	4 3 0 1 3 0 3 5	2 7 8 4 19 4 14 3	0 1 2 1 1 3 0 1	3 2 3 1 2 5 1 0	0 0 0 0 0 0 1 1	0 2 0 0 0 0 1 1	
21 00 02 04 35 03 05 14 23	Derrik Smits Javon Freeman Deion Lavender Bakari Evelyn Ryan Fazekas Dariel Sackey Markus Golder Jaume Sorolla Mileek McMillan John Kiser Team	1	1-2 1-6 3-5 2-7 5-14 2-4 5-7 1-5 0-0 0-0 0-0	0-0 0-2 0-0 0-3 1-9 0-0 2-2 0-0 0-0 0-0 0-0	0-0 5-7 2-2 0-0 8-9 0-1 2-3 1-1 0-0 0-0	0 1 0 1 0 2 2 0	1 3 4 1 2 4 1 0 0	1 4 1 3 5 1 4 6 1 0 1	4 3 0 1 3 0 3 5 1 0	2 7 8 4 19 4 14 3 0 0	0 1 2 1 3 0 1 0 0 0	3 2 3 1 2 5 1 0 0 0 0	0 0 0 0 1 1 0 0	0 2 0 0 0 0 1 1 0 0 0	3 2 2 3 1 2 2
21 00 02 04 35 03 05 14 23	Derrik Smits Javon Freeman Deion Lavender Bakari Evelyn Ryan Fazekas Daniel Sackey Markus Golder Jaune Sorolla Mileek McMillan John Kiser	1	1-2 1-6 3-5 2-7 5-14 2-4 5-7 1-5 0-0	0-0 0-2 0-0 0-3 1-9 0-0 2-2 0-0 0-0 0-0	0-0 5-7 2-2 0-0 8-9 0-1 2-3 1-1 0-0	0 1 0 0 1 0 2 2 0 0	1 3 1 3 4 1 2 4 1 0	1 4 1 3 5 1 4 6 1 0	4 3 0 1 3 0 3 5 1	2 7 8 4 19 4 14 3 0	0 1 2 1 1 3 0 1 0 1 0	3 2 3 1 2 5 1 0 0 0	0 0 0 0 0 1 1 0	0 2 0 0 0 0 1 1 0	3 2 2 3 1 2 2
21 00 02 04 35 03 05 14 23	Derrik Smits Javon Freeman Deion Lavender Bakari Evelyn Ryan Fazekas Daniel Sackey Markus Golder Jaume Sorolla Mileck McMillan John Kiser Team Totals F 6 % tst Half. 11-29	37.9%	1-2 1-6 3-5 2-7 5-14 2-4 5-7 1-5 0-0 0-0 0-0 20-50 2nd half: 5	0-0 0-2 0-0 0-3 1-9 0-0 2-2 0-0 0-0 0-0 0-0 0-0 3-16	0-0 5-7 2-2 0-0 8-9 0-1 2-3 1-1 0-0 0-0 18-23 9% Ga	0 1 0 1 0 2 2 0 0 0 1 7	1 3 4 1 2 4 1 0 0	1 4 1 3 5 1 4 6 1 0 1 27	4 3 0 1 3 0 3 5 1 0 20 0 00%	2 7 8 4 19 4 14 3 0 0	0 1 2 1 3 0 1 0 0 0	3 2 3 1 2 5 1 0 0 0 0	0 0 0 0 1 1 0 0	0 2 0 0 0 0 1 1 1 0 0 4	3 2 2 3 1 2 2 2 2 20 20 Deadl
21 00 02 04 35 03 05 14 23	Derrik Smits Javon Freeman Deion Lavender Bakari Evelyn Ryan Fazekas Daniel Sackey Markus Golder Jaume Sorolla Mileek McMillan John Kiser Team Totals FG % ist Half 11-29 38G % ist Half 2-10	8 8 8 37.9% 20.0%	1-2 1-6 3-5 2-7 5-14 2-4 5-7 1-5 0-0 0-0 20-50 2nd half: 5 2nd half: 5	0-0 0-2 0-0 0-3 1-9 0-0 2-2 0-0 0-0 0-0 0-0 3-16 -21 42 1-6 16	0-0 5-7 2-2 0-0 8-9 0-1 2-3 1-1 0-0 0-0 18-23 9% Ga 7% Ga	0 1 0 0 1 0 2 2 0 0 0 1 7 7 me:	1 3 1 3 4 1 2 4 1 2 4 1 0 0 20 20-50 3-16	1 4 1 3 5 1 4 6 1 0 1 27 4 1	4 3 0 1 3 0 3 5 1 0 20 20 0.0% 8.8%	2 7 8 4 19 4 14 3 0 0	0 1 2 1 3 0 1 0 0 0	3 2 3 1 2 5 1 0 0 0 0	0 0 0 0 1 1 0 0	0 2 0 0 0 0 1 1 1 0 0 4	3 2 2 3 1 2 2 2 20 20 Deadl Rebox
21 00 02 04 35 03 05 14 23	Derrik Smits Javon Freeman Deion Lavender Bakari Evelyn Ryan Fazekas Daniel Sackey Markus Golder Jaume Sorolla Mileek McMillan John Kiser Team Totals FG % ist Half 11-29 38G % ist Half 2-10	8 8 8 37.9% 20.0%	1-2 1-6 3-5 2-7 5-14 2-4 5-7 1-5 0-0 0-0 20-50 2nd half: 5 2nd half: 5	0-0 0-2 0-0 0-3 1-9 0-0 2-2 0-0 0-0 0-0 0-0 3-16 -21 42 1-6 16	0-0 5-7 2-2 0-0 8-9 0-1 2-3 1-1 0-0 0-0 18-23 9% Ga 7% Ga	0 1 0 0 1 0 2 2 0 0 0 1 7 7 me:	1 3 1 3 4 1 2 4 1 2 4 1 0 0 20 20-50 3-16	1 4 1 3 5 1 4 6 1 0 1 27 4 1	4 3 0 1 3 0 3 5 1 0 20 20 0.0% 8.8%	2 7 8 4 19 4 14 3 0 0	0 1 2 1 3 0 1 0 0 0	3 2 3 1 2 5 1 0 0 0 0	0 0 0 0 1 1 0 0	0 2 0 0 0 0 1 1 1 0 0 4	De
21 00 02 04 35 03 05 14 23 33 05	Derrik Smits Javon Freeman Deion Lavender Bakari Evelyn Ryan Fazekas Daniel Sackey Markus Golder Jaume Sorolla Mileek McMillan John Kiser Team Totals FG % ist Half 11-29 38G % ist Half 2-10	37.9% 20.0% 50.0% r Kumpf	1-2 1-6 3-5 2-7 5-14 2-4 5-7 1-5 0-0 0-0 20-50 2nd half 2nd half 1	0-0 0-2 0-0 0-3 1-9 0-0 2-2 0-0 0-0 0-0 0-0 3-16 -21 42 1-6 16	0-0 5-7 2-2 0-0 8-9 0-1 2-3 1-1 0-0 0-0 18-23 9% Ga 7% Ga	0 1 0 0 1 0 2 2 0 0 0 1 7 7 me:	1 3 4 1 2 4 1 0 0 20 20-50	1 4 1 3 5 1 4 6 1 0 1 27 4 1	4 3 0 1 3 0 3 5 1 0 20 0 00%	2 7 8 4 19 4 14 3 0 0	0 1 2 1 3 0 1 0 0 0 0	3 2 3 1 2 5 1 0 0 0 0	0 0 0 0 1 1 0 0	0 2 0 0 0 0 1 1 1 0 0 4	2 Dear Rabo
21 00 02 04 35 05 14 23 33 33 Offic Tech Attec	Dernik Nenis Javon Freeman Deion Lavender Bakari Rivolyn Ryna Fazekas Daniel Sackey Markus Golder James Sorolla Mäeck McMallan John Kiser Team Team Totals Rei Statidá 11.20 PT% ist ildá 12.00 PT%	37.9% 20.0% 50.0% r Kumpf aniso-None	1-2 1-6 3-5 2-7 5-14 2-4 5-7 1-5 0-0 0-0 20-50 2nd half 1 2nd 1 2nd 1	0.0 0.2 0.0 0.3 1.9 0.0 2.2 0.0 0.0 2.2 0.0 0.0 0.0 0.0 3.16 -21 42 1.4 1.4 1.4 1.4 1.4 1.4 1.4 1.4 1.4 1.4	0-0 5-7 2-2 0-0 8-9 0-1 2-3 1-1 0-0 0-0 18-23 9% Ga 7% Ga	0 1 0 0 1 0 2 2 0 0 0 1 7 7 me:	1 3 1 3 4 1 2 4 1 2 0 20 20 20 20 3-16 18-23	1 4 1 3 5 1 4 6 1 0 1 27 4 1	4 3 0 1 3 0 3 5 1 0 20 00% 88%	2 7 8 4 19 4 14 3 0 0 0 61	0 1 2 1 1 3 0 1 0 0 1 0 0 9	3 2 3 1 2 5 1 0 0 0 0 17	0 0 0 0 0 0 1 1 0 0 2	0 2 0 0 0 0 1 1 1 0 0 4	2 Dead tebor 2,2
21 00 02 04 35 03 05 14 23 33 05 14 23 33	Dernik Nenis Javon Freeman Deion Lavender Bakari Rivolyn Ryna Fazekas Daniel Sackey Markus Golder James Sorolla Mäeck McMallan John Kiser Team Team Totals Rei Statidá 11.20 PT% ist ildá 12.00 PT%	37.9% 20.0% 50.0% rr Kumpf araiso-None	1-2 1-6 3-5 2-7 5-14 2-4 5-7 1-5 0-0 0-0 20-50 2nd half 1 2nd half 1 2nd half 1 2nd half 1 2nd 1 2nd	0.0 0.2 0.0 0.3 1.9 0.0 2.2 0.0 0.0 0.0 0.0 3.16 -21 42 1.4 16 7.21 81.	0-0 5-7 2-2 0-0 8-9 0-1 2-3 1-1 0-0 0-0 18-23 9% Ga 7% Ga	0 1 0 0 1 0 2 2 0 0 0 1 7 7 me:	1 3 1 3 4 1 2 4 1 2 4 1 0 0 20 20-50 3-16	1 4 1 3 5 1 4 6 1 0 1 27 4 1	4 3 0 1 3 0 3 5 1 0 20 20 0,0% 8,8% 8,3%	2 7 8 4 19 4 4 3 0 0 0 61	0 1 2 1 1 3 0 1 0 0 9	3 2 3 1 2 5 1 0 0 0 0 17	0 0 0 0 0 0 1 1 0 0 2	0 2 0 0 0 0 0 1 1 1 0 0 4	2 2 Dead

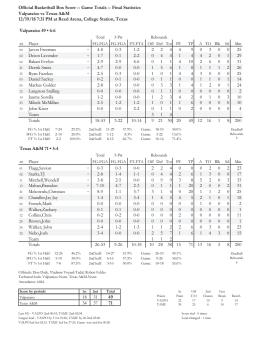
## Men's Basketball Game Notes

**Contact: AARON LEAVITT** Aaron.Leavitt@valpo.edu

Office: 219.464.6953 Cell: 219.476.6680 www.valpoathletics.com

Valpo Sports Media Relations Athletics-Recreation Center 1009 Union Street Valparaiso IN 46383

### Game #12 Wednesday, Dec. 19, 2018 Texas A&M 71, Valpo 49



### Game #15 Saturday, Jan. 5, 2019 Valpo 82, Missouri State 66

Va	lparaiso 82 • 9-6 (2-0 MVC	)													
			Total	3-Ptr			boun								
w.	Player		FG-FGA	FG-FGA		Off	Def	Tot	PF	TP		TO	Blk	Stl	Mi
35	Ryan Fazekas	f	6-14	6-11	0-0	- 0	- 3	3	3	18	- 0	- 1	- 0	- 0	- 3
21	Derrik Smits	c	4-6	0-0	2-5	- 3	- 4	7	2	10	1	- 0	- 0	- 0	1
0	Javon Freeman	5	3.9	1-2	2-2	- 1	3	- 4	2	- 9	2	2	- 0	2	- 2
8	Daniel Sackey	5	1-2	1-1	0-0	- 0	2	2	1	3	- 3	- 4	- 0	1	1
6	Markus Golder	5	4-6	1-2	2-3	- 0	3	3	4	11	2	2	- 0	- 0	1
2	Deion Lavender		3-7	0-1	1.2	- 1	9	10	1	7	5	- 0	- 0	- 0	1
14	Bakari Evelyn		3-5	3-5	4-4	- 0	2	2	0	13	- 3	2	- 0	- 0	1
2	Langston Stalling		0-1	0-1	0-0	- 0	- 0	- 0	0	- 0	- 0	- 0	- 0	- 0	
4	Jaume Sorolla		4-5	0.0	1.2	1	5	6	4	- 9	1	1	1	- 0	- 1
3	Mileek McMillan		0-1	0-1	0-0	- 0	2	2	2	0	0	1	0	0	
8	John Kiser		1-1	0-0	0-0	1	1	2	3	2	2	0	0	0	1
	Team					2	0	2							
	FT % 1st Half: 7-9 77.8														
w 3	issouri State 66 • 6-9 (0-2 M Player Kabir Mohammed	1	5.9	3-Ptr FG-FGA 0-1	3-3	Off 3	5	Tot 8	PF 3	TP 13	0	TO 0	Blk 2	Stl 0	- 1
19 13	issouri State 66 • 6-9 (0-2 M Player Kabir Mohammed Tulio Da Silva	í	FG-FGA 5-9 4-8	FG-FGA 0-1 0-2	3-3 0-2	Off 3	Def 5 3	Tot 8 4	3	13	0	0	2	0	1
99 3 0	ssouri State 66 • 6-9 (0-2 M Player Kabir Mohammed Tulio Da Silva Josh Webster	í í s	FG-FGA 5-9 4-8 1-5	FG-FGA 0-1 0-2 0-2	3-3 0-2 0-0	Off 3 1 2	Def 5 3 2	Tot 8 4 4	3 4 0	13 8 2	0 0 3	0	2 0 0	0 2 1	
98 0 0	issouri State 66 • 6-9 (0-2 M Player Kabir Mohammed Tulio Da Silva Josh Webster Jarred Dixon	í í s	FG-FGA 5-9 4-8 1-5 7-18	FG-FGA 0-1 0-2 0-2 1-6	3-3 0-2 0-0 8-9	Off 3 1 2 3	Def 5 3 2 1	Tot 8 4 4 4	3 4 0	13 8 2 23	0 0 3 2	0 0 0 0 0	2 0 0	0 2 1 2	
99 3 0 1 0	ssouri State 66 • 6-9 (0-2 M Player Kabir Mohammed Tulio Da Săva Josh Webster Jarred Dixon Ryan Kreklow	í í s	FG-FGA 5-9 4-8 1-5 7-18 1-6	FG-FGA 0-1 0-2 0-2 1-6 1-6	3-3 0-2 0-0 8-9 1-4	Off 3 1 2 3 0	Def 5 3 2 1 3	Tot 8 4 4 4 3	3 4 0 1 3	13 8 2 23 4	0 0 3 2 4	000000000000000000000000000000000000000	2 0 0 0 0	0 2 1 2 0	
13 10 10 11	ssouri State 66 • 6-9 (0-2 M Player Kabir Mohammed Tulio Da Silva Josh Webster Jareed Diston Ryan Kreklow Keandre Gook	í í s	FG-FGA 5-9 4-8 1-5 7-18 1-6 2-6	FG-FGA 0-1 0-2 0-2 1-6 1-6 1-3	3-3 0-2 0-0 8-9 1-4 1-2	Off 3 1 2 3 0 0	Def 5 3 2 1 3 1 3	Tot 8 4 4 3 1	3 4 0 1 3 1	13 8 2 23 4 6	0 0 3 2 4 0	0 0 0 1 2	2 0 0 0 0 0	0 2 1 2 0 0	
99 0 1 0 1 5	ssouri State 66 • 6-9 (0-2 M Player Kabir Mohammed Tulio Da Silva Josh Webster Jared Dixon Ryan Kreklow Keandre Gook Jan Wojcik	í í s	FG-FGA 5-9 4-8 1-5 7-18 1-6 2-6 1-3	FG-FGA 0-1 0-2 0-2 1-6 1-6 1-3 1-3	3-3 0-2 0-0 8-9 1-4 1-2 0-0	Off 3 1 2 3 0 0 0 1	Def 5 3 2 1 3 1 4	Tot 8 4 4 3 1 5	3 4 0 1 3 1 3	13 8 2 23 4 6 3	0 0 3 2 4 0	0 0 0 1 2 2	2 0 0 0 0 0 3	0 2 1 2 0 0 0 0	
13 10 11 11 5 11	ssouri State 66 • 6-9 (0-2 M <u>Player</u> Kabir Mohammed Tulio Da Silva Josh Webster Jarred Dixon Ryan Kreklow Keandre Cook Jan Wojcik Ross Owens	í í s	FG-FGA 5-9 4-8 1-5 7-18 1-6 2-6 1-3 0-0	FG-FGA 0-1 0-2 0-2 1-6 1-3 1-3 1-3 0-0	3-3 0-2 0-0 8-9 1-4 1-2 0-0 0-0	Off 3 1 2 3 0 0 0 1 0	Def 5 3 2 1 3 1 4 0	Tot 8 4 4 3 1 5 0	3 4 0 1 3 1 3 0	13 8 2 23 4 6 3 0	0 3 2 4 0 1 0	0 0 0 1 2 2 0	2 0 0 0 0 0 0 3 0	0 2 1 2 0 0 0 0 0	
3 0 1 1 5 1 5	ssouri State 66 • 6-9 (0-2 M Player Kabir Mohammed Tulio Da Silva Josh Webster Jarred Dixon Ryan Kreklow Keandre Gook Jan Wojeak Ross Owens Darian Scott	í í s	FG-FGA 5-9 4-8 1-5 7-18 1-6 2-6 1-3 0-0 0-0	FG-FGA 0-1 0-2 0-2 1-6 1-6 1-3 1-3 0-0 0-0	3.3 0.2 0.0 8.9 1.4 1.2 0.0 0.0 0.0 0.0	Off 3 1 2 3 0 0 1 0 0 0 0 0	Def 5 3 2 1 3 1 4 0 0	Tot 8 4 4 3 1 5 0 0	3 4 0 1 3 1 3 0 0	13 8 2 23 4 6 3 0 0	0 0 3 2 4 0 1 0 0	0 0 0 1 2 2 0 0	2 0 0 0 0 0 3 0 0 0	0 2 1 2 0 0 0 0 0 0 0 0	
	ssouri State 66 + 6-9 (b-2 M Player Kabir Mohammed Tulio Da Silva Jarred Dixon Ryan Kreklow Keandre Cook Jan Wojcak Koss Owens Darain Scott Jarred Ridder	í í s	FG-FGA 5-9 4-8 1-5 7-18 1-6 2-6 1-3 0-0	FG-FGA 0-1 0-2 0-2 1-6 1-3 1-3 1-3 0-0	3-3 0-2 0-0 8-9 1-4 1-2 0-0 0-0	Off 3 1 2 3 0 0 1 0 0 1 0 1 0 1	Def 5 3 2 1 3 1 4 0 0 2	Tot 8 4 4 3 1 5 0 0 3	3 4 0 1 3 1 3 0	13 8 2 23 4 6 3 0	0 3 2 4 0 1 0	0 0 0 1 2 2 0	2 0 0 0 0 0 0 3 0	0 2 1 2 0 0 0 0 0	
3 0 1 1 5 1 5	ssouri State 66 • 6-9 (0-2 M Player Kabir Mohammed Tulio Da Silva Josh Webster Jarred Dixon Ryan Kreklow Keandre Gook Jan Wojeak Ross Owens Darian Scott	í í s	FG-FGA 5-9 4-8 1-5 7-18 1-6 2-6 1-3 0-0 0-0	FG-FGA 0-1 0-2 0-2 1-6 1-6 1-3 1-3 0-0 0-0	3.3 0.2 0.0 8.9 1.4 1.2 0.0 0.0 0.0 0.0	Off 3 1 2 3 0 0 1 0 0 0 0 0	Def 5 3 2 1 3 1 4 0 0	Tot 8 4 4 3 1 5 0 0	3 4 0 1 3 1 3 0 0	13 8 2 23 4 6 3 0 0	0 0 3 2 4 0 1 0 0	0 0 0 1 2 2 0 0	2 0 0 0 0 0 3 0 0 0	0 2 1 2 0 0 0 0 0 0 0 0	
4 0 0 0 1 0 0 1 0 0 1 0 0 1 0 0 1 0 0 1 0 0 1 0	ssouri State 66 + 6-9 (0-2 M Payer Kabir Mohammed Tulio Da Sha Josh Wester Jarred Daton Ryna Kredow Kandref Cook Jarw Voych Ross Overen Dania Kott Jard Rödder Team Team PG'S to Hulf 26 - 22 PT's to Hulf 27	r r s s s 7% 2 7% 2 1% 2 1% 2	FG-FGA 5-9 4-8 1-5 7-18 1-6 2-6 1-3 0-0 0-0 2-8 23-63 and half 1- and half 1- and half 1- and half 1- 1- 1- 1- 1- 1- 1- 1- 1- 1- 1- 1- 1-	FG-FGA 0-1 0-2 0-2 1-6 1-6 1-3 1-3 0-0 0-0 2-6 6-29 4-34 41. 1-13 0-0 0-16 62	3.3 0.2 0.0 8.9 1.4 1.2 0.0 0.0 0.0 1.2 14.22 2% Ga 8% Ga	Off 3 1 2 3 0 0 0 1 0 0 1 0 1 1 mc: mc:	Def 5 3 2 1 3 1 4 0 0 2 0	Tot 8 4 4 4 3 1 5 0 0 0 3 0 0 32	3 4 0 1 3 1 3 0 0 0	13 8 2 23 4 6 3 0 0 7	0 3 2 4 0 1 0 0 0	0 0 0 1 2 2 0 0 0 1	2 0 0 0 0 3 0 0 1	0 2 1 2 0 0 0 0 0 0 0 0 5	2 Drad Rabo
4 3 0 1 5 4 4 4 5 4	souri State 64 - 6-9 (0-2 M Payor Kahir Mohammed Jaoh Weister Jooh Weister Jooh Weister Jooh Weister Joon Weister Joan Work Kanadro Cork Jard Ridder Team Totals 100 Statial 246 City Statial 246 C	f f f g g g g g g g g g g g g g g g g g	FG-FGA 5-9 4-8 1-5 7-18 1-6 2-6 1-3 0-0 0-0 2-8 23-63 ad half 1 ad half 4 and half 10 ell suri State-TF	FG-FGA 0-1 0-2 0-2 1-6 1-6 1-6 1-3 1-3 1-3 1-3 0-0 0-0 2-6 6-29 4-34 41 +13 30 0-16 62 4-34 41 +15 30 0-16 62 4-34 41 +15 30 -16 62 4-34 41 -16 62 -17 62 -1	3.3 0.2 0.0 8.9 1.4 1.2 0.0 0.0 0.0 1.2 14.22 2% Ga 8% Ga	Off 3 1 2 3 0 0 0 1 0 0 1 0 1 1 mc: mc:	Def 5 3 2 1 3 1 4 0 0 2 0 21 23-63 14-22	Tot 8 4 4 4 3 1 5 0 0 0 3 2 0 3 2	3 4 0 1 3 1 3 0 0 0 0 0 15 6.5% 0.7% 3.6%	13 8 2 3 4 6 3 0 0 0 7 66	0 0 3 2 4 0 1 0 0 0 0 10	0 0 0 1 2 2 0 0 0 1 1 6	2 0 0 0 0 0 0 0 1 1 6	0 2 1 2 0 0 0 0 0 0 0 5	20 Drad Rebox
13 10 11 15 11 15 14 15 14 15 14	souri State 66 - 6-9 (0-2 M Parce Kalo Da Salo Salo Kalo Da Salo Jarrel Daton Ryan Krakow Kanaher Cook Jarrel Daton Ryan Krakow Kanaher Cook Jarrel Daton Ryan Krakow Kanaher Cook Jarrel Daton Ryan Krakow Kanaher Cook Jarrel Daton Ryan Krakow Team Totals PC's to Itali 2-52 PC's to Ital	f f g g g g g y () 1 2 y () 2 y () 2 ) () 2 ) () () 2 ) () 2 ) () () 2 ) () 2 ) () 2 ) () () 2 ) () () 2 ) () () 2 ) () () () 2 ) () () () () () ()) () ()) () ()) ())	FG-FGA 5-9 4-8 1-5 7-18 1-6 2-6 1-3 0-0 0-0 2-8 23-63 ad balf 1- ad balf 1- ad balf 1- ad balf 1- ell suri State-TF 2- 36	FG-FGA 0-1 0-2 0-2 1-6 1-3 1-3 1-3 0-0 0-0 2-6 6-29 4-34 41 +13 30, 0-16 62 SAM.	3.3 0.2 0.0 8.9 1.4 1.2 0.0 0.0 0.0 1.2 14.22 2% Ga 8% Ga	Off 3 1 2 3 0 0 0 1 0 0 1 0 1 1 mc: mc:	Def 5 3 2 1 3 1 4 0 0 2 0 21 23-63 6-29	Tot 8 4 4 4 3 1 5 0 0 0 32 32 0	3 4 0 1 3 3 0 0 0 0 0 0 15 6.5% 8.7%	13 8 2 23 4 6 3 0 0 7 7 66	0 0 3 2 4 0 1 0 0 0 0 10	0 0 0 0 1 2 2 0 0 0 1 1 6	2 0 0 0 0 0 0 0 1 1 6	0 2 1 2 0 0 0 0 0 0 0 0 5	M 2 2 Dead Rebox 3,1 Bens 3

### Game #13 Saturday, Dec. 29, 2018 Valpo 97, Purdue Northwest 61

## Official Basketball Box Score -- Game Totals -- Final Statistics Purdue Northwest vs Valparaiso 12/29/18 1:00 pm at Valparaiso, Ind. (ARC)







Score by periods

 
 1st
 2nd
 Total

 29
 32
 61

 48
 49
 97
 Last FG - PNW 2nd-00:33, VALPO 2nd-01:30. Largest lead - PNW None, VALPO by 38 2nd-00:42. PNW lod for 00:00 VALPO led for 38:43. Game was ind for 01:17

### Game #16 Tuesday, Jan. 8, 2019 Valpo 61, Bradley 50

In Off 2nd Fust Points Paint T/O Chance Break Bench PNW 16 14 4 11 28 VALPO 54 26 16 25 30

Score tied - 0 times. Lead charaed - 0 times

Official Basketball Box Score – Game Totals – Final St Bradley vs Valparaiso 01/08/19 7:00 pm at Valparaiso, Ind. (ARC) Bradley 50 • 8-8 \*\* Player 15 16 34 38 8 
 12
 Koch Bar

 02
 Laqman Lundy

 05
 Darrell Brown

 23
 Dwayne Lautier-Ogunl

 04
 Armon Brummett

 15
 Lauk van Bree

 25
 Nate Kennell

 35
 Jayden Hodgson Team
 0 0 1 2 1 0 1 5 0 3 1 0 0 1 0 0 1 0 0 0 0 0 1 0 0 1 0 0 1 0 0 1 0 24 24 9 Team Totals \_ 17-55 5-18 11-14 200 Deadball Rebounds 
 FG % 1st Half
 6-27
 22.2%

 3FG % 1st Half
 2-9
 22.2%

 FT % 1st Half
 4-6
 66.7%

 2nd half
 11-28
 39.3%
 Game:
 17-55

 2nd half
 3-9
 33.3%
 Game:
 5-18

 2nd half
 7-8
 87.5%
 Game:
 11-14
 Valparaiso 61 • 10-6 ## Player FG-FGA FG-FGA FT-FTA Off Def Tor Min 30 15 26 21 05 Markus Golder 21 Derrik Smits 3-8 3-5 7-10 1-3 1-2 4-8 2-6 2-3 1-2 0-2 1-4 0-0 1-3 1-1 0-3 2-5 1-1 1-2 0-2 2-3 0-1 2-2 0-0 0-0 0-1 0-0 1-2 0-0 0-0 0-0 1 7 0 1 1 4 0 1 2 1 0 1 1 
 21
 Derrik Smits

 00
 Javon Freeman

 03
 Daniel Sackey

 95
 Ryan Fazekas

 02
 Deion Lavender

 04
 Bakari Evelyn

 14
 Jaume Sorolla

 23
 Mileek McMillan

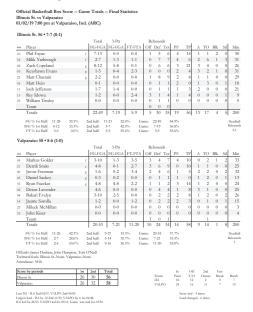
 33
 John Kiser

 Team
 Team
 28 27 22 10 14 2 1 1 0 7 0 0 0 1 2
0
0 Team Totals 200 24-49 8-22 Deadball Rebounds FG % 1st Half: 13-26 50.0% 2nd half: 11-23 47.8% Game: 24-49 49.0% 3FG % 1st Half: 4-11 36.4% 2nd half: 4-11 36.4% Game: 8-22 36.4% FT % 1st Half: 1-3 33.3% 2nd half: 4-6 66.7% Game: 5-9 55.6% Officials: Jeb Hartness, Ed Crenshaw, Joe DeRosa Technical fouls: Bradley-None. Valpariiso-Nore- 
 1st
 2nd
 Total

 18
 32
 50

 31
 30
 61
 In Off 2nd Fast Points Paint T/O Chance Break Bench BU 22 12 0 10 14 VALPO 30 11 0 12 23 Score fied - 0 times. Last FG - BU 2nd-00:43, VALPO 2nd-00:40. Largest lead - BU by 1 1st-17:20, VALPO by 17 1st-04:15. BU led for 00:28. VALPO led for 39:13. Game was ited for 00:1

### Game #14 Wednesday, Jan. 2, 2019 Valpo 58, Illinois State 56



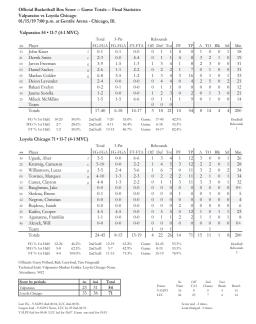
### Game #17 Saturday, Jan. 12, 2019 Valpo 65, Southern Illinois 61

	2/19 3:00 PM at Carl Iparaiso 65 • 11-6, 4-0	MVC														
•	ipiniiiso 05 - 11-0, 4-0			Total	3-Ptr		Re	boun	łs							
	Player				A FG-FGA	ET ETA		Def		PF	TP	Α	то	Blk	Stl	Ma
10	Javon Freeman			4.7	2-3	1-2	1	5	6	1	11	3	1	1	2	3
13	Daniel Sackey			2-3	0-1	0.0	0	1	1	2	4	2	1	0	1	1
15	Markus Golder			5-12	0-2	0.1	2	1	3	2	10	3	0	0	2	3
21	Derrik Smits			4-7	0-0	8-9	2	6	8	3	16	1	0	1	1	2
33	John Kiser			2-4	1-3	0.0	0	1	1	0	5	0	0	0	- 0	1
12	Deion Lavender			4-7	0-0	1-1	0	3	3	0	9	4	2	0	1	2
14	Bakari Evelyn			1-7	1.5	0.0	0	1	1	1	3	0	1	1	- 0	2
14	Jaume Sorolla			3.4	0-0	1-2	1	0	1	2	7	0	1	1	0	1
23	Mileek McMillan			0-1	0-1	0.0	1	1	2	- 4	0	0	0	0	- 0	
	Team						0	2	2				1			
	Totals			25-52	4-15	11-15	7	21	28	15	65	13	7	- 4	7	20
	PG % for Half- 13,27	48.1	N.	nd half-	12,25 48	0% G	me	25.52		18 1%						Deadb
	3FG % 1st Half: 2-8	25.0	% .	2nd half:	2.7 28	6% G:	imc:	4-15		6.7%					- 1	
ios	3FG % 1st Haff: 2-8 FT % 1st Haff: 4-5 uthern Illinois 61 • 9- Player	80.0	%	2nd half: Total		0% G	ime: Re		ds	73.3%	TP	А	то	Bik	Sel	Rebox 1
Sou	FT % 1st Half: 4-5 uthern Illinois 61 • 9-	80.0	%	2nd half: Total	7-10 70.	0% G	ime: Re	11-15 boun	ds	73.3%	TP	А	то	Blk		Rebon 1
301 ~~	FT % 1st Half: 4-5 uthern Illinois 61 • 9-	80.0	%	2nd half: Total	7-10 70.	0% G	ime: Re	11-15 boun	ds	73.3%	TP 23	A 2	TO 5	Blk 2	Sd	Rebou 1 Ma
501 M	FT% 1st Half: 4-5 uthern Illinois 61 • 9- Player Pippen,Kavion McGill,Eric	80.0	% MVC	Total	7-10 70. 3-Ptr A FG-FGA	6% G	Re Off	bound Def	ds Tot 8 4	73.3% PF			5		Stl	Kebou 1 Ma
501 14	FT% 1st Half: 4-5 uthern Illinois 61 • 9- Player Pippen,Kavion	80.0	% MVC	Total FG-FG 10-19	7-10 70. 3-Ptr A FG-FGA 1-2	0% G	Re Off 3	bound Def	ds Tot 8	PF 3	23 0 8	2	5	2	Sd	Mi 3 2
800 10 13	FT% Ist Half: 4-5 uthern Illinois 61 • 9- Pippen,Kavion McGill,Eric Cook,Aaron Lloyd,Sean	80.0	wvc	Total FG-FG 10-19 0-3 3-8 2-5	7-10 70. 3-Ptr A FG-FGA 1-2 0-1 2-5 1-1	FT-FTA 2-3 0-0 0-0 0-0	Re Off 3 1 0 0	11-15 bound Def 5 3 3 2	ds Tot 8 4 3 2	PF 3 3 0 1	23 0 8 5	2 1 6 0	5 1 3 0	2 0 0	Stl 1 2 1 0	Ma Ma Ma Ma Ma Ma Ma Ma Ma Ma Ma Ma Ma M
308 308 30 30	FT% 1st Half 4.5 uthern Illinois 61 • 9- Pippen,Kavion McGill,Eric Cook,Aaron Lloyd,Sean Fletcher,Armon	80.0	WIVC	Total FG-FG 10-19 0-3 3-8 2-5 5-13	7-10 70. 3-Ptr A FG-FGA 1-2 0-1 2-5 1-1 2-5	0% G FT-FTA 2-3 0-0 0-0 0-0 1-2	Re Off 3 1 0 0 6	11-15 boun Def 5 3 3 2 4	ds Tot 8 4 3 2 10	PF 3 3 0 1 2	23 0 8 5 13	2 1 6 0	5 1 3 0 0	2 0 0 0	Sd 1 2 1 0	Me 1 3 2 3 2 3 3
505 0 3 2	FT % 1st Hafe 4-5 uthern Illinois 61 • 9- Pipyer Pippen,Kavion McGill,Eric Cook,Aaron Lloyd,Sean Fletcher,Armon Bartley,Marcus	80.0	WIVC c c c c c c c c c c c c c c c c c c c	Total FG-FG 10-19 0-3 3-8 2-5 5-13 1-6	7-10 70. 3-Ptr A FG-FGA 1-2 0-1 2-5 1-1 2-5 1-5	0% G FT-FTA 2-3 0-0 0-0 1-2 0-0	Re Off 3 1 0 0 6 0	11-15 boun Def 5 3 3 2 4 4	ds Tot 8 4 3 2 10 4	PF 3 3 0 1 2 3	23 0 8 5 13 3	2 1 6 0 1 3	5 1 3 0 0 0	2 0 0 1 0	Stl 1 2 1 0 1 2	MB 3 2 3 2 3 2 3 2 3 2
Soa 13 14 13 13 13 13 13 13	FT % 1st Haff. 4.5 uthern Illinois 61 • 9- Payer Pippen,Kavion McGill,Eric Cook,Aaron Lloyd,Sean Fletcher,Armon Bartley,Marcus Beane,Darius	80.0	WVC c c c c c c c c c c c c c c c c c c c	Total FG-FG 10-19 0.3 3.8 2.5 5-13 1-6 2.6	7-10 70 3-Ptr A FG-FGA 1-2 0-1 2-5 1-1 2-5 1-5 0-1	0% Gr FT-FTA 2.3 0.0 0.0 0.0 1.2 0.0 0.2	Re Off 3 1 0 0 6 0 7	11-15 boun Def 5 3 3 2 4 4 4 1	ds Tot 8 4 3 2 10 4 8	PF 3 3 0 1 2 3 0	23 0 8 5 13 3 4	2 1 6 0 1 3 1	5 1 3 0 0 0 1	2 0 0 1 0 0	Sd 1 2 1 0 1 2 0	Rebou 1 3 2 3 2 2 3 2 2 2 2 2
300 13 14 13 13 13 13 13 13 15	FT % 1st Hafe 4.5 uthern Illinois 61 • 9- Pippen,Kavion MeGil,Eric Cook,Aaron Lloyd,Sean Fletcher,Armon Bartley,Marcus Beane,Darius Stradnicks,Rudy	80.0	WVC c c c c c c c c c c c c c c c c c c c	Total FG-FG 10-19 0.3 3.8 2.5 5-13 1.6 2.6 2.4	7-10 70 3-Ptr A FG-FGA 1-2 0-1 2-5 1-1 2-5 1-5 0-1 1-2	0% G FT-FTA 2.3 0.0 0.0 0.0 1.2 0.0 0.2 0.0	Re Off 3 1 0 0 6 0 7 1	11-15 bound Def 5 3 3 2 4 4 4 1 0	ds Tot 8 4 3 2 10 4 8 1	PF 3 3 0 1 2 3 0 2	23 0 8 5 13 3 4 5	2 1 6 0 1 3 1 0	5 1 3 0 0 0 1 0	2 0 0 1 0 0 1	Sd 1 2 1 0 1 2 0 0	Rebout 1 33 2 3 3 2 2 3 2 2 2
300 13 14 13 14 13 15 15	FT % 1st Hafe 4-5 uthern Illinois 61 • 9- Pippen,Kavion McGill,Eric Cook,Aaron Lloyd,Sean Fletcher,Armon Bartley,Marcus Beane,Darius Stradnicks,Rudy Bol,Thik	80.0	WVC c c c c c c c c c c c c c c c c c c c	Total FG-FG 10-19 0.3 3.8 2.5 5-13 1-6 2.6	7-10 70 3-Ptr A FG-FGA 1-2 0-1 2-5 1-1 2-5 1-5 0-1	0% Gr FT-FTA 2.3 0.0 0.0 0.0 1.2 0.0 0.2	Re Off 3 1 0 0 6 0 7 1 1	11-15 boun Def 5 3 3 2 4 4 4 1 0 1	ds Tot 8 4 3 2 10 4 8 1 2	PF 3 3 0 1 2 3 0	23 0 8 5 13 3 4	2 1 6 0 1 3 1	5 1 3 0 0 0 1 0 2	2 0 0 1 0 0	Sd 1 2 1 0 1 2 0	Rebout 1 33 2 3 3 2 2 3 2 2 2
504 3 4 0 3 2 3 5 4	FT % 1st Half 4.5 uthern Illinois 61 • 9- Pippen,Kavion McGill,Eric Cook,Aaron Lloyd,Sean Fletcher,Armon Bartley,Marcus Beare,Darius Stradnicks,Rudy Bol,Thik Team	80.0	WVC c c c c c c c c c c c c c c c c c c c	Total FG-FG 10-19 0.3 3.8 2.5 5-13 1.6 2.6 2.4 0.1	7-10 70. 3-Par FG-PGA 1-2 0-1 2-5 1-1 2-5 1-5 0-1 1-2 0-0 0-0	FT-FTA 2-3 0-0 0-0 1-2 0-0 0-2 0-0 0-0 0-2 0-0 0-0	Re Off 3 1 0 0 6 0 7 1 1 1 3	11-15 bound Def 5 3 3 2 4 4 4 1 0 1 0	ds Tot 8 4 3 2 10 4 8 1 2 3	PF 3 3 0 1 2 3 0 2 0	23 0 8 5 13 3 4 5 0	2 1 6 0 1 3 1 0 0 0	5 1 3 0 0 0 1 0 2 1	2 0 0 1 0 1 0 1 0	Stl 1 2 1 0 1 2 0 0 0 0 0	Kebou 1 1 3 2 3 2 2 3 2 2 2 2
300 13 14 13 14 13 15 15	FT % 1st Hafe 4-5 uthern Illinois 61 • 9- Pippen,Kavion McGill,Eric Cook,Aaron Lloyd,Sean Fletcher,Armon Bartley,Marcus Beane,Darius Stradnicks,Rudy Bol,Thik	80.0	WVC c c c c c c c c c c c c c c c c c c c	Total FG-FG 10-19 0.3 3.8 2.5 5-13 1.6 2.6 2.4	7-10 70 3-Ptr A FG-FGA 1-2 0-1 2-5 1-1 2-5 1-5 0-1 1-2	0% G FT-FTA 2.3 0-0 0-0 1-2 0-0 0-2 0-0	Re Off 3 1 0 0 6 0 7 1 1	11-15 boun Def 5 3 3 2 4 4 4 1 0 1	ds Tot 8 4 3 2 10 4 8 1 2	PF 3 3 0 1 2 3 0 2 0	23 0 8 5 13 3 4 5	2 1 6 0 1 3 1 0	5 1 3 0 0 0 1 0 2	2 0 0 1 0 0 1	Sd 1 2 1 0 1 2 0 0	Kebou 1 1 3 2 3 2 2 3 2 2 2 2
300 13 14 13 14 13 15 15	FT % 1st Half 4.5 uthern Illinois 61 • 9- Pippen,Kavion McGill,Eric Cook,Aaron Lloyd,Sean Fletcher,Armon Bartley,Marcus Beare,Darius Stradnicks,Rudy Bol,Thik Team	80.0	WVC c g g g g g	Total FG-FG 10-19 0-3 3-8 2-5 5-13 1-6 2-6 2-4 0-1 25-65	7-10 70. 3-Ptr FG-PGA 1-2 0-1 2-5 1-1 2-5 1-5 0-1 1-2 0-0 0-0 8-22	0% G FT-FTA 2.3 0.0 0.0 0.0 1.2 0.0 0.2 0.0 0.2 0.0 0.0 0.2 0.0 0.0	Re Off 3 1 0 0 6 0 6 0 7 1 1 3 22	11-15 bound Def 5 3 3 2 4 4 4 1 0 1 0	ds Tot 8 4 3 2 10 4 8 1 2 3 45	PF 3 3 0 1 2 3 0 2 0	23 0 8 5 13 3 4 5 0	2 1 6 0 1 3 1 0 0 0	5 1 3 0 0 0 1 0 2 1	2 0 0 1 0 1 0 1 0	Sd 1 2 1 0 1 2 0 0 0 0 7	Rebout 1 1 3 2 3 2 2 2 2 2 2 2 2
30 13 14 13 14 13 15 14 15 14 10 15 14 10 15 14 10 15 14 15 14 15 15 14 15 15 15 15 15 15 15 15 15 15	PT% terHalt 4.5  Hypen,Kavion Pippen,Kavion McGill,Ein Cook,Aaron Loyd,Sean Fletcher,Armon Beanley,Marcus Beanl	80.0 8, 2-2 ! 35.5 33.3	MVC c c c c c c c c c c c c c	Total FG-FG 10-19 3-8 2-5 5-13 1-6 2-6 2-4 0-1 25-65 20d half 20d half	7-10 70. 3-Ptr A FG-FGA 1-2 0-1 2-5 1-1 2-5 1-5 0-0 8-22 14-34 41. 5-13 48.	6% G FT-FTA 2.3 0.0 0.0 0.0 0.2 0.0 0.2 0.0 0.0 0.2 0.0 0.0	Re Off 3 1 0 0 6 0 0 7 7 1 1 3 22 mmc imc	11-15 boun Def 5 3 3 2 4 4 4 4 1 0 1 23 25-65 8-22	ds Tot 8 4 3 2 10 4 8 1 2 3 45	PF 3 3 0 1 2 3 0 2 0 14 88.5% 66.4%	23 0 8 5 13 3 4 5 0	2 1 6 0 1 3 1 0 0 0	5 1 3 0 0 0 1 0 2 1	2 0 0 1 0 1 0 1 0	Sd 1 2 1 0 1 2 0 0 0 0 7	Rebou 1 MB 3 2 3 2 2 2 2 2 2 2 2 2 2 2 2 2
30 13 14 13 14 13 15 14 15 14 10 15 14 10 15 14 10 15 14 15 14 15 15 14 15 15 15 15 15 15 15 15 15 15	PT% tor Hale 4.5 uthern Illinois 61 • 9. Pipper, Kavion McGill, Eric Cook, Aaron Loryd, Saan Fletcher, Armon Bartley, Maccus Branc, Darius Stradnicks, Rudy Bod, Thik Team Totals FOS% tor Hale 11-51	80.0 8, 2-2 ! 35.5	MVC c c c c c c c c c c c c c	Total FG-FG 10-19 0.3 3.8 2.5 5-13 1.6 2.6 2.4 0.1 25-65 2nd half	7-10 70. 3-Ptr 1 4 FG-FGA 1-2 0-1 2-5 1-1 2-5 1-5 0-1 2-5 1-5 0-1 2-5 1-4 8-22 14-34 41. 5-13 38	6% G FT-FTA 2.3 0.0 0.0 0.0 0.2 0.0 0.2 0.0 0.0 0.2 0.0 0.0	Re Off 3 1 0 0 6 0 6 0 7 1 1 3 22 mc	11-15 boun Def 5 3 3 2 4 4 4 4 1 0 1 23 25-65	ds Tot 8 4 3 2 10 4 8 1 2 3 45	PF 3 3 0 1 2 3 0 2 0 1 4 885%	23 0 8 5 13 3 4 5 0	2 1 6 0 1 3 1 0 0 0	5 1 3 0 0 0 1 0 2 1	2 0 0 1 0 1 0 1 0	Sd 1 2 1 0 1 2 0 0 0 0 7	Rebout 1 1 M6 3 2 3 2 3 2 2 2 2 2 0 Dead1
Sox 33 14 10 13 15 34 40	PT% terhaft 4.5  Paper Paper,Kavion McGill,Ein Cook,Aaron Loyd,Sean Fletcher,Armon Beardey,Maron Bea	80.0 8, 2-2 E	% MVC 8 8 8 8 8 8 8 8 8 8 8 8 8 8 8 8 8 8 8	Total FG-FG 10-19 0-3 3-8 2-5 5-13 1-6 2-6 2-6 2-4 0-1 25-65 2nd half 2nd half	7-10 70. 3-Ptr A FG-FGA 1-2 0-1 2-5 1-1 2-5 1-5 0-0 8-22 14-34 41. 5-13 48.	6% G FT-FTA 2.3 0.0 0.0 0.0 0.2 0.0 0.2 0.0 0.0 0.2 0.0 0.0	Re Off 3 1 0 0 6 0 0 7 7 1 1 3 22 mmc imc	11-15 boun Def 5 3 3 2 4 4 4 4 1 0 1 23 25-65 8-22	ds Tot 8 4 3 2 10 4 8 1 2 3 45	PF 3 3 0 1 2 3 0 2 0 14 88.5% 66.4%	23 0 8 5 13 3 4 5 0	2 1 6 0 1 3 1 0 0 0	5 1 3 0 0 0 1 0 2 1	2 0 0 1 0 1 0 1 0	Sd 1 2 1 0 1 2 0 0 0 0 7	Rebou 1 MB 3 2 3 2 2 2 2 2 2 2 2 2 2 2 2 2
Sox 33 14 10 13 15 24 40 Off5	PT% terHalt 4.5  Hypen,Kavion Pippen,Kavion McGill,Ein Cook,Aaron Loyd,Sean Fletcher,Armon Beanley,Marcus Beanl	80.0 8, 2-2 1 33.5 33.3 0.0 iartinez, 1	% MVC s s s s s s s s s s s s s s s s s s s	Total FG-FG 10-19 0-3 3-8 2-5 5-13 1-6 2-6 2-4 0-1 25-65 2nd half 2nd half 2nd half	7-10 70. 3-Ptr A FG-FGA 1-2 0-1 2-5 1-1 2-5 1-5 0-0 8-22 14-34 41. 5-13 48.	6% G FT-FTA 2.3 0.0 0.0 0.0 0.2 0.0 0.2 0.0 0.0 0.2 0.0 0.0	Re Off 3 1 0 0 6 0 0 7 7 1 1 3 22 mmc imc	11-15 boun Def 5 3 3 2 4 4 4 4 1 0 1 23 25-65 8-22	ds Tot 8 4 3 2 10 4 8 1 2 3 45	PF 3 3 0 1 2 3 0 2 0 14 88.5% 66.4%	23 0 8 5 13 3 4 5 0	2 1 6 0 1 3 1 0 0 0	5 1 3 0 0 0 1 0 2 1	2 0 0 1 0 1 0 1 0	Sd 1 2 1 0 1 2 0 0 0 0 7	Rebou 1 MB 3 2 3 2 2 2 2 2 2 2 2 2 2 2 2 2
Soa 33 14 10 13 15 34 40 Officients	PT% torHalt 4.5 Parer Papers Papers McGill,Line Cook,Aaron Lloyd,Sean Peletcher,Aaron Bardley,Marcus Beanc,Darius Stradnicks,Rudy Bol,Thik Totals PG% torHalt 11-53 PT% torHalt 15-5 PT% torHal	80.0 8, 2-2 1 33.5 33.3 0.0 iartinez, 1	% MVC s s s s s s s s s s s s s s s s s s s	Total FG-FG 10-19 0-3 3-8 2-5 5-13 1-6 2-6 2-4 0-1 25-65 2nd half 2nd half 2nd half	7-10 70. 3-Ptr A FG-FGA 1-2 0-1 2-5 1-1 2-5 1-5 0-0 8-22 14-34 41. 5-13 48.	6% G FT-FTA 2.3 0.0 0.0 0.0 0.2 0.0 0.2 0.0 0.0 0.2 0.0 0.0	Re Off 3 1 0 0 6 0 0 7 7 1 1 3 22 mmc imc	11-15 boun Def 5 3 3 2 4 4 4 4 1 0 1 23 25-65 8-22	ds Tot 8 4 3 2 10 4 8 1 2 3 45	PF 3 3 0 1 2 3 0 2 0 14 88.5% 66.4%	23 0 8 5 13 3 4 5 0	2 1 6 0 1 3 1 0 0 0	5 1 3 0 0 0 1 0 2 1	2 0 0 1 0 1 0 1 0	Sd 1 2 1 0 1 2 0 0 0 0 7	Rebou 1 MB 3 2 3 2 2 2 2 2 2 2 2 2 2 2 2 2
Sox 33 14 10 13 15 34 40 Off5 Cech Arree	PT% totHalt 4.5 <b>Paper</b> Paper Pipper,Kwion McGill/ric Cook,Aroro LloydSan Picabez,Aroro Banky,Marcus Bean,Darius	80.0 8, 2-2 1 33.5 33.3 0.0 iartinez, 1	MIVC	Total FG-FG 10-19 0-3 3-8 2-5 5-13 1-6 2-6 2-6 2-4 0-1 25-65 2nd half 2nd half 2nd half 2nd half	7-10 70 3-Prr 4 FG-FGA 1-2 0-1 2-5 1-1 2-5 1-5 0-1 2-5 1-5 0-1 2-5 1-5 0-1 2-5 1-5 0-1 2-5 1-5 0-1 1-2 0-0 8-22 14-34 41.5 3.8 8-22 14-34 8-22	6% G FT-FTA 2.3 0.0 0.0 0.0 0.2 0.0 0.2 0.0 0.0 0.2 0.0 0.0	Re Off 3 1 0 0 6 0 0 7 7 1 1 3 22 mmc imc	11-15 boun Def 5 3 3 2 4 4 4 4 1 0 1 23 25-65 8-22	ds Tot 8 4 3 2 10 4 8 1 2 3 45	PF 3 3 0 1 2 3 0 2 0 14 88.5% 66.4%	23 0 8 5 13 3 4 5 0 61	2 1 6 0 1 3 1 0 0 0 14	5 1 3 0 0 0 1 0 2 1	2 0 0 1 0 1 0 1 0	Stl 1 2 1 0 1 2 0 0 0 0 7	kebour 1 Mii 3 2 3 3 2 2 3 2 2 2 2 0 Deadli kebour
Sox 33 14 15 13 15 24 40 Offa Sco Sco	PT% in Half 4.5 Paper Pa	80.0 8, 2-2 1 33.5 33.3 0.0 iartinez, 1	% MVC s s s s s s s s s s s s s s s s s s s	Total FG-FG 10-19 0-3 3-8 2-5 5-13 1-6 2-6 2-4 0-1 25-65 2nd half 2nd half 2nd half	7-10 70. 3-Ptr A FG-FGA 1-2 0-1 2-5 1-1 2-5 1-5 0-0 8-22 14-34 41. 5-13 48.	6% G FT-FTA 2.3 0.0 0.0 0.0 0.2 0.0 0.2 0.0 0.0 0.2 0.0 0.0	Re Off 3 1 0 0 6 0 0 7 7 1 1 3 22 mmc imc	11-15 boun Def 5 3 3 2 4 4 4 4 1 0 1 23 25-65 8-22	ds Tot 8 4 3 2 10 4 8 10 4 5 45	PF 3 3 0 1 2 3 0 2 0 2 0 1 4 14 14 88.5% 66.4% 62.9%	23 0 8 5 13 3 4 5 0	2 1 6 0 1 3 1 0 0 0 1 4	5 1 3 0 0 0 0 1 0 2 1 13	2 0 0 1 0 0 1 0 4	Sd 1 2 1 0 0 0 0 0 7	kebour 1 Mii 3 2 3 3 2 2 3 2 2 2 2 0 Deadli kebour

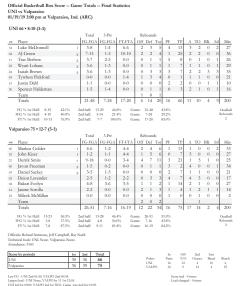
## **Men's Basketball Game Notes**

Contact: AARON LEAVITT Aaron.Leavitt@valpo.edu Office: 219.464.6953 Cell: 219.476.6680 www.valpoathletics.com Valpo Sports Media Relations Athletics-Recreation Center 1009 Union Street Valparaiso IN 46383

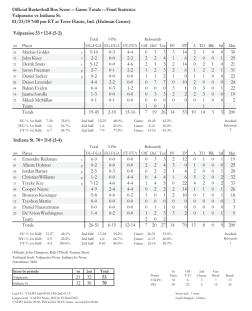
### Game #18 Tuesday, Jan. 15, 2019 Loyola 71, Valpo 54



### Game #19 Saturday, Jan. 19, 2019 Valpo 75, UNI 66



### Game #20 Wednesday, Jan. 23, 2019 Indiana State 70, Valpo 53



### Game #21 Saturday, Jan. 26, 2019 Drake 70, Valpo 59

Dra	ike 70 • 16-5 (5-3)															
				Total	3-Pt		Rel	bound	ls .							
**	Player			FG-FG	A FG-F6	GA FT-FTA	Off	Def	Tot	PF	TP	Α	TO	Blk	Stl	Min
12	Tremell Murphy		f	3-5	0-0	5-8	3	5	8	1	11	- 0	3	1	- 0	26
35	Nick McGlynn		f	5-12	0.2	1-2	0	7	7	2	11	1	1	3	1	32
00	D.J. Wilkins		5	7-12	4-8	2-3	1	5	6	2	20	- 4	5	- 0	1	- 33
14	Noah Thomas		5	0-3	0.2	0-0	0	1	1	3	- 0	2	3	- 0	1	21
22	Brady Ellingson		5	3-6	1-4	3-5	0	1	1	1	10	2	2	- 0	- 0	- 29
6	Garrett Sturtz			1-2	1-1	0-0	0	2	2	1	3	1	3	- 0	- 0	21
14	Anthony Murphy			4-8	1-3	3-3	2	7	- 9	3	12	- 4	- 0	1	- 0	- 30
11	Liam Robbins			1-3	0.2	1-2	1	1	2	3	3	1	- 0	2	- 0	8
	Team						- 0	3	3							
	Totals			24-51	1 7-2	2 15-23	7	32	39	16	70	15	17	7	3	20
	FT% for Half 3.3						mc: 7			8%						
	paraiso 59 • 12-9 (5	100.0% -3)	21		12-20 6	0.0% G		5-23	65.							3
			21	Total	12-20 6	1.0% G	ne: 1	5-23 bound	65							3
Valj			21	Total	12-20 6	1.0% G	ne: 1	bound	65		TP	А	то	Blk	Stl	
Valj	paraiso 59 • 12-9 (5		2ı í	Total	12-20 6	1.0% G	ne: 1	bound Def	65 Is Tot	2%	TP 3	A 0	- 0	Blk 0		Mir
Valj 114	paraiso 59 • 12-9 (5 Player			Total FG-FG	12-20 6 3-Pt 6A FG-F0	0.0% G r GA FT-FTA	ne: 1 Rel Off	bound	65. İs Tot	2% PF 0 4					Stl	Mir
Valj 14	paraiso 59 • 12-9 (5 Player Markus Golder John Kiser Jaume Sorolla		í	Total FG-FG 1-4 2-5 6-7	12-20 6 1 3-Pt 5A PG-F0 0-0 0-1 0-0	G GA FT-FTA 1-2 0-0 1-1	Rel Off 3 0 1	Def 1 2 3	65. Is Tot 4 2 4	2% PF 0 4 2	3 4 13	01	0 2 2	0 0 5	Sd 0 0	Min 5 15 28
Valj 6 3	paraiso 59 • 12-9 (5 <u>Player</u> Markus Golder John Kiser Jaume Sorolla Javon Freeman		í	Total FG-FG 1-4 2-5 6-7 3-10	12-20 6 3-Pt 5A FG-F6 0-0 0-1 0-0 0-2	GA FT-FTA GA FT-FTA 1-2 0-0 1-1 3-4	Rel Off 3 0 1 0	Def 1 2 3 4	65 Is Tot 4 2 4 4	2% PF 0 4 2 3	3 4 13 9	0 1 1 4	0 2 2 0	0 0 5 0	Std 0 0 2	Mir 15 28 4(
Valj 14	paraiso 59 • 12-9 (5 Player Markus Golder John Kiser Jaume Sorolla Javon Freeman Daniel Sackey		í í	Total FG-FG 1-4 2-5 6-7 3-10 4-10	12-20 6 3-Pt A FG-F0 0-0 0-1 0-2 0-2	r GA FT-FTA 1-2 0-0 1-1 3-4 5-10	Rel Off 3 0 1 0 2	Def 1 2 3 4 0	65 Tot 4 2 4 4 2	PF 0 4 2 3 4	3 4 13 9 13	0 1 1 4 4	0 2 2 0 2	0 0 5 0 0	Sd 0 0 2 4	Mir 15 28 4( 31
Valj 6 3 4 0	paraiso 59 • 12-9 (5 Player Markus Golder John Kiser Jaune Sorolla Javon Freeman Daniel Sackey Deion Lavender		f f c g	Total FG-FG 1-4 2-5 6-7 3-10 4-10 1-4	12-20 6 A FG-F6 0-0 0-1 0-0 0-2 0-2 0-1	r GA FT-FTA 1-2 0-0 1-1 3-4 5-10 0-0	Rel Off 3 0 1 0 2 1	Def 1 2 3 4 0 8	65 Tot 4 2 4 4 2 9	PF 0 4 2 3 4 1	3 4 13 9 13 2	0 1 4 4 3	0 2 2 0 2 3	0 0 5 0 0 1	Std 0 0 2	Min 5 15 28 40 37 32
Val 6 13 14 10 13 12	paraiso 59 • 12-9 (5 Player Markus Golder John Kiser Jaume Sorolla Javon Freeman Daniel Sackey Deion Lavender Bakari Evelyn		f f c g	Total FG-FG 1-4 2-5 6-7 3-10 4-10 1-4 3-14	12.20 6 3.Pri A FG-F6 0.0 0.1 0.0 0.2 0.2 0.2 0.2 0.4 0.4 0.4 0.4 0.4 0.4 0.4 0.4	r <u>5A</u> <u>FT-FTA</u> 1-2 0-0 1-1 3-4 5-10 0-0 0-0 0-0	Rel Off 3 0 1 0 2 1 0	Def 1 2 3 4 0 8 6	65 Tot 4 2 4 4 2 9 6	2% PF 0 4 2 3 4 1 4	3 4 13 9 13 2 8	0 1 4 4 3 1	0 2 2 0 2 3 2	0 0 5 0 0 1 0	Sd 0 0 2 4 0	Min 5 28 40 31 32 32
Val 6 13 14 10 13 12	paraiso 59 • 12-9 (5 Player Markus Golder John Kiser Jaume Sorolla Javon Freeman Daniel Sackey Deion Lavender Bakari Evelyn Mileek McMillan		f f c g	Total FG-FG 1-4 2-5 6-7 3-10 4-10 1-4	12-20 6 A FG-F6 0-0 0-1 0-0 0-2 0-2 0-1	r GA FT-FTA 1-2 0-0 1-1 3-4 5-10 0-0	Rel Off 3 0 1 0 2 1 0 0 0 0	bound Def 1 2 3 4 0 8 6 1	65. Is Tot 4 2 4 4 2 9 6 1	PF 0 4 2 3 4 1	3 4 13 9 13 2	0 1 4 4 3	0 2 2 0 2 3	0 0 5 0 0 1	Sd 0 0 2 4 0	Min 5 28 40 31 32 32
Val 6 13 14 10 13 12	Paraiso 59 • 12-9 (5 Player Markus Golder John Kiser Jaume Sorolla Javon Freeman Daniel Sackey Deion Lavender Bakari Evelyn Mileek McMillan Team		f f c g	Total FG-FG 1-4 2-5 6-7 3-10 4-10 1-4 3-14 2-4	12.20 6 3.Pr A FG-F6 0.0 0.1 0.0 0.2 0.2 0.2 0.2 0.2 0.2 0.2	r <u>5A</u> FT-FTA 1-2 0-0 1-1 3-4 5-10 0-0 0-0 3-3	Rel Off 3 0 1 0 2 1 0 0 2 1 0 0 2	Def 1 2 3 4 0 8 6 1 0	65. Tot 4 2 4 4 2 9 6 1 2	PF 0 4 2 3 4 1 4 3	3 4 13 9 13 2 8 7	0 1 4 4 3 1 0	0 2 2 0 2 3 2 2 2	0 0 5 0 0 1 0 0	Stl 0 0 2 4 0 1 1	Min 5 15 28 40 37 32 32 11
Val 6 13 14 10 13 12	paraiso 59 • 12-9 (5 Player Markus Golder John Kiser Jaume Sorolla Javon Freeman Daniel Sackey Deion Lavender Bakari Evelyn Mileek McMillan		f f c g	Total FG-FG 1-4 2-5 6-7 3-10 4-10 1-4 3-14	12.20 6 3.Pr A FG-F6 0.0 0.1 0.0 0.2 0.2 0.2 0.2 0.2 0.2 0.2	r <u>5A</u> FT-FTA 1-2 0-0 1-1 3-4 5-10 0-0 0-0 3-3	Rel Off 3 0 1 0 2 1 0 0 0 0	bound Def 1 2 3 4 0 8 6 1	65. Is Tot 4 2 4 4 2 9 6 1	2% PF 0 4 2 3 4 1 4	3 4 13 9 13 2 8	0 1 4 4 3 1	0 2 2 0 2 3 2	0 0 5 0 0 1 0	Sd 0 0 2 4 0	Min 5 15 28 40 31 32 32 32
Val 15 13 14 10 13 14 10 13 14 13 15 14 10 13 14 10 15 13 14 10 15 13 14 10 15 13 14 10 15 13 14 10 15 13 14 15 15 15 15 15 15 15 15 15 15	Player Player Markus Golder John Kiser Jaume Sorolla Javon Freeman Daniel Sackey Deion Lavender Bakari Evelyn Mileek McMillan Team Totals Mileek McMillan Team Totals Player Mileek McMillan Team Totals Mileek McMillan Team Totals Mileek McMillan Team Totals Mileek McMillan Team Totals Mileek McMillan Team Totals Mileek McMillan Team Totals Mileek McMillan Team Totals Mileek McMillan Team Totals Mileek McMillan Mileek McMillan Mileek McMillan Team Totals Mileek McMillan Mileek McMillan Team Totals Mileek McMillan Team Totals Mileek McMillan Mileek McMillan Mileek McMillan Team Totals Mileek McMillan Mileek McMillan Millan Mileek McMillan Mileek McMillan Mileek McMillan Mileek McMillan Mi	32.3% 12.5% 71.4% n Bernis,Dr	f f g g 24 24 24 24 24 24 24 24 24 24 24 24 24	Total FG-FG 1-4 2-5 6-7 3-10 4-10 1-4 3-14 2-4 22-58 ad half: ad half:	12-20 6 1 3-Pt 5A FG-F6 0-0 0-1 0-2 0-2 0-2 0-2 0-2 0-2 0-2 0-2	r <u>5A</u> <u>FT-FTA</u> <u>0.0</u> 0.0 0.0 0.1 1.1 3.4 5.10 0.0 0.0 0.0 0.0 1.1 3.4 5.10 0.0 0.0 0.0 0.0 1.1 3.4 5.10 0.0 0.0 0.0 0.0 0.0 0.0 0.0	Rel Off 3 0 1 0 2 1 0 0 2 9 9 mm: 2	Def 1 2 3 4 0 8 6 1 0	65. Is Tot 4 2 4 4 2 9 6 1 2 34 37.	2% PF 0 4 2 3 4 1 4 3 21 9% 5%	3 4 13 9 13 2 8 7	0 1 4 4 3 1 0	0 2 2 0 2 3 2 2 2	0 0 5 0 0 1 0 0	Std 0 0 0 2 4 0 1 1 8	3 Min 5 15 28 40 37 32 32 32 11 200 Deedha Rebeam 2
Val 6 13 14 10 13 14 13 14 13 14 13 14 13 14 13 14 13 14 13 14 13 14 15 15 15 15 15 15 15 15 15 15	Player Markus Golder John Kiser Jaume Scoolla Javon Freeman Daniel Sackey Deion Lavender Bakari Evelyn Mileck McKillan Team Totals RC% ise Hafe 10-31 RC% ise Hafe 10	32.3% 12.5% 71.4% n Bernis,Dr	f f g g 24 24 24 24 24 24 24 24 24 24 24 24 24	Total FG-FG 1-4 2-5 6-7 3-10 4-10 1-4 3-14 2-4 22-58 d hulf: d hulf: vens	12-20 6 1 3-Pt A FG-F6 0.0 0.0 0.2 0.2 0.2 0.2 0.2 0.2	r <u>5A</u> <u>FT-FTA</u> <u>0.0</u> 0.0 0.0 0.1 1.1 3.4 5.10 0.0 0.0 0.0 0.0 1.1 3.4 5.10 0.0 0.0 0.0 0.0 1.1 3.4 5.10 0.0 0.0 0.0 0.0 0.0 0.0 0.0	Rel Off 3 0 1 0 2 1 0 0 2 9 9 mm: 2	bound Def 1 2 3 4 0 8 6 1 0 25 258 516	65. Is Tot 4 2 4 4 2 9 6 1 2 34 37. 12	PF 0 4 2 3 4 4 1 4 3 21 21 9% 5% 0%	3 4 13 9 13 2 8 7 59	0 1 4 4 3 1 0 14	0 2 2 0 2 3 2 2 2 13	0 0 5 0 0 1 0 0 6	Std 0 0 2 4 0 1 1 1 8	Min 5 15 28 40 37 32 32 32 11 200 Deadha Rebons
Val 6 13 14 10 13 14 13 14 13 14 13 14 13 14 13 14 13 14 13 14 13 14 15 15 15 15 15 15 15 15 15 15	paraiso 59 • 12.9 (5 Player Markus Golder John Kiser Jaum Sorolla Javon Freeman Daniel Sackey Deion Lavender Bakari Evelyn Mileek McMillan Team Totals RC5 % Ist Haft 10-31 RC5 % Ist Haft 10-31 RC5 % Ist Haft 10-34 RC5 % Ist Haft 10-34 RC5 % Ist Haft 10-34 RC5 % Ist Haft 10-34 Reger Shirth Labertoner. Maharenel feab Drake-None. Maharenel 100 Parkenel 100 Park	32.3% 12.5% 71.4% n Bernis,Dr	f f g g 24 24 24 24 24 24 24 24 24 24 24 24 24	Total FG-FG 1-4 2-5 6-7 3-10 4-10 1-4 3-14 2-4 22-58 ad half: ad half:	12-20 6 1 3-Pt 5A FG-F6 0-0 0-1 0-2 0-2 0-2 0-2 0-2 0-2 0-2 0-2	r <u>5A</u> <u>FT-FTA</u> <u>0.0</u> 0.0 0.0 0.1 1.1 3.4 5.10 0.0 0.0 0.0 0.0 1.1 3.4 5.10 0.0 0.0 0.0 0.0 1.1 3.4 5.10 0.0 0.0 0.0 0.0 0.0 0.0 0.0	Rel Off 3 0 1 0 2 1 0 0 2 1 0 0 2 1 0 0 2 1 0 0 2 1 0 0 2 1 0 0 1 0 0 1 0 0 1 0 0 1 0 0 1 0 0 1 0 0 1 0 0 0 1 0	bound Def 1 2 3 4 0 8 6 1 0 25 258 516	65. Tot 4 2 4 4 2 9 6 1 2 34 37, 12 65.	2% PF 0 4 2 3 4 1 4 3 21 9% 5%	3 4 13 9 13 2 8 7	0 1 4 4 3 1 0 14	0 2 2 0 2 3 2 2 2	0 5 0 0 1 0 6	Std 0 0 2 4 0 1 1 1 8	Min 5 15 28 40 37 32 32 32 11 200 Deadha Rebons

### Game #22 Tuesday, Jan. 29, 2019 Missouri State 55, Valpo 54 (ot)

#### Official Basketball Box Score – Game Totals – Final Statistic Missouri State vs Valparaiso 01/29/19 7:00 pm at Valparaiso, Ind. (ARC) Missouri State 55 • 11-11 ## Player 30 Tulio Da Silva 00 Josh Webster ~ Keandre Cool FG-FGA FG-FGA FT-FTA Off Def Tot I 0-2 0-1 3-7 0-1 0-0 0-0 0-0 4-6 1-9 4-12 6-16 1-8 0-0 1-3 0-0 4-7 2-2 4-4 2-3 2-2 2-2 1-2 0-0 1-1 39 38 41 32 17 22 Keandre Cook Jarred Dixon Ryan Kreklow Kabir Mohama Darian Scott Jared Ridder 5 31 1 Team Totals 7-17 14-16 2 225 17-55 FG % 1st Half: 8-24 33.3% 3FG % 1st Half: 3-8 37.5% FT % 1st Half: 6-6 100.0% 2nd half: 8-26 30.8% OT: 1-5 2nd half: 4-8 50.0% OT: 0-1 2nd half: 4-5 80.0% OT: 4-5 20.0% 0.0% 80.0% Game: 17-55 30.9% Deadball Game: 7-17 41.2% Rebound Game: 14.16 87.5% 1,1 Valparaiso 54 • 12-10 ## Player 21 Derrik Smits 06 Javon Freeman 02 Decion Lavender 03 Daniel Sackey 04 Bakari Evelyn 14 Jaume Sorolla 23 Mileek McMillan 33 John Kiser FG-FGA G-FGA FT-FTA Off Def Tot 0-0 0-3 0-0 0-0 3-6 0-0 1-1 0-2 3-6 2-3 4-7 2-2 0-0 1-2 0-0 0-0 0-0 2 2 4 3 12 15 2+7 5-12 2-7 4-6 4-9 1-4 1-1 0-3 3 12 19-49 4-12 12-20 18 54 11 11 FG % 1st Half: 8-20 40.0% 2nd half: 9-24 37.5% OT: 2-5 40.0% %G % 1st Half: 3-8 37.5% 2ad half: 1-3 33.3% OT: 0-1 0.0% FT % 1st Half: 6-11 54.5% 2ad half: 1-3 33.3% OT: 1-1 33.3% Game: 19-49 38.8% Deadball Game: 4-12 33.3% Rebounds Gene: 12.20 (0.0% 4 erry Pollard 1st 2nd OT Total 25 24 6 55 25 24 5 54 In Off 2nd Fast Points Paint T/O Chance Break Rench MSU 16 16 7 2 16 VALPO 26 7 7 16 6 Missouri State Last FG - MSU OT-0128, VALPO OT-01:57. Largest lead - MSU by 5 2nd-15:25, VALPO by 7 1st-03:30. MSU lud for 12:46. VALPO lud for 21:44. Genes was ind for 10:40. Score tied - 13 times. Lead changed - 13 times.

### Game #23 Saturday, Feb. 2, 2019 Evansville 64, Valpo 53

Val	paraiso 53 • 12-11, 5-5	MVC														
				Total	3-Ptr		Rc	bound	łs							
***	Player			FG-FGA	FG-FGA	FT-FTA	Off	Def	Tot	PF	TP	Δ	то	Blk	Stl	Mi
21	Derrik Smits		c	3-8	0-0	4-8	1	3	4	1	10	1	1	1	0	2
00	Javon Freeman		g	5-12	1-3	1-2	1	5	6	3	12	0	2	0	2	3
12	Deion Lavender		s	2-7	0-0	0.0	0	5	5	0	- 4	2	1	0	- 0	3
03	Daniel Sackey		8	4-7	0-0	2-4	0	2	2	4	10	2	2	0	0	2
64	Bakari Evelyn		s	1-5	0-4	1-1	0	3	3	4	3	2	1	0	2	3
05	Markus Golder			5.9	1-3	1-2	0	2	2	1	12	1	2	0	1	2
12	Langston Stalling			0-0	0-0	0.0	0	0	- 0	0	0	0	0	0	- 0	0
14	Jaume Sorolla			1-1	0-0	0-0	0	0	0	2	2	0	1	1	0	1
23	Mileek McMillan			0.0	0-0	0.0	0	2	2	1	0	0	0	0	0	
33	John Kiser			0-0	0-0	0-0	0	2	2	1	0	0	0	0	1	
	Team						0	2	2				1			
	Totals			21-49	2-10	9-17	2	26	28	17	53	8	11	2	6	20
	FG % 1st Half: 11-24	45.8%	2	nd half: 1	-25 40.	0% Ga	imc:	21-49	4	2.9%						Dead
	5FG % 1st Half: 1-4	25.0%	2	nd half:	-6 16.	7% Ga	imc:	2-10	2	0.0%						Rebos
Eva	FT % 1st Haff: 4-6	66.7% MVC	2	Total	-11 45. 3-Ptr			9-17 bound	ls .	2.9%						4
	msville 64 • 10-13 4-6 i Player			Total FG-FGA	3-Ptr FG-FGA	FT-FTA	Re	bound	ls Tot	PF	TP		то	Bik	Stl	м
***	msville 64 • 10-13 4-6 Player Kuhlman, Evan		f	Total FG-FGA 2-7	3-Ptr FG-FGA 1-4	FT-FTA 0-0	Re Off 0	bound Def	ls Tot 1	PF 2	5	- 4	1	- 0	1	M
### 10 35	Player Kuhlman, Evan Hall, John		f	Total FG-FGA 2-7 3-8	3-Ptr FG-FGA 1-4 1-3	FT-FTA 0-0 0-0	Re Off 0	bound Def 1 3	ls Tot 1 3	PF 2 0	5 7	4	1	0	1	M
## 10 35 01	nsville 64 • 10-13 4-6 Player Kuhlman, Evan Hall, John Hill, Marty		f f	Total FG-FGA 2-7 3-8 5-9	3-Ptr FG-FGA 1-4 1-3 2-5	FT-FTA 0-0 0-0 2-2	Re Off 0 0	bound Def 1 3 6	Tot 1 3 6	PF 2 0 3	5 7 14	4 0 1	1 1 1	0	1 1 1	M
00 35 11 30	msville 64 • 10-13 4-6 Player Kuhlman, Evan Hall, John Hill, Marty Frederking, Noah		f f g	Total FG-FGA 2-7 3-8 5-9 3-7	3-Ptr FG-FGA 1-4 1-3 2-5 1-4	FT-FTA 0-0 0-0 2-2 0-0	Re Off 0 0 0	bound Def 1 3 6 2	ls Tot 1 3 6 2	PF 2 0 3 3	5 7 14 7	4 0 1	1 1 1	0 0 0 0	1 1 1	M
10 35 01 30 33	nsville 64 • 10-13 4-6 1 Player Kuhlman, Evan Hall, John Hill, Marty Frederking, Noah Riley, K.J.		f f	Total FG-FGA 2-7 3-8 5-9 3-7 2-6	3-Ptr FG-FGA 1-4 1-3 2-5 1-4 0-0	FT-FTA 0-0 0-0 2-2 0-0 6-8	Re Off 0 0 0 0 2	bound Def 1 3 6 2 10	Is Tot 1 3 6 2 12	PF 2 0 3 3 1	5 7 14 7 10	4 0 1 1 0	1 1 1 1 2	000000000000000000000000000000000000000	1 1 1 1	M5 2 2 2 2 3
10 35 01 30 33 03	nsville 64 • 10-13 4-6 1 Player Kuhlman, Evan Hall, John Hill, Marty Frederking, Noah Riley, K.J. Newton, Jawaun		f f g	Total FG-FGA 2-7 3-8 5-9 3-7 2-6 1-1	3-Ptr FG-FGA 1-4 1-3 2-5 1-4 0-0 0-0	FT-FTA 0-0 0-0 2-2 0-0 6-8 3-3	Re Off 0 0 0 0 2 0	bound Def 1 3 6 2 10 3	ls Tot 1 3 6 2 12 3	PF 2 0 3 3 1 2	5 7 14 7 10 5	4 0 1 1 0 2	1 1 1 1 2 0	000000000000000000000000000000000000000	1 1 1 1 1 1 1 1	M6 2 2 2 2 3
10 35 01 30 33 03 05	msville 64 • 10-13 4-6 1 Payer Kuhlman, Evan Hall, John Hill, Marty Frederking, Noah Riley, K.J. Newton, Jawaun Givance, Shamar		f f g	Total FG-FGA 2-7 3-8 5-9 3-7 2-6 1-1 2-5	3-Ptr FG-FGA 1-4 1-3 2-5 1-4 0-0 0-0 1-2	FT-FTA 0-0 0-0 2-2 0-0 6-8 3-3 3-6	Re Off 0 0 0 2 0 2	bound Def 1 3 6 2 10 3 2	Is Tot 1 3 6 2 12 3 4	PF 2 0 3 3 1 2 1	5 7 14 7 10 5 8	4 0 1 1 0 2 5	1 1 1 2 0 1	0 0 0 0 1	1 1 1 1 1 1 1 1 1 1 1 1 1 1 1 1 1 1 1 1	M9 2 2 2 3 3
10 35 01 30 03 05 14	msville 64 • 10-13 4-6 1 <u>Player</u> Kuhlman, Evan Hall, John Hill, Marty Frederking, Noah Riley, K.J. Newton, Jawaun Givance, Shamar Chatkevicius, Dainius		f f g	Total FG-FGA 2.7 3.8 5.9 3.7 2.6 1.1 2.5 1.3	3-Ptr FG-FGA 1-4 1-3 2-5 1-4 0-0 0-0 1-2 0-1	FT-FTA 0-0 0-0 2-2 0-0 6-8 3-3 3-6 1-2	Re Off 0 0 0 2 0 2 0 2 0	bound Def 1 3 6 2 10 3 2 1 1	Is Tot 1 3 6 2 12 3 4 1	PF 2 0 3 1 2 1 2	5 7 14 7 10 5 8 3	4 0 1 1 0 2 5 1	1 1 1 2 0 1 2	0 0 0 0 1 0 1	1 1 1 1 1 1 1 0	M6 2 2 2 2 2 3 3 2 2 2 3 3
00 35 10 30 33 13 15 14	msville 64 • 10-13 4-6 1 Player Kuhlman, Evan Hall, John Hall, John Hill, Marty Frederking, Noah Riley, K.J. Newton, Jawaun Givance, Shamar Chatkevicius, Dainius Feelan, Shea		f f g	Total FG-FGA 2-7 3-8 5-9 3-7 2-6 1-1 2-5	3-Ptr FG-FGA 1-4 1-3 2-5 1-4 0-0 0-0 1-2	FT-FTA 0-0 0-0 2-2 0-0 6-8 3-3 3-6	Re Off 0 0 0 2 0 2 0 0 2 0 0 0	bound Def 1 3 6 2 10 3 2 1 1 1	ls Tot 1 3 6 2 12 3 4 1 1 1	PF 2 0 3 3 1 2 1	5 7 14 7 10 5 8	4 0 1 1 0 2 5	1 1 1 2 0 1 2 0	0 0 0 0 1	1 1 1 1 1 1 1 1 1 1 1 1 1 1 1 1 1 1 1 1	M
10 15 14 13 13 15 14	msville 64 • 10-13 4-6 1 Player Kuhlman, Evan Hall, John Hall, John Hill, Marty Frederking, Noah Riley, K.J. Newton, Jawaun Givance, Shamar Chatkevicius, Dainius Feehan, Shea Team		f f g	Total FG-FGA 2-7 3-8 5-9 3-7 2-6 1-1 2-5 1-3 2-3	3-Ptr FG-FGA 1-4 1-3 2-5 1-4 0-0 0-0 1-2 0-1 1-1	FT-FTA 0-0 0-0 2-2 0-0 6-8 3-3 3-6 1-2 0-0	Re Off 0 0 0 2 0 2 0 0 2 0 1	bound Def 1 3 6 2 10 3 2 1 1 1 1	ls Tot 1 3 6 2 12 3 4 1 1 1 2	PF 2 0 3 1 2 1 2 1	5 7 14 7 10 5 8 3 5	4 0 1 0 2 5 1 1	1 1 1 2 0 1 2 0 1 2 0 1	0 0 0 1 0 1 0	1 1 1 1 1 1 1 0 1	M 2 2 2 2 2 2 2 2 2 2 2 2 2 2 2 2 2 2 2
00 35 10 30 33 13 15 14	maville 64 + 10-13 4-6 1 Player Kuhlman, Evan Hall, John Hall, John Hill, Marty Frederking, Noah Riley, K.J. Newton, Jawaun Givance, Shamar Chatkevicius, Dainius Feehan, Shea Team Totals	MVC	f g g g	Total FG-FGA 2-7 3-8 5-9 3-7 2-6 1-1 2-5 1-3 2-3 21-49	3-Ptr FG-FGA 1-4 1-3 2-5 1-4 0-0 0-0 1-2 0-1 1-1 7-20	FT-FTA 0-0 0-0 2-2 0-0 6-8 3-3 3-6 1-2 0-0 15-21	Rc Off 0 0 0 2 0 0 2 0 0 0 1 5	bound Def 1 3 6 2 10 3 2 10 3 2 1 1 1 1 30	ls Tot 1 3 6 2 12 3 4 1 1 2 35	PF 2 0 3 1 2 1 2 1 2 1 5	5 7 14 7 10 5 8 3	4 0 1 1 0 2 5 1	1 1 1 2 0 1 2 0	0 0 0 0 1 0 1	1 1 1 1 1 1 1 1 1 1 8	M 2 2 2 2 2 2 2 2 2 2 1 1 1 1 2 2
100 35 10 30 33 13 15 14 21	nsville 64 • 10-13 4-6 1 Player Kublman, Evan Hall, John Hall, Marty Frederking, Noah Riley, K.J. Newton, Jawaun Givance, Shamar Chatkevicus, Danius Fechan, Shea Team Totals Fochs thildi 9-24	MVC	f f g g g z	Total FG-FGA 2.7 3.8 5.9 3.7 2.6 1.1 2.5 1.3 2.3 21-49 ad half 11	3-Prr FG-FGA 1-4 1-3 2-5 1-4 0-0 0-0 1-2 0-1 1-1 1-1 7-20 8-25 48	FT-FTA 0-0 0-0 2-2 0-0 6-8 3-3 3-6 1-2 0-0 15-21 0% Gi	Re Off 0 0 0 0 2 0 0 2 0 0 0 1 5 5	bound Def 1 3 6 2 10 3 2 1 1 3 0 2 21-49	ls Tot 1 3 6 2 12 3 4 1 1 2 35	PF 2 0 3 1 2 1 2 1 2 1 5 2.9%	5 7 14 7 10 5 8 3 5	4 0 1 0 2 5 1 1	1 1 1 2 0 1 2 0 1 2 0 1	0 0 0 1 0 1 0	1 1 1 1 1 1 1 1 1 1 1 1 8	M 2 2 2 2 1 1 1 2 2 0 Ded
100 35 10 30 33 13 15 14 21	maville 64 + 10-13 4-6 1 Player Kuhlman, Evan Hall, John Hall, John Hill, Marty Frederking, Noah Riley, K.J. Newton, Jawaun Givance, Shamar Chatkevicius, Dainius Feehan, Shea Team Totals	MVC	f f g g g g 2 2	Total FG-FGA 2-7 3-8 5-9 3-7 2-6 1-1 2-5 1-3 2-3 21-49 ad half 1: nd half 1:	3-Prr FG-FGA 1-4 1-3 2-5 1-4 0-0 0-0 1-2 0-1 1-1 7-20 2-25 48 -11 36	FT-FTA 0-0 0-0 2-2 0-0 6-8 3-3 3-6 1-2 0-0 15-21 0% Gr 4% Gr	Rc Off 0 0 0 2 0 0 2 0 0 0 1 5 sume:	bound Def 1 3 6 2 10 3 2 1 1 30 2 21-49 7-20	ds Tot 1 3 6 2 12 3 4 1 1 1 2 35	PF 2 0 3 1 2 1 2 1 2 1 5	5 7 14 7 10 5 8 3 5	4 0 1 0 2 5 1 1	1 1 1 2 0 1 2 0 1 2 0 1	0 0 0 1 0 1 0	1 1 1 1 1 1 1 1 1 1 1 1 8	M 2 2 2 2 1 1 1 2 2 0 Ded
100 101 103 103 103 103 103 104 104 104 104 105 104 105 104 105 104 105 104 105 105 105 105 105 105 105 105	nsville 64 • 10-13 4-61 Payer Kuhlman, Evan Hall, John Hall, John Hall, Marty Fredering, Noah Rely, K.J. Givance, Shamar Chatkevicus, Danius Fechan, Stea Team Totals PG % to Haffa 5-24 PG % to	37.5% 33.3% 60.0%	f f g g g 2 2 2 2	Total FG-FGA 2-7 3-8 5-9 3-7 2-6 1-1 2-5 1-3 2-3 21-49 ad half: 1: ad half: 1:	3-Prr FG-FGA 1-4 1-3 2-5 1-4 0-0 0-0 1-2 0-1 1-1 7-20 2-25 48 -11 36	FT-FTA 0-0 0-0 2-2 0-0 6-8 3-3 3-6 1-2 0-0 15-21 0% Gr 4% Gr	Rc Off 0 0 0 2 0 0 2 0 0 0 1 5 sume:	bound Def 1 3 6 2 10 3 2 1 1 3 0 2 21-49	ds Tot 1 3 6 2 12 3 4 1 1 1 2 35	PF 2 0 3 3 1 2 1 2 1 2 1 2 5.0%	5 7 14 7 10 5 8 3 5	4 0 1 0 2 5 1 1	1 1 1 2 0 1 2 0 1 2 0 1	0 0 0 1 0 1 0	1 1 1 1 1 1 1 1 1 1 1 1 8	M 2 2 2 2 2 2 1 1 1 1 2 0 20 Dead
*** 10 35 01 30 03 03 05 14 21 	nsville 64 • 10-13 4-6 1 Payer Hall, John Hall, John Hall, John Hall, Marry Frederking, Noah Rely, K.J. Newton, Jawaun Givance, Shamar Givance, Shamar Totals Fechan, Shea Team Totals Givance, Shamar Givance, Shamar Givance, Shamar Givance, Shamar Givance, Shamar Givance, Shamar Sh	37.5% 33.3% 60.0%	f f g g g g z 2 2 2 2 2 by M	Total FG-FGA 2-7 3-8 5-9 3-7 2-6 1-1 2-5 1-3 2-3 21-49 ad half 1: artinez	3-Prr FG-FGA 1-4 1-3 2-5 1-4 0-0 0-0 1-2 0-1 1-1 7-20 2-25 48 -11 36	FT-FTA 0-0 0-0 2-2 0-0 6-8 3-3 3-6 1-2 0-0 15-21 0% Gr 4% Gr	Rc Off 0 0 0 2 0 0 2 0 0 0 1 5 sume:	bound Def 1 3 6 2 10 3 2 1 1 30 2 21-49 7-20	ds Tot 1 3 6 2 12 3 4 1 1 1 2 35	PF 2 0 3 3 1 2 1 2 1 2 1 2 5.0%	5 7 14 7 10 5 8 3 5	4 0 1 0 2 5 1 1	1 1 1 2 0 1 2 0 1 2 0 1	0 0 0 1 0 1 0	1 1 1 1 1 1 1 1 1 1 1 1 1 8	M 2 2 2 2 2 2 1 1 1 1 2 0 20 Dead
00 35 10 30 33 13 15 14 21 21 21	nsville 64 • 10-13 4-61 Payer Kuhlman, Evan Hall, John Hall, John Hall, Marty Fredering, Noah Rely, K.J. Givance, Shamar Chatkevicus, Danius Fechan, Stea Team Totals PG % to Haffa 5-24 PG % to	37.5% 33.3% 60.0%	f f g g g g z 2 2 2 2 2 by M	Total FG-FGA 2-7 3-8 5-9 3-7 2-6 1-1 2-5 1-3 2-3 21-49 ad half 1: artinez	3-Prr FG-FGA 1-4 1-3 2-5 1-4 0-0 0-0 1-2 0-1 1-1 7-20 2-25 48 -11 36	FT-FTA 0-0 0-0 2-2 0-0 6-8 3-3 3-6 1-2 0-0 15-21 0% Gr 4% Gr	Rc Off 0 0 0 2 0 0 2 0 0 0 1 5 sume:	bound Def 1 3 6 2 10 3 2 1 1 30 2 21-49 7-20	ds Tot 1 3 6 2 12 3 4 1 1 1 2 35	PF 2 0 3 3 1 2 1 2 1 2 1 2 5.0%	5 7 14 7 10 5 8 3 5	4 0 1 0 2 5 1 1	1 1 1 2 0 1 2 0 1 2 0 1	0 0 0 1 0 1 0	1 1 1 1 1 1 1 1 1 1 1 1 1 8	M 2 2 2 2 2 2 1 1 1 1 2 0 20 Dead
10 10 35 01 30 03 05 14 21 21 21 00ffic Fech Atter	neville 64 • 10-13 4-6 1 Player Kuhlman, Evan Hall, John Hall, John Hall, Marty Frederking, Noah Richy, K.J. Newton, Jawaun Guatesvieus, Danius Feehan, She Team Totals Fochs tar Haff. 9-24 RC% Ist Haff. 9-24 RC% Ist Haff. 9-25 star Jack	37.5% 33.3% 60.0% barham, To	f f g g g g z 2 2 2 2 2 by M	Total FG-FGA 2-7 3-8 5-9 3-7 2-6 1-1 2-5 1-3 2-3 21-49 ad half 12 ad half 12	3-Prr FG-FGA 1-4 1-3 2-5 1-4 0-0 0-0 1-2 0-1 1-1 7-20 2-25 48 -11 36	FT-FTA 0-0 0-0 2-2 0-0 6-8 3-3 3-6 1-2 0-0 15-21 0% Gr 4% Gr	Rc Off 0 0 0 2 0 0 2 0 0 0 1 5 sume:	bound Def 1 3 6 2 10 3 2 10 3 2 1 1 30 21-49 7-20 15-21	Is Tot 1 3 6 2 12 3 4 1 1 2 35 4 3 7 7	PF 2 0 3 3 1 2 1 1 2 1 1 2 1 1 2 1 1 2 1 1 2 1 1 2 1 1 2 1 1 2 1 1 2 1 1 2 1 1 2 1 1 1 2 1 1 1 2 1 1 1 2 1 1 1 2 1 1 1 1 2 1 1 1 1 1 1 1 1 1 1 1 1 1	5 7 14 7 10 5 8 3 5 64	4 0 1 1 0 2 5 1 1 1 1 5	1 1 1 1 2 0 1 2 0 1 10 2 2 0 1 10	0 0 0 1 0 1 0 2	1 1 1 1 1 1 1 1 1 1 1 1 1 1 1 1 1 1 1	M 2 2 3 1 1 1 2 0 2 0 2 1 1 1 1 1 2 0 0 2 0 0 2 0 1 1 1 1
889 10 335 01 30 33 03 05 14 21 05 14 21 05 14 21	neville 64 • 10-13 4-6 ( Player Kuhlman, Fean Hall, John Hall, John Hall, Marry Frederking, Nosh Riley, K.J. Newton, Jawaun Givance, Shamar Cotakevicius, Danitas Feehan, Shea Team Totals (C'S tar Half: 32 HC'S tar Half: 35 FY's ta Half: 35 Starbiet 10, James D ali fa fab vilpainis Nore- shance 3805	37.5% 33.3% 60.0% barham, To . Evanssell	f f g g g 2 2 2 2 2 5 0 9 1 1 1 1 1 1 1 1 1 1 1 1 1 1 1 1 1 1	Total FG-FGA 2-7 3-8 5-9 3-7 2-6 1-1 2-5 1-3 2-3 2-3 2-3 21-49 nd half 11 ad half 11 ad half 11 ad half 11 ad half 11 ad half 11 ad half 11 2-3 2-3 21-49 nd half 11 2-49 nd half 11 2-49 nd half 11 2-49 nd half 11 2-49 nd half 11 2-49 nd half 11 2-49 2-49 2-49 2-49 2-49 2-49 2-49 2-49	3-Ptr FG-FGA 1-4 1-3 2-5 1-4 0-0 0-0 1-2 0-1 1-1 1-1 7-20 225 48 -11 36 5-16 75	FT-FTA 0-0 0-0 2-2 0-0 6-8 3-3 3-6 1-2 0-0 15-21 0% Gr 4% Gr	Rc Off 0 0 0 2 0 0 2 0 0 0 1 5 sume:	bound Def 1 3 6 2 10 3 2 1 1 30 2 21-49 7-20	Is Tot 1 3 6 2 12 3 4 1 1 2 35 4 35	PF 2 0 3 3 1 2 1 1 2 1 15 5.0% 1.4%	5 7 14 7 10 5 8 3 5 64	4 0 1 1 0 2 5 1 1 1 1 5	1 1 1 1 2 0 1 2 0 1 1 10	0 0 0 1 0 1 0 2	1 1 1 1 1 1 1 1 1 1 1 1 1 1 1 1 1 1 1	M 2 2 2 2 2 2 1 1 1 1 2 0 Dead 8kbos

## Men's Basketball Game Notes

Contact: AARON LEAVITT Aaron.Leavitt@valpo.edu **Office:** 219.464.6953 **Cell:** 219.476.6680 www.valpoathletics.com

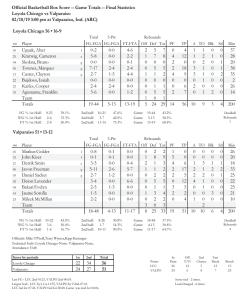
Valpo Sports Media Relations Athletics-Recreation Center 1009 Union Street Valparaiso IN 46383

### Game #24 Tuesday, Feb. 5, 2019 Valpo 69, Illinois State 53

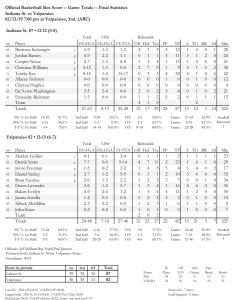
Official Basketball Box Score -- Game Totals -- Final Statistics

Va	lparaiso 69 • 13-11, 6-5	MVC														
				Total	3-Ptr			bound								
w.	Player				FG-FGA			Def		PF	TP		TO	Blk	Stl	Min
21	Derrik Smits		с	8-10	0-0	0-1	2	3	5	4	16	0	3	0	1	25
00	Javon Freeman		5	11-13	4-6	1-3	1	- 4	5	0	27	- 4	2	1	3	34
18	Daniel Sackey		8	2-6	0-3	0-0	0	2	2	1	- 4	6	-4	0	1	28
15	Markus Golder		5	3-13	2-7	0-0	0	1	1	1	8	1	0	0	0	28
33	John Kiser		5	2-6	2-4	0-0	0	7	7	0	6	3	1	1	3	36
12	Deion Lavender			0-1	0-0	2-2	2	1	3	1	2	0	0	0	0	10
)4	Bakari Evelyn			2-5	2-3	0-0		3	3	1	6	3	1	0		
11	Langston Stalling			0-0	0-0	0-0	0		0	0	0	0	0	0	0	0+
14	Jaume Sorolla			0-1	0-0	0-0	0	3			0		0		0	12
23	Mileek McMillan			0-0	0-0	0-0	0	0	0	2	0	1	1	0	- 0	6
-	Team Totals			28-55	10-23	3-6	0	24	0 29	13	69	18	12	2	8	200
	FT % 1st Half: 3-5	60.0%	2	nd half:	0-1 0.	0% Gd	ime:	3-6		60.0%						0
IIIi	nois St. 53 • 14-10, 7-4	MVC														
		MVC		Total	3-Ptr	les est		bound		D.C.	ml		750			Lac
***	Player	MVC		FG-FGA	FG-FGA		Off	Def	Tot	PF	TP		то	Blk	Stl	Min
949 10	Player Phil Fayne	MVC	f	FG-FGA 3-7	FG-FGA 0-0	2-3	Off 1	Def 1	Tot 2	5	8	0	0	0	0	16
10 12	Player Phil Fayne Zach Copeland	MVC	8	FG-FGA 3-7 5-10	FG-FGA 0-0 4-7	2-3 3-4	Off 1 0	Def 1 2	Tot 2 2	5	8 17	0	0	0	0	16 28
10 12	Player Phil Fayne Zach Copeland Keyshawn Evans	MVC	s s	FG-FGA 3-7 5-10 2-7	FG-FGA 0-0 4-7 2-7	2-3 3-4 0-0	Off 1 0 0	Def 1 2 1	Tot 2 2 1	5 1 0	8 17 6	0300	0 5 5	0 0 0	0300	16 28 31
10 12 13 22	Player Phil Fayne Zach Copeland Keyshawn Evans Matt Chastain	MVC	s s s	FG-FGA 3-7 5-10 2-7 1-3	FG-FGA 0-0 4-7 2-7 0-2	2-3 3-4 0-0 0-0	Off 1 0 0 1	Def 1 2 1 3	Tot 2 2 1 4	5 1 0 2	8 17 6 2	0 3 0 2	0 5 5 1	0 0 0 0	0 3 0 1	16 28 31 30
10 12 13 13 13	Player Phil Fayne Zach Copeland Keyshawn Evans Matt Chastain Milik Yarbrough	MVC	s s	FG-FGA 3-7 5-10 2-7 1-3 4-11	FG-FGA 0-0 4-7 2-7	2-3 3-4 0-0 0-0 1-2	Off 1 0 1 1 0	Def 1 2 1 3 5	Tot 2 2 1 4 5	5 1 0	8 17 6 2 9	0 3 0 2 3	0 5 5 1 3	0 0 0 0	0 3 0 1 2	16 28 31
10 12 13 13 13 12 10	Player Phil Fayne Zach Copeland Keyshawn Evans Matt Chastain Milk Yarbrough Gassman, Isaac	MVC	s s s	FG-FGA 3-7 5-10 2-7 1-3	FG-PGA 0-0 4-7 2-7 0-2 0-5	2-3 3-4 0-0 0-0	Off 1 0 0 1	Def 1 2 1 3	Tot 2 2 1 4	5 1 0 2 2	8 17 6 2 9 6	0 3 0 2	0 5 5 1	0 0 0 0	0 3 0 1	16 28 31 30 27
10 12 13 52 13	Player Phil Fayne Zach Copeland Keyshawn Evans Matt Chastain Millk Yarbrough Gassman, Isaac Rey Idowu	MVC	s s s	FG-FGA 3-7 5-10 2-7 1-3 4-11 1-3	FG-FGA 0-0 4-7 2-7 0-2 0-5 0-1	2-3 3-4 0-0 0-0 1-2 4-5	Off 1 0 1 1 0 1	Def 1 2 1 3 5 2	Tot 2 2 1 4 5 3	5 1 0 2 2 1	8 17 6 2 9	0 3 0 2 3 0	0 5 5 1 3 0	0 0 0 0 0 0	0 3 0 1 2 1	16 28 31 30 27 26
10 12 13 52 13	Player Phil Fayne Zach Copeland Keyshawn Evans Matt Chastain Milk Yarbrough Gassman, Isaac	MVC	s s s	FG-FGA 3-7 5-10 2-7 1-3 4-11 1-3 1-1	FG-FGA 0-0 4-7 2-7 0-2 0-5 0-1 0-0	2.3 3.4 0.0 1.2 4.5 0.0	Off 1 0 1 0 1 0 1 0	Def 1 2 1 3 5 2 1	Tot 2 1 4 5 3 1	5 1 2 2 1 0	8 17 6 2 9 6 2	0 3 0 2 3 0 0	0 5 5 1 3 0	0 0 0 0 0 0	0 3 0 1 2 1 0	16 28 31 30 27 26 15
10 12 13 52 13	Player Phil Fayne Zach Copeland Keyshawn Evans Matt Chastain Milik Yarbrough Gassman, Isaac Rey Idowu William Tinsley	MVC	s s s	FG-FGA 3-7 5-10 2-7 1-3 4-11 1-3 1-1	FG-FGA 0-0 4-7 2-7 0-2 0-5 0-1 0-0	2.3 3.4 0.0 1.2 4.5 0.0	Off 1 0 1 0 1 0 1 0 0	Def 1 2 1 3 5 2 1 3	Tot 2 2 1 4 5 3 1 3	5 1 2 2 1 0 0	8 17 6 2 9 6 2	0 3 0 2 3 0 0	0 5 1 3 0 1 1	0 0 0 0 0 0	0 3 0 1 2 1 0	16 28 31 30 27 26 15
10 12 13 52 13	Player Phil Fayne Zach Copeland Keyshawn Evans Matt Chastain Milik Yarbough Gassman, Isaac Rey Idowu William Tinsley Team	40.0%	s s s	FG-FGA 3-7 5-10 2-7 1-3 4-11 1-3 1-1 1-3 18-45	FG-FGA 0-0 4-7 2-7 0-2 0-5 0-1 0-0 1-3	2-3 3-4 0-0 1-2 4-5 0-0 0-0 10-14	Off 1 0 1 0 1 0 0 0 0 3	Def 1 2 1 3 5 2 1 3 2 2	Tot 2 1 4 5 3 1 3 2 23	5 1 2 2 1 0 0	8 17 6 2 9 6 2 3	0 3 0 2 3 0 0 0 0	0 5 5 1 3 0 1 1 1 1	0 0 0 0 0 0 1	0 3 0 1 2 1 0 0 7	16 28 31 30 27 26 15 27
10 12 13 13 13 13 13 23	Player Phal Fayne Zach Copeland Keyshawn Evans Milki Yarbrough Gassman, Isaac Rey Idowu William Tinsley Team Totals FG % Ist Half. 8-20 36 % Ist Half. 4-12	40.0%	8 8 8 8 2 2	FG-FGA 3-7 5-10 2-7 1-3 4-11 1-3 1-1 1-3 18-45 ad half 1 ad half 2	FG-FGA 0-0 4-7 2-7 0-2 0-5 0-1 0-0 1-3 7-25 0-25 40. -13 23.	2-3 3-4 0-0 1-2 4-5 0-0 0-0 10-14 0% Ga 1% Ga	Off 1 0 1 0 1 0 1 0 0 3 me: me:	Def 1 2 1 3 5 2 1 3 2 20 18-45 7-25	Tot 2 1 4 5 3 1 3 2 23	5 1 0 2 2 1 0 0 0 11 11 00% 8.0%	8 17 6 2 9 6 2 3	0 3 0 2 3 0 0 0 0	0 5 5 1 3 0 1 1 1 1	0 0 0 0 0 0 1	0 3 0 1 2 1 0 0 7	16 28 31 30 27 26 15 27 200 Deadhall Rebourd
10 02 03 52 00 13 23	Player Phal Fayne Zach Copeland Keyshawn Evans Matt Chastain Mille Yarbrough Gassman, Isaac Rey Idowu William Tinsley Team Totals FG % 1st Half. 8-20	40.0%	8 8 8 8 2 2	FG-FGA 3-7 5-10 2-7 1-3 4-11 1-3 1-1 1-3 18-45 ad half 1 ad half 2	FG-FGA 0-0 4-7 2-7 0-2 0-5 0-1 0-0 1-3 7-25 0-25 40. -13 23.	2-3 3-4 0-0 1-2 4-5 0-0 0-0 10-14 0% Ga 1% Ga	Off 1 0 1 0 1 0 1 0 0 3 me: me:	Def 1 2 1 3 5 2 1 3 2 20 18-45	Tot 2 1 4 5 3 1 3 2 23	5 1 0 2 2 1 0 0 0 11	8 17 6 2 9 6 2 3	0 3 0 2 3 0 0 0 0	0 5 5 1 3 0 1 1 1 1	0 0 0 0 0 0 1	0 3 0 1 2 1 0 0 7	16 28 31 30 27 26 15 27 200 Deathall
10 12 13 13 13 13 13 23	Player Phal Fayne Zach Copeland Keyshawn Evans Milki Yarbrough Gassman, Isaac Rey Idowu William Tinsley Team Totals FG % Ist Half. 8-20 36 % Ist Half. 4-12	40.0% 33.3% 66.7%	8 8 8 2 2 2 2	FG-FGA 3-7 5-10 2-7 1-3 4-11 1-3 1-1 1-3 1-1 1-3 18-45 nd half 1 ad half 2 ad half	FG-FGA 0-0 4-7 2-7 0-2 0-5 0-1 0-0 1-3 7-25 0-25 40. -13 23.	2-3 3-4 0-0 1-2 4-5 0-0 0-0 10-14 0% Ga 1% Ga	Off 1 0 1 0 1 0 1 0 0 3 me: me:	Def 1 2 1 3 5 2 1 3 2 20 18-45 7-25	Tot 2 1 4 5 3 1 3 2 23	5 1 0 2 2 1 0 0 0 11 11 00% 8.0%	8 17 6 2 9 6 2 3	0 3 0 2 3 0 0 0 0	0 5 5 1 3 0 1 1 1 1	0 0 0 0 0 0 1	0 3 0 1 2 1 0 0 7	16 28 31 30 27 26 15 27 200 Deadhall Rebourd
10 10 12 13 13 13 23	Player Phil Fayne Zach Copeland Kcyshawn Evans Matt Charain Matt Charain Matt Yarbough Gassman, Isaac Rey Idowu William Tinnley Team Totals FC % In Unit. 4-12 FC % %	40.0% 33.3% 66.7% ess, Ervin 1	g g g g g g g g g g g g g g g g g g g	FG-FGA 3-7 5-10 2-7 1-3 4-11 1-3 1-1 1-3 18-45 ad half 1 ad half 2 ad half 3	FG-FGA 0-0 4-7 2-7 0-2 0-5 0-1 0-0 1-3 7-25 0-25 40. -13 23.	2-3 3-4 0-0 1-2 4-5 0-0 0-0 10-14 0% Ga 1% Ga	Off 1 0 1 0 1 0 1 0 0 3 me: me:	Def 1 2 1 3 5 2 1 3 2 20 18-45 7-25	Tot 2 1 4 5 3 1 3 2 23	5 1 0 2 2 1 0 0 0 11 11 00% 8.0%	8 17 6 2 9 6 2 3	0 3 0 2 3 0 0 0 0	0 5 5 1 3 0 1 1 1 1	0 0 0 0 0 0 1	0 3 0 1 2 1 0 0 7	16 28 31 30 27 26 15 27 200 Deadhall Rebourd
10 12 13 13 13 13 13 23 23	Player Phil Fayne Zach Copeland Keyshawn Fuans Matt Chastain Milk Yarbough Gasman, Isaac Rey Idowu William Tinsley Team William Tinsley Team PG % to Hulfi & 20 PG % to Hulfi & 20 PG % to Hulfi & 20 PG % to Hulfi & 40 PG % % to Hulfi & 40 PG	40.0% 33.3% 66.7% ess, Ervin 1	g g g g g g g g g g g g g g g g g g g	FG-FGA 3-7 5-10 2-7 1-3 4-11 1-3 1-1 1-3 18-45 ad half 1 ad half 2 ad half 3	FG-FGA 0-0 4-7 2-7 0-2 0-5 0-1 0-0 1-3 7-25 0-25 40. -13 23.	2-3 3-4 0-0 1-2 4-5 0-0 0-0 10-14 0% Ga 1% Ga	Off 1 0 1 0 1 0 1 0 0 3 me: me:	Def 1 2 1 3 5 2 1 3 2 20 18-45 7-25	Tot 2 1 4 5 3 1 3 2 23	5 1 0 2 2 1 0 0 0 11 11 00% 8.0%	8 17 6 2 9 6 2 3	0 3 0 2 3 0 0 0 0	0 5 5 1 3 0 1 1 1 1	0 0 0 0 0 0 1	0 3 0 1 2 1 0 0 7	16 28 31 30 27 26 15 27 200 Deadhall Rebourd
in i	Player Phil Fayne Zach Copeland Kcyshawn Frans Matt Chastain Milk Yarbough Gassman, Isaac Rey Idovu William Tinsley Team Totals PG's to Half. #20 SIG's to Half. #20 SIG's to Half. #20 SIG's to Half. #20 SIG's Lin Half. #20 S	40.0% 33.3% 66.7% 28. Ervin <sup>1</sup> 2. Illinois S	g g g 2 2 2 Wilso t-No	FG-FGA 3-7 5-10 2-7 1-3 4-11 1-3 1-1 1-3 1-1 1-3 1-1 1-3 1-1 1-3 1-4 1-6 	FG-FGA 0-0 4-7 2-7 0-2 0-5 0-1 0-0 1-3 7-25 0-25 40 -13 23 6-8 75	2-3 3-4 0-0 1-2 4-5 0-0 0-0 10-14 0% Ga 1% Ga	Off 1 0 1 0 1 0 1 0 0 3 me: me:	Def 1 2 1 3 5 2 1 3 2 20 18-45 7-25	Tot 2 1 4 5 3 1 3 2 23	5 1 0 2 2 1 1 0 0 0 0 11 11 10% 88.0%	8 17 6 2 9 6 2 3 53	0 3 0 2 3 0 0 0 8	0 5 5 1 3 0 1 1 1 1 1 7	0 0 0 0 0 0 0 1	0 3 0 1 2 1 0 0 7	16 28 31 30 27 26 15 27 200 Deadhall Rebourd
10 10 12 13 23 00 13 23 00 13 23 00 13 23 00 13 23 00 14 15 16 16 16 16 16 16 16 16 16 16	Player Phal Fayne Zach Copeland Kcyshawn Evans Mait Chatrain Miki Yarkovogh Gasman, Isaac Rey Idovu William Tinsley Team Totals PC's to Half. 4:20 PC's to	40.0% 33.3% 66.7% css, Ervin \ 2. Illinois S	g g g g g g g g g g g g g g g g g g g	FG-FGA 3-7 5-10 2-7 1-3 4-11 1-3 1-1 1-1	FG-FGA 0-0 4-7 2-7 0-2 0-5 0-1 0-0 1-3 7-25 0-25 40. -13 23.	2-3 3-4 0-0 1-2 4-5 0-0 0-0 10-14 0% Ga 1% Ga	Off 1 0 1 0 1 0 1 0 0 3 me: me:	Def 1 2 1 3 5 2 1 3 2 20 18-45 7-25	Tot 2 2 1 4 5 3 1 3 2 23	5 1 0 2 2 1 0 0 0 11 11 00% 8.0%	8 17 6 2 9 6 2 3	0 3 0 2 3 0 0 0 0 8	0 5 5 1 3 0 1 1 1 1	0 0 0 0 0 0 1	0 3 0 1 2 1 0 0 0 7	16 28 31 30 27 26 15 27 200 Deadhall Rebourd

## Game #25 Sunday, Feb. 10, 2019 Loyola 56, Valpo 51



### Game #26 Wednesday, Feb. 13, 2019 Indiana State 87, Valpo 82 (ot)



#### 2018-19 Valparaiso Men's Basketball Valparaiso Combined Team Statistics (as of Feb 13, 2019) All games

RECORD:	OVERALL	HOME	AWAY	NEUTRAL
ALL GAMES	13-13	7-6	5-5	1-2
CONFERENCE	6-7	3-4	3-3	0-0
NON-CONFERENCE	7-6	4-2	2-2	1-2

					Total		3-Poir	nt	F-Thro	w		Rebou	inds									
##	Player	gp-gs	min	avg	fg-fga	fg%	3fg-fga	3fg%	ft-fta	ft%	off	def	tot	avg	pf	dq	а	to	blk	stl	pts	avg
21	Derrik Smits	25-24	568	22.7	124-207	.599	0-1	.000	64-108	.593	51	101	152	6.1	72	2	20	51	29	12	312	12.5
35	Ryan Fazekas	17-17	459	27.0	69-152	.454	45-103	.437	27-33	.818	21	48	69	4.1	39	1	17	13	2	3	210	12.4
00	Javon Freeman	26-26	808	31.1	105-225	.467	23-77	.299	53-78	.679	32	82	114	4.4	56	1	56	42	10	46	286	11.0
05	Markus Golder	25-12	616	24.6	90-193	.466	23-67	.343	40-56	.714	32	60	92	3.7	43	0	25	31	6	21	243	9.7
04	Bakari Evelyn	25-14	726	29.0	72-214	.336	42-130	.323	33-44	.750	7	51	58	2.3	52	1	58	49	3	14	219	8.8
02	Deion Lavender	26-14	748	28.8	73-142	.514	9-31	.290	45-57	.789	10	117	127	4.9	24	0	112	54	2	21	200	7.7
03	Daniel Sackey	26-14	481	18.5	38-105	.362	7-29	.241	26-43	.605	3	38	41	1.6	29	0	52	42	0	20	109	4.2
14	Jaume Sorolla	20-1	331	16.6	33-64	.516	1-1	1.000	8-16	.500	18	45	63	3.2	45	2	10	21	23	8	75	3.8
23	Mileek McMillan	23-1	199	8.7	21-49	.429	9-26	.346	23-31	.742	11	25	36	1.6	40	0	6	17	2	3	74	3.2
33	John Kiser	23-7	315	13.7	17-39	.436	4-18	.222	12-15	.800	13	45	58	2.5	27	1	19	8	2	10	50	2.2
12	Langston Stalling	7-0	21	3.0	0-7	.000	0-3	.000	4-4	1.000	1	3	4	0.6	3	0	1	0	1	0	4	0.6
01	Micah Bradford	1-0	3	3.0	0-0	.000	0-0	.000	0-0	.000	0	0	0	0.0	0	0	0	1	0	0	0	0.0
	Team										30	28	58					14				
	Total	26	5275		642-1397	.460	163-486	.335	335-485	.691	229	643	872	33.5	430	8	376	343	80	158	1782	68.5
	Opponents	26	5277		624-1449	.431	171-515	.332	314-445	.706	243	607	850	32.7	441	10	313	330	71	179	1733	66.7

TEAM STATISTICS	VALPO	OPP	_	Date	Opponent		Score	Att.
SCORING	1782	1733		11/06/18	CONCORDIACHICAGO	W	121-65	2098
Points per game	68.5	66.7	!	11/15/18	vs Western Ky.	L	71-83	3620
Scoring margin	+1.9	-	!	11/16/18	vs Monmouth	W	64-53	2830
FIELDGOALS-ATT	642-1397	624-1449	!	11/18/18	vs Wake Forest	L	63-69	639
Field goal pct	.460	.431		11/21/18	SIUE	Wot	75-70	1940
3 POINT FG-ATT	163-486	171-515		11/24/18	at West Virginia	L	76-88	9188
3-point FG pct	.335	.332		11/28/18	at UNLV	W	72-64	7587
3-pt FG made per game	6.3	6.6		12/02/18	UC RIVERSIDE	W	82-73	2112
FREE THROWS-ATT	335-485	314-445		12/04/18	HIGHPOINT	L	53-55	2479
Free throw pct	.691	.706		12/08/18	at George Washington	W	82-79	2107
F-Throws made per game	12.9	12.1		12/17/18	BALL ST.	L	61-77	3636
REBOUNDS	872	850		12/19/18	at Texas A&M	L	49-71	6684
Rebounds per game	33.5	32.7		12/29/18	PURDUE NORTHWEST	W	97-61	1925
Rebounding margin	+0.8	-	*	01/02/19	ILLINOISST.	W	58-56	3818
ASSISTS	376	313	*	01/05/19	at Missouri State	W	82-66	4179
Assists per game	14.5	12.0	*	01/08/19	BRADLEY	W	61-50	2535
TURNOVERS	343	330	*	1/12/19	at Southern Illinois	W	65-61	4671
Turnovers per game	13.2	12.7	*	01/15/19	at Loyola Chicago	L	54-71	3412
Turnover margin	-0.5	-	*	01/19/19	UNI	W	75-66	3160
Assist/turnover ratio	1.1	0.9	*	01/23/19	at Indiana St.	L	53-70	3460
STEALS	158	179	*	01/26/19	DRAKE	L	59-70	4160
Steals per game	6.1	6.9	*	01/29/19	MISSOURISTATE	Lot	54-55	1333
BLOCKS	80	71	*	2/2/19	at Evansville	L	53-64	5805
Blocks per game	3.1	2.7	*	02/05/19	at Illinois St.	W	69-53	4662
ATTENDANCE	37358	58844	*	02/10/19	LOYOLACHICAGO	L	51-56	5148
Home games-Avg/Game	13-2874	10-5176	*	02/13/19	INDIANAST.	Lot	82-87	3014
Neutral site-Avg/Game	-	3-2363						
			!	- Myrtle Bead	h Invitational (Conway, S.C.)			
Score by Periods 1st	2nd OT To	otals		•	alley Conference game			

Score by Periods	1st	2nd	ОТ	Totals
Valparaiso	854	905	23	1782
Opponents	794	915	24	1733

\* - Missouri Valley Conference game

#### 2018-19 Valparaiso Men's Basketball Valparaiso Combined Team Statistics (as of Feb 13, 2019) Conference games only

RECORD:	OVERALL	HOME	AWAY	NEUTRAL
ALL GAMES	6-7	3-4	3-3	0-0
CONFERENCE	6-7	3-4	3-3	0-0
NON-CONFERENCE	0-0	0-0	0-0	0-0

					Total		3-Poi	nt	F-Thro	w	l	Rebou	nds									
##	Player	gp-gs	min	avg	fg-fga	fg%	3fg-fga	3fg%	ft-fta	ft%	off	def	tot	avg	pf	dq	а	to	blk	stl	pts	avg
21	Derrik Smits	12-12	260	21.7	54-96	.563	0-1	.000	39-69	.565	25	42	67	5.6	34	1	11	24	9	5	147	12.3
00	Javon Freeman	13-13	418	32.2	51-116	.440	12-40	.300	25-36	.694	13	50	63	4.8	27	1	26	22	7	24	139	10.7
35	Ryan Fazekas	4-4	95	23.8	13-30	.433	12-23	.522	4-4	1.000	3	7	10	2.5	9	0	1	3	1	0	42	10.5
05	Markus Golder	12-11	314	26.2	39-95	.411	10-33	.303	21-30	.700	12	32	44	3.7	24	0	12	13	2	9	109	9.1
02	Deion Lavender	13-2	338	26.0	36-70	.514	4-11	.364	21-28	.750	6	61	67	5.2	11	0	42	24	1	5	97	7.5
04	Bakari Evelyn	13-2	350	26.9	29-89	.326	21-58	.362	10-14	.714	2	27	29	2.2	26	1	18	19	2	6	89	6.8
03	Daniel Sackey	13-13	323	24.8	27-67	.403	6-18	.333	16-27	.593	3	20	23	1.8	23	0	33	26	0	14	76	5.8
14	Jaume Sorolla	13-1	236	18.2	24-41	.585	1-1	1.000	6-11	.545	7	33	40	3.1	30	1	7	15	18	4	55	4.2
23	Mileek McMillan	13-0	91	7.0	9-20	.450	5-15	.333	9-9	1.000	4	13	17	1.3	19	0	3	9	0	1	32	2.5
33	John Kiser	13-7	223	17.2	10-29	.345	4-17	.235	6-6	1.000	7	29	36	2.8	20	1	15	4	1	7	30	2.3
12	Langston Stalling	3-0	2	0.7	0-1	.000	0-1	.000	0-0	.000	0	0	0	0.0	0	0	0	0	0	0	0	0.0
	Team										17	9	26					13				
	Total	13	2650		292-654	.446	75-218	.344	157-234	.671	99	323	422	32.5	223	5	168	172	41	75	816	62.8
	Opponents	13	2650		284-683	.416	88-258	.341	169-226	.748	106	298	404	31.1	205	5	150	154	42	88	825	63.5

TEAM STATISTICS		,	VALP	0	OPP
SCORING			81	6	825
Points per game			62.	8	63.5
Scoring margin			-0.	7	-
FIELDGOALS-ATT		2	292-65	4 2	84-683
Field goal pct			.44	6	.416
3 POINT FG-ATT			75-21	8	88-258
3-point FG pct			.34	4	.341
3-pt FG made per game	Э		5.	8	6.8
FREE THROWS-ATT		1	157-23	4 1	69-226
Free throw pct			.67	1	.748
F-Throws made per gar	ne		12.	1	13.0
REBOUNDS			42	2	404
Rebounds per game			32.	5	31.1
Rebounding margin			+1.	4	-
ASSISTS			16	8	150
Assists per game			12.	9	11.5
TURNOVERS			17	2	154
Turnovers per game			13.	2	11.8
Turnover margin			-1.	4	-
Assist/turnover ratio			1.	0	1.0
STEALS			7	5	88
Steals per game			5.	8	6.8
BLOCKS			4	1	42
Blocks per game			3.	2	3.2
ATTENDANCE			2316	8	26189
Home games-Avg/Gam	е		7-331	0	6-4365
Neutral site-Avg/Game				-	0-0
Score by Periods	1st	2nd	ОТ	Totals	
	394		16	816	
Opponents	351	452	22	825	

_	Date	Opponent		Score	Att.
*	01/02/19	ILLINOISST.	W	58-56	3818
*	01/05/19	at Missouri State	W	82-66	4179
*	01/08/19	BRADLEY	W	61-50	2535
*	1/12/19	at Southern Illinois	W	65-61	4671
*	01/15/19	at Loyola Chicago	L	54-71	3412
*	01/19/19	UNI	W	75-66	3160
*	01/23/19	at Indiana St.	L	53-70	3460
*	01/26/19	DRAKE	L	59-70	4160
*	01/29/19	MISSOURISTATE	Lot	54-55	1333
*	2/2/19	at Evansville	L	53-64	5805
*	02/05/19	at Illinois St.	W	69-53	4662
*	02/10/19	LOYOLACHICAGO	L	51-56	5148
*	02/13/19	INDIANAST.	Lot	82-87	3014

! - Myrtle Beach Invitational (Conway, S.C.) \* - Missouri Valley Conference game

#### 2018-19 Valparaiso Men's Basketball Valparaiso Team Game-by-Game (as of Feb 15, 2019) All games

#### **TEAM STATISTICS**

				Total		3-Point	ers	Free thr	ows		Rebou	nds								
Opponent	Date	Score		fg-fga	pct	3fg-fga	pct	ft-fta	pct	off	def	tot	avg	pf	а	t/o	blk	stl	pts	avg
CONCORDIA CHICAGO	11/06/18	121-65	W	43-66	.652	7-18	.389	28-38	.737	7	41	48	48.0	14	23	10	6	10	121	121.0
vs Western Ky.	11/15/18	71-83	L	24-61	.393	9-31	.290	14-18	.778	13	18	31	39.5	24	15	12	0	5	71	96.0
vs Monmouth	11/16/18	64-53	W	25-50	.500	7-22	.318	7-13	.538	8	25	33	37.3	15	14	18	1	6	64	85.3
vs Wake Forest	11/18/18	63-69	L	23-54	.426	4-19	.211	13-17	.765	9	20	29	35.2	19	13	11	0	6	63	79.8
SIUE	11/21/18	75-70	Wot	24-53	.453	6-17	.353	21-33	.636	12	24	36	35.4	17	14	13	3	5	75	78.8
at West Virginia	11/24/18	76-88	L	30-56	.536	9-20	.450	7-10	.700	6	22	28	34.2	20	19	14	6	3	76	78.3
at UNLV	11/28/18	72-64	W	26-70	.371	5-18	.278	15-18	.833	17	24	41	35.1	13	16	17	4	13	72	77.4
UC RIVERSIDE	12/02/18	82-73	W	33-55	.600	9-18	.500	7-10	.700	8	24	32	34.8	11	17	10	1	2	82	78.0
HIGH POINT	12/04/18	53-55	L	18-55	.327	3-22	.136	14-20	.700	12	24	36	34.9	9	10	9	7	7	53	75.2
at George Washington	12/08/18	82-79	W	30-56	.536	15-27	.556	7-11	.636	7	22	29	34.3	12	21	12	2	5	82	75.9
BALL ST.	12/17/18	61-77	L	20-50	.400	3-16	.188	18-23	.783	7	20	27	33.6	20	9	17	2	4	61	74.5
at Texas A&M	12/19/18	49-71	L	18-53	.340	3-22	.136	10-14	.714	9	21	30	33.3	20	12	16	1	8	49	72.4
PURDUE NORTHWEST	12/29/18	97-61	W	36-64	.563	8-18	.444	17-26	.654	15	35	50	34.6	13	25	12	6	9	97	74.3
ILLINOIS ST.	01/02/19	58-56	W	20-53	.377	7-21	.333	11-20	.550	10	24	34	34.6	14	9	14	1	8	58	73.1
at Missouri State	01/05/19	82-66	W	29-57	.509	12-24	.500	12-18	.667	9	34	43	35.1	22	19	13	1	3	82	73.7
BRADLEY	01/08/19	61-50	W	24-49	.490	8-22	.364	5-9	.556	7	31	38	35.3	18	18	18	3	8	61	72.9
at Southern Illinois	1/12/19	65-61	W	25-52	.481	4-15	.267	11-15	.733	7	21	28	34.9	15	13	7	4	7	65	72.5
at Loyola Chicago	01/15/19	54-71	L	17-40	.425	6-18	.333	14-17	.824	3	18	21	34.1	14	8	14	4	4	54	71.4
UNI	01/19/19	75-66	W	26-51	.510	7-16	.438	16-19	.842	12	22	34	34.1	16	17	14	2	4	75	71.6
at Indiana St.	01/23/19	53-70	L	19-45	.422	2-10	.200	13-16	.813	7	19	26	33.7	14	10	14	3	3	53	70.7
DRAKE	01/26/19	59-70	L	22-58	.379	2-16	.125	13-20	.650	9	25	34	33.7	21	14	13	6	8	59	70.1
MISSOURI STATE	01/29/19	54-55	Lot	19-49	.388	4-12	.333	12-20	.600	8	29	37	33.9	18	11	11	4	5	54	69.4
at Evansville	2/2/19	53-64	L	21-49	.429	2-10	.200	9-17	.529	2	26	28	33.6	17	8	11	2	6	53	68.7
at Illinois St.	02/05/19	69-53	W	28-55	.509	10-23	.435	3-6	.500	5	24	29	33.4	13	18	12	2	8	69	68.7
LOYOLA CHICAGO	02/10/19	51-56	L	18-48	.375	4-13	.308	11-17	.647	8	25	33	33.4	19	10	10	6	4	51	68.0
INDIANA ST.	02/13/19	82-87	Lot	24-48	.500	7-18	.389	27-40	.675	12	25	37	33.5	22	13	21	3	7	82	68.5
Valparaiso		1782		642-1397	.460	163-486	.335	335-485	.691	229	643	872	33.5	430	376	343	80	158	1782	68.5
Opponents		1733		624-1449	.431	171-515	.332	314-445	.706	243	607	850	32.7	441	313	330	71	179	1733	66.7

Games played: 26 Points/game: 68.5 FG Pct: 46.0 3FG Pct: 33.5 FT Pct: 69.1 Rebounds/game: 33.5 Assists/game: 14.5 Turnovers/game: 13.2 Assist/turnover ratio: 1.1 Steals/game: 6.1 Blocks/game: 3.1

#### 2018-19 Valparaiso Men's Basketball Valparaiso Points-Rebounds-Assists (as of Feb 15, 2019) All games

				00	01	02	03	04	05	11
Opponent	Date	Score		FREEMAN,JA	BRADFORD,M	LAVENDER,D	SACKEY,DAN	EVELYN, BAK	GOLDER,MAR	STALLING,I
CONCORDIA CHICAGO	11/06/18	121-65	W	22-4-4	DNP	9-3-5	13-4-3	12-5-5	16-5-1	4-3-1
vs Western Ky.	11/15/18	71-83	L	10-1-2	DNP	8-2-7	0-0-0	11-4-4	15-8-1	DNP
vs Monmouth	11/16/18	64-53	w	12-4-3	0-0-0	15-8-5	0-0-0	5-1-3	8-2-1	0-0-0
vs Wake Forest	11/18/18	63-69	L	11-2-1	DNP	6-5-6	2-0-0	3-2-4	5-3-0	DNP
SIUE	11/21/18	75-70	W	11-6-4	DNP	10-9-2	3-1-0	16-0-3	8-5-3	DNP
at West Virginia	11/24/18	76-88	1	9-2-1	DNP	5-6-10	2-0-2	10-4-4	13-5-0	DNP
at UNLV	11/28/18	72-64	W	9-2-3	DNP	9-4-3	4-3-0	13-1-5	10-3-2	DNP
UC RIVERSIDE	12/02/18	82-73	W	8-1-3	DNP	12-7-7	0-4-4	10-4-2	16-2-1	DNP
HIGH POINT	12/02/18	53-55	L	9-7-1	DNP	8-6-4	0-0-0	9-2-3	5-2-0	DNP
at George Washington	12/08/18	82-79	W	15-7-3	DNP	2-2-10	0-0-0	27-2-4	2-0-0	DNP
BALL ST.		61-77		7-4-1		8-1-2	4-1-3	4-3-1	14-4-0	DNP
	12/17/18	40.74	L	7-4-1	DNP	0-1-2 4-4-4			14-4-0	
at Texas A&M	12/19/18	49-71	L	9-4-0	DNP		0-1-1	10-1-2	4-3-1	0-1-0
PURDUE NORTHWEST	12/29/18	97-61	W	15-7-4	DNP	7-3-5	5-4-6	DNP	18-6-3	0-0-0
ILLINOIS ST.	01/02/19	58-56	W	5-6-2	DNP	8-4-3	0-1-1	8-2-1	10-7-0	DNP
at Missouri State	01/05/19	82-66	W	9-4-2	DNP	7-10-5	3-2-3	13-2-3	11-3-2	0-0-0
BRADLEY	01/08/19	61-50	W	17-2-0	DNP	8-5-5	3-3-6	6-4-3	9-8-1	DNP
at Southern Illinois	1/12/19	65-61	W	11-6-3	DNP	9-3-4	4-1-2	3-1-0	10-3-3	DNP
at Loyola Chicago	01/15/19	54-71	L	8-4-2	DNP	4-4-2	7-2-0	0-1-0	16-4-0	DNP
UNI	01/19/19	75-66	W	2-1-4	DNP	7-3-4	7-0-1	14-2-2	13-6-1	DNP
at Indiana St.	01/23/19	53-70	L	6-3-1	DNP	10-7-2	0-2-1	1-0-0	14-3-2	DNP
DRAKE	01/26/19	59-70	L	9-4-4	DNP	2-9-3	13-2-4	8-6-1	3-4-0	DNP
MISSOURI STATE	01/29/19	54-55	L	12-15-1	DNP	8-5-4	10-3-2	11-0-2	DNP	DNP
at Evansville	2/2/19	53-64	L	12-6-0	DNP	4-5-2	10-2-2	3-3-2	12-2-1	0-0-0
at Illinois St.	02/05/19	69-53	W	27-5-4	DNP	2-3-0	4-2-6	6-3-3	8-1-1	0-0-0
LOYOLA CHICAGO	02/10/19	51-56	L	17-2-2	DNP	12-5-4	5-2-2	5-1-0	0-2-0	DNP
INDIANA ST.	02/13/19	82-87	L	4-5-1	DNP	16-4-4	10-1-3	11-4-1	3-1-1	DNP
•	-			14	21	23	33	35		
Opponent	Date	Score		SOROLLA, JA	SMITS,DERR	MCMILLAN,M	KISER, JOHN	FAZEKAS,RY	-	
CONCORDIA CHICAGO				DNP	18-7-0	227	670	18-7-0		
	11/06/18		W		10 7 0	3-3-2	6-7-2			
	11/15/18	71-83	L	DNP	4-2-0	7-3-0	2-2-0	14-4-1		
vs Monmouth	11/15/18 11/16/18	71-83 64-53		DNP DNP	4-2-0 7-7-1	7-3-0 0-1-0	2-2-0 4-3-1	14-4-1 13-4-0		
vs Monmouth vs Wake Forest	11/15/18 11/16/18 11/18/18	71-83 64-53 63-69	L	DNP DNP DNP	4-2-0 7-7-1 23-7-1	7-3-0 0-1-0 6-0-0	2-2-0 4-3-1 0-2-0	14-4-1 13-4-0 7-5-1		
vs Monmouth vs Wake Forest	11/15/18 11/16/18 11/18/18 11/21/18	71-83 64-53	L W	DNP DNP	4-2-0 7-7-1 23-7-1 10-8-1	7-3-0 0-1-0 6-0-0 6-0-0	2-2-0 4-3-1	14-4-1 13-4-0		
vs Monmouth vs Wake Forest SIUE	11/15/18 11/16/18 11/18/18 11/21/18 11/24/18	71-83 64-53 63-69 75-70 76-88	L W L	DNP DNP DNP DNP DNP DNP	4-2-0 7-7-1 23-7-1	7-3-0 0-1-0 6-0-0	2-2-0 4-3-1 0-2-0	14-4-1 13-4-0 7-5-1		
vs Monmouth vs Wake Forest SIUE at West Virginia	11/15/18 11/16/18 11/18/18 11/21/18 11/24/18 11/28/18	71-83 64-53 63-69 75-70 76-88 72-64	L W L W	DNP DNP DNP DNP DNP DNP	4-2-0 7-7-1 23-7-1 10-8-1 20-7-0	7-3-0 0-1-0 6-0-0 6-0-0 2-3-0	2-2-0 4-3-1 0-2-0 1-0-0 0-0-0	14-4-1 13-4-0 7-5-1 10-5-1 15-0-2		
vs Monmouth vs Wake Forest SIUE at West Virginia at UNLV	11/15/18 11/16/18 11/18/18 11/21/18 11/24/18 11/28/18	71-83 64-53 63-69 75-70 76-88 72-64	L W L W	DNP DNP DNP DNP	4-2-0 7-7-1 23-7-1 10-8-1 20-7-0 20-12-2	7-3-0 0-1-0 6-0-0 6-0-0	2-2-0 4-3-1 0-2-0 1-0-0 0-0-0 DNP	14-4-1 13-4-0 7-5-1 10-5-1 15-0-2 5-9-1		
vs Monmouth vs Wake Forest SIUE at West Virginia at UNLV UC RIVERSIDE	11/15/18 11/16/18 11/18/18 11/21/18 11/24/18 11/28/18 12/02/18	71-83 64-53 63-69 75-70 76-88 72-64 82-73	L W W L W W	DNP DNP DNP DNP 2-3-0 2-0-0	4-2-0 7-7-1 23-7-1 10-8-1 20-7-0 20-12-2 18-6-0	7-3-0 0-1-0 6-0-0 6-0-0 2-3-0 DNP	2-2-0 4-3-1 0-2-0 1-0-0 0-0-0 DNP 2-1-0	14-4-1 13-4-0 7-5-1 10-5-1 15-0-2 5-9-1 14-2-0		
vs Monmouth vs Wake Forest SIUE at West Virginia at UNLV UC RIVERSIDE HIGH POINT	11/15/18 11/16/18 11/18/18 11/21/18 11/24/18 11/28/18 12/02/18 12/04/18	71-83 64-53 63-69 75-70 76-88 72-64 82-73 53-55	L W W L W	DNP DNP DNP DNP DNP 2-3-0	4-2-0 7-7-1 23-7-1 10-8-1 20-7-0 20-12-2 18-6-0 14-12-0	7-3-0 0-1-0 6-0-0 2-3-0 DNP DNP	2-2-0 4-3-1 0-2-0 1-0-0 0-0-0 DNP 2-1-0 DNP	14-4-1 13-4-0 7-5-1 10-5-1 15-0-2 5-9-1 14-2-0 8-4-2		
vs Monmouth vs Wake Forest SIUE at West Virginia at UNLV UC RIVERSIDE HIGH POINT at George Washington	11/15/18 11/16/18 11/18/18 11/21/18 11/24/18 11/28/18 12/02/18 12/04/18 12/08/18	71-83 64-53 63-69 75-70 76-88 72-64 82-73 53-55 82-79	L W U W W U W	DNP DNP DNP DNP 2-3-0 2-0-0 0-2-0 0-2-0 0-0-0	4-2-0 7-7-1 23-7-1 10-8-1 20-7-0 20-12-2 18-6-0 14-12-0 11-9-2	7-3-0 0-1-0 6-0-0 2-3-0 DNP DNP DNP 3-1-1	2-2-0 4-3-1 0-2-0 1-0-0 DNP 2-1-0 DNP DNP	14-4-1 13-4-0 7-5-1 10-5-1 15-0-2 5-9-1 14-2-0 8-4-2 22-8-1		
vs Monmouth vs Wake Forest SIUE at West Virginia at UNLV UC RIVERSIDE HIGH POINT at George Washington BALL ST.	11/15/18 11/16/18 11/18/18 11/21/18 11/24/18 11/28/18 12/02/18 12/02/18 12/08/18 12/08/18 12/17/18	71-83 64-53 63-69 75-70 76-88 72-64 82-73 53-55 82-79 61-77	L W L W W L W L	DNP DNP DNP DNP 2-3-0 2-0-0 0-2-0 0-2-0 0-0-0 3-6-1	4-2-0 7-7-1 23-7-1 10-8-1 20-7-0 20-12-2 18-6-0 14-12-0 11-9-2 2-1-0	7-3-0 0-1-0 6-0-0 2-3-0 DNP DNP DNP 3-1-1 0-1-0	2-2-0 4-3-1 0-2-0 1-0-0 DNP 2-1-0 DNP DNP 0-0-0	14-4-1 13-4-0 7-5-1 10-5-1 15-0-2 5-9-1 14-2-0 8-4-2 22-8-1 19-5-1		
vs Monmouth vs Wake Forest SIUE at West Virginia at UNLV UC RIVERSIDE HIGH POINT at George Washington BALL ST. at Texas A&M	11/15/18 11/16/18 11/18/18 11/21/18 11/24/18 11/28/18 12/02/18 12/02/18 12/04/18 12/08/18 12/17/18 12/19/18	71-83 64-53 63-69 75-70 76-88 72-64 82-73 53-55 82-79 61-77 49-71	L W U W W U U W L L	DNP DNP DNP DNP 2-3-0 2-0-0 0-2-0 0-2-0 0-0-0 3-6-1 2-3-0	4-2-0 7-7-1 23-7-1 10-8-1 20-7-0 20-12-2 18-6-0 14-12-0 11-9-2 2-1-0 8-6-1	7-3-0 0-1-0 6-0-0 2-3-0 DNP DNP DNP 3-1-1 0-1-0 6-1-0	2-2-0 4-3-1 0-2-0 1-0-0 DNP 2-1-0 DNP DNP 0-0-0 2-1-0	14-4-1 13-4-0 7-5-1 10-5-1 15-0-2 5-9-1 14-2-0 8-4-2 22-8-1 19-5-1 4-1-3		
vs Monmouth vs Wake Forest SIUE at West Virginia at UNLV UC RIVERSIDE HIGH POINT at George Washington BALL ST. at Texas A&M PURDUE NORTHWEST	11/15/18 11/16/18 11/18/18 11/21/18 11/24/18 11/28/18 12/02/18 12/02/18 12/08/18 12/17/18 12/19/18 12/19/18 12/29/18	71-83 64-53 63-69 75-70 76-88 72-64 82-73 53-55 82-79 61-77 49-71 97-61	L W W W W U U U U U	DNP DNP DNP 2-3-0 2-0-0 0-2-0 0-2-0 0-0-0 3-6-1 2-3-0 11-9-2	4-2-0 7-7-1 23-7-1 10-8-1 20-7-0 20-12-2 18-6-0 14-12-0 11-9-2 2-1-0 8-6-1 10-1-1	7-3-0 0-1-0 6-0-0 2-3-0 DNP DNP 3-1-1 0-1-0 6-1-0 9-6-0	2-2-0 4-3-1 0-2-0 1-0-0 DNP 2-1-0 DNP DNP 0-0-0 2-1-0 3-6-1	14-4-1 13-4-0 7-5-1 10-5-1 15-0-2 5-9-1 14-2-0 8-4-2 22-8-1 19-5-1 4-1-3 19-5-3		
vs Monmouth vs Wake Forest SIUE at West Virginia at UNLV UC RIVERSIDE HIGH POINT at George Washington BALL ST. at Texas A&M PURDUE NORTHWEST ILLINOIS ST.	11/15/18 11/16/18 11/18/18 11/21/18 11/24/18 11/28/18 12/02/18 12/02/18 12/08/18 12/17/18 12/19/18 12/19/18 12/29/18 01/02/19	71-83 64-53 63-69 75-70 76-88 72-64 82-73 53-55 82-79 61-77 49-71 97-61 58-56	L W W L W U U U U W W W	DNP DNP DNP 2-3-0 2-0-0 0-2-0 0-2-0 0-0-0 3-6-1 2-3-0 11-9-2 3-2-0	4-2-0 7-7-1 23-7-1 20-7-0 20-12-2 18-6-0 14-12-0 14-9-2 2-1-0 8-6-1 10-1-1 10-9-1	7-3-0 0-1-0 6-0-0 2-3-0 DNP DNP 3-1-1 0-1-0 6-1-0 9-6-0 0-0-0	2-2-0 4-3-1 0-2-0 1-0-0 DNP 2-1-0 DNP 0-0-0 2-1-0 3-6-1 0-0-0	14-4-1 13-4-0 7-5-1 10-5-1 15-0-2 5-9-1 14-2-0 8-4-2 22-8-1 19-5-1 4-1-3 19-5-3 14-2-1		
vs Monmouth vs Wake Forest SIUE at West Virginia at UNLV UC RIVERSIDE HIGH POINT at George Washington BALL ST. at Texas A&M PURDUE NORTHWEST ILLINOIS ST. at Missouri State	11/15/18 11/16/18 11/18/18 11/21/18 11/24/18 11/28/18 12/02/18 12/02/18 12/08/18 12/17/18 12/19/18 12/19/18 12/29/18 01/02/19 01/05/19	71-83 64-53 63-69 75-70 76-88 72-64 82-73 53-55 82-79 61-77 49-71 97-61 58-56 82-66	L W W U W U U U U U W W W W W	DNP DNP DNP 2-3-0 2-0-0 0-2-0 0-2-0 0-2-0 3-6-1 2-3-0 11-9-2 3-2-0 9-6-1	4-2-0 7-7-1 23-7-1 10-8-1 20-7-0 20-12-2 18-6-0 14-12-0 14-9-2 2-1-0 8-6-1 10-1-1 10-9-1 10-7-1	7-3-0 0-1-0 6-0-0 2-3-0 DNP DNP 3-1-1 0-1-0 6-1-0 9-6-0 0-0-0 0-2-0	2-2-0 4-3-1 0-2-0 1-0-0 DNP 2-1-0 DNP 0-0-0 2-1-0 3-6-1 0-0-0 2-2-2	14-4-1 13-4-0 7-5-1 10-5-1 15-0-2 5-9-1 14-2-0 8-4-2 22-8-1 19-5-1 4-1-3 19-5-3 14-2-1 18-3-0		
vs Monmouth vs Wake Forest SIUE at West Virginia at UNLV UC RIVERSIDE HIGH POINT at George Washington BALL ST. at Texas A&M PURDUE NORTHWEST ILLINOIS ST. at Missouri State BRADLEY	11/15/18 11/16/18 11/18/18 11/21/18 11/24/18 11/28/18 12/02/18 12/02/18 12/04/18 12/08/18 12/19/18 12/19/18 12/29/18 01/02/19 01/05/19 01/08/19	71-83 64-53 63-69 75-70 76-88 72-64 82-73 53-55 82-79 61-77 49-71 97-61 58-56 82-66 61-50	L W W L W W L L W W W W W W W	DNP DNP DNP DNP 2-3-0 2-0-0 0-2-0 0-2-0 0-2-0 0-2-0 3-6-1 2-3-0 11-9-2 3-2-0 9-6-1 6-3-2	4-2-0 7-7-1 23-7-1 20-7-0 20-12-2 18-6-0 14-12-0 11-9-2 2-1-0 8-6-1 10-1-1 10-9-1 10-7-1 6-1-1	7-3-0 0-1-0 6-0-0 2-3-0 DNP DNP 3-1-1 0-1-0 6-1-0 9-6-0 0-0-0 0-2-0 3-4-0	2-2-0 4-3-1 0-2-0 0-0-0 DNP 2-1-0 DNP 0-0-0 2-1-0 3-6-1 0-0-0 2-2-2 0-0-0	14-4-1 13-4-0 7-5-1 10-5-1 15-0-2 5-9-1 14-2-0 8-4-2 22-8-1 19-5-1 4-1-3 19-5-3 14-2-1 18-3-0 3-2-0		
vs Monmouth vs Wake Forest SIUE at West Virginia at UNLV UC RIVERSIDE HIGH POINT at George Washington BALL ST. at Texas A&M PURDUE NORTHWEST ILLINOIS ST. at Missouri State BRADLEY at Southern Illinois	11/15/18 11/16/18 11/18/18 11/21/18 11/24/18 11/28/18 12/02/18 12/02/18 12/02/18 12/08/18 12/17/18 12/19/18 12/29/18 01/02/19 01/02/19 01/08/19 1/12/19	71-83 64-53 63-69 75-70 76-88 72-64 82-73 53-55 82-79 61-77 49-71 97-61 58-56 82-66 61-50 65-61	L W L W U U U U U U U U U U U U U U U U	DNP DNP DNP DNP 2-3-0 2-3-0 0-2-0 0-2-0 0-0-0 3-6-1 2-3-0 11-9-2 3-2-0 9-6-1 6-3-2 7-1-0	4-2-0 7-7-1 23-7-1 10-8-1 20-7-0 20-12-2 18-6-0 14-12-0 11-9-2 2-1-0 8-6-1 10-1-1 10-7-1 6-1-1 16-8-1	7-3-0 0-1-0 6-0-0 2-3-0 DNP DNP 3-1-1 0-1-0 6-1-0 9-6-0 0-0-0 0-2-0 3-4-0 0-2-0	2-2-0 4-3-1 0-2-0 1-0-0 DNP 2-1-0 DNP 0-0-0 2-1-0 3-6-1 0-0-0 2-2-2 0-0-0 5-1-0	14-4-1 13-4-0 7-5-1 10-5-1 15-0-2 5-9-1 14-2-0 8-4-2 22-8-1 19-5-1 4-1-3 19-5-3 19-5-3 19-5-3 14-2-1 18-3-0 3-2-0 DNP		
vs Monmouth vs Wake Forest SIUE at West Virginia at UNLV UC RIVERSIDE HIGH POINT at George Washington BALL ST. at Texas A&M PURDUE NORTHWEST ILLINOIS ST. at Missouri State BRADLEY at Southern Illinois at Loyola Chicago	11/15/18 11/16/18 11/18/18 11/21/18 11/24/18 11/28/18 12/02/18 12/02/18 12/02/18 12/02/18 12/17/18 12/19/18 12/19/18 12/29/18 01/02/19 01/05/19 01/08/19 1/12/19 01/15/19	71-83 64-53 63-69 75-70 76-88 72-64 82-73 53-55 82-79 61-77 49-71 97-61 58-56 82-66 61-50 65-61 54-71	L W L W W U U W W U U W W W W W W U U U U	DNP DNP DNP 2-3-0 2-3-0 0-2-0 0-2-0 0-0-0 3-6-1 2-3-0 9-6-1 6-3-2 7-1-0 2-3-0	4-2-0 7-7-1 23-7-1 10-8-1 20-7-0 20-12-2 18-6-0 14-12-0 11-9-2 2-1-0 8-6-1 10-1-1 10-9-1 10-9-1 10-7-1 6-1-1 16-8-1 8-1-3	7-3-0 0-1-0 6-0-0 2-3-0 DNP DNP 3-1-1 0-1-0 6-1-0 9-6-0 0-0-0 0-2-0 3-4-0 0-2-0 9-1-0	2-2-0 4-3-1 0-2-0 1-0-0 DNP 2-1-0 DNP 0-0-0 2-1-0 3-6-1 0-0-0 2-2-2 0-0-0 5-1-0 0-1-1	14-4-1 13-4-0 7-5-1 10-5-1 15-0-2 5-9-1 14-2-0 8-4-2 22-8-1 19-5-1 4-1-3 19-5-3 19-5-3 19-5-3 19-5-3 14-2-1 18-3-0 3-2-0 DNP DNP		
vs Monmouth vs Wake Forest SIUE at West Virginia at UNLV UC RIVERSIDE HIGH POINT at George Washington BALL ST. at Texas A&M PURDUE NORTHWEST ILLINOIS ST. at Missouri State BRADLEY at Southern Illinois at Loyola Chicago UNI	11/15/18 11/16/18 11/18/18 11/21/18 11/24/18 11/28/18 12/02/18 12/02/18 12/02/18 12/08/18 12/17/18 12/19/18 12/19/18 12/29/18 01/02/19 01/05/19 01/08/19 1/12/19 01/15/19 01/19/19	71-83 64-53 63-69 75-70 76-88 72-64 82-73 53-55 82-79 61-77 49-71 97-61 58-56 82-66 61-50 65-61 54-71 75-66	L W W W W W U U W W W W W W W W W W W W	DNP DNP DNP 2-3-0 2-0-0 0-0-0 3-6-1 2-3-0 11-9-2 3-2-0 9-6-1 6-3-2 7-1-0 2-3-0 4-3-1	4-2-0 7-7-1 23-7-1 10-8-1 20-7-0 20-12-2 18-6-0 14-12-0 11-9-2 2-1-0 8-6-1 10-1-1 10-9-1 10-9-1 10-7-1 6-1-1 16-8-1 8-1-3 21-11-1	7-3-0 0-1-0 6-0-0 2-3-0 DNP DNP 3-1-1 0-1-0 6-1-0 9-6-0 0-0-0 0-2-0 3-4-0 0-2-0 9-1-0 0-0-0	2-2-0 4-3-1 0-2-0 1-0-0 DNP 2-1-0 DNP 0-0-0 2-1-0 3-6-1 0-0-0 2-2-2 0-0-0 5-1-0 0-1-1 7-6-3	14-4-1 13-4-0 7-5-1 10-5-1 15-0-2 5-9-1 14-2-0 8-4-2 22-8-1 19-5-1 4-1-3 19-5-3 14-2-1 18-3-0 3-2-0 DNP DNP DNP		
vs Monmouth vs Wake Forest SIUE at West Virginia at UNLV UC RIVERSIDE HIGH POINT at George Washington BALL ST. at Texas A&M PURDUE NORTHWEST ILLINOIS ST. at Missouri State BRADLEY at Southern Illinois at Loyola Chicago UNI at Indiana St.	11/15/18 11/16/18 11/18/18 11/21/18 11/24/18 11/28/18 12/02/18 12/02/18 12/04/18 12/08/18 12/17/18 12/19/18 12/19/18 12/29/18 01/02/19 01/05/19 01/05/19 01/15/19 01/15/19 01/12/19	71-83 64-53 63-69 75-70 76-88 72-64 82-73 53-55 82-79 61-77 49-71 97-61 58-56 82-66 82-66 82-66 61-50 65-61 54-71 75-66 53-70	L W L W L W L W V L W V L W V L W L W L	DNP DNP DNP 2-3-0 2-0-0 0-2-0 0-2-0 0-2-0 0-0-0 3-6-1 2-3-0 9-6-1 6-3-2 7-1-0 2-3-0 4-3-1 2-3-0 4-3-1 2-3-2	4-2-0 7-7-1 23-7-1 10-8-1 20-7-0 20-12-2 18-6-0 14-12-0 11-9-2 2-1-0 8-6-1 10-1-1 10-9-1 10-7-1 6-1-1 16-8-1 8-1-3 21-11-1 14-3-0	7-3-0 0-1-0 6-0-0 2-3-0 DNP DNP DNP 3-1-1 0-1-0 6-1-0 9-6-0 0-0-0 0-2-0 3-4-0 0-2-0 9-1-0 0-2-0 9-1-0 0-0-0 0-0-0	2-2-0 4-3-1 0-2-0 1-0-0 DNP 2-1-0 DNP 0-0-0 2-1-0 3-6-1 0-0-0 2-2-2 0-0-0 5-1-0 0-1-1 7-6-3 6-4-2	14-4-1 13-4-0 7-5-1 10-5-1 15-0-2 5-9-1 14-2-0 8-4-2 22-8-1 19-5-1 4-1-3 19-5-3 14-2-1 18-3-0 3-2-0 DNP DNP DNP DNP		
vs Monmouth vs Wake Forest SIUE at West Virginia at UNLV UC RIVERSIDE HIGH POINT at George Washington BALL ST. at Texas A&M PURDUE NORTHWEST ILLINOIS ST. at Missouri State BRADLEY at Southern Illinois at Loyola Chicago UNI at Indiana St. DRAKE	11/15/18 11/16/18 11/18/18 11/21/18 11/24/18 11/28/18 12/02/18 12/02/18 12/08/18 12/08/18 12/17/18 12/19/18 12/19/18 12/29/18 01/02/19 01/05/19 01/05/19 01/15/19 01/12/19 01/23/19 01/26/19	71-83 64-53 63-69 75-70 76-88 72-64 82-73 53-55 82-79 61-77 49-71 97-61 58-56 82-66 82-66 61-50 65-61 54-71 75-66 53-70 59-70	L W V V V V V V V V V V V V V V V V V V	DNP DNP DNP 2-3-0 2-0-0 0-2-0 0-2-0 0-0-0 3-6-1 2-3-0 9-6-1 6-3-2 7-1-0 2-3-0 4-3-1 2-3-0 4-3-1 2-3-2 13-4-1	4-2-0 7-7-1 23-7-1 20-7-0 20-12-2 18-6-0 14-12-0 11-9-2 2-1-0 8-6-1 10-1-1 10-9-1 10-7-1 6-1-1 16-8-1 8-1-3 21-11-1 14-3-0 DNP	7-3-0 0-1-0 6-0-0 2-3-0 DNP DNP DNP 3-1-1 0-1-0 6-1-0 9-6-0 0-0-0 0-2-0 3-4-0 0-2-0 9-1-0 0-2-0 9-1-0 0-0-0 0-0-0 7-1-0	2-2-0 4-3-1 0-2-0 1-0-0 DNP 2-1-0 DNP 0-0-0 2-1-0 3-6-1 0-0-0 2-2-2 0-0-0 5-1-0 0-1-1 7-6-3 6-4-2 4-2-1	14-4-1 13-4-0 7-5-1 10-5-1 15-0-2 5-9-1 14-2-0 8-4-2 222-8-1 19-5-1 4-1-3 19-5-3 14-2-1 18-3-0 3-2-0 DNP DNP DNP DNP DNP		
vs Monmouth vs Wake Forest SIUE at West Virginia at UNLV UC RIVERSIDE HIGH POINT at George Washington BALL ST. at Texas A&M PURDUE NORTHWEST ILLINOIS ST. at Missouri State BRADLEY at Southern Illinois at Loyola Chicago UNI at Indiana St. DRAKE MISSOURI STATE	11/15/18 11/16/18 11/18/18 11/21/18 11/24/18 11/28/18 12/02/18 12/02/18 12/02/18 12/04/18 12/08/18 12/19/18 12/19/18 12/29/18 01/02/19 01/05/19 01/02/19 01/05/19 01/15/19 01/15/19 01/23/19 01/23/19 01/29/19	71-83 64-53 63-69 75-70 76-88 72-64 82-73 53-55 82-79 61-77 49-71 97-61 58-56 82-66 61-50 65-61 54-71 75-66 53-70 59-70 54-55	L W L W V U W U U V V V V V V V V V U L U V V V V U U V U V	DNP DNP DNP 2-3-0 2-0-0 0-2-0 0-2-0 0-0-0 3-6-1 2-3-0 9-6-1 6-3-2 7-1-0 2-3-0 4-3-1 2-3-0 4-3-1 2-3-0 4-3-1 2-3-0 4-3-1 2-3-0	4-2-0 7-7-1 23-7-1 20-7-0 20-12-2 18-6-0 14-12-0 11-9-2 2-1-0 8-6-1 10-1-1 10-7-1 6-1-1 10-7-1 6-1-1 16-8-1 8-1-3 21-11-1 14-3-0 DNP 7-4-0	7-3-0 0-1-0 6-0-0 2-3-0 DNP DNP DNP 3-1-1 0-1-0 6-1-0 9-6-0 0-0-0 0-2-0 3-4-0 0-2-0 9-1-0 0-2-0 9-1-0 0-0-0 7-1-0 3-0-0	2-2-0 4-3-1 0-2-0 DNP 2-1-0 DNP DNP 0-0-0 2-1-0 3-6-1 0-0-0 2-2-2 0-0-0 5-1-0 0-1-1 7-6-3 6-4-2 4-2-1 0-1-2	14-4-1 13-4-0 7-5-1 10-5-1 15-0-2 5-9-1 14-2-0 8-4-2 222-8-1 19-5-1 4-1-3 19-5-3 14-2-1 18-3-0 3-2-0 DNP DNP DNP DNP DNP DNP		
vs Monmouth vs Wake Forest SIUE at West Virginia at UNLV UC RIVERSIDE HIGH POINT at George Washington BALL ST. at Texas A&M PURDUE NORTHWEST ILLINOIS ST. at Missouri State BRADLEY at Southern Illinois at Loyola Chicago UNI at Indiana St. DRAKE MISSOURI STATE at Evansville	11/15/18 11/16/18 11/18/18 11/21/18 11/24/18 11/28/18 12/02/18 12/02/18 12/02/18 12/04/18 12/08/18 12/19/18 12/19/18 12/19/18 12/29/18 01/02/19 01/05/19 01/05/19 01/05/19 01/15/19 01/15/19 01/23/19 01/26/19 01/29/19 2/2/19	$\begin{array}{c} 71-83\\ 64-53\\ 63-69\\ 75-70\\ 76-88\\ 72-64\\ 82-73\\ 53-55\\ 82-79\\ 61-77\\ 49-71\\ 97-61\\ 58-56\\ 82-66\\ 61-50\\ 65-61\\ 54-71\\ 75-66\\ 53-70\\ 59-70\\ 54-55\\ 53-64 \end{array}$	L W L W V U W U U V V V V V V V V V U L U V U V U U V U V	DNP DNP DNP DNP 2-3-0 2-0-0 0-2-0 0-0-0 3-6-1 2-3-0 11-9-2 3-2-0 9-6-1 6-3-2 7-1-0 2-3-0 4-3-1 2-3-2 13-4-1 3-6-0 2-0-0	4-2-0 7-7-1 23-7-1 10-8-1 20-7-0 20-12-2 18-6-0 14-12-0 11-9-2 2-1-0 8-6-1 10-1-1 10-9-1 10-7-1 6-1-1 10-9-1 10-7-1 6-1-1 16-8-1 8-1-3 21-11-1 16-8-1 8-1-3 21-11-1 14-3-0 DNP 7-4-0 10-4-1	7-3-0 0-1-0 6-0-0 2-3-0 DNP DNP 3-1-1 0-1-0 6-1-0 9-6-0 0-0-0 0-2-0 3-4-0 0-2-0 9-1-0 0-2-0 9-1-0 0-0-0 0-0-0 7-1-0 3-0-0 0-2-0	2-2-0 4-3-1 0-2-0 DNP 2-1-0 DNP 0-0-0 2-1-0 3-6-1 0-0-0 2-2-2 0-0-0 5-1-0 0-1-1 7-6-3 6-4-2 4-2-1 0-1-2 0-2-0	14-4-1 13-4-0 7-5-1 10-5-1 15-0-2 5-9-1 14-2-0 8-4-2 22-8-1 19-5-1 4-1-3 19-5-3 14-2-1 18-3-0 3-2-0 DNP DNP DNP DNP DNP DNP DNP DNP DNP		
vs Western Ky. vs Monmouth vs Wake Forest SIUE at West Virginia at UNLV UC RIVERSIDE HIGH POINT at George Washington BALL ST. at Texas A&M PURDUE NORTHWEST ILLINOIS ST. at Missouri State BRADLEY at Southern Illinois at Loyola Chicago UNI at Indiana St. DRAKE MISSOURI STATE at Evansville at Illinois St.	11/15/18 11/16/18 11/18/18 11/21/18 11/24/18 11/24/18 12/02/18 12/02/18 12/02/18 12/04/18 12/04/18 12/19/18 12/19/18 12/19/18 12/29/18 01/02/19 01/05/19 01/05/19 01/23/19 01/23/19 01/26/19 01/29/19 2/2/19 02/05/19	71-83 64-53 63-69 75-70 76-88 72-64 82-73 53-55 82-79 61-77 49-71 97-61 58-56 82-66 61-50 65-61 54-71 75-66 53-70 59-70 54-55 53-64 69-53	L W L W V U W U U V V V V V V V V V U L U V V V V U U V U V	DNP DNP DNP DNP 2-3-0 2-3-0 0-2-0 0-0-0 3-6-1 2-3-0 9-6-1 6-3-2 7-1-0 2-3-0 4-3-1 2-3-0 4-3-1 2-3-2 13-4-1 3-6-0 2-0-0 0-0-0 0-3-0	4-2-0 7-7-1 23-7-1 10-8-1 20-7-0 20-12-2 18-6-0 14-12-0 11-9-2 2-1-0 8-6-1 10-1-1 10-7-1 6-1-1 10-7-1 6-1-1 10-8-1 8-1-3 21-11-1 14-3-0 DNP 7-4-0 10-4-1 16-5-0	7-3-0 0-1-0 6-0-0 2-3-0 DNP DNP 3-1-1 0-1-0 6-1-0 9-6-0 0-0-0 0-2-0 3-4-0 0-2-0 9-1-0 0-0-0 0-0-0 0-0-0 7-1-0 3-0-0 0-2-0 0-0-0 7-1-0 3-0-0 0-2-0 0-0-1	2-2-0 4-3-1 0-2-0 1-0-0 DNP 2-1-0 DNP 0-0-0 2-1-0 3-6-1 0-0-0 2-2-2 0-0-0 5-1-0 0-1-1 7-6-3 6-4-2 4-2-1 0-1-2 0-2-0 6-7-3	14-4-1 13-4-0 7-5-1 10-5-1 15-0-2 5-9-1 14-2-0 8-4-2 22-8-1 19-5-1 4-1-3 19-5-3 14-2-1 18-3-0 3-2-0 DNP DNP DNP DNP DNP DNP DNP DNP DNP DNP		
vs Monmouth vs Wake Forest SIUE at West Virginia at UNLV UC RIVERSIDE HIGH POINT at George Washington BALL ST. at Texas A&M PURDUE NORTHWEST ILLINOIS ST. at Missouri State BRADLEY at Southern Illinois at Loyola Chicago UNI at Indiana St. DRAKE MISSOURI STATE at Evansville	11/15/18 11/16/18 11/18/18 11/21/18 11/24/18 11/28/18 12/02/18 12/02/18 12/02/18 12/04/18 12/08/18 12/19/18 12/19/18 12/19/18 12/29/18 01/02/19 01/05/19 01/05/19 01/05/19 01/15/19 01/15/19 01/23/19 01/26/19 01/29/19 2/2/19	$\begin{array}{c} 71-83\\ 64-53\\ 63-69\\ 75-70\\ 76-88\\ 72-64\\ 82-73\\ 53-55\\ 82-79\\ 61-77\\ 49-71\\ 97-61\\ 58-56\\ 82-66\\ 61-50\\ 65-61\\ 54-71\\ 75-66\\ 53-70\\ 59-70\\ 54-55\\ 53-64 \end{array}$	L W L W V U W U U V V V V V V V V V U L U V U V U U V U V	DNP DNP DNP DNP 2-3-0 2-0-0 0-2-0 0-0-0 3-6-1 2-3-0 11-9-2 3-2-0 9-6-1 6-3-2 7-1-0 2-3-0 4-3-1 2-3-2 13-4-1 3-6-0 2-0-0	4-2-0 7-7-1 23-7-1 10-8-1 20-7-0 20-12-2 18-6-0 14-12-0 11-9-2 2-1-0 8-6-1 10-1-1 10-9-1 10-7-1 6-1-1 10-9-1 10-7-1 6-1-1 16-8-1 8-1-3 21-11-1 16-8-1 8-1-3 21-11-1 14-3-0 DNP 7-4-0 10-4-1	7-3-0 0-1-0 6-0-0 2-3-0 DNP DNP 3-1-1 0-1-0 6-1-0 9-6-0 0-0-0 0-2-0 3-4-0 0-2-0 9-1-0 0-2-0 9-1-0 0-0-0 0-0-0 7-1-0 3-0-0 0-2-0	2-2-0 4-3-1 0-2-0 DNP 2-1-0 DNP 0-0-0 2-1-0 3-6-1 0-0-0 2-2-2 0-0-0 5-1-0 0-1-1 7-6-3 6-4-2 4-2-1 0-1-2 0-2-0	14-4-1 13-4-0 7-5-1 10-5-1 15-0-2 5-9-1 14-2-0 8-4-2 22-8-1 19-5-1 4-1-3 19-5-3 14-2-1 18-3-0 3-2-0 DNP DNP DNP DNP DNP DNP DNP DNP DNP		

#### 2018-19 Valparaiso Men's Basketball Valparaiso Game-by-Game Highs (as of Feb 15, 2019) All games

Opponent	Date	Score	Points	Rebounds	Assists	Steals	Blocked shots
CONCORDIA CHICAGO	11/06/18	121-65	22-Javon Freeman	7-John Kiser Derrik Smits Ryan Fazekas	5-Bakari Evelyn Deion Lavender	3-Javon Freeman	2-Mileek McMillan Derrik Smits
vs Western Ky.	11/15/18	71-83	15-Markus Golder	8-Markus Golder	7-Deion Lavender	2-Javon Freeman	None
rs Monmouth	11/16/18	64-53	15-Deion Lavender	8-Deion Lavender	5-Deion Lavender	2-Bakari Evelyn Javon Freeman	1-Derrik Smits
vs Wake Forest	11/18/18	63-69	23-Derrik Smits	7-Derrik Smits	6-Deion Lavender	2-Deion Lavender	None
SIUE	11/21/18	75-70	16-Bakari Evelyn	9-Deion Lavender	4-Javon Freeman	2-Javon Freeman Markus Golder	1-Markus Golder Derrik Smits John Kiser
at West Virginia	11/24/18	76-88	20-Derrik Smits	7-Derrik Smits	10-Deion Lavender	2-Javon Freeman	5-Derrik Smits
at UNLV	11/28/18	72-64	20-Derrik Smits	12-Derrik Smits	5-Bakari Evelyn	4-Deion Lavender Bakari Evelyn	2-Markus Golder
JC RIVERSIDE	12/02/18	82-73	18-Derrik Smits	7-Deion Lavender	7-Deion Lavender	1-Javon Freeman Daniel Sackey	1-Derrik Smits
HIGH POINT	12/04/18	53-55	14-Derrik Smits	12-Derrik Smits	4-Deion Lavender	3-Javon Freeman	2-Javon Freeman Derrik Smits Jaume Sorolla
at George Washington	12/08/18	82-79	27-Bakari Evelyn	9-Derrik Smits	10-Deion Lavender	2-Mileek McMillan Deion Lavender	2-Derrik Smits
BALL ST.	12/17/18	61-77	19-Ryan Fazekas	6-Jaume Sorolla	3-Daniel Sackey	2-Javon Freeman	1-Markus Golder Jaume Sorolla
at Texas A&M	12/19/18	49-71	10-Bakari Evelyn	6-Derrik Smits	4-Deion Lavender	3-Jaume Sorolla	1-Derrik Smits
PURDUE NORTHWEST	12/29/18	97-61	19-Ryan Fazekas	9-Jaume Sorolla	6-Daniel Sackey	3-Markus Golder	4-Derrik Smits
LLINOIS ST.	01/02/19	58-56	14-Ryan Fazekas	9-Derrik Smits	3-Deion Lavender	2-Bakari Evelyn Markus Golder Javon Freeman	1-Markus Golder
at Missouri State	01/05/19	82-66	18-Ryan Fazekas	10-Deion Lavender	5-Deion Lavender	2-Javon Freeman	1-Jaume Sorolla
BRADLEY	01/08/19	61-50	17-Javon Freeman	8-Markus Golder	6-Daniel Sackey	3-Javon Freeman	1-Javon Freeman Derrik Smits Bakari Evelyn
at Southern Illinois	1/12/19	65-61	16-Derrik Smits	8-Derrik Smits	4-Deion Lavender	2-Markus Golder Javon Freeman	1-Bakari Evelyn Javon Freeman Derrik Smits Jaume Sorolla
at Loyola Chicago	01/15/19	54-71	16-Markus Golder	4-Javon Freeman Markus Golder Deion Lavender	3-Derrik Smits	2-Deion Lavender	3-Jaume Sorolla
UNI	01/19/19	75-66	21-Derrik Smits	11-Derrik Smits	4-Javon Freeman Deion Lavender	2-Markus Golder	1-Derrik Smits Jaume Sorolla
at Indiana St.	01/23/19	53-70	14-Markus Golder Derrik Smits	7-Deion Lavender	2-Markus Golder Deion Lavender Jaume Sorolla John Kiser	1-John Kiser Javon Freeman Bakari Evelyn	2-Javon Freeman
DRAKE	01/26/19	59-70	13-Jaume Sorolla Daniel Sackey	9-Deion Lavender	4-Daniel Sackey Javon Freeman	4-Daniel Sackey	5-Jaume Sorolla
MISSOURI STATE	01/29/19	54-55	12-Javon Freeman	15-Javon Freeman	4-Deion Lavender	2-Javon Freeman Jaume Sorolla	3-Jaume Sorolla
at Evansville	2/2/19	53-64	12-Markus Golder Javon Freeman	6-Javon Freeman	2-Daniel Sackey Bakari Evelyn Deion Lavender	2-Bakari Evelyn Javon Freeman	1-Jaume Sorolla Derrik Smits
at Illinois St.	02/05/19	69-53	27-Javon Freeman	7-John Kiser	6-Daniel Sackey	3-John Kiser Javon Freeman	1-John Kiser Javon Freeman

### 2018-19 Valparaiso Men's Basketball Valparaiso Game-by-Game Highs (as of Feb 15, 2019) All games

Opponent	Date	Score	Points	Rebounds	Assists	Steals	Blocked shots
LOYOLA CHICAGO	02/10/19	51-56	17-Javon Freeman	9-John Kiser	4-Deion Lavender	2-Javon Freeman	3-Jaume Sorolla
INDIANA ST.	02/13/19	82-87	23-Derrik Smits	11-Derrik Smits	4-Deion Lavender	4-Daniel Sackey	1-Derrik Smits
							Markus Golder
							Ryan Fazekas

#### 2018-19 Valparaiso Men's Basketball Valparaiso Team Game-by-Game Comparison (as of Feb 15, 2019) All games

Opponent	1st	2nd	Score	Mar	Total FG	FG Pct	3-Pointers	3FG Pct	Free Throws	FT Pct	Rebo	unds	Assist	T/Over	Block	Steal	Fouls
CONCORDIA CHICAGO	63/31	58/34	121-65	+56	43-66/23-73	.652/.315	7-18/8-30	.389/.267	28-38/11-15	.737/.733	48/33	+15	23/15	10/18	6/0	10/7	14/27
Western Ky.	39/49	32/34	71-83	(12)	24-61/27-53	.393/.509	9-31/9-17	.290/.529	14-18/20-33	.778/.606	31/41	(10)	15/13	12/14	0/4	5/8	24/19
Monmouth	29/23	35/30	64-53	+11	25-50/21-53	.500/.396	7-22/4-18	.318/.222	7-13/7-9	.538/.778	33/30	+3	14/6	18/12	1/1	6/7	15/15
Wake Forest	30/33	33/36	63-69	(6)	23-54/23-52	.426/.442	4-19/7-16	.211/.438	13-17/16-22	.765/.727	29/37	(8)	13/13	11/15	0/0	6/3	19/16
SIUE	31/33	37/35	75-70	+5	24-53/29-63	.453/.460	6-17/4-21	.353/.190	21-33/8-15	.636/.533	36/39	(3)	14/10	13/15	3/1	5/7	17/27
West Virginia	36/39	40/49	76-88	(12)	30-56/32-65	.536/.492	9-20/7-17	.450/.412	7-10/17-22	.700/.773	28/35	(7)	19/17	14/7	6/2	3/6	20/11
UNLV	31/35	41/29	72-64	+8	26-70/27-66	.371/.409	5-18/3-17	.278/.176	15-18/7-9	.833/.778	41/45	(4)	16/10	17/25	4/7	13/8	13/19
UC RIVERSIDE	44/35	38/38	82-73	+9	33-55/26-59	.600/.441	9-18/10-23	.500/.435	7-10/11-13	.700/.846	32/24	+8	17/11	10/8	1/2	2/6	11/13
HIGH POINT	24/23	29/32	53-55	(2)	18-55/24-56	.327/.429	3-22/2-13	.136/.154	14-20/5-6	.700/.833	36/37	(1)	10/7	9/12	7/3	7/6	9/18
George Washington	42/44	40/35	82-79	+3	30-56/31-53	.536/.585	15-27/7-18	.556/.389	7-11/10-19	.636/.526	29/26	+3	21/17	12/10	2/3	5/9	12/13
BALL ST.	25/35	36/42	61-77	(16)	20-50/29-57	.400/.509	3-16/4-15	.188/.267	18-23/15-23	.783/.652	27/35	(8)	9/18	17/10	2/0	4/10	20/22
Texas A&M	18/34	31/37	49-71	(22)	18-53/26-53	.340/.491	3-22/9-26	.136/.346	10-14/10-18	.714/.556	30/38	(8)	12/13	16/16	1/5	8/8	20/15
PURDUE NORTHWEST	48/29	49/32	97-61	+36	36-64/22-63	.563/.349	8-18/9-26	.444/.346	17-26/8-15	.654/.533	50/26	+24	25/13	12/14	6/1	9/6	13/21
ILLINOIS ST.	26/26	32/30	58-56	+2	20-53/22-49	.377/.449	7-21/7-19	.333/.368	11-20/5-9	.550/.556	34/35	(1)	9/13	14/17	1/4	8/5	14/19
Missouri State	46/24	36/42	82-66	+16	29-57/23-63	.509/.365	12-24/6-29	.500/.207	12-18/14-22	.667/.636	43/32	+11	19/10	13/6	1/6	3/5	22/15
BRADLEY	31/18	30/32	61-50	+11	24-49/17-55	.490/.309	8-22/5-18	.364/.278	5-9/11-14	.556/.786	38/29	+9	18/7	18/14	3/3	8/9	18/16
Southern Illinois	32/25	33/36	65-61	+4	25-52/25-65	.481/.385	4-15/8-22	.267/.364	11-15/3-7	.733/.429	28/45	(17)	13/14	7/13	4/4	7/7	15/14
Loyola Chicago	23/33	31/38	54-71	(17)	17-40/24-45	.425/.533	6-18/8-15	.333/.533	14-17/15-19	.824/.789	21/26	(5)	8/15	14/11	4/1	4/8	14/14
UNI	36/30	39/36	75-66	+9	26-51/21-48	.510/.438	7-16/7-24	.438/.292	16-19/17-20	.842/.850	34/20	+14	17/11	14/10	2/4	4/9	16/16
Indiana St.	21/32	32/38	53-70	(17)	19-45/26-51	.422/.510	2-10/6-15	.200/.400	13-16/12-14	.813/.857	26/27	(1)	10/13	14/8	3/0	3/9	14/14
DRAKE	26/29	33/41	59-70	(11)	22-58/24-51	.379/.471	2-16/7-22	.125/.318	13-20/15-23	.650/.652	34/39	(5)	14/15	13/17	6/7	8/3	21/16
MISSOURI STATE	25/25	24/24	54-55	(1)	19-49/17-55	.388/.309	4-12/7-17	.333/.412	12-20/14-16	.600/.875	37/35	+2	11/6	11/10	4/4	5/2	18/17
Evansville	27/24	26/40	53-64	(11)	21-49/21-49	.429/.429	2-10/7-20	.200/.350	9-17/15-21	.529/.714	28/35	(7)	8/15	11/10	2/2	6/8	17/15
Illinois St.	41/24	28/29	69-53	+16	28-55/18-45	.509/.400	10-23/7-25	.435/.280	3-6/10-14	.500/.714	29/23	+6	18/8	12/17	2/1	8/7	13/11
LOYOLA CHICAGO	24/22	27/34	51-56	(5)	18-48/19-44	.375/.432	4-13/5-13	.308/.385	11-17/13-19	.647/.684	33/29	+4	10/10	10/9	6/3	4/4	19/14
INDIANA ST.	36/39	35/32	82-87	(5)	24-48/27-63	.500/.429	7-18/8-19	.389/.421	27-40/25-28	.675/.893	37/29	+8	13/13	21/12	3/3	7/12	22/24

Note: Game totals are displayed in the format TEAM/OPPONENT for each category

### Individual Career History

							Micah Bra	adford												
			Total		3-Point		F-Throw	s		Rebo	unds								Scori	ng
Season	gp-gs	min/avg	fg-fga	pct	fg-fga	pct	ft-fta	pct	off	def	tot	avg	pf	fo	ast	to	blk	stl	pts	avg
2016-17	33-11	461/14.0	46-149	.309	25-85	.294	14-25	.560	5	42	47	1.4	48	0	26	38	0	12	131	4.0
2017-18	31-0	507/16.4	55-161	.342	25-91	.275	24-49	.490	4	41	45	1.5	60	1	68	38	2	21	159	5.1
2018-19	1-0	3/3.0	0-0	.000	0-0	.000	0-0	.000	0	0	0	0.0	0	0	0	1	0	0	0	0.0
TOTAL	65-11	971/14.9	101-310	.326	50-176	.284	38-74	.514	9	83	92	1.4	108	1	94	77	2	33	290	4.5
		•				•		·				•								
							Bakari E	velyn												

			Total		3-Point		F-Throw	/s		Rebo	ounds								Scori	ng
Season	gp-gs	min/avg	fg-fga	pct	fg-fga	pct	ft-fta	pct	off	def	tot	avg	pf	fo	ast	to	blk	stl	pts	avg
2015-16*	18-0	88/4.9	7-23	.304	2-15	.133	8-8	1.000	2	7	9	0.5	14	0	4	8	0	0	24	1.3
2017-18	32-32	1006/31.4	140-312	.449	57-149	.383	65-85	.765	8	90	98	3.1	71	0	93	88	3	44	402	12.6
2018-19	25-14	726/29.0	72-214	.336	42-130	.323	33-44	.750	7	51	58	2.3	52	1	58	49	3	14	219	8.8
TOTAL	57-46	1732/30.4	212-526	.403	99-279	.355	98-129	.760	15	141	156	2.7	123	1	151	137	6	58	621	10.9
All*	75-46	1820/24.3	219-549	.399	101-294	.344	106-137	.774	17	148	165	2.2	137	1	155	145	6	58	645	8.6

\* Statistics from prior team/school

							Ryan Faz	zekas												
			Total		3-Point		F-Throw	s		Rebo	ounds								Scori	ng
Season	gp-gs	min/avg	fg-fga	pct	fg-fga	pct	ft-fta	pct	off	def	tot	avg	pf	fo	ast	to	blk	stl	pts	avg
2015-16*	25-12	511/20.4	46-124	.371	33-95	.347	14-19	.737	21	45	66	2.6	35	0	9	8	5	11	139	5.6
2016-17*	30-7	353/11.8	31-80	.388	22-59	.373	6-9	.667	0	33	33	1.1	28	0	9	5	2	11	90	3.0
2018-19	17-17	459/27.0	69-152	.454	45-103	.437	27-33	.818	21	48	69	4.1	39	1	17	13	2	3	210	12.4
TOTAL	17-17	459/27.0	69-152	.454	45-103	.437	27-33	.818	21	48	69	4.1	39	1	17	13	2	3	210	12.4
All*	72-36	1323/18.4	146-356	.410	100-257	.389	47-61	.770	42	126	168	2.3	102	1	35	26	9	25	439	6.1

\* Statistics from prior team/school

							Javon Fre	eeman												
			Total		3-Point		F-Throw	s		Rebo	unds								Scori	ing
Season	gp-gs	min/avg	fg-fga	pct	fg-fga	pct	ft-fta	pct	off	def	tot	avg	pf	fo	ast	to	blk	stl	pts	avg
2018-19 TOTAL	26-26 26-26	808/31.1 808/31.1	105-225 105-225	.467 .467	23-77 23-77	.299 .299	53-78 53-78	.679 .679	32 32	82 82	114 114	4.4 4.4	56 56	1 1	56 56	42 42	10 10	46 46		11.0 11.0

							Markus C	Golder												
			Total		3-Point		F-Throw	s		Rebo	ounds								Scori	ng
Season	gp-gs	min/avg	fg-fga	pct	fg-fga	pct	ft-fta	pct	off	def	tot	avg	pf	fo	ast	to	blk	stl	pts	avg
2017-18	32-5	724/22.6	109-221	.493	33-77	.429	54-65	.831	27	111	138	4.3	74	3	41	50	16	26	305	9.5
2018-19	25-12	616/24.6	90-193	.466	23-67	.343	40-56	.714	32	60	92	3.7	43	0	25	31	6	21	243	9.7
TOTAL	57-17	1340/23.5	199-414	.481	56-144	.389	94-121	.777	59	171	230	4.0	117	3	66	81	22	47	548	9.6

					John Kiser															
			Total		3-Point		F-Throws		Rebounds		ounds								Scori	ng
Season	gp-gs	min/avg	fg-fga	pct	fg-fga	pct	ft-fta	pct	off	def	tot	avg	pf	fo	ast	to	blk	stl	pts	avg
2016-17	25-1	245/9.8	18-32	.563	1-9	.111	8-10	.800	17	36	53	2.1	27	0	16	6	6	4	45	1.8
2017-18	26-3	472/18.2	19-48	.396	9-26	.346	25-33	.758	27	69	96	3.7	45	1	23	12	6	12	72	2.8
2018-19	23-7	315/13.7	17-39	.436	4-18	.222	12-15	.800	13	45	58	2.5	27	1	19	8	2	10	50	2.2
TOTAL	74-11	1032/13.9	54-119	.454	14-53	.264	45-58	.776	57	150	207	2.8	99	2	58	26	14	26	167	2.3

					Deion Lavender															
			Total		3-Point		F-Throws		Rebou		Rebounds								Scori	ng
Season	gp-gs	min/avg	fg-fga	pct	fg-fga	pct	ft-fta	pct	off	def	tot	avg	pf	fo	ast	to	blk	stl	pts	avg
2014-15*	32-13	733/22.9	74-171	.433	24-76	.316	38-46	.826	9	71	80	2.5	33	0	26	36	1	14	210	6.6
2016-17*	33-14	773/23.4	73-184	.397	7-40	.175	50-69	.725	8	83	91	2.8	52	2	113	65	2	25	203	6.2
2017-18*	19-0	212/11.2	22-40	.550	0-2	.000	10-18	.556	4	32	36	1.9	10	0	27	14	0	5	54	2.8
2018-19	26-14	748/28.8	73-142	.514	9-31	.290	45-57	.789	10	117	127	4.9	24	0	112	54	2	21	200	7.7
TOTAL	26-14	748/28.8	73-142	.514	9-31	.290	45-57	.789	10	117	127	4.9	24	0	112	54	2	21	200	7.7
All*	110-41	2466/22.4	242-537	.451	40-149	.268	143-190	.753	31	303	334	3.0	119	2	278	169	5	65	667	6.1

## Individual Career History

Mileek McMillan

Γ

			Total		3-Point		F-Throws			Rebo	ounds								Scorin	ng
Season	gp-gs	min/avg	fg-fga	pct	fg-fga	pct	ft-fta	pct	off	def	tot	avg	pf	fo	ast	to	blk	stl	pts	avg
2017-18	32-18	338/10.6	36-87	.414	16-44	.364	14-18	.778	8	38	46	1.4	64	2	11	36	7	5	102	3.2
2018-19	23-1	199/8.7	21-49	.429	9-26	.346	23-31	.742	11	25	36	1.6	40	0	6	17	2	3	74	3.2
TOTAL	55-19	537/9.8	57-136	.419	25-70	.357	37-49	.755	19	63	82	1.5	104	2	17	53	9	8	176	3.2
							Daniel Sa	ackey												
			Total		3-Point		F-Throw	s	Rebounds										Scorin	ng
Season	gp-gs	min/avg	fg-fga	pct	fg-fga	pct	ft-fta	pct	off	def	tot	avg	pf	fo	ast	to	blk	stl	pts	avg
2018-19	26-14	481/18.5	38-105	.362	7-29	.241	26-43	.605	3	38	41	1.6	29	0	52	42	0	20	109	4.2
TOTAL	26-14	481/18.5	38-105	.362	7-29	.241	26-43	.605	3	38	41	1.6	29	0	52	42	0	20	109	4.2
					Dowild Series															
					Derrik Smits															
			Total		3-Point		F-Throw	Rebounds									Scorin	ng		
Season	gp-gs	min/avg	fg-fga	pct	fg-fga	pct	ft-fta	pct	off	def	tot	avg	pf	fo	ast	to	blk	stl	pts	avg
2016-17	33-15	424/12.8	48-100	.480	0-3	.000	16-38	.421	24	47	71	2.2	75	2	25	36	17	4	112	3.4
2017-18	32-18	570/17.8	91-160	.569	0-0	.000	57-87	.655	43	71	114	3.6	76	1	23	62	21	6	239	7.5
2018-19	25-24	568/22.7	124-207	.599	0-1	.000	64-108	.593	51	101	152	6.1	72	2	20	51	29	12		12.5
TOTAL	90-57	1562/17.4	263-467	.563	0-4	.000	137-233	.588	118	219	337	3.7	223	5	68	149	67	22	663	7.4
							Jaume S	orolla												
		1																		
			Total		3-Point		F-Throw	Rebounds										Scorin	ng	
Season	gp-gs	min/avg	fg-fga	pct	fg-fga	pct	ft-fta	pct	off	def	tot	avg	pf	fo	ast	to	blk	stl	pts	avg
2016-17	32-9	611/19.1	65-136	.478	0-1	.000	35-50	.700	51	89	140	4.4	63	1	21	26	30	5	165	5.2
2017-18	30-14	488/16.3	55-101	.545	0-1	.000	37-48	.771	44	59	103	3.4	74	2	7	25	32	11	147	4.9
2018-19	20-1	331/16.6	33-64	.516	1-1	1.000	8-16	.500	18	45	63	3.2	45	2	10	21	23	8	75	3.8
TOTAL	82-24	1430/17.4	153-301	.508	1-3	.333	80-114	.702	113	193	306	3.7	182	5	38	72	85	24	387	4.7
							angston	Stallin	a											
			Total		3-Point		F-Throws				Rebounds								Scorin	•
Season	gp-gs	min/avg	fg-fga	pct	fg-fga	pct	ft-fta	pct	off	def	tot	avg	pf	fo	ast	to	blk	stl		avg
2018-19	7-0	21/3.0	0-7	.000	0-3	.000		1.000	1	3	4	0.6	3	0	1	0	1	0	4	0.6
TOTAL	7-0	21/3.0	0-7	.000	0-3	.000	4-4	1.000	1	3	4	0.6	3	0	1	0	1	0	4	0.6