

Men's Basketball Game Notes

Contact: AARON LEAVITT Aaron.Leavitt@valpo.edu **Office:** 219.464.6953 **Cell:** 219.476.6680 www.valpoathletics.com Valpo Sports Media Relations Athletics-Recreation Center 1009 Union Street Valparaiso IN 46383

2018-19 Schedule and Results

| Date | Opponent | Time/Result |
|-----------|----------------------------|--------------|
| Nov. 1 | Indianapolis [exhibition] | L 60-57 |
| Nov. 6 | Concordia University Chica | |
| Nov. 15 | vs. Western Kentucky ! | L 83-71 |
| Nov. 16 | vs. Monmouth ! | W 64-53 |
| Nov. 18 | vs. Wake Forest ! | L 69-63 |
| Nov. 21 | | W 75-70 (ot) |
| Nov. 24 | at West Virginia # | L 88-76 |
| Nov. 28 | at UNLV \$ | W 72-64 |
| Dec. 2 | UC Riverside | W 82-73 |
| Dec. 4 | High Point | L 55-53 |
| Dec. 8 | at George Washington | W 82-79 |
| Dec. 17 | Ball State | L 77-61 |
| Dec. 19 | at Texas A&M | L 71-49 |
| Dec. 29 | Purdue Northwest | W 97-61 |
| Jan. 2 | Illinois State * | W 58-56 |
| Jan. 5 | at Missouri State * | W 82-66 |
| Jan. 8 | Bradley * | W 61-50 |
| Jan. 12 | at Southern Illinois * | W 65-61 |
| Jan. 15 | at Loyola * | L 71-54 |
| Jan. 19 | UNI * | W 75-66 |
| Jan. 23 | at Indiana State * | L 70-53 |
| Jan. 26 | Drake * | L 70-59 |
| Jan. 29 | Missouri State * | 7 p.m. |
| Feb. 2 | at Evansville * | 1 p.m. |
| Feb. 5 | at Illinois State * | 7 p.m. |
| Feb. 10 | Loyola * | 3 p.m. |
| Feb. 13 | Indiana State * | 7 p.m. |
| Feb. 16 | at Drake * | 2 p.m. |
| Feb. 20 | Southern Illinois * | 7 p.m. |
| Feb. 23 | at UNI * | 7 p.m. |
| Feb. 27 | at Bradley * | 7 p.m. |
| Mar. 2 | Evansville * | 1 p.m. |
| Mar. 7-10 | at State Farm MVC Tourna | |
| | (St. Louis, Mo.) | |
| | | |

All times Central. Home games in bold and played at Athletics-Recreation Center. ! – Myrtle Beach Invitational (Conway, S.C.) # - Myrtle Beach Invitational non-bracketed game \$ - Mountain West/Missouri Valley Challenge * - indicates Missouri Valley Conference game

Valparaiso (12-9, 5-3 MVC) Game #22 - Tuesday, Jan. 29, 2019 - 7 p.m. Missouri State (10-11, 4-4 MVC) Athletics-Recreation Center (5,000) - Valparaiso, Ind.

Next Up in Valpo Basketball: The Valparaiso University men's basketball team closes out a brief two-game homestand Tuesday night at the ARC, hitting the halfway point of Missouri Valley Conference play as it welcomes Missouri State to town.

Last Time Out: Playing most of the game without its top three scorers, Valpo battled gamely against Drake at the ARC Saturday night and was within four with 3:44 to play before running out of gas down the stretch, as the Bulldogs left Valpo 70-59 victors. Daniel Sackey and Jaume Sorolla tied for team-high honors with 13 points, while Sorolla also set a career best with five blocked shots.

Following Valpo Basketball: *Video*– ESPN+ – Jordan Bernfield and Kevin Lehman

Radio – WVUR (95.1 FM, Valparaiso) – Todd Ickow and David Huseman WJOB (1230 AM/104.7 FM, Hammond) – Ryan Walsh and John Pigatti Links for the video, audio and live stats will be available at ValpoAthletics.com.

Head Coach Matt Lottich: Matt Lottich (51-35) is in his sixth season overall at Valpo and third as head coach in 2018-19. Lottich led Valpo to 15 victories in his second season in charge in 2017-18 and guided the the program through the transition to the MVC, which ended the campaign ranked eighth nationally in conference RPI. In his first year as head coach, Lottich guided Valpo to its fifth Horizon League regular season championship in the last six years as he led the team to 24 wins and an at-large berth into the NIT.

Series Notes: Missouri State holds a 16-9 advantage in the all-time series with Valpo. The Bears captured all three meetings in Valpo's first season as an MVC member - 67-50 in Valpo, 64-57 in Springfield and 83-79 in St. Louis in the opening round of the MVC Tournament - but Valpo came out 82-66 victors in the first matchup this season, earlier this month in Springfield. Ryan Fazekas led four Valpo players in double figures in that win with 18 points, connecting on 6-of-11 from the 3-point line.



Valpo Men's Basketball







Men's Basketball Game Notes

Contact: AARON LEAVITT Aaron.Leavitt@valpo.edu Office: 219.464.6953 Cell: 219.476.6680 www.valpoathletics.com

Valpo Sports Media Relations Athletics-Recreation Center 1009 Union Street Valparaiso IN 46383

@ValpoBasketball...

...and @ValleyHoops

- Valpo was selected to finish in seventh place in the MVC preseason poll with 173 points.

- Valpo has finished worse in the final standings than its preseason projection just once in the last eight years.

- Valpo is looking to buck MVC history this year - in 110 years of Valley basketball, only 28 teams have gone from last place one year to an upper division finish the following year.

...looking back at last year

Valpo went 15-17 in its first season as a member of the Missouri Valley Conference.
The Brown and Gold posted a 6-12 record in MVC play in a conference which ended the season ranked eighth in the nation in conference RPI.

- The 2017-18 campaign marked the first time in the last eight years that Valpo has not earned a bid to postseason tournament play.

- Sophomore Bakari Evelyn was named to the MVC's All-Newcomer Team, while sophomore Markus Golder earned a spot on the conference's All-Bench Team.

... in the loss to Drake

- Valpo's two leading scorers - juniors Ryan Fazekas and Derrik Smits - were sidelined due to injury, and its third leading scorer - junior Markus Golder - left the game with an injury less than five minutes into the game.

- The last 12 minutes of the first half were played within a six-point span, as it was a one-possession game the entire time. Valpo led 23-21 with 4:51 to play in the half, but Drake ended the half on an 8-3 spurt to lead 29-26 at intermission.

- Valpo evened the game at 35-35 3:28 into the second half on a steal and fast-break basket from Daniel Sackey, but that tie would last just 23 seconds and was the only time the game was tied in the second half.

- Valpo cut Drake's lead to four points on three separate occasions down the stretch, but all three times, the Bulldogs responded with points on their next possession.

- Leading the way in the scoring column Saturday were Sackey and Jaume Sorolla, who shared team-high honors with 13 points.

- Sackey matched his career high with the 13 points and also came up with a career-best four steals.

- Meanwhile, Sorolla went 6-of-7 from the field. The six field goals made matched his career best, while he set a new career high on the defensive end with five blocked shots.

... in the loss at Indiana State

- A pair of free throws from junior Markus Golder 3:34 into the game tied it at 8-8, but ISU's Tyreke Key nailed a 3-pointer on the Sycamores' next possession to give Indiana State the lead for good.

- Indiana State outscored Valpo 17-5 over a stretch of 10 minutes in the first half to extend its lead to 13 points, and would eventually lead 32-21 at the half.

- Valpo would get no closer than 10 points in the second half.

- Valpo gave up 70 points to the Sycamores on just 59 possessions, the third-worst defensive efficiency for Valpo this season, only coming in ahead of the West Virginia and Western Kentucky defeats.

Valpo committed 14 turnovers against the Sycamores' eight as Indiana State held a 22-6 advantage in points off turnovers. ISU also outscored Valpo in the paint, 40-30.
Derrik Smits and Golder tied for team-high honors with 14 points apiece, while Deion Lavender added 10 points and a game-high seven rebounds off the bench.

...looking ahead

Valpo hits the road for its next two games, starting Saturday afternoon at Evansville.
The Brown and Gold then trek to Normal, Ill. to face Illinois State on Tuesday evening.

...at the ARC

- Valpo has 15 regular season home games scheduled at the ARC this season and is 7-3 so far this year at home following its loss to Drake on Saturday.

- Valpo posted a 10-4 record at home last year, its eighth consecutive season reaching double figures in home victories.

- Valpo has recorded a 64-11 (.853) mark in home games since the start of the 2014-15 season.

- Over the last 23 years, Valpo owns a 299-67 (.817) record on its home court at the ARC.

@MSUBearsHoops

- Missouri State enters Tuesday night's game at 10-11 overall and 4-4 in MVC play this season.

- The Bears are 4-2 since Valpo's win in Springfield on Jan. 5, including wins in each of their last two outings, where they limited Loyola to 35 points and Bradley to 37 points.

- Tulio Da Silva leads three MSU players in double figures with 15.4 points per game on 58.8% shooting and also averages a team-best 7.4 rebounds per game.

Playing Shorthanded

- Valpo entered Saturday's game against Drake without the services of its two leading scorers, Ryan Fazekas and Derrik Smits.

- Valpo then lost third-leading scorer Markus Golder to injury less than five minutes into the game.

- Going back 30 years, there hasn't been a single instance of Valpo's two leading scorers at the end of the year both missing the same game within that season.

Minutes Up For Grabs

- With the rotation severely shortened against Drake due to injuries, minutes played piled up for a number of players.

- Freshman Javon Freeman played the full 40 minutes, the first time a Valpo player has gone the distance in a regulation game since Will Bogan and Erik Buggs played the full 40 in the NIT at Miami in March of 2012.

- Freshman Daniel Sackey played a shade under 37 minutes, just the second time this year he has even cracked the 30-minute mark.

- Junior Jaume Sorolla played a season-high 28 minutes, the most time he's logged on the court since going 30 minutes last year at Evansville.

Shooting - The Highs and the Lows

- The difference in Valpo's 3-point shooting in wins versus losses this year is striking - in its 12 victories, Valpo is hitting 40.3% from the 3-point line, while in its nine losses, Valpo is shooting just 23.6% from deep.

- Valpo has hit better than 33% from 3-point range in a loss just once this season and is averaging just 4.6 3-pointers/game in defeats.

- Valpo hit just two 3-pointers in its losses against Indiana State and Drake last week, the first time the Crusaders have been limited to that few triples in consecutive games since hitting two 3-pointers apiece against Loyola and UIC in February of 2011.

- Meanwhile, Valpo has enjoyed a number of strong shooting performances in wins, including a 15-of-27 effort from deep in its win at George Washington and a 12-of-24 performance in the win at Missouri State.

- The 15 triples were the program's highest total against a Division I opponent since going 15-of-26 from deep in a Feb. 5, 2013 win over UIC.



Men's Basketball Game Notes

Contact: AARON LEAVITT Aaron.Leavitt@valpo.edu **Office:** 219.464.6953 **Cell:** 219.476.6680 www.valpoathletics.com Valpo Sports Media Relations Athletics-Recreation Center 1009 Union Street Valparaiso IN 46383

4-0 Starts

- This year's squad became just the third Valpo team this century to win at least four straight games to open conference play.

- Despite winning five regular season titles in its last six seasons in the Horizon League, the 2015-16 season was the only time in that stretch Valpo won even its first two league games, starting 6-0 en route to a 16-2 league record.

- The 2002-03 Valpo squad also started 6-0 on its way to a 12-2 record and a Mid-Continent Conference regular season championship.

Centers of Attention

- The combined play of Valpo centers Derrik Smits and Jaume Sorolla has proven crucial to winning since joining The Valley.

- Since joining the MVC, in Valpo's 11 conference wins, Smits and Sorolla have combined to average 17.7 points and 8.9 rebounds per game.

- Meanwhile, in 15 conference losses, the post duo has averaged just 10.6 points and 5.1 rebounds per game.

- The top six scoring performances from the duo have all come in MVC wins.

- Smits and Sorolla have combined to pull down nine or more rebounds in seven MVC games to date - all of which have been Valpo wins.

Defending Without Fouling

- Perhaps the biggest change defensively for Valpo this season has been its ability to play defense without committing fouls and sending opponents to the foul line.

- Last year's team ranked 337th nationally (14th from last) in defensive free throw rate, while this year's squad ranks 82nd nationally in the same category.

- In terms of raw numbers, last year's Valpo opponents averaged 23.2 FT/game across all games and 22.8 FT/game in conference play, while this year, opponents are averaging 16.5 FT/game overall and 16.0 FT/game in conference play.

Buzzer Beaters

- Markus Golder's buzzer-beater against Illinois State added to the lore of last-second shots in Valpo history.

- It was Valpo's first game-winner with the clock at zero since Ryan Broekhoff connected on a 3-pointer to give Valpo the 70-69 win in the 2013 Horizon League semifinal at the ARC over Green Bay.

- It was Valpo's first game-winner from beyond halfcourt since Greg Tonagel drilled a heave from the opposite 3-point line for a 71-68 win over Belmont at the ARC on Jan. 11, 1999.
- Of course, the most famous buzzer-beater in program history came courtesy of Bryce Drew in the first round of the 1998 NCAA Tournament versus Ole Miss.

- Golder's shot came in at the top spot on SportsCenter's Top 10 on Wednesday night's countdown. He became the third different Valpo athlete over three different sports to earn a SportsCenter Top 10 spot since Valpo joined The Valley.

Earning Honors

- Junior Ryan Fazekas became the first Valpo player since the program joined the MVC to earn a weekly award from the conference office, as he was named the MVC Newcomer of the Week on Jan. 2.

- Fazekas earned the honor after leading all players in scoring with 19 points - including five 3-pointers - in Valpo's win over Purdue Northwest.

- Fazekas repeated as MVC Newcomer of the Week Jan. 7 after pouring in 10 3-pointers over Valpo's first two MVC wins over Illinois State and Missouri State.

Media Relations Information

Requests to cover home men's basketball games should be made through Aaron Leavitt, Assistant Director of Athletics for Media Relations, by contacting 219.464.6953 or Aaron.Leavitt@valpo.edu . Credentials and media seating are available at the ARC for working media only. Updated statistics and notes from both schools will be available in the media room.

During the week, all player and coach interview requests should be directed to Aaron Leavitt. Media planning to attend practice should call ahead to confirm practice time. Game-day interviews prior to the contest are not permitted. Coach Lottich and requested players will be available following the game in the media room.

| MVC Standings | | | | |
|-------------------|-----------|---------|---------|------|
| (| as of Jan | uary 24 |) | |
| | MVC | | Overall | |
| Team | W-L | Pct. | W-L | Pct. |
| Loyola | 6-2 | .750 | 13-8 | .619 |
| Valparaiso | 5-3 | .625 | 12-9 | .571 |
| Drake | 5-3 | .625 | 16-5 | .762 |
| Illinois State | 5-3 | .625 | 12-9 | .571 |
| Missouri State | 4-4 | .500 | 10-11 | .476 |
| UNI | 4-4 | .500 | 9-12 | .429 |
| Indiana State | 3-5 | .375 | 11-9 | .550 |
| Southern Illinois | 3-5 | .375 | 10-11 | .476 |
| Evansville | 3-5 | .375 | 9-12 | .429 |
| Bradley | 2-6 | .250 | 10-11 | .476 |

MVC Ctandinar

MVC Schedule

Tuesday, January 29 **Missouri State at Valparaiso, 7 p.m.*

Wednesday, January 30

*Bradley at Evansville, 6 p.m. *UNI at Loyola, 6 p.m. *Illinois State at Drake, 7 p.m. *Indiana State at Southern Illinois, 8 p.m.

Saturday, February 2

*Southern Illinois at Bradley, 1 p.m.
*Valparaiso at Evansville, 1 p.m.
*Drake at Indiana State, 2 p.m.
*Missouri State at UNI, 7 p.m.
*Loyola at Illinois State, 9 p.m.

Tuesday, February 5

*Drake at Loyola, 6 p.m. *Valparaiso at Illinois State, 7 p.m.

Wednesday, February 6

*Evansville at Indiana State, 6 p.m. *Bradley at UNI, 7 p.m. *Southern Illinois at Missouri State, 7 p.m.

Saturday, February 9

*UNI at Drake, 5 p.m. *Indiana State at Bradley, 7 p.m. *Evansville at Southern Illinois, 7 p.m.

Sunday, February 10

**Loyola at Valparaiso, 3 p.m.* *Illinois State at Missouri State, 3 p.m.



Men's Basketball Game Notes

Contact: AARON LEAVITT Aaron.Leavitt@valpo.edu Office: 219.464.6953 Cell: 219.476.6680 www.valpoathletics.com

Valpo Sports Media Relations Athletics-Recreation Center 1009 Union Street Valparaiso IN 46383

Redshirts Aplenty

- Valpo boasts five players on this year's team who have redshirted.

- Derrik Smits redshirted due to injury in his first year at Valpo, while Bakari Evelyn and Ryan Fazekas each sat out as a redshirt after transferring from Nebraska and Providence, respectively.

Deion Lavender and Markus Golder both redshirted before arriving at Valpo as well.
 Only 12 schools nationally have more redshirts on their active roster this year than Valpo's five.

- Valpo also has a pair of Division I transfers in Eron Gordon and Nick Robinson sitting out this season as redshirts as well.

What's Back

- Seven letterwinners return from last year's team, including three starters.

- The returnees are highlighted by MVC All-Newcomer Team honoree Bakari Evelyn and MVC All-Bench Team selection Markus Golder.

- In all, Valpo returns 63.3% of its scoring, 66.6% of its rebounding and 64.1% of its minutes played from last season in 2018-19.

What's New

- Five players have made their Valpo debuts this season.

Valpo's lone senior is a graduate transfer, as Deion Lavender joined the program for his final season of collegiate eligibility after spending the last two years at UAB.
Junior Ryan Fazekas is eligible this year after sitting out last season as a transfer from Providence.

- Valpo welcomed a trio of true freshmen to the fold this year: Chicago native Javon Freeman, Winnipeg product Daniel Sackey and Bowman Academy graduate Langston Stalling.

Developing Pros

- Valpo has produced a myriad of professional basketball players over the last 25 years, most notably a pair of NBA players in the last two years.

- Ryan Broekhoff (class of 2013) signed a contract with the Dallas Mavericks in the summer of 2018 after spending five seasons playing internationally in Russia and Turkey.

- Broekhoff tallied a season-high 15 points on 6-of-8 shooting from the floor (3-5 3PT) in 22 minutes of action Jan. 5 in a 106-100 loss against Philadelphia.

- Alec Peters (class of 2017) was the 54th pick in the 2017 NBA Draft by the Phoenix Suns.

- Peters appeared in 20 games for the Suns in 2017-18, highlighted by a 36-point performance in the season finale against Dallas - a new single-game high by a Valpo alum in the NBA.

- Peters is currently playing for CSKA Moscow in Russia.

- 2018 Valpo graduates Tevonn Walker and Max Joseph are currently playing for Hamburg Towers in Germany and Nassjo Basket in Sweden, respectively.

- Valpo has now produced 50 pro basketball players over the last 25 years.

The International Flavor

- This year's squad continues the international pipeline that Valpo has cultivated over the past two-plus decades.

- The Crusaders boast a pair of international players on this year's roster.

- Represented are Canada (Sackey) and Spain (Sorolla).

- Over the past 22 years, the Crusaders have welcomed 34 international players from 19 different countries.

Deion Lavender

Lavender scored 10 points and led all players with seven rebounds at Indiana State.
Lavender pulled down 10 rebounds to go with seven points and five assists in the win at Missouri State.

- Lavender reached 10 assists for the second time this year in the win at George Washington.

- Lavender tallied 12 points and game highs of seven rebounds and seven assists in the win over UC Riverside.

- Lavender became the first Valpo player in over a decade to reach double figures in assists and the first in 21 years to do so without committing a turnover, posting 10 assists, six rebounds and five points at West Virginia.

- Lavender was named Honorable Mention All-Tournament at Myrtle Beach.

- Lavender led all players in the win over Monmouth with 18 points and eight rebounds.

- Lavender is a graduate transfer who joins the Valpo program after spending the last two years at UAB.

Lavender led UAB and ranked eighth in Conference USA with 3.4 assists/game in 2016-17, while also ranking ninth in the conference that season in assist/turnover ratio.
Lavender played as a freshman in the MVC for Southern Illinois (2014-15), averaging 6.6 points/game and raising his scoring average to 8.6 points/game within MVC play.

Bakari Evelyn

- Evelyn scored 14 points off the bench, including three 3-pointers, in the win over UNI. - Evelyn hit a 3-pointer and dished out an assist on back-to-back possessions inside the final three minutes in the win over Bradley, helping extend a five-point lead to 10 points.

Evelyn knocked down a trio of 3-pointers in a 13-point effort in the win at Missouri State.
Evelyn connected on a career-best 10 field goals, including a career-high six

3-pointers, in finishing with 27 points in the win at George Washington.

- Evelyn finished with 13 points, a team-high five assists and matched his career best with four steals in the win at UNLV.

- Evelyn notched a team-best 16 points - 15 of which came after halftime - and sent Valpo to overtime with a jumper with 11 seconds to play in the win over SIUE.

- Evelyn was an MVC All-Newcomer Team selection last year.

- Evelyn was the lone Valpo player to start all 32 games and averaged 12.6 points/ game to rank second on the team.

- Evelyn led Valpo with 93 assists and averaged a team-best 14.1 points/game in MVC-only play, connecting at a 42.3% clip from 3-point range against MVC opponents.

Markus Golder

- Golder exited Valpo's last game against Drake due to injury less than five minutes in and did not return.

- Golder scored all 13 of his points in the first half in the win over UNI and added six rebounds as well.

- Golder led Valpo at Loyola with 16 points, going 6-of-8 from the field.

- Golder hit a 50-foot buzzer-beater for the win over Illinois State, a play which was number one on SportsCenter's Top 10.

- Golder also had three rebounds, a second-chance basket, a pair of free throws and drew two charges in the final 90 seconds of the win.

- Golder matched his career best with 18 points in the win over PNW, including five dunks.

- Golder matched his season best with 16 points (6-8 FG) vs. UC Riverside.

- Golder paced Valpo with 15 points and eight rebounds versus Western Kentucky.

- Golder scored 16 points in just 18 minutes off the bench in the season-opening win over Concordia.

Golder was named to the MVC All-Bench Team last season in his first year at Valpo.
Golder averaged 22.6 minutes/game, mainly off the bench, and finished third on the team with 9.5 points/game.

- Golder paced Valpo with 138 total rebounds on the year, and also led Valpo in both 3-point percentage (42.9%) and free throw percentage (83.1%).



Men's Basketball Game Notes

Contact: AARON LEAVITT Aaron.Leavitt@valpo.edu **Office:** 219.464.6953 **Cell:** 219.476.6680 www.valpoathletics.com Valpo Sports Media Relations Athletics-Recreation Center 1009 Union Street Valparaiso IN 46383

Ryan Fazekas

- Fazekas exited the game against Bradley with an ankle injury seven minutes in, and has missed the last five games.

- Fazekas matched his season high with six 3-pointers, leading the team with 18 points in the win at Missouri State.

- Fazekas paced Valpo with 19 points against Ball State, and again in the win over PNW.

- Fazekas knocked down a career-high six 3-pointers for a career-best 22 points, 16 of which came in the second half, in the win at George Washington.

- Fazekas was nearly perfect from the floor (5-6 FG; 3-4 3PT) for 15 points at West Virginia.

- Fazekas was named Honorable Mention All-Tournament at Myrtle Beach.

- Fazekas has two years of eligibility remaining after sitting out last season following a transfer from Providence.

- Fazekas appeared in 58 games in his two years with the Friars, making 19 starts.

- Fazekas helped lead Marquette Catholic H.S. to the Indiana 1A state championship in 2014 and a repeat appearance in the state title game in 2015.

Jaume Sorolla

- Sorolla scored a season-high 13 points on 6-of-7 shooting and set a career best with five blocked shots last time out against Drake.

- Sorolla knocked down his first career 3-pointer and finished with six points and three rebounds in the win over Bradley.

- Sorolla scored nine points (4-5 FG) and grabbed six rebounds in the win at Missouri State.

- Sorolla narrowly missed a double-double in the win over PNW, finishing with 11 points and nine rebounds.

- Sorolla led Valpo with six rebounds in 25 minutes off the bench against Ball State.

- Sorolla made his season debut at UNLV, scoring two points and grabbing three

rebounds in nine minutes of action.

- Sorolla missed Valpo's first six games of the season (ankle).

- Sorolla saw action in 30 games as a sophomore for Valpo, starting 14 times.

- Sorolla averaged 4.9 points and 3.4 rebounds per game as a sophomore and led Valpo with 32 blocked shots.

Derrik Smits

- Smits missed Valpo's last game against Drake due to injury.

- Smits finished with his third double-double of the year in the win over UNI, tallying 21 points and 11 rebounds.

- Smits led Valpo with 16 points, 14 of which came in the second half, and eight rebounds in the win at Southern Illinois.

- Smits matched his career high with 12 rebounds and scored a team-best 14 points for his second career double-double against High Point.

- Smits led Valpo with 18 points (8-13 FG) and added six rebounds vs. UCR.

- Smits posted his first career double-double at UNLV, finishing with a team-high 20 points and a career-best 12 rebounds.

Smits scored 20 points (9-12 FG) and blocked a career-high five shots at West Virginia - the first Valpo player to reach both marks in the same game since 1998.
Smits was named Honorable Mention All-Tournament at Myrtle Beach.

- Smits led all players against Wake Forest with a career-high 23 points - 19 of which came in the second half - and added seven rebounds as well.

- Smits appeared in all 32 games for the Crusaders as a sophomore, making 18 starts - including each of the final 16 games of the year.

- Smits averaged 7.5 points and 3.6 rebounds per game in 2017-18, scoring in double figures 10 times as a sophomore.

Micah Bradford

- Bradford has been inactive the last 16 games due to injury.

- Bradford averaged 16.4 minutes/game off the bench as a sophomore for Valpo.

- Bradford scored 5.1 points/game last year and finished second on the team with 68 assists, while also posting the team's best assist/turnover ratio (1.79/1).

John Kiser

- Kiser tallied six points, four rebounds and two assists at Indiana State.
- Kiser scored a season-best seven points in the win over UNI while also pulling down six rebounds and matching a career best with three assists.

- Kiser earned his first start in over a calendar year in the win at SIU, scoring five points in 13 minutes of action.

- Kiser started the second half and played a total of 14 minutes in the win over Bradley.

- Kiser scored three points and grabbed six rebounds in the win over PNW.

- Kiser finished with six points and a team-high seven rebounds in the season-opening win over Concordia.

- Kiser was awarded a scholarship prior to his sophomore year in 2017-18.

- Kiser averaged 18.2 minutes/game and grabbed 3.7 rebounds/game last season, leading Valpo in rebounds on eight occasions.

Mileek McMillan

- McMillan finished with seven points last time out against Drake.

- McMillan tallied nine points in 14 minutes off the bench, going a perfect 6-of-6 from the foul line, at Loyola.

- McMillan finished with nine points and six rebounds in the win over PNW.
- McMillan scored six points in 10 minutes off the bench at Texas A&M.
- McMillan scored seven points against WKU and six points vs. Wake Forest.
- McMillan appeared in all 32 games as a freshman for Valpo, starting each of the season's final 18 games.

- McMillan averaged 10.6 minutes/game as a rookie and shot 36.4% from 3-point range for the season.

Javon Freeman

- Freeman led Valpo with his season high against a D-I opponent, scoring 17 points on 7-of-10 shooting in the win over Bradley.

- Freeman tallied 15 points and seven rebounds in the win at GW.

- Freeman is the only Valpo freshman in the last 30 years to open his career with five straight games of 10+ points - only two others had started with three straight such games.

- Freeman posted 11 points, six rebounds and four assists in the win over SIUE.

- Freeman scored in double figures in all three of Valpo's games in Myrtle Beach.
- Freeman was 7-of-8 from the field and 6-of-8 from the foul line for a game-high 22 points to go with four assists and three steals in the season-opening win over Concordia

- Freeman became the first Valpo freshman to lead the team in scoring in a season opener and produced the highest scoring output by a freshman in his debut since Lubos Barton in 1998.

- Freeman finished his senior year fifth in voting for Mr. Basketball in the state of Illinois and was a consensus top-10 player in the Illinois Class of 2018.

- Freeman led Whitney Young to the Illinois class 4A state championship in 2017 as a junior and a second straight championship game appearance in 2018.

Daniel Sackey

- Sackey matched his season high with 13 points in 37 minutes of action last time out against Drake and also set a season best with four steals.

- Sackey scored seven points in the win over UNI.

- Sackey matched his season high with six assists in the win over Bradley, four of which came before the first media timeout.

- Sackey finished with five points, four rebounds and six assists in his first career start against PNW.

- Sackey debuted with 13 points, four rebounds and three assists off the bench in the season-opening win over Concordia.

- Sackey played his final season of prep basketball for Thornlea Secondary School, earning First Team All-Star honors from the Ontario Scholastic Basketball Association.

- Sackey was selected to the 2018 BioSteel All-Canadian Game, where he won the Slam Dunk Contest leading up to the game.

- Sackey played with the Canadian u17 squad at the 2016 FIBA u17 World Championship in Spain.



Men's Basketball Game Notes

Contact: AARON LEAVITT Aaron.Leavitt@valpo.edu **Office:** 219.464.6953 **Cell:** 219.476.6680 www.valpoathletics.com Valpo Sports Media Relations Athletics-Recreation Center 1009 Union Street Valparaiso IN 46383

Langston Stalling

- Stalling grabbed a rebound in two minutes of action at Texas A&M.
- Stalling knocked down all four of his free throw attempts and grabbed three rebounds in his debut vs. Concordia.
 Stalling is a walk-on attending Valparaiso University on a Lilly Scholarship and was class valedictorian at Bowman Academy.
- Stalling averaged 18.6 points, 4.5 rebounds, 2.6 assists and 2.4 steals as a senior for the Eagles.

Eron Gordon

- Gordon is a transfer from Seton Hall who is sitting out the 2018-19 season and will have two seasons of eligiblity remaining.

- Gordon was an Indiana All-Star selection following his senior year at Cathedral H.S. and was a finalist for Indiana's Mr. Basketball award.

- Gordon is the younger brother of Eric Gordon, who is in his 11th season in the NBA.

Nick Robinson

- Robinson is a transfer from Saint Joseph's who is sitting out the 2018-19 season and will have two years of eligibility remaining.

- Robinson started 30 times over his two years at St. Joe's and closed his sophomore year strong, averaging 9.5 points and 5.7 rebounds per game in Atlantic 10 play.

- Robinson was a Second Team All-State selection from both the Associated Press and the IBCA as a senior at Kenwood Academy.

Superlatives

Double-Digit Scoring:

Valpo - 64 (Smits-14; Golder-13; Fazekas-11; Evelyn-10; Freeman-9; Lavender-3; Sackey-2; Sorolla-2) Opponents - 61

Double-Digit Rebounding:

Valpo - 4 (Smits-3; Lavender-1) Opponents - 4

Double-Digit Assists:

Valpo - 2 (Lavender-2) Opponents - 0

Double Doubles:

Valpo - 3 (Smits-3) Opponents - 4

Dunks:

Valpo - 65 (Golder-20; Smits-16; Freeman-14; Lavender-8; Fazekas-3; McMillan-2; Kiser-1; Sorolla-1) Opponents - 22

Valpo When...

| | | taipo t | | | |
|--|-------|----------------------|---|-------------|----------------------|
| 201 | 18-19 | Under Lottich | | 2018-19 | Under Lottich |
| Playing at home | 7-3 | 32-9 | Outrebounding opponents | 8-0 | 43-5 |
| Playing on the road | 4-4 | 14-22 | Outrebounded by opponents | 4-9 | 8-28 |
| Playing at a neutral site | 1-2 | 5-4 | | 10 0 | 51.0 |
| | | | Outscoring opponents | 12-0 0-9 | 51-0 |
| Playing at night (5 p.m. or later local) | 6-6 | 34-27 | Outscored by opponents | 0-9 | 0-35 |
| Playing during the day (noon-4:59 p.m.) | 6-2 | 17-7 | Better FG% than opponents | 8-1 | 42-6 |
| Playing during the morning (before noon) | 0-1 | 0-1 | Worse FG% than opponents | 4-8 | 9-28 |
| Loading at halftime | 8-1 | 39-6 | Detter ET0/ then encounts | 7-5 | 36-16 |
| Leading at halftime | | | Better FT% than opponents Worse FT% than opponents | 7-3 5-4 | 15-19 |
| Tied at halftime | 1-0 | 3-1 | worse if 1 76 than opponents | 5-4 | 15-19 |
| Trailing at halftime | 3-8 | 9-28 | Fewer turnovers than opponents | 6-4 | 24-14 |
| Playing overtime | 1-0 | 1-1 | More turnovers than opponents | 6-4 | 26-20 |
| Playing in November | 4-3 | 19-4 | Scoring 80 or more points | 5-0 | 22-1 |
| Playing in December | 3-3 | 8-11 | Scoring 80 or more points Scoring 70-79 points | 3-2 | 19-9 |
| Playing in January | 5-3 | 15-10 | Scoring 60-69 points | 3-2 | 9-10 |
| Playing in February | 0-0 | 9-7 | Scoring less than 60 points | 1-5 | 1-15 |
| Playing in March | 0-0 | 0-3 | | | |
| | | | Opponents score 80 or more points | 0-2 | 2-14 |
| Playing on Sunday | 1-1 | 8-4 | Opponents score 70-79 points | 3-5 | 11-13 |
| Playing on Monday | 0-1 | 5-1 | Opponents score 60-69 points | 6-1 | 24-6 |
| Playing on Tuesday | 2-2 | 6-4 | Opponents score less than 60 points | 3-1 | 14-2 |
| Playing on Wednesday | 3-2 | 8-9 | Came decided by 5 points or loss | 4-1 | 8-8 |
| Playing on Thursday | 0-1 | 3-7 | Game decided by 5 points or less Game decided by 6-10 points | 3-1 | 0-0 15-8 |
| Playing on Friday | 1-0 | 7-2 | Game decided by 0-10 points Game decided by 11-15 points | 2-3 | 9 - 7 |
| Playing on Saturday | 5-2 | 14-8 | Game decided by more than 15 points | | 19-12 |
| Taying on Saturday | 5-2 | 14-0 | Sume acciaca of more than to points | 51 | 17 12 |



Men's Basketball Game Notes

Contact: AARON LEAVITT Aaron.Leavitt@valpo.edu **Office:** 219.464.6953 **Cell:** 219.476.6680 www.valpoathletics.com Valpo Sports Media Relations Athletics-Recreation Center 1009 Union Street Valparaiso IN 46383

2018-19 Valparaiso Men's Basketball Roster

| # | Name | Pos. | Ht. | Wt. | Yr. | Hometown/High School [Prev. School] |
|----|-----------------------|------|-----|-----|-------|--|
| 0 | Javon Freeman | G | 6-3 | 175 | Fr. | Chicago, Ill./Whitney Young |
| 1 | Micah Bradford | G | 6-2 | 155 | Jr. | Bourbonnais, Ill./Bradley-Bourbonnais |
| 2 | Deion Lavender | G | 6-3 | 205 | R-Sr. | Alton, Ill./Marquette Catholic [UAB/Southern Illinois] |
| 3 | Daniel Sackey | G | 5-9 | 175 | Fr. | Winnipeg, Manitoba, Canada/Thornlea |
| 4 | Bakari Evelyn | G | 6-2 | 180 | R-Jr. | Detroit, Mich./Hillcrest [Ariz.] Academy/Southfield Christian [Nebraska] |
| 5 | Markus Golder | G/F | 6-6 | 195 | R-Jr. | Portland, Ore./Clackamas [North Idaho] |
| 12 | Langston Stalling | G | 6-3 | 210 | Fr. | Gary, Ind./Bowman Academy |
| 14 | Jaume Sorolla | С | 7-0 | 240 | Jr. | Tortosa, Spain/Sunrise Christian [Kan.] Academy |
| 21 | Derrik Smits | С | 7-1 | 240 | R-Jr. | Zionsville, Ind./Zionsville |
| 23 | Mileek McMillan | F | 6-8 | 220 | So. | Merrillville, Ind./Merrillville |
| 33 | John Kiser | G/F | 6-5 | 205 | Jr. | Noblesville, Ind./Noblesville |
| 35 | Ryan Fazekas | G/F | 6-7 | 200 | R-Jr. | Chesterton, Ind./Marquette Catholic [Providence] |
| | Eron Gordon | G | 6-3 | 200 | Jr.* | Indianapolis, Ind./Cathedral [Seton Hall] |
| | Nick Robinson | G | 6-5 | 200 | Jr.* | Chicago, Ill./Kenwood [Saint Joseph's] |

* - indicates player must sit out the 2017-18 season due to NCAA transfer regulations

Coaching Staff

Head Coach: **Matt Lottich** (Stanford, 2004) – 3rd season Associate Head Coach: **Luke Gore** – 17th season Assistant Coaches: **Todd Townsend** – 1st season; **Rob Holloway** – 1st season Special Assistant to the Head Coach/Director of Basketball Operations: **Matt Bowen** – 1st season Strength and Conditioning Coach: **Derek Bol** – 7th season

Among the Missouri Valley Conference Leaders

Individual Leaders (among top 5)

| | | iong top c) | |
|----------------------------|-----------------|-------------|------|
| Ryan Fazekas | 3-Pointers/Game | 1st | 2.8 |
| Ryan Fazekas | 3-Point Pct. | 4th | .440 |
| Javon Freeman | Steals | 2nd | 1.7 |
| Deion Lavender | Assists | 3rd | 4.7 |
| Derrik Smits | Field Goal Pct. | 2nd | .594 |
| Jaume Sorolla | Field Goal Pct. | 5th | .569 |
| | | | |
| Team Leaders (among top 3) | | | |
| Assists | | 2nd | 15.0 |
| 3-Point Pct. Defe | ense | 3rd | .325 |
| Assist/TO Ratio | 3rd | 1.14 | |
| Offensive Rebound Pct. | | 3rd | .283 |
| | | | |
| | | | |

Pronunciation Guide

Bakari Evelyn - buh-KAR-ee EE-vuh-lynn Ryan Fazekas - fuh-ZEEK-iss John Kiser - KY-zer Matt Lottich - lot-ICK Mileek McMillan - muh-LEEK Jaume Sorolla - HAO-may [or goes by Jay] suh-ROY-uh

Valpo Versus Missouri State

All-time series: Missouri State leads 17-8 At Valpo: Missouri State leads 8-3 At Missouri State: Missouri State leads 7-5 At neutral site: Missouri State leads 2-0 Current streak: Valpo W1 Current streak at Valpo: Missouri State W1 Current streak at Missouri State: Valpo W1 Last 10 meetings: Tied 5-5

| Date | Site | W/L | Score |
|---------------|------------------|-----|-------|
| Jan. 5, 2019 | Springfield, Mo. | W | 82-66 |
| Mar. 1, 2018 | St. Louis, Mo. | L | 83-79 |
| Jan. 17, 2018 | Springfield, Mo. | L | 64-57 |
| Dec. 31, 2017 | Valparaiso, Ind. | L | 67-50 |
| Dec. 10, 2016 | Springfield, Mo. | W | 84-81 |
| Dec. 19, 2015 | Valparaiso, Ind. | W | 74-45 |
| Dec. 15, 2012 | Springfield, Mo. | W | 62-54 |
| Feb. 19, 2011 | Valparaiso, Ind. | W | 80-67 |
| Feb. 17, 1990 | Valparaiso, Ind. | L | 76-60 |
| Jan. 20, 1990 | Springfield, Mo. | L | 73-56 |



Men's Basketball Game Notes

Contact: AARON LEAVITT Aaron.Leavitt@valpo.edu **Office:** 219.464.6953 **Cell:** 219.476.6680 www.valpoathletics.com Valpo Sports Media Relations Athletics-Recreation Center 1009 Union Street Valparaiso IN 46383



Matt Lottich

3rd Season * Stanford, 2004 51-35 Overall and at Valpo

Matt Lottich is in his sixth season overall at Valparaiso University and third season as head coach of the men's basketball program for the 2018-2019 season.

Lottich led Valpo to 15 victories in his second season in charge in 2017-2018 and guided the Crusaders through the move to the Missouri Valley Conference, which ended the campaign ranked eighth nationally in conference RPI.

In his first season at the helm of the Crusader men's basketball program, Lottich guided Valpo to its fifth Horizon League regular season championship in the last six years as he led the Crusaders to 24 wins and an at-large berth into the NIT. Lottich's inaugural season as head coach was highlighted by a home win over a nationally-ranked Rhode Island squad, as well as neutral-site wins over Alabama and BYU to capture the MGM Grand Main Event.

Lottich coached the Horizon League Player of the Year and an NABC Third Team All-American in Alec Peters, guiding the senior as he closed out one of the top careers in program history. Peters enjoyed his finest season as a senior, ranking among the top-20 in the nation in both scoring and rebounding and breaking five of Valpo's career records.

Lottich was hired as the 22nd head coach in the history of the Valpo men's basketball program in April of 2016. Lottich, who had served the previous three seasons as an assistant coach on the Crusaders' staff, became just the program's fifth head coach in the last 36 years.

Lottich arrived at Valparaiso University in summer 2013 and helped guide the Crusaders to 78 victories over his three seasons as an assistant. Valpo won two Horizon League regular season championships and one league tournament title over those three years.

The Crusaders recorded the top two victory totals in program history over Lottich's final two years as an assistant. Valpo broke the previous school record for wins in a season during the 2014-2015 campaign, winning 28 games and earning a berth in the NCAA Tournament. Then, the 2015-2016 season saw Valpo win a program-record 30 games and advance to the NIT championship game at Madison Square Garden.

Lottich brings nearly a decade of professional playing experience to the head coaching position at Valparaiso University. Lottich spent eight years playing professionally in Japan for the Oita Heat Devils and the Osaka Evessa, earning All-Star recognition four times. He also played one season in Germany in the Bundesliga for the Dusseldorf Giants, played one season in New Zealand in the NBL for the Harbor Heat and was a member of the New Jersey Nets' summer league team in 2004.

Lottich played collegiately at Stanford University from 2000 through 2004. As a senior in 2003-2004, he helped lead the Cardinal to the Pac-10 title while earning NABC All-Star plaudits, awarded to the top-15 seniors in college basketball. He was also a member of the Wooden Award midseason watch list and was an Honorable Mention All Pac-10 selection as a senior. Lottich was also a member of the program's conference championship squad as a freshman in 2000-2001 and still ranks among Stanford's single-season and career leaders in 3-pointers made.

Off the court, Lottich came to Valpo from the National Collegiate Scouting Association, where he started in January 2013. Lottich ascended to the position of head scout during his time with the NCSA, which helps high school athletes navigate the world of college recruiting. Lottich also co-founded the TEAM Life Skills basketball camp in 2004 and spent nine years managing and developing the camp.

Lottich played his prep basketball at New Trier [III.] H.S., where he was named the Chicago Tribune Athlete of the Year in 2000 and holds the distinction of being the program's all-time leading scorer. Lottich graduated from Stanford University in 2004 and currently resides in Valparaiso with his wife, Kylan, and their four children: Grace, Matthan, Christian and Landon.

Men's Basketball Game Notes

Contact: AARON LEAVITT Aaron.Leavitt@valpo.edu **Office:** 219.464.6953 **Cell:** 219.476.6680 www.valpoathletics.com Valpo Sports Media Relations Athletics-Recreation Center 1009 Union Street Valparaiso IN 46383

#0 Javon Freeman Guard * 6'3" * 175 lbs. * Freshman Chicago, III. Whitney Young H.S.



2018-19: Opened career with 22 points on 7-of-8 shooting (2-2 3PT) and 6-of-8 from the foul line in Nov. 6 win over Concordia University Chicago ... became first Valpo freshman to pace the Crusaders in their season opener, as well as the highest-scoring Crusader freshman in his Valpo debut, since Lubos Barton scored

27 in a win over South Carolina in November of 1998 ... added four rebounds, four assists and a team-best three steals as well ... tallied 10 points against Western Kentucky on Nov. 15 ... finished with 12 points, four rebounds and three assists in win over Monmouth Nov. 16 ... closed out Myrtle Beach Invitational with 11 points versus Wake Forest Nov. 18 ... tallied 11 points, six rebounds and four assists in overtime win over SIUE Nov. 21 ... first Valpo freshman in at least 30 years to open career with five straight double-figure scoring efforts - only two others (Bryce Drew, Erik Buggs) had opened with even three straight ... had his streak of double-digit scoring totals come to an end Nov. 24 at West Virginia, finishing with nine points ... tallied nine points, three assists and three steals in Nov. 28 win at UNLV ... went 4-of-6 from the floor for eight points and added three assists in Dec. 2 win over UC Riverside ... set a season high with seven rebounds to go with nine points Dec. 4 against High Point ... poured in 15 points and matched season best with seven rebounds, also adding three assists without a turnover in Dec. 8 win at George Washington ... tallied seven points, four rebounds and two steals Dec. 17 against Ball State ... registered nine points and four rebounds Dec. 19 at Texas A&M ... scored 15 points on 6-of-10 shooting and matched season highs with seven rebounds and four assists in Dec. 29 win over Purdue Northwest ... finished with five points and six rebounds Jan. 2 in win over Illinois State ... notched nine points and four rebounds in Jan. 5 win at Missouri State ... led all players with 17 points on 7-of-10 shooting in win against Bradley Jan. 8 ... also tallied three steals against the Braves to tie a season best ... registered 11 points, six rebounds, three assists and a pair of steals in Jan. 12 win at Southern Illinois ... tallied eight points and four rebounds Jan. 15 at Loyola ... matched season high with four assists while not committing a turnover in Jan. 19 win over UNI ... recorded six points, three rebounds and two blocks Jan. 23 at Indiana State ... played full 40 minutes Jan. 26 against Drake, finishing with nine points, four rebounds and four assists ... first Valpo player to play full 40 in a regulation game since March of 2012.

Prep: Standout for Whitney Young H.S. in his final two years of high school ... finished senior year fifth in voting for Mr. Basketball in the state of Illinois ... a consensus top-10 player in the Illinois Class of 2018 ... led Whitney Young to the Illinois class 4A state championship in 2017 as a junior and a second straight championship game appearance in 2018 ... averaged nearly 20 points and six rebounds per game as a senior, earning First Team All-State honors from the Chicago Sun-Times, the Chicago Tribune and the IHSA ... a Third Team All-State selection as a junior by the IHSA, averaging 13.6 points and better than five rebounds per game ... played previously at Seton H.S. ... played his AAU basketball for Meanstreets.

Personal: Son of Deanna Liberty ... major is sports management.

2018-19 SEASON HIGHS

| Points | 22, Concordia Chicago (11/6/18) |
|-----------------|---------------------------------|
| Rebounds | 7, three times (M.R. 12/29/18) |
| Assists | 4, five times (M.R. 1/26/19) |
| Steals | 3, four times (M.R. 1/8/19) |
| Blocks | 2, twice (M.R. 1/23/19) |
| FG Made | 7, twice (M.R. 1/8/19) |
| 3PT Made | 2, three times (M.R. 12/8/18) |
| FT Made | 6, Concordia Chicago (11/6/18) |
| | |

Men's Basketball Game Notes

Contact: AARON LEAVITT Aaron.Leavitt@valpo.edu **Office:** 219.464.6953 **Cell:** 219.476.6680 www.valpoathletics.com

Valpo Sports Media Relations Athletics-Recreation Center 1009 Union Street Valparaiso IN 46383

#1 Micah Bradford Guard * 6'2" * 155 lbs. * Junior Bourbonnais, III. Bradley-Bourbonnais H.S.



2018-19: Inactive for first two games of the season ... made season debut Nov. 16 in win over Monmouth ... inactive last 17 games due to injury.

2017-18: Saw action in 31 games off the bench for the Crusaders, averaging 16.4 minutes/game ... scored 5.1 points/game and finished second on the team with 68 assists ... posted team's best assist/turnover ratio (1.79/1) ... led Crusaders in assists on five occasions ... opened season with career-best 20-point effort in just 16 minutes off the bench in Nov. 10 win over North Park ... went 8-of-12 from the field in the win over the Vikings ... scored eight points apiece in three straight wins Nov. 15-21 at SIUE and against SE Louisiana and Samford ... posted nine points and four rebounds at Northwestern Dec. 14 ... scored eight points in just 12 minutes of action Dec. 18 in victory at Santa Clara ... set new career bests with five rebounds and six assists, committing just one turnover, while also scoring eight points in Jan. 6 win over Southern Illinois ... broke career best the next time out, dishing out seven assists in Jan. 10 win over Drake ... set a new career high for the third straight game Jan. 13 at UNI, tallying nine assists against just one turnover while also scoring eight points ... posted nine points in win over Indiana State Jan. 31 ... hit all four of his free throw attempts in six-point, four-assist effort in Feb. 17 win over Bradley ... totaled eight points and five assists in MVC Tournament game against Missouri State Mar. 1.

2016-17: Appeared in all 33 games for the Crusaders as a freshman, starting on 11 occasions ... averaged 4.0 points in 14 minutes per game ... scored in double figures three times ... started 11 consecutive Horizon League contests for Valpo Jan. 12-Feb. 17, a stretch during which the Crusaders went 9-2 ... opened career with seven points in 14 minutes of run Nov. 11 versus Southern Utah ... tallied 12 points in Nov. 14 win over Coppin State, including a 4-for-4 effort from the foul line ... also grabbed a season-high five rebounds in the win over the Eagles, a mark he would match Feb. 2 at Milwaukee ... scored eight points apiece in wins over Indiana State (Dec. 17) and Chicago State (Dec. 28) ... made first career start at Youngstown State Jan. 12 ... poured in 11 points in Jan. 16 victory over Green Bay ... knocked down a trio of 3-pointers in win against Northern Kentucky Jan. 29 ... scored season-high 14 points in Feb. 2 victory at Milwaukee, going 5-of-8 from the field - including 3-for-4 from 3-point range - in a season-high 32 minutes of action ... handed out season-best four assists and tallied a pair of steals in Feb. 19 win at Detroit Mercy, as well as recording his first career dunk ... came up with highlight reel play against the Titans as well, hitting a 65-footer that didn't count at halftime buzzer as it ricocheted off of the shot clock before falling through the basket.

Prep: A four-year letterwinner for the Boilermakers ... All-Area choice as a senior, averaged 19.2 points, 5.2 rebounds, 3.9 assists and 3 steals per game ... two-time All-Conference selection ... averaged 21 points per game as a junior ... ranked among the top-20 prospects in the Illinois Class of 2016 ... finished career as Bradley-Bourbonnais' all-time leading scorer.

Personal: Son of Barry and Aisha Bradford ... major is communication.

| | CAREER HIGHS | 2018-19 SEASON HIGHS |
|-----------------|------------------------------|----------------------|
| Points | 20, North Park (11/10/17) | Points |
| Rebounds | 5, three times (M.R. 1/6/18) | Rebounds |
| Assists | 9, at UNI (1/13/18) | Assists |
| Steals | 2, nine times (M.R. 2/24/18) | Steals |
| Blocks | 1, twice (M.R. 1/17/18) | Blocks |
| FG Made | 8, North Park (11/10/17) | FG Made |
| 3PT Made | 3, twice (M.R. 2/2/17) | 3PT Made |
| FT Made | 4. twice (M.R. 2/17/18) | FT Made |

Men's Basketball Game Notes

Contact: AARON LEAVITT Aaron.Leavitt@valpo.edu Office: 219.464.6953 Cell: 219.476.6680 www.valpoathletics.com Valpo Sports Media Relations Athletics-Recreation Center 1009 Union Street Valparaiso IN 46383

#2 Deion Lavender Guard * 6'3" * 205 lbs. * R-Senior Alton, III. * Marquette Catholic [UAB/Southern Illinois]

Graduate transfer in his final year of eligibility in 2018-19.



2018-19: Opened Valpo career with nine points, three rebounds, two steals and a team-best five assists (against just one turnover) in Nov. 8 win over Concordia University Chicago ... registered eight points and game-high seven assists Nov. 15 versus Western Kentucky ... led all players with 15 points, eight rebounds and five assists in win over Monmouth Nov. 16 ... tallied six points, five rebounds and six assists Nov. 18 against Wake Forest ... named to Myrtle Beach Invitational Honorable Mention All-Tournament Team ... first Valpo player in at least three decades to record five or more assists in each of the season's first four games ... just missed a double-double in Nov. 21 win over SIUE, tallying 10 points and a game-high nine rebounds ... handed out 10 assists without committing a turnover while also adding five points and six rebounds Nov. 24 at West Virginia ... first Valpo player to reach double figures in assists since February of 2007, and first to tally at least 10 assists without a turnover since January of 1997 ... posted nine points, four rebounds, three assists and a team-high four steals in win at UNLV Nov. 28 ... finished with 12 points (6-8 FG), seven rebounds and seven assists Dec. 2 in win over UC Riverside ... finished with eight points, six rebounds and four assists versus High Point Dec. 4 ... reached double figures in assists again Dec. 8 in win over George Washington, handing out 10 assists ... scored eight points against Ball State Dec. 17 ... finished with four points, four rebounds and four assists Dec. 19 at Texas A&M ... came off bench with seven points and five assists without committing a turnover Dec. 29 in win over Purdue Northwest ... scored eight points on 4-of-6 shooting and added four rebounds and three assists in Jan. 2 win over Illinois State ... set a new season high with 10 rebounds and added seven points and five assists without a turnover Jan. 5 in victory at Missouri State ... posted eight points, five rebounds and five assists in Jan. 8 win over Bradley ... finished with nine points and four assists in win at Southern Illinois Jan. 12, including game-securing layup with under 13 seconds to play ... totaled four points and four rebounds Jan. 15 at Loyola ... scored seven points, including key 3-pointer with 90 seconds to play, and recorded three rebounds and four assists in Jan. 19 win over UNI ... knocked down all four of his field goal attempts, including a pair of 3-pointers, in finishing with 10 points and a game-high seven rebounds at Indiana State Jan. 23 ... pulled down a game-high nine rebounds against Drake Jan. 26.

UAB: Played two seasons (2016-18) for the Blazers, appearing in 52 games ... started 14 games as a redshirt sophomore in 2016-17 ... led UAB and ranked eighth in Conference USA with 3.4 assists/game in 2016-17 ... also ranked ninth in the conference that season in assist/turnover ratio ... averaged 6.2 points and 2.8 rebounds per game in 2016-17, while also finishing second on the team with 25 steals.

Southern Illinois: Played one season (2014-15) for the Salukis ... appeared in 32 games as a freshman ... started on 13 occasions ... averaged 6.6 points/game and raised his scoring average to 8.6 points/game within MVC play, good for third on the team ... scored in double figures in seven of SIU's final 10 games, averaging 11.2 points/game over that 10-game stretch.

Prep: Played for Marquette Catholic H.S. in Alton, Ill. ... averaged 25.5 points/game as a high school senior ... led his team to a 22-7 overall record and regional championship as a senior.

Personal: Son of DeLeon Lavender.

| 2018-19 | SEASON | HIGHS |
|---------|--------|-------|
| | | |

| Points | 15, vs. Monmouth (11/16/18) |
|----------|------------------------------|
| Rebounds | 10, at Missouri St. (1/5/19) |
| Assists | 10, twice (M.R. 12/8/18) |
| Steals | 4, at UNLV (11/28/18) |
| Blocks | 1, twice (M.R. 1/26/19) |
| FG Made | 7, vs. Monmouth (11/16/18) |
| 3PT Made | 2, twice (M.R. 1/23/19) |
| FT Made | 5, twice (M.R. 12/29/18) |

Men's Basketball Game Notes

Contact: AARON LEAVITT Aaron.Leavitt@valpo.edu **Office:** 219.464.6953 **Cell:** 219.476.6680 www.valpoathletics.com Valpo Sports Media Relations Athletics-Recreation Center 1009 Union Street Valparaiso IN 46383

#3 Daniel Sackey Guard * 5'9" * 175 lbs. * Freshman Winnipeg, Manitoba, Canada Thornlea Secondard School



2018-19: Opened Valpo career Nov. 6 with 13 points, four rebounds and three assists off the bench in win over Concordia University Chicago ... scored two points and picked up a steal Nov. 18 against Wake Forest ... scored three points and grabbed a rebound in Nov. 21 win over SIUE ... scored two points and handed out

two assists at West Virginia Nov. 24 ... went a perfect 4-of-4 from the foul line and also grabbed three rebounds Nov. 28 in win at UNLV ... pulled down four rebounds and handed out four assists in win over UC Riverside Dec. 2 ... scored four points and recorded team-best three assists Dec. 17 versus Ball State ... made first career start in Dec. 29 win over Purdue Northwest, scoring five points, grabbing four rebounds and handing out season-best six assists ... knocked down a 3-pointer and handed out three assists in Jan. 5 win at Missouri State ... tied season high with six assists - four of which came prior to the first media timeout - and chipped in three points and three rebounds in win over Bradley Jan. 8 ... finished with four points and a pair of assists in Jan. 12 win at Southern Illinois ... scored seven points and grabbed a pair of rebounds Jan. 15 at Loyola ... scored seven points on 3-of-5 shooting in win over UNI Jan. 19 ... played season-high 37 minutes against Drake Jan. 26, matching career high with 13 points ... also handed out four assists and set new career best with four steals against the Bulldogs.

Prep: Played final season of prep basketball for Thornlea Secondary School in Thornhill, Ontario ... earned First Team All-Star honors from the Ontario Scholastic Basketball Association ... ranked #16 in his class in Canada by North Pole Hoops ... selected to the 2018 BioSteel All-Canadian Game ... won the Slam Dunk Contest in the festivities leading up to the game, and then finished with 17 points on 7-of-9 shooting to go with five rebounds and four assists as a starter in the All-Canadian Game ... has represented Canada on the international level as well ... played with the Canadian u17 squad at the 2016 FIBA u17 World Championship in Spain, helping the team to a 6-1 record and a fifth-place finish at the tournament.

Personal: Son of David and Mercy Sackey ... major is kinesiology.

2018-19 SEASON HIGHS

| Points | 13, twice (M.R. 1/26/19) |
|-----------------|--------------------------------|
| Rebounds | 4, three times (M.R. 12/29/18) |
| Assists | 6, twice (M.R. 1/8/19) |
| Steals | 4, Drake (1/26/19) |
| Blocks | |
| FG Made | 4, twice (M.R. 1/26/19) |
| 3PT Made | 1, five times (M.R. 1/19/19) |
| FT Made | 5, twice (M.R. 1/26/19) |

Men's Basketball Game Notes

Contact: AARON LEAVITT Aaron.Leavitt@valpo.edu Office: 219.464.6953 Cell: 219.476.6680 www.valpoathletics.com Valpo Sports Media Relations Athletics-Recreation Center 1009 Union Street Valparaiso IN 46383

#4 Bakari Evelyn Guard * 6'2" * 180 lbs. * R-Junior Detroit, Mich./Hillcrest Academy/ Southfield Christian H.S. [Nebraska]



2018-19: Opened season with 12 points, five rebounds and five assists in victory over Concordia University Chicago Nov. 6 ... knocked down three 3-pointers as part of 11-point, four-rebound, four-assist performance against Western Kentucky Nov. 15 ... registered five points and three assists in Nov. 16 win over Monmouth ... led Valpo with 16 points

- 15 of which came after halftime - in Nov. 21 win over SIUE ... knocked down jumper with 11 seconds to go against the Cougars to force overtime ... finished with 10 points, four rebounds and four assists Nov. 24 at West Virginia ... helped cement win at UNLV Nov. 28, hitting 7-of-8 from the foul line over the final four minutes ... finished with 13 points, a team-best five assists and four steals - matching his career high - in the win over the Runnin' Rebels ... scored 10 points and pulled down four rebounds in Dec. 2 win over UC Riverside ... scored nine points Dec. 4 against High Point ... set new career highs for field goals made (10-15) and 3-pointers made (6-9) in finishing with a game-high 27 points in win at George Washington Dec. 8 ... led Valpo with 10 points at Texas A&M Dec. 19 ... missed game against Purdue Northwest Dec. 29 due to injury ... returned to action Jan. 2 against Illinois State with eight points in a winning effort ... connected on three 3-pointers in a 13-point showing in Jan. 5 win at Missouri State ... made big plays on back-to-back possessions late in Jan. 8 win over Bradley, hitting 3-pointer to extend lead to eight points and then assisting on a dunk the next time down the floor ... finished with six points, four rebounds and three assists in the win over the Braves ... limited to 12 minutes due to illness at Loyola Jan. 15 ... scored 14 points, including three 3-pointers, in Jan. 19 win over UNI ... had two assists and a 3-pointer on three straight possessions in final four minutes after UNI had cut Valpo's lead to three points ... scored eight points and a 3-pointer and tallied season-high six rebounds Jan. 26 against Drake.

2017-18: An MVC All-Newcomer Team selection ... the lone Crusader to start all 32 games, averaged 12.6 points/game to rank second on the team ... led Crusaders with 93 assists ... pushed scoring average to a team-best 14.1 points/game in MVC-only play while connecting at a 42.3% clip from 3-point range ... scored in double figures 22 times on the season, including four efforts of at least 20 points ... scored 14 points and handed out season-high seven assists Nov. 15 in win at SIUE ... tallied six assists to go with 13 points in win over Kent State in Savannah, Ga. Nov. 24 ... followed the next night by exploding for career-high 30 points and eight rebounds as Valpo defeated UNCW ... went 8-of-11 from the floor (3-4 3PT) and 11-of-12 from the foul line in win over the Seahawks ... 30 points marked a Valpo single-game high on the season ... named co-MVP of the Savannah Invitational ... hit season-high five 3-pointers (5-6) en route to 19 points Dec. 28 at Indiana State ... went 5-of-7 from the floor, including 4-of-5 from 3-point range, for 14 points in Jan. 6 win over Southern Illinois ... connected on four 3-pointers on his way to 19 points and four steals Jan. 13 at UNI ... scored 20 points in back-to-back games Jan. 27 at Illinois State and Jan. 31 against Indiana State ... also matched season best with four steals against the Redbirds ... recorded season-high nine rebounds Feb. 3 at Southern Illinois ... finished with team-best 22 points Feb. 11 in win over Illinois State, including four 3-pointers ... posted 19 points in home finale against UNI Feb. 20.

2016-17: Sat out season due to NCAA transfer regulations ... retained three seasons of eligibility.

2015-16 (Nebraska): Appeared in 18 games as a freshman for the Cornhuskers ... scored 24 points and grabbed nine rebounds ... knocked down all eight of his free throw attempts ... scored season-best seven points in win over Mississippi Valley State ... scored four points and grabbed two rebounds in Big Ten victory over Rutgers.

Prep: Played as a senior for Hillcrest (Ariz.) Academy, averaging 25.4 points, 5.3 rebounds and 4.3 assists per game ... scored 30 or more points on

| | CAREER HIGHS |
|-----------------|------------------------------------|
| Points | 30, vs. UNCW (11/25/17) |
| Rebounds | 9, at Southern Illinois (2/3/18) |
| Assists | 7, at SIUE (11/15/17) |
| Steals | 4, three times (M.R. 11/28/18) |
| Blocks | 1, six times (M.R. 1/12/19) |
| FG Made | 10, at George Washington (12/8/18) |
| 3PT Made | 6, at George Washington (12/8/18) |
| FT Made | 11, vs. UNCW (11/25/17) |

three occasions ... spent first three seasons at Southfield (Mich.) Christian, helping team to 73-7 record and three conseuctive Class D state titles ... averaged 17.4 points and 4.4 assists per game as a junior ... First Team All-State as a sophomore.

Personal: Son of Gerald Evelyn and Sandee Stone ... major is sports management, with a business minor.

3

F

| 2018-19 SEASON HIGHS | 3 |
|----------------------|---|
|----------------------|---|

| oints | 27, at George Washington (12/8/18) |
|----------|------------------------------------|
| Rebounds | 6, Drake (1/26/19) |
| Assists | 5, twice (M.R. 11/28/18) |
| teals | 4, at UNLV (11/28/18) |
| Blocks | 1, three times (M.R. 1/12/19) |
| G Made | 10, at George Washington (12/8/18) |
| PT Made | 6, at George Washington (12/8/18) |
| T Made | 7, at UNLV (11/28/18) |

Men's Basketball Game Notes

Contact: AARON LEAVITT Aaron.Leavitt@valpo.edu **Office:** 219.464.6953 **Cell:** 219.476.6680 www.valpoathletics.com

Valpo Sports Media Relations Athletics-Recreation Center 1009 Union Street Valparaiso IN 46383

#5 Markus Golder Guard/Forward * 6'6" * 195 lbs. * R-Junior Portland, Ore. * Clackamas H.S. [North Idaho]



2018-19: Went 6-of-9 from the floor for 16 points to go with five rebounds in season-opening win over Concordia University Chicago Nov. 6 ... led Valpo off the bench with 15 points (5-7 FG) and eight rebounds Nov. 15 against Western Kentucky ... scored eight points in win over Monmouth Nov. 16 ... finished with eight points, five rebounds and three

assists Nov. 21 in win over SIUE ... tallied 13 points off the bench and added five rebounds Nov. 24 at West Virginia ... 10-point performance in Nov. 28 win at UNLV included four dunks, two of which were highlight-reel put-back slams ... also blocked a pair of shots in the win over the Runnin' Rebels ... needed just 19 minutes to score 16 points (6-8 FG, 3-4 3-PT) in Dec. 2 win over UC Riverside ... matched career high with three triples against the Highlanders ... scored 14 points on 5-of-7 shooting and grabbed four rebounds Dec. 17 against Ball State ... made first start of season Dec. 29 against Purdue Northwest and matched career high with 18 points, adding six rebounds and three steals as well ... nailed game-winning 50-foot buzzer-beater for victory over Illinois State Jan. 2 ... shot was Valpo's first buzzer-beater for a win from beyond halfcourt in 20 years ... shot earned number 1 spot on ESPN SportsCenter Top 10 ... capped night where he finished with 10 points and seven rebounds ... went 4-of-6 from the floor for 11 points in win at Missouri State Jan. 5 ... tied season high with eight rebounds and scored nine points Jan. 8 in win over Bradley ... tallied 10 points and handed out three assists in win at Southern Illinois Jan. 12 ... led Valpo with 16 points on 6-of-8 shooting, including three 3-pointers, at Loyola Jan. 15 ... scored 13 first-half points in Jan. 19 win over UNI and also tallied six rebounds and two steals ... tied for team-high honors with 14 points at Indiana State Jan. 23 ... suffered injury less than five minutes into Jan. 26 game against Drake and did not return, finishing with three points and four rebounds.

2017-18: Named to the MVC All-Bench Team ... saw action in all 32 games in his first year with the Crusaders, starting on five occasions ... averaged 22.6 minutes/game ... finished third on the team, averaging 9.5 points/game ... paced Valpo with 138 total rebounds on the year ... led the Crusaders in both 3-point percentage (42.9%) and free throw percentage (83.1%) ... also tallied a team-best 22 dunks on the season ... posted 19 double-figure scoring efforts ... led Valpo in scoring three times, in rebounding on six occasions and in assists five times ... opened Valpo career by scoring in double figures in each of his first three games - the first Crusader to do so since 2009 ... debuted with 12 points and a season-high 10 rebounds in Nov. 10 win over North Park ... followed with 17 points (6-9 FG) and three blocks in Nov. 13 win over Trinity Christian, and 10 points in win at SIUE Nov. 15 ... hit 5-of-7 from the floor for 15 points in Nov. 24 win over Kent State ... tallied 13 points, including a perfect 5-of-5 from the foul line, and four assists in MVC win over Southern Illinois Jan. 6 ... scored season-high 18 points at UNI Jan. 13, finishing 7-of-11 from the floor, including 3-of-5 from 3-point range ... went for 13 points and dished out season-best five assists at Southern Illinois Feb. 3 ... game against the Salukis kicked off a stretch of eight consecutive double-figure scoring efforts to close the season - the longest-such stretch by a Crusader off the bench since the 2002-03 season ... led Crusaders at Evansville Feb. 7 with 15 points (6-10 FG; 3-7 3PT) despite playing just 19 minutes ... went 7-of-10 from the field for 16 points in Feb. 11 win over Illinois State ... paced Crusaders with 16 points (6-8 FG; 2-3 3PT) and also grabbed seven rebounds in victory over Bradley Feb. 17 ... ended regular season with 13 points on 6-of-10 shooting and nine rebounds in Feb. 24 win at Drake.

North Idaho College: Led the team as he averaged 18.9 points per game on 55% shooting from the floor as a redshirt freshman in 2016-17 ... also hit at a 39% clip from 3-point range and 81% from the foul line ... registered 6.6 rebounds per game ... helped lead the way as North Idaho finished the season with a 25-5 record, including a 13-3 mark in Northwest Athletic Conference play, and earned the NWAC East Region title ... redshirted as a freshman in 2015-16.

CAREER HIGHS

| Points | 18, twice (M.R. 12/29/18) |
|-----------------|----------------------------------|
| Rebounds | 10, North Park (11/10/17) |
| Assists | 5, at Southern Illinois (2/3/18) |
| Steals | 3, three times (M.R. 12/29/18) |
| Blocks | 3, Trinity Christian (11/13/17) |
| FG Made | 7, three times (M.R. 12/29/18) |
| 3PT Made | 3, five times (M.R. 1/15/19) |
| FT Made | 5, three times (M.R. 11/15/18) |

Prep: A three-year letterwinner for the Cavaliers ... earned First Team All-State and All-League accolades as a senior, leading Clackamas in scoring and rebounding ... helped the Cavaliers to back-to-back appearances in the state playoffs.

R

31

F

Personal: Son of Jessicah Golder ... major is communication.

2018-19 SEASON HIGHS

| oints | 18, Purdue Northwest (12/29/18) |
|----------|------------------------------------|
| lebounds | 8, twice (M.R. 1/8/19) |
| ssists | 3, three times (M.R. 1/12/19) |
| teals | 3, Purdue Northwest (12/29/18) |
| locks | 1, twice (M.R. 1/2/19) |
| G Made | 7, Purdue Northwest (12/29/18) |
| PT Made | 3, twice (M.R. 1/15/19) |
| T Made | 5, vs. Western Kentucky (11/15/18) |
| | |



Men's Basketball Game Notes

Contact: AARON LEAVITT Aaron.Leavitt@valpo.edu Office: 219.464.6953 Cell: 219.476.6680 www.valpoathletics.com Valpo Sports Media Relations Athletics-Recreation Center 1009 Union Street Valparaiso IN 46383

#12 Langston Stalling Guard * 6'3" * 210 lbs. * Freshman Gary, Ind. Bowman Academy

Walk-on who is attending Valparaiso University on a Lilly Scholarship.



2018-19: Knocked down all four of his free throw attempts in Valpo debut in Nov. 6 win over Concordia
University Chicago, finishing with four points and three rebounds in 11 minutes ... played final minute in win over Monmouth Nov. 16
... grabbed a rebound in two minutes of action at Texas A&M Dec. 19 ... played final five minutes of win over Purdue Northwest Dec.
29 ... played last two minutes of Jan. 5 win at Missouri State.

Prep: Played at Bowman Academy in Gary, Ind. ... averaged 18.6 points, 4.5 rebounds, 2.6 assists and 2.4 steals as a senior for the Eagles ... averaged 24.2 points, 6.0 rebounds and 5.0 assists as a junior ... class valedictorian.

Personal: Son of Kenneth and Pamela Stalling ... major is biochemistry.

2018-19 SEASON HIGHS

| Points | 4, Concordia Chicago (11/6/18) |
|-----------------|--------------------------------|
| Rebounds | 3, Concordia Chicago (11/6/18) |
| Assists | 1, Concordia Chicago (11/6/18) |
| Steals | |
| Blocks | 1, Concordia Chicago (11/6/18) |
| FG Made | |
| 3PT Made | |
| FT Made | 4, Concordia Chicago (11/6/18) |

Men's Basketball Game Notes

Contact: AARON LEAVITT Aaron.Leavitt@valpo.edu Office: 219.464.6953 Cell: 219.476.6680 www.valpoathletics.com

Valpo Sports Media Relations Athletics-Recreation Center 1009 Union Street Valparaiso IN 46383

#14 Jaume Sorolla Center * 7'0" * 240 lbs. * Junior Tortosa, Spain Sunrise Christian [Kan.] Academy



2018-19: Missed first six games of season (ankle) ... was in uniform Nov. 24 at West Virginia for first time on the season, but did not see action ... made his season debut Nov. 28 in win at UNLV, chipping in two points and three rebounds in nine minutes of play ... scored on only field goal attempt in 11 minutes of action in Dec. 2 win over UC Riverside

... blocked pair of shots and grabbed two boards versus High Point Dec. 4 ... scored three points and grabbed team-best six rebounds in 25 minutes off the bench Dec. 17 against Ball State ... matched career high with three steals at Texas A&M Dec. 19 ... narrowly missed double-double in Dec. 29 win over Purdue Northwest, tallying 11 points and a game-high nine rebounds off the bench ... went 4-of-5 from the floor for nine points and grabbed six rebounds in Jan. 5 win at Missouri State ... knocked down first career 3-pointer in Jan. 8 win over Bradley, part of six-point, three-rebound effort ... went 3-of-4 from the floor in finishing with seven points in Jan. 12 win at Southern Illinois ... blocked three shots at Loyola Jan. 15 ... hit both of his field goal attempts and pulled down three rebounds in Jan. 19 win at UNI ... made first start of season Jan. 26 against Drake and scored season-high 13 points, going 6-of-7 from the field ... also set a career high against the Bulldogs with five blocked shots.

2017-18: Saw action in 30 games as a sophomore for Valpo, starting 14 times ... played 16.3 minutes/game, averaging 4.9 points and 3.4 rebounds per game ... led Crusaders with 32 blocked shots ... scored in double figures three times ... after missing season's first two games, scored eight points on 4-of-6 shooting in his debut Nov. 15 in win at SIUE ... approached double-double in win in Savannah over UNCW Nov. 25, finishing with eight points and eight rebounds ... set then-career best in win over Utah State Nov. 28 as part of MWC/MVC Challenge, going 5-of-6 from the field and 6-of-7 from the foul line for 16 points to go with eight rebounds ... reached double figures in the rebounding column at #21 Purdue Dec. 7, grabbing 10 rebounds ... set new career high with 17 points in Jan. 6 win over Southern Illinois, going 5-of-6 from the floor and hitting a career-best seven free throws (7-8) ... needed just 12 minutes to tally his 17 points against the Salukis, becoming the first Valpo player in at least 30 years to score 17 or more points while playing 12 or fewer minutes ... followed the next two games with back-to-back nine-point efforts, including doing so on perfect 4-of-4 shooting from the field Jan. 13 at UNI ... blocked season-high four shots at Evansville Feb. 7, a mark he would match in Feb. 17 home win over Bradley ... posted 12 points on 6-of-7 shooting and also blocked three shots at Loyola Feb. 14 ... pulled down seven rebounds in regular season finale at Drake Feb. 24.

2016-17: Played in 32 games for the Crusaders during his freshman season, starting on nine occasions ... averaged 5.2 points and 4.4 rebounds per game while playing an average of 19.1 minutes per contest ... scored in double figures five times and grabbed at least 10 rebounds twice ... stepped up game within Horizon League play, averaging 6.9 points and 4.9 rebounds per game on 54.8% shooting (2.9 points and 3.6 rebounds per game on 32.6% shooting in non-league play) ... led Crusaders with 30 blocked shots ... finished year tied for sixth in the Horizon League overall and tied for fifth within league play in blocked shots/game ... debuted against Southern Utah Nov. 11 with two points and three rebounds in eight minutes of action ... enjoyed best game of season to that point Dec. 7 at #6/7 Kentucky, coming off the bench to approach a double-double with eight points and nine rebounds ... stodd out in post Dec. 17 in win over Indiana State with eight points and season-high 12 rebounds ... picked up double-double versus Oakland on Jan. 6, finishing with 11 points and 10 rebounds to go with three blocked shots ... scored 12 points on three occasions within league play - Jan. 12 at Youngstown State (6-11 FG), Jan. 22 versus UIC (5-8 FG) and Feb. 9 versus Cleveland State (5-7 FG), all three of which were Valpo wins ... blocked three shots to match season best Jan. 27 against Wright State and Feb. 11 versus Youngstown State ... set new career best at Oakland on Feb. 17 with 14 points on 5-of-6 shooting from the field and 4-of-4 from the foul line ... also tallied nine rebounds against the Golden Grizzlies.

Prep: Spent last year in the United States, playing at Sunrise Christian Academy in Wichita, Kansas ... has represented his native Spain in a number of FIBA competitions, including U16 and U18 European Championships ... most recently, was a member of Spain's gold-medal winning U20 European Championship gold medalist squad in July of 2016, averaging 4.7 points and 2.1 rebounds per game ... was a member of Spain's team at the 2014 U17 World Championships, averaging 7.3 points and 4.6 rebounds per game as the team came in fourth place ... started playing basketball for CB Cantaires

| CAREER HIGHS | | spent six years playing in the FC Barcelona | 2018-19 SEASON HIGHS | |
|-----------------|--------------------------------|---|----------------------|--------------------------------|
| Points | 17, Southern Illinois (1/6/18) | program. | Points | 13, Drake (1/26/19) |
| Rebounds | 12, Indiana St. (12/17/16) | Denne i la Como C Dene Como 11, con 1, A de | Rebounds | 9, Purdue Northwest (12/29/18) |
| Assists | 3, Cleveland St. (2/9/17) | Personal: Son of Paco Sorolla and Ada Menasanch major is international business. | Assists | 2, three times (M.R. 1/23/19) |
| Steals | 3, twice (M.R. 12/19/18) | Menasanch major is mernational business. | Steals | 3, at Texas A&M (12/19/18) |
| Blocks | 5, Drake (1/26/19) | | Blocks | 5, Drake (1/26/19) |
| FG Made | 6, three times (M.R. 1/26/19) | | FG Made | 6, Drake (1/26/19) |
| 3PT Made | 1, Bradley (1/8/19) | | 3PT Made | 1, Bradley (1/8/19) |
| FT Made | 7, Southern Illinois (1/6/18) | | FT Made | 1, seven times (M.R. 1/26/19) |



Men's Basketball Game Notes

Contact: AARON LEAVITT Aaron.Leavitt@valpo.edu

Office: 219.464.6953 Cell: 219.476.6680 www.valpoathletics.com Valpo Sports Media Relations Athletics-Recreation Center 1009 Union Street Valparaiso IN 46383

#21 Derrik Smits Center * 7'1" * 240 lbs. * R-Junior Zionsville, Ind. Zionsville H.S.



2018-19: Went 8-of-9 from the floor for 18 points and seven rebounds in just 18 minutes off the bench in season-opening win over Concordia University Chicago Nov. 6 ... registered seven points and seven rebounds in Nov. 16 win over Monmouth ... set new career best Nov. 18 against Wake Forest, scoring 23 points (9-16 FG; 5-6 FT) - 19 of which came in the second half ... also pulled down a team-high seven rebounds against Wake ... named to Myrtle Beach Invitational Honorable Mention All-Tournament Team ...

registered 10 points and matched his then-career best with eight rebounds in Nov. 21 win over SIUE ... led Valpo with 20 points (9-12 FG) and seven rebounds, and set a new career high with five blocked shots Nov. 24 at West Virginia ... led all players with 20 points and set a new career best with 12 rebounds in Nov. 28 win over UNLV, picking up first career double-double ... paced Valpo for fourth time in five-game span with 18 points (8-13 FG) in win over UC Riverside Dec. 2, while also grabbing six rebounds ... recorded second double-double in three games, scoring 14 points and matching career high with 12 boards against High Point Dec. 4 ... narrowly missed another double-double, finishing with 11 points and nine rebounds in Dec. 8 win at George Washington ... also handed out assists on consecutive possessions for a pair of key 3-pointers in final three minutes of the win over the Colonials ... registered eight points and six rebounds at Texas A&M Dec. 19 ... went a perfect 5-of-5 from the field for 10 points in just 11 minutes in Dec. 29 win over Purdue Northwest, blocking four shots as well ... narrowly missed a double-double in Jan. 2 win over Illinois State, finishing with 10 points and a game-high nine rebounds ... needed just 18 minutes to finish with 10 points (4-6 FG) and seven rebounds in win at Missouri State Jan. 5 ... went 3-of-5 from the field for six points in Jan. 8 win over Bradley ... paced Valpo with 16 points and eight rebounds, going a career-best 8-of-9 from the foul line, in Jan. 12 win at Southern Illinois ... scored eight points, including a perfect 4-of-4 effort from the foul line, and dished out a team-best three assists Jan. 15 at Loyola ... had one of best career efforts in Jan. 19 win over UNI, finishing with 21 points and 11 rebounds ... went for 13 and 8 in the second half alone in the win ... tied for team-high honors with 14 points at Indiana State Jan. 23 ... missed Jan. 26 game against Drake due to injury.

2017-18: Appeared in all 32 games for the Crusaders as a sophomore, making 18 starts - including each of the final 16 games of the year ... averaged 7.5 points and 3.6 rebounds per game while playing 17.8 minutes per game ... finished second on the team with 21 blocked shots ... scored in double figures on 10 occasions ... surpassed previous career high in season opener, going for 14 points in Nov. 10 win over North Park ... hit all five of his field goal attempts as he finished with 10 points and a career-best eight rebounds in win over Trinity Christian Nov. 13 ... went a perfect 6-for-6 from the floor, finishing with 12 points in Nov. 19 win over SE Louisiana ... totaled 12 points, including 6-of-8 from the fooul line, and six rebounds Dec. 9 at Ball State ... scored in double figures in back-to-back wins in MVC play, posting 11 points Jan. 6 against Southern Illinois and 10 points Jan. 10 win over Drake ... matched career high with six made free throws, going 6-of-8 from the line in 14-point, six-rebound performance against Loyola Jan. 21 ... surpassed career best with 17 points Jan. 27 at Illinois State ... smashed career high in regular season finale at Drake Feb. 24, hitting 10-of-14 from the floor to lead the way with 22 points and six rebounds in the Crusader victory.

2016-17: Appeared in all 33 games for the Crusaders during his first season of action, starting 15 consecutive games Dec. 28-Feb. 17 ... averaged 3.4 points and 2.2 rebounds per game in 12.8 minutes per game of play ... finished second on the team with 17 blocked shots on the year ... scored first career points in nine-point effort in win over Ball State Nov. 27 ... posted strong game to open Horizon League play at UIC Dec. 30, finishing with 11 points on 5-of-8 shooting and six rebounds - both of which were season highs ... would go on to grab six rebounds in a game four more times over the last two-plus months of the season ... hit all three of his field goal attempts to finish with eight points in Jan. 8 win over Detroit Mercy ... tallied nine points in win at Cleveland State Jan. 14 ... blocked season-high three shots in victory over UIC Jan. 22 ... went 5-of-7 from the floor for 10 points and recorded a season-best five assists in Feb. 9 win against Cleveland State ... went 4-for-5 from the field to finish with eight points at Detroit Mercy Feb. 19.

2015-16: Sat out season due to injury ... awarded medical redshirt and maintained four seasons of eligibility.

Prep: Named an Indiana All-Star following his senior year at Zionsville H.S. ... had eight points, five rebounds and three blocks in Indiana's win over Kentucky to clinch two-game series sweep ... averaged 14.9 points, 5.8 rebounds and 2.6 blocks per game as a senior, helping lead Zionsville to 19 wins ... scored 10.6 points per game as a junior ... a two-time All-Conference honoree ... played AAU for Spiece Indy Heat.

| | CAREER HIGHS | Personal: Son of Rik and Candice Smits father | 2018 | -19 SEASON HIGHS |
|-----------------|-----------------------------------|--|----------|-----------------------------------|
| Points | 23, vs. Wake Forest (11/18/18) | | Points | 23, vs. Wake Forest (11/18/18) |
| Rebounds | 12, twice (M.R. 12/4/18) | Pacers and was an NBA All-Star in 1998 ma- | Rebounds | 12, twice (M.R. 12/4/18) |
| Assists | 5, Cleveland St. (2/9/17) | jor is communication, with a minor in business | Assists | 3, at Loyola (1/15/19) |
| Steals | 2, at Texas A&M (12/19/18) | administration. | Steals | 2, at Texas A&M (12/19/18) |
| Blocks | 5, at West Virginia (11/24/18) | | Blocks | 5, at West Virginia (11/24/18) |
| FG Made | 10, at Drake (2/24/18) | | FG Made | 9, three times (M.R. 1/19/19) |
| 3PT Made | | | 3PT Made | |
| FT Made | 8, at Southern Illinois (1/12/19) | | FT Made | 8, at Southern Illinois (1/12/19) |

Men's Basketball Game Notes

Contact: AARON LEAVITT Aaron.Leavitt@valpo.edu Office: 219.464.6953 Cell: 219.476.6680 www.valpoathletics.com Valpo Sports Media Relations Athletics-Recreation Center 1009 Union Street Valparaiso IN 46383

#23 Mileek McMillan Forward * 6'8" * 220 lbs. * Sophomore Merrillville, Ind. Merrillville H.S.



2018-19: Opened season with three points, three rebounds and two assists in Nov. 6 win over Concordia University Chicago ... tallied seven points and three rebounds Nov. 15 against Western Kentucky ... scored six points Nov. 18 against Wake Forest ... notched six points, including four free throws, in win over SIUE

Nov. 21 ... recorded two points and three rebounds Nov. 24 at West Virginia ... saw first action in a stretch of four games Dec. 8 in win at George Washington, hitting a 3-pointer and adding two steals, a rebound and an assist in nine minutes ... scored six points in 10 minutes off the bench at Texas A&M Dec. 19 ... tallied nine points and six rebounds in 13 minutes of action Dec. 29 in win over Purdue Northwest ... knocked down a 3-pointer and grabbed four rebounds in 10 minutes in Jan. 8 win over Bradley ... scored nine points, including a career-best 6-of-6 effort from the foul line, Jan. 15 at Loyola ... scored seven points Jan. 26 against Drake.

2017-18: Appeared in all 32 games as a freshman for the Crusaders, starting each of the season's final 18 games ... played 10.6 minutes/ game, averaging 3.2 points and 1.4 rebounds per contest ... shot 36.4% from 3-point range for the season ... debuted for Valpo with eight points and a season-high seven rebounds Nov. 10 in win over North Park ... hit all three of his field goal attempts to finish with seven points in win over Samford Nov. 21 ... tallied six points at UC Riverside Dec. 20 ... debuted in MVC play with six points in 30 minutes of action Dec. 31 against Missouri State ... enjoyed best shooting performance of his rookie year Jan. 24 against Evansville, knocking down 4-of-5 3-point attempts for a season-best 12 points ... averaged 6.7 ppg over stretch of three MVC games Feb. 14-20.

Prep: Played AAU for Indiana Elite ... key contributor to Merrillville's success as a junior, averaging nearly seven rebounds per game for the Pirates as they finished the year with a 22-2 record ... stood out at the Indiana Top 80 camp last October, being named the camp's Mr. Defender.

Personal: Son of Greg Lewis and Latina Cross ... major is sports management.

| Points | 12, Evansville (1/24/18) | | |
|-----------------|--------------------------------|--|--|
| Rebounds | 7, North Park (11/10/17) | | |
| Assists | 2, twice (M.R. 11/6/18) | | |
| Steals | 3, Drake (1/10/18) | | |
| Blocks | 2, Concordia Chicago (11/6/18) | | |
| FG Made | 4, Evansville (1/24/18) | | |
| 3PT Made | 4, Evansville (1/24/18) | | |
| FT Made | 6, at Loyola (1/15/19) | | |

2018-19 SEASON HIGHS

| Points | 9, twice (M.R. 1/15/19) |
|-----------------|-----------------------------------|
| Rebounds | 6, Purdue Northwest (12/29/18) |
| Assists | 2, Concordia Chicago (11/6/18) |
| Steals | 2, at George Washington (12/8/18) |
| Blocks | 2, Concordia Chicago (11/6/18) |
| FG Made | 2, five times (M.R. 1/26/19) |
| 3PT Made | 1, six times (M.R. 1/15/19) |
| FT Made | 6, at Loyola (1/15/19) |

Men's Basketball Game Notes

Contact: AARON LEAVITT Aaron.Leavitt@valpo.edu **Office:** 219.464.6953 **Cell:** 219.476.6680 www.valpoathletics.com Valpo Sports Media Relations Athletics-Recreation Center 1009 Union Street Valparaiso IN 46383

#33 John Kiser Guard/Forward * 6'5" * 205 lbs. * Junior Noblesville, Ind. Noblesville H.S.



2018-19: Kicked off season with six points and tied for team-high honors with seven rebounds in season-opening win over Concordia University Chicago Nov. 6 ... scored four points and grabbed three rebounds in Nov. 16 win over Monmouth ... played final two minutes of Dec. 2 win over UC Riverside, grabbing a

rebound and knocking down both ends of a critical 1-and-1 ... scored three points, pulled down six rebounds and tallied a pair of steals in Dec. 29 win over Purdue Northwest ... knocked down only field goal attempt and added two rebounds and two assists in Jan. 5 win at Missouri State ... played 14 minutes in Jan. 8 win over Bradley ... earned first start in over a calendar year in Jan. 12 win at Southern Illinois, finishing with five points ... set season high with seven points while adding six rebounds and matching his career best with three assists in 27 minutes of action in Jan. 19 win over UNI ... tallied six points, four rebounds and two assists Jan. 23 at Indiana State.

2017-18: Received scholarship following freshman year ... saw action in 26 games as a sophomore, starting three times ... averaged 18.2 minutes/game and grabbed 3.7 rebounds/game ... averaged seven points per game over the season's first five victories, scoring at least five points in all five games ... opened year with eight points in win over North Park Nov. 10 ... set new career bests with nine points and nine rebounds in Nov. 13 victory over Trinity Christian ... connected on a pair of 3-pointers for six points in Nov. 19 win against SE Louisiana ... finished with five points, six rebounds and a career-best three assists Nov. 21 in win over Samford ... grabbed six rebounds apiece in consecutive starts Dec. 14 at Northwestern and Dec. 18 at Santa Clara, scoring six points in the latter game as well ... after missing six games with an ankle injury, returned to action Jan. 21 against Loyola and pulled down six boards ... tallied seven boards Jan. 27 at Illinois State ... posted six points and six rebounds Feb. 7 at Evansville ... matched career high with nine rebounds Feb. 11 in home win over Illinois State ... followed the next time out with eight rebounds Feb. 14 at Loyola ... named an MVC Honorable Mention Scholar-Athlete.

2016-17: Walk-on saw action in 25 games in his first season with the Crusaders, earning a start Mar. 4 against Milwaukee at the Horizon League Championship ... played an average of 9.8 minutes/game, a mark which increased to 15.4 minutes/game over the season's final 10 games ... finished freshman year with 45 points scored and 53 rebounds, shooting 56.3% from the field ... debuted for Valpo with an assist Nov. 12 in win over Trinity Christian ... not only scored first career basket, but went 4-for-4 from the floor for eight points in Dec. 28 victory over Chicago State ... would match season high with eight points in the Horizon League Championship against Milwaukee Mar. 4 - leading the Crusaders in scoring - and in NIT action at Illinois on Mar. 14, where he went 4-for-6 from the field ... scored four points and grabbed five rebounds in Jan. 12 win at Youngstown State ... pulled down five boards and recorded a pair of steals at Green Bay Feb. 4 ... registered six rebounds in season-high 26 minutes of play in regular season finale at Northern Kentucky Feb. 26 ... totaled a season-best seven rebounds to go with his team-high eight points in league tournament play versus Milwaukee.

Prep: Averaged 21.2 points per game as a senior for the Millers, helping lead the team to a 14-9 record ... also averaged 6.9 rebounds and 3.3 assists per game ... played in the Hoosier Reunion Classic All-Star Game ... named an Indiana Junior All-Star following his

| | | junior season. | | |
|-----------------|---------------------------------|--------------------------------------|-----------------|--------------------------------|
| CAREER HIGHS | | Junior season. | 2018 | 8-19 SEASON HIGHS |
| Points | 9, Trinity Christian (11/13/17) | Personal: Son of Brian and Christina | Points | 7, UNI (1/19/19) |
| Rebounds | 9, twice (M.R. 2/11/18) | Kiser major is mechanical engineer- | Rebounds | 7, Concordia Chicago (11/6/18) |
| Assists | 3, twice (M.R. 1/19/19) | | Assists | 3, UNI (1/19/19) |
| Steals | 2, three times (M.R. 12/29/18) | ing. | Steals | 2, Purdue Northwest (12/29/18) |
| Blocks | 2, Illinois St. (2/11/18) | | Blocks | 1, SIUE (11/21/18) |
| FG Made | 4, twice (M.R. 3/14/17) | | FG Made | 3, Concordia Chicago (11/6/18) |
| 3PT Made | 2, SE Louisiana (11/19/17) | | 3PT Made | 1, twice (M.R. 1/19/19) |
| FT Made | 4, three times (M.R. 1/19/19) | | FT Made | 4, UNI (1/19/19) |

Men's Basketball Game Notes

Contact: AARON LEAVITT Aaron.Leavitt@valpo.edu Office: 219.464.6953 Cell: 219.476.6680 www.valpoathletics.com

Valpo Sports Media Relations Athletics-Recreation Center 1009 Union Street Valparaiso IN 46383

#35 Ryan Fazekas Guard/Forward * 6'7" * 200 lbs. * R-Junior Chesterton, Ind. * Marquette Catholic H.S. [Providence]



2018-19: Opened Valpo career with 18 points (6-8 FG; 3-4 3PT) and tied for team-high honors with seven rebounds in win over Concordia University Chicago Nov. 6 ... scored 14 points and grabbed four rebounds Nov. 15 against Western Kentucky ... tallied 13 points, including three 3-pointers, and pulled down four

boards in Nov. 16 win over Monmouth ... posted seven points and five rebounds Nov. 18 against Wake Forest ... named to Myrtle Beach Invitational Honorable Mention All-Tournament Team ... knocked down pair of 3-pointers, finishing with 10 points and five rebounds in Nov. 21 win over SIUE ... went 5-of-6 from the field, including 3-of-4 from 3-point range, in 15-point effort at West Virginia Nov. 24 ... grabbed nine rebounds, six of which came on the offensive end, in Nov. 28 win at UNLV ... went 4-of-6 from the 3-point line in 14-point effort Dec. 2 in win over UC Riverside ... hit pair of 3-pointers in eight-point effort Dec. 4 against High Point, including triple which tied game with 19 seconds to play ... set new collegiate high with 22 points, including six 3-pointers, in Dec. 8 win at George Washington ... scored 16 of his 22 points in the second half, including 3-pointers on back-to-back possessions with three minutes to go to turn a tie game into a five-point lead and both ends of a key 1-and-1 with 17 seconds remaining ... also pulled down eight rebounds against the Colonials ... led Valpo with 19 points, hitting 4-of-5 of his two-point attempts and 8-of-9 from the foul line, and grabbed five rebounds Dec. 17 against Ball State ... led all players with 19 points, including five 3-pointers, Dec. 29 in win over Purdue Northwest ... scored a team-best 14 points in Jan. 2 win over Illinois State ...played all 20 minutes of second half against the Redbirds after being limited to four first-half minutes due to foul trouble, scoring 11 of his 14 in the second half ... scored a team-high 18 points in Jan. 5 win at Missouri State, going 6-of-11 from 3-point range ... after missing first three attempts from deep, hit six of his next seven from downtown ... connected on early 3-pointer in Jan. 8 win over Bradley, but departed game after just seven minutes due to ankle injury ... missed next five games due to injury.

2017-18: Sat out season due to NCAA transfer regulations ... retained two seasons of eligibility.

Providence: Appeared in 58 games in his two years with the Friars, making 19 starts ... scored 232 points over his two seasons, including 56 3-pointers, and also grabbed 100 rebounds ... scored in double figures seven times, including a career-best 17 points on five 3-pointers as a freshman against Brown.

Prep: Standout at Marquette Catholic H.S. ... helped lead the Blazers to the 1A state championship in 2014 – where he scored 34 points, including a title-game record seven 3-pointers ... also helped Marquette Catholic to a repeat appearance in the state title game in 2015 ... averaged 25 points, 10 rebounds and four assists per game as a senior ... named an Indiana All-Star following his senior year, as well as a Indiana Junior All-Star after junior campaign ... was nominated for the 2015 McDonald's All-American team ... ranked the fourth-best prospect in Indiana in his class by ESPN.com ... played AAU for Mean Streets.

Personal: Son of Bill and Margaret Fazekas ... major is business management.

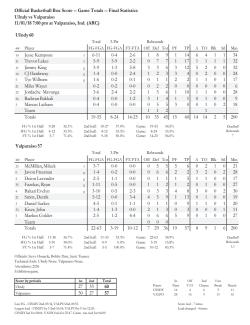
2018-19 SEASON HIGHS

| Points | 22, at George Washington (12/8/18) | | | |
|-----------------|------------------------------------|--|--|--|
| Rebounds | 9, at UNLV (11/28/18) | | | |
| Assists | 3, twice (M.R. 12/29/18) | | | |
| Steals | 1, three times (M.R. 11/18/18) | | | |
| Blocks | 1, High Point (12/4/18) | | | |
| FG Made | 7, twice (M.R. 12/29/18) | | | |
| 3PT Made | 6, twice (M.R. 1/5/19) | | | |
| FT Made | 8, Ball St. (12/17/18) | | | |

Men's Basketball Game Notes

Contact: AARON LEAVITT Aaron.Leavitt@valpo.edu **Office:** 219.464.6953 **Cell:** 219.476.6680 www.valpoathletics.com Valpo Sports Media Relations Athletics-Recreation Center 1009 Union Street Valparaiso IN 46383

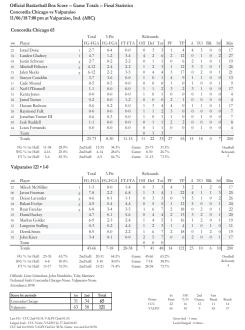
Exhibition Game Thursday, Nov. 1, 2018 Ulndy 60, Valpo 57



Game #3 Friday, Nov. 16, 2018 Valpo 64, Monmouth 53

| Va | paraiso 64 • 2-1 | | Total | 3.Pre | | | bound | | | | | | | | |
|--|--|---|---|---|---|--|---|--|--|---|--|--|---|--|---|
| | | | | | | | | | | | | | | | |
| AV4 | Player | | | FG-FGA | | | | Tot | PF | TP | | TO | Blk | Stl | Min |
| 21 | Dernik Smits | | | 0-0 | 1-2 | 2 | 5 | 7 | 3 | 7 | 1 | 5 | 1 | 1 | 28 |
| 00 | Javon Freeman | | | 1-3 | 3-6 | 2 | 2 | - 4 | 1 | 12 | 3 | 1 | 0 | 2 | 29 |
| 02 | Deion Lavender | | 7-8 | 0.1 | 1-2 | 1 | 7 | 8 | 3 | 15 | 5 | 4 | 0 | 1 | 30 |
| 04 | Bakari Evelyn | | | 1.5 | 0-1 | 0 | 1 | - 1 | 1 | 5 | 3 | 1 | - 0 | 2 | 33 |
| 35 | Ryan Fazekas | | 5-12 | 3-8 | 0-0 | 1 | 3 | - 4 | 1 | 13 | 0 | 1 | 0 | 0 | 30 |
| 01 | Micah Bradford | | 0-0 | 0-0 | 0-0 | 0 | 0 | - 0 | 0 | 0 | 0 | 1 | 0 | 0 | 3 |
| 03 | Daniel Sackey | | 0-1 | 0-0 | 0-0 | 0 | 0 | - 0 | 0 | 0 | 0 | 1 | 0 | 0 | 7 |
| 05 | Markus Golder | | 2-8 | 2-5 | 2-2 | 1 | 1 | 2 | 2 | 8 | 1 | 2 | 0 | 0 | 21 |
| 12 | Langston Stalling | | 0-0 | 0-0 | 0-0 | 0 | 0 | - 0 | 0 | 0 | 0 | 0 | 0 | 0 | 1 |
| 23 | Mileek McMillan | | 0-0 | 0-0 | 0-0 | 0 | 1 | - 1 | 4 | 0 | 0 | 2 | 0 | 0 | 3 |
| 33 | John Kiser | | 2-2 | 0-0 | 0-0 | 0 | 3 | 3 | 0 | 4 | 1 | 0 | 0 | 0 | 15 |
| | Team | | | | | 1 | 2 | 3 | | | | | | | |
| | Totals | | 25-50 | 7-22 | 7-13 | 8 | 25 | 33 | 15 | 64 | 14 | 18 | 1 | 6 | 200 |
| | FG % 1st Half: 11-26 4 | 12.3% | 2nd half: 1 | 4-24 58 | .3% Ga | ame: | 25-50 | 5 | 0.0% | | | | | | Deadhal |
| | | 21.4% | | | | | 7-22 | | 1.8% | | | | | | Rebound |
| | FT % 1st Half: 4-8 5 | 50.0% | 2nd half: | 3-5 60 | .0% Gd | ame: | 7-13 | 5 | 3.8% | | | | | | 0 |
| | Player | | Total FG-FGA | 3-Ptr FG-FGA | FT-FTA | | bound Def | | PF | TP | Α | то | Blk | Stl | Min |
| A14 | | | FG-FGA | FG-FGA | | Off | Def | Tot | | | | | | | |
| 444 04 | Player Mustapha Traore Ray Salnave | | FG-FGA 7-7 | | FT-FTA 0-0 2-2 | | | Tot 3 | PF 3 | 14 | A 1 0 | TO 2 2 | Blk 0 | Stl | Min 21 19 |
| 444 04 | Mustapha Traore Ray Salnave | | FG-FGA 7-7 2-7 | FG-FGA 0-0 | 0-0 | Off 2 | Def 1 | Tot 3 2 | 3 | 14 7 | 1 | 2 | 0 | 1 | 21 |
| 04 00 03 | Mustapha Traore | | FG-FGA 7.7 2.7 2.8 | FG-FGA 0-0 1-3 | 0-0 2-2 | Off 2 1 | Def 1 | Tot 3 | 3 | 14 | 1 | 2 | - 0 | 1 | 21 19 |
| 04 00 03 05 | Mustapha Traore Ray Salnave Deion Hammond | | FG-FGA 2-7 2-8 2-8 | FG-FGA 0-0 1-3 1-5 | 0-0 2-2 3-5 | Off 2 1 0 | Def 1 1 2 | Tot 3 2 2 | 3 0 3 | 14 7 8 | 1 0 1 | 2 2 2 | 000000000000000000000000000000000000000 | 1 1 0 | 21 19 28 |
| 04 00 03 05 24 | Mustapha Traore Ray Salnave Deion Hammond Nick Rutherford | | FG-FGA 2-7 2-8 2-8 | FG-FGA 0-0 1-3 1-5 0-1 | 0-0 2-2 3-5 0-0 | Off 2 1 0 0 | Def 1 1 2 3 | Tot 3 2 2 3 | 3 0 3 1 | 14 7 8 4 | 1 0 1 | 2 2 2 1 | 0 0 0 | 1 1 0 | 21 19 28 29 |
| 444 00 03 05 24 02 | Mustapha Traore Ray Salnave Deion Hammond Nick Rutherford Louie Pillari | | FG-FGA 2-7 2-8 2-8 2-8 2-5 | FG-FGA 0-0 1-3 1-5 0-1 1-4 | 0-0 2-2 3-5 0-0 0-0 | Off 2 1 0 0 0 | Def 1 2 3 3 | Tot 3 2 2 3 3 | 3 0 3 1 2 | 14 7 8 4 5 2 2 | 1 0 1 1 0 | 2 2 2 1 | 0 0 0 0 | 1 1 0 1 0 | 21 19 28 29 19 |
| 04 00 03 05 24 10 | Mustapha Traore Ray Salnave Deion Hammond Nick Rutherford Louie Pillari Melik Martin | | FG-FGA 2-7 2-8 2-8 2-8 2-5 1-1 | FG-FGA 0-0 1-3 1-5 0-1 1-4 0-0 | 0-0 2-2 3-5 0-0 0-0 0-0 | Off 2 1 0 0 0 1 | Def 1 2 3 3 0 | Tot 3 2 3 3 1 | 3 0 3 1 2 1 | 14 7 8 4 5 2 | 1 0 1 1 0 0 | 2 2 2 1 1 0 | 0 0 0 0 0 0 | 1 1 0 1 0 0 | 21 19 28 29 19 14 |
| 444 00 03 05 02 10 11 | Mustapha Traore Ray Salnave Deion Hammond Nick Rutherford Louie Pillari Melik Martin Trevon Gross Jr. | | FG-FGA 7-7 2-7 2-8 2-8 2-5 1-1 1-3 | FG-FGA 0-0 1-3 1-5 0-1 1-4 0-0 0-2 | 0-0 2-2 3-5 0-0 0-0 0-0 0-0 0-0 | Off 2 1 0 0 0 1 0 | Def 1 2 3 3 0 0 | Tot 3 2 3 3 1 0 0 2 | 3 0 3 1 2 1 1 | 14 7 8 4 5 2 2 | 1 0 1 1 0 0 0 0 | 2 2 2 1 1 0 0 | 0 0 0 0 0 0 0 | 1 0 1 0 0 0 2 1 | 21 19 28 29 19 14 4 |
| 04 00 03 05 24 02 10 11 13 | Mustapha Traore Ray Salnave Deion Hammond Nick Rutherfond Louie Pillari Melik Martin Trevon Gross Jr. George Papas Marcus McClary Dave Calloway Jr. | | FG-FGA 7-7 2-8 2-8 2-8 2-5 1-1 1-3 2-6 0-0 0-0 0-0 | FG-FGA 0-0 1-3 1-5 0-1 1-4 0-0 0-2 1-3 0-0 0-0 | 0-0 2-2 3-5 0-0 0-0 0-0 0-0 0-0 0-0 0-0 0-0 0-0 0 | Off 2 1 0 0 0 1 0 0 0 0 0 0 0 0 0 | Def 1 2 3 3 0 0 0 2 0 0 | Tot 3 2 3 3 1 0 0 2 0 | 3 0 3 1 2 1 1 0 2 0 | 14 7 8 4 5 2 2 2 5 0 0 | 1 0 1 0 0 0 3 0 0 0 0 | 2 2 1 1 0 0 0 0 0 0 | 0 0 0 0 0 0 1 0 | 1 0 1 0 0 0 2 1 0 | 21 19 28 29 19 14 4 15 13 2 |
| 444 00 03 05 24 02 10 11 13 14 | Mustapha Traore Ray Salnave Deion Hammood Nick Rutherford Louie Pillari Melik Martin Trevon Groos Jr. George Papas Marcus McClary Dave Calloway Jr. Michael James Jr. | | FG-FGA 7-7 2-7 2-8 2-8 2-5 1-1 1-3 2-6 0-0 0-0 0-0 0-1 | FG-FGA 0-0 1-3 1-5 0-1 1-4 0-0 0-2 1-3 0-0 0-2 1-3 0-0 0-0 0-0 0-0 0-0 0-0 0-0 0 | 0-0 2-2 3-5 0-0 0-0 0-0 0-0 0-0 0-0 0-0 0-0 0-0 0 | Off 2 1 0 0 0 1 0 0 0 0 0 0 0 0 0 0 | Def 1 2 3 3 0 0 0 0 2 0 0 0 0 0 0 0 0 0 0 0 0 0 | Tot 3 2 3 3 1 0 0 2 0 0 0 | 3 0 3 1 2 1 1 0 2 0 0 0 | 14 7 8 4 5 2 2 2 5 0 0 0 0 | 1 0 1 1 0 0 0 0 3 0 0 0 0 0 0 0 | 2 2 1 1 0 0 0 0 0 0 0 0 0 0 | 0 0 0 0 0 0 1 0 0 0 0 0 | 1 0 1 0 0 2 1 0 0 0 0 0 0 0 | 21 19 28 29 19 14 4 15 13 2 2 2 |
| 04 00 03 05 24 02 10 11 13 14 15 21 | Mustapha Traore Ray Salnave Deion Hammond Nick Ratherford Louie Pillari Melik Martin Trevon Gross Jr. George Papas Marcus McClary Dave Calloway Jr. Michael James Jr. Nikkei Rutty | | FG-FGA 7-7 2-8 2-8 2-8 2-5 1-1 1-3 2-6 0-0 0-0 0-0 0-1 0-1 | FG-FGA 0-0 1-3 1-5 0-1 1-4 0-0 0-2 1-3 0-0 0-0 0-0 0-0 0-0 0-0 | 0-0 2-2 3-5 0-0 0-0 0-0 0-0 0-0 0-0 0-0 0-0 0-0 0 | Off 2 1 0 0 1 0 0 0 0 0 0 0 0 2 | Def 1 1 2 3 3 0 0 0 2 0 0 1 | Tot 3 2 2 3 3 3 1 0 0 0 2 0 0 0 3 | 3 0 3 1 2 1 1 1 0 2 0 0 0 0 | 14 7 8 4 5 2 2 5 0 0 0 0 2 | 1 0 1 1 0 0 0 3 0 0 0 0 0 0 0 0 0 0 0 0 | 2 2 1 1 0 0 0 0 0 0 0 0 0 1 | 0 0 0 0 0 0 1 0 0 0 0 0 0 0 0 0 | 1 1 0 1 0 0 2 1 0 0 0 0 0 0 0 0 | 21 19 28 29 19 14 4 15 13 2 2 2 15 |
| 444 00 03 05 24 02 10 11 13 14 15 21 25 | Mustapha Traore Ray Salnave Doion Hammond Nick Rutherford Louie Pillari Melik Martin Tervon Groos Jr. George Papas Marcus McClary Dave Calloway Jr. Michael James Jr. Nikkie Rutty Samuel Chaput | | FG-FGA 7.7 2.8 2.8 2.5 1.1 1.3 2.6 0.0 0.0 0.1 0.1 0.2 | FG-FGA 0-0 1-3 1-5 0-1 1-4 0-0 0-2 1-3 0-0 0-0 0-0 0-0 0-0 0-0 0-0 0-0 | 0-0 2-2 3-5 0-0 0-0 0-0 0-0 0-0 0-0 0-0 0-0 0-0 0 | Off 2 1 0 0 1 0 0 0 0 0 0 0 0 0 0 2 0 0 | Def 1 1 2 3 3 0 0 0 2 0 0 0 1 1 1 | Tot 3 2 2 3 3 3 1 0 0 0 2 0 0 0 3 1 | 3 0 3 1 2 1 1 0 2 0 0 0 0 0 0 | 14 7 8 4 5 2 2 5 0 0 0 0 0 2 0 | 1 0 1 1 0 0 0 0 3 0 0 0 0 0 0 0 0 0 0 0 | 2 2 2 1 1 0 0 0 0 0 0 0 0 1 1 | 0 0 0 0 0 0 1 0 0 0 0 0 0 0 0 0 | 1 0 1 0 0 2 1 0 0 0 0 0 0 0 0 0 0 0 | 21 19 28 29 19 14 4 15 13 2 2 2 15 10 |
| 444 00 03 05 24 02 10 11 13 14 15 21 25 | Mustapha Traore Ray Salnave Decon Hammond Nick Rutherfond Louise Pillni Melik Martin Trevon Gross Jr. George Papas Marcus McClary Dave Calloway Jr. Michael James Jr. Nikkei Ruty Samuel Chaput Daigo Quinn | | FG-FGA 7-7 2-8 2-8 2-8 2-5 1-1 1-3 2-6 0-0 0-0 0-0 0-1 0-1 | FG-FGA 0-0 1-3 1-5 0-1 1-4 0-0 0-2 1-3 0-0 0-0 0-0 0-0 0-0 0-0 | 0-0 2-2 3-5 0-0 0-0 0-0 0-0 0-0 0-0 0-0 0-0 0-0 0 | Off 2 1 0 0 0 1 0 0 0 0 0 0 0 0 0 0 0 1 0 0 0 1 0 0 0 0 0 0 0 1 0 0 0 0 0 0 0 0 0 0 0 0 0 | Def 1 1 2 3 0 0 0 0 0 0 0 0 1 1 6 | Tot 3 2 3 3 1 0 0 0 2 0 0 0 3 1 7 | 3 0 3 1 2 1 1 1 0 2 0 0 0 0 | 14 7 8 4 5 2 2 5 0 0 0 0 2 | 1 0 1 1 0 0 0 3 0 0 0 0 0 0 0 0 0 0 0 0 | 2 2 1 1 0 0 0 0 0 0 0 1 1 1 1 | 0 0 0 0 0 0 1 0 0 0 0 0 0 0 0 0 | 1 1 0 1 0 0 2 1 0 0 0 0 0 0 0 0 | 21 19 28 29 19 14 4 15 13 2 2 2 15 |
| 444 00 03 05 24 02 10 11 13 14 15 21 25 | Mustapha Traore Ray Salnave Doion Hammond Nick Rutherfond Louis Pilini Melik Mariin Trevon Gross Jr. George Papas Marcus McClary Dave Calloway Jr. Michael James Jr. Nikkei Ratty Samuel Chaput Diago Quinn Team | | FG-FGA 7.7 2.8 2.8 2.5 1-1 1.3 2.6 0.0 0.0 0.1 0.1 0.1 2.4 | FG-FGA 0-0 1-3 1-5 0-1 1-4 0-0 0-2 1-3 0-0 0-0 0-0 0-0 0-0 0-0 0-0 0-0 | 0-0 2-2 3-5 0-0 0-0 0-0 0-0 0-0 0-0 0-0 0-0 0-0 2-2 0-0 0-0 | Off 2 1 0 0 1 0 0 0 0 0 0 0 2 0 0 1 0 0 1 0 | Def 1 1 2 3 3 0 0 0 0 0 0 0 0 0 1 1 6 3 | Tot 3 2 3 3 1 0 0 0 2 0 0 0 3 1 7 3 | 3 0 3 1 2 1 1 0 2 0 0 0 0 0 0 2 2 | 14 7 8 4 5 2 2 5 0 0 0 0 2 0 4 | 1 0 1 1 0 0 0 0 0 0 0 0 0 0 0 0 0 0 0 0 | 2 2 2 2 1 1 1 0 0 0 0 0 0 0 0 0 0 0 1 1 1 1 | 0 0 0 0 0 0 0 0 0 0 0 0 0 0 0 0 0 | 1 1 0 0 0 0 0 0 0 0 0 0 0 0 0 0 1 | 21 19 28 29 19 14 4 15 13 2 2 15 10 9 |
| 444 00 03 05 24 02 10 11 13 14 15 21 25 | Mustapha Traore Ray Salnave Decon Hammond Nick Rutherfond Louise Pillni Melik Martin Trevon Gross Jr. George Papas Marcus McClary Dave Calloway Jr. Michael James Jr. Nikkei Ruty Samuel Chaput Daigo Quinn | | FG-FGA 7.7 2.8 2.8 2.5 1.1 1.3 2.6 0.0 0.0 0.1 0.1 0.2 | FG-FGA 0-0 1-3 1-5 0-1 1-4 0-0 0-2 1-3 0-0 0-0 0-0 0-0 0-0 0-0 0-0 0-0 | 0-0 2-2 3-5 0-0 0-0 0-0 0-0 0-0 0-0 0-0 0-0 0-0 0 | Off 2 1 0 0 0 1 0 0 0 0 0 0 0 0 0 0 0 1 0 0 0 1 0 0 0 0 0 0 0 1 0 0 0 0 0 0 0 0 0 0 0 0 0 | Def 1 1 2 3 0 0 0 0 0 0 0 0 1 1 6 | Tot 3 2 3 3 1 0 0 0 2 0 0 0 3 1 7 | 3 0 3 1 2 1 1 0 2 0 0 0 0 0 0 2 2 | 14 7 8 4 5 2 2 5 0 0 0 0 0 2 0 | 1 0 1 1 0 0 0 0 3 0 0 0 0 0 0 0 0 0 0 0 | 2 2 1 1 0 0 0 0 0 0 0 1 1 1 1 | 0 0 0 0 0 0 1 0 0 0 0 0 0 0 0 0 | 1 0 1 0 0 2 1 0 0 0 0 0 0 0 0 0 0 0 | 21 19 28 29 19 14 4 15 13 2 2 2 15 10 |
| 444 00 03 05 24 02 10 11 13 14 15 21 25 | Marapha Traore Ray Salnave Deion Hammond Nick Rutherford Louis Pillini Melik Mariin Tervon Groos Jr. George Papas Marcus McClary Dave Calloway Jr. Michael James Jr. Nikkei Rutty Samuel Chaput Diago Quinn Team Totals | | FG-FGA 7-7 2-7 2-8 2-8 2-8 2-8 2-5 1-1 1-3 2-6 0-0 0-0 0-1 0-1 0-1 0-1 2-4 2-4 21-53 | FG-FGA 0-0 1-3 1-5 0-1 1-4 0-0 0-2 1-3 0-0 0-0 0-0 0-0 0-0 0-0 0-0 0-0 0-0 0 | 0.0 2.2 3.5 0.0 0.0 0.0 0.0 0.0 0.0 0.0 0.0 0.0 0 | Off 2 1 0 0 0 0 0 0 0 0 0 0 0 0 0 0 0 0 0 0 | Def 1 1 2 3 3 0 0 0 0 0 0 0 0 0 1 1 6 3 | Tot 3 2 2 3 3 1 0 0 2 0 0 0 3 1 7 3 30 | 3 0 3 1 2 1 1 0 2 0 0 0 0 0 0 2 2 | 14 7 8 4 5 2 2 5 0 0 0 0 2 0 4 | 1 0 1 1 0 0 0 0 0 0 0 0 0 0 0 0 0 0 0 0 | 2 2 2 2 1 1 1 0 0 0 0 0 0 0 0 0 0 0 1 1 1 1 | 0 0 0 0 0 0 0 0 0 0 0 0 0 0 0 0 0 | 1 1 0 0 0 0 2 1 0 0 0 0 0 0 1 7 | 21 19 28 29 19 14 4 15 13 2 2 15 10 9 |
| 444 00 03 05 24 02 10 11 13 14 15 21 25 | Marapha Tarore Ray Salanze Ray Salanze Niek Ruhheffol Niek Ruhheffol Meik Marin Meik Marin Merca McClary Dave Calloway Je Marca McClary Dave Calloway Je Michael James Je Nikkie Ruhy Samael Chaput Digo Quinn Team Toala P 0% to the 10–28 2 | | FG-FGA 7-7 2-7 2-8 2-8 2-8 2-8 2-5 1-1 1-3 2-6 0-0 0-0 0-1 0-1 0-2 2-4 21-53 20d half 1 | FG-FGA 0-0 1-3 1-5 0-1 1-4 0-0 0-2 1-3 0-0 0-2 1-3 0-0 0-0 0-0 0-0 0-0 0-0 0-0 0 | 0-0 2-2 3-5 0-0 0-0 0-0 0-0 0-0 0-0 0-0 0-0 2-2 0-0 0-0 | Off 2 1 0 0 0 0 0 0 0 0 0 0 0 0 0 | Def 1 1 2 3 3 0 0 0 0 2 0 0 0 1 1 6 3 23 | Tot 3 2 2 3 3 1 0 0 0 0 0 0 0 0 3 1 7 3 30 30 30 30 30 30 30 30 30 | 3 0 3 1 2 1 1 0 2 0 0 0 0 0 0 2 15 | 14 7 8 4 5 2 2 5 0 0 0 0 2 0 4 | 1 0 1 1 0 0 0 0 0 0 0 0 0 0 0 0 0 0 0 0 | 2 2 2 2 1 1 1 0 0 0 0 0 0 0 0 0 0 0 1 1 1 1 | 0 0 0 0 0 0 0 0 0 0 0 0 0 0 0 0 0 | 1 1 0 0 0 0 2 1 0 0 0 0 0 0 1 7 | 21 19 28 29 19 14 4 4 15 13 2 2 2 2 15 10 0 9 200 Deathal Rebound |
| 444 00 03 05 24 02 10 11 13 14 15 21 25 | Mustaphe Tazore Ray Salanze Deion Hammond Nick Rutherford Louie Pillari Melik Marini Tierono Groos Jr. George Papas Marcus McClary Dave Calloway Jr. Michael James Jr. Nikkei Rutty Samuel Chaput Diago Quinn Team Team Team Teal Pillari Ling Ling Science Marcus McClary Diago Quinn Team Teal Pillari Ling Ling Science Michael James Jr. | 55.7% | FG-FGA 7-7 2-8 2-8 2-5 1-1 1-3 2-6 0-0 0-0 0-1 0-1 0-2 2-4 21-53 2ad half 1 2ad half 1 | FG-FGA 0-0 1-3 1-5 0-1 1-4 0-0 0-2 1-3 0-0 0-2 1-3 0-0 0-0 0-0 0-0 0-0 0-0 0-0 0 | 0.0 2.2 3.5 0.0 0.0 0.0 0.0 0.0 0.0 0.0 0.0 0.0 0 | Off 2 1 0 0 0 0 0 0 0 0 0 0 0 0 0 | Def 1 1 2 3 3 0 0 0 0 0 0 0 0 0 0 1 1 1 3 3 0 0 0 0 0 1 1 2 3 3 0 0 0 0 0 1 1 2 3 3 0 0 0 0 0 0 1 1 1 2 3 3 0 0 0 0 0 0 1 1 1 1 2 3 3 0 0 0 0 0 0 1 1 1 1 1 1 1 1 1 1 1 1 1 | Tot 3 2 2 3 3 1 0 0 0 0 0 0 0 0 0 0 0 3 1 7 3 30 1 7 3 30 3 2 2 3 3 3 1 0 0 0 0 0 0 3 3 3 3 1 0 0 0 0 0 0 0 0 0 0 0 0 0 | 3 0 3 1 2 1 1 1 0 2 0 0 0 0 0 0 2 15 8.6% | 14 7 8 4 5 2 2 5 0 0 0 0 2 0 4 | 1 0 1 1 0 0 0 0 0 0 0 0 0 0 0 0 0 0 0 0 | 2 2 2 2 1 1 1 0 0 0 0 0 0 0 0 0 0 0 1 1 1 1 | 0 0 0 0 0 0 0 0 0 0 0 0 0 0 0 0 0 | 1 1 0 0 0 0 2 1 0 0 0 0 0 0 1 7 | 21 19 28 29 19 14 4 15 13 2 2 15 10 9 200 Deathal |
| 444 00 03 05 24 02 10 11 13 14 15 21 25 32 | Manaphe Trace Ray Salnave Devin Hammond Nack Ratherford Lenie Pillari Milki Martin Milki Martin Tareva Gross Jr. George Papas Marcas McClary Dave Calloway Jr. Michael James Jr. Michael James Jr. Michael James Jr. Machael James Jr. Machael James Jr. Machael James Jr. Daga Quinn Team Team Team Team College Statilation 1.12 PT/5 tor Half 2.22 K | 55.7% 8.3% 00.0% | FG-FGA 7.7 2.8 2.8 2.5 1-1 1-3 2.6 0.0 0.0 0.0 0.0 0.0 0.0 0.0 0.0 0.0 0 | FG-FGA 0-0 1-3 1-5 0-1 1-4 0-0 0-2 1-3 0-0 0-2 1-3 0-0 0-0 0-0 0-0 0-0 0-0 0-0 0 | 0.0 2.2 3.5 0.0 0.0 0.0 0.0 0.0 0.0 0.0 0.0 0.0 0 | Off 2 1 0 0 0 0 0 0 0 0 0 0 0 0 0 | Def 1 1 2 3 3 0 0 0 0 0 0 0 0 0 0 1 1 1 2 3 3 0 0 0 0 0 1 1 2 3 3 0 0 0 0 0 1 1 2 3 3 0 0 0 0 0 1 1 1 1 2 3 3 0 0 0 0 0 1 1 1 1 1 1 1 1 1 1 1 1 1 | Tot 3 2 2 3 3 1 0 0 0 0 0 0 0 0 0 0 0 3 1 7 3 30 1 7 3 30 3 2 2 3 3 3 1 0 0 0 0 0 0 3 3 3 3 1 0 0 0 0 0 0 0 0 0 0 0 0 0 | 3 0 3 1 2 1 1 0 0 0 0 0 0 0 2 2 15 8.6% 2.2% | 14 7 8 4 5 2 2 5 0 0 0 0 2 0 4 | 1 0 1 1 0 0 0 0 0 0 0 0 0 0 0 0 0 0 0 0 | 2 2 2 2 1 1 1 0 0 0 0 0 0 0 0 0 0 0 1 1 1 1 | 0 0 0 0 0 0 0 0 0 0 0 0 0 0 0 0 0 | 1 1 0 0 0 0 2 1 0 0 0 0 0 0 1 7 | 21 19 28 29 19 14 4 4 15 13 2 2 2 2 15 10 0 9 200 Deathal Rebound |
| 444 00 03 05 24 02 10 11 13 14 15 22 32 0ff5 | Musuph Tazoe Ray Sahave Deion Hammond Nick Ruherford Louie Pillar Melik Martin Tarevon Gross Je. George Papus Marcus McClany Dave Calloway Je. Michael James Je. Nakar Bany Samad Capate Dagio Quain Team Team Team Team Team Team Coll Statistical 122 PF % is 144 122 122 PF % is 144 222 122 | 85.7% 8.3% 00.0% | FG-FGA 7.7 2.7 2.8 2.8 2.5 1-1 1.3 2.6 0.0 0.0 0.1 0.1 0.1 0.1 0.2 2.4 21-53 2ad half 2ad half 2ad half 2ad half | FG-FGA 0-0 1-3 1-5 0-1 1-4 0-0 0-2 1-3 0-0 0-2 1-3 0-0 0-0 0-0 0-0 0-0 0-0 0-0 0 | 0.0 2.2 3.5 0.0 0.0 0.0 0.0 0.0 0.0 0.0 0.0 0.0 0 | Off 2 1 0 0 0 0 0 0 0 0 0 0 0 0 0 | Def 1 1 2 3 3 0 0 0 0 0 0 0 0 0 0 1 1 1 2 3 3 0 0 0 0 0 1 1 2 3 3 0 0 0 0 0 1 1 2 3 3 0 0 0 0 0 1 1 1 1 2 3 3 0 0 0 0 0 1 1 1 1 1 1 1 1 1 1 1 1 1 | Tot 3 2 2 3 3 1 0 0 0 0 0 0 0 0 0 0 0 3 1 7 3 30 1 7 3 30 3 2 2 3 3 3 1 0 0 0 0 0 0 3 3 3 3 1 0 0 0 0 0 0 0 0 0 0 0 0 0 | 3 0 3 1 2 1 1 0 0 0 0 0 0 0 2 2 15 8.6% 2.2% | 14 7 8 4 5 2 2 5 0 0 0 0 2 0 4 | 1 0 1 1 0 0 0 0 0 0 0 0 0 0 0 0 0 0 0 0 | 2 2 2 2 1 1 1 0 0 0 0 0 0 0 0 0 0 0 1 1 1 1 | 0 0 0 0 0 0 0 0 0 0 0 0 0 0 0 0 0 | 1 1 0 0 0 0 2 1 0 0 0 0 0 0 1 7 | 21 19 28 29 19 14 4 4 15 13 2 2 2 2 15 10 0 9 200 Deathal Rebound |
| 444 00 03 05 24 02 10 11 13 14 15 22 12 25 32 | Manaphe Trace Ray Salnave Devin Hammond Nack Ratherford Lenie Pillari Milki Martin Milki Martin Tareva Gross Jr. George Papas Marcas McClary Dave Calloway Jr. Michael James Jr. Michael James Jr. Michael James Jr. Machael James Jr. Machael James Jr. Machael James Jr. Daga Quinn Team Team Team Team College Statilation 1.12 PT/5 tor Half 2.22 K | 85.7% 8.3% 00.0% | FG-FGA 7.7 2.7 2.8 2.8 2.5 1-1 1.3 2.6 0.0 0.0 0.1 0.1 0.1 0.1 0.2 2.4 21-53 2ad half 2ad half 2ad half 2ad half | FG-FGA 0-0 1-3 1-5 0-1 1-4 0-0 0-2 1-3 0-0 0-2 1-3 0-0 0-0 0-0 0-0 0-0 0-0 0-0 0 | 0.0 2.2 3.5 0.0 0.0 0.0 0.0 0.0 0.0 0.0 0.0 0.0 0 | Off 2 1 0 0 0 0 0 0 0 0 0 0 0 0 0 | Def 1 1 2 3 3 0 0 0 0 0 0 0 0 0 0 1 1 1 2 3 3 0 0 0 0 0 1 1 2 3 3 0 0 0 0 0 1 1 2 3 3 0 0 0 0 0 1 1 1 1 2 3 3 0 0 0 0 0 1 1 1 1 1 1 1 1 1 1 1 1 1 | Tot 3 2 2 3 3 1 0 0 0 0 0 0 0 0 0 0 0 3 1 7 3 30 1 7 3 30 3 2 2 3 3 3 1 0 0 0 0 0 0 3 3 3 3 1 0 0 0 0 0 0 0 0 0 0 0 0 0 | 3 0 3 1 2 1 1 0 0 0 0 0 0 0 2 2 15 8.6% 2.2% | 14 7 8 4 5 2 2 5 0 0 0 0 2 0 4 | 1 0 1 1 0 0 0 0 0 0 0 0 0 0 0 0 0 0 0 0 | 2 2 2 2 1 1 1 0 0 0 0 0 0 0 0 0 0 0 1 1 1 1 | 0 0 0 0 0 0 0 0 0 0 0 0 0 0 0 0 0 | 1 1 0 0 0 0 2 1 0 0 0 0 0 0 1 7 | 21 19 28 29 19 14 4 4 15 13 2 2 2 2 15 10 0 9 200 Deathal Rebound |
| 44 14 10 13 14 13 14 15 12 12 13 14 15 12 12 13 14 15 12 12 13 14 15 15 16 17 17 17 17 17 17 17 17 17 17 | Manapha Tracee Ray Saharee Davin Hummond Nick Ruherford Louie Pillun Melk Marini Daving Coopie Daving Coopie Daving Coopie Daving Coopie Daving Coopie Diago Quinn Tracin Totals Samad Chaput Diago Quinn Tracin Totals Diago Quinn Tracin Tracin Tracin Totals Diago Quinn Tracin Totals Diago Quinn Tracin | 85.7% 8.3% 00.0% is, Mike E Ionmouth- | FG-FGA 7.7 2.8 2.2 2.5 1.1 1.3 2.6 0.0 0.0 0.1 0.1 0.1 0.2 2.4 21-53 2ad half 2ad half 2ad half 2ad half 2ad half | FG-FGA 0.0 1.3 1.5 0.1 1.4 0.0 0.2 1.3 0.0 0.2 1.3 0.0 1.25 44 3.6 5.7 71 | 0.0 2.2 3.5 0.0 0.0 0.0 0.0 0.0 0.0 0.0 0.0 0.0 0 | Off 2 1 0 0 0 0 0 0 0 0 0 0 0 0 0 | Def 1 1 2 3 3 0 0 0 0 0 0 0 0 0 0 1 1 6 3 23 23 23 23 23 23 23 23 23 | Tot 3 2 2 3 3 1 0 0 0 0 0 0 0 0 0 0 0 3 1 7 3 30 1 7 3 30 3 2 2 3 3 3 1 0 0 0 0 0 0 3 3 3 3 1 0 0 0 0 0 0 0 0 0 0 0 0 0 | 3 0 3 1 1 2 1 1 0 2 0 0 0 0 0 0 2 2 15 9.6% 7.8% | 14 7 8 4 5 2 2 2 5 0 0 0 0 2 0 0 4 4 53 | 1 0 1 1 0 0 0 0 0 0 0 0 0 0 0 0 0 0 0 0 | 2 2 2 2 1 1 1 0 0 0 0 0 0 0 0 0 1 1 1 1 | 0 0 0 0 0 0 0 0 0 0 0 0 0 0 0 1 | 1 1 0 0 0 0 0 0 0 0 0 0 1 7 | 21 19 28 29 19 14 4 4 15 13 2 2 2 2 15 10 0 9 200 Deathal Rebound |
| 04 00 03 05 24 02 10 11 13 14 15 21 25 32 0ffi leci 1cci Sco | Mampho Trace Ray Salave Drion Hammond Louis Pillari Miki Martin Louis Pillari Miki Martin Louis Pillari Martin Michael Janes Je Marca Michael Janes Je Martin Michael Janes Je Martin Michael Janes Je Mikis Barty Samad Chayu Dago Quain Tana Totali Co's Isri Jaff. 10.2 2 H G's Isri Jaff. 10.2 2 H Michael Janes Je Salari Machy, Kens Mathia and Fold Muley, Kens Mathia Color Salave Janes Choy | 85.7% 8.3% 00.0% is, Mike E Ionmouth- | FG-FGA 7.7 2.8 2.8 2.8 2.8 1-1 1.3 2.6 0.0 0.1 0.2 2.4 2.1-1 1.3 2.6 0.1 0.2 2.4 21-53 2ad half 2ad half wdes None. | FG-FGA 0-0 1-3 1-5 0-1 1-4 0-0 0-2 1-3 0-0 0-0 0-0 0-0 0-0 0-0 0-0 0-0 0-0 0-0 0-0 0-0 0-1 1-25 44 3-6 5-7 71 | 0.0 2.2 3.5 0.0 0.0 0.0 0.0 0.0 0.0 0.0 0.0 0.0 0 | Off 2 1 0 0 0 0 0 0 0 0 0 0 0 0 0 | Def 1 1 2 3 3 0 0 0 2 0 0 0 0 2 0 0 1 1 6 3 23 21-53 4-18 7-9 | Tot 3 2 2 3 3 1 0 0 0 0 0 0 0 0 0 0 0 3 1 7 3 30 1 7 3 30 3 2 2 3 3 3 1 0 0 0 0 0 0 3 3 3 3 1 0 0 0 0 0 0 0 0 0 0 0 0 0 | 3 0 3 1 2 1 1 0 2 0 0 0 0 2 2 15 9.6% 2.2% 7.8% | 14 7 8 4 5 2 2 2 2 2 5 0 0 0 0 2 0 4 5 3 | 1 0 1 1 0 0 0 0 0 0 0 0 0 0 0 0 0 0 0 0 | 2 2 2 2 1 1 1 0 0 0 0 0 0 0 0 0 0 0 0 0 | 0 0 0 0 0 0 0 0 0 0 0 0 0 0 0 0 0 0 0 | 1 1 0 0 0 0 0 0 0 0 0 0 0 0 1 7 | 21 19 28 29 19 14 4 15 13 2 2 2 15 13 2 2 00 9 200 Doublal Rebound 1 |
| Feel Atte Sco Val | Manapha Tracee Ray Saharee Davin Hummond Nick Ruherford Louie Pillun Melk Marini Daving Coopie Daving Coopie Daving Coopie Daving Coopie Daving Coopie Diago Quinn Tracin Totals Samad Chaput Diago Quinn Tracin Totals Diago Quinn Tracin Tracin Tracin Totals Diago Quinn Tracin Totals Diago Quinn Tracin | 85.7% 8.3% 00.0% is, Mike E Ionmouth- | FG-FGA 7.7 2.8 2.2 2.5 1.1 1.3 2.6 0.0 0.0 0.1 0.1 0.1 0.2 2.4 21-53 2ad half 2ad half 2ad half 2ad half 2ad half 2ad half | FG-FGA 0.0 1.3 1.5 0.1 1.4 0.0 0.2 1.3 0.0 0.2 1.3 0.0 1.25 44 3.6 5.7 71 | 0.0 2.2 3.5 0.0 0.0 0.0 0.0 0.0 0.0 0.0 0.0 0.0 0 | Off 2 1 0 0 0 0 0 0 0 0 0 0 0 0 0 | Def 1 1 2 3 3 0 0 0 0 0 0 0 0 0 0 1 1 6 3 23 23 23 23 23 23 23 23 23 | Tot 3 2 2 3 3 1 0 0 0 2 0 0 0 3 1 7 3 30 30 30 30 30 30 30 30 30 | 3 0 3 1 1 2 1 1 0 2 0 0 0 0 0 0 2 2 15 9.6% 7.8% | 14 7 8 4 5 2 2 2 5 0 0 0 0 2 0 0 4 4 53 | 1 0 1 1 0 0 0 0 0 0 0 0 0 0 0 0 0 0 0 0 | 2 2 2 2 1 1 1 0 0 0 0 0 0 0 0 0 1 1 1 1 | 0 0 0 0 0 0 0 0 0 0 0 0 0 0 0 1 | 1 1 0 0 0 0 0 0 0 0 0 0 1 7 | 21 19 28 29 19 14 4 4 15 13 2 2 2 2 15 10 0 9 200 Deathal Rebound |

Game #1 Tuesday, Nov. 6, 2018 Valpo 121, Concordia 65



Game #4 Sunday, Nov. 18, 2018 Wake Forest 69, Valpo 63

Official Basketball Box Score -- Game Totals -- Final Statist Wake Forest vs Valparaiso 11/18/18 10:30 am at Conway, S.C. (HTC Arena)

| | | | | Total | 3-Ptr | | | bound | 15 | | | | | | | |
|------|---------------------|-------|---|-------------------|---------|--------|-----|-------|-----|------|-----|-----|-----|-----|-----|-------|
| | Player | | | FG-FGA | FG-FGA | FT-FTA | Off | Def | Tot | PF | TP | A | TO | Blk | Stl | Mi |
| 0 | Jaylen Hoard | | f | 5-11 | 0-0 | 4-6 | 3 | 6 | 9 | 2 | 14 | 2 | 1 | - 0 | 1 | 2 |
| 0 | Olivier Sarr | | с | 0-4 | 0-2 | 0-0 | 2 | 2 | - 4 | 3 | - 0 | 2 | 1 | 0 | - 0 | 1 |
| 0 | Brandon Childress | | z | 3-5 | 3.5 | 3-3 | - 0 | 1 | 1 | 2 | 12 | 5 | - 4 | 0 | 1 | 3 |
| 2 | Sharone Wright, Jr. | | 2 | 4-7 | 1-3 | 3.5 | 1 | 2 | 3 | 1 | 12 | 2 | 0 | 0 | 0 | 2 |
| 3 | Chaundee Brown | | 2 | 1-5 | 0-1 | 4-4 | - 4 | 3 | 7 | 0 | 6 | 1 | 3 | 0 | 0 | 1 |
| 4 | Isaiah Mucius | | | 5.9 | 3-3 | 0-0 | - 0 | 1 | 1 | 1 | 13 | 0 | 1 | 0 | 0 | 2 |
| 4 | Torry Johnson | | | 2-6 | 0-1 | 0-0 | - 0 | 1 | 1 | 1 | - 4 | 1 | 0 | 0 | 1 | 1 |
| 0 | Michael Wynn | | | 0-0 | 0-0 | 0-0 | 0 | 0 | 0 | 0 | 0 | 0 | 0 | 0 | 0 | |
| s | Jamie Lewis | | | 1-2 | 0-1 | 1-2 | - 0 | 1 | 1 | 0 | 3 | 0 | 1 | 0 | 0 | |
| 4 | Sunday Okeke | | | 0-0 | 0-0 | 1-2 | 0 | 0 | 0 | 3 | 1 | 0 | 1 | 0 | 0 | |
| 5 | Ikenna Smart | | | 2-3 | 0-0 | 0-0 | - 0 | 5 | 5 | 3 | - 4 | - 0 | 1 | 0 | - 0 | 1 |
| | Team | | | | | | 3 | 2 | 5 | | | | 2 | | | |
| | Totals | | | 23-52 | 7-16 | 16-22 | 13 | 24 | 37 | 16 | 69 | 13 | 15 | - 0 | 3 | 20 |
| | FG % for Half 11.29 | 37.9% | 2 | - ad balf = 1: | 2,23 52 | 2% Ge | | 22.52 | | 4.2% | | | | | | Death |
| | 3FG % 1st Half: 2-9 | 22.2% | | | | | | 7-16 | | 3.8% | | | | | | lebou |
| | FT % 1st Half: 9-12 | 75.0% | 2 | nd half: 7 | -10 70. | 0% Ga | me: | 16-22 | 1 | 2.7% | | | | | | 2 |
| 7.al | paraiso 63 • 2-2 | | | | | | | | | | | | | | | |

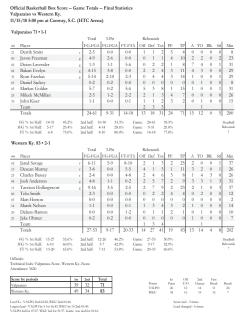
| | Player | | | FG-FGA | FG-FGA | FT-FTA | Off | Def | Tot | PF | TP | - A | TO | Blk | Stl | Min | |
|----|----------------------|-------|----|-------------|---------|--------|------|-------|-----|-------|-----|-----|-----|-----|-----|----------|--|
| 21 | Derrik Smits | | с | 9-16 | 0-0 | 5-6 | 2 | 5 | 7 | 3 | 23 | 1 | 2 | 0 | 1 | 29 | |
| 0 | Javon Freeman | | g | 4-7 | 1-2 | 2-2 | 1 | 1 | 2 | 2 | 11 | 1 | 1 | 0 | - 0 | 27 | |
| 2 | Deion Lavender | | 8 | 2-4 | 0-1 | 2-2 | 1 | - 4 | 5 | 2 | 6 | 6 | 3 | 0 | 2 | 38 | |
| 14 | Bakari Evelyn | | g. | 1-9 | 1-7 | 0-0 | 0 | 2 | 2 | 2 | - 3 | - 4 | 2 | 0 | - 0 | 37 | |
| 15 | Ryan Fazekas | | g | 2.7 | 1-5 | 2-3 | 2 | 3 | 5 | 2 | 7 | 1 | - 0 | - 0 | 1 | 28 | |
| 13 | Daniel Sackey | | | 1-2 | 0-1 | 0.2 | 0 | - 0 | - 0 | 1 | 2 | 0 | 0 | - 0 | - 1 | 10 | |
| 6 | Markus Golder | | | 2-3 | 1-1 | 0-0 | 0 | - 3 | - 3 | 3 | 5 | - 0 | 2 | 0 | - 1 | 16 | |
| 23 | Mileek McMillan | | | 2-5 | 0-2 | 2-2 | 0 | - 0 | - 0 | 3 | 6 | 0 | 0 | 0 | - 0 | 9 | |
| 33 | John Kiser | | | 0-1 | 0-0 | 0-0 | 2 | - 0 | 2 | 1 | - 0 | - 0 | 1 | - 0 | - 0 | 6 | |
| | Team | | | | | | 1 | 2 | - 3 | | | | | | | | |
| | Totals | | | 23-54 | 4-19 | 13-17 | 9 | 20 | 29 | 19 | 63 | 13 | 11 | 0 | 6 | 200 | |
| | FG % 1st Half: 10-26 | 38.5% | 2 | nd half: 13 | 5-28 46 | 4% G: | anc: | 23-54 | | 12.6% | | | | | | Deadball | |
| | 3FG % 1st Half: 4-13 | 30.8% | 2 | | | .0% G: | anc | 4-19 | | 21.1% | | | | | | Rebounds | |
| | FT % 1st Half: 6-9 | 66.7% | 2, | nd half: 1 | 7-8 87. | 5% G: | anc | 13-17 | | 16.5% | | | | | | 2 | |

In Off 2nd Fast Points Paint T/O Chance Break Rench WF 24 8 16 8 25 VALPO 32 14 5 12 13

> Score tied - 3 times. Lead charged - 5 times.

| Score by periods | 1st | 2nd | Total |
|------------------|-----|-----|-------|
| Wake Forest | 33 | 36 | 69 |
| Valparaiso | 30 | 33 | 63 |

Game #2 Thursday, Nov. 15, 2018 Western Kentucky 83, Valpo 71



Game #5 Wednesday, Nov. 21, 2018 Valpo 75, SIUE 70 (ot)

Official Basketball Box Score -- Game Totals -- Final Statistics SIUE vs Valparaiso 11/21/18 7:02 p.m. at Valparaiso, Ind. (ARC) SIUE 70 • 0-3 ## Player FG-FGA FG-FGA FT-FTA Off Def Tot Anselm Uzuegbun
 Brandon Jackson
 Tyrese Williford
 David McFarland 2-4 3-5 10-17 1-5 10-18 0-1 0-1 1-4 1-4 1-1 1-3 2 0 0 0 0 4 0 0 4 7 0 1 31 40-19 2 4 2 5 0 0 0-2 2-8 0-0 0-0 1-3 0-0 0-0 0-0 0-0 0-0 0-3 0 0 David McFarland Cameron Williams Treavon Martin D.J. Jackson Daniel Kinchen Bill Awet Christian Ellis Elcadudusm Ena 0 39 15 Elochukwu Eze Jaylen McCoy 0-0 0-4 1 13 Team 29-63 4-21 8-15 7 224 70 10 15 FG % 1st Half: 14-28 3FG % 1st Half: 1-9 FT % 1st Half: 4-6 2nd half: 14-29 2nd half: 3-10 2nd half: 4-9 48.3% OT: 1-6 30.0% OT: 0-2 44.4% OT: 0-0 16.7% 0.0% Game: 29-63 46.0% Deadball Game: 4-21 19.0% Rebounds Game: 8-15 53.3% 4 50.0% 11.1% 66.7% Valparaiso 75 • 3-2 ## Player 21 Derrik St Off Def To 33 37 41 33 21 8 5-8 4-11 3-7 5-8 2-5 1-5 3-6 1-2 0-1 0 0-0 0-3 2-4 1-3 2-3 1-2 0-3 3-6 2-4 5-6 4-4 0-0 2-2 4-6 1-2 00 Javon Freeman 02 Deion Lavende 04 Bakari Evelyn 0 2 3 1 0 35 Ryan Fazekas 03 Daniel Sackey Markus Golder Mileek McMilli John Kiser 0-1 0-1 0-0 225 24-53
 FG % 1s; Half:
 10-22
 45.5%
 2nd half:
 12-25
 48.0%
 OT:
 2.6

 3FG % 1s; Half:
 3.8
 37.5%
 2nd half:
 3.9
 33.3%
 OT:
 0.0

 FT % 1s; Half:
 8.14
 57.1%
 2nd half:
 10-15
 66.7%
 OT:
 3.4
 Game: 24-53 45.3% Deadball Game: 6-17 35.3% Rebounds Game: 21.33 63.6% 3 is: Gerry Pollard, John Hendricks, O Off 2nd Fast T/O Chance Break Bench 6 12 6 7 18 13 8 18 In Paint 38 30 Points SIUE VALPO 33 35 2 70 31 37 7 75

Score tied - 17 times.

Last FG - SIUE OT-01:55, VALPO OT-00:14. Langest lead - SIUE by 7 18:40206, VALPO by 6 2nd-11:29. SIUE 164 for 13:47 VALPO by 16:02406, Comp. prov. biol.for 16:01

Men's Basketball Game Notes

Contact: AARON LEAVITT Aaron.Leavitt@valpo.edu

Office: 219.464.6953 Cell: 219.476.6680 www.valpoathletics.com


Valpo Sports Media Relations Athletics-Recreation Center 1009 Union Street Valparaiso IN 46383

Game #6 Saturday, Nov. 24, 2018 West Virginia 88, Valpo 76

| | paraiso 76 • 3-3 | | | | | | | | | | | | | | |
|----------------------------|---|--------------|--|----------------------------------|---|---------------------------------------|---------------------------------|------------------------|---------------------------|------------------|-------------|---------|-------------|------------------|----------------------|
| | | | Total | 3-Ptr | | Rc | bound | is . | | | | | | | |
| ** | Player | | FG-FGA | FG-FGA | FT-FTA | Off | Def | Tot | PF | TP | A | TO | Blk | Stl | M |
| 35 | Ryan Fazekas | ſ | 5-6 | 3-4 | 2-3 | 0 | 0 | 0 | 3 | 15 | 2 | 0 | 0 | - 0 | - 2 |
| 21 | Derrik Smits | c | 9-12 | 0-0 | 2-3 | 1 | 6 | 7 | 2 | 20 | 0 | 6 | 5 | 0 | 3 |
| 00 | Javon Freeman | 5 | 3.9 | 1-3 | 2-3 | 2 | 0 | 2 | - 4 | 9 | 1 | 2 | 0 | 2 | - 2 |
| 02 | Deion Lavender | 5 | 2.5 | 1-2 | 0-0 | 0 | 6 | 6 | 2 | 5 | 10 | 0 | 0 | 1 | 3 |
| 04 | Bakari Evelyn | 5 | 4-11 | 2-6 | 0-0 | 1 | 3 | - 4 | 2 | 10 | - 4 | 2 | 1 | - 0 | - 3 |
| 03 | Daniel Sackey | | 1-2 | 0-0 | 0-0 | 0 | 0 | 0 | 0 | 2 | 2 | 0 | 0 | 0 | 1 |
| 05 | Markus Golder | | 5-8 | 2-4 | 1-1 | 1 | 4 | 5 | 3 | 13 | 0 | 3 | 0 | 0 | - 2 |
| 23 | Mileek McMillan | | 1-3 | 0-1 | 0-0 | 1 | 2 | 3 | 3 | 2 | 0 | 1 | 0 | 0 | |
| 33 | John Kiser | | 0.0 | 0-0 | 0-0 | 0 | 0 | 0 | 1 | - 0 | 0 | 0 | 0 | 0 | |
| | Team | | | | | 0 | 1 | 1 | | | | | | | |
| _ | Totals | | 30-56 | 9-20 | 7-10 | 6 | 22 | 28 | 20 | 76 | 19 | 14 | 6 | 3 | 20 |
| | | | | | | | | | | | | | | | |
| | | | | -27 59. -11 54. | | ime: ime: | 30-56 9-20 | | i3.6% i5.0% | | | | | | Dead Rebox |
| | | | | -11 54. | | ime: ime: | 9-20 7-10 | | 10.0% | | | | | | 2 |
| 15 | West, Lamont | 6 | 4-7 | 1-3 | 2-3 | 3 | 3 | 6 | 1 | 11 | - 3 | 2 | - 0 | - 0 | - 2 |
| 15 | | | | | | | | | | | | | | | - 2 |
| 23 | Ahmad, Esa | f | 12-15 | 1-1 | 5-6 | -4 | 0 | 4 | 2 | 30 | 2 | 1 | - 0 | 2 | - 2 |
| 50 | Konate, Sagaba | f | 9-15 | 5-8 | 3-3 | 2 | 8 | 10 | 2 | 26 | 2 | 0 | 0 | 1 | - 2 |
| 02 | Knapper, Brandon | g | 1-4 | 0-0 | 0-0 | 0 | 3 | 3 | | 2 | 7 | 2 | - 0 | 0 | |
| | | | 1-3 | 0-1 | 1-1 | - 0 | - 0 | - 0 | 3 | - 3 | - 0 | - 0 | 0 | 1 | 1 2 |
| 14 | Harler, Chase | 5 | 0.5 | | | | | | | | | | | 0 | |
| 05 | McCabe, Jordan | | 0.5 | 0-2 | 1-2 | 0 | 0 | 0 | 1 | 1 | 2 | 0 | 0 | 0 | |
| 05 10 | McCabe, Jordan Haley, Jermaine | | 2-4 | 0-0 | 0-0 | 2 | - 4 | 6 | 1 | - 4 | 1 | - 0 | - 0 | 2 | 1 |
| 05 10 11 | McCabe, Jordan Haley, Jermaine Matthews Jr., Emmitt | 8 | 2-4 1-5 | 0-0 0-2 | 0-0 3-4 | 2 | 4 | 6 5 | 1 | 4 | 1 | 0 | 0 | 2 | 1 |
| 05 10 11 12 | McCabe, Jordan Haley, Jermaine Matthews Jr., Emmitt Gordon, Andrew | 8 | 2-4 1-5 2-4 | 0-0 0-2 0-0 | 0-0 3-4 2-3 | 2 2 0 | 4 3 0 | 6 5 0 | 1 1 0 | 4 5 6 | 1 0 0 | 0 1 1 | 0 1 0 | 2 0 0 | 1 |
| 05 10 11 12 | McCabe, Jordan Haley, Jermaine Matthews Jr., Emmitt Gordon, Andrew Routt, Logan | 5 | 2-4 1-5 | 0-0 0-2 | 0-0 3-4 | 2 2 0 0 | 4 3 0 | 6 5 0 | 1 | 4 | 1 | 0 | 0 | 2 | 1 |
| 05 10 11 12 | McCabe, Jordan Haley, Jermaine Matthews Jr., Emmitt Gordon, Andrew Routt, Logan Team | 5 | 2-4 1-5 2-4 0-3 | 0-0 0-2 0-0 0-0 | 0-0 3-4 2-3 0-0 | 2 2 0 0 | 4 3 0 0 0 | 6 5 0 0 | 1 1 0 | 4 5 6 0 | 1 0 0 | 0 1 1 0 | 0 1 0 1 1 1 | 2 0 0 | 1 1 2 |
| 05 10 11 12 | McCabe, Jordan Haley, Jermaine Matthews Jr., Emmitt Gordon, Andrew Routt, Logan Team Totals | | 2-4 1-5 2-4 0-3 32-65 | 0-0 0-2 0-0 0-0 7-17 | 0-0 3-4 2-3 0-0 17-22 | 2 2 0 0 1 14 | 4 3 0 0 0 21 | 6 5 0 1 35 | 1 0 0 | 4 5 6 | 1 0 0 | 0 1 1 | 0 1 0 | 2 0 0 | 1 |
| 05 10 11 12 31 | McCabe, Jordan Haley, Jermaine Matthews Jr., Emmitt Gordon, Andrew Routt, Logan Team Totals FG % 1st Half. 13-30 43 | 3% 2 | 2-4 1-5 2-4 0-3 32-65 ad half 15 | 0-0 0-2 0-0 0-0 7-17 | 0-0 3-4 2-3 0-0 17-22 3% Ga | 2 2 0 1 14 mc: | 4 3 0 0 21 32-65 | 6 5 0 1 35 | 1 0 0 11 9.2% | 4 5 6 0 | 1 0 0 | 0 1 1 0 | 0 1 0 1 1 1 | 2 0 0 0 | 1 2 20 Dead |
| 05 10 11 12 31 | McCabe, Jordan Haley, Jernaine Matthews Jr., Emmitt Gordon, Andrew Routt, Logan Team Totab PG % 1st Half: 13-30 43 WG % 1st Half: 15 20 | 3% 1 0% 2 | 2-4 1-5 2-4 0-3 32-65 ad half 15 ad half 6 | 0-0 0-2 0-0 0-0 7-17 | 0-0 3-4 2-3 0-0 17-22 3% Ga 0% Ga | 2 2 0 1 14 me: ime: | 4 3 0 0 0 21 | 6 5 0 1 35 | 1 0 0 | 4 5 6 0 | 1 0 0 | 0 1 1 0 | 0 1 0 1 1 1 | 2 0 0 0 | 1 |

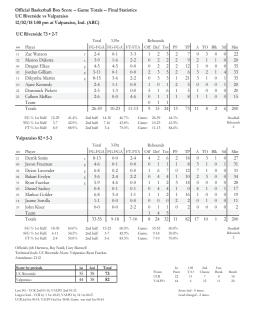
Game #7 Wednesday, Nov. 28, 2018 Valpo 72, UNLV 64

Official Basketball Box Score – Game Totals – Final Statistics Valparaiso vs UNLV 11/28/18 7:30 p.m. at Las Vegas, Nev. (Thomas & Mack Center)





Game #8 Sunday, Dec. 2, 2018 Valpo 82, UC Riverside 73



Game #9 Tuesday, Dec. 4, 2018 High Point 55, Valpo 53

Official Basketball Box Score – Game Totals -- Final Statistic High Point vs Valparaiso 12/04/18 7:00 pm at Valparaiso, Ind. (ARC) High Point 55 • 4-5 PG-PG 2-6 1-4 7-14 1-6 8-14 2-5 1-3 0-1 2-3 Ricky Madison Jordan Whitehead Brandonn Kamga Curtis Holland III Jahaad Proctor 0-0 0-0 2 6 8 0 5 5 29 20 35 26 34 20 13 6 17 0-0 0-0 2-2 3 3 1 4 0 2 1 1 0 0 0 1 0 1 0-2 0-2 1-4 1-2 0-0 0-0 0-0 3-4 0-0 0-0 0-0 0-0 Jahaad Proctor Jamal Wright Rob Peterson III Sam Berlin Caden Sanchez 0 1 3 4 2 3 200
 FG % 1st Half:
 11-28
 39.3%

 3FG % 1st Half:
 1-8
 12.5%

 FT % 1st Half:
 0-0
 0.0%
 2nd half: 13-28 2nd half: 1-5 2nd half: 5-6 46.4% Game: 24-56 20.0% Game: 2-13 83.3% Game: 5-6 Deadball Rebounds 42.9% Valparaiso 53 • 5-4 T-FTA Off Def 1 A TO Blk Min 25 39 36 32 28 7 19 14 Payer Derrik Smits Javon Freeman Deion Lavender Bakari Evelyn Ryan Fazekas Daniel Sackey Markus Golder Lurme Scordla 4-6 3-10 2-7 4-15 3-7 0-2 2-7 0-1 0-0 0-3 0-3 1-7 2-5 0-1 0-3 0-0 6-9 3-4 4-4 1 3 2 0 0 0 1 0 0-0 0-0 0-0 1-3 1 1 2 Team 18-55 200 3.22 14.20
 FG % 1st Half:
 7-24
 29.2%
 2nd half:
 11-31
 35.5%
 Game:
 18-55

 3FG % 1st Half:
 1-8
 12.5%
 2nd half:
 2-14
 14.3%
 Game:
 3-22

 FT % 1st Half:
 9-12
 75.0%
 2nd half:
 5-8
 62.5%
 Game:
 14-20
 Deadball Rebounds 2,1 Score by periods 1st 2nd Total
 In
 Off
 2nd
 Fast

 Points
 Paint
 T/O
 Chance
 Beeak
 Beench

 HPU
 36
 6
 4
 4
 12

 VALPO
 26
 8
 10
 7
 5
 23 32 55 24 29 53 Last FG - HPU 2nd-00:01, VALPO 2nd-00:19. Largest lead - HPU by 7 2nd-02:37, VALPO by 8 2nd-14:15. HPU led for 12:40. VALPO led for 21:10. Game was isol for 00:01 Score tied - 10 times. Lead changed - 17 times

Game #10 Saturday, Dec. 8, 2018 Valpo 82, George Washington 79

Official Basketball Box Score -- Game Totals -- Final Statistics Valparaiso vs George Washington 12/08/18 4:02 p.m. at Charles E. Smith Center, Washington, DC



Game #11 Monday, Dec. 17, 2018 Ball State 77, Valpo 61

Official Part of the Second Construction Figure

| Bai | ll St. 77 • 7-4 | | | | | | | | | | | | | | |
|--|--|--|--|--|---|---|--|---|--|---|--|---|---|---|--|
| | | | Total | 3-Ptr | | Rel | bound | s . | | | | | | | |
| *** | Player | | FG-FGA | FG-FGA | FT-FTA | Off | Def | Tot | PF | TP | Α | TO | Blk | Stl | M |
| 14 | Kyle Mallers | | 1-4 | 0-3 | 0-0 | 0 | 0 | 0 | 5 | 2 | - 0 | 0 | 0 | 2 | 2 |
| 25 | Tahjai Teague | | 6-14 | 0.2 | 7-9 | 6 | 6 | 12 | 3 | 19 | 0 | -4 | 0 | 2 | 3 |
| 24 | Trey Moses | | 5.9 | 0-0 | 2-6 | 0 | 5 | 5 | - 4 | 12 | -4 | 1 | 0 | 1 | 2 |
| 00 | K.J. Walton | , | 8-10 | 0-0 | 1-2 | 2 | 3 | 5 | 0 | 17 | 2 | 0 | 0 | 1 | 3 |
| 02 | Tayler Persons | | | 2-3 | 4-4 | 0 | 5 | 5 | 2 | 14 | 7 | -4 | 0 | - 4 | 3 |
| 03 | Josh Thompson | | 1-5 | 0-3 | 0-0 | 1 | 0 | 1 | 2 | 2 | 3 | 0 | 0 | 0 | 2 |
| 05 | Ishmael El-Amin | | 3-5 | 1-2 | 1-2 | 0 | 3 | - 3 | 1 | 8 | 1 | 0 | 0 | - 0 | 1 |
| 15 | Zach Gunn | | 1-2 | 1-2 | 0-0 | 0 | 3 | 3 | 5 | 3 | 1 | 1 | 0 | 0 | 1 |
| | Team | | | | | 0 | 1 | 1 | | | | | | | |
| | Totals | | 29-57 | 4-15 | 15-23 | 9 | 26 | 35 | 22 | 77 | 18 | 10 | - 0 | 10 | 20 |
| | 3FG % 1st Half: 1-10 | 10.0% | 2nd half: | | 0% Ga | me: | 29-57 4-15 15-23 | 2 | 0.9% 8.7% 3.2% | | | | | | Dead Rebou 5 |
| v au | paraiso 61 • 6-5 | | Total | 3-Ptr | | p | bound | | | | | | | | |
| | | | | | | | | | | | | | | Stl | М |
| | | | | | | | | | | | | | | | |
| ** | Player | | FG-FGA | | | | Def | | PF | TP | A | TO | Blk | | |
| 21 | Derrik Smits | | 1-2 | 0-0 | 0-0 | 0 | 1 | 1 | 4 | 2 | 0 | 3 | - 0 | 0 | _ |
| 21 00 | Derrik Smits Javon Freeman | 5 | 1-2 1-6 | 0.0 0.2 | 0-0 5-7 | 0 | 1 | 1 | 4 | 2 7 | 0 | 3 | 0 | 0 | 3 |
| 21 00 02 | Derrik Smits Javon Freeman Deion Lavender | 1 | 1-2 1-6 3-5 | 0-0 0-2 0-0 | 0-0 5-7 2-2 | 0 1 0 | 1 3 1 | 1 4 1 | 4 3 0 | 2 7 8 | 0 1 2 | 3 2 3 | 000000000000000000000000000000000000000 | 0 2 0 | 11 |
| 21 00 02 04 | Derrik Smits Javon Freeman Deion Lavender Bakari Evelyn | 1 | 1-2 1-6 3-5 2-7 | 0-0 0-2 0-0 0-3 | 0-0 5-7 2-2 0-0 | 0 1 0 0 | 1 3 1 3 | 1 4 1 3 | 4 3 0 1 | 2 7 8 4 | 0 1 2 1 | 3 2 3 1 | 0 0 0 0 | 0 2 0 0 0 | 10.00 |
| 21 00 02 04 35 | Derrik Smits Javon Freeman Deion Lavender Bakari Evelyn Ryan Fazekas | 1 | 1-2 1-6 3-5 2-7 5-14 | 0-0 0-2 0-0 0-3 1-9 | 0-0 5-7 2-2 0-0 8-9 | 0 1 0 0 1 | 1 3 1 3 4 | 1 4 1 3 5 | 4 3 0 1 3 | 2 7 8 4 19 | 0 1 2 1 | 3 2 3 1 2 | 0 0 0 0 | 0 2 0 0 0 0 | 3 2 2 3 |
| 21 00 02 04 35 03 | Derrik Smits Javon Freeman Deion Lavender Bakari Evelyn Ryan Fazekas Daniel Sackey | 1 | 1-2 1-6 3-5 2-7 5-14 2-4 | 0-0 0-2 0-0 0-3 1-9 0-0 | 0-0 5-7 2-2 0-0 8-9 0-1 | 0 1 0 0 1 0 | 1 3 1 3 4 1 | 1 4 1 3 5 | 4 3 0 1 3 0 | 2 7 8 4 19 4 | 0 1 2 1 1 3 | 3 2 3 1 2 5 | 0 0 0 0 0 | 0 2 0 0 0 0 0 0 0 | 3 2 2 3 1 |
| 21 00 02 04 35 03 05 | Derrik Smits Javon Freeman Deion Lavender Bakari Evelyn Ryan Fazekas Daniel Sackey Markus Golder | 1 | 1-2 1-6 3-5 2-7 5-14 2-4 5-7 | 0.0 0.2 0.0 0.3 1.9 0.0 2.2 | 0-0 5-7 2-2 0-0 8-9 0-1 2-3 | 0 1 0 0 1 0 2 | 1 3 1 3 4 1 2 | 1 4 1 3 5 1 4 | 4 3 0 1 3 0 3 | 2 7 8 4 19 4 14 | 0 1 2 1 1 3 0 | 3 2 3 1 2 5 1 | 0 0 0 0 0 0 1 | 0 2 0 0 0 0 0 1 | 3 2 2 3 1 2 |
| 21 00 02 04 35 03 05 14 | Derrik Smits Javon Freeman Deion Lavender Bakari Evelyn Ryan Fazekas Daniel Sackey Markus Golder Jaume Sorolla | 1 | 1-2 1-6 3-5 2-7 5-14 2-4 5-7 1-5 | 0.0 0.2 0.0 0.3 1.9 0.0 2.2 0.0 | 0-0 5-7 2-2 0-0 8-9 0-1 2-3 1-1 | 0 1 0 1 0 1 0 2 2 | 1 3 1 3 4 1 2 4 | 1 4 1 3 5 1 4 6 | 4 3 0 1 3 0 3 5 | 2 7 8 4 19 4 14 3 | 0 1 2 1 1 3 0 1 | 3 2 3 1 2 5 1 0 | 0 0 0 0 0 0 1 1 | 0 2 0 0 0 0 1 1 | 3 2 2 3 1 2 2 2 |
| 21 00 02 04 35 03 05 14 23 | Derrik Smits Javon Freeman Deion Lavender Bakari Evelyn Ryan Fazekas Daniel Sackey Markus Golder Jaume Sorolla Mileek McMillan | 1 | 1-2 1-6 3-5 2-7 5-14 2-4 5-7 1-5 0-0 | 0-0 0-2 0-0 0-3 1-9 0-0 2-2 0-0 0-0 0-0 | 0-0 5-7 2-2 0-0 8-9 0-1 2-3 1-1 0-0 | 0 1 0 1 0 2 2 0 | 1 3 1 3 4 1 2 4 1 2 4 1 | 1 4 1 3 5 1 4 6 1 | 4 3 0 1 3 0 3 5 1 | 2 7 8 4 19 4 14 3 0 | 0 1 2 1 1 3 0 1 0 1 0 | 3 2 3 1 2 5 1 0 0 0 | 0 0 0 0 0 1 1 0 | 0 2 0 0 0 0 1 1 0 | 3 2 2 3 1 2 2 |
| 21 00 02 04 35 03 05 14 | Derrik Smits Javon Freeman Deion Lavender Bakari Evelyn Ryan Fazekas Daniel Sackey Markus Golder Jaune Sorolla Mileek McMillan John Kiser | 1 | 1-2 1-6 3-5 2-7 5-14 2-4 5-7 1-5 | 0.0 0.2 0.0 0.3 1.9 0.0 2.2 0.0 | 0-0 5-7 2-2 0-0 8-9 0-1 2-3 1-1 | 0 1 0 0 1 0 2 2 0 0 | 1 3 1 3 4 1 2 4 1 0 | 1 4 1 3 5 1 4 6 1 0 | 4 3 0 1 3 0 3 5 | 2 7 8 4 19 4 14 3 | 0 1 2 1 1 3 0 1 | 3 2 3 1 2 5 1 0 | 0 0 0 0 0 0 1 1 | 0 2 0 0 0 0 1 1 | |
| 21 00 02 04 35 03 05 14 23 | Derrik Smits Javon Freeman Deion Lavender Bakari Evelyn Ryan Fazekas Dariel Sackey Markus Golder Jaume Sorolla Mileek McMillan John Kiser Team | 1 | 1-2 1-6 3-5 2-7 5-14 2-4 5-7 1-5 0-0 0-0 0-0 | 0-0 0-2 0-0 0-3 1-9 0-0 2-2 0-0 0-0 0-0 0-0 | 0-0 5-7 2-2 0-0 8-9 0-1 2-3 1-1 0-0 0-0 | 0 1 0 1 0 2 2 0 | 1 3 4 1 2 4 1 0 0 | 1 4 1 3 5 1 4 6 1 0 1 | 4 3 0 1 3 0 3 5 1 0 | 2 7 8 4 19 4 14 3 0 0 | 0 1 2 1 3 0 1 0 0 0 | 3 2 3 1 2 5 1 0 0 0 0 | 0 0 0 0 1 1 0 0 | 0 2 0 0 0 0 1 1 0 0 0 | 3 2 2 3 1 2 2 |
| 21 00 02 04 35 03 05 14 23 | Derrik Smits Javon Freeman Deion Lavender Bakari Evelyn Ryan Fazekas Daniel Sackey Markus Golder Jaune Sorolla Mileek McMillan John Kiser | 1 | 1-2 1-6 3-5 2-7 5-14 2-4 5-7 1-5 0-0 | 0-0 0-2 0-0 0-3 1-9 0-0 2-2 0-0 0-0 0-0 | 0-0 5-7 2-2 0-0 8-9 0-1 2-3 1-1 0-0 | 0 1 0 0 1 0 2 2 0 0 | 1 3 1 3 4 1 2 4 1 0 | 1 4 1 3 5 1 4 6 1 0 | 4 3 0 1 3 0 3 5 1 | 2 7 8 4 19 4 14 3 0 | 0 1 2 1 1 3 0 1 0 1 0 | 3 2 3 1 2 5 1 0 0 0 | 0 0 0 0 0 1 1 0 | 0 2 0 0 0 0 1 1 0 | 3 2 2 3 1 2 2 |
| 21 00 02 04 35 03 05 14 23 | Derrik Smits Javon Freeman Deion Lavender Bakari Evelyn Ryan Fazekas Daniel Sackey Markus Golder Jaume Sorolla Mileck McMillan John Kiser Team Totals F 6 % tst Half. 11-29 | 37.9% | 1-2 1-6 3-5 2-7 5-14 2-4 5-7 1-5 0-0 0-0 0-0 20-50 2nd half: 5 | 0-0 0-2 0-0 0-3 1-9 0-0 2-2 0-0 0-0 0-0 0-0 0-0 3-16 | 0-0 5-7 2-2 0-0 8-9 0-1 2-3 1-1 0-0 0-0 18-23 9% Ga | 0 1 0 1 0 2 2 0 0 0 1 7 | 1 3 4 1 2 4 1 0 0 | 1 4 1 3 5 1 4 6 1 0 1 27 | 4 3 0 1 3 0 3 5 1 0 20 0 00% | 2 7 8 4 19 4 14 3 0 0 | 0 1 2 1 3 0 1 0 0 0 | 3 2 3 1 2 5 1 0 0 0 0 | 0 0 0 0 1 1 0 0 | 0 2 0 0 0 0 1 1 1 0 0 4 | 3 2 2 3 1 2 2 2 2 20 20 Deadl |
| 21 00 02 04 35 03 05 14 23 | Derrik Smits Javon Freeman Deion Lavender Bakari Evelyn Ryan Fazekas Daniel Sackey Markus Golder Jaume Sorolla Mileek McMillan John Kiser Team Totals FG % ist Half 11-29 38G % ist Half 2-10 | 8 8 8 37.9% 20.0% | 1-2 1-6 3-5 2-7 5-14 2-4 5-7 1-5 0-0 0-0 20-50 2nd half: 5 2nd half: 5 | 0-0 0-2 0-0 0-3 1-9 0-0 2-2 0-0 0-0 0-0 0-0 3-16 -21 42 1-6 16 | 0-0 5-7 2-2 0-0 8-9 0-1 2-3 1-1 0-0 0-0 18-23 9% Ga 7% Ga | 0 1 0 0 1 0 2 2 0 0 0 1 7 7 me: | 1 3 1 3 4 1 2 4 1 2 4 1 0 0 20 20-50 3-16 | 1 4 1 3 5 1 4 6 1 0 1 27 4 1 | 4 3 0 1 3 0 3 5 1 0 20 20 0.0% 8.8% | 2 7 8 4 19 4 14 3 0 0 | 0 1 2 1 3 0 1 0 0 0 | 3 2 3 1 2 5 1 0 0 0 0 | 0 0 0 0 1 1 0 0 | 0 2 0 0 0 0 1 1 1 0 0 4 | 3 2 2 3 1 2 2 2 20 20 Deadl Rebox |
| 21 00 02 04 35 03 05 14 23 | Derrik Smits Javon Freeman Deion Lavender Bakari Evelyn Ryan Fazekas Daniel Sackey Markus Golder Jaume Sorolla Mileek McMillan John Kiser Team Totals FG % ist Half 11-29 38G % ist Half 2-10 | 8 8 8 37.9% 20.0% | 1-2 1-6 3-5 2-7 5-14 2-4 5-7 1-5 0-0 0-0 20-50 2nd half: 5 2nd half: 5 | 0-0 0-2 0-0 0-3 1-9 0-0 2-2 0-0 0-0 0-0 0-0 3-16 -21 42 1-6 16 | 0-0 5-7 2-2 0-0 8-9 0-1 2-3 1-1 0-0 0-0 18-23 9% Ga 7% Ga | 0 1 0 0 1 0 2 2 0 0 0 1 7 7 me: | 1 3 1 3 4 1 2 4 1 2 4 1 0 0 20 20-50 3-16 | 1 4 1 3 5 1 4 6 1 0 1 27 4 1 | 4 3 0 1 3 0 3 5 1 0 20 20 0.0% 8.8% | 2 7 8 4 19 4 14 3 0 0 | 0 1 2 1 3 0 1 0 0 0 | 3 2 3 1 2 5 1 0 0 0 0 | 0 0 0 0 1 1 0 0 | 0 2 0 0 0 0 1 1 1 0 0 4 | De |
| 21 00 02 04 35 03 05 14 23 33 05 | Derrik Smits Javon Freeman Deion Lavender Bakari Evelyn Ryan Fazekas Daniel Sackey Markus Golder Jaume Sorolla Mileek McMillan John Kiser Team Totals FG % ist Half 11-29 38G % ist Half 2-10 | 37.9% 20.0% 50.0% r Kumpf | 1-2 1-6 3-5 2-7 5-14 2-4 5-7 1-5 0-0 0-0 20-50 2nd half 2nd half 1 | 0-0 0-2 0-0 0-3 1-9 0-0 2-2 0-0 0-0 0-0 0-0 3-16 -21 42 1-6 16 | 0-0 5-7 2-2 0-0 8-9 0-1 2-3 1-1 0-0 0-0 18-23 9% Ga 7% Ga | 0 1 0 0 1 0 2 2 0 0 0 1 7 7 me: | 1 3 4 1 2 4 1 0 0 20 20-50 | 1 4 1 3 5 1 4 6 1 0 1 27 4 1 | 4 3 0 1 3 0 3 5 1 0 20 0 00% | 2 7 8 4 19 4 14 3 0 0 | 0 1 2 1 3 0 1 0 0 0 | 3 2 3 1 2 5 1 0 0 0 0 | 0 0 0 0 1 1 0 0 | 0 2 0 0 0 0 1 1 1 0 0 4 | 2 Dear Rabo |
| 21 00 02 04 35 05 14 23 33 33 Offic Tech Attec | Dernik Nenis Javon Freeman Deion Lavender Bakari Rivolyn Ryna Fazekas Daniel Sackey Markus Golder James Sorolla Mäeck McMallan John Kiser Team Team Totals Rei Statidá 11.20 PT% ist ildá 12.00 PT% | 37.9% 20.0% 50.0% r Kumpf aniso-None | 1-2 1-6 3-5 2-7 5-14 2-4 5-7 1-5 0-0 0-0 20-50 2nd half 1 2nd 1 2nd 1 | 0.0 0.2 0.0 0.3 1.9 0.0 2.2 0.0 0.0 2.2 0.0 0.0 0.0 0.0 3.16 -21 42 1.4 1.4 1.4 1.4 1.4 1.4 1.4 1.4 1.4 1.4 | 0-0 5-7 2-2 0-0 8-9 0-1 2-3 1-1 0-0 0-0 18-23 9% Ga 7% Ga | 0 1 0 0 1 0 2 2 0 0 0 1 7 7 me: | 1 3 1 3 4 1 2 4 1 2 0 20 20 20 20 3-16 18-23 | 1 4 1 3 5 1 4 6 1 0 1 27 4 1 | 4 3 0 1 3 0 3 5 1 0 20 00% 88% | 2 7 8 4 19 4 14 3 0 0 0 61 | 0 1 2 1 1 3 0 1 0 0 1 0 0 9 | 3 2 3 1 2 5 1 0 0 0 0 17 | 0 0 0 0 0 0 1 1 0 0 2 | 0 2 0 0 0 0 1 1 1 0 0 4 | 2 Dead tebor 2,2 |
| 21 00 02 04 35 03 05 14 23 33 05 14 23 33 | Dernik Nenis Javon Freeman Deion Lavender Bakari Rivolyn Ryna Fazekas Daniel Sackey Markus Golder James Sorolla Mäeck McMallan John Kiser Team Team Totals Rei Statidá 11.20 PT% ist ildá 12.00 PT% | 37.9% 20.0% 50.0% rr Kumpf araiso-None | 1-2 1-6 3-5 2-7 5-14 2-4 5-7 1-5 0-0 0-0 20-50 2nd half 1 2nd half 1 2nd half 1 2nd half 1 2nd half 1 2nd half 1 2nd half 1 2nd half 2nd hal | 0.0 0.2 0.0 0.3 1.9 0.0 2.2 0.0 0.0 0.0 0.0 3.16 -21 42 1.4 16 7.21 81. | 0-0 5-7 2-2 0-0 8-9 0-1 2-3 1-1 0-0 0-0 18-23 9% Ga 7% Ga | 0 1 0 0 1 0 2 2 0 0 0 1 7 7 me: | 1 3 1 3 4 1 2 4 1 2 4 1 0 0 20 20-50 3-16 | 1 4 1 3 5 1 4 6 1 0 1 27 4 1 | 4 3 0 1 3 0 3 5 1 0 20 20 0,0% 8,8% 8,3% | 2 7 8 4 19 4 4 3 0 0 0 61 | 0 1 2 1 1 3 0 1 0 0 9 | 3 2 3 1 2 5 1 0 0 0 0 17 | 0 0 0 0 0 0 1 1 0 0 2 | 0 2 0 0 0 0 0 1 1 1 0 0 4 | 2 2 Dead |

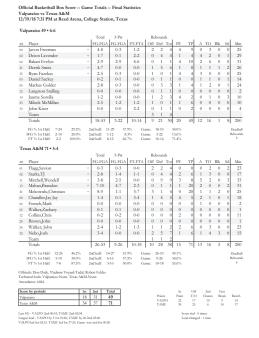
Men's Basketball Game Notes

Contact: AARON LEAVITT Aaron.Leavitt@valpo.edu

Office: 219.464.6953 Cell: 219.476.6680 www.valpoathletics.com

Valpo Sports Media Relations Athletics-Recreation Center 1009 Union Street Valparaiso IN 46383

Game #12 Wednesday, Dec. 19, 2018 Texas A&M 71, Valpo 49



Game #15 Saturday, Jan. 5, 2019 Valpo 82, Missouri State 66

| Va | lparaiso 82 • 9-6 (2-0 MVC |) | | | | | | | | | | | | | |
|---|--|---|---|---|---|---|--|--|--|---|---|---|---|---|---|
| | | | Total | 3-Ptr | | | boun | | | | | | | | |
| w. | Player | | FG-FGA | FG-FGA | | Off | Def | Tot | PF | TP | | TO | Blk | Stl | Mi |
| 35 | Ryan Fazekas | f | 6-14 | 6-11 | 0-0 | - 0 | - 3 | 3 | 3 | 18 | - 0 | - 1 | - 0 | - 0 | - 3 |
| 21 | Derrik Smits | c | 4-6 | 0-0 | 2-5 | - 3 | - 4 | 7 | 2 | 10 | 1 | - 0 | - 0 | - 0 | 1 |
| 0 | Javon Freeman | 5 | 3.9 | 1-2 | 2.2 | - 1 | 3 | - 4 | 2 | - 9 | 2 | 2 | - 0 | 2 | - 2 |
| 8 | Daniel Sackey | 5 | 1-2 | 1-1 | 0-0 | - 0 | 2 | 2 | 1 | 3 | - 3 | - 4 | - 0 | 1 | 1 |
| 6 | Markus Golder | 5 | 4-6 | 1-2 | 2-3 | - 0 | 3 | 3 | 4 | 11 | 2 | 2 | - 0 | - 0 | 1 |
| 2 | Deion Lavender | | 3-7 | 0-1 | 1.2 | - 1 | 9 | 10 | 1 | 7 | 5 | - 0 | - 0 | - 0 | 1 |
| 14 | Bakari Evelyn | | 3-5 | 3-5 | 4-4 | - 0 | 2 | 2 | 0 | 13 | - 3 | 2 | - 0 | - 0 | 1 |
| 2 | Langston Stalling | | 0-1 | 0-1 | 0-0 | - 0 | - 0 | - 0 | 0 | - 0 | - 0 | - 0 | - 0 | - 0 | |
| 4 | Jaume Sorolla | | 4-5 | 0.0 | 1.2 | 1 | 5 | 6 | 4 | - 9 | 1 | 1 | 1 | - 0 | - 1 |
| 3 | Mileek McMillan | | 0-1 | 0-1 | 0-0 | - 0 | 2 | 2 | 2 | 0 | 0 | 1 | 0 | 0 | |
| 8 | John Kiser | | 1-1 | 0-0 | 0-0 | 1 | 1 | 2 | 3 | 2 | 2 | 0 | 0 | 0 | 1 |
| | Team | | | | | 2 | 0 | 2 | | | | | | | |
| | FT % 1st Half: 7-9 77.8 | | | | | | | | | | | | | | |
| w 3 | issouri State 66 • 6-9 (0-2 M Player Kabir Mohammed | 1 | 5.9 | 3-Ptr FG-FGA 0-1 | 3-3 | Off 3 | 5 | Tot 8 | PF 3 | TP 13 | 0 | TO 0 | Blk 2 | Stl 0 | - 1 |
| 19 13 | issouri State 66 • 6-9 (0-2 M Player Kabir Mohammed Tulio Da Silva | 1 | FG-FGA 5-9 4-8 | FG-FGA 0-1 0-2 | 3-3 0-2 | Off 3 | Def 5 3 | Tot 8 4 | 3 | 13 | 0 | 0 | 2 | 0 | 1 |
| 99 3 0 | ssouri State 66 • 6-9 (0-2 M Player Kabir Mohammed Tulio Da Silva Josh Webster | í í | FG-FGA 5-9 4-8 1-5 | FG-FGA 0-1 0-2 0-2 | 3-3 0-2 0-0 | Off 3 1 2 | Def 5 3 2 | Tot 8 4 4 | 3 4 0 | 13 8 2 | 0 0 3 | 0 | 2 0 0 | 0 2 1 | |
| 98 0 0 | issouri State 66 • 6-9 (0-2 M Player Kabir Mohammed Tulio Da Silva Josh Webster Jarred Dixon | í í s | FG-FGA 5-9 4-8 1-5 7-18 | FG-FGA 0-1 0-2 0-2 1-6 | 3-3 0-2 0-0 8-9 | Off 3 1 2 3 | Def 5 3 2 1 | Tot 8 4 4 4 | 3 4 0 | 13 8 2 23 | 0 0 3 2 | 0 0 0 0 0 | 2 0 0 | 0 2 1 2 | |
| 99 3 0 1 0 | ssouri State 66 • 6-9 (0-2 M Player Kabir Mohammed Tulio Da Săva Josh Webster Jarred Dixon Ryan Kreklow | í í | FG-FGA 5-9 4-8 1-5 7-18 1-6 | FG-FGA 0-1 0-2 0-2 1-6 1-6 | 3-3 0-2 0-0 8-9 1-4 | Off 3 1 2 3 0 | Def 5 3 2 1 3 | Tot 8 4 4 4 3 | 3 4 0 1 3 | 13 8 2 23 4 | 0 0 3 2 4 | 000000000000000000000000000000000000000 | 2 0 0 0 0 | 0 2 1 2 0 | |
| 13 10 10 11 | ssouri State 66 • 6-9 (0-2 M Player Kabir Mohammed Tulio Da Silva Josh Webster Jareed Diston Ryan Kreklow Keandre Gook | í í s | FG-FGA 5-9 4-8 1-5 7-18 1-6 2-6 | FG-FGA 0-1 0-2 0-2 1-6 1-6 1-3 | 3-3 0-2 0-0 8-9 1-4 1-2 | Off 3 1 2 3 0 0 | Def 5 3 2 1 3 1 3 | Tot 8 4 4 3 1 | 3 4 0 1 3 1 | 13 8 2 23 4 6 | 0 0 3 2 4 0 | 0 0 0 1 2 | 2 0 0 0 0 0 | 0 2 1 2 0 0 | |
| 99 0 1 0 1 5 | ssouri State 66 • 6-9 (0-2 M Player Kabir Mohammed Tulio Da Silva Josh Webster Jared Dixon Ryan Kreklow Keandre Gook Jan Wojcik | í í s | FG-FGA 5-9 4-8 1-5 7-18 1-6 2-6 1-3 | FG-FGA 0-1 0-2 0-2 1-6 1-6 1-3 1-3 | 3-3 0-2 0-0 8-9 1-4 1-2 0-0 | Off 3 1 2 3 0 0 0 1 | Def 5 3 2 1 3 1 4 | Tot 8 4 4 3 1 5 | 3 4 0 1 3 1 3 | 13 8 2 23 4 6 3 | 0 0 3 2 4 0 | 0 0 0 1 2 2 | 2 0 0 0 0 0 3 | 0 2 1 2 0 0 0 0 | |
| 13 10 11 11 5 11 | ssouri State 66 • 6-9 (0-2 M <u>Player</u> Kabir Mohammed Tulio Da Silva Josh Webster Jarred Dixon Ryan Kreklow Keandre Cook Jan Wojcik Ross Owens | í í s | FG-FGA 5-9 4-8 1-5 7-18 1-6 2-6 1-3 0-0 | FG-FGA 0-1 0-2 0-2 1-6 1-3 1-3 1-3 0-0 | 3-3 0-2 0-0 8-9 1-4 1-2 0-0 0-0 | Off 3 1 2 3 0 0 0 1 0 | Def 5 3 2 1 3 1 4 0 | Tot 8 4 4 3 1 5 0 | 3 4 0 1 3 1 3 0 | 13 8 2 23 4 6 3 0 | 0 3 2 4 0 1 0 | 0 0 0 1 2 2 0 | 2 0 0 0 0 0 0 3 0 | 0 2 1 2 0 0 0 0 0 | |
| 3 0 1 1 5 1 5 | ssouri State 66 • 6-9 (0-2 M Player Kabir Mohammed Tulio Da Silva Josh Webster Jarred Dixon Ryan Kreklow Keandre Gook Jan Wojeak Ross Owens Darian Scott | í í s | FG-FGA 5-9 4-8 1-5 7-18 1-6 2-6 1-3 0-0 0-0 | FG-FGA 0-1 0-2 0-2 1-6 1-6 1-3 1-3 0-0 0-0 | 3.3 0.2 0.0 8.9 1.4 1.2 0.0 0.0 0.0 0.0 | Off 3 1 2 3 0 0 1 0 0 0 0 0 | Def 5 3 2 1 3 1 4 0 0 | Tot 8 4 4 3 1 5 0 0 | 3 4 0 1 3 1 3 0 0 | 13 8 2 23 4 6 3 0 0 | 0 0 3 2 4 0 1 0 0 | 0 0 0 1 2 2 0 0 | 2 0 0 0 0 0 3 0 0 0 | 0 2 1 2 0 0 0 0 0 0 0 0 0 | |
| | ssouri State 66 + 6-9 (b-2 M Player Kabir Mohammed Tulio Da Silva Jarred Dixon Ryan Kreklow Keandre Cook Jan Wojcak Koss Owens Darain Scott Jarred Ridder | í í s | FG-FGA 5-9 4-8 1-5 7-18 1-6 2-6 1-3 0-0 | FG-FGA 0-1 0-2 0-2 1-6 1-3 1-3 1-3 0-0 | 3-3 0-2 0-0 8-9 1-4 1-2 0-0 0-0 | Off 3 1 2 3 0 0 1 0 0 1 0 1 0 1 | Def 5 3 2 1 3 1 4 0 0 2 | Tot 8 4 4 3 1 5 0 0 3 | 3 4 0 1 3 1 3 0 | 13 8 2 23 4 6 3 0 | 0 3 2 4 0 1 0 | 0 0 0 1 2 2 0 | 2 0 0 0 0 0 0 3 0 | 0 2 1 2 0 0 0 0 0 | |
| 3 0 1 1 5 1 5 | ssouri State 66 • 6-9 (0-2 M Player Kabir Mohammed Tulio Da Silva Josh Webster Jarred Dixon Ryan Kreklow Keandre Gook Jan Wojeak Ross Owens Darian Scott | í í s | FG-FGA 5-9 4-8 1-5 7-18 1-6 2-6 1-3 0-0 0-0 | FG-FGA 0-1 0-2 0-2 1-6 1-6 1-3 1-3 0-0 0-0 | 3.3 0.2 0.0 8.9 1.4 1.2 0.0 0.0 0.0 0.0 | Off 3 1 2 3 0 0 1 0 0 0 0 0 | Def 5 3 2 1 3 1 4 0 0 | Tot 8 4 4 3 1 5 0 0 | 3 4 0 1 3 1 3 0 0 | 13 8 2 23 4 6 3 0 0 | 0 0 3 2 4 0 1 0 0 | 0 0 0 1 2 2 0 0 | 2 0 0 0 0 0 3 0 0 0 | 0 2 1 2 0 0 0 0 0 0 0 0 0 | |
| 4 0 0 0 1 0 0 1 0 0 1 0 0 1 0 0 1 0 0 1 0 0 1 0 | ssouri State 66 + 6-9 (0-2 M Payer Kabir Mohammed Tulio Da Sha Josh Wester Jarred Daton Ryna Kredow Kandref Cook Jarw Voych Ross Overen Dania Kott Jard Rödder Team Team PG'S to Hulf 26 - 22 PT's to Hulf 27 - 22 PT's to Hulf 26 - 22 PT's to Hulf 27 | r r s s s 7% 2 7% 2 1% 2 1% 2 | FG-FGA 5-9 4-8 1-5 7-18 1-6 2-6 1-3 0-0 0-0 2-8 23-63 ad half 1- ad half 4- ad half 1- di half 1- d | FG-FGA 0-1 0-2 0-2 1-6 1-6 1-3 1-3 1-3 0-0 0-0 2-6 6-29 4-34 41. 1-13 0-0 0-16 62 | 3.3 0.2 0.0 8.9 1.4 1.2 0.0 0.0 0.0 1.2 14.22 2% Ga 8% Ga | Off 3 1 2 3 0 0 0 1 0 0 1 0 1 1 mc: mc: | Def 5 3 2 1 3 1 4 0 0 2 0 | Tot 8 4 4 4 3 1 5 0 0 0 3 0 0 32 | 3 4 0 1 3 1 3 0 0 0 | 13 8 2 23 4 6 3 0 0 7 | 0 3 2 4 0 1 0 0 0 | 0 0 0 1 2 2 0 0 0 1 | 2 0 0 0 0 3 0 0 1 | 0 2 1 2 0 0 0 0 0 0 0 0 5 | 2 Drad Rabo |
| 4 3 0 1 5 4 4 4 5 4 | souri State 64 - 6-9 (0-2 M Payor Kahir Mohammed Jaoh Weister Jooh Weister Jooh Weister Jooh Weister Joon Weister Joan Work Kanadro Cork Jard Ridder Team Totals 100 Statial 246 City Statial 246 C | f f f g g g g g g g g g g g g g g g g g | FG-FGA 5-9 4-8 1-5 7-18 1-6 2-6 1-3 0-0 0-0 2-8 23-63 ad half 1 ad half 4 and half 10 ell suri State-TF | FG-FGA 0-1 0-2 0-2 1-6 1-6 1-6 1-3 1-3 1-3 1-3 0-0 0-0 2-6 6-29 4-34 41 +13 30 0-16 62 4-34 41 +15 30 0-16 62 4-34 41 +15 30 -16 62 4-34 41 -16 62 -17 62 -1 | 3.3 0.2 0.0 8.9 1.4 1.2 0.0 0.0 0.0 1.2 14.22 2% Ga 8% Ga | Off 3 1 2 3 0 0 0 1 0 0 1 0 1 1 mc: mc: | Def 5 3 2 1 3 1 4 0 0 2 0 21 23-63 14-22 | Tot 8 4 4 4 3 1 5 0 0 0 3 2 0 3 2 | 3 4 0 1 3 1 3 0 0 0 0 0 15 6.5% 0.7% 3.6% | 13 8 2 3 4 6 3 0 0 0 7 7 66 | 0 0 3 2 4 0 1 0 0 0 0 10 | 0 0 0 1 2 2 0 0 0 1 1 6 | 2 0 0 0 0 0 0 0 1 1 6 | 0 2 1 2 0 0 0 0 0 0 0 5 | 20 Drad Rebox |
| 13 10 11 15 11 15 14 15 14 15 14 | souri State 66 - 6-9 (0-2 M Parce Kalo Da Salo Salo Kalo Da Salo Jarrel Daton Ryan Krakow Kanaher Cook Jarrel Daton Ryan Krakow Kanaher Cook Jarrel Daton Ryan Krakow Kanaher Cook Jarrel Daton Ryan Krakow Kanaher Cook Jarrel Daton Ryan Krakow Team Totals PC's to Itali 2-52 PC's to Ital | f f g g g g g y () 1 2 y () 2 y () 2) () 2) () () 2) () 2) () () 2) () 2) () () 2) () () 2) () () 2) () () () 2) () () () () () ()) () ()) ()) ()) ()) | FG-FGA 5-9 4-8 1-5 7-18 1-6 2-6 1-3 0-0 0-0 2-8 23-63 ad balf 1- ad balf 1- ad balf 1- ad balf 1- ell suri State-TF 2- 36 | FG-FGA 0-1 0-2 0-2 1-6 1-3 1-3 1-3 0-0 0-0 2-6 6-29 4-34 41 +13 30, 0-16 62 SAM. | 3.3 0.2 0.0 8.9 1.4 1.2 0.0 0.0 0.0 1.2 14.22 2% Ga 8% Ga | Off 3 1 2 3 0 0 0 1 0 0 1 0 1 1 mc: mc: | Def 5 3 2 1 3 1 4 0 0 2 0 21 23-63 6-29 | Tot 8 4 4 4 3 1 5 0 0 0 32 32 0 | 3 4 0 1 3 3 0 0 0 0 0 15 6.5% 8.7% 3.6% | 13 8 2 23 4 6 3 0 0 7 7 66 | 0 0 3 2 4 0 1 0 0 0 0 10 | 0 0 0 0 1 2 2 0 0 0 1 1 6 | 2 0 0 0 0 0 0 0 1 1 6 | 0 2 1 2 0 0 0 0 0 0 0 0 5 | M 2 2 Drad Rebox 3,1 Bens |

Game #13 Saturday, Dec. 29, 2018 Valpo 97, Purdue Northwest 61

Official Basketball Box Score -- Game Totals -- Final Statistics Purdue Northwest vs Valparaiso 12/29/18 1:00 pm at Valparaiso, Ind. (ARC)







Score by periods

 1st
 2nd
 Total

 29
 32
 61

 48
 49
 97
 Last FG - PNW 2nd-00:33, VALPO 2nd-01:30. Largest lead - PNW None, VALPO by 38 2nd-00:42. PNW lod for 00:00 VALPO led for 38:43. Game was ind for 01:17

Game #16 Tuesday, Jan. 8, 2019 Valpo 61, Bradley 50

In Off 2nd Fust Points Paint T/O Chance Break Bench PNW 16 14 4 11 28 VALPO 54 26 16 25 30

Score tied - 0 times. Lead charaed - 0 times

Official Basketball Box Score – Game Totals – Final St Bradley vs Valparaiso 01/08/19 7:00 pm at Valparaiso, Ind. (ARC) Bradley 50 • 8-8 ** Player 15 16 34 38 8
 12
 Koch Bar

 02
 Laqman Lundy

 05
 Darrell Brown

 23
 Dwayne Lautier-Ogunl

 04
 Armon Brummett

 15
 Lauk van Bree

 25
 Nate Kennell

 35
 Jayden Hodgson Team
 0 0 1 2 1 0 1 5 0 3 1 0 0 1 0 0 1 0 0 0 0 0 1 0 0 1 0 0 1 0 0 1 0 24 24 9 Team Totals _ 17-55 5-18 11-14 200 Deadball Rebounds
 FG % 1st Half
 6-27
 22.2%

 3FG % 1st Half
 2-9
 22.2%

 FT % 1st Half
 4-6
 66.7%

 2nd half
 11-28
 39.3%
 Game:
 17-55

 2nd half
 3-9
 33.3%
 Game:
 5-18

 2nd half
 7-8
 87.5%
 Game:
 11-14
 Valparaiso 61 • 10-6 ## Player FG-FGA FG-FGA FT-FTA Off Def Tor Min 30 15 26 21 05 Markus Golder 21 Derrik Smits 3-8 3-5 7-10 1-3 1-2 4-8 2-6 2-3 1-2 0-2 1-4 0-0 1-3 1-1 0-3 2-5 1-1 1-2 0-2 2-3 0-1 2-2 0-0 0-0 0-1 0-0 1-2 0-0 0-0 0-0 1 7 0 1 1 4 0 1 2 1 0 1 1
 21
 Derrik Smits

 00
 Javon Freeman

 03
 Daniel Sackey

 95
 Ryan Fazekas

 02
 Deion Lavender

 04
 Bakari Evelyn

 14
 Jaume Sorolla

 23
 Mileek McMillan

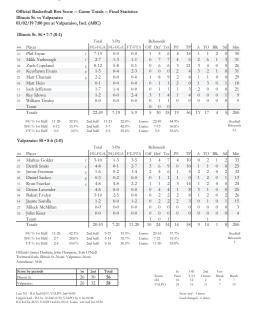
 33
 John Kiser

 Team
 Team
 28 27 22 10 14 2 1 1 0 7 0 0 0 1 2
0
0 Team Totals 200 24-49 8-22 Deadball Rebounds FG % 1st Half: 13-26 50.0% 2nd half: 11-23 47.8% Game: 24-49 49.0% 3FG % 1st Half: 4-11 36.4% 2nd half: 4-11 36.4% Game: 8-22 36.4% FT % 1st Half: 1-3 33.3% 2nd half: 4-6 66.7% Game: 5-9 55.6% Officials: Jeb Hartness, Ed Crenshaw, Joe DeRosa Technical fouls: Bradley-None. Valpariiso-Norw
 1st
 2nd
 Total

 18
 32
 50

 31
 30
 61
 In Off 2nd Fast Points Paint T/O Chance Break Bench BU 22 12 0 10 14 VALPO 30 11 0 12 23 Score fied - 0 times. Last FG - BU 2nd-00:43, VALPO 2nd-00:40. Largest lead - BU by 1 1st-17:20, VALPO by 17 1st-04:15. BU led for 00:28. VALPO led for 39:13. Game was ited for 00:1

Game #14 Wednesday, Jan. 2, 2019 Valpo 58, Illinois State 56



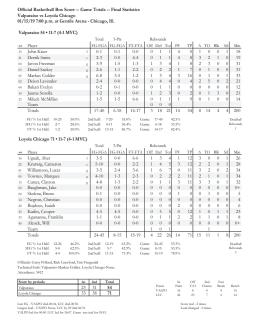
Game #17 Saturday, Jan. 12, 2019 Valpo 65, Southern Illinois 61

| | 2/19 3:00 PM at Carl Iparaiso 65 • 11-6, 4-0 | MVC | | | | | | | | | | | | | | |
|--|--|--|---|--|---|---|---|--|---|--|---|--|---|--|--|--|
| • | ipiniiiso 05 - 11-0, 4-0 | | | Total | 3-Ptr | | Re | boun | łs | | | | | | | |
| | Player | | | | A FG-FGA | ET ETA | | Def | | PF | TP | Α | то | Blk | Stl | Ma |
| 10 | Javon Freeman | | | 4.7 | 2-3 | 1-2 | 1 | 5 | 6 | 1 | 11 | 3 | 1 | 1 | 2 | 3 |
| 13 | Daniel Sackey | | | 2-3 | 0-1 | 0.0 | 0 | 1 | 1 | 2 | 4 | 2 | 1 | 0 | 1 | 1 |
| 15 | Markus Golder | | | 5-12 | 0-2 | 0.1 | 2 | 1 | 3 | 2 | 10 | 3 | 0 | 0 | 2 | 3 |
| 21 | Derrik Smits | | | 4-7 | 0-0 | 8-9 | 2 | 6 | 8 | 3 | 16 | 1 | 0 | 1 | 1 | 2 |
| 33 | John Kiser | | | 2-4 | 1-3 | 0.0 | 0 | 1 | 1 | 0 | 5 | 0 | 0 | 0 | - 0 | 1 |
| 12 | Deion Lavender | | | 4-7 | 0-0 | 1-1 | 0 | 3 | 3 | 0 | 9 | 4 | 2 | 0 | 1 | 2 |
| 14 | Bakari Evelyn | | | 1-7 | 1.5 | 0.0 | 0 | 1 | 1 | 1 | 3 | 0 | 1 | 1 | - 0 | 2 |
| 14 | Jaume Sorolla | | | 3.4 | 0-0 | 1-2 | 1 | 0 | 1 | 2 | 7 | 0 | 1 | 1 | 0 | 1 |
| 23 | Mileek McMillan | | | 0-1 | 0-1 | 0.0 | 1 | 1 | 2 | - 4 | 0 | 0 | 0 | 0 | - 0 | |
| | Team | | | | | | 0 | 2 | 2 | | | | 1 | | | |
| | Totals | | | 25-52 | 4-15 | 11-15 | 7 | 21 | 28 | 15 | 65 | 13 | 7 | - 4 | 7 | 20 |
| | PG % for Half- 13,27 | 48.1 | N. | nd half- | 12,25 48 | 0% G | me | 25.52 | | 18 1% | | | | | | Deadb |
| | | | | | | | | | | | | | | | | |
| | 3FG % 1st Half: 2-8 | 25.0 | % . | 2nd half: | 2.7 28 | 6% G: | imc: | 4-15 | | 6.7% | | | | | - 1 | |
| ios | 3FG % 1st Haff: 2-8 FT % 1st Haff: 4-5 uthern Illinois 61 • 9- Player | 80.0 | % | 2nd half: Total | | 0% G | ime: Re | | ds | 73.3% | TP | А | то | Bik | Sel | Rebox 1 |
| Sou | FT % 1st Half: 4-5 uthern Illinois 61 • 9- | 80.0 | % | 2nd half: Total | 7-10 70. | 0% G | ime: Re | 11-15 boun | ds | 73.3% | TP | А | то | Blk | | Rebon 1 |
| 301 ~~ | FT % 1st Half: 4-5 uthern Illinois 61 • 9- | 80.0 | % | 2nd half: Total | 7-10 70. | 0% G | ime: Re | 11-15 boun | ds | 73.3% | TP 23 | A 2 | TO 5 | Blk 2 | Sd | Rebou 1 Ma |
| 501 M | FT% 1st Half: 4-5 uthern Illinois 61 • 9- Player Pippen,Kavion McGill,Eric | 80.0 | % MVC | Total | 7-10 70. 3-Ptr A FG-FGA | 6% G | Re Off | bound Def | ds Tot 8 4 | 73.3% PF | | | 5 | | Stl | Kebou 1 Ma |
| 501 14 | FT% 1st Half: 4-5 uthern Illinois 61 • 9- Player Pippen,Kavion | 80.0 | % MVC | Total FG-FG 10-19 | 7-10 70. 3-Ptr A FG-FGA 1-2 | 6% G | Re Off 3 | bound Def | ds Tot 8 | PF 3 | 23 0 8 | 2 | 5 | 2 | Sd | Mi 3 2 |
| 800 10 13 | FT% Ist Half: 4-5 uthern Illinois 61 • 9- Pippen,Kavion McGill,Eric Cook,Aaron Lloyd,Sean | 80.0 | wvc | Total FG-FG 10-19 0-3 3-8 2-5 | 7-10 70. 3-Ptr A FG-FGA 1-2 0-1 2-5 1-1 | FT-FTA 2-3 0-0 0-0 0-0 | Re Off 3 1 0 0 | 11-15 bound Def 5 3 3 2 | ds Tot 8 4 3 2 | PF 3 3 0 1 | 23 0 8 5 | 2 1 6 0 | 5 1 3 0 | 2 0 0 | Stl 1 2 1 0 | Ma Ma Ma Ma Ma Ma Ma Ma Ma Ma Ma Ma Ma M |
| 308 309 30 30 30 | FT% 1st Half 4.5 uthern Illinois 61 • 9- Pippen,Kavion McGill,Eric Cook,Aaron Lloyd,Sean Fletcher,Armon | 80.0 | WIVC | Total FG-FG 10-19 0-3 3-8 2-5 5-13 | 7-10 70. 3-Ptr A FG-FGA 1-2 0-1 2-5 1-1 2-5 | 0% G FT-FTA 2-3 0-0 0-0 0-0 1-2 | Re Off 3 1 0 0 6 | 11-15 boun Def 5 3 3 2 4 | ds Tot 8 4 3 2 10 | PF 3 3 0 1 2 | 23 0 8 5 13 | 2 1 6 0 | 5 1 3 0 0 | 2 0 0 0 | Sd 1 2 1 0 | Me 1 3 2 3 2 3 3 |
| 505 0 3 2 | FT % 1st Hafe 4-5 uthern Illinois 61 • 9- Pipyer Pippen,Kavion McGill,Eric Cook,Aaron Lloyd,Sean Fletcher,Armon Bartley,Marcus | 80.0 | WIVC c c c c c c c c c c c c c c c c c c c | Total FG-FG 10-19 0-3 3-8 2-5 5-13 1-6 | 7-10 70. 3-Ptr A FG-FGA 1-2 0-1 2-5 1-1 2-5 1-5 | 0% G FT-FTA 2-3 0-0 0-0 1-2 0-0 | Re Off 3 1 0 0 6 0 | 11-15 boun Def 5 3 3 2 4 4 | ds Tot 8 4 3 2 10 4 | PF 3 3 0 1 2 3 | 23 0 8 5 13 3 | 2 1 6 0 1 3 | 5 1 3 0 0 0 | 2 0 0 1 0 | Stl 1 2 1 0 1 2 | MB 3 2 3 2 3 2 3 2 3 2 |
| Soa 13 14 13 13 13 13 13 13 | FT % 1st Haff. 4.5 uthern Illinois 61 • 9- Payer Pippen,Kavion McGill,Eric Cook,Aaron Lloyd,Sean Fletcher,Armon Bartley,Marcus Beane,Darius | 80.0 | WIVC c c c c c c c c c c c c c c c c c c c | Total FG-FG 10-19 0.3 3.8 2.5 5-13 1-6 2.6 | 7-10 70 3-Ptr A FG-FGA 1-2 0-1 2-5 1-1 2-5 1-5 0-1 | 0% Gr FT-FTA 2.3 0.0 0.0 0.0 1.2 0.0 0.2 | Re Off 3 1 0 0 6 0 7 | 11-15 boun Def 5 3 3 2 4 4 4 1 | ds Tot 8 4 3 2 10 4 8 | PF 3 3 0 1 2 3 0 | 23 0 8 5 13 3 4 | 2 1 6 0 1 3 1 | 5 1 3 0 0 0 1 | 2 0 0 1 0 0 | Sd 1 2 1 0 1 2 0 | Rebou 1 3 2 3 2 2 3 2 2 2 2 2 |
| 300 13 14 13 13 13 13 13 13 15 | FT % 1st Hafe 4.5 uthern Illinois 61 • 9- Pippen,Kavion MeGil,Eric Cook,Aaron Lloyd,Sean Fletcher,Armon Bartley,Marcus Beane,Darius Stradnicks,Rudy | 80.0 | WIVC c c c c c c c c c c c c c c c c c c c | Total FG-FG 10-19 0.3 3.8 2.5 5-13 1.6 2.6 2.4 | 7-10 70 3-Ptr A FG-FGA 1-2 0-1 2-5 1-1 2-5 1-5 0-1 1-2 | 0% G FT-FTA 2.3 0-0 0-0 1-2 0-0 0-2 0-0 | Re Off 3 1 0 0 6 0 7 1 | 11-15 bound Def 5 3 3 2 4 4 4 1 0 | ds Tot 8 4 3 2 10 4 8 1 | PF 3 3 0 1 2 3 0 2 | 23 0 8 5 13 3 4 5 | 2 1 6 0 1 3 1 0 | 5 1 3 0 0 0 1 0 | 2 0 0 1 0 0 1 | Sd 1 2 1 0 1 2 0 0 | Rebout 1 33 2 3 3 2 2 3 2 2 2 |
| 300 13 14 13 14 13 15 15 | FT % 1st Hafe 4-5 uthern Illinois 61 • 9- Pippen,Kavion McGill,Eric Cook,Aaron Lloyd,Sean Fletcher,Armon Bartley,Marcus Beane,Darius Stradnicks,Rudy Bol,Thik | 80.0 | WIVC c c c c c c c c c c c c c c c c c c c | Total FG-FG 10-19 0.3 3.8 2.5 5-13 1-6 2.6 | 7-10 70 3-Ptr A FG-FGA 1-2 0-1 2-5 1-1 2-5 1-5 0-1 | 0% Gr FT-FTA 2.3 0.0 0.0 0.0 1.2 0.0 0.2 | Re Off 3 1 0 0 6 0 7 1 1 | 11-15 boun Def 5 3 3 2 4 4 4 1 0 1 | ds Tot 8 4 3 2 10 4 8 1 2 | PF 3 3 0 1 2 3 0 | 23 0 8 5 13 3 4 | 2 1 6 0 1 3 1 | 5 1 3 0 0 0 1 0 2 | 2 0 0 1 0 0 | Sd 1 2 1 0 1 2 0 | Rebout 1 33 2 3 3 2 2 3 2 2 2 |
| 504 3 4 0 3 2 3 5 4 | FT % 1st Half 4.5 uthern Illinois 61 • 9- Pippen,Kavion McGill,Eric Cook,Aaron Lloyd,Sean Fletcher,Armon Bartley,Marcus Beare,Darius Stradnicks,Rudy Bol,Thik Team | 80.0 | WIVC c c c c c c c c c c c c c c c c c c c | Total FG-FG 10-19 0.3 3.8 2.5 5-13 1.6 2.6 2.4 0.1 | 7-10 70. 3-Par FG-PGA 1-2 0-1 2-5 1-1 2-5 1-5 0-1 1-2 0-0 0-0 | 0% G FT-FTA 2-3 0-0 0-0 0-0 1-2 0-0 0-2 0-0 0-0 0-0 0-2 0-0 | Re Off 3 1 0 0 6 0 7 1 1 1 3 | 11-15 bound Def 5 3 3 2 4 4 4 1 0 1 0 | ds Tot 8 4 3 2 10 4 8 1 2 3 | PF 3 3 0 1 2 3 0 2 0 | 23 0 8 5 13 3 4 5 0 | 2 1 6 0 1 3 1 0 0 0 | 5 1 3 0 0 0 1 0 2 1 | 2 0 0 1 0 1 0 1 0 | Stl 1 2 1 0 1 2 0 0 0 0 0 | Kebou 1 1 3 2 3 2 2 3 2 2 2 2 |
| 300 13 14 13 14 13 15 15 | FT % 1st Hafe 4-5 uthern Illinois 61 • 9- Pippen,Kavion McGill,Eric Cook,Aaron Lloyd,Sean Fletcher,Armon Bartley,Marcus Beane,Darius Stradnicks,Rudy Bol,Thik | 80.0 | WIVC c c c c c c c c c c c c c c c c c c c | Total FG-FG 10-19 0.3 3.8 2.5 5-13 1.6 2.6 2.4 | 7-10 70 3-Ptr A FG-FGA 1-2 0-1 2-5 1-1 2-5 1-5 0-1 1-2 | 0% G FT-FTA 2.3 0-0 0-0 1-2 0-0 0-2 0-0 | Re Off 3 1 0 0 6 0 7 1 1 | 11-15 boun Def 5 3 3 2 4 4 4 1 0 1 | ds Tot 8 4 3 2 10 4 8 1 2 | PF 3 3 0 1 2 3 0 2 0 | 23 0 8 5 13 3 4 5 | 2 1 6 0 1 3 1 0 | 5 1 3 0 0 0 1 0 2 | 2 0 0 1 0 0 1 | Sd 1 2 1 0 1 2 0 0 | Kebou 1 1 3 2 3 2 2 3 2 2 2 2 |
| 300 13 14 13 14 13 15 15 | FT % 1st Half 4.5 uthern Illinois 61 • 9- Pippen,Kavion McGill,Eric Cook,Aaron Lloyd,Sean Fletcher,Armon Bartley,Marcus Beare,Darius Stradnicks,Rudy Bol,Thik Team | 80.0 | WVC c g g g g g | Total FG-FG 10-19 0-3 3-8 2-5 5-13 1-6 2-6 2-4 0-1 25-65 | 7-10 70. 3-Ptr FG-PGA 1-2 0-1 2-5 1-1 2-5 1-5 0-1 1-2 0-0 0-0 8-22 | 0% G FT-FTA 2.3 0.0 0.0 0.0 1.2 0.0 0.2 0.0 0.2 0.0 0.0 0.2 0.0 0.0 | Re Off 3 1 0 0 6 0 6 0 7 1 1 3 22 | 11-15 bound Def 5 3 3 2 4 4 4 1 0 1 0 | ds Tot 8 4 3 2 10 4 8 1 2 3 45 | PF 3 3 0 1 2 3 0 2 0 | 23 0 8 5 13 3 4 5 0 | 2 1 6 0 1 3 1 0 0 0 | 5 1 3 0 0 0 1 0 2 1 | 2 0 0 1 0 1 0 1 0 | Sd 1 2 1 0 1 2 0 0 0 0 7 | Rebout 1 1 3 2 3 2 2 2 2 2 2 2 2 |
| 30 13 14 13 14 13 15 14 15 14 10 15 14 10 15 14 10 15 14 15 14 15 15 14 15 15 15 15 15 15 15 15 15 15 | PT% terHalt 4.5 Hypen,Kavion Pippen,Kavion McGill,Ein Cook,Aaron Loyd,Sean Fletcher,Armon Beanley,Marcus Beanl | 80.0 8, 2-2 ! 35.5 33.3 | MVC c c c c c c c c c c c c c | Total FG-FG 10-19 3-8 2-5 5-13 1-6 2-6 2-4 0-1 25-65 20d half 20d half | 7-10 70. 3-Ptr A FG-FGA 1-2 0-1 2-5 1-1 2-5 1-5 0-0 8-22 14-34 41. 5-13 48. | 6% G FT-FTA 2.3 0-0 0-0 0-0 0-2 0-0 0-2 0-0 0-2 0-0 0-2 0-0 0-2 5% G 5% G | Re Off 3 1 0 0 6 0 0 7 7 1 1 3 22 mmc imc | 11-15 boun Def 5 3 3 2 4 4 4 4 1 0 1 23 25-65 8-22 | ds Tot 8 4 3 2 10 4 8 1 2 3 45 | PF 3 3 0 1 2 3 0 2 0 14 88.5% 66.4% | 23 0 8 5 13 3 4 5 0 | 2 1 6 0 1 3 1 0 0 0 | 5 1 3 0 0 0 1 0 2 1 | 2 0 0 1 0 1 0 1 0 | Sd 1 2 1 0 1 2 0 0 0 0 7 | Rebou 1 MB 3 2 3 2 2 2 2 2 2 2 2 2 2 2 2 2 |
| 30 13 14 13 14 13 15 14 15 14 10 15 14 10 15 14 10 15 14 15 14 15 15 14 15 15 15 15 15 15 15 15 15 15 | PT% tor Hale 4.5 uthern Illinois 61 • 9. Pipper, Kavion McGill, Eric Cook, Aaron Loryd, Saan Fletcher, Armon Bartley, Maccus Branc, Darius Stradnicks, Rudy Bod, Thik Team Totals FOS% tor Hale 11-51 | 80.0 8, 2-2 ! 35.5 | MVC c c c c c c c c c c c c c | Total FG-FG 10-19 0.3 3.8 2.5 5-13 1.6 2.6 2.4 0.1 25-65 2nd half | 7-10 70. 3-Ptr 1 4 FG-FGA 1-2 0-1 2-5 1-1 2-5 1-5 0-1 2-5 1-5 0-1 2-5 1-4 8-22 14-34 41. 5-13 48. | 6% G FT-FTA 2.3 0-0 0-0 0-0 0-2 0-0 0-2 0-0 0-2 0-0 0-2 0-0 0-2 5% G 5% G | Re Off 3 1 0 0 6 0 6 0 7 1 1 3 22 mc | 11-15 boun Def 5 3 3 2 4 4 4 4 1 0 1 23 25-65 | ds Tot 8 4 3 2 10 4 8 1 2 3 45 | PF 3 3 0 1 2 3 0 2 0 1 4 885% | 23 0 8 5 13 3 4 5 0 | 2 1 6 0 1 3 1 0 0 0 | 5 1 3 0 0 0 1 0 2 1 | 2 0 0 1 0 1 0 1 0 | Sd 1 2 1 0 1 2 0 0 0 0 7 | Rebout 1 1 M6 3 2 3 2 3 2 2 2 2 2 0 Dead1 |
| Sox 33 14 10 13 15 34 40 | PT% terhaft 4.5 Paper Paper,Kavion McGill,Ein Cook,Aaron Loyd,Sean Fletcher,Armon Bardley,Maron Bardley,Maron Bardley,Maron Bardley,Maron Bod,Tak Team Totals FG% terhaft 1.33 PG% terhaft 0.49 PF% terhaft 0.49 PF% terhaft 0.40 | 80.0 8, 2-2 E | % MVC 8 8 8 8 8 8 8 8 8 8 8 8 8 8 8 8 8 8 8 | Total FG-FG 10-19 0-3 3-8 2-5 5-13 1-6 2-6 2-6 2-4 0-1 25-65 2nd half 2nd half | 7-10 70. 3-Ptr A FG-FGA 1-2 0-1 2-5 1-1 2-5 1-5 0-0 8-22 14-34 41. 5-13 48. | 6% G FT-FTA 2.3 0-0 0-0 0-0 0-2 0-0 0-2 0-0 0-2 0-0 0-2 0-0 0-2 5% G 5% G | Re Off 3 1 0 0 6 0 0 7 7 1 1 3 22 mmc imc | 11-15 boun Def 5 3 3 2 4 4 4 4 1 0 1 23 25-65 8-22 | ds Tot 8 4 3 2 10 4 8 1 2 3 45 | PF 3 3 0 1 2 3 0 2 0 14 88.5% 66.4% | 23 0 8 5 13 3 4 5 0 | 2 1 6 0 1 3 1 0 0 0 | 5 1 3 0 0 0 1 0 2 1 | 2 0 0 1 0 1 0 1 0 | Sd 1 2 1 0 1 2 0 0 0 0 7 | Rebou 1 MB 3 2 3 2 2 2 2 2 2 2 2 2 2 2 2 2 |
| Sox 33 14 10 13 15 24 40 Off5 | PT% terHalt 4.5 Hypen,Kavion Pippen,Kavion McGill,Ein Cook,Aaron Loyd,Sean Fletcher,Armon Beanley,Marcus Beanl | 80.0 8, 2-2 1 33.5 33.3 0.0 iartinez, 1 | % MVC s s s s s s s s s s s s s s s s s s s | Total FG-FG 10-19 0-3 3-8 2-5 5-13 1-6 2-6 2-4 0-1 25-65 2nd half 2nd half 2nd half | 7-10 70. 3-Ptr A FG-FGA 1-2 0-1 2-5 1-1 2-5 1-5 0-0 8-22 14-34 41. 5-13 48. | 6% G FT-FTA 2.3 0-0 0-0 0-0 0-2 0-0 0-2 0-0 0-2 0-0 0-2 0-0 0-2 5% G 5% G | Re Off 3 1 0 0 6 0 0 7 7 1 1 3 22 mmc imc | 11-15 boun Def 5 3 3 2 4 4 4 4 1 0 1 23 25-65 8-22 | ds Tot 8 4 3 2 10 4 8 1 2 3 45 | PF 3 3 0 1 2 3 0 2 0 14 88.5% 66.4% | 23 0 8 5 13 3 4 5 0 | 2 1 6 0 1 3 1 0 0 0 | 5 1 3 0 0 0 1 0 2 1 | 2 0 0 1 0 1 0 1 0 | Sd 1 2 1 0 1 2 0 0 0 0 7 | Rebou 1 MB 3 2 3 2 2 2 2 2 2 2 2 2 2 2 2 2 |
| Soa 33 14 10 13 15 34 40 Officients | PT% torHalt 4.5 Parer Papers Papers McGill,Line Cook,Aaron Lloyd,Sean Peletcher,Aaron Bardley,Marcus Beanc,Darius Stradnicks,Rudy Bol,Thik Totals PG% torHalt 11-53 PT% torHalt 15-5 PT% torHal | 80.0 8, 2-2 1 33.5 33.3 0.0 iartinez, 1 | % MVC s s s s s s s s s s s s s s s s s s s | Total FG-FG 10-19 0-3 3-8 2-5 5-13 1-6 2-6 2-4 0-1 25-65 2nd half 2nd half 2nd half | 7-10 70. 3-Ptr A FG-FGA 1-2 0-1 2-5 1-1 2-5 1-5 0-0 8-22 14-34 41. 5-13 48. | 6% G FT-FTA 2.3 0-0 0-0 0-0 0-2 0-0 0-2 0-0 0-2 0-0 0-2 0-0 0-2 5% G 5% G | Re Off 3 1 0 0 6 0 0 7 7 1 1 3 22 mmc imc | 11-15 boun Def 5 3 3 2 4 4 4 4 1 0 1 23 25-65 8-22 | ds Tot 8 4 3 2 10 4 8 1 2 3 45 | PF 3 3 0 1 2 3 0 2 0 14 88.5% 66.4% | 23 0 8 5 13 3 4 5 0 | 2 1 6 0 1 3 1 0 0 0 | 5 1 3 0 0 0 1 0 2 1 | 2 0 0 1 0 1 0 1 0 | Sd 1 2 1 0 1 2 0 0 0 0 7 | Rebou 1 MB 3 2 3 2 2 2 2 2 2 2 2 2 2 2 2 2 |
| Sox 33 14 10 13 15 34 40 Off5 Cech Arree | PT% totHalt 4.5 Paper Paper Pipper,Kwion McGill/ric Cook,Aroro LloydSan Picabez,Aroro Banky,Marcus Bean,Darius | 80.0 8, 2-2 1 33.5 33.3 0.0 iartinez, 1 | MIVC | Total FG-FG 10-19 0-3 3-8 2-5 5-13 1-6 2-6 2-6 2-4 0-1 25-65 2nd half 2nd half 2nd half 2nd half | 7-10 70 3-Prr 4 FG-FGA 1-2 0-1 2-5 1-1 2-5 1-5 0-1 2-5 1-5 0-1 2-5 1-5 0-1 2-5 1-5 0-1 2-5 1-5 0-1 1-2 0-0 8-22 14-34 41.5 3.8 8-22 14-34 4.2 5.3 3.7 4.2 5.3 5.4 5.4 5.4 5.4 5.4 5.4 5.4 5.4 | 6% G FT-FTA 2.3 0-0 0-0 0-0 0-2 0-0 0-2 0-0 0-2 0-0 0-2 0-0 0-2 5% G 5% G | Re Off 3 1 0 0 6 0 0 7 7 1 1 3 22 mmc imc | 11-15 boun Def 5 3 3 2 4 4 4 4 1 0 1 23 25-65 8-22 | ds Tot 8 4 3 2 10 4 8 1 2 3 45 | PF 3 3 0 1 2 3 0 2 0 14 88.5% 66.4% | 23 0 8 5 13 3 4 5 0 61 | 2 1 6 0 1 3 1 0 0 0 14 | 5 1 3 0 0 0 1 0 2 1 | 2 0 0 1 0 1 0 1 0 | Stl 1 2 1 0 1 2 0 0 0 0 7 | kebour 1 Mii 3 2 3 3 2 2 3 2 2 2 2 0 Deadli kebour |
| Sox 33 14 15 13 15 24 40 Offa Sco Sco | PT% in Half 4.5 Paper Pa | 80.0 8, 2-2 1 33.5 33.3 0.0 iartinez, 1 | % MVC s s s s s s s s s s s s s s s s s s s | Total FG-FG 10-19 0-3 3-8 2-5 5-13 1-6 2-6 2-4 0-1 25-65 2nd half 2nd half 2nd half | 7-10 70. 3-Ptr A FG-FGA 1-2 0-1 2-5 1-1 2-5 1-5 0-0 8-22 14-34 41. 5-13 48. | 6% G FT-FTA 2.3 0-0 0-0 0-0 0-2 0-0 0-2 0-0 0-2 0-0 0-2 0-0 0-2 5% G 5% G | Re Off 3 1 0 0 6 0 0 7 7 1 1 3 22 mmc imc | 11-15 boun Def 5 3 3 2 4 4 4 4 1 0 1 23 25-65 8-22 | ds Tot 8 4 3 2 10 4 8 10 4 5 45 | PF 3 3 0 1 2 3 0 2 0 2 0 1 4 14 14 88.5% 66.4% 62.9% | 23 0 8 5 13 3 4 5 0 | 2 1 6 0 1 3 1 0 0 0 1 4 | 5 1 3 0 0 0 0 1 0 2 1 13 | 2 0 0 1 0 0 1 0 0 4 | Sd 1 2 1 0 0 0 0 0 7 | kebour 1 Mii 3 2 3 3 2 2 3 2 2 2 2 0 Deadli kebour |

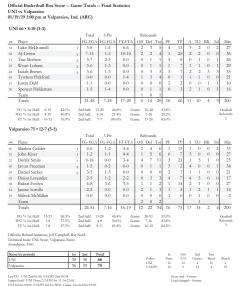
Men's Basketball Game Notes

Contact: AARON LEAVITT Aaron.Leavitt@valpo.edu Office: 219.464.6953 Cell: 219.476.6680 www.valpoathletics.com Valpo Sports Media Relations Athletics-Recreation Center 1009 Union Street Valparaiso IN 46383

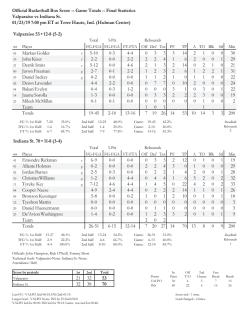
Game #18 Tuesday, Jan. 15, 2019 Loyola 71, Valpo 54



Game #19 Saturday, Jan. 19, 2019 Valpo 75, UNI 66



Game #19 Wednesday, Jan. 23, 2019 Indiana State 70, Valpo 53



Game #21 Saturday, Jan. 26, 2019 Drake 70, Valpo 59

| . | ake 70 • 16-5 (5-3) | | | | | | | | | | | | | | | |
|--|--|--|---|---|--|--|---|---|---|---|--|---------------------------------------|---|---|---|--|
| 51, | ake 70 - 10-5 (5-5) | | | Total | 3-Ptr | | Rel | boun | łs | | | | | | | |
| | Player | | | FG-FGA | FG-FGA | FT-FTA | Off | Def | Tot | PF | TP | Α | то | Blk | Stl | Mir |
| 2 | Tremell Murphy | | f | 3-5 | 0-0 | 5-8 | 3 | 5 | 8 | 1 | 11 | - 0 | 3 | 1 | 0 | 20 |
| 5 | Nick McGlynn | | £ | 5-12 | 0.2 | 1-2 | 0 | 7 | 7 | 2 | 11 | 1 | 1 | 3 | 1 | - 32 |
| 0 | D.J. Wilkins | | 5 | 7-12 | 4-8 | 2-3 | 1 | 5 | 6 | 2 | 20 | -4 | 5 | 0 | 1 | - 3 |
| 4 | Noah Thomas | | | 0-3 | 0.2 | 0-0 | 0 | 1 | 1 | 3 | 0 | 2 | 3 | 0 | 1 | 2 |
| 2 | Brady Ellingson | | 5 | 3-6 | 1-4 | 3-5 | 0 | 1 | 1 | 1 | 10 | 2 | 2 | 0 | - 0 | 2 |
| 3 | Garrett Sturtz | | | 1-2 | 1-1 | 0-0 | 0 | 2 | 2 | 1 | 3 | 1 | 3 | 0 | 0 | 2 |
| 4 | Anthony Murphy | | | 4-8 | 1-3 | 3-3 | 2 | 7 | 9 | 3 | 12 | -4 | 0 | 1 | - 0 | - 3 |
| | Liam Robbins | | | 1-3 | 0.2 | 1-2 | 1 | 1 | 2 | 3 | 3 | 1 | 0 | 2 | 0 | |
| | Team | | | | | | 0 | 3 | 3 | | | | | | | |
| | Totals | | | 24-51 | 7-22 | 15-23 | 7 | 32 | 39 | 16 | 70 | 15 | 17 | 7 | 3 | - 20 |
| | FG % 1st Half: 11-23 | 47.8% | | ad half: 13 | -28 46.43 | | nc 2 | 4-51 | 47.1 | | | | | | | Deadh |
| | FG % 1st Half 4-11 | | | | | | | | | | | | | | | |
| | | | | | | | | 22 | 21.1 | 210 | | | | | | |
| al v | FT % 1st Half 3-3 Iparaiso 59 • 12-9 (5- Player | 36.4% 100.0% -3) | 21 | ad half 12 Total FG-FGA | 3-Ptr FG-FGA | 6 Ga | ne: 1 Rel Off | | Tot | 2% PF | TP | А | то | Blk | Stl | 3 Mi |
| 7al | FT % 1st Half: 3-3 Iparaiso 59 • 12-9 (5- | 100.0% | | ad half: 12 Total | -20 60.05 3-Ptr | 6 Ga | ne: 1 | 5-23 | 65.1 İs | 2% | | | | | | 3 |
| 7al | FT % 1st Half: 3-3 Iparaiso 59 • 12-9 (5- | 100.0% | 21 | ad half: 12 Total | 20 60.09 3-Ptr FG-FGA | 6 Ga | ne: 1 | 5-23 bound Def | 65.1 İs | 2% | | A 0 | TO | Blk | | 3 Mi |
| 7al | FT % 1st Half 3-3 Iparaiso 59 • 12-9 (5- Player | 100.0% | | ad half 12 Total FG-FGA | -20 60.05 3-Ptr | 6 Ga | ne: 1 Rel Off | 5-23 | 65. İs Tot | 2% PF | TP 3 4 | | | | Stl | 3 Mi |
| 7al # | FT % 1st Half 3-3 Iparaiso 59 • 12-9 (5- Player Markus Golder | 100.0% | 2s f | Total FG-FGA | 20 60.09 3-Ptr FG-FGA 0-0 | Ga FT-FTA 1-2 | Rel Off 3 | 5-23 boun Def | 65. Is Tot | 2% PF 0 | - 3 | - 0 | - 0 | - 0 | Sd 0 | 3 Mi 1 |
| 7al | FT% 1st Half: 3-3 Iparaiso 59 • 12-9 (5- Player Markus Golder John Kiser | 100.0% | 2s f | Total FG-FGA 1-4 2-5 | 20 60.09 3-Ptr FG-FGA 0-0 0-1 | 6 Ga FT-FTA 1-2 0-0 | Rel Off 3 0 | 5-23 bound Def 1 2 | 65. Is Tot 4 2 | 2% PF 0 4 | 3 | 0 | 0 | 0 | Stl 0 0 | 3 Mi 1 2 |
| 7 ad | FT% Ist Half 3-3 Iparaiso 59 • 12-9 (5- Player Markus Golder John Kiser Jaume Sorolla | 100.0% | 21 f f | Total FG-FGA 1-4 2-5 6-7 | 20 60.09 3-Ptr FG-FGA 0-0 0-1 0-0 | 6 Ga FT-FTA 1-2 0-0 1-1 | Rel Off 3 0 1 | 5-23 boun Def 1 2 3 | 65. Is Tot 4 2 4 | 2% PF 0 4 2 | 3 4 13 | 01 | 0 2 2 | 0 0 5 | Sd 0 0 | 3 Mi 1 2 4 |
| 7 al | FT% Ist Half 3-3 Iparaiso 59 • 12-9 (5- Player Markus Golder John Kiser Jaume Sorolla Javon Freeman | 100.0% | 21 f f g | Total FG-FGA 1-4 2-5 6-7 3-10 | 20 60.09 3-Ptr FG-FGA 0-0 0-1 0-0 0-2 | 6 Ga FT-FTA 1-2 0-0 1-1 3-4 | Rel Off 3 0 1 0 | 5-23 bound Def 1 2 3 4 | 65. Is Tot 4 2 4 4 | PF 0 4 2 3 | 3 4 13 9 | 0 1 1 4 | 0 2 2 0 | 0 0 5 0 | Sd 0 0 2 | 3 Mi 1 2 4 3 |
| 7ad ** | FT% 1st Half 3-3 Iparaiso 59 • 12-9 (5- Player Markus Golder John Kiser Jaume Sorolla Javon Freeman Daniel Sackey | 100.0% | 21 f f g | Total FG-FGA 1-4 2-5 6-7 3-10 4-10 | 3-Ptr FG-FGA 0-0 0-1 0-0 0-2 0-2 | Ga FT-FTA 1-2 0-0 1-1 3-4 5-10 | Rel Off 3 0 1 0 2 | 5-23 boun Def 1 2 3 4 0 | 65. 1s Tot 4 2 4 4 2 4 2 | PF 0 4 2 3 4 | 3 4 13 9 13 | 0 1 1 4 4 | 0 2 2 0 2 | 0 0 5 0 0 | Sd 0 0 2 4 | 3 Mi 2 4 3 3 |
| 7 ad | FT% is Hafe 3-3 Iparaiso 59 • 12-9 (5- Player Markus Golder John Kiser Jaune Sorolla Javon Freeman Daniel Sackey Deion Lavender | 100.0% | 21 f f g | Total FG-FGA 1-4 2-5 6-7 3-10 4-10 1-4 | 3-Pur FG-FGA 0-0 0-1 0-0 0-2 0-2 0-1 | Ga FT-FTA 1-2 0-0 1-1 3-4 5-10 0-0 | Rel Off 3 0 1 0 2 1 | 5-23 bound Def 1 2 3 4 0 8 | 65.1 Is Tot 4 2 4 4 2 9 | PF 0 4 2 3 4 1 | 3 4 13 9 13 2 | 0 1 4 4 3 | 0 2 2 0 2 3 | 0 0 5 0 0 1 | Stl 0 0 2 4 0 | 3 Mi 2 4 3 3 3 |
| 7 ad | FT% 1st Hafe 3-3 staraiso 59 + 12-9 (5- Player John Kiser John Kiser Jawne Sorolla Jawon Freeman Daniel Sackey Deion Lavender Bakari Evelyn | 100.0% | 21 f f g | Total FG-FGA 1-4 2-5 6-7 3-10 4-10 1-4 3-14 | 3-Ptr FG-FGA 0-0 0-1 0-0 0-2 0-2 0-1 2-8 | FT-FTA 1-2 0-0 1-1 3-4 5-10 0-0 0-0 | Rel Off 3 0 1 0 2 1 0 | 5-23 Def 1 2 3 4 0 8 6 | 65. Tot 4 2 4 4 2 9 6 | PF 0 4 2 3 4 1 4 | 3 4 13 9 13 2 8 | 0 1 4 4 3 1 | 0 2 2 0 2 3 2 2 | 0 0 5 0 0 1 | Sd 0 0 2 4 0 | 3 Mi 2 4 3 3 3 |
| 7 ad | FT% is Hafe 3-3 Iparaiso 59 • 12-9 (5- Player Markus Golder John Kiser Jaune Sorolla Javon Freeman Daniel Sackey Deion Lavender Bakari Evelyn Mileek McMillan | 100.0% | 21 f f g | Total FG-FGA 1-4 2-5 6-7 3-10 4-10 1-4 3-14 | 3-Ptr FG-FGA 0-0 0-1 0-0 0-2 0-2 0-1 2-8 | FT-FTA 1-2 0-0 1-1 3-4 5-10 0-0 0-0 | Rel Off 3 0 1 0 2 1 0 0 0 | 5-23 bound Def 1 2 3 4 0 8 6 1 | 65. Tot 4 2 4 4 2 9 6 1 | PF 0 4 2 3 4 1 4 | 3 4 13 9 13 2 8 | 0 1 4 4 3 1 | 0 2 2 0 2 3 2 2 | 0 0 5 0 0 1 | Sd 0 0 2 4 0 | 3 Mi 2 4 3 3 3 1 |
| 7 al 4 5 3 4 0 3 2 4 3 | PTT% betHafe 3.3 paraiso 59 • 12-9 (5- Player Markus Golder John Kiser Jaume Sorolla Javon Freeman Daniel Sackey Deion Lavender Bakari Evelyn Mileek McMillan Team Totals | 100.0% | 21 f f g g | Total FG-FGA 1-4 2-5 6-7 3-10 4-10 1-4 3-14 2-4 22-58 | 3-Ptr FG-FGA 0-0 0-1 0-2 0-2 0-2 0-2 0-2 0-2 0-2 0-2 0-2 0-2 | FT-FTA 1-2 0-0 1-1 3-4 5-10 0-0 0-0 3-3 13-20 | Rel Off 3 0 1 0 2 1 0 0 2 9 | 5-23 bound Def 1 2 3 4 0 8 6 1 0 25 | 653 Tot 4 2 4 4 2 9 6 1 2 34 | PF 0 4 2 3 4 1 4 3 2 2 1 | 3 4 13 9 13 2 8 7 | 0 1 4 4 3 1 0 | 0 2 2 0 2 3 2 2 2 | 0 0 5 0 0 1 0 0 | Stl 0 0 0 2 4 0 1 1 1 8 | 3 Mi 2 4 3 3 3 1 20 |
| 7 al 9 4 5 3 4 0 3 2 4 3 | PT% Ise Hale 3-3 Iparaiso 59 • 12-9 (5- Player Markus Golder John Kiser Jaune Sorolla Javon Freeman Daniel Sackey Deion Lavender Bakari Evelyn Mileek McMillan Team | 100.0% | 24 f f g g 22 | Total FG-FGA 1-4 2-5 6-7 3-10 4-10 1-4 3-14 2-4 | 3.Ptr FG-FGA 0.0 0.1 0.0 0.2 0.2 0.1 2.8 0.2 2.16 .27 44.49 | FT-FTA 1-2 0-0 1-1 3-4 5-10 0-0 3-3 13-20 6 Ga | Rel Off 3 0 1 0 2 1 0 0 2 9 9 | 5-23 bound Def 1 2 3 4 0 8 6 1 0 25 | 65. Tot 4 2 4 4 2 9 6 1 2 | PF 0 4 2 3 4 1 4 3 21 9% | 3 4 13 9 13 2 8 7 | 0 1 4 4 3 1 0 | 0 2 2 0 2 3 2 2 2 | 0 0 5 0 0 1 0 0 | Std 0 0 0 2 4 0 1 1 8 | 3 Mi 1 2 4 4 3 3 3 3 1 20 Deadh Rebour |
| 7 al | PTTN heithaf 3-3 Player Markus Golder John Kieer Jaume Sorolla Javon Freeman Daniel Sacker Deion Lavender Bakari Evelyn Mileek McMillan <u>Toanb</u> 1703 heithaf 10-31 | 32.3% | 24 f f g g 22 22 22 22 | Total FG-FGA 1-4 2-5 6-7 3-10 4-10 1-4 3-14 2-4 22-58 ad half 12 | 3-Ptr FG-FGA 0-0 0-1 0-2 0-2 0-2 0-1 2-8 0-2 0-2 0-1 2-8 0-2 0-2 0-1 8 12-57 44.47 8 12-57 12 | FT-FTA 1-2 0-0 1-1 3-4 5-10 0-0 0-0 3-3 13-20 6 Ga | Rel Off 3 0 1 0 2 1 0 0 2 9 9 9 mc 2 2 | 5-23 bound Def 1 2 3 4 0 8 6 1 0 25 258 | 653 ds Tot 4 2 4 4 2 9 6 1 2 34 37.5 | PF 0 4 2 3 4 1 4 3 2 2 1 21 255 | 3 4 13 9 13 2 8 7 | 0 1 4 4 3 1 0 | 0 2 2 0 2 3 2 2 2 | 0 0 5 0 0 1 0 0 | Std 0 0 0 2 4 0 1 1 8 | 3 Mi 2 4 3 3 3 1 20 Dadi |
| 7 ad 5 3 4 0 3 2 4 3 3 | PTT% he Itali 3-3 Paparaiso 59 • 12-9 (5- Player Markus Golder Jame Sorolla Javon Freeman Daniel Sackey Deion Lavender Balani Evelyn Mileek McMillan Team Totals PtT% he Itali 5-7 | 32.3% 12.5% 71.4% | 24 f f c g g 24 24 24 24 | Total FG-FGA 1-4 2-5 6-7 3-10 4-10 1-4 3-14 2-4 22-58 ad half: 12 d half: 12 ad half: 12 | 3-Ptr FG-FGA 0-0 0-1 0-2 0-2 0-2 0-1 2-8 0-2 0-2 0-1 2-8 0-2 0-2 0-1 8 12-57 44.47 8 12-57 12 | FT-FTA 1-2 0-0 1-1 3-4 5-10 0-0 0-0 3-3 13-20 6 Ga | Rel Off 3 0 1 0 2 1 0 0 2 9 9 9 mc 2 2 | 5-23 bound Def 1 2 3 4 0 8 6 1 0 25 2-58 3-16 | 653 ds Tot 4 2 4 4 4 2 9 6 1 2 34 37.9 12 | PF 0 4 2 3 4 1 4 3 2 2 1 21 255 | 3 4 13 9 13 2 8 7 | 0 1 4 4 3 1 0 | 0 2 2 0 2 3 2 2 2 | 0 0 5 0 0 1 0 0 | Std 0 0 0 2 4 0 1 1 8 | 3 Mi 1 2 4 4 3 3 3 3 1 20 Deadh Rebour |
| 7 ad 5 3 4 3 2 4 3 3 3 4 3 3 4 3 3 4 3 3 4 3 3 4 3 3 4 3 3 4 3 3 4 5 5 5 5 5 5 5 5 5 5 5 5 5 | PTT% is that 3-3 Paparaiso 59 • 12-9 (5- Paper Markus Golder Jaume Sorolla Javon Freeman Daniel Sackey Deion Lavender Bakari Evelyn Totals PC % is 1161 10-31 PC % is 1161 10-3 | 32.3% 12.5% 71.4% n Berris,Da | 24 f f f c g g 24 24 24 24 24 24 24 24 24 24 | Total FG-FGA 1-4 2-5 6-7 3-10 4-10 1-4 3-14 2-4 22-58 ad half: 12 d half: 12 ad half: 12 | 3-Ptr FG-FGA 0-0 0-1 0-2 0-2 0-2 0-1 2-8 0-2 0-2 0-1 2-8 0-2 0-2 0-1 8 12-57 44.47 8 12-57 12 | FT-FTA 1-2 0-0 1-1 3-4 5-10 0-0 0-0 3-3 13-20 6 Ga | Rel Off 3 0 1 0 2 1 0 0 2 9 9 9 mc 2 2 | 5-23 bound Def 1 2 3 4 0 8 6 1 0 25 2-58 3-16 | 653 ds Tot 4 2 4 4 4 2 9 6 1 2 34 37.9 12 | PF 0 4 2 3 4 1 4 3 2 2 1 21 255 | 3 4 13 9 13 2 8 7 | 0 1 4 4 3 1 0 | 0 2 2 0 2 3 2 2 2 | 0 0 5 0 0 1 0 0 | Std 0 0 2 4 0 1 1 8 | 3 Mi 1 2 4 4 3 3 3 3 1 20 Deadh Rebour |
| 7 ad 9 4 5 3 4 3 4 3 4 3 4 3 4 3 4 3 4 3 4 3 4 3 4 3 4 5 5 5 5 5 5 5 5 5 5 5 5 5 | PTT% he Itali 3-3 Paparaiso 59 • 12-9 (5- Player Markus Golder Jame Sorolla Javon Freeman Daniel Sackey Deion Lavender Balani Evelyn Mileek McMillan Team Totals PtT% he Itali 5-7 | 32.3% 12.5% 71.4% n Berris,Da | 24 f f f c g g 24 24 24 24 24 24 24 24 24 24 | Total FG-FGA 1-4 2-5 6-7 3-10 4-10 1-4 3-14 2-4 22-58 ad half: 12 d half: 12 ad half: 12 | 3-Ptr FG-FGA 0-0 0-1 0-2 0-2 0-2 0-1 2-8 0-2 0-2 0-1 2-8 0-2 0-2 0-1 8 12-57 44.47 8 12-57 12 | FT-FTA 1-2 0-0 1-1 3-4 5-10 0-0 0-0 3-3 13-20 6 Ga | Rel Off 3 0 1 0 2 1 0 0 2 9 9 9 mc 2 2 | 5-23 bound Def 1 2 3 4 0 8 6 1 0 25 2-58 3-16 | 653 ds Tot 4 2 4 4 4 2 9 6 1 2 34 37.9 12 | PF 0 4 2 3 4 1 4 3 2 2 1 21 255 | 3 4 13 9 13 2 8 7 | 0 1 4 4 3 1 0 | 0 2 2 0 2 3 2 2 2 | 0 0 5 0 0 1 0 0 | Std 0 0 2 4 0 1 1 8 | 3 Mi 1 2 4 4 3 3 3 3 1 20 Deadh Rebour |
| 7 al 0 5 3 4 0 3 2 4 3 3 offici there 1 1 1 1 1 1 1 1 1 1 1 1 1 | PTTS lie Italië 3-3 Parasiso 59 • 12-9 (5- Paret John Kiser John Kiser Jauro Freeman Daniel Sackey Deion Lavender Bakar Evelyn Mieck McKillan Team Totals PCTS lie Italië 19-31 PCTS lie Italië 19-31 PCTS lie Italië 19-37 PCTS lie Italië 1 | 32.3% 12.5% 71.4% n Berris,Da | 24 f f f c g g 24 24 24 24 24 24 24 24 24 24 | Total FG-FGA 1-4 2-5 6-7 3-10 4-10 1-4 3-14 2-4 22-58 ad half: 1 ad half: 1 ad half: 8- vens | 20 60.07 3.Ptr FG-FGA 0.0 0.1 0.0 0.2 0.2 0.4 2.8 0.2 0.1 2.8 0.2 0.1 2.7 44.4% 8 12.5% 13 61.5% | FT-FTA 1-2 0-0 1-1 3-4 5-10 0-0 0-0 3-3 13-20 6 Ga | Rel Off 3 0 1 0 2 1 0 0 2 9 9 9 mc 2 2 | 5-23 bound Def 1 2 3 4 0 8 6 1 0 25 2-58 3-16 | 653 ds Tot 4 2 4 4 4 2 9 6 1 2 34 37.9 12 | PF 0 4 2 3 4 1 4 3 2 2 1 21 255 | 3 4 13 9 13 2 8 7 | 0 1 4 4 3 1 0 14 | 0 2 2 0 2 3 2 2 2 | 0 0 5 0 0 1 0 0 | Stl 0 0 2 4 0 1 1 1 8 | 3 Min 19 20 44 33 32 33 33 32 11 200 Deadh Rebour |
| 7 al 0 5 3 4 0 3 2 4 3 3 offici there 1 1 1 1 1 1 1 1 1 1 1 1 1 | PT% be that 3.3 parasise 59 + 12-9 (5- Payer Markus Golder John Kiser Jaume Scoolla Javon Freeman Daniel Sacker Dakat Evelyn Mileck McKillan Team Totals PT% be that 10-38 WT% be that 10-38 | 32.3% 12.5% 71.4% n Berris,Da | f f f c g g g 24 24 24 24 24 24 24 24 24 24 24 24 24 | ad hulf: 12 Total FG-FGA 1-4 2-5 6-7 3-10 4-10 1-4 3-14 2-4 2-58 ad hulf: 12 ad hulf: 12 ad hulf: 18 vens 2nd 1 | 3-Ptr FG-FGA 0-0 0-1 0-2 0-2 0-2 0-1 2-8 0-2 0-2 0-1 2-8 0-2 0-2 0-1 8 12-57 44.47 8 12-57 12 | FT-FTA 1-2 0-0 1-1 3-4 5-10 0-0 0-0 3-3 13-20 6 Ga | Rel Off 3 0 1 0 2 1 0 0 2 9 9 9 mc 2 2 | 5-23 bound Def 1 2 3 4 0 8 6 1 0 25 2-58 3-16 | 653 ds Tot 4 2 4 4 2 9 6 1 2 34 37.9 650 37.9 650 | PF 0 4 2 3 4 1 4 3 2 2 1 9% 5% 0% | 3 4 13 9 13 2 8 7 59 | 0 1 4 4 3 1 0 14 | 0 2 2 0 2 3 2 2 2 13 | 0 0 5 0 0 1 0 0 6 | Std 0 0 2 4 0 1 1 1 8 | Min 11 21 33 33 33 11 200 Deadh Reboar |

2018-19 Valparaiso Men's Basketball Valparaiso Combined Team Statistics (as of Jan 26, 2019) All games

| RECORD: | OVERALL | HOME | AWAY | NEUTRAL |
|----------------|---------|------|------|---------|
| ALL GAMES | 12-9 | 7-3 | 4-4 | 1-2 |
| CONFERENCE | 5-3 | 3-1 | 2-2 | 0-0 |
| NON-CONFERENCE | 7-6 | 4-2 | 2-2 | 1-2 |

| | | | | | Total | | 3-Poir | nt | F-Thro | w | I | Rebou | nds | | | | | | | | | |
|----|-------------------|-------|------|------|----------|------|---------|-------|---------|-------|-----|-------|-----|------|-----|----|-----|-----|-----|-----|------|------|
| ## | Player | gp-gs | min | avg | fg-fga | fg% | 3fg-fga | 3fg% | ft-fta | ft% | off | def | tot | avg | pf | dq | а | to | blk | stl | pts | avg |
| 35 | Ryan Fazekas | 16-16 | 425 | 26.6 | 67-146 | .459 | 44-100 | .440 | 25-31 | .806 | 20 | 46 | 66 | 4.1 | 36 | 1 | 17 | 13 | 1 | 3 | 203 | 12.7 |
| 21 | Derrik Smits | 20-19 | 457 | 22.9 | 101-170 | .594 | 0-1 | .000 | 48-75 | .640 | 40 | 85 | 125 | 6.3 | 56 | 1 | 17 | 39 | 25 | 9 | 250 | 12.5 |
| 05 | Markus Golder | 21-9 | 517 | 24.6 | 82-162 | .506 | 20-55 | .364 | 36-50 | .720 | 32 | 54 | 86 | 4.1 | 39 | 0 | 22 | 28 | 5 | 19 | 220 | 10.5 |
| 00 | Javon Freeman | 21-21 | 644 | 30.7 | 78-172 | .453 | 16-57 | .281 | 42-61 | .689 | 25 | 56 | 81 | 3.9 | 43 | 0 | 48 | 31 | 7 | 35 | 214 | 10.2 |
| 04 | Bakari Evelyn | 20-12 | 572 | 28.6 | 59-181 | .326 | 34-110 | .309 | 31-41 | .756 | 6 | 41 | 47 | 2.4 | 38 | 0 | 50 | 43 | 3 | 12 | 183 | 9.2 |
| 02 | Deion Lavender | 21-12 | 614 | 29.2 | 61-117 | .521 | 8-29 | .276 | 28-35 | .800 | 6 | 99 | 105 | 5.0 | 21 | 0 | 98 | 45 | 2 | 21 | 158 | 7.5 |
| 14 | Jaume Sorolla | 15-1 | 248 | 16.5 | 29-51 | .569 | 1-1 | 1.000 | 7-14 | .500 | 17 | 31 | 48 | 3.2 | 31 | 1 | 10 | 18 | 16 | 6 | 66 | 4.4 |
| 23 | Mileek McMillan | 18-1 | 165 | 9.2 | 16-43 | .372 | 6-23 | .261 | 23-31 | .742 | 10 | 19 | 29 | 1.6 | 34 | 0 | 3 | 14 | 2 | 3 | 61 | 3.4 |
| 03 | Daniel Sackey | 21-9 | 335 | 16.0 | 24-72 | .333 | 5-22 | .227 | 17-28 | .607 | 3 | 28 | 31 | 1.5 | 20 | 0 | 37 | 30 | 0 | 14 | 70 | 3.3 |
| 33 | John Kiser | 18-5 | 224 | 12.4 | 15-27 | .556 | 2-9 | .222 | 12-15 | .800 | 10 | 28 | 38 | 2.1 | 20 | 0 | 13 | 7 | 1 | 6 | 44 | 2.4 |
| 12 | Langston Stalling | 5-0 | 21 | 4.2 | 0-7 | .000 | 0-3 | .000 | 4-4 | 1.000 | 1 | 3 | 4 | 0.8 | 3 | 0 | 1 | 0 | 1 | 0 | 4 | 0.8 |
| 01 | Micah Bradford | 1-0 | 3 | 3.0 | 0-0 | .000 | 0-0 | .000 | 0-0 | .000 | 0 | 0 | 0 | 0.0 | 0 | 0 | 0 | 1 | 0 | 0 | 0 | 0.0 |
| | Team | | | | | | | | | | 24 | 24 | 48 | | | | | 9 | | | | |
| | Total | 21 | 4225 | | 532-1148 | .463 | 136-410 | .332 | 273-385 | .709 | 194 | 514 | 708 | 33.7 | 341 | 3 | 316 | 278 | 63 | 128 | 1473 | 70.1 |
| | Opponents | 21 | 4227 | | 522-1193 | .438 | 137-421 | .325 | 237-347 | .683 | 208 | 491 | 699 | 33.3 | 360 | 6 | 261 | 272 | 58 | 146 | 1418 | 67.5 |

| TEAM STATISTICS | VALPO | OPP | | Date | Opponent | | Score | Att. |
|------------------------|----------|----------|---|---------------|--------------------------------|-----|--------|------|
| SCORING | 1473 | 1418 | - | 11/06/18 | CONCORDIACHICAGO | W | 121-65 | 2098 |
| Points per game | 70.1 | 67.5 | ! | | vs Western Ky. | L | 71-83 | 3620 |
| Scoring margin | +2.6 | - | ! | 11/16/18 | vs Monmouth | W | 64-53 | 2830 |
| FIELDGOALS-ATT | 532-1148 | 522-1193 | ! | 11/18/18 | vs Wake Forest | L | 63-69 | 639 |
| Field goal pct | .463 | .438 | | 11/21/18 | SIUE | Wot | 75-70 | 1940 |
| 3 POINT FG-ATT | 136-410 | 137-421 | | 11/24/18 | at West Virginia | L | 76-88 | 9188 |
| 3-point FG pct | .332 | .325 | | 11/28/18 | at UNLV | W | 72-64 | 7587 |
| 3-pt FG made per game | 6.5 | 6.5 | | 12/02/18 | UC RIVERSIDE | W | 82-73 | 2112 |
| FREE THROWS-ATT | 273-385 | 237-347 | | 12/04/18 | HIGHPOINT | L | 53-55 | 2479 |
| Free throw pct | .709 | .683 | | 12/08/18 | at George Washington | W | 82-79 | 2107 |
| F-Throws made per game | 13.0 | 11.3 | | 12/17/18 | BALL ST. | L | 61-77 | 3636 |
| REBOUNDS | 708 | 699 | | 12/19/18 | at Texas A&M | L | 49-71 | 6684 |
| Rebounds per game | 33.7 | 33.3 | | 12/29/18 | PURDUE NORTHWEST | W | 97-61 | 1925 |
| Rebounding margin | +0.4 | - | * | 01/02/19 | ILLINOISST. | W | 58-56 | 3818 |
| ASSISTS | 316 | 261 | * | 01/05/19 | at Missouri State | W | 82-66 | 4179 |
| Assists per game | 15.0 | 12.4 | * | 01/08/19 | BRADLEY | W | 61-50 | 2535 |
| TURNOVERS | 278 | 272 | * | | at Southern Illinois | W | 65-61 | 4671 |
| Turnovers per game | 13.2 | 13.0 | * | 01/15/19 | at Loyola Chicago | L | 54-71 | 3412 |
| Turnover margin | -0.3 | - | * | 01/19/19 | UNI | W | 75-66 | 3160 |
| Assist/turnover ratio | 1.1 | 1.0 | * | 01/23/19 | at Indiana St. | L | 53-70 | 3460 |
| STEALS | 128 | 146 | * | 01/26/19 | DRAKE | L | 59-70 | 4160 |
| Steals per game | 6.1 | 7.0 | | | | | | |
| BLOCKS | 63 | 58 | ! | - Myrtle Bead | ch Invitational (Conway, S.C.) | | | |
| Blocks per game | 3.0 | 2.8 | | | alley Conference game | | | |
| ATTENDANCE | 27863 | 48377 | | | | | | |
| Home games-Avg/Game | 10-2786 | 8-5161 | | | | | | |
| Neutral site-Avg/Game | - | 3-2363 | | | | | | |

| Score by Periods | 1st | 2nd | ОТ | Totals |
|------------------|-----|-----|----|--------|
| Valparaiso | 701 | 765 | 7 | 1473 |
| Opponents | 660 | 756 | 2 | 1418 |

2018-19 Valparaiso Men's Basketball Valparaiso Combined Team Statistics (as of Jan 26, 2019) Conference games only

| RECORD: | OVERALL | HOME | AWAY | NEUTRAL |
|----------------|---------|------|------|---------|
| ALL GAMES | 5-3 | 3-1 | 2-2 | 0-0 |
| CONFERENCE | 5-3 | 3-1 | 2-2 | 0-0 |
| NON-CONFERENCE | 0-0 | 0-0 | 0-0 | 0-0 |

| | | | | | Total | | 3-Poir | nt | F-Thro | w | I | Rebou | inds | | | | | | | | | |
|----|-------------------|-------|------|------|---------|------|---------|-------|--------|-------|-----|-------|------|------|-----|----|-----|-----|-----|-----|-----|------|
| ## | Player | gp-gs | min | avg | fg-fga | fg% | 3fg-fga | 3fg% | ft-fta | ft% | off | def | tot | avg | pf | dq | а | to | blk | stl | pts | avg |
| 21 | Derrik Smits | 7-7 | 149 | 21.3 | 31-59 | .525 | 0-1 | .000 | 23-36 | .639 | 14 | 26 | 40 | 5.7 | 18 | 0 | 8 | 12 | 5 | 2 | 85 | 12.1 |
| 35 | Ryan Fazekas | 3-3 | 61 | 20.3 | 11-24 | .458 | 11-20 | .550 | 2-2 | 1.000 | 2 | 5 | 7 | 2.3 | 6 | 0 | 1 | 3 | 0 | 0 | 35 | 11.7 |
| 05 | Markus Golder | 8-8 | 215 | 26.9 | 31-64 | .484 | 7-21 | .333 | 17-24 | .708 | 12 | 26 | 38 | 4.8 | 20 | 0 | 9 | 10 | 1 | 7 | 86 | 10.8 |
| 00 | Javon Freeman | 8-8 | 254 | 31.8 | 24-63 | .381 | 5-20 | .250 | 14-19 | .737 | 6 | 24 | 30 | 3.8 | 14 | 0 | 18 | 11 | 4 | 13 | 67 | 8.4 |
| 02 | Deion Lavender | 8-0 | 204 | 25.5 | 24-45 | .533 | 3-9 | .333 | 4-6 | .667 | 2 | 43 | 45 | 5.6 | 8 | 0 | 28 | 15 | 1 | 5 | 55 | 6.9 |
| 04 | Bakari Evelyn | 8-0 | 196 | 24.5 | 16-56 | .286 | 13-38 | .342 | 8-11 | .727 | 1 | 17 | 18 | 2.3 | 12 | 0 | 10 | 13 | 2 | 4 | 53 | 6.6 |
| 14 | Jaume Sorolla | 8-1 | 153 | 19.1 | 20-28 | .714 | 1-1 | 1.000 | 5-9 | .556 | 6 | 19 | 25 | 3.1 | 16 | 0 | 7 | 12 | 11 | 2 | 46 | 5.8 |
| 03 | Daniel Sackey | 8-8 | 177 | 22.1 | 13-34 | .382 | 4-11 | .364 | 7-12 | .583 | 3 | 10 | 13 | 1.6 | 14 | 0 | 18 | 14 | 0 | 8 | 37 | 4.6 |
| 33 | John Kiser | 8-5 | 132 | 16.5 | 8-17 | .471 | 2-8 | .250 | 6-6 | 1.000 | 4 | 12 | 16 | 2.0 | 13 | 0 | 9 | 3 | 0 | 3 | 24 | 3.0 |
| 23 | Mileek McMillan | 8-0 | 57 | 7.1 | 4-14 | .286 | 2-12 | .167 | 9-9 | 1.000 | 3 | 7 | 10 | 1.3 | 13 | 0 | 0 | 6 | 0 | 1 | 19 | 2.4 |
| 12 | Langston Stalling | 1-0 | 2 | 2.0 | 0-1 | .000 | 0-1 | .000 | 0-0 | .000 | 0 | 0 | 0 | 0.0 | 0 | 0 | 0 | 0 | 0 | 0 | 0 | 0.0 |
| | Team | | | | | | | | | | 11 | 5 | 16 | | | | | 8 | | | | |
| | Total | 8 | 1600 | | 182-405 | .449 | 48-142 | .338 | 95-134 | .709 | 64 | 194 | 258 | 32.2 | 134 | 0 | 108 | 107 | 24 | 45 | 507 | 63.4 |
| | Opponents | 8 | 1600 | | 182-427 | .426 | 54-164 | .329 | 92-128 | .719 | 71 | 182 | 253 | 31.6 | 124 | 1 | 98 | 96 | 29 | 55 | 510 | 63.8 |

| TEAM STATISTICS | | | VALPO | OPP |
|-----------------------|-----|-----|---------|---------|
| SCORING | | | 507 | 510 |
| Points per game | | | 63.4 | 63.8 |
| Scoring margin | | | -0.4 | - |
| FIELDGOALS-ATT | | | 182-405 | 182-427 |
| Field goal pct | | | .449 | .426 |
| 3 POINT FG-ATT | | | 48-142 | 54-164 |
| 3-point FG pct | | | .338 | .329 |
| 3-pt FG made per ga | me | | 6.0 | 6.8 |
| FREE THROWS-ATT | | | 95-134 | 92-128 |
| Free throw pct | | | .709 | .719 |
| F-Throws made per g | ame | | 11.9 | 11.5 |
| REBOUNDS | | | 258 | 253 |
| Rebounds per game | | | 32.2 | 31.6 |
| Rebounding margin | | | +0.6 | - |
| ASSISTS | | | 108 | 98 |
| Assists per game | | | 13.5 | 12.3 |
| TURNOVERS | | | 107 | 96 |
| Turnovers per game | | | 13.4 | 12.0 |
| Turnover margin | | | -1.4 | - |
| Assist/turnover ratio | | | 1.0 | 1.0 |
| STEALS | | | 45 | 55 |
| Steals per game | | | 5.6 | 6.9 |
| BLOCKS | | | 24 | 29 |
| Blocks per game | | | 3.0 | 3.6 |
| ATTENDANCE | | | 13673 | 15722 |
| Home games-Avg/Ga | ime | | 4-3418 | 4-3930 |
| Neutral site-Avg/Gam | е | | - | 0-0 |
| Score by Periods | 1st | 2nd | Totals | |
| Valparaiso | 241 | 266 | 507 | |
| Opponents | 217 | 293 | 510 | |

| _ | Date | Opponent | | Score | Att. |
|---|----------|----------------------|---|-------|------|
| * | 01/02/19 | ILLINOISST. | Ν | 58-56 | 3818 |
| * | 01/05/19 | at Missouri State | Ν | 82-66 | 4179 |
| * | 01/08/19 | BRADLEY | Ν | 61-50 | 2535 |
| * | 1/12/19 | at Southern Illinois | Ν | 65-61 | 4671 |
| * | 01/15/19 | at Loyola Chicago | L | 54-71 | 3412 |
| * | 01/19/19 | UNI | Ν | 75-66 | 3160 |
| * | 01/23/19 | at Indiana St. | L | 53-70 | 3460 |
| * | 01/26/19 | DRAKE | L | 59-70 | 4160 |

! - Myrtle Beach Invitational (Conway, S.C.) * - Missouri Valley Conference game

2018-19 Valparaiso Men's Basketball Valparaiso Team Game-by-Game (as of Jan 28, 2019) All games

TEAM STATISTICS

| | | | | Total | | 3-Point | ers | Free thr | ows | | Rebou | nds | | | | | | | | |
|----------------------|----------|--------|-----|----------|------|---------|------|----------|------|-----|-------|-----|------|-----|-----|-----|-----|-----|------|-------|
| Opponent | Date | Score | | fg-fga | pct | 3fg-fga | pct | ft-fta | pct | off | def | tot | avg | pf | а | t/o | blk | stl | pts | avg |
| CONCORDIA CHICAGO | 11/06/18 | 121-65 | W | 43-66 | .652 | 7-18 | .389 | 28-38 | .737 | 7 | 41 | 48 | 48.0 | 14 | 23 | 10 | 6 | 10 | 121 | 121.0 |
| vs Western Ky. | 11/15/18 | 71-83 | L | 24-61 | .393 | 9-31 | .290 | 14-18 | .778 | 13 | 18 | 31 | 39.5 | 24 | 15 | 12 | 0 | 5 | 71 | 96.0 |
| vs Monmouth | 11/16/18 | 64-53 | W | 25-50 | .500 | 7-22 | .318 | 7-13 | .538 | 8 | 25 | 33 | 37.3 | 15 | 14 | 18 | 1 | 6 | 64 | 85.3 |
| vs Wake Forest | 11/18/18 | 63-69 | L | 23-54 | .426 | 4-19 | .211 | 13-17 | .765 | 9 | 20 | 29 | 35.2 | 19 | 13 | 11 | 0 | 6 | 63 | 79.8 |
| SIUE | 11/21/18 | 75-70 | Wot | 24-53 | .453 | 6-17 | .353 | 21-33 | .636 | 12 | 24 | 36 | 35.4 | 17 | 14 | 13 | 3 | 5 | 75 | 78.8 |
| at West Virginia | 11/24/18 | 76-88 | L | 30-56 | .536 | 9-20 | .450 | 7-10 | .700 | 6 | 22 | 28 | 34.2 | 20 | 19 | 14 | 6 | 3 | 76 | 78.3 |
| at UNLV | 11/28/18 | 72-64 | W | 26-70 | .371 | 5-18 | .278 | 15-18 | .833 | 17 | 24 | 41 | 35.1 | 13 | 16 | 17 | 4 | 13 | 72 | 77.4 |
| UC RIVERSIDE | 12/02/18 | 82-73 | W | 33-55 | .600 | 9-18 | .500 | 7-10 | .700 | 8 | 24 | 32 | 34.8 | 11 | 17 | 10 | 1 | 2 | 82 | 78.0 |
| HIGH POINT | 12/04/18 | 53-55 | L | 18-55 | .327 | 3-22 | .136 | 14-20 | .700 | 12 | 24 | 36 | 34.9 | 9 | 10 | 9 | 7 | 7 | 53 | 75.2 |
| at George Washington | 12/08/18 | 82-79 | W | 30-56 | .536 | 15-27 | .556 | 7-11 | .636 | 7 | 22 | 29 | 34.3 | 12 | 21 | 12 | 2 | 5 | 82 | 75.9 |
| BALL ST. | 12/17/18 | 61-77 | L | 20-50 | .400 | 3-16 | .188 | 18-23 | .783 | 7 | 20 | 27 | 33.6 | 20 | 9 | 17 | 2 | 4 | 61 | 74.5 |
| at Texas A&M | 12/19/18 | 49-71 | L | 18-53 | .340 | 3-22 | .136 | 10-14 | .714 | 9 | 21 | 30 | 33.3 | 20 | 12 | 16 | 1 | 8 | 49 | 72.4 |
| PURDUE NORTHWEST | 12/29/18 | 97-61 | W | 36-64 | .563 | 8-18 | .444 | 17-26 | .654 | 15 | 35 | 50 | 34.6 | 13 | 25 | 12 | 6 | 9 | 97 | 74.3 |
| ILLINOIS ST. | 01/02/19 | 58-56 | W | 20-53 | .377 | 7-21 | .333 | 11-20 | .550 | 10 | 24 | 34 | 34.6 | 14 | 9 | 14 | 1 | 8 | 58 | 73.1 |
| at Missouri State | 01/05/19 | 82-66 | W | 29-57 | .509 | 12-24 | .500 | 12-18 | .667 | 9 | 34 | 43 | 35.1 | 22 | 19 | 13 | 1 | 3 | 82 | 73.7 |
| BRADLEY | 01/08/19 | 61-50 | W | 24-49 | .490 | 8-22 | .364 | 5-9 | .556 | 7 | 31 | 38 | 35.3 | 18 | 18 | 18 | 3 | 8 | 61 | 72.9 |
| at Southern Illinois | 1/12/19 | 65-61 | W | 25-52 | .481 | 4-15 | .267 | 11-15 | .733 | 7 | 21 | 28 | 34.9 | 15 | 13 | 7 | 4 | 7 | 65 | 72.5 |
| at Loyola Chicago | 01/15/19 | 54-71 | L | 17-40 | .425 | 6-18 | .333 | 14-17 | .824 | 3 | 18 | 21 | 34.1 | 14 | 8 | 14 | 4 | 4 | 54 | 71.4 |
| UNI | 01/19/19 | 75-66 | W | 26-51 | .510 | 7-16 | .438 | 16-19 | .842 | 12 | 22 | 34 | 34.1 | 16 | 17 | 14 | 2 | 4 | 75 | 71.6 |
| at Indiana St. | 01/23/19 | 53-70 | L | 19-45 | .422 | 2-10 | .200 | 13-16 | .813 | 7 | 19 | 26 | 33.7 | 14 | 10 | 14 | 3 | 3 | 53 | 70.7 |
| DRAKE | 01/26/19 | 59-70 | L | 22-58 | .379 | 2-16 | .125 | 13-20 | .650 | 9 | 25 | 34 | 33.7 | 21 | 14 | 13 | 6 | 8 | 59 | 70.1 |
| Valparaiso | | 1473 | | 532-1148 | .463 | 136-410 | .332 | 273-385 | .709 | 194 | 514 | 708 | 33.7 | 341 | 316 | 278 | 63 | 128 | 1473 | 70.1 |
| Opponents | | 1418 | | 522-1193 | .438 | 137-421 | .325 | 237-347 | .683 | 208 | 491 | 699 | 33.3 | 360 | 261 | 272 | 58 | 146 | 1418 | 67.5 |

Games played: 21 Points/game: 70.1 FG Pct: 46.3 3FG Pct: 33.2 FT Pct: 70.9 Rebounds/game: 33.7 Assists/game: 15.0 Turnovers/game: 13.2 Assist/turnover ratio: 1.1 Steals/game: 6.1 Blocks/game: 3.0

2018-19 Valparaiso Men's Basketball Valparaiso Points-Rebounds-Assists (as of Jan 28, 2019) All games

| | | | 00 | 01 | 02 | 03 | 04 | 05 | 12 |
|----------------------|----------|----------|-------------|------------|------------|------------|------------|------------|------------|
| Opponent | Date | Score | FREEMAN, JA | BRADFORD,M | LAVENDER,D | SACKEY,DAN | EVELYN,BAK | GOLDER,MAR | STALLING,L |
| CONCORDIA CHICAGO | 11/06/18 | 121-65 \ | v 22-4-4 | DNP | 9-3-5 | 13-4-3 | 12-5-5 | 16-5-1 | 4-3-1 |
| vs Western Ky. | 11/15/18 | 71-83 | ∟ 10-1-2 | DNP | 8-2-7 | 0-0-0 | 11-4-4 | 15-8-1 | DNP |
| vs Monmouth | 11/16/18 | 64-53 | v 12-4-3 | 0-0-0 | 15-8-5 | 0-0-0 | 5-1-3 | 8-2-1 | 0-0-0 |
| vs Wake Forest | 11/18/18 | 63-69 | ∟ 11-2-1 | DNP | 6-5-6 | 2-0-0 | 3-2-4 | 5-3-0 | DNP |
| SIUE | 11/21/18 | 75-70 | v 11-6-4 | DNP | 10-9-2 | 3-1-0 | 16-0-3 | 8-5-3 | DNP |
| at West Virginia | 11/24/18 | 76-88 | ∟ 9-2-1 | DNP | 5-6-10 | 2-0-2 | 10-4-4 | 13-5-0 | DNP |
| at UNLV | 11/28/18 | 72-64 | v 9-2-3 | DNP | 9-4-3 | 4-3-0 | 13-1-5 | 10-3-2 | DNP |
| UC RIVERSIDE | 12/02/18 | 82-73 | v 8-1-3 | DNP | 12-7-7 | 0-4-4 | 10-4-2 | 16-2-1 | DNP |
| HIGH POINT | 12/04/18 | 53-55 | L 9-7-1 | DNP | 8-6-4 | 0-0-0 | 9-2-3 | 5-2-0 | DNP |
| at George Washington | 12/08/18 | 82-79 | v 15-7-3 | DNP | 2-2-10 | 0-0-0 | 27-2-4 | 2-0-0 | DNP |
| BALL ST. | 12/17/18 | 61-77 | L 7-4-1 | DNP | 8-1-2 | 4-1-3 | 4-3-1 | 14-4-0 | DNP |
| at Texas A&M | 12/19/18 | 49-71 | ∟ 9-4-0 | DNP | 4-4-4 | 0-1-1 | 10-1-2 | 4-3-1 | 0-1-0 |
| PURDUE NORTHWEST | 12/29/18 | 97-61 | v 15-7-4 | DNP | 7-3-5 | 5-4-6 | DNP | 18-6-3 | 0-0-0 |
| ILLINOIS ST. | 01/02/19 | 58-56 | v 5-6-2 | DNP | 8-4-3 | 0-1-1 | 8-2-1 | 10-7-0 | DNP |
| at Missouri State | 01/05/19 | 82-66 | v 9-4-2 | DNP | 7-10-5 | 3-2-3 | 13-2-3 | 11-3-2 | 0-0-0 |
| BRADLEY | 01/08/19 | 61-50 | v 17-2-0 | DNP | 8-5-5 | 3-3-6 | 6-4-3 | 9-8-1 | DNP |
| at Southern Illinois | 1/12/19 | 65-61 | v 11-6-3 | DNP | 9-3-4 | 4-1-2 | 3-1-0 | 10-3-3 | DNP |
| at Loyola Chicago | 01/15/19 | 54-71 | ∟ 8-4-2 | DNP | 4-4-2 | 7-2-0 | 0-1-0 | 16-4-0 | DNP |
| UNI | 01/19/19 | 75-66 | v 2-1-4 | DNP | 7-3-4 | 7-0-1 | 14-2-2 | 13-6-1 | DNP |
| at Indiana St. | 01/23/19 | 53-70 | ∟ 6-3-1 | DNP | 10-7-2 | 0-2-1 | 1-0-0 | 14-3-2 | DNP |
| DRAKE | 01/26/19 | 59-70 | L 9-4-4 | DNP | 2-9-3 | 13-2-4 | 8-6-1 | 3-4-0 | DNP |

| | | | | 14 | 21 | 23 | 33 | 35 |
|----------------------|----------|--------|---|-------------|-------------|------------|-------------|------------|
| Opponent | Date | Score | | SOROLLA, JA | SMITS, DERR | MCMILLAN,M | KISER, JOHN | FAZEKAS,RY |
| CONCORDIA CHICAGO | 11/06/18 | 121-65 | W | DNP | 18-7-0 | 3-3-2 | 6-7-2 | 18-7-0 |
| vs Western Ky. | 11/15/18 | 71-83 | L | DNP | 4-2-0 | 7-3-0 | 2-2-0 | 14-4-1 |
| vs Monmouth | 11/16/18 | 64-53 | W | DNP | 7-7-1 | 0-1-0 | 4-3-1 | 13-4-0 |
| vs Wake Forest | 11/18/18 | 63-69 | L | DNP | 23-7-1 | 6-0-0 | 0-2-0 | 7-5-1 |
| SIUE | 11/21/18 | 75-70 | W | DNP | 10-8-1 | 6-0-0 | 1-0-0 | 10-5-1 |
| at West Virginia | 11/24/18 | 76-88 | L | DNP | 20-7-0 | 2-3-0 | 0-0-0 | 15-0-2 |
| at UNLV | 11/28/18 | 72-64 | W | 2-3-0 | 20-12-2 | DNP | DNP | 5-9-1 |
| UC RIVERSIDE | 12/02/18 | 82-73 | W | 2-0-0 | 18-6-0 | DNP | 2-1-0 | 14-2-0 |
| HIGH POINT | 12/04/18 | 53-55 | L | 0-2-0 | 14-12-0 | DNP | DNP | 8-4-2 |
| at George Washington | 12/08/18 | 82-79 | W | 0-0-0 | 11-9-2 | 3-1-1 | DNP | 22-8-1 |
| BALL ST. | 12/17/18 | 61-77 | L | 3-6-1 | 2-1-0 | 0-1-0 | 0-0-0 | 19-5-1 |
| at Texas A&M | 12/19/18 | 49-71 | L | 2-3-0 | 8-6-1 | 6-1-0 | 2-1-0 | 4-1-3 |
| PURDUE NORTHWEST | 12/29/18 | 97-61 | W | 11-9-2 | 10-1-1 | 9-6-0 | 3-6-1 | 19-5-3 |
| ILLINOIS ST. | 01/02/19 | 58-56 | W | 3-2-0 | 10-9-1 | 0-0-0 | 0-0-0 | 14-2-1 |
| at Missouri State | 01/05/19 | 82-66 | W | 9-6-1 | 10-7-1 | 0-2-0 | 2-2-2 | 18-3-0 |
| BRADLEY | 01/08/19 | 61-50 | W | 6-3-2 | 6-1-1 | 3-4-0 | 0-0-0 | 3-2-0 |
| at Southern Illinois | 1/12/19 | 65-61 | W | 7-1-0 | 16-8-1 | 0-2-0 | 5-1-0 | DNP |
| at Loyola Chicago | 01/15/19 | 54-71 | L | 2-3-0 | 8-1-3 | 9-1-0 | 0-1-1 | DNP |
| UNI | 01/19/19 | 75-66 | W | 4-3-1 | 21-11-1 | 0-0-0 | 7-6-3 | DNP |
| at Indiana St. | 01/23/19 | 53-70 | L | 2-3-2 | 14-3-0 | 0-0-0 | 6-4-2 | DNP |
| DRAKE | 01/26/19 | 59-70 | L | 13-4-1 | DNP | 7-1-0 | 4-2-1 | DNP |

2018-19 Valparaiso Men's Basketball Valparaiso Game-by-Game Highs (as of Jan 28, 2019) All games

| Opponent | Date | Score | Points | Rebounds | Assists | Steals | Blocked shots |
|----------------------|----------|--------|-----------------------------------|--|--|---|---|
| CONCORDIA CHICAGO | 11/06/18 | 121-65 | 22-Javon Freeman | 7-John Kiser Derrik Smits Ryan Fazekas | 5-Bakari Evelyn Deion Lavender | 3-Javon Freeman | 2-Mileek McMillan Derrik Smits |
| vs Western Ky. | 11/15/18 | 71-83 | 15-Markus Golder | 8-Markus Golder | 7-Deion Lavender | 2-Javon Freeman | None |
| vs Monmouth | 11/16/18 | 64-53 | 15-Deion Lavender | 8-Deion Lavender | 5-Deion Lavender | 2-Bakari Evelyn Javon Freeman | 1-Derrik Smits |
| vs Wake Forest | 11/18/18 | 63-69 | 23-Derrik Smits | 7-Derrik Smits | 6-Deion Lavender | 2-Deion Lavender | None |
| SIUE | 11/21/18 | 75-70 | 16-Bakari Evelyn | 9-Deion Lavender | 4-Javon Freeman | 2-Javon Freeman Markus Golder | 1-Markus Golder Derrik Smits John Kiser |
| at West Virginia | 11/24/18 | 76-88 | 20-Derrik Smits | 7-Derrik Smits | 10-Deion Lavender | 2-Javon Freeman | 5-Derrik Smits |
| at UNLV | 11/28/18 | 72-64 | 20-Derrik Smits | 12-Derrik Smits | 5-Bakari Evelyn | 4-Deion Lavender Bakari Evelyn | 2-Markus Golder |
| UC RIVERSIDE | 12/02/18 | 82-73 | 18-Derrik Smits | 7-Deion Lavender | 7-Deion Lavender | 1-Javon Freeman Daniel Sackey | 1-Derrik Smits |
| HIGH POINT | 12/04/18 | 53-55 | 14-Derrik Smits | 12-Derrik Smits | 4-Deion Lavender | 3-Javon Freeman | 2-Javon Freeman Derrik Smits Jaume Sorolla |
| at George Washington | 12/08/18 | 82-79 | 27-Bakari Evelyn | 9-Derrik Smits | 10-Deion Lavender | 2-Mileek McMillan Deion Lavender | 2-Derrik Smits |
| BALL ST. | 12/17/18 | 61-77 | 19-Ryan Fazekas | 6-Jaume Sorolla | 3-Daniel Sackey | 2-Javon Freeman | 1-Markus Golder Jaume Sorolla |
| at Texas A&M | 12/19/18 | 49-71 | 10-Bakari Evelyn | 6-Derrik Smits | 4-Deion Lavender | 3-Jaume Sorolla | 1-Derrik Smits |
| PURDUE NORTHWEST | 12/29/18 | 97-61 | 19-Ryan Fazekas | 9-Jaume Sorolla | 6-Daniel Sackey | 3-Markus Golder | 4-Derrik Smits |
| ILLINOIS ST. | 01/02/19 | 58-56 | 14-Ryan Fazekas | 9-Derrik Smits | 3-Deion Lavender | 2-Bakari Evelyn Markus Golder Javon Freeman | 1-Markus Golder |
| at Missouri State | 01/05/19 | 82-66 | 18-Ryan Fazekas | 10-Deion Lavender | 5-Deion Lavender | 2-Javon Freeman | 1-Jaume Sorolla |
| BRADLEY | 01/08/19 | 61-50 | 17-Javon Freeman | 8-Markus Golder | 6-Daniel Sackey | 3-Javon Freeman | 1-Javon Freeman Derrik Smits Bakari Evelyn |
| at Southern Illinois | 1/12/19 | 65-61 | 16-Derrik Smits | 8-Derrik Smits | 4-Deion Lavender | 2-Markus Golder Javon Freeman | 1-Bakari Evelyn Javon Freeman Derrik Smits Jaume Sorolla |
| at Loyola Chicago | 01/15/19 | 54-71 | 16-Markus Golder | 4-Javon Freeman Markus Golder Deion Lavender | 3-Derrik Smits | 2-Deion Lavender | 3-Jaume Sorolla |
| UNI | 01/19/19 | 75-66 | 21-Derrik Smits | 11-Derrik Smits | 4-Javon Freeman Deion Lavender | 2-Markus Golder | 1-Derrik Smits Jaume Sorolla |
| at Indiana St. | 01/23/19 | 53-70 | 14-Markus Golder Derrik Smits | 7-Deion Lavender | 2-Markus Golder Deion Lavender Jaume Sorolla John Kiser | 1-John Kiser Javon Freeman Bakari Evelyn | 2-Javon Freeman |
| DRAKE | 01/26/19 | 59-70 | 13-Jaume Sorolla Daniel Sackey | 9-Deion Lavender | 4-Daniel Sackey Javon Freeman | 4-Daniel Sackey | 5-Jaume Sorolla |

2018-19 Valparaiso Men's Basketball Valparaiso Team Game-by-Game Comparison (as of Jan 28, 2019) All games

| Opponent | 1st | 2nd | Score | Mar | Total FG | FG Pct | 3-Pointers | 3FG Pct | Free Throws | FT Pct | Rebo | unds | Assist | T/Over | Block | Steal | Fouls |
|-------------------|-------|-------|--------|------|-------------|-----------|------------|-----------|-------------|-----------|-------|------|--------|--------|-------|-------|-------|
| CONCORDIA CHICAGO | 63/31 | 58/34 | 121-65 | +56 | 43-66/23-73 | .652/.315 | 7-18/8-30 | .389/.267 | 28-38/11-15 | .737/.733 | 48/33 | +15 | 23/15 | 10/18 | 6/0 | 10/7 | 14/27 |
| Western Ky. | 39/49 | 32/34 | 71-83 | (12) | 24-61/27-53 | .393/.509 | 9-31/9-17 | .290/.529 | 14-18/20-33 | .778/.606 | 31/41 | (10) | 15/13 | 12/14 | 0/4 | 5/8 | 24/19 |
| Monmouth | 29/23 | 35/30 | 64-53 | +11 | 25-50/21-53 | .500/.396 | 7-22/4-18 | .318/.222 | 7-13/7-9 | .538/.778 | 33/30 | +3 | 14/6 | 18/12 | 1/1 | 6/7 | 15/15 |
| Wake Forest | 30/33 | 33/36 | 63-69 | (6) | 23-54/23-52 | .426/.442 | 4-19/7-16 | .211/.438 | 13-17/16-22 | .765/.727 | 29/37 | (8) | 13/13 | 11/15 | 0/0 | 6/3 | 19/16 |
| SIUE | 31/33 | 37/35 | 75-70 | +5 | 24-53/29-63 | .453/.460 | 6-17/4-21 | .353/.190 | 21-33/8-15 | .636/.533 | 36/39 | (3) | 14/10 | 13/15 | 3/1 | 5/7 | 17/27 |
| West Virginia | 36/39 | 40/49 | 76-88 | (12) | 30-56/32-65 | .536/.492 | 9-20/7-17 | .450/.412 | 7-10/17-22 | .700/.773 | 28/35 | (7) | 19/17 | 14/7 | 6/2 | 3/6 | 20/11 |
| UNLV | 31/35 | 41/29 | 72-64 | +8 | 26-70/27-66 | .371/.409 | 5-18/3-17 | .278/.176 | 15-18/7-9 | .833/.778 | 41/45 | (4) | 16/10 | 17/25 | 4/7 | 13/8 | 13/19 |
| UC RIVERSIDE | 44/35 | 38/38 | 82-73 | +9 | 33-55/26-59 | .600/.441 | 9-18/10-23 | .500/.435 | 7-10/11-13 | .700/.846 | 32/24 | +8 | 17/11 | 10/8 | 1/2 | 2/6 | 11/13 |
| HIGH POINT | 24/23 | 29/32 | 53-55 | (2) | 18-55/24-56 | .327/.429 | 3-22/2-13 | .136/.154 | 14-20/5-6 | .700/.833 | 36/37 | (1) | 10/7 | 9/12 | 7/3 | 7/6 | 9/18 |
| George Washington | 42/44 | 40/35 | 82-79 | +3 | 30-56/31-53 | .536/.585 | 15-27/7-18 | .556/.389 | 7-11/10-19 | .636/.526 | 29/26 | +3 | 21/17 | 12/10 | 2/3 | 5/9 | 12/13 |
| BALL ST. | 25/35 | 36/42 | 61-77 | (16) | 20-50/29-57 | .400/.509 | 3-16/4-15 | .188/.267 | 18-23/15-23 | .783/.652 | 27/35 | (8) | 9/18 | 17/10 | 2/0 | 4/10 | 20/22 |
| Texas A&M | 18/34 | 31/37 | 49-71 | (22) | 18-53/26-53 | .340/.491 | 3-22/9-26 | .136/.346 | 10-14/10-18 | .714/.556 | 30/38 | (8) | 12/13 | 16/16 | 1/5 | 8/8 | 20/15 |
| PURDUE NORTHWEST | 48/29 | 49/32 | 97-61 | +36 | 36-64/22-63 | .563/.349 | 8-18/9-26 | .444/.346 | 17-26/8-15 | .654/.533 | 50/26 | +24 | 25/13 | 12/14 | 6/1 | 9/6 | 13/21 |
| ILLINOIS ST. | 26/26 | 32/30 | 58-56 | +2 | 20-53/22-49 | .377/.449 | 7-21/7-19 | .333/.368 | 11-20/5-9 | .550/.556 | 34/35 | (1) | 9/13 | 14/17 | 1/4 | 8/5 | 14/19 |
| Missouri State | 46/24 | 36/42 | 82-66 | +16 | 29-57/23-63 | .509/.365 | 12-24/6-29 | .500/.207 | 12-18/14-22 | .667/.636 | 43/32 | +11 | 19/10 | 13/6 | 1/6 | 3/5 | 22/15 |
| BRADLEY | 31/18 | 30/32 | 61-50 | +11 | 24-49/17-55 | .490/.309 | 8-22/5-18 | .364/.278 | 5-9/11-14 | .556/.786 | 38/29 | +9 | 18/7 | 18/14 | 3/3 | 8/9 | 18/16 |
| Southern Illinois | 32/25 | 33/36 | 65-61 | +4 | 25-52/25-65 | .481/.385 | 4-15/8-22 | .267/.364 | 11-15/3-7 | .733/.429 | 28/45 | (17) | 13/14 | 7/13 | 4/4 | 7/7 | 15/14 |
| Loyola Chicago | 23/33 | 31/38 | 54-71 | (17) | 17-40/24-45 | .425/.533 | 6-18/8-15 | .333/.533 | 14-17/15-19 | .824/.789 | 21/26 | (5) | 8/15 | 14/11 | 4/1 | 4/8 | 14/14 |
| UNI | 36/30 | 39/36 | 75-66 | +9 | 26-51/21-48 | .510/.438 | 7-16/7-24 | .438/.292 | 16-19/17-20 | .842/.850 | 34/20 | +14 | 17/11 | 14/10 | 2/4 | 4/9 | 16/16 |
| Indiana St. | 21/32 | 32/38 | 53-70 | (17) | 19-45/26-51 | .422/.510 | 2-10/6-15 | .200/.400 | 13-16/12-14 | .813/.857 | 26/27 | (1) | 10/13 | 14/8 | 3/0 | 3/9 | 14/14 |
| DRAKE | 26/29 | 33/41 | 59-70 | (11) | 22-58/24-51 | .379/.471 | 2-16/7-22 | .125/.318 | 13-20/15-23 | .650/.652 | 34/39 | (5) | 14/15 | 13/17 | 6/7 | 8/3 | 21/16 |

Note: Game totals are displayed in the format TEAM/OPPONENT for each category

Individual Career History

| | | | | | | Micah Bradford | | | | | | | | | | | | | | |
|---------|-------|----------|---------|------|---------------------------|----------------|--------|------|-----|-----|-----|-----|-----|----|-----|----|-----|-----|-------|-----|
| | | | Total | | 3-Point F-Throws Rebounds | | | | | | | | | | | | | | Scori | ng |
| Season | gp-gs | min/avg | fg-fga | pct | fg-fga | pct | ft-fta | pct | off | def | tot | avg | pf | fo | ast | to | blk | stl | pts | avg |
| 2016-17 | 33-11 | 461/14.0 | 46-149 | .309 | 25-85 | .294 | 14-25 | .560 | 5 | 42 | 47 | 1.4 | 48 | 0 | 26 | 38 | 0 | 12 | 131 | 4.0 |
| 2017-18 | 31-0 | 507/16.4 | 55-161 | .342 | 25-91 | .275 | 24-49 | .490 | 4 | 41 | 45 | 1.5 | 60 | 1 | 68 | 38 | 2 | 21 | 159 | 5.1 |
| 2018-19 | 1-0 | 3/3.0 | 0-0 | .000 | 0-0 | .000 | 0-0 | .000 | 0 | 0 | 0 | 0.0 | 0 | 0 | 0 | 1 | 0 | 0 | 0 | 0.0 |
| TOTAL | 65-11 | 971/14.9 | 101-310 | .326 | 50-176 | .284 | 38-74 | .514 | 9 | 83 | 92 | 1.4 | 108 | 1 | 94 | 77 | 2 | 33 | 290 | 4.5 |
| | | • | | • | | • | | · | | | | • | | | | | | | | |
| | | | | | | Bakari Evelyn | | | | | | | | | | | | | | |

| | | 1 | | | | | | | | | | | | | | | | | | |
|----------|-------|-----------|---------|------|---------|------|---------|-------|-----|------|-------|-----|-----|----|-----|-----|-----|-----|-------|------|
| | | | Total | | 3-Point | | F-Throv | vs | | Rebo | ounds | | | | | | | | Scori | ng |
| Season | gp-gs | min/avg | fg-fga | pct | fg-fga | pct | ft-fta | pct | off | def | tot | avg | pf | fo | ast | to | blk | stl | pts | avg |
| 2015-16* | 18-0 | 88/4.9 | 7-23 | .304 | 2-15 | .133 | 8-8 | 1.000 | 2 | 7 | 9 | 0.5 | 14 | 0 | 4 | 8 | 0 | 0 | 24 | 1.3 |
| 2017-18 | 32-32 | 1006/31.4 | 140-312 | .449 | 57-149 | .383 | 65-85 | .765 | 8 | 90 | 98 | 3.1 | 71 | 0 | 93 | 88 | 3 | 44 | 402 | 12.6 |
| 2018-19 | 20-12 | 572/28.6 | 59-181 | .326 | 34-110 | .309 | 31-41 | .756 | 6 | 41 | 47 | 2.4 | 38 | 0 | 50 | 43 | 3 | 12 | 183 | 9.2 |
| TOTAL | 52-44 | 1578/30.3 | 199-493 | .404 | 91-259 | .351 | 96-126 | .762 | 14 | 131 | 145 | 2.8 | 109 | 0 | 143 | 131 | 6 | 56 | 585 | 11.3 |
| All* | 70-44 | 1666/23.8 | 206-516 | .399 | 93-274 | .339 | 104-134 | .776 | 16 | 138 | 154 | 2.2 | 123 | 0 | 147 | 139 | 6 | 56 | 609 | 8.7 |

* Statistics from prior team/school

| | | | | | | Ryan Fazekas | | | | | | | | | | | | | | |
|----------|-------|-----------|---------|------|---------|--------------|---------|------|-----|------|------|-----|----|----|-----|----|-----|-----|-------|------|
| | | | Total | | 3-Point | | F-Throw | s | | Rebo | unds | | | | | | | | Scori | ing |
| Season | gp-gs | min/avg | fg-fga | pct | fg-fga | pct | ft-fta | pct | off | def | tot | avg | pf | fo | ast | to | blk | stl | pts | avg |
| 2015-16* | 25-12 | 511/20.4 | 46-124 | .371 | 33-95 | .347 | 14-19 | .737 | 21 | 45 | 66 | 2.6 | 35 | 0 | 9 | 8 | 5 | 11 | 139 | 5.6 |
| 2016-17* | 30-7 | 353/11.8 | 31-80 | .388 | 22-59 | .373 | 6-9 | .667 | 0 | 33 | 33 | 1.1 | 28 | 0 | 9 | 5 | 2 | 11 | 90 | 3.0 |
| 2018-19 | 16-16 | 425/26.6 | 67-146 | .459 | 44-100 | .440 | 25-31 | .806 | 20 | 46 | 66 | 4.1 | 36 | 1 | 17 | 13 | 1 | 3 | 203 | 12.7 |
| TOTAL | 16-16 | 425/26.6 | 67-146 | .459 | 44-100 | .440 | 25-31 | .806 | 20 | 46 | 66 | 4.1 | 36 | 1 | 17 | 13 | 1 | 3 | 203 | 12.7 |
| All* | 71-35 | 1289/18.2 | 144-350 | .411 | 99-254 | .390 | 45-59 | .763 | 41 | 124 | 165 | 2.3 | 99 | 1 | 35 | 26 | 8 | 25 | 432 | 6.1 |

* Statistics from prior team/school

| | | | | | | Javon Freeman | | | | | | | | | | | | | | |
|------------------|----------------|----------------------|------------------|--------------|----------------|---------------|----------------|--------------|----------|----------|----------|------------|----------|--------|----------|----------|--------|----------|------------|--------------|
| | | | Total | | 3-Point | | F-Throw | s | | Rebo | unds | | | | | | | | Scor | ing |
| Season | gp-gs | min/avg | fg-fga | pct | fg-fga | pct | ft-fta | pct | off | def | tot | avg | pf | fo | ast | to | blk | stl | pts | avg |
| 2018-19 TOTAL | 21-21 21-21 | 644/30.7 644/30.7 | 78-172 78-172 | .453 .453 | 16-57 16-57 | .281 .281 | 42-61 42-61 | .689 .689 | 25 25 | 56 56 | 81 81 | 3.9 3.9 | 43 43 | 0 0 | 48 48 | 31 31 | 7 7 | 35 35 | 214 214 | 10.2 10.2 |

| | | | | | | | Markus C | larkus Golder | | | | | | | | | | | | |
|---------|-------|-----------|---------|------|---------|------|----------|---------------|-----|------|------|-----|-----|----|-----|----|-----|-----|-------|------|
| | | | Total | | 3-Point | | F-Throw | s | | Rebo | unds | | | | | | | | Scori | ing |
| Season | gp-gs | min/avg | fg-fga | pct | fg-fga | pct | ft-fta | pct | off | def | tot | avg | pf | fo | ast | to | blk | stl | pts | avg |
| 2017-18 | 32-5 | 724/22.6 | 109-221 | .493 | 33-77 | .429 | 54-65 | .831 | 27 | 111 | 138 | 4.3 | 74 | 3 | 41 | 50 | 16 | 26 | 305 | 9.5 |
| 2018-19 | 21-9 | 517/24.6 | 82-162 | .506 | 20-55 | .364 | 36-50 | .720 | 32 | 54 | 86 | 4.1 | 39 | 0 | 22 | 28 | 5 | 19 | 220 | 10.5 |
| TOTAL | 53-14 | 1241/23.4 | 191-383 | .499 | 53-132 | .402 | 90-115 | .783 | 59 | 165 | 224 | 4.2 | 113 | 3 | 63 | 78 | 21 | 45 | 525 | 9.9 |

| | | | | | | | John K | iser | | | | | | | | | | | | |
|---------|-------|----------|--------|------|---------|------|---------|------|-----|------|-------|-----|----|----|-----|----|-----|-----|-------|-----|
| | | | Total | | 3-Point | | F-Throw | s | | Rebo | ounds | | | | | | | | Scori | ng |
| Season | gp-gs | min/avg | fg-fga | pct | fg-fga | pct | ft-fta | pct | off | def | tot | avg | pf | fo | ast | to | blk | stl | pts | avg |
| 2016-17 | 25-1 | 245/9.8 | 18-32 | .563 | 1-9 | .111 | 8-10 | .800 | 17 | 36 | 53 | 2.1 | 27 | 0 | 16 | 6 | 6 | 4 | 45 | 1.8 |
| 2017-18 | 26-3 | 472/18.2 | 19-48 | .396 | 9-26 | .346 | 25-33 | .758 | 27 | 69 | 96 | 3.7 | 45 | 1 | 23 | 12 | 6 | 12 | 72 | 2.8 |
| 2018-19 | 18-5 | 224/12.4 | 15-27 | .556 | 2-9 | .222 | 12-15 | .800 | 10 | 28 | 38 | 2.1 | 20 | 0 | 13 | 7 | 1 | 6 | 44 | 2.4 |
| TOTAL | 69-9 | 941/13.6 | 52-107 | .486 | 12-44 | .273 | 45-58 | .776 | 54 | 133 | 187 | 2.7 | 92 | 1 | 52 | 25 | 13 | 22 | 161 | 2.3 |

| | | | | | | Deion Lavender | | | | | | | | | | | | | | |
|----------|--------|-----------|---------|------|---------|----------------|---------|------|-----|------|-------|-----|-----|----|-----|-----|-----|-----|-------|-----|
| | | | Total | | 3-Point | | F-Throw | s | | Rebo | ounds | | | | | | | | Scori | ng |
| Season | gp-gs | min/avg | fg-fga | pct | fg-fga | pct | ft-fta | pct | off | def | tot | avg | pf | fo | ast | to | blk | stl | pts | avg |
| 2014-15* | 32-13 | 733/22.9 | 74-171 | .433 | 24-76 | .316 | 38-46 | .826 | 9 | 71 | 80 | 2.5 | 33 | 0 | 26 | 36 | 1 | 14 | 210 | 6.6 |
| 2016-17* | 33-14 | 773/23.4 | 73-184 | .397 | 7-40 | .175 | 50-69 | .725 | 8 | 83 | 91 | 2.8 | 52 | 2 | 113 | 65 | 2 | 25 | 203 | 6.2 |
| 2017-18* | 19-0 | 212/11.2 | 22-40 | .550 | 0-2 | .000 | 10-18 | .556 | 4 | 32 | 36 | 1.9 | 10 | 0 | 27 | 14 | 0 | 5 | 54 | 2.8 |
| 2018-19 | 21-12 | 614/29.2 | 61-117 | .521 | 8-29 | .276 | 28-35 | .800 | 6 | 99 | 105 | 5.0 | 21 | 0 | 98 | 45 | 2 | 21 | 158 | 7.5 |
| TOTAL | 21-12 | 614/29.2 | 61-117 | .521 | 8-29 | .276 | 28-35 | .800 | 6 | 99 | 105 | 5.0 | 21 | 0 | 98 | 45 | 2 | 21 | 158 | 7.5 |
| All* | 105-39 | 2332/22.2 | 230-512 | .449 | 39-147 | .265 | 126-168 | .750 | 27 | 285 | 312 | 3.0 | 116 | 2 | 264 | 160 | 5 | 65 | 625 | 6.0 |

Individual Career History

| | | | | Mileek McMillan | | | | | | | | | | | | | | | |
|--------------------|---------------------|-----------------------|------------------|-----------------|--------------|----------------|----------------|--------------|-----------|-----------|-----------|------------|-----------|--------|----------|----------|----------|----------|--------------------|
| | | 1 | Total | 1 | 3-Point | | F-Throw | s | | Rebo | unds | | | | | | | 1 | Scoring |
| Season | gp-gs | min/avg | fg-fga | pct | fg-fga | pct | ft-fta | pct | off | def | tot | avg | pf | fo | ast | to | blk | stl | pts avg |
| 2017-18 | 32-18 | 338/10.6 | 36-87 | .414 | 16-44 | .364 | 14-18 | .778 | 8 | 38 | 46 | 1.4 | 64 | 2 | 11 | 36 | 7 | 5 | 102 3.2 |
| 2018-19 | 18-1 | 165/9.2 | 16-43 | .372 | 6-23 | .261 | 23-31 | .742 | 10 | 19 | 29 | 1.6 | 34 | 0 | 3 | 14 | 2 | 3 | 61 3.4 |
| TOTAL | 50-19 | 503/10.1 | 52-130 | .400 | 22-67 | .328 | 37-49 | .755 | 18 | 57 | 75 | 1.5 | 98 | 2 | 14 | 50 | 9 | 8 | 163 3.3 |
| | | | | | | | Daniel Sa | ackey | | | | | | | | | | | |
| | | 1 | | 1 | | 1 | | - | | | | 1 | | | | | | ı | |
| _ | | | Total | | 3-Point | | F-Throw | - | | Rebo | | | | _ | | | | | Scoring |
| Season | gp-gs | min/avg | fg-fga | pct | fg-fga | pct | ft-fta | pct | off | def | tot | avg | pf | fo | ast | to | blk | stl | pts avg |
| 2018-19 TOTAL | 21-9 21-9 | 335/16.0 335/16.0 | 24-72 24-72 | .333 .333 | 5-22 5-22 | .227 .227 | 17-28 17-28 | .607 .607 | 3 3 | 28 28 | 31 31 | 1.5 1.5 | 20 20 | 0 0 | 37 37 | 30 30 | 0 0 | 14 14 | 70 3.3 70 3.3 |
| TOTAL | 21-9 | 555/10.0J | Z4-7Z | .333 | J-22 | .227 | 17-20 | .007 | 3 | 20 | 51 | 1.5 | 20 | 0 | 51 | 30 | 0 | 14 | 10 5.5 |
| | | | | | | | Derrik S | mits | | | | | | | | | | | |
| | | 1 | | 1 | | 1 | | 1 | | | | 1 | | | | | | I | . . |
| • | | ., | Total | | 3-Point | | F-Throw | - | | Rebo | | | | | | | | | Scoring |
| Season | gp-gs | min/avg | fg-fga | pct | fg-fga | pct | ft-fta | pct | off | def | tot | avg | pf | fo | ast | to | blk | stl | pts avg |
| 2016-17 2017-18 | 33-15 32-18 | 424/12.8 570/17.8 | 48-100 91-160 | .480 .569 | 0-3 0-0 | .000. .000. | 16-38 57-87 | .421 .655 | 24 43 | 47 71 | 71 114 | 2.2 3.6 | 75 76 | 2 1 | 25 23 | 36 62 | 17 21 | 4 6 | 112 3.4 239 7.5 |
| 2017-10 | 20-19 | 457/22.9 | 101-170 | .503 | 0-0 | .000 | 48-75 | .640 | 40 | 85 | 125 | 6.3 | 56 | 1 | 17 | 39 | 25 | 9 | 250 12.5 |
| TOTAL | 85-52 | 1451/17.1 | 240-430 | .558 | 0-4 | .000 | 121-200 | .605 | 107 | 203 | 310 | 3.6 | 207 | 4 | 65 | 137 | 63 | 19 | 601 7.1 |
| | | | | • | | · | | | | | | | | | | | | · | |
| | | | | | | | Jaume S | orolla | | | | | | | | | | | |
| | | | Total | | 3-Point | | F-Throw | s | | Rebo | unds | | | | | | | | Scoring |
| Season | gp-gs | min/avg | fg-fga | pct | fg-fga | pct | ft-fta | pct | off | def | tot | avg | pf | fo | ast | to | blk | stl | pts avg |
| 2016-17 | 32-9 | 611/19.1 | 65-136 | .478 | 0-1 | .000 | 35-50 | .700 | 51 | 89 | 140 | 4.4 | 63 | 1 | 21 | 26 | 30 | 5 | 165 5.2 |
| 2017-18 | 30-14 | 488/16.3 | 55-101 | .545 | 0-1 | .000 | 37-48 | .771 | 44 | 59 | 103 | 3.4 | 74 | 2 | 7 | 25 | 32 | 11 | 147 4.9 |
| 2018-19 | 15-1 | 248/16.5 1347/17.5 | 29-51 | .569 | 1-1 1-3 | 1.000 | 7-14 | .500 | 17 112 | 31 179 | 48 291 | 3.2 | 31 168 | 1 4 | 10 38 | 18 69 | 16 78 | 6 22 | 66 4.4 378 4.9 |
| TOTAL | 77-24 | 1347/17.3 | 149-288 | .517 | 1-3 | .၁၁၁၂ | 79-112 | .705 | 112 | 179 | 291 | 3.8 | 100 | 4 | 30 | 69 | 10 | 22 | 370 4.9 |
| | | | | | | | angston | Stallin | g | | | | | | | | | | |
| | | 1 | Total | | 3-Point | 1 | F-Throw | s | | Rebo | unds | 1 | | | | | | I | Scoring |
| Season | gp-gs | min/avg | fg-fga | pct | fg-fga | pct | ft-fta | pct | off | def | tot | avg | pf | fo | ast | to | blk | stl | pts avg |
| 2018-19 | <u>99990</u> 5-0 | 21/4.2 | 0-7 | .000 | 0-3 | .000 | | 1.000 | 1 | 3 | 4 | 0.8 | 3 | 0 | 1 | 0 | 1 | 0 | 4 0.8 |
| TOTAL | 5-0 | 21/4.2 | 0-7 | .000 | 0-3 | .000 | 4-4 | 1.000 | 1 | 3 | 4 | 0.8 | 3 | Ō | 1 | Õ | 1 | Ő | 4 0.8 |
| | | | | | | | | | | | | | | | | | | | |