2018-19



Men's Basketball Game Notes

Contact: AARON LEAVITT Aaron.Leavitt@valpo.edu

Office: 219.464.6953 Cell: 219.476.6680 www.valpoathletics.com

Valpo Sports Media Relations Athletics-Recreation Center 1009 Union Street Valparaiso IN 46383

2018-19 Schedule and Results

Date	Opponent	Time/Result
Nov. 1	Indianapolis [exhibition]	L 60-57
Nov. 6	Concordia University Chica	go W 121-65
Nov. 15	vs. Western Kentucky!	L 83-71
Nov. 16	vs. Monmouth!	W 64-53
Nov. 18	vs. Wake Forest!	L 69-63
Nov. 21	SIUE	W 75-70 (ot)
Nov. 24	at West Virginia #	L 88-76
Nov. 28	at UNLV \$	W 72-64
Dec. 2	UC Riverside	W 82-73
Dec. 4	High Point	L 55-53
Dec. 8	at George Washington	W 82-79
Dec. 17	Ball State	L 77-61
Dec. 19	at Texas A&M	L 71-49
Dec. 29	Purdue Northwest	W 97-61
Jan. 2	Illinois State *	W 58-56
Jan. 5	at Missouri State *	W 82-66
Jan. 8	Bradley *	W 61-50
Jan. 12	at Southern Illinois *	W 65-61
Jan. 15	at Loyola *	L 71-54
Jan. 19	UNI *	W 75-66
Jan. 23	at Indiana State *	6 p.m.
Jan. 26	Drake *	7 p.m.
Jan. 29	Missouri State *	7 p.m.
Feb. 2	at Evansville *	1 p.m.
Feb. 5	at Illinois State *	7 p.m.
Feb. 10	Loyola *	3 p.m.
Feb. 13	Indiana State *	7 p.m.
Feb. 16	at Drake *	2 p.m.
Feb. 20	Southern Illinois *	7 p.m.
Feb. 23	at UNI *	7 p.m.
Feb. 27	at Bradley *	7 p.m.
Mar. 2	Evansville *	1 p.m.
Mar. 7-10	at State Farm MVC Tourna	ment
	(St. Louis, Mo.)	

All times Central. Home games in bold and played at Athletics-Recreation Center.

- ! Myrtle Beach Invitational (Conway, S.C.)
- # Myrtle Beach Invitational non-bracketed game
 - \$ Mountain West/Missouri Valley Challenge
 - * indicates Missouri Valley Conference game

Valparaiso (12-7, 5-1 MVC) Game #20 - Wednesday, Jan. 23, 2019 - 6 p.m. CT at Indiana State (10-8, 2-4 MVC) Hulman Center (10,200) - Terre Haute, Ind.

Next Up in Valpo Basketball: The Valparaiso University men's basketball team faces its first test against an in-state foe in MVC play this season when it heads to Terre Haute for a Wednesday night matchup against Indiana State. At the one-third point of the MVC slate, Valpo finds itself in a first-place tie with Loyola.

Last Time Out: Valpo represented the Hoosier State well on Saturday as part of Basketball Day Indiana, leading start to finish in a 75-66 victory over UNI at the ARC. Junior Derrik Smits led the way with one of the top efforts of his career, finishing with 21 points and 11 rebounds.

Following Valpo Basketball: Video- ESPN3

Radio – WVUR (95.1 FM, Valparaiso) – Todd Ickow and Aaron Leavitt Links for the video, audio and live stats will be available at ValpoAthletics.com.

Head Coach Matt Lottich: Matt Lottich (51-33) is in his sixth season overall at Valpo and third as head coach in 2018-19. Lottich led Valpo to 15 victories in his second season in charge in 2017-18 and guided the the program through the transition to the MVC, which ended the campaign ranked eighth nationally in conference RPI. In his first year as head coach, Lottich guided Valpo to its fifth Horizon League regular season championship in the last six years as he led the team to 24 wins and an at-large berth into the NIT.

Series Notes: The fourth-most common opponent in Valpo men's basketball history, Indiana State holds a 51-32 advantage in the all-time series. In eight meetings this century, however, the Crusaders own a 6-2 record. Valpo claimed non-conference wins over the Sycamores in the 2015-16 and 2016-17 seasons, but the two squads split two matchups last year in their first season paired together in as MVC conference members - Indiana State won in Terre Haute 73-64 before Valpo responded with a 69-63 win at the ARC.



Valpo Men's Basketball

@ValpoBasketball





Contact: AARON LEAVITT Aaron.Leavitt@valpo.edu

Office: 219.464.6953 Cell: 219.476.6680 www.valpoathletics.com

Valpo Sports Media Relations Athletics-Recreation Center 1009 Union Street Valparaiso IN 46383

@ValpoBasketball...

- ...and @ValleyHoops
- Valpo was selected to finish in seventh place in the MVC preseason poll with 173 points.
- Valpo has finished worse in the final standings than its preseason projection just once in the last eight years.
- Valpo is looking to buck MVC history this year in 110 years of Valley basketball, only 28 teams have gone from last place one year to an upper division finish the following year.
- ...looking back at last year
- Valpo went 15-17 in its first season as a member of the Missouri Valley Conference.
- The Brown and Gold posted a 6-12 record in MVC play in a conference which ended the season ranked eighth in the nation in conference RPI.
- The 2017-18 campaign marked the first time in the last eight years that Valpo has not earned a bid to postseason tournament play.
- Sophomore Bakari Evelyn was named to the MVC's All-Newcomer Team, while sophomore Markus Golder earned a spot on the conference's All-Bench Team.

...in the win over UNI

- Valpo never trailed against the Panthers, taking the lead for good on a basket 1:09 in from Derrik Smits as part of a game-opening 16-5 run.
- UNI cut the lead to one 12 minutes into the game, but Valpo pushed back to take a 36-30 lead into halftime.
- Valpo extended its advantage to 10 points with 7:31 to play before a 7-0 UNI run made it a 60-57 lead with four minutes remaining.
- Valpo would score 10 points on its next four possessions, coming from two baskets from Smits and 3-pointers by Bakari Evelyn and Deion Lavender, to extend the advantage to 70-62 with 1:32 to go. UNI would get no closer than six the rest of the way.
- The win over UNI was just the third for Valpo against the Panthers in 27 meetings all-time. It snapped a seven-game winning streak for UNI in the series Valpo's last victory versus the Panthers came back in February 1989 at the ARC.
- Leading the way was Smits, who had a size advantage on the interior and took full advantage to the tune of 21 points and 11 rebounds just two points and one rebound off of his career highs.
- Valpo hit at a 51% (26-of-51) clip from the floor and was 7-of-16 from behind the 3-point line. The Brown and Gold's offensive efficiency of 121.4 was the best performance against the UNI defense this season.

...in the loss at Loyola

- Valpo never led in the game, but took each shot Loyola threw at it in the early going.
- Loyola's Cooper Kaifes hit a 3-pointer in the final seconds of the period his third triple of the first half to give the Ramblers a 33-23 lead at intermission.
- Loyola started the second half on a 15-1 run to extend its lead to 24 points, and Valpo would get no closer than the final margin the rest of the way, outscoring Loyola 15-4 over the final five and a half minutes.
- Loyola limited Valpo to a season-low 17 baskets from the floor (17-for-40) and a season-low eight assists. Meanwhile, Valpo committed 14 turnovers which the Ramblers converted into 23 points.
- Valpo did enjoy one of its top free throw shooting performances of the year, going 14-of-17 from the charity stripe.
- Markus Golder led Valpo in scoring for just the second time this season, coming up just two points shy of his career best as he went 6-of-8 from the floor for 16 points.

...looking ahead

- Valpo returns home to the ARC for consecutive home games to close out the month of January, hosting Drake (Jan. 26) and Missouri State (Jan. 29).

- ...on the road
- Wednesday is the seventh of 13 true road games for Valpo in the 2018-19 regular season, as it is currently 4-3 in true road games this year and 2-1 in MVC road games.
- Valpo has already surpassed its overall and MVC-only road win totals from last year, as it went just 3-12 in true road games last season and just 1-8 on the road in MVC play.
- Prior to last year, Valpo had finished above .500 in true road games in four of the last five seasons.

@IndStMBB

- Indiana State enters Wednesday's game at 10-8 overall and tied for seventh in the MVC standings at 2-4 in conference play.
- The Sycamores have dropped three of their last four games, most recently a 75-67 home loss to Loyola on Saturday.
- After hitting at nearly a 45% clip from 3-point range in non-conference action, ISU is connecting at just 23.4% from deep so far in MVC play.
- Jordan Barnes paces the Sycamores, averaging 17.4 points and nearly five rebounds per game.

4-0 Starts

- This year's squad became just the third Valpo team this century to win at least four straight games to open conference play.
- Despite winning five regular season titles in its last six seasons in the Horizon League, the 2015-16 season was the only time in that stretch Valpo won even its first two league games, starting 6-0 en route to a 16-2 league record.
- The 2002-03 Valpo squad also started 6-0 on its way to a 12-2 record and a Mid-Continent Conference regular season championship.

Leading at the One-Third Mark

- Six games into the 18-game MVC slate, Valpo finds itself in a first-place tie with Loyola atop the conference standings at 5-1.
- Each of Valpo's last four Horizon League regular season championships saw the Crusaders tied or alone atop the conference standings at this point in the league schedule three times at 5-1 and once at 6-0.
- The last time Valpo was atop its league one-third of the way through the conference schedule and failed to win a title was 2010-11 Valpo was tied for first place at 5-1 at the one-third mark before finishing in fourth place with a 12-6 record.

Never Trailing

- Saturday's win over UNI was the fifth time this season that Valpo has led a game start to finish, and was its second MVC win in that fashion (Missouri State).
- On the flip side, in only one of Valpo's seven losses this year (Loyola) have the Crusaders never led at any point.

Centers of Attention

- The combined play of Valpo centers Derrik Smits and Jaume Sorolla has proven crucial to winning since joining The Valley.
- Since joining the MVC, in Valpo's 11 conference wins, Smits and Sorolla have combined to average 17.7 points and 8.9 rebounds per game.
- Meanwhile, in 13 conference losses, the post duo has averaged just 10 points and 5.2 rebounds per game.
- The top six scoring performances from the duo have all come in MVC wins, including a combined 25 points last time out against UNI (Smits 21, Sorolla 4).
- Smits and Sorolla have combined to pull down nine or more rebounds in seven MVC games to date all of which have been Valpo wins, including last time out against UNI (Smits 11, Sorolla 3).





Contact: AARON LEAVITT Aaron.Leavitt@valpo.edu

Office: 219.464.6953 Cell: 219.476.6680 www.valpoathletics.com Valpo Sports Media Relations Athletics-Recreation Center 1009 Union Street Valparaiso IN 46383

MVC Standings

(as of January 21)

	(as of Jan	uary 21	.)	
	MVC		Overall	
Team	W-L	Pct.	W-L	Pct.
Valparaiso	5-1	.833	<i>12-7</i>	.632
Loyola	5-1	.833	12-7	.632
Illinois State	4-2	.667	11-8	.579
Drake	3-3	.500	14-5	.737
Evansville	3-3	.500	9-10	.474
UNI	3-3	.500	8-11	.421
Indiana State	2-4	.333	10-8	.556
Southern Illinois	2-4	.333	9-10	.474
Missouri State	2-4	.333	8-11	.421
Bradley	1-5	.167	9-10	.474

MVC Schedule

Wednesday, January 23

- *Valparaiso at Indiana State, 6 p.m.
- *Illinois State at Bradley, 6 p.m.
- *UNI at Southern Illinois, 7 p.m.
- *Evansville at Drake, 7 p.m.
- *Loyola at Missouri State, 8 p.m.

Saturday, January 26

- *Bradley at Missouri State, 3 p.m.
- *Drake at Valparaiso, 7 p.m.
- *Evansville at UNI, 7 p.m.

Sunday, January 27

- *Indiana State at Illinois State, 1 p.m.
- *Southern Illinois at Loyola, 3 p.m.

Tuesday, January 29

*Missouri State at Valparaiso, 7 p.m.

Wednesday, January 30

- *Bradley at Evansville, 6 p.m.
- *UNI at Loyola, 6 p.m.
- *Illinois State at Drake, 7 p.m.
- *Indiana State at Southern Illinois, 8 p.m.

Saturday, February 2

- *Southern Illinois at Bradley, 1 p.m.
- *Valparaiso at Evansville, 1 p.m.
- *Drake at Indiana State, 2 p.m.
- *Missouri State at UNI, 7 p.m.
- *Loyola at Illinois State, 9 p.m.

Defending Without Fouling

- Perhaps the biggest change defensively for Valpo this season has been its ability to play defense without committing fouls and sending opponents to the foul line.
- Last year's team ranked 337th nationally (14th from last) in defensive free throw rate, while this year's squad ranks 72nd nationally in the same category.
- In terms of raw numbers, last year's Valpo opponents averaged 23.2 FT/game across all games and 22.8 FT/game in conference play, while this year, opponents are averaging 16.3 FT/game overall and 15.2 FT/game in conference play.

The Balanced Attack

- On the offensive end, Valpo has proven to have multiple threats who can step up through the season's first 19 games.
- Entering Wednesday's game, five different players are averaging 9.7 points per game or better, led by Ryan Fazekas' 12.7 points/game.
- Six different players have led Valpo in scoring in a game this season.
- Valpo last featured five different players averaging in double figures in 2007-08, the program's first season in the Horizon League.

Buzzer Beaters

- Markus Golder's buzzer-beater against Illinois State added to the lore of last-second shots in Valpo history.
- It was Valpo's first game-winner with the clock at zero since Ryan Broekhoff connected on a 3-pointer to give Valpo the 70-69 win in the 2013 Horizon League semifinal at the ARC over Green Bay.
- It was Valpo's first game-winner from beyond halfcourt since Greg Tonagel drilled a heave from the opposite 3-point line for a 71-68 win over Belmont at the ARC on Jan. 11, 1999.
- Of course, the most famous buzzer-beater in program history came courtesy of Bryce Drew in the first round of the 1998 NCAA Tournament versus Ole Miss.
- Golder's shot came in at the top spot on SportsCenter's Top 10 on Wednesday night's countdown. He became the third different Valpo athlete over three different sports to earn a SportsCenter Top 10 spot since Valpo joined The Valley.

Earning Honors

- Junior Ryan Fazekas became the first Valpo player since the program joined the MVC to earn a weekly award from the conference office, as he was named the MVC Newcomer of the Week on Jan. 2.
- Fazekas earned the honor after leading all players in scoring with 19 points including five 3-pointers in Valpo's win over Purdue Northwest.
- Fazekas repeated as MVC Newcomer of the Week Jan. 7 after pouring in 10 3-pointers over Valpo's first two MVC wins over Illinois State and Missouri State.

Shooting - The Highs and the Lows

- The difference in Valpo's 3-point shooting in wins versus losses this year is striking in its 11 victories, Valpo is hitting 40.3% from the 3-point line, while in its six losses, Valpo is shooting just 25% from deep.
- Valpo has hit better than 33% from 3-point range in a loss just once this season and is averaging just 5.3 3-pointers/game in defeats.
- Meanwhile, Valpo has enjoyed a number of strong shooting performances in wins, including a 15-of-27 effort from deep in its win at George Washington and a 12-of-24 performance in the win at Missouri State.
- The 15 triples were the program's highest total against a Division I opponent since going 15-of-26 from deep in a Feb. 5, 2013 win over UIC.

Media Relations Information

Requests to cover home men's basketball games should be made through Aaron Leavitt, Assistant Director of Athletics for Media Relations, by contacting 219.464.6953 or Aaron.Leavitt@valpo.edu . Credentials and media seating are available at the ARC for working media only. Updated statistics and notes from both schools will be available in the media room.

During the week, all player and coach interview requests should be directed to Aaron Leavitt. Media planning to attend practice should call ahead to confirm practice time. Game-day interviews prior to the contest are not permitted. Coach Lottich and requested players will be available following the game in the media room.





Contact: AARON LEAVITT Aaron.Leavitt@valpo.edu Office: 219.464.6953 Cell: 219.476.6680 www.valpoathletics.com

Valpo Sports Media Relations Athletics-Recreation Center 1009 Union Street Valparaiso IN 46383

Redshirts Aplenty

- Valpo boasts five players on this year's team who have redshirted.
- Derrik Smits redshirted due to injury in his first year at Valpo, while Bakari Evelyn and Ryan Fazekas each sat out as a redshirt after transferring from Nebraska and Providence, respectively.
- Deion Lavender and Markus Golder both redshirted before arriving at Valpo as well.
- Only 12 schools nationally have more redshirts on their active roster this year than Valpo's five.
- Valpo also has a pair of Division I transfers in Eron Gordon and Nick Robinson sitting out this season as redshirts as well.

What's Back

- Seven letterwinners return from last year's team, including three starters.
- The returnees are highlighted by MVC All-Newcomer Team honoree Bakari Evelyn and MVC All-Bench Team selection Markus Golder.
- In all, Valpo returns 63.3% of its scoring, 66.6% of its rebounding and 64.1% of its minutes played from last season in 2018-19.

What's New

- Five players have made their Valpo debuts this season.
- Valpo's lone senior is a graduate transfer, as Deion Lavender joined the program for his final season of collegiate eligibility after spending the last two years at UAB.
- Junior Ryan Fazekas is eligible this year after sitting out last season as a transfer from Providence.
- Valpo welcomed a trio of true freshmen to the fold this year: Chicago native Javon Freeman, Winnipeg product Daniel Sackey and Bowman Academy graduate Langston Stalling.

Developing Pros

- Valpo has produced a myriad of professional basketball players over the last 25 years, most notably a pair of NBA players in the last two years.
- Ryan Broekhoff (class of 2013) signed a contract with the Dallas Mavericks in the summer of 2018 after spending five seasons playing internationally in Russia and Turkey
- Broekhoff tallied a season-high 15 points on 6-of-8 shooting from the floor (3-5 3PT) in 22 minutes of action Jan. 5 in a 106-100 loss against Philadelphia.
- Alec Peters (class of 2017) was the 54th pick in the 2017 NBA Draft by the Phoenix Suns.
- Peters appeared in 20 games for the Suns in 2017-18, highlighted by a 36-point performance in the season finale against Dallas a new single-game high by a Valpo alum in the NBA.
- Peters is currently playing for CSKA Moscow in Russia.
- 2018 Valpo graduates Tevonn Walker and Max Joseph are currently playing for Hamburg Towers in Germany and Nassjo Basket in Sweden, respectively.
- Valpo has now produced 50 pro basketball players over the last 25 years.

The International Flavor

- This year's squad continues the international pipeline that Valpo has cultivated over the past two-plus decades.
- The Crusaders boast a pair of international players on this year's roster.
- Represented are Canada (Sackey) and Spain (Sorolla).
- Over the past 22 years, the Crusaders have welcomed 34 international players from 19 different countries.

Deion Lavender

- Lavender pulled down 10 rebounds to go with seven points and five assists in the win at Missouri State.
- Lavender reached 10 assists for the second time this year in the win at George Washington.
- Lavender tallied 12 points and game highs of seven rebounds and seven assists in the win over UC Riverside.
- Lavender became the first Valpo player in over a decade to reach double figures in assists and the first in 21 years to do so without committing a turnover, posting 10 assists, six rebounds and five points at West Virginia.
- Lavender was named Honorable Mention All-Tournament at Myrtle Beach.
- Lavender led all players in the win over Monmouth with 18 points and eight rebounds.
- Lavender is a graduate transfer who joins the Valpo program after spending the last two years at UAB.
- Lavender led UAB and ranked eighth in Conference USA with 3.4 assists/game in 2016-17, while also ranking ninth in the conference that season in assist/turnover ratio.
- Lavender played as a freshman in the MVC for Southern Illinois (2014-15), averaging 6.6 points/game and raising his scoring average to 8.6 points/game within MVC play.

Bakari Evelyn

- Evelyn scored 14 points off the bench, including three 3-pointers, last time out in the win over UNI.
- Evelyn hit a 3-pointer and dished out an assist on back-to-back possessions inside the final three minutes in the win over Bradley, helping extend a five-point lead to 10 points.
- Evelyn knocked down a trio of 3-pointers in a 13-point effort in the win at Missouri State.
- Evelyn connected on a career-best 10 field goals, including a career-high six 3-pointers, in finishing with 27 points in the win at George Washington.
- Evelyn finished with 13 points, a team-high five assists and matched his career best with four steals in the win at UNLV.
- Evelyn notched a team-best 16 points 15 of which came after halftime and sent Valpo to overtime with a jumper with 11 seconds to play in the win over SIUE.
- Evelyn was an MVC All-Newcomer Team selection last year.
- Evelyn was the lone Valpo player to start all 32 games and averaged 12.6 points/game to rank second on the team.
- Evelyn led Valpo with 93 assists and averaged a team-best 14.1 points/game in MVC-only play, connecting at a 42.3% clip from 3-point range against MVC opponents.

Markus Golder

- Golder scored all 13 of his points in the first half last time out in the win over UNI and added six rebounds as well.
- Golder led Valpo at Loyola with 16 points, going 6-of-8 from the field.
- Golder hit a 50-foot buzzer-beater for the win over Illinois State, a play which was number one on SportsCenter's Top 10.
- Golder also had three rebounds, a second-chance basket, a pair of free throws and drew two charges in the final 90 seconds of the win.
- Golder matched his career best with 18 points in the win over PNW, including five dunks.
- Golder matched his season best with 16 points (6-8 FG) vs. UC Riverside.
- Golder paced Valpo with 15 points and eight rebounds versus Western Kentucky.
- Golder scored 16 points in just 18 minutes off the bench in the season-opening win over Concordia.
- Golder was named to the MVC All-Bench Team last season in his first year at Valpo.
- Golder averaged 22.6 minutes/game, mainly off the bench, and finished third on the team with 9.5 points/game.
- Golder paced Valpo with 138 total rebounds on the year, and also led Valpo in both 3-point percentage (42.9%) and free throw percentage (83.1%).





Contact: AARON LEAVITT Aaron.Leavitt@valpo.edu

Office: 219.464.6953 Cell: 219.476.6680 www.valpoathletics.com Valpo Sports Media Relations Athletics-Recreation Center 1009 Union Street Valparaiso IN 46383

Ryan Fazekas

- Fazekas exited the game against Bradley with an ankle injury seven minutes in, and has missed the last three games.
- Fazekas matched his season high with six 3-pointers, leading the team with 18 points in the win at Missouri State.
- Fazekas paced Valpo with 19 points against Ball State, and again in the win over PNW
- Fazekas knocked down a career-high six 3-pointers for a career-best 22 points, 16 of which came in the second half, in the win at George Washington.
- Fazekas was nearly perfect from the floor (5-6 FG; 3-4 3PT) for 15 points at West Virginia.
- Fazekas was named Honorable Mention All-Tournament at Myrtle Beach.
- Fazekas has two years of eligibility remaining after sitting out last season following a transfer from Providence.
- Fazekas appeared in 58 games in his two years with the Friars, making 19 starts.
- Fazekas helped lead Marquette Catholic H.S. to the Indiana 1A state championship in 2014 and a repeat appearance in the state title game in 2015.

Jaume Sorolla

- Sorolla knocked down his first career 3-pointer and finished with six points and three rebounds in the win over Bradley.
- Sorolla scored nine points (4-5 FG) and grabbed six rebounds in the win at Missouri State.
- Sorolla narrowly missed a double-double in the win over PNW, finishing with 11 points and nine rebounds.
- Sorolla led Valpo with six rebounds in 25 minutes off the bench against Ball State.
- Sorolla made his season debut at UNLV, scoring two points and grabbing three rebounds in nine minutes of action.
- Sorolla missed Valpo's first six games of the season (ankle).
- Sorolla saw action in 30 games as a sophomore for Valpo, starting 14 times.
- Sorolla averaged 4.9 points and 3.4 rebounds per game as a sophomore and led Valpo with 32 blocked shots.

Derrik Smits

- Smits finished with his third double-double of the year last time out in the win over UNI, tallying 21 points and 11 rebounds.
- Smits led Valpo with 16 points, 14 of which came in the second half, and eight rebounds in the win at Southern Illinois.
- Smits matched his career high with 12 rebounds and scored a team-best 14 points for his second career double-double against High Point.
- Smits led Valpo with 18 points (8-13 FG) and added six rebounds vs. UCR.
- Smits posted his first career double-double at UNLV, finishing with a team-high 20 points and a career-best 12 rebounds.
- Smits scored 20 points (9-12 FG) and blocked a career-high five shots at West Virginia the first Valpo player to reach both marks in the same game since 1998.
- Smits was named Honorable Mention All-Tournament at Myrtle Beach.
- Smits led all players against Wake Forest with a career-high 23 points 19 of which came in the second half and added seven rebounds as well.
- Smits appeared in all 32 games for the Crusaders as a sophomore, making 18 starts
- including each of the final 16 games of the year.
- Smits averaged 7.5 points and 3.6 rebounds per game in 2017-18, scoring in double figures 10 times as a sophomore.

Micah Bradford

- Bradford has been inactive the last 15 games.
- Bradford averaged 16.4 minutes/game off the bench as a sophomore for Valpo.
- Bradford scored 5.1 points/game last year and finished second on the team with 68 assists, while also posting the team's best assist/turnover ratio (1.79/1).

John Kiser

- Kiser scored a season-best seven points last time out in the win over UNI while also pulling down six rebounds and matching a career best with three assists.
- Kiser earned his first start in over a calendar year in the win at SIU, scoring five points in 13 minutes of action.
- Kiser started the second half and played a total of 14 minutes in the win over Bradley.
- Kiser scored three points and grabbed six rebounds in the win over PNW.
- Kiser finished with six points and a team-high seven rebounds in the season-opening win over Concordia.
- Kiser was awarded a scholarship prior to his sophomore year in 2017-18.
- Kiser averaged 18.2 minutes/game and grabbed 3.7 rebounds/game last season, leading Valpo in rebounds on eight occasions.

Mileek McMillan

- McMillan tallied nine points in 14 minutes off the bench, going a perfect 6-of-6 from the foul line, at Loyola.
- McMillan finished with nine points and six rebounds in the win over PNW.
- McMillan scored six points in 10 minutes off the bench at Texas A&M.
- McMillan hit a 3-pointer and tallied a pair of steals in the win at GW.
- McMillan scored seven points against WKU and six points vs. Wake Forest.
- McMillan appeared in all 32 games as a freshman for Valpo, starting each of the season's final 18 games.
- McMillan averaged 10.6 minutes/game as a rookie and shot 36.4% from 3-point range for the season.

Javon Freeman

- Freeman led Valpo with his season high against a D-I opponent, scoring 17 points on 7-of-10 shooting in the win over Bradley.
- Freeman tallied 15 points and seven rebounds in the win at GW.
- Freeman is the only Valpo freshman in the last 30 years to open his career with five straight games of 10+ points only two others had started with three straight such games
- Freeman posted 11 points, six rebounds and four assists in the win over SIUE.
- Freeman scored in double figures in all three of Valpo's games in Myrtle Beach.
- Freeman was 7-of-8 from the field and 6-of-8 from the foul line for a game-high 22 points to go with four assists and three steals in the season-opening win over Concordia
- Freeman became the first Valpo freshman to lead the team in scoring in a season opener and produced the highest scoring output by a freshman in his debut since Lubos Barton in 1998.
- Freeman finished his senior year fifth in voting for Mr. Basketball in the state of Illinois and was a consensus top-10 player in the Illinois Class of 2018.
- Freeman led Whitney Young to the Illinois class 4A state championship in 2017 as a junior and a second straight championship game appearance in 2018.

Daniel Sackey

- Sackey scored seven points last time out in the win over UNI.
- Sackey matched his season high with six assists in the win over Bradley, four of which came before the first media timeout.
- Sackey finished with five points, four rebounds and six assists in his first career start against PNW.
- Sackey handed out four assists in the win over UC Riverside and added four rebounds.
- Sackey debuted with 13 points, four rebounds and three assists off the bench in the season-opening win over Concordia.
- Sackey played his final season of prep basketball for Thornlea Secondary School, earning First Team All-Star honors from the Ontario Scholastic Basketball Association
- Sackey was selected to the 2018 BioSteel All-Canadian Game, where he won the Slam Dunk Contest leading up to the game.
- Sackey played with the Canadian u17 squad at the 2016 FIBA u17 World Championship in Spain.

2018-19



Men's Basketball Game Notes

Contact: AARON LEAVITT Aaron.Leavitt@valpo.edu

Office: 219.464.6953 Cell: 219.476.6680 www.valpoathletics.com Valpo Sports Media Relations Athletics-Recreation Center 1009 Union Street Valparaiso IN 46383

Langston Stalling

- Stalling grabbed a rebound in two minutes of action at Texas A&M.
- Stalling knocked down all four of his free throw attempts and grabbed three rebounds in his debut vs. Concordia.
- Stalling is a walk-on attending Valparaiso University on a Lilly Scholarship and was class valedictorian at Bowman Academy.
- Stalling averaged 18.6 points, 4.5 rebounds, 2.6 assists and 2.4 steals as a senior for the Eagles.

Fron Cordon

- Gordon is a transfer from Seton Hall who is sitting out the 2018-19 season and will have two seasons of eligiblity remaining.
- Gordon was an Indiana All-Star selection following his senior year at Cathedral H.S. and was a finalist for Indiana's Mr. Basketball award.
- Gordon is the younger brother of Eric Gordon, who is in his 11th season in the NBA.

Nick Robinson

- Robinson is a transfer from Saint Joseph's who is sitting out the 2018-19 season and will have two years of eligibility remaining.
- Robinson started 30 times over his two years at St. Joe's and closed his sophomore year strong, averaging 9.5 points and 5.7 rebounds per game in Atlantic 10 play.
- Robinson was a Second Team All-State selection from both the Associated Press and the IBCA as a senior at Kenwood Academy.

Superlatives

Double-Digit Scoring:

Valpo - 60 (Smits-13; Golder-12; Fazekas-11; Evelyn-10; Freeman-9; Lavender-3; Sackey-1; Sorolla-1)

Opponents - 52

Double-Digit Rebounding:

Valpo - 4 (Smits-3; Lavender-1) Opponents - 4

Double-Digit Assists:

Valpo - 2 (Lavender-2) Opponents - 0

Double Doubles:

Valpo - 4 (Smits-3; Lavender-1 [pts/asts]) Opponents - 4

Dunks:

Valpo - 63 (Golder-19; Smits-16; Freeman-14; Lavender-7; Fazekas-3; McMillan-2; Kiser-1; Sorolla-1) Opponents - 20

		Valpo \	When		
20	18-19	Under Lottich		2018-19	Under Lottich
Playing at home	7-2	32-8	Outrebounding opponents	8-0	43-5
Playing on the road	4-3	14-21	Outrebounded by opponents	4-7	8-26
Playing at a neutral site	1-2	5-4			
, .			Outscoring opponents	12-0	51-0
Playing at night (5 p.m. or later local)	6-4	34-25	Outscored by opponents	0-7	0-33
Playing during the day (noon-4:59 p.m.)	6-2	17-7	Better FG% than opponents	8-1	42-6
Playing during the morning (before noon)	0-1	0-1	Worse FG% than opponents	4-6	9-26
, 8 8			worse I G/0 than opponents	4-0	7-20
Leading at halftime	8-1	39-6	Better FT% than opponents	7-5	36-16
Tied at halftime	1-0	3-1	Worse FT% than opponents	5-2	15-17
Trailing at halftime	3-6	9-26			
Playing overtime	1-0	1-1	Fewer turnovers than opponents	6-3	24-13
, ,			More turnovers than opponents	6-3	26-19
Playing in November	4-3	19-4	Scaring 80 or more points	5-0	22-1
Playing in December	3-3	8-11	Scoring 80 or more points Scoring 70-79 points	3-2	19-9
Playing in January	5-1	15-8	Scoring 60-69 points	3-2	9-10
Playing in February	0-0	9-7	Scoring less than 60 points	1-3	1-13
Playing in March	0-0	0-3			
			Opponents score 80 or more points	0-2	2-14
Playing on Sunday	1-1	8-4	Opponents score 70-79 points	3-3	11-11
Playing on Monday	0-1	5-1	Opponents score 60-69 points	6-1 3-1	24-6 14-2
Playing on Tuesday	2-2	6-4	Opponents score less than 60 points	3-1	14-2
Playing on Wednesday	3-1	8-8	Game decided by 5 points or less	4-1	8-8
Playing on Thursday	0-1	3-7	Game decided by 6-10 points	3-1	15-8
Playing on Friday	1-0	7-2	Game decided by 11-15 points	2-2	9-6
Playing on Saturday	5-1	14-7	Game decided by more than 15 points	3-3	19-11
, ,					





Contact: AARON LEAVITT Aaron.Leavitt@valpo.edu **Office:** 219.464.6953 **Cell:** 219.476.6680 www.valpoathletics.com

Valpo Sports Media Relations Athletics-Recreation Center 1009 Union Street Valparaiso IN 46383

2018-19 Valparaiso Men's Basketball Roster

Name	Pos.	Ht.	Wt.	Yr.	Hometown/High School [Prev. School]
Javon Freeman	G	6-3	175	Fr.	Chicago, Ill./Whitney Young
Micah Bradford	G	6-2	155	Jr.	Bourbonnais, Ill./Bradley-Bourbonnais
Deion Lavender	G	6-3	205	R-Sr.	Alton, Ill./Marquette Catholic [UAB/Southern Illinois]
Daniel Sackey	G	5-9	175	Fr.	Winnipeg, Manitoba, Canada/Thornlea
Bakari Evelyn	G	6-2	180	R-Jr.	Detroit, Mich./Hillcrest [Ariz.] Academy/Southfield Christian [Nebraska]
Markus Golder	G/F	6-6	195	R-Jr.	Portland, Ore./Clackamas [North Idaho]
Langston Stalling	G	6-3	210	Fr.	Gary, Ind./Bowman Academy
Jaume Sorolla	C	7-0	240	Jr.	Tortosa, Spain/Sunrise Christian [Kan.] Academy
Derrik Smits	C	7-1	240	R-Jr.	Zionsville, Ind./Zionsville
Mileek McMillan	F	6-8	220	So.	Merrillville, Ind./Merrillville
John Kiser	G/F	6-5	205	Jr.	Noblesville, Ind./Noblesville
Ryan Fazekas	G/F	6-7	200	R-Jr.	Chesterton, Ind./Marquette Catholic [Providence]
Eron Gordon	G	6-3	200	Jr.*	Indianapolis, Ind./Cathedral [Seton Hall]
Nick Robinson	G	6-5	200	Jr.*	Chicago, Ill./Kenwood [Saint Joseph's]
	Javon Freeman Micah Bradford Deion Lavender Daniel Sackey Bakari Evelyn Markus Golder Langston Stalling Jaume Sorolla Derrik Smits Mileek McMillan John Kiser Ryan Fazekas Eron Gordon	Javon Freeman Micah Bradford G Deion Lavender G Bakari Evelyn G Markus Golder Langston Stalling Jaume Sorolla C Derrik Smits Mileek McMillan John Kiser Ryan Fazekas G/F Eron Gordon G	Javon Freeman Micah Bradford G G-2 Deion Lavender G Daniel Sackey G Bakari Evelyn G Markus Golder Langston Stalling G Jaume Sorolla Derrik Smits C Mileek McMillan F G-8 John Kiser G/F G-7 Eron Gordon G G G-2 G-3 G-3 G-6-2 G-6-2 G-6-3 G-6-3 G-7 G-6-6 G-7 G-6-7 G-7 G-7 G-7 G-7 G-7 G-7 G-7 G-7 G-7 G	Javon Freeman G 6-3 175 Micah Bradford G 6-2 155 Deion Lavender G 6-3 205 Daniel Sackey G 5-9 175 Bakari Evelyn G 6-2 180 Markus Golder G/F 6-6 195 Langston Stalling G 6-3 210 Jaume Sorolla C 7-0 240 Derrik Smits C 7-1 240 Mileek McMillan F 6-8 220 John Kiser G/F 6-5 205 Ryan Fazekas G/F 6-7 200 Eron Gordon G 6-3 200	Javon Freeman G 6-3 175 Fr. Micah Bradford G 6-2 155 Jr. Deion Lavender G 6-3 205 R-Sr. Daniel Sackey G 5-9 175 Fr. Bakari Evelyn G 6-2 180 R-Jr. Markus Golder G/F 6-6 195 R-Jr. Langston Stalling G 6-3 210 Fr. Jaume Sorolla C 7-0 240 Jr. Derrik Smits C 7-1 240 R-Jr. Mileek McMillan F 6-8 220 So. John Kiser G/F 6-5 205 Jr. Ryan Fazekas G/F 6-7 200 R-Jr. Eron Gordon G 6-3 200 Jr.*

^{* -} indicates player must sit out the 2017-18 season due to NCAA transfer regulations

Coaching Staff

Head Coach: **Matt Lottich** (Stanford, 2004) – 3rd season Associate Head Coach: **Luke Gore** – 17th season Assistant Coaches: **Todd Townsend** – 1st season; **Rob Holloway** – 1st season

Special Assistant to the Head Coach/Director of Basketball Operations: **Matt Bowen** – 1st season Strength and Conditioning Coach: **Derek Bol** – 7th season

Pronunciation Guide

Bakari Evelyn - buh-KAR-ee EE-vuh-lynn Ryan Fazekas - fuh-ZEEK-iss John Kiser - KY-zer Matt Lottich - lot-ICK Mileek McMillan - muh-LEEK

Jaume Sorolla - HAO-may [or goes by Jay] suh-ROY-uh

Among the Missouri Valley Conference Leaders

Individual Leaders (among top 5)

Ryan Fazekas 3-Pointers/Game 1st 2.8 Javon Freeman Steals 2nd 1.7 4.9 Deion Lavender Assists 3rd Deion Lavender Assist/TO Ratio 3rd 2.21 Derrik Smits Field Goal Pct. 2nd .608 Derrik Smits **Blocked Shots** 5th 1.3

Team Leaders (among top 3)			
Assists	2nd	15.4	
Scoring Margin	3rd	+4.4	
Field Goal Pct.	3rd	.470	
Rebounding Margin	t-3rd	+0.8	
Assist/TO Ratio	3rd	1.16	
Offensive Rebound Pct.	3rd	.288	

Valpo Versus Indiana State

All-time series: Indiana State leads 51-32 At Valpo: Indiana State leads 23-18 At Indiana State: Indiana State leads 28-14 Current streak: Valpo W1 Current streak at Valpo: Valpo W4 Current streak at Indiana State: Indiana State W1 Last 10: Valpo leads 6-4

Last 10 Meetings					
Date	Site	W/L	Score		
Jan. 31, 2018	Valparaiso, Ind.	W	69-63		
Dec. 28, 2017	Terre Haute, Ind.	L	73-64		
Dec. 17, 2016	Valparaiso, Ind.	W	89-71		
Dec. 9, 2015	Terre Haute, Ind.	W	69-63		
Dec. 9, 2004	Terre Haute, Ind.	L(ot)	70-68		
Dec. 8, 2003	Valparaiso, Ind.	W	59-53		
Nov. 26, 2002	Valparaiso, Ind.	W	81-56		
Nov. 21, 2001	Terre Haute, Ind.	W	71-54		
Mar. 5, 1977	Valparaiso, Ind.	L	77-70		
Jan. 19, 1976	Terre Haute, Ind.	L	75-70		





Contact: AARON LEAVITT Aaron.Leavitt@valpo.edu

Office: 219.464.6953 Cell: 219.476.6680 www.valpoathletics.com

Valpo Sports Media Relations Athletics-Recreation Center 1009 Union Street Valparaiso IN 46383



Matt Lottich

Head Coach 3rd Season * Stanford, 2004 51-33 Overall and at Valpo

Matt Lottich is in his sixth season overall at Valparaiso University and third season as head coach of the men's basketball program for the 2018-2019 season.

Lottich led Valpo to 15 victories in his second season in charge in 2017-2018 and guided the Crusaders through the move to the Missouri Valley Conference, which ended the campaign ranked eighth nationally in conference RPI.

In his first season at the helm of the Crusader men's basketball program, Lottich guided Valpo to its fifth Horizon League regular season championship in the last six years as he led the Crusaders to 24 wins and an at-large berth into the NIT. Lottich's inaugural season as head coach was highlighted by a home win over a nationally-ranked Rhode Island squad, as well as neutral-site wins over Alabama and BYU to capture the MGM Grand Main Event.

Lottich coached the Horizon League Player of the Year and an NABC Third Team All-American in Alec Peters, guiding the senior as he closed out one of the top careers in program history. Peters enjoyed his finest season as a senior, ranking among the top-20 in the nation in both scoring and rebounding and breaking five of Valpo's career records.

Lottich was hired as the 22nd head coach in the history of the Valpo men's basketball program in April of 2016. Lottich, who had served the previous three seasons as an assistant coach on the Crusaders' staff, became just the program's fifth head coach in the last 36 years.

Lottich arrived at Valparaiso University in summer 2013 and helped guide the Crusaders to 78 victories over his three seasons as an assistant. Valpo won two Horizon League regular season championships and one league tournament title over those three years.

The Crusaders recorded the top two victory totals in program history over Lottich's final two years as an assistant. Valpo broke the previous school record for wins in a season during the 2014-2015 campaign, winning 28 games and earning a berth in the NCAA Tournament. Then, the 2015-2016 season saw Valpo win a program-record 30 games and advance to the NIT championship game at Madison Square Garden.

Lottich brings nearly a decade of professional playing experience to the head coaching position at Valparaiso University. Lottich spent eight years playing professionally in Japan for the Oita Heat Devils and the Osaka Evessa, earning All-Star recognition four times. He also played one season in Germany in the Bundesliga for the Dusseldorf Giants, played one season in New Zealand in the NBL for the Harbor Heat and was a member of the New Jersey Nets' summer league team in 2004.

Lottich played collegiately at Stanford University from 2000 through 2004. As a senior in 2003-2004, he helped lead the Cardinal to the Pac-10 title while earning NABC All-Star plaudits, awarded to the top-15 seniors in college basketball. He was also a member of the Wooden Award midseason watch list and was an Honorable Mention All Pac-10 selection as a senior. Lottich was also a member of the program's conference championship squad as a freshman in 2000-2001 and still ranks among Stanford's single-season and career leaders in 3-pointers made.

Off the court, Lottich came to Valpo from the National Collegiate Scouting Association, where he started in January 2013. Lottich ascended to the position of head scout during his time with the NCSA, which helps high school athletes navigate the world of college recruiting. Lottich also co-founded the TEAM Life Skills basketball camp in 2004 and spent nine years managing and developing the camp.

Lottich played his prep basketball at New Trier [Ill.] H.S., where he was named the Chicago Tribune Athlete of the Year in 2000 and holds the distinction of being the program's all-time leading scorer. Lottich graduated from Stanford University in 2004 and currently resides in Valparaiso with his wife, Kylan, and their four children: Grace, Matthan, Christian and Landon.





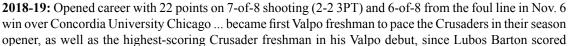
Contact: AARON LEAVITT Aaron.Leavitt@valpo.edu

Office: 219.464.6953 Cell: 219.476.6680 www.valpoathletics.com

Valpo Sports Media Relations Athletics-Recreation Center 1009 Union Street Valparaiso IN 46383

#0 Javon Freeman

Guard * 6'3" * 175 lbs. * Freshman Chicago, III. Whitney Young H.S.





27 in a win over South Carolina in November of 1998 ... added four rebounds, four assists and a team-best three steals as well ... tallied 10 points against Western Kentucky on Nov. 15 ... finished with 12 points, four rebounds and three assists in win over Monmouth Nov. 16 ... closed out Myrtle Beach Invitational with 11 points versus Wake Forest Nov. 18 ... tallied 11 points, six rebounds and four assists in overtime win over SIUE Nov. 21 ... first Valpo freshman in at least 30 years to open career with five straight double-figure scoring efforts - only two others (Bryce Drew, Erik Buggs) had opened with even three straight ... had his streak of double-digit scoring totals come to an end Nov. 24 at West Virginia, finishing with nine points ... tallied nine points, three assists and three steals in Nov. 28 win at UNLV ... went 4-of-6 from the floor for eight points and added three assists in Dec. 2 win over UC Riverside ... set a season high with seven rebounds to go with nine points Dec. 4 against High Point ... poured in 15 points and matched season best with seven rebounds, also adding three assists without a turnover in Dec. 8 win at George Washington ... tallied seven points, four rebounds and two steals Dec. 17 against Ball State ... registered nine points and four rebounds Dec. 19 at Texas A&M ... scored 15 points on 6-of-10 shooting and matched season highs with seven rebounds and four assists in Dec. 29 win over Purdue Northwest ... finished with five points and six rebounds Jan. 2 in win over Illinois State ... notched nine points and four rebounds in Jan. 5 win at Missouri State ... led all players with 17 points on 7-of-10 shooting in win against Bradley Jan. 8 ... also tallied three steals against the Braves to tie a season best ... registered 11 points, six rebounds, three assists and a pair of steals in Jan. 12 win at Southern Illinois ... tallied eight points and four rebounds Jan. 15 at Loyola ... matched season high with four assists while not committing a turnover in Jan. 19 win over UNI.

Prep: Standout for Whitney Young H.S. in his final two years of high school ... finished senior year fifth in voting for Mr. Basketball in the state of Illinois ... a consensus top-10 player in the Illinois Class of 2018 ... led Whitney Young to the Illinois class 4A state championship in 2017 as a junior and a second straight championship game appearance in 2018 ... averaged nearly 20 points and six rebounds per game as a senior, earning First Team All-State honors from the Chicago Sun-Times, the Chicago Tribune and the IHSA ... a Third Team All-State selection as a junior by the IHSA, averaging 13.6 points and better than five rebounds per game ... played previously at Seton H.S. ... played his AAU basketball for Meanstreets.

Personal: Son of Deanna Liberty ... major is sports management.

2018-19 SEASON HIGHS

Points 22, Concordia Chicago (11/6/18) Rebounds 7, three times (M.R. 12/29/18) **Assists** 4, four times (M.R. 1/19/19) **Steals** 3, four times (M.R. 1/8/19) **Blocks** 2, High Point (12/4/18) **FG Made** 7, twice (M.R. 1/8/19) **3PT Made** 2, three times (M.R. 12/8/18) FT Made 6, Concordia Chicago (11/6/18)



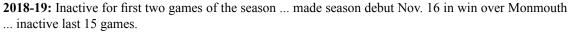


Contact: AARON LEAVITT Aaron.Leavitt@valpo.edu **Office:** 219.464.6953 **Cell:** 219.476.6680 www.valpoathletics.com

Valpo Sports Media Relations Athletics-Recreation Center 1009 Union Street Valparaiso IN 46383

#1 Micah Bradford

Guard * 6'2" * 155 lbs. * Junior Bourbonnais, III. Bradley-Bourbonnais H.S.





2017-18: Saw action in 31 games off the bench for the Crusaders, averaging 16.4 minutes/game ... scored 5.1 points/game and finished second on the team with 68 assists ... posted team's best assist/turnover ratio (1.79/1) ... led Crusaders in assists on five occasions ... opened season with career-best 20-point effort in just 16 minutes off the bench in Nov. 10 win over North Park ... went 8-of-12 from the field in the win over the Vikings ... scored eight points apiece in three straight wins Nov. 15-21 at SIUE and against SE Louisiana and Samford ... posted nine points and four rebounds at Northwestern Dec. 14 ... scored eight points in just 12 minutes of action Dec. 18 in victory at Santa Clara ... set new career bests with five rebounds and six assists, committing just one turnover, while also scoring eight points in Jan. 6 win over Southern Illinois ... broke career best the next time out, dishing out seven assists in Jan. 10 win over Drake ... set a new career high for the third straight game Jan. 13 at UNI, tallying nine assists against just one turnover while also scoring eight points ... posted nine points in win over Indiana State Jan. 31 ... hit all four of his free throw attempts in six-point, four-assist effort in Feb. 17 win over Bradley ... totaled eight points and five assists in MVC Tournament game against Missouri State Mar. 1.

2016-17: Appeared in all 33 games for the Crusaders as a freshman, starting on 11 occasions ... averaged 4.0 points in 14 minutes per game ... scored in double figures three times ... started 11 consecutive Horizon League contests for Valpo Jan. 12-Feb. 17, a stretch during which the Crusaders went 9-2 ... opened career with seven points in 14 minutes of run Nov. 11 versus Southern Utah ... tallied 12 points in Nov. 14 win over Coppin State, including a 4-for-4 effort from the foul line ... also grabbed a season-high five rebounds in the win over the Eagles, a mark he would match Feb. 2 at Milwaukee ... scored eight points apiece in wins over Indiana State (Dec. 17) and Chicago State (Dec. 28) ... made first career start at Youngstown State Jan. 12 ... poured in 11 points in Jan. 16 victory over Green Bay ... knocked down a trio of 3-pointers in win against Northern Kentucky Jan. 29 ... scored season-high 14 points in Feb. 2 victory at Milwaukee, going 5-of-8 from the field - including 3-for-4 from 3-point range - in a season-high 32 minutes of action ... handed out season-best four assists and tallied a pair of steals in Feb. 19 win at Detroit Mercy, as well as recording his first career dunk ... came up with highlight reel play against the Titans as well, hitting a 65-footer that didn't count at halftime buzzer as it ricocheted off of the shot clock before falling through the basket.

Prep: A four-year letterwinner for the Boilermakers ... All-Area choice as a senior, averaged 19.2 points, 5.2 rebounds, 3.9 assists and 3 steals per game ... two-time All-Conference selection ... averaged 21 points per game as a junior ... ranked among the top-20 prospects in the Illinois Class of 2016 ... finished career as Bradley-Bourbonnais' all-time leading scorer.

Personal: Son of Barry and Aisha Bradford ... major is communication.

	CAREER HIGHS
Points	20, North Park (11/10/17)
Rebounds	5, three times (M.R. 1/6/18)
Assists	9, at UNI (1/13/18)
Steals	2, nine times (M.R. 2/24/18)
Blocks	1, twice (M.R. 1/17/18)
FG Made	8, North Park (11/10/17)
3PT Made	3, twice (M.R. 2/2/17)
FT Made	4, twice (M.R. 2/17/18)

2018-19 SEASON HIGHS

Points Rebounds Assists Steals Blocks FG Made 3PT Made FT Made





Contact: AARON LEAVITT Aaron.Leavitt@valpo.edu

Office: 219.464.6953 Cell: 219.476.6680 www.valpoathletics.com Valpo Sports Media Relations Athletics-Recreation Center 1009 Union Street Valparaiso IN 46383

#2 Deion Lavender

Guard * 6'3" * 205 lbs. * R-Senior Alton, III. * Marquette Catholic [UAB/Southern Illinois]

Graduate transfer in his final year of eligibility in 2018-19.



2018-19: Opened Valpo career with nine points, three rebounds, two steals and a team-best five assists (against just one turnover) in Nov. 8 win over Concordia University Chicago ... registered eight points and game-high seven assists Nov. 15 versus Western Kentucky ... led all players with 15 points, eight rebounds and five assists in win over Monmouth Nov. 16 ... tallied six points, five rebounds and six assists Nov. 18 against Wake Forest ... named to Myrtle Beach Invitational Honorable Mention All-Tournament Team ... first Valpo player in at least three decades to record five or more assists in each of the season's first four games ... just missed a double-double in Nov. 21 win over SIUE, tallying 10 points and a game-high nine rebounds ... handed out 10 assists without committing a turnover while also adding five points and six rebounds Nov. 24 at West Virginia ... first Valpo player to reach double figures in assists since February of 2007, and first to tally at least 10 assists without a turnover since January of 1997 ... posted nine points, four rebounds, three assists and a team-high four steals in win at UNLV Nov. 28 ... finished with 12 points (6-8 FG), seven rebounds and seven assists Dec. 2 in win over UC Riverside ... finished with eight points, six rebounds and four assists versus High Point Dec. 4 ... reached double figures in assists again Dec. 8 in win over George Washington, handing out 10 assists ... scored eight points against Ball State Dec. 17 ... finished with four points, four rebounds and four assists Dec. 19 at Texas A&M ... came off bench with seven points and five assists without committing a turnover Dec. 29 in win over Purdue Northwest ... scored eight points on 4-of-6 shooting and added four rebounds and three assists in Jan. 2 win over Illinois State ... set a new season high with 10 rebounds and added seven points and five assists without a turnover Jan. 5 in victory at Missouri State ... posted eight points, five rebounds and five assists in Jan. 8 win over Bradley ... finished with nine points and four assists in win at Southern Illinois Jan. 12, including game-securing layup with under 13 seconds to play ... totaled four points and four rebounds Jan. 15 at Loyola ... scored seven points, including key 3-pointer with 90 seconds to play, and recorded three rebounds and four assists in Jan. 19 win over UNI.

UAB: Played two seasons (2016-18) for the Blazers, appearing in 52 games ... started 14 games as a redshirt sophomore in 2016-17 ... led UAB and ranked eighth in Conference USA with 3.4 assists/game in 2016-17 ... also ranked ninth in the conference that season in assist/turnover ratio ... averaged 6.2 points and 2.8 rebounds per game in 2016-17, while also finishing second on the team with 25 steals.

Southern Illinois: Played one season (2014-15) for the Salukis ... appeared in 32 games as a freshman ... started on 13 occasions ... averaged 6.6 points/game and raised his scoring average to 8.6 points/game within MVC play, good for third on the team ... scored in double figures in seven of SIU's final 10 games, averaging 11.2 points/game over that 10-game stretch.

Prep: Played for Marquette Catholic H.S. in Alton, Ill. ... averaged 25.5 points/game as a high school senior ... led his team to a 22-7 overall record and regional championship as a senior.

Personal: Son of DeLeon Lavender.

2018-1	19 SEASON HIGHS
Points	15, vs. Monmouth (11/16/18)
Rebounds	10, at Missouri St. (1/5/19)
Assists	10, twice (M.R. 12/8/18)
Steals	4, at UNLV (11/28/18)
Blocks	1, at UNLV (11/28/18)
FG Made	7, vs. Monmouth (11/16/18)
3PT Made	2, SIUE (11/21/18)
FT Made	5, twice (M.R. 12/29/18)

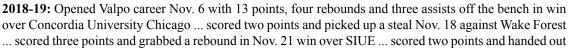




Contact: AARON LEAVITT Aaron.Leavitt@valpo.edu Office: 219.464.6953 Cell: 219.476.6680 www.valpoathletics.com Valpo Sports Media Relations Athletics-Recreation Center 1009 Union Street Valparaiso IN 46383

#3 Daniel Sackey

Guard * 5'9" * 175 lbs. * Freshman Winnipeg, Manitoba, Canada Thornlea Secondard School





two assists at West Virginia Nov. 24 ... went a perfect 4-of-4 from the foul line and also grabbed three rebounds Nov. 28 in win at UNLV ... pulled down four rebounds and handed out four assists in win over UC Riverside Dec. 2 ... scored four points and recorded team-best three assists Dec. 17 versus Ball State ... made first career start in Dec. 29 win over Purdue Northwest, scoring five points, grabbing four rebounds and handing out season-best six assists ... knocked down a 3-pointer and handed out three assists in Jan. 5 win at Missouri State ... tied season high with six assists - four of which came prior to the first media timeout - and chipped in three points and three rebounds in win over Bradley Jan. 8 ... finished with four points and a pair of assists in Jan. 12 win at Southern Illinois ... scored seven points and grabbed a pair of rebounds Jan. 15 at Loyola ... scored seven points on 3-of-5 shooting in win over UNI Jan. 19.

Prep: Played final season of prep basketball for Thornlea Secondary School in Thornhill, Ontario ... earned First Team All-Star honors from the Ontario Scholastic Basketball Association ... ranked #16 in his class in Canada by North Pole Hoops ... selected to the 2018 BioSteel All-Canadian Game ... won the Slam Dunk Contest in the festivities leading up to the game, and then finished with 17 points on 7-of-9 shooting to go with five rebounds and four assists as a starter in the All-Canadian Game ... has represented Canada on the international level as well ... played with the Canadian u17 squad at the 2016 FIBA u17 World Championship in Spain, helping the team to a 6-1 record and a fifth-place finish at the tournament.

Personal: Son of David and Mercy Sackey ... major is kinesiology.

19 SEASON HIGHS
13, Concordia Chicago (11/6/18)
4, three times (M.R. 12/29/18)
6, twice (M.R. 1/8/19)
2, Purdue Northwest (12/29/18)
4, Concordia Chicago (11/6/18)
1, five times (M.R. 1/19/19)
5, Concordia Chicago (11/6/18)





Contact: AARON LEAVITT Aaron.Leavitt@valpo.edu

Office: 219.464.6953 Cell: 219.476.6680 www.valpoathletics.com Valpo Sports Media Relations Athletics-Recreation Center 1009 Union Street Valparaiso IN 46383

#4 Bakari Evelyn

Guard * 6'2" * 180 lbs. * R-Junior Detroit, Mich./Hillcrest Academy/ Southfield Christian H.S. [Nebraska]

2018-19: Opened season with 12 points, five rebounds and five assists in victory over Concordia University Chicago Nov. 6 ... knocked down three 3-pointers as part of 11-point, four-rebound, four-assist performance against Western Kentucky Nov. 15 ... registered five points and three assists in Nov. 16 win over Monmouth ... led Valpo with 16 points



- 15 of which came after halftime - in Nov. 21 win over SIUE ... knocked down jumper with 11 seconds to go against the Cougars to force overtime ... finished with 10 points, four rebounds and four assists Nov. 24 at West Virginia ... helped cement win at UNLV Nov. 28, hitting 7-of-8 from the foul line over the final four minutes ... finished with 13 points, a team-best five assists and four steals - matching his career high - in the win over the Runnin' Rebels ... scored 10 points and pulled down four rebounds in Dec. 2 win over UC Riverside ... scored nine points Dec. 4 against High Point ... set new career highs for field goals made (10-15) and 3-pointers made (6-9) in finishing with a game-high 27 points in win at George Washington Dec. 8 ... led Valpo with 10 points at Texas A&M Dec. 19 ... missed game against Purdue Northwest Dec. 29 due to injury ... returned to action Jan. 2 against Illinois State with eight points in a winning effort ... connected on three 3-pointers in a 13-point showing in Jan. 5 win at Missouri State ... made big plays on back-to-back possessions late in Jan. 8 win over Bradley, hitting 3-pointer to extend lead to eight points and then assisting on a dunk the next time down the floor ... finished with six points, four rebounds and three assists in the win over the Braves ... limited to 12 minutes due to illness at Loyola Jan. 15 ... scored 14 points, including three 3-pointers, in Jan. 19 win over UNI ... had two assists and a 3-pointer on three straight possessions in final four minutes after UNI had cut Valpo's lead to three points.

2017-18: An MVC All-Newcomer Team selection ... the lone Crusader to start all 32 games, averaged 12.6 points/game to rank second on the team ... led Crusaders with 93 assists ... pushed scoring average to a team-best 14.1 points/game in MVC-only play while connecting at a 42.3% clip from 3-point range ... scored in double figures 22 times on the season, including four efforts of at least 20 points ... scored 14 points and handed out season-high seven assists Nov. 15 in win at SIUE ... tallied six assists to go with 13 points in win over Kent State in Savannah, Ga. Nov. 24 ... followed the next night by exploding for career-high 30 points and eight rebounds as Valpo defeated UNCW ... went 8-of-11 from the floor (3-4 3PT) and 11-of-12 from the foul line in win over the Seahawks ... 30 points marked a Valpo single-game high on the season ... named co-MVP of the Savannah Invitational ... hit season-high five 3-pointers (5-6) en route to 19 points Dec. 28 at Indiana State ... went 5-of-7 from the floor, including 4-of-5 from 3-point range, for 14 points in Jan. 6 win over Southern Illinois ... connected on four 3-pointers on his way to 19 points and four steals Jan. 13 at UNI ... scored 20 points in back-to-back games Jan. 27 at Illinois State and Jan. 31 against Indiana State ... also matched season best with four steals against the Redbirds ... recorded season-high nine rebounds Feb. 3 at Southern Illinois ... finished with team-best 22 points Feb. 11 in win over Illinois State, including four 3-pointers ... posted 19 points in home finale against UNI Feb. 20.

2016-17: Sat out season due to NCAA transfer regulations ... retained three seasons of eligibility.

2015-16 (Nebraska): Appeared in 18 games as a freshman for the Cornhuskers ... scored 24 points and grabbed nine rebounds ... knocked down all eight of his free throw attempts ... scored season-best seven points in win over Mississippi Valley State ... scored four points and grabbed two rebounds in Big Ten victory over Rutgers.

Prep: Played as a senior for Hillcrest (Ariz.) Academy, averaging 25.4 points, 5.3 rebounds and 4.3 assists per game ... scored 30 or more points on

	CAREER HIGHS
Points	30, vs. UNCW (11/25/17)
Rebounds	9, at Southern Illinois (2/3/18)
Assists	7, at SIUE (11/15/17)
Steals	4, three times (M.R. 11/28/18)
Blocks	1, six times (M.R. 1/12/19)
FG Made	10, at George Washington (12/8/18)
3PT Made	6, at George Washington (12/8/18)
FT Made	11, vs. UNCW (11/25/17)

three occasions ... spent first three seasons at Southfield (Mich.) Christian, helping team to 73-7 record and three conseuctive Class D state titles ... averaged 17.4 points and 4.4 assists per game as a junior ... First Team All-State as a sophomore.

Personal: Son of Gerald Evelyn and Sandee Stone ... major is sports management, with a business minor.

2018-19 SEASON HIGHS			
Points	27, at George Washington (12/8/18)		
Rebounds	5, Concordia Chicago (11/6/18)		
Assists	5, twice (M.R. 11/28/18)		
Steals	4, at UNLV (11/28/18)		
Blocks	1, three times (M.R. 1/12/19)		
FG Made	10, at George Washington (12/8/18)		
3PT Made	6, at George Washington (12/8/18)		
FT Made	7, at UNLV (11/28/18)		



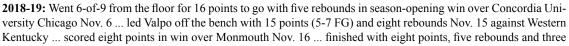


Contact: AARON LEAVITT Aaron.Leavitt@valpo.edu **Office:** 219.464.6953 **Cell:** 219.476.6680 www.valpoathletics.com

Valpo Sports Media Relations Athletics-Recreation Center 1009 Union Street Valparaiso IN 46383

#5 Markus Golder

Guard/Forward * 6'6" * 195 lbs. * R-Junior Portland, Ore. * Clackamas H.S. [North Idaho]





assists Nov. 21 in win over SIUE ... tallied 13 points off the bench and added five rebounds Nov. 24 at West Virginia ... 10-point performance in Nov. 28 win at UNLV included four dunks, two of which were highlight-reel put-back slams ... also blocked a pair of shots in the win over the Runnin' Rebels ... needed just 19 minutes to score 16 points (6-8 FG, 3-4 3-PT) in Dec. 2 win over UC Riverside ... matched career high with three triples against the Highlanders ... scored 14 points on 5-of-7 shooting and grabbed four rebounds Dec. 17 against Ball State ... made first start of season Dec. 29 against Purdue Northwest and matched career high with 18 points, adding six rebounds and three steals as well ... nailed game-winning 50-foot buzzer-beater for victory over Illinois State Jan. 2 ... shot was Valpo's first buzzer-beater for a win from beyond halfcourt in 20 years ... shot earned number 1 spot on ESPN SportsCenter Top 10 ... capped night where he finished with 10 points and seven rebounds ... had a key offensive rebound and putback with 75 seconds to play against the Redbirds, and drew two offensive fouls in final 40 seconds ... went 4-of-6 from the floor for 11 points in win at Missouri State Jan. 5 ... tied season high with eight rebounds and scored nine points Jan. 8 in win over Bradley ... tallied 10 points and handed out three assists in win at Southern Illinois Jan. 12 ... led Valpo with 16 points on 6-of-8 shooting, including three 3-pointers, at Loyola Jan. 15 ... scored 13 first-half points in Jan. 19 win over UNI and also tallied six rebounds and two steals.

2017-18: Named to the MVC All-Bench Team ... saw action in all 32 games in his first year with the Crusaders, starting on five occasions ... averaged 22.6 minutes/game ... finished third on the team, averaging 9.5 points/game ... paced Valpo with 138 total rebounds on the year ... led the Crusaders in both 3-point percentage (42.9%) and free throw percentage (83.1%) ... also tallied a team-best 22 dunks on the season ... posted 19 double-figure scoring efforts ... led Valpo in scoring three times, in rebounding on six occasions and in assists five times ... opened Valpo career by scoring in double figures in each of his first three games - the first Crusader to do so since 2009 ... debuted with 12 points and a season-high 10 rebounds in Nov. 10 win over North Park ... followed with 17 points (6-9 FG) and three blocks in Nov. 13 win over Trinity Christian, and 10 points in win at SIUE Nov. 15 ... hit 5-of-7 from the floor for 15 points in Nov. 24 win over Kent State ... tallied 13 points, including a perfect 5-of-5 from the foul line, and four assists in MVC win over Southern Illinois Jan. 6 ... scored season-high 18 points at UNI Jan. 13, finishing 7-of-11 from the floor, including 3-of-5 from 3-point range ... went for 13 points and dished out season-best five assists at Southern Illinois Feb. 3 ... game against the Salukis kicked off a stretch of eight consecutive double-figure scoring efforts to close the season - the longest-such stretch by a Crusader off the bench since the 2002-03 season ... led Crusaders at Evansville Feb. 7 with 15 points (6-10 FG; 3-7 3PT) despite playing just 19 minutes ... went 7-of-10 from the field for 16 points in Feb. 11 win over Illinois State ... paced Crusaders with 16 points (6-8 FG; 2-3 3PT) and also grabbed seven rebounds in victory over Bradley Feb. 17 ... ended regular season with 13 points on 6-of-10 shooting and nine rebounds in Feb. 24 win at Drake.

North Idaho College: Led the team as he averaged 18.9 points per game on 55% shooting from the floor as a redshirt freshman in 2016-17 ... also hit at a 39% clip from 3-point range and 81% from the foul line ... registered 6.6 rebounds per game ... helped lead the way as North Idaho finished the season with a 25-5 record, including a 13-3 mark in Northwest Athletic Conference play, and earned the NWAC East Region title ... redshirted as a freshman in 2015-16.

CAREER HIGHS

Points 18, twice (M.R. 12/29/18) Rebounds 10, North Park (11/10/17) 5, at Southern Illinois (2/3/18) **Assists** Steals 3, three times (M.R. 12/29/18) **Blocks** 3, Trinity Christian (11/13/17) FG Made 7, three times (M.R. 12/29/18) **3PT Made** 3, five times (M.R. 1/15/19) FT Made 5, three times (M.R. 11/15/18)

Prep: A three-year letterwinner for the Cavaliers ... earned First Team All-State and All-League accolades as a senior, leading Clackamas in scoring and rebounding ... helped the Cavaliers to back-to-back appearances in the state playoffs.

Personal: Son of Jessicah Golder ... major is communication.

2018-19 SEASON HIGHS

Points 18, Purdue Northwest (12/29/18) Rebounds 8, twice (M.R. 1/8/19) Assists 3, three times (M.R. 1/12/19) **Steals** 3, Purdue Northwest (12/29/18) Blocks 1, twice (M.R. 1/2/19) FG Made 7, Purdue Northwest (12/29/18) **3PT Made** 3, twice (M.R. 1/15/19) FT Made 5, vs. Western Kentucky (11/15/18)



2018-19

Men's Basketball Game Notes

Contact: AARON LEAVITT Aaron.Leavitt@valpo.edu

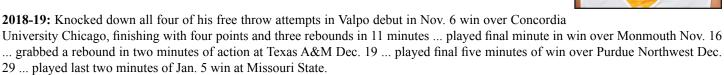
Office: 219.464.6953 Cell: 219.476.6680 www.valpoathletics.com

Valpo Sports Media Relations Athletics-Recreation Center 1009 Union Street Valparaiso IN 46383

#12 Langston Stalling

Guard * 6'3" * 210 lbs. * Freshman Gary, Ind.
Bowman Academy

Walk-on who is attending Valparaiso University on a Lilly Scholarship.



Prep: Played at Bowman Academy in Gary, Ind. ... averaged 18.6 points, 4.5 rebounds, 2.6 assists and 2.4 steals as a senior for the Eagles ... averaged 24.2 points, 6.0 rebounds and 5.0 assists as a junior ... class valedictorian.

Personal: Son of Kenneth and Pamela Stalling ... major is biochemistry.



2018-1	9 SEASON HIGHS
Points	4, Concordia Chicago (11/6/18)
Rebounds	3, Concordia Chicago (11/6/18)
Assists	1, Concordia Chicago (11/6/18)
Steals	
Blocks	1, Concordia Chicago (11/6/18)
FG Made	
3PT Made	
FT Made	4, Concordia Chicago (11/6/18)





Contact: AARON LEAVITT Aaron.Leavitt@valpo.edu Office: 219.464.6953 Cell: 219.476.6680 www.valpoathletics.com

Valpo Sports Media Relations Athletics-Recreation Center 1009 Union Street Valparaiso IN 46383

#14 Jaume Sorolla

Center * 7'0" * 240 lbs. * Junior Tortosa, Spain Sunrise Christian [Kan.] Academy

2018-19: Missed first six games of season (ankle) ... was in uniform Nov. 24 at West Virginia for first time on the season, but did not see action ... made his season debut Nov. 28 in win at UNLV, chipping in two points and three rebounds in nine minutes of play ... scored on only field goal attempt in 11 minutes of action in Dec. 2 win over UC



Riverside ... blocked pair of shots and grabbed two boards versus High Point Dec. 4 ... scored three points and grabbed team-best six rebounds in 25 minutes off the bench Dec. 17 against Ball State ... matched career high with three steals at Texas A&M Dec. 19 ... narrowly missed double-double in Dec. 29 win over Purdue Northwest, tallying 11 points and a game-high nine rebounds off the bench ... went 4-of-5 from the floor for nine points and grabbed six rebounds in Jan. 5 win at Missouri State ... knocked down first career 3-pointer in Jan. 8 win over Bradley, part of six-point, three-rebound effort ... went 3-of-4 from the floor in finishing with seven points in Jan. 12 win at Southern Illinois ... blocked three shots at Loyola Jan. 15 ... hit both of his field goal attempts and pulled down three rebounds in Jan. 19 win at UNI.

2017-18: Saw action in 30 games as a sophomore for Valpo, starting 14 times ... played 16.3 minutes/game, averaging 4.9 points and 3.4 rebounds per game ... led Crusaders with 32 blocked shots ... scored in double figures three times ... after missing season's first two games, scored eight points on 4-of-6 shooting in his debut Nov. 15 in win at SIUE ... approached double-double in win in Savannah over UNCW Nov. 25, finishing with eight points and eight rebounds ... set then-career best in win over Utah State Nov. 28 as part of MWC/MVC Challenge, going 5-of-6 from the field and 6-of-7 from the foul line for 16 points to go with eight rebounds ... reached double figures in the rebounding column at #21 Purdue Dec. 7, grabbing 10 rebounds ... set new career high with 17 points in Jan. 6 win over Southern Illinois, going 5-of-6 from the floor and hitting a career-best seven free throws (7-8) ... needed just 12 minutes to tally his 17 points against the Salukis, becoming the first Valpo player in at least 30 years to score 17 or more points while playing 12 or fewer minutes ... followed the next two games with back-to-back nine-point efforts, including doing so on perfect 4-of-4 shooting from the field Jan. 13 at UNI ... blocked season-high four shots at Evansville Feb. 7, a mark he would match in Feb. 17 home win over Bradley ... posted 12 points on 6-of-7 shooting and also blocked three shots at Loyola Feb. 14 ... pulled down seven rebounds in regular season finale at Drake Feb. 24.

2016-17: Played in 32 games for the Crusaders during his freshman season, starting on nine occasions ... averaged 5.2 points and 4.4 rebounds per game while playing an average of 19.1 minutes per contest ... scored in double figures five times and grabbed at least 10 rebounds twice ... stepped up game within Horizon League play, averaging 6.9 points and 4.9 rebounds per game on 54.8% shooting (2.9 points and 3.6 rebounds per game on 32.6% shooting in non-league play) ... led Crusaders with 30 blocked shots ... finished year tied for sixth in the Horizon League overall and tied for fifth within league play in blocked shots/game ... debuted against Southern Utah Nov. 11 with two points and three rebounds in eight minutes of action ... enjoyed best game of season to that point Dec. 7 at #6/7 Kentucky, coming off the bench to approach a double-double with eight points and nine rebounds ... stodd out in post Dec. 17 in win over Indiana State with eight points and season-high 12 rebounds ... picked up double-double versus Oakland on Jan. 6, finishing with 11 points and 10 rebounds to go with three blocked shots ... scored 12 points on three occasions within league play - Jan. 12 at Youngstown State (6-11 FG), Jan. 22 versus UIC (5-8 FG) and Feb. 9 versus Cleveland State (5-7 FG), all three of which were Valpo wins ... blocked three shots to match season best Jan. 27 against Wright State and Feb. 11 versus Youngstown State ... set new career best at Oakland on Feb. 17 with 14 points on 5-of-6 shooting from the field and 4-of-4 from the foul line ... also tallied nine rebounds against the Golden Grizzlies.

Prep: Spent last year in the United States, playing at Sunrise Christian Academy in Wichita, Kansas ... has represented his native Spain in a number of FIBA competitions, including U16 and U18 European Championships ... most recently, was a member of Spain's gold-medal winning U20 European Championship gold medalist squad in July of 2016, averaging 4.7 points and 2.1 rebounds per game ... was a member of Spain's team at the 2014 U17 World Championships, averaging 7.3 points and 4.6 rebounds per game as the team came in fourth place ... started playing basketball for CB Cantaires ... spent six years playing in the FC Barcelona program.

	CAREER HIGHS
Points	17, Southern Illinois (1/6/18)
Rebounds	12, Indiana St. (12/17/16)
Assists	3, Cleveland St. (2/9/17)
Steals	3, twice (M.R. 12/19/18)
Blocks	4, twice (M.R. 2/17/18)
FG Made	6, twice (M.R. 2/14/18)
3PT Made	1, Bradley (1/8/19)
FT Made	7, Southern Illinois (1/6/18)

Personal: Son of Paco Sorolla and Ada Menasanch ... major is international business.

2018	3-19 SEASON HIGHS
Points	11, Purdue Northwest (12/29/18)
Rebounds	9, Purdue Northwest (12/29/18)
Assists	2, twice (M.R. 1/8/19)
Steals	3, at Texas A&M (12/19/18)
Blocks	3, at Loyola (1/15/19)
FG Made	5, Purdue Northwest (12/29/18)
3PT Made	1, Bradley (1/8/19)
FT Made	1, six times (M.R. 1/12/19)






Contact: AARON LEAVITT Aaron.Leavitt@valpo.edu

Office: 219.464.6953 Cell: 219.476.6680 www.valpoathletics.com Valpo Sports Media Relations Athletics-Recreation Center 1009 Union Street Valparaiso IN 46383

#21 Derrik Smits

Center * 7'1" * 240 lbs. * R-Junior Zionsville, Ind. Zionsville H.S.

2018-19: Went 8-of-9 from the floor for 18 points and seven rebounds in just 18 minutes off the bench in season-opening win over Concordia University Chicago Nov. 6 ... registered seven points and seven rebounds in Nov. 16 win over Monmouth ... set new career best Nov. 18 against Wake Forest, scoring 23 points (9-16 FG; 5-6 FT) - 19 of which came in the second half



... also pulled down a team-high seven rebounds against Wake ... named to Myrtle Beach Invitational Honorable Mention All-Tournament Team ... registered 10 points and matched his then-career best with eight rebounds in Nov. 21 win over SIUE ... led Valpo with 20 points (9-12 FG) and seven rebounds, and set a new career high with five blocked shots Nov. 24 at West Virginia ... led all players with 20 points and set a new career best with 12 rebounds in Nov. 28 win over UNLV, picking up first career double-double ... paced Valpo for fourth time in five-game span with 18 points (8-13 FG) in win over UC Riverside Dec. 2, while also grabbing six rebounds ... recorded second double-double in three games, scoring 14 points and matching career high with 12 boards against High Point Dec. 4 ... narrowly missed another double-double, finishing with 11 points and nine rebounds in Dec. 8 win at George Washington ... also handed out assists on consecutive possessions for a pair of key 3-pointers in final three minutes of the win over the Colonials ... registered eight points and six rebounds at Texas A&M Dec. 19 ... went a perfect 5-of-5 from the field for 10 points in just 11 minutes in Dec. 29 win over Purdue Northwest, blocking four shots as well ... narrowly missed a double-double in Jan. 2 win over Illinois State, finishing with 10 points and a game-high nine rebounds ... needed just 18 minutes to finish with 10 points (4-6 FG) and seven rebounds in win at Missouri State Jan. 5 ... went 3-of-5 from the field for six points in Jan. 8 win over Bradley ... paced Valpo with 16 points and eight rebounds, going a career-best 8-of-9 from the foul line, in Jan. 12 win at Southern Illinois ... scored eight points, including a perfect 4-of-4 effort from the foul line, and dished out a team-best three assists Jan. 15 at Loyola ... had one of best career efforts in Jan. 19 win over UNI, finishing with 21 points and 11 rebounds ... went for 13 and 8 in the second half alone in the win.

2017-18: Appeared in all 32 games for the Crusaders as a sophomore, making 18 starts - including each of the final 16 games of the year ... averaged 7.5 points and 3.6 rebounds per game while playing 17.8 minutes per game ... finished second on the team with 21 blocked shots ... scored in double figures on 10 occasions ... surpassed previous career high in season opener, going for 14 points in Nov. 10 win over North Park ... hit all five of his field goal attempts as he finished with 10 points and a career-best eight rebounds in win over Trinity Christian Nov. 13 ... went a perfect 6-for-6 from the floor, finishing with 12 points in Nov. 19 win over SE Louisiana ... totaled 12 points, including 6-of-8 from the fooul line, and six rebounds Dec. 9 at Ball State ... scored in double figures in back-to-back wins in MVC play, posting 11 points Jan. 6 against Southern Illinois and 10 points Jan. 10 win over Drake ... matched career high with six made free throws, going 6-of-8 from the line in 14-point, six-rebound performance against Loyola Jan. 21 ... surpassed career best with 17 points Jan. 27 at Illinois State ... smashed career high in regular season finale at Drake Feb. 24, hitting 10-of-14 from the floor to lead the way with 22 points and six rebounds in the Crusader victory.

2016-17: Appeared in all 33 games for the Crusaders during his first season of action, starting 15 consecutive games Dec. 28-Feb. 17 ... averaged 3.4 points and 2.2 rebounds per game in 12.8 minutes per game of play ... finished second on the team with 17 blocked shots on the year ... scored first career points in nine-point effort in win over Ball State Nov. 27 ... posted strong game to open Horizon League play at UIC Dec. 30, finishing with 11 points on 5-of-8 shooting and six rebounds - both of which were season highs ... would go on to grab six rebounds in a game four more times over the last two-plus months of the season ... hit all three of his field goal attempts to finish with eight points in Jan. 8 win over Detroit Mercy ... tallied nine points in win at Cleveland State Jan. 14 ... blocked season-high three shots in victory over UIC Jan. 22 ... went 5-of-7 from the floor for 10 points and recorded a season-best five assists in Feb. 9 win against Cleveland State ... went 4-for-5 from the field to finish with eight points at Detroit Mercy Feb. 19.

2015-16: Sat out season due to injury ... awarded medical redshirt and maintained four seasons of eligibility.

Prep: Named an Indiana All-Star following his senior year at Zionsville H.S. ... had eight points, five rebounds and three blocks in Indiana's win over Kentucky to clinch two-game series sweep ... averaged 14.9 points, 5.8 rebounds and 2.6 blocks per game as a senior, helping lead Zionsville to 19 wins ... scored

	CAREER HIGHS
Points	23, vs. Wake Forest (11/18/18)
Rebounds	12, twice (M.R. 12/4/18)
Assists	5, Cleveland St. (2/9/17)
Steals	2, at Texas A&M (12/19/18)
Blocks	5, at West Virginia (11/24/18)
FG Made	10, at Drake (2/24/18)
3PT Made	
FT Made	8, at Southern Illinois (1/12/19)

10.6 points per game as a junior ... a two-time All-Conference honoree ... played AAU for Spiece Indy Heat.

Personal: Son of Rik and Candice Smits ... father played 12 seasons in the NBA for the Indiana Pacers and was an NBA All-Star in 1998 ... major is communication, with a minor in business administration.

2018-19 SEASON HIGHS								
Points	23, vs. Wake Forest (11/18/18)							
Rebounds	12, twice (M.R. 12/4/18)							
Assists	3, at Loyola (1/15/19)							
Steals	2, at Texas A&M (12/19/18)							
Blocks	5, at West Virginia (11/24/18)							
FG Made	9, three times (M.R. 1/19/19)							
3PT Made								
FT Made	8, at Southern Illinois (1/12/19)							



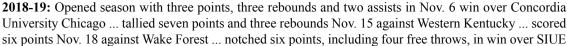


Contact: AARON LEAVITT Aaron.Leavitt@valpo.edu **Office:** 219.464.6953 **Cell:** 219.476.6680 www.valpoathletics.com

Valpo Sports Media Relations Athletics-Recreation Center 1009 Union Street Valparaiso IN 46383

#23 Mileek McMillan

Forward * 6'8" * 220 lbs. * Sophomore Merrillville, Ind. Merrillville H.S.





Nov. 21 ... recorded two points and three rebounds Nov. 24 at West Virginia ... saw first action in a stretch of four games Dec. 8 in win at George Washington, hitting a 3-pointer and adding two steals, a rebound and an assist in nine minutes ... scored six points in 10 minutes off the bench at Texas A&M Dec. 19 ... tallied nine points and six rebounds in 13 minutes of action Dec. 29 in win over Purdue Northwest ... knocked down a 3-pointer and grabbed four rebounds in 10 minutes in Jan. 8 win over Bradley ... scored nine points, including a career-best 6-of-6 effort from the foul line, Jan. 15 at Loyola.

2017-18: Appeared in all 32 games as a freshman for the Crusaders, starting each of the season's final 18 games ... played 10.6 minutes/game, averaging 3.2 points and 1.4 rebounds per contest ... shot 36.4% from 3-point range for the season ... debuted for Valpo with eight points and a season-high seven rebounds Nov. 10 in win over North Park ... hit all three of his field goal attempts to finish with seven points in win over Samford Nov. 21 ... tallied six points at UC Riverside Dec. 20 ... debuted in MVC play with six points in 30 minutes of action Dec. 31 against Missouri State ... enjoyed best shooting performance of his rookie year Jan. 24 against Evansville, knocking down 4-of-5 3-point attempts for a season-best 12 points ... averaged 6.7 ppg over stretch of three MVC games Feb. 14-20.

Prep: Played AAU for Indiana Elite ... key contributor to Merrillville's success as a junior, averaging nearly seven rebounds per game for the Pirates as they finished the year with a 22-2 record ... stood out at the Indiana Top 80 camp last October, being named the camp's Mr. Defender.

Personal: Son of Greg Lewis and Latina Cross ... major is sports management.

	CAREER HIGHS
Points	12, Evansville (1/24/18)
Rebounds	7, North Park (11/10/17)
Assists	2, twice (M.R. 11/6/18)
Steals	3, Drake (1/10/18)
Blocks	2, Concordia Chicago (11/6/18)
FG Made	4, Evansville (1/24/18)
3PT Made	4, Evansville (1/24/18)
FT Made	6, at Loyola (1/15/19)

201	8-19 SEASON HIGHS
Points	9, twice (M.R. 1/15/19)
Rebounds	6, Purdue Northwest (12/29/18)
Assists	2, Concordia Chicago (11/6/18)
Steals	2, at George Washington (12/8/18)
Blocks	2, Concordia Chicago (11/6/18)
FG Made	2, four times (M.R. 12/29/18)
3PT Made	1, six times (M.R. 1/15/19)
FT Made	6, at Loyola (1/15/19)



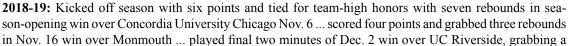


Contact: AARON LEAVITT Aaron.Leavitt@valpo.edu

Office: 219.464.6953 Cell: 219.476.6680 www.valpoathletics.com Valpo Sports Media Relations Athletics-Recreation Center 1009 Union Street Valparaiso IN 46383

#33 John Kiser

Guard/Forward * 6'5" * 205 lbs. * Junior Noblesville, Ind. Noblesville H.S.





rebound and knocking down both ends of a critical 1-and-1 ... scored three points, pulled down six rebounds and tallied a pair of steals in Dec. 29 win over Purdue Northwest ... knocked down only field goal attempt and added two rebounds and two assists in Jan. 5 win at Missouri State ... played 14 minutes in Jan. 8 win over Bradley ... earned first start in over a calendar year in Jan. 12 win at Southern Illinois, finishing with five points ... set season high with seven points while adding six rebounds and matching his career best with three assists in 27 minutes of action in Jan. 19 win over UNI.

2017-18: Received scholarship following freshman year ... saw action in 26 games as a sophomore, starting three times ... averaged 18.2 minutes/game and grabbed 3.7 rebounds/game ... averaged seven points per game over the season's first five victories, scoring at least five points in all five games ... opened year with eight points in win over North Park Nov. 10 ... set new career bests with nine points and nine rebounds in Nov. 13 victory over Trinity Christian ... connected on a pair of 3-pointers for six points in Nov. 19 win against SE Louisiana ... finished with five points, six rebounds and a career-best three assists Nov. 21 in win over Samford ... grabbed six rebounds apiece in consecutive starts Dec. 14 at Northwestern and Dec. 18 at Santa Clara, scoring six points in the latter game as well ... after missing six games with an ankle injury, returned to action Jan. 21 against Loyola and pulled down six boards ... tallied seven boards Jan. 27 at Illinois State ... posted six points and six rebounds Feb. 7 at Evansville ... matched career high with nine rebounds Feb. 11 in home win over Illinois State ... followed the next time out with eight rebounds Feb. 14 at Loyola ... named an MVC Honorable Mention Scholar-Athlete.

2016-17: Walk-on saw action in 25 games in his first season with the Crusaders, earning a start Mar. 4 against Milwaukee at the Horizon League Championship ... played an average of 9.8 minutes/game, a mark which increased to 15.4 minutes/game over the season's final 10 games ... finished freshman year with 45 points scored and 53 rebounds, shooting 56.3% from the field ... debuted for Valpo with an assist Nov. 12 in win over Trinity Christian ... not only scored first career basket, but went 4-for-4 from the floor for eight points in Dec. 28 victory over Chicago State ... would match season high with eight points in the Horizon League Championship against Milwaukee Mar. 4 - leading the Crusaders in scoring - and in NIT action at Illinois on Mar. 14, where he went 4-for-6 from the field ... scored four points and grabbed five rebounds in Jan. 12 win at Youngstown State ... pulled down five boards and recorded a pair of steals at Green Bay Feb. 4 ... registered six rebounds in season-high 26 minutes of play in regular season finale at Northern Kentucky Feb. 26 ... totaled a season-best seven rebounds to go with his team-high eight points in league tournament play versus Milwaukee.

Prep: Averaged 21.2 points per game as a senior for the Millers, helping lead the team to a 14-9 record ... also averaged 6.9 rebounds and 3.3 assists per game ... played in the Hoosier Reunion Classic All-Star Game ... named an Indiana Junior All-Star following his junior season.

	CAREER HIGHS									
Points 9, Trinity Christian (11/13/17)										
Rebounds	9, twice (M.R. 2/11/18)									
Assists	3, twice (M.R. 1/19/19)									
Steals	2, three times (M.R. 12/29/18)									
Blocks	2, Illinois St. (2/11/18)									
FG Made	4, twice (M.R. 3/14/17)									
3PT Made	2, SE Louisiana (11/19/17)									
FT Made	4, three times (M.R. 1/19/19)									

Personal: Son of Brian and Christina Kiser ... major is mechanical engineering.

2018-19 SEASON HIGHS								
Points	7, UNI (1/19/19)							
Rebounds	7, Concordia Chicago (11/6/18)							
Assists	3, UNI (1/19/19)							
Steals	2, Purdue Northwest (12/29/18)							
Blocks	1, SIUE (11/21/18)							
FG Made	3, Concordia Chicago (11/6/18)							
3PT Made	1, twice (M.R. 1/19/19)							
FT Made	4, UNI (1/19/19)							



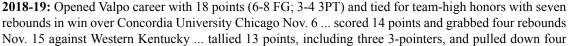


Contact: AARON LEAVITT Aaron.Leavitt@valpo.edu

Office: 219.464.6953 Cell: 219.476.6680 www.valpoathletics.com Valpo Sports Media Relations Athletics-Recreation Center 1009 Union Street Valparaiso IN 46383

#35 Ryan Fazekas

Guard/Forward * 6'7" * 200 lbs. * R-Junior Chesterton, Ind. * Marquette Catholic H.S. [Providence]





boards in Nov. 16 win over Monmouth ... posted seven points and five rebounds Nov. 18 against Wake Forest ... named to Myrtle Beach Invitational Honorable Mention All-Tournament Team ... knocked down pair of 3-pointers, finishing with 10 points and five rebounds in Nov. 21 win over SIUE ... went 5-of-6 from the field, including 3-of-4 from 3-point range, in 15-point effort at West Virginia Nov. 24 ... grabbed nine rebounds, six of which came on the offensive end, in Nov. 28 win at UNLV ... went 4-of-6 from the 3-point line in 14-point effort Dec. 2 in win over UC Riverside ... hit pair of 3-pointers in eight-point effort Dec. 4 against High Point, including triple which tied game with 19 seconds to play ... set new collegiate high with 22 points, including six 3-pointers, in Dec. 8 win at George Washington ... scored 16 of his 22 points in the second half, including 3-pointers on back-to-back possessions with three minutes to go to turn a tie game into a five-point lead and both ends of a key 1-and-1 with 17 seconds remaining ... also pulled down eight rebounds against the Colonials ... led Valpo with 19 points, hitting 4-of-5 of his two-point attempts and 8-of-9 from the foul line, and grabbed five rebounds Dec. 17 against Ball State ... led all players with 19 points, including five 3-pointers, Dec. 29 in win over Purdue Northwest ... scored a team-best 14 points in Jan. 2 win over Illinois State ...played all 20 minutes of second half against the Redbirds after being limited to four first-half minutes due to foul trouble, scoring 11 of his 14 in the second half ... scored a team-high 18 points in Jan. 5 win at Missouri State, going 6-of-11 from 3-point range ... after missing first three attempts from deep, hit six of his next seven from downtown ... connected on early 3-pointer in Jan. 8 win over Bradley, but departed game after just seven minutes due to ankle injury ... missed next three games due to injury.

2017-18: Sat out season due to NCAA transfer regulations ... retained two seasons of eligibility.

Providence: Appeared in 58 games in his two years with the Friars, making 19 starts ... scored 232 points over his two seasons, including 56 3-pointers, and also grabbed 100 rebounds ... scored in double figures seven times, including a career-best 17 points on five 3-pointers as a freshman against Brown.

Prep: Standout at Marquette Catholic H.S. ... helped lead the Blazers to the 1A state championship in 2014 – where he scored 34 points, including a title-game record seven 3-pointers ... also helped Marquette Catholic to a repeat appearance in the state title game in 2015 ... averaged 25 points, 10 rebounds and four assists per game as a senior ... named an Indiana All-Star following his senior year, as well as a Indiana Junior All-Star after junior campaign ... was nominated for the 2015 McDonald's All-American team ... ranked the fourth-best prospect in Indiana in his class by ESPN.com ... played AAU for Mean Streets.

Personal: Son of Bill and Margaret Fazekas ... major is business management.

2018-19 SEASON HIGHS

Points 22, at George Washington (12/8/18) Rebounds 9, at UNLV (11/28/18) **Assists** 3, twice (M.R. 12/29/18) **Steals** 1, three times (M.R. 11/18/18) **Blocks** 1, High Point (12/4/18) FG Made 7, twice (M.R. 12/29/18) **3PT Made** 6, twice (M.R. 1/5/19) FT Made 8, Ball St. (12/17/18)





Contact: AARON LEAVITT Aaron.Leavitt@valpo.edu

Office: 219.464.6953 Cell: 219.476.6680 www.valpoathletics.com

Valpo Sports Media Relations Athletics-Recreation Center 1009 Union Street Valparaiso IN 46383

Exhibition Game Thursday, Nov. 1, 2018 Ulndy 60, Valpo 57

Official Basketball Box Score -- Game Totals -- Final Statistics UIndy vs Valparaiso 11/01/18 7:00 pm at Valparaiso, Ind. (ARC)

UIndy 60

		Total	3-Ptr		Re	boun	ds							
All	Player	FG-FGA	FG-FGA	FT-FTA	Off	Def	Tot	PF	TP	A	TO	Blk	Stl	Min
10	Jesse Kempson f	6-11	0-4	2-6	1	8	9	1	14	6	- 4	1	1	34
31	Trevor Lakes 6	5-9	5-9	2-2	- 0	7	7	1	17	- 1	1	1	1	32
11	Jimmy King g	3-9	1-3	5-8	3	3	6	3	12	5	2	0	0	32
14	CJ Hardaway g	1-4	0.0	2-4	1	2	3	3	- 4	0	2	0	0	24
5	Tye Wilburn g	1-6	0-2	0-1	-0	1	1	2	2	- 1	1	0	1	17
21	Miles Wayer	0-2	0-2	0-0	- 0	2	2	0	0	0	0	0	0	6
22	Jordache Mavunga	3-6	2-4	2-2	1	5	6	1	10	- 1	1	0	0	28
24	Radwan Bakkali	0-4	0.0	1-2	3	1	4	1	- 1	0	1	0	0	9
3	Marcus Latham	0-4	0.0	0-0	- 0	5	5	3	- 0	- 0	1	0	2	18
	Team				1	1	2				1			
_	Totals	19-55	8-24	14-25	10	35	45	15	60	14	14	2	5	200
	FG % 1st Half: 9-28 32.1% 2	nd half: 10-	27 37.09	6 Ga	mc: 1	9-55	34	.5%						Deadhall
		nd half: 4-				8-24		3%						Rebounds
	FT % 1st Half: 5-7 71.4% 2	nd half: 9-	18 50.09	6 Ga	me: 1	4-25	56	.0%						7

Val	paraiso 57													
		Total	3-Ptr		Re	boun	ds							
NN	Player	FG-FGA	FG-FGA	FT-FTA	Off	Def	Tot	PF	TP	A	TO	Blk	Stl	Min
23	McMillan, Mileek f	3-7	0.0	0-0	- 0	5	5	5	6	0	2	1	0	2
0	Javon Freeman g	1-4	0.2	0-0	- 0	6	6	2	2	3	2	0	2	21
2	Deion Lavender g	2-5	1-1	0-0	- 0	1	1	1	5	- 1	1	0	0	11
35	Fazekas, Ryan g	1-11	0-5	0-0	1	1	2	1	2	0	1	0	0	2
4	Bakari Evelyn g	3-10	0.5	2-3	- 0	3	3	4	8	3	0	0	2	- 31
21	Smits, Dernik	5-12	0.0	3-4	- 4	5	9	1	13	0	1	0	0	15
3	Daniel Sackey	4-5	0-1	1-1	- 0	1	1	0	9	- 1	1	0	1	20
33	Kiser, John	1-4	1-3	0-0	2	1	3	0	3	0	0	0	1	1
5	Markus Golder	2-5	1-2	4-4	- 0	6	6	5	9	0	1	0	0	2

FG % 1st Half: 11-30 36.7% 2nd half: 11-33 33.3% Game: 22-63 34.9% 3FG % 1st Half: 5-10 30.0% 2nd half: 0-9 0.0% Game: 3-19 15.8% FT % 1st Half: 5-7 71.4% 2nd half: 5-5 100.0% Game: 10-12 83.3%

Score by periods	İst	2nd	Total		In	Off	2:
UIndy	27	33	60	Points	Paint	T/O	Chu
Valparaiso	30	27	57	UINDY VALPO	28	16	- 9
Land C. UNDV 2-1 03-24 VALBO 2-1 00-	10				s	marine 7	

Game #3 Friday, Nov. 16, 2018 Valpo 64, Monmouth 53

Official Basketball Box Score -- Game Totals -- Final Statistics Valparaiso vs Monmouth 11/16/18 6:30 pm at Conway, S.C. (HTC Arena)

Valpara	so 64 • 2-1		

	•		Total	3-Ptr		Re	bouni	İs							
***	Player		FG-FGA	FG-FGA	FT-FTA	Off	Def	Tot	PF	TP	A	то	Blk	Stl	Min
21	Derrik Smits	c	3-5	0.0	1-2	2	5	7	3	7	1	5	1	1	28
00	Javon Freeman	5	4-6	1-3	3-6	2	2	4	- 1	12	3	1	0	2	29
02	Deion Lavender		7-8	0-1	1-2	- 1	7	8	3	15	5	- 4	0	- 1	30
04	Bakari Evelyn		2-8	1-5	0-1	0	1	1	- 1	5	3	1	0	2	33
35	Ryan Fazekas		5-12	3-8	0-0	1	3	4	- 1	13	0	1	0	0	30
01	Micah Bradford		0.0	0.0	0-0	0	0	0	0	0	0	1	0	0	3
03	Daniel Sackey		0-1	0.0	0-0	0	0	0	0	0	0	1	0	0	7
05	Markus Golder		2-8	2-5	2-2	- 1	1	2	2	8	1	2	0	0	21
12	Langston Stalling		0.0	0.0	0-0	- 0	0	0	0	0	0	0	0	0	- 1
23	Mileek McMillan		0.0	0.0	0-0	0	1	1	4	0	0	2	0	0	3
33	John Kiser		2-2	0.0	0-0	0	3	3	0	4	1	0	0	0	15
	Team					- 1	2	3							
Ξ	Totals		25-50	7-22	7-13	- 8	25	33	15	64	14	18	1	6	200
	FG % 1st Half: 11-26	42.3% 2	nd half: 1-	1-24 58.	3% Ga	ıme:	25-50		50:0%						Deadhall
	3FG % 1st Half: 3-14					ime:	7-22		31.8%						Rebound
	FT% for Holf: 4.8	50.0% 2	nd half	1.5 60	0% G:	mer	7-13		358 22						0

mouth 53 • 0-5

			Total	3-Ptr	Rebounds										
**	Player		FG-FGA	FG-FGA	FT-FTA	Off	Def	Tot	PF	TP	A	TO	Blk	Stl	Min
04	Mustapha Traore	- 1	7-7	0.0	0-0	2	1	3	3	14	1	2	0	1	21
00	Ray Salnave	8	2-7	1-3	2-2	1	1	2	0	7	0	2	0	1	19
03	Deion Hammond		2-8	1-5	3-5	0	2	2	3	8	1	2	0	0	28
05	Nick Rutherford	5	2-8	0-1	0-0	0	3	3	1	4	1	1	0	1	29
24	Louie Pillari		2-5	1-4	0-0	0	3	3	2	5	0	1	0	0	19
02	Melik Martin		1-1	0.0	0-0	- 1	0	1	- 1	2	0	0	0	0	14
10	Trevon Gross Jr.		1-3	0-2	0-0	0	0	0	- 1	2	0	0	0	0	4
11	George Papas		2-6	1-3	0-0	0	0	0	0	5	3	0	1	2	15
13	Marcus McClary		0-0	0.0	0-0	0	2	2	2	- 0	0	0	0	1	13
14	Dave Calloway Jr.		0.0	0.0	0-0	0	0	0	0	0	0	0	0	0	2
15	Michael James Jr.		0-1	0.0	0-0	0	0	0	0	- 0	0	0	0	0	2
21	Nikkei Rutty		0-1	0.0	2-2	2	1	3	0	2	0	1	0	0	15
25	Samuel Chaput		0.2	0.0	0-0	0	- 1	- 1	0	- 0	0	1	0	0	10
32	Diago Quinn		2-4	0.0	0-0	-1	6	7	2	4	0	1	0	1	9
	Team					- 0	3	3				- 1			
	Totals		21-53	4-18	7-9	7	23	30	15	53	6	12	1	7	200
	FG % 1st Half: 10-28 3FG % 1st Half: 1-12	8.3% 2	nd half:	1-25 44. 3-6 50.	0% Ga	ime:	21-53 4-18	- 2	9.6% 12.2%						Deadha Reboun
	FT % 1st Half: 2-2	100.0% 2	nd half:	5-7 71.	4% Ga	ime:	7-9		7.8%						

Score by periods	1st	2nd	Total	
Valparaiso	29	35	64	
Monmouth	23	30	53	

Game #1 **Tuesday, Nov. 6, 2018** Valpo 121, Concordia 65

Concordia Chicago vs Valparaiso 11/06/187:00 pm at Valparaiso, Ind. (ARC)

Concordia Chicago 65

пπ	Player		FG-FGA	FG-FGA	FT-FTA	Off	Def	Tot	PF	TP	A	TO	Blk	Stl	Min
23	Israel Dosie	£	2-7	0.4	0.0	- 0	3	3	- 1	4	4	5	0	0	17
34	Landen Gladney	£	4-7	1-2	3-4	4	2	6	2	12	0	- 1	0	2	27
03	Justin Schwarz	g	2-7	0.2	2-2	- 0	1	- 1	0	6	2	- 1	0	- 1	19
10	Mitchell Pelissier	g	4-12	2-4	2-2	- 1	2	3	1	12	3	3	0	- 1	26
13	Jalen Meeks	g	6-12	2-2	3-5	- 0	4	- 4	3	17	0	2	0	- 1	21
01	Sawyer Concklin		3-7	3-6	0.0	- 1	0	- 1	4	9	- 1	- 1	0	- 0	13
11	Cade Mousel		0-5	0.5	0.0	- 0	0	- 0	- 1	0	- 1	0	0	- 1	9
12	Neil O'Donnell		1-1	0.0	0.0	- 1	1	2	3	2	3	- 1	0	- 0	17
15	Kenta Jones		0-0	0.0	0.0	- 1	0	- 1	0	0	0	- 1	0	- 0	4
24	Jamal Turner		0-2	0-0	1-2	- 0	0	0	2	1	0	0	0	0	4
33	Hassan Basbous		0-6	0.2	0.0	- 1	3	- 4	4	0	- 1	- 1	0	- 1	17
35	Raymond Falk		0-0	0.0	0.0	- 1	1	2	3	0	0	0	0	- 0	7
42	Jonathan Turner III		0-6	0.3	0.0	- 1	0	- 1	- 1	0	0	- 1	0	- 0	7
43	Izak Ruddell		1-1	0.0	0.0	- 0	1	- 1	2	2	0	0	0	- 0	8
44	Louis Fernando		0-0	0.0	0.0	- 0	1	- 1	0	0	0	- 1	0	- 0	4
	Team					- 0	3	3							
	Totals		23-73	8-30	11-15	11	22	33	27	65	15	18	0	7	200
3	FG % 1st Half: 11-38 28.9% FG % 1st Half: 4-16 25.0% FT % 1st Half: 5-6 83.3%	2:	nd half: 12- nd half: 4- nd half: 6-	14 28.65	i Ga	me:	3-73 3-30 1-15	26	.5% .7% .3%						Dendbal Rebound 2

Valparaiso 121 • 1-0

			Total	3-Ptr Rebounds											
пπ	Player		FG-FGA	FG-FGA	FT-FTA	Off	Def	Tot	$_{\mathrm{PF}}$	TP	A	TO	Blk	Stl	Min
23	Mileek McMillan	f	1-3	0.0	1-4	0	3	3	4	3	2	- 1	2	0	17
00	Javon Freeman	8	7-8	2-2	6-8	- 1	3	4	1	22	4	- 1	1	3	25
((2	Deion Lavender	g	4-6	0-1	1-1	- 0	3	3	0	9	5	- 1	0	2	26
04	Bakari Evelyn	g	4-9	0-4	4-4	- 0	5	5	1	12	5	0	0	- 1	24
35	Ryan Fazekas	g	6-8	3-4	3-5	- 1	6	7	2	18	- 0	2	0	- 1	22
03	Daniel Sackey		4-7	0-1	5-6	- 0	4	- 4	2	13	3	2	0	- 1	20
(6	Markus Golder		6-9	2-3	2-4	- 1	- 4	5	1	16	- 1	2	0	- 1	19
12	Langston Stalling		0-3	0-2	4-4	- 1	2	3	1	4	- 1	0	- 1	0	11
21	Derrik Smits		8-9	0-0	2-2	- 1	- 6	7	2	18	0	- 1	2	0	19
33	John Kiser		3-4	0-1	0.0	2	5	7	0	6	2	0	0	- 1	17
	Team					- 0	- 0	- 0							
	Totals		43-66	7-18	28-38	7	41	48	14	121	23	10	6	10	200
			nd half: 20-				3-66		2%						Deadball
	3FG % 1st Half: 4-8 50	.0% 2s	nd half: 3-	0 30.05	6 Gar	mc:	7-18	38.	9%					3	lcbounds
	ET % Lor Bloff 13 17 76	DN: 24	A March 15	21 21 45	Co.	7	0.10	71	79.0						4

core by periods	1st	2nd	Total
Concordia Chicaro	31	34	65
(Alamaian	63	58	121

Game #4 Sunday, Nov. 18, 2018 Wake Forest 69, Valpo 63

Official Basketball Box Score — Game Totals — Final Statistics Wake Forest vs Valparaiso 11/18/18 10:30 am at Conway, S.C. (HTC Arena)

Wake Forest 69 • 3-1

N.W	Player		FG-FGA	FG-FGA	FT-FTA	Off	Def	Tot	PF	TP	A	то	Blk	Stl	Min
10	Jaylen Hoard	f	5-11	0.0	4-6	3	6	9	2	14	2	1	- 0	1	29
30	Olivier Sarr	c	0-4	0-2	0.0	2	2	- 4	3	0	2	1	0	0	19
00	Brandon Childress		3-5	3-5	3-3	- 0	1	1	2	12	5	4	0	1	34
02	Sharone Wright, Jr.	g	4-7	1-3	3-5	- 1	2	3	1	12	2	0	0	0	26
23	Chaundee Brown	g	1-5	0-1	4-4	- 4	3	7	0	6	- 1	3	0	- 0	19
01	Isaiah Mucius		5-9	3-3	0.0	- 0	1	1	1	13	0	1	0	- 0	25
04	Torry Johnson		2-6	0-1	0.0	- 0	1	1	1	4	- 1	0	0	1	19
20	Michael Wynn		0-0	0.0	0.0	- 0	0	0	0	0	0	0	0	0	1
25	Jamie Lewis		1-2	0-1	1-2	- 0	1	1	0	3	0	- 1	0	- 0	8
34	Sunday Okeke		0-0	0.0	1-2	- 0	0	0	3	1	0	1	0	- 0	4
35	Ikenna Smart		2-3	0.0	0-0	- 0	5	5	3	- 4	0	1	0	- 0	17
	Team					3	2	5				2			
	Totals		23-52	7-16	16-22	13	24	37	16	69	13	15	0	3	201
				-23 52			23-52		4.2%						Deadbal
							7-16		3.8%					1	Rebound
	FT % 1st Half: 9-12	75.0% 2	nd half: 7-	.10 70.	0% Gs	enc	16-22	- 7	2.7%						-

Valparaiso 63 • 2-2

au	Player		FG-FGA	FG-FGA	FT-FTA	Off	Def	Tot	PF	TP	A	TO	Blk	Stl	Min
21	Derrik Smits	c	9-16	0-0	5-6	2	5	7	3	23	1	2	0	1	29
00	Javon Freeman	g	4-7	1-2	2-2	1	1	2	2	11	1	1	0	- 0	27
((2	Deion Lavender	g	2-4	0-1	2-2	- 1	- 4	5	2	6	6	3	0	2	38
04	Bakari Evelyn	g	1-9	1-7	0.0	0	2	2	2	3	4	2	0	0	37
35	Ryan Fazekas	g	2-7	1-5	2-3	2	3	5	2	7	- 1	- 0	0	1	28
03	Daniel Sackey		1-2	0-1	0-2	0	0	0	1	2	0	0	0	1	10
(6	Markus Golder		2-3	1-1	0.0	- 0	3	3	3	5	0	2	0	1	16
23	Mileek McMillan		2-5	0-2	2-2	0	0	0	3	6	0	0	0	0	9
33	John Kiser		0-1	0.0	0.0	2	0	2	1	- 0	- 0	- 1	0	0	6
	Team					- 1	2	3							
	Totals		23-54	4-19	13-17	9	20	29	19	63	13	11	0	6	200
	FG % 1st Half: 10-26	38.5%	and half: 13	5-28 46	4% G:	enc	23-54	4	2.6%					1	Deadball
	3FG % 1st Half: 4-13		and half: (eme	4-19		1.1%					3	lebounds
	FT% 1er Half 6.9	66.7%	And half "	7.8 87	9% G	anner.	13,17	- 1	V6 5%						2

Score by periods	1st	2nd	Total
Wake Forest	33	36	69
Valparaiso	30	33	63

Score tied - 3 times. Lead charged - 5 times.

| In Oif 2nd First | Points | Paint T/O Chance | Becak | Becak WF | 24 | 8 | 16 | 8 | 25 | VALPO | 32 | 14 | 5 | 12 | 13

Game #2 Thursday, Nov. 15, 2018 Western Kentucky 83, Valpo 71

Official Basketball Box Score -- Game Totals -- Final Statistics Valparaiso vs Western Ky. 11/15/18 5:00 pm at Conway, S.C. (HTC Arena)

v	aiparaiso /1 • 1-1														
			Total	3-Ptr		Re	boun	ds							
MA	Player		FG-FGA	FG-FGA	FT-FTA	Off	Def	Tot	PF	TP	A	TO	Blk	Stl	Min
21	Derrik Smits	c	2-5	0-0	0.0	- 1	- 1	2	5	- 4	0	- 0	- 0	- 0	8
00	Javon Freeman	g	4-9	2-6	0-0	- 0	- 1	- 1	- 4	10	2	2	0	2	23
02	Deion Lavender	8	1-3	1-1	5-6	- 0	2	2	1	8	7	4	0	- 1	31
64	Bakari Evelyn	g	4-15	3-8	0-0	2	2	- 4	3	11	4	3	0	- 0	29
35	Ryan Fazekas	8	5-14	2-10	2-3	- 0	4	- 4	3	14	1	0	- 0	- 1	29
03	Daniel Sackey		0-2	0-2	0-0	- 0	0	0	- 0	0	0	1	0	- 0	8
05	Markus Golder		5-7	0-2	5-6	5	3	8	1	15	1	0	0	- 1	31
23	Mileek McMillan		2-5	1-2	2-2	2	- 1	3	- 4	7	0	0	0	- 0	26
33	John Kiser		1-1	0.0	0-1	- 1	- 1	2	3	2	- 0	1	0	- 0	15
	Team					2	3	5				- 1			
	Totals		24-61	9-31	14-18	13	18	31	24	71	15	12	0	5	200
	FG % 1st Half: 14-31						24-61		39.3%						Deadbal
	3FG % 1st Half: 5-17			-14 28		ime:	9-31		29.0%						Rebound

Western Kv. 83 • 2-1

			Total	3-Ptr		Re	boun	ds							
MA	Player		FG-FGA	FG-FGA	FT-FTA	Off	Def	Tot	PF	TP	A	ТО	Blk	Stl	Min
02	Jared Savage	f	6-11	5-9	8-10	2	- 1	3	2	25	2	- 0	- 0	1	37
13	Desean Murray	f	3-8	0-0	5-5	- 4	1	5	1	11	3	2	0	- 1	26
23	Charles Bassey	c	2-4	0-0	4-8	2	4	6	3	8	1	4	3	- 0	26
64	Josh Anderson	g	4-8	1-1	0-2	2	5	7	2	9	3	3	- 1	3	31
11	Taveion Hollingswort	g	9-16	3-5	2-5	2	7	9	2	23	2	1	0	3	37
00	Tolu Smith		2-3	0-0	0-0	- 0	2	2	- 4	- 4	0	2	0	- 0	12
05	Matt Horton		0.0	0-0	0.0	- 0	0	0	- 0	0	- 0	- 0	0	- 0	2
14	Marek Nelson		1-1	0-0	0-1	1	3	4	3	2	1	0	0	- 0	14
20	Dalano Banton		0.0	0-0	1-2	- 0	- 1	- 1	2	1	0	1	0	- 0	10
21	Jake Ohmer		0-2	0-2	0-0	- 0	0	0	- 0	0	1	0	0	- 0	7
	Team					1	3	4				1			
	Totals		27-53	9-17	20-33	14	27	41	19	83	13	14	4	8	202
	FG % 1st Half: 15-27 55.65						27-53		50.9%						Deadball
	3FG % 1st Half: 6-10 60.05						9-17		52.9%						Rebounds
	FT % 1st Half: 13-20 65.09	5 2	ind half: 7	-13 53.	8% G:	imc:	20-33		50.6%						

Score by periods	1st	2nd	Total
Valparaiso	39	32	71
Western Ky.	49	34	83

Game #5 Wednesday, Nov. 21, 2018 Valpo 75, SIUE 70 (ot)

Official Basketball Box Score — Game Totals — Final Statistics SIUE vs Valparaiso 11/21/18 7:02 p.m. at Valparaiso, Ind. (ARC)

			Total	3-Ptr		Rel	boun	ds							
MA	Player		FG-FGA	FG-FGA	FT-FTA	Off	Def	Tot	PF	TP	A	ТО	Blk	Stl	Min
30	Anselm Uzuegbunem	f	2-4	0-1	2-4	4	2	6	- 4	6	2	0	0	0	23
32	Brandon Jackson	f	3-5	0-0	3-4	3	4	7	5	9	0	4	0	0	31
05	Tyrese Williford	g	10-17	1-4	3-5	3	- 1	4	2	24	4	7	0	- 1	40-
15	David McFarland	8	1-5	0-2	0-0	0	4	4	- 4	2	0	0	0	0	19
24	Cameron Williams	8	10-18	2-8	0-2	- 0	2	2	2	22	0	2	0	4	39
00	Treavon Martin		0-1	0-0	0-0	0	3	3	5	0	1	1	- 1	- 1	15
01	D.J. Jackson		0-1	0-0	0-0	0	- 1	- 1	- 0	0	0	0	0	0	- 4
03	Daniel Kinchen		1-4	1-3	0-0	0	- 1	- 1	0	3	1	1	0	0	19
10	Bill Awet		1-1	0-0	0-0	- 0	0	0	1	2	0	0	0	0	1
13	Christian Ellis		1-3	0-0	0-0	0	7	7	2	2	1	0	0	0	17
23	Elochukwu Eze		0-0	0-0	0-0	- 0	0	0	1	0	0	0	0	0	3
25	Jaylen McCov		0-4	0-3	0-0	1	- 1	2	1	0	1	0	0	- 1	13
	Team					2	0	2							
	Totals		29-63	4-21	8-15	13	26	39	27	70	10	15	1	7	224
	FG % 1st Half: 14-28 50.0%				3% OT:	1-6		16.75		Game:	29-6		46.05		Deadball
	3FG % 1st Half: 1-9 11.1%				.0% OT:	0-2		0.05		Game:	4-2		19.05		Rebound
	FT % 1st Half: 4-6 66.7%	2	ind half: 4	4-9 44	.4% OT:	0-0		0.0%	6	Game:	8-1	5	53.35	6	4

Valparaiso 75 • 3-2

			LOGI	3-1-0		. rec	DOULS	us .							
AN	Player		FG-FGA	FG-FGA	FT-FTA	Off	Def	Tot	PF	TP	A	TO	Blk	Stl	Min
21	Derrik Smits	c	5-8	0-0	0-3	3	5	8	3	10	1	0	- 1	-0	33
00	Javon Freeman	8	4-11	0-3	3-6	3	3	6	2	11	4	4	0	2	37
02	Deion Lavender	8	3-7	2-4	2-4	1	8	9	1	10	2	2	0	0	41
64	Bakari Evelyn	g	5-8	1-3	5-6	- 0	0	- 0	3	16	3	1	0	-1	33
35	Ryan Fazekas	g	2-5	2-3	4-4	1	4	5	5	10	1	1	0	0	21
03	Daniel Sackey		1-5	1-2	0-0	- 0	- 1	- 1	0	3	0	0	0	0	8
05	Markus Golder		3-6	0-1	2-2	3	2	5	1	8	3	3	- 1	2	33
23	Mileek McMillan		1-2	0-1	4-6	- 0	0	- 0	1	6	0	1	0	0	11
33	John Kiser		0-1	0-0	1-2	- 0	0	- 0	1	1	0	1	1	0	8
	Team					- 1	- 1	2							
	Totals		24-53	6-17	21-33	12	24	36	17	75	14	13	3	5	225
	FG % 1st Half: 10-22	45.5% 2	and half: 12	2-25 48.	0% OT:	2-6		33.35	6	Game:	24-	53	45.3%		Deadball
	3FG % 1st Half: 3-8			1-9 33.		0-0		0.05		Game:	6-1		35.3%		kbounds
	FT % 1st Half: 8-14	57.1% 2	and half: 10	l-15 66.	7% OT:	3-4		75.09	6	Game:	21-	33	63.6%	6	3

Score by periods	1st	2nd	OT	Total
SIUE	33	35	2	70
Valparaiso	31	37	7	75





2018-19

Men's Basketball Game Notes

Contact: AARON LEAVITT Aaron.Leavitt@valpo.edu

Office: 219.464.6953 Cell: 219.476.6680 www.valpoathletics.com Valpo Sports Media Relations Athletics-Recreation Center 1009 Union Street Valparaiso IN 46383

Game #6 **Saturday, Nov. 24, 2018** West Virginia 88, Valpo 76

Valparaiso vs West Virginia 11/24/18 2:00 p.m. at WVU Coliseum, Morgantown, W.Va. Valparaiso 76 • 3-3

			Total	3-Ptr		Re	bouni	ds							
w	Player		FG-FGA	FG-FGA	FT-FTA	Off	Def	Tot	PF	TP	A	то	Blk	Stl	Min
35	Ryan Fazekas	ſ	5-6	3-4	2-3	- 0	- 0	0	3	15	2	- 0	- 0	0	29
21	Derrik Smits	c	9-12	0-0	2-3	- 1	6	7	2	20	0	6	5	0	34
00	Javon Freeman		3.9	1-3	2-3	2	0	2	4	9	1	2	0	2	24
02	Deion Lavender		2-5	1-2	0-0	- 0	6	6	2	5	10	0	0	1	33
04	Bakari Evelyn		4-11	2-6	0.0	- 1	3	4	2	10	- 4	2	1	0	32
03	Daniel Sackey		1-2	0.0	0-0	- 0	0	0	- 0	2	2	0	0	0	12
05	Markus Golder		5-8	2-4	1-1	1	4	5	3	13	0	3	0	0	26
23	Mileek McMillan		1-3	0-1	0-0	- 1	2	3	3	2	0	1	0	0	6
33	John Kiser		0.0	0.0	0.0	- 0	0	0	- 1	- 0	- 0	- 0	0	0	4
	Team					- 0	1	1							
	Totals		30-56	9-20	7-10	6	22	28	20	76	19	14	6	3	200
				5-27 59.			30-56		53.6%						Deadhal
	3FG % 1st Half: 3-9 3	3.3% 2	nd half: 6	-11 54.	5% Ga	imc:	9-20		45.0%						Rebound

		Total	3-Ptr		Re	bouni	ls							
w	Player	FG-FGA	FG-FGA	FT-FTA	Off	Def	Tot	PF	TP	A	TO	Blk	Stl	Min
5	West, Lamont	 4-7	1-3	2-3	3	3	6	- 1	11	3	2	- 0	- 0	28
3	Ahmad, Esa	 12-15	1-1	5-6	- 4	0	4	2	30	2	1	0	2	29
0	Konate, Sagaba	 9-15	5-8	3-3	2	- 8	10	2	26	2	0	0	1	23
2	Knapper, Brandon	1-4	0.0	0-0	- 0	3	3	0	2	7	2	0	- 0	27
4	Harler, Chase	1-3	0-1	1-1	0	0	0	3	3	0	0	0	1	20
5	McCabe, Jordan	0.5	0-2	1-2	0	0	0	1	- 1	2	0	0	- 0	18
0	Haley, Jermaine	2-4	0.0	0-0	2	4	6	- 1	- 4	1	0	0	2	17
1	Matthews Jr., Emmitt	1-5	0-2	3-4	2	3	5	- 1	5	0	1	1	- 0	21
2	Gordon, Andrew	2-4	0.0	2-3	0	0	0	0	6	0	1	0	- 0	8
1	Routt, Logan	0-3	0.0	0-0	0	0	0	0	0	0	0	1	- 0	9
	Team				1	0	1							
	Totals	32-65	7-17	17-22	14	21	35	11	88	17	7	2	- 6	200

Score by periods	1st	2nd	Total
Valparaiso	36	40	76
West Virginia	39	49	88

	In	Off	2nd	Fast	
Points	Paint	T/O	Chance	Break	Bench
VALPO	34	8	5	0	17
WVU	36	11	15	6	16

Game #7 Wednesday, Nov. 28, 2018 Valpo 72, UNLV 64

Official Basketball Box Score — Game Totals — Final Statistics Valparaiso vs UNLV 11/28/187:30 p.m. at Las Vegas, Nev. (Thomas & Mack Center)

Valparaiso 72 • 4-3

			Total	3-Ptr		Re	boun	ds							
au	Player		FG-FGA	FG-FGA	FT-FTA	Off	Def	Tot	PF	TP	A	TO	Blk	Stl	Min
21	Derrik Smits		8-16	0.0	4-6	3	9	12	- 4	20	2	3	1	1	31
00	Javon Freeman	8	4-8	1-2	0.0	- 0	2	2	0	9	3	- 1	0	3	32
((2	Deion Lavender	8	4-6	1-3	0.0	- 0	- 4	- 4	1	9	3	4	1	- 4	35
04	Bakari Evelyn	8	2-13	2-7	7-8	-1	0	1	3	13	5	5	0	- 4	32
35	Ryan Fazekas	8	2-10	1-3	0.0	6	3	9	1	5	- 1	3	0	- 0	26
03	Daniel Sackey		0-3	0-1	4-4	- 0	3	3	1	- 4	0		0	0	11
(6	Markus Golder		5-11	0-2	0.0	2	1	3	1	10	2	0	2	- 1	24
14	Jaume Sorolla		1-3	0.0	0.0	3	0	3	2	2	- 0	- 1	0	0	9
	Team					2	2	- 4							
	Totals		26-70	5-18	15-18	17	24	41	13	72	16	17	- 4	13	200
	FG % 1st Half: 14-37 3FG % 1st Half: 1-6						26-70 5-18		37.1% 27.8%						Deadha Reboune
	FT % 1st Half: 2-2	100.0%	2nd half: 1	3-16 81	3% G:	mc	15-18		83.3%						1

			1000	3-14		, ICC	DOGIS	us							
es.	Player		FG-FGA	FG-FGA	FT-FTA	Off	Def	Tot	PF	TP	A	TO	Blk	Stl	Min
10	Shakur Juiston	f	7-15	0-2	0.0	- 4	15	19	3	14	1	5	2	1	37
24	Joel Ntambwe	É	1-2	1-1	2-2	1	2	3	2	5	0	1	1	1	12
34	Cheikh Mbacke Diong	£	2-3	0.0	0.0	- 1	2	3	5	4	- 0	3	3	- 0	20
01	Kris Clyburn	g	4-11	0-2	4-4	2	2	- 4	0	12	- 1	0	0	0	27
(6	Noah Robotham	g	4-11	1-6	1-1	- 0	0	- 0	1	10	5	- 1	0	2	28
03	Amauri Hardy		3-9	1-3	0.0	- 0	1	1	2	7	1	5	0	0	19
13	Bryce Hamilton		2-5	0-2	0.0	- 0	1	1	2	4	- 1	2	0	2	18
14	Tervell Beck		3-4	0.0	0.0	2	1	3	3	6	- 1	4	0	2	21
15	Cheickna Dembele		1-3	0.0	0-2	3	2	5	1	2	- 0	3	1	- 0	11
22	Trey Woodbury		0-1	0-1	0.0	0	1	1	0	0	0	1	0	0	4
30	Jonathan Tchamwa Tch		0-2	0.0	0.0	- 1	0	1	0	0	- 0	0	0	- 0	3
	Team					2	2	- 4							
	Totals	Т	27-66	3-17	7-9	16	29	45	19	64	10	25	7	8	200
	FG % 1st Half: 15-25 60.0%			2-41 29			27-66		90.9%						Deadball
	3FG % 1st Half: 1-3 33.3%					ette:	3-17		17.6%						Rebounds
	FT % 1st Half: 4-4 100.0%	- 2	and half:	5-5 60	.0% Gs	ettoc:	7-9		77.8%						1

Score by periods	1st	2nd	Total
Valparaiso	31	41	72
UNLV	35	29	64

Game #8 Sunday, Dec. 2, 2018 Valpo 82, UC Riverside 73

Official Basketball Box Score -- Game Totals -- Final Statistics UC Riverside vs Valparaiso 12/02/18 1:00 pm at Valparaiso, Ind. (ARC)

				Total	3-Ptr		Re	boun	ds							
NN	Player			FG-FGA	FG-FGA	FT-FTA	Off	Def	Tot	PF	TP	A	TO	Blk	Stl	Min
11	Zac Watson		f	2-4	0-1	3-3	1	2	3	2	7	0	3	- 0	0	22
32	Menno Dijkstra		с	3.9	1-6	2-2	- 0	2	2	2	9	2	1	1	0	20
00	Dragan Elkaz		g	4-5	4-5	0-0	- 0	2	2	2	12	1	0	0	- 0	35
02	Jordan Gilliam		g	3-11	0-1	0-0	2	3	5	2	6	3	2	1	- 4	33
15	Dikymbe Martin		g	8-15	3-6	2-2	- 0	3	3	1	21	3	1	0	- 1	35
10	Ajani Kennedy			2-4	1-1	0-0	1	0	- 1	2	5	0	0	0	1	20
22	Dominick Pickett			2-5	1-3	0.0	5	- 1	6	1	5	1	0	0	- 0	20
25	Callum McRae			2-6	0.0	4-6	- 0	1	1	1	8	1	1	0	0	15
	Team						- 0	- 1	- 1							
	Totals			26-59	10-23	11-13	9	15	24	13	73	11	8	2	6	200
	FG % 1st Half: 12-29	41.4%	2	nd half: 14	1-30 46.	7% G:	mc:	26-59		14.1%						Deadball
	3FG % 1st Half: 3-7	42.9%	2	nd half: 7	-16 43.	8% G:	mc:	10-23	-	3.5%					1	Rebound
	FT % 1st Half: 8-9	88.9%	2	nd half: 3	-4 75:	0% G:	mc:	11-13	- 1	34.6%						2

			Total	3-Ptr		Re	boun.	ds							
**	Player		FG-FGA	FG-FGA	FT-FTA	Off	Def	Tot	PF	TP	A	ТО	Blk	Stl	Min
21	Derrik Smits	c	8-13	0-0	2-4	- 4	2	6	2	18	0	3	1	- 0	27
00	Javon Freeman	g	4-6	0-1	0-0	- 0	- 1	- 1	1	8	3	1	0	- 1	31
02	Deion Lavender	g	6-8	0-2	0-0	- 1	6	7	0	12	7	1	- 0	- 0	31
04	Bakari Evelyn	g	3-6	2-4	2-2	- 0	4	4	1	10	2	3	0	- 0	34
35	Ryan Fazekas	g	5-9	4-6	0-0	1	- 1	2	3	14	0	- 0	- 0	- 0	28
03	Daniel Sackey		0-4	0-1	0-1	- 0	4	4	1	0	- 4	1	0	- 1	17
05	Markus Golder		6-8	3-4	1-1	- 1	- 1	2	1	16	1	0	0	- 0	19
14	Jaume Sorolla		1-1	0-0	0-0	- 0	0	0	2	2	0	1	0	- 0	11
33	John Kiser		0.0	0-0	2-2	- 0	- 1	- 1	-0	2	0	- 0	0	- 0	2
	Team					- 1	- 4	5							
	Totals		33-55	9-18	7-10	- 8	24	32	11	82	17	10	1	2	200
	FG % 1st Half: 18-30 3FG % 1st Half: 6-11 FT % 1st Half: 2-4	54.5% 2	nd half: 3	i-25 60. i-7 42 i-6 83.	9% G:	ime: ime:	33-55 9-18 7-10		50.0% 50.0% 70.0%						Deadbal Rebound 2

Score by periods	1st	2nd	Total
UC Riverside	35	38	73
Valparaiso	44	38	82

Game #9 **Tuesday, Dec. 4, 2018** High Point 55, Valpo 53

Official Basketball Box Score — Game Totals — Final Statistics High Point vs Valparaiso 12/04/18 7:00 pm at Valparaiso, Ind. (ARC)

AV.	Player		FG-FGA	FG-FGA	FT-FTA	Off	Def	Tot	PF	TP	A	то	Blk	Stl	Min
25	Ricky Madison	f	2-6	0-0	0-0	2	6	- 8	- 4	4	- 1	- 0	0	1	29
34	Jordan Whitehead	f	1-4	0-0	0-0	0	5	5	2	2	1	0	1	0	20
01	Brandonn Kamga		7-14	0-3	2-2	- 0	5	5	2	16	3	3	1	2	35
05	Curtis Holland III		1-6	0-2	0-0	0	1	1	3	2	1	4	0	1	26
13	Jahaad Proctor		8-14	0-2	3-4	0	1	1	1	19	0	2	0	1	34
03	Jamal Wright		2-5	1-4	0-0	- 0	1	1	1	5	- 1	1	0	1	20
22	Rob Peterson III		1-3	1-2	0-0	- 0	2	2	2	3	0	0	0	0	13
33	Sam Berlin		0-1	0-0	0-0	1	3	4	1	0	0	1	0	0	6
35	Caden Sanchez		2-3	0-0	0-0	0	3	3	2	4	0	1	1	0	17
	Team					5	2	7							
	Totals		24-56	2-13	5-6	- 8	29	37	18	55	7	12	3	6	200
	FG % 1st Half: 11-28						24-56		42.9%						Deadbal
	3FG % 1st Half: 1-8			1-5 20).		ime:	2-13		15.4%					-	lebound

Valparaiso 53 • 5-4

			Total	3-Ptr		Re	boun	ds							
NV	Player		FG-FGA	FG-FGA	FT-FTA	Off	Def	Tot	PF	TP	A	то	Blk	Stl	Min
21	Derrik Smits	c	4-6	0-0	6-9	5	7	12	2	14	- 0	1	2	1	25
00	Javon Freeman	5	3-10	0-3	3-4	2	5	7	2	9	1	- 1	2	3	39
02	Deion Lavender		2-7	0-3	4-4	- 0	6	6	0	8	4	- 0	0	2	36
04	Bakari Evelyn	5	4-15	1-7	0.0	1	1	2	2	9	3	3	0	0	32
35	Ryan Fazekas		3-7	2-5	0.0	2	2	- 4	2	8	2	1	1	0	28
03	Daniel Sackey		0-2	0-1	0.0	- 0	0	0	0	0	0	- 1	0	0	7
05	Markus Golder		2-7	0-3	1-3	1	1	2	1	5	- 0	1	0	1	19
14	Jaume Sorolla		0-1	0-0	0.0	- 0	2	2	0	0	0	- 1	2	0	14
	Team					1	0	1							
	Totals		18-55	3-22	14-20	12	24	36	9	53	10	9	7	7	200
	FG % 1st Half: 7-24	29.2% 2	nd half: 1	1-31 35.	5% G:	ime:	18-55		2.7%						Deadbal
	3FG % 1st Half: 1-8	12.5% 2	nd half: 2	-14 14.	3% G:	ime:	3-22	1	3.6%					1	leboune

ore by periods	1st	2nd	Total	1	In	Off	2nd	Fas
igh Point	23	32	55	Points	Paint	T/O	Chance	Break
/alnaraiso	24	29	53	HPU VALPO	36	6	10	4

Game #10 Saturday, Dec. 8, 2018 Valpo 82, George Washington 79

Official Basketball Box Score — Game Totals — Final Statistics Valparaiso vs George Washington 12/08/18 4-02 p.m. at Charles E. Smith Center, Washington, DC

Valnaraieo 82 • (6-4)

			Total	3-Ptr		Re	boun	ls							
av	Player		FG-FGA	FG-FGA	FT-FTA	Off	Def	Tot	PF	TP	A	TO	Blk	Stl	Min
21	Derrik Smits	c	4-7	0.0	3-4	3	6	9	3	11	2	2	2	- 0	28
00	Javon Freeman	g	6-11	2-4	1-2	2	5	7	3	15	3	0	0	- 1	35
((2	Deion Lavender	g	1-5	0-1	0.0	- 0	2	2	2	2	10	6	0	2	37
04	Bakari Evelyn	g	10-15	6-9	1-3	- 0	2	2	3	27	- 4	3	0	0	36
35	Ryan Fazekas	g	7-13	6-11	2-2	- 1	7	8	1	22	- 1	0	0	0	36
03	Daniel Sackey		0-0	0.0	0-0	- 0	0	0	0	0	- 0	1	0	0	2
(6	Markus Golder		1-3	0-1	0.0	- 0	0	0	- 0	2	- 0	0	0	0	14
14	Jaume Sorolla		0-0	0.0	0.0	- 0	0	0	- 0	0	0	0	0	0	3
23	Mileek McMillan		1-2	1-1	0.0	- 1	0	- 1	- 0	3	- 1	0	0	2	9
	Team					- 0	0	0							
	Totals		30-56	15-27	7-11	7	22	29	12	82	21	12	2	5	200
				1-24 58			30-56		53.6%						Deadbal
	3FG % 1st Half: 6-13 46	5.2% 2	nd half: 9	-14 64	.3% Ga	enco	15-27		55.6%						Rebound

George Washington 79 • (2-8)

au	Player		FG-FGA	FG-FGA	FT-FTA	Off	Def	Tot	PF	TP	A	TO	Blk	Stl	Min
32	LANGARICA, Javier	f	3-8	1-5	2-3	- 0	- 4	- 4	4	9	2	2	2	1	31
00	MAZZULLA, Justin	g	6-12	0-1	0-1	3	2	5	2	12	7	1	0	3	37
01	NOLAN JR, Terry	g	5-9	2-6	4-10	- 1	- 4	5	1	16	3	1	0	2	39
13	WILLIAMS, DJ	g	5-7	0.0	1-2	- 0	5	5	4	11	0	3	0	2	32
14	JACK, Maceo	g	8-11	4-5	3-3	- 0	- 4	- 4	0	23	2	1	0	0	35
04	WILLIAMS, Justin		2-2	0.0	0.0	- 0	1	1	0	4	1	0	1	1	13
12	BROWN, Shandon		0.0	0.0	0.0	- 0	0	- 0	0	0	- 1	1	0	- 0	4
15	OFFURUM, Mezie		2-4	0-1	0.0	- 0	1	1	2	4	1	1	0	0	9
	Team					- 0	1	1							
	Totals		31-53	7-18	10-19	- 4	22	26	13	79	17	10	3	9	200
	FG % 1st Half: 18-27 66.7% 3FG % 1st Half: 4-9 44.4% ET % 1st Half: 4-6 66.7%	2	nd half:	3-26 50: 3-9 33.	3% Ga		31-53 7-18		8.5%						Deadball Rebounds

re by periods	1st	2nd	Total
uraiso	42	40	82
WILLS CO.	44	35	70
ege Washington	44	33	/9

Game #11 Monday, Dec. 17, 2018 Ball State 77, Valpo 61

Official Basketball Box Score -- Game Totals -- Final Statistics Ball St. vs Valparaiso 12/17/18 7:00 pm at Valparaiso, Ind. (ARC)

Ball St. 77 • 7-4

			Total	3-Ptr		Re	boun	ds							
MW	Player		FG-FGA	FG-FGA	FT-FTA	Off	Def	Tot	PF	TP	A	то	Blk	Stl	Min
14	Kyle Mallers	f	1-4	0-3	0-0	- 0	- 0	0	5	2	0	- 0	- 0	2	26
25	Tahjai Teague	f	6-14	0-2	7-9	6	6	12	3	19	0	- 4	0	2	30
24	Trey Moses	c	5-9	0.0	2-6	- 0	5	5	4	12	- 4	1	0	1	22
00	K.J. Walton	g	8-10	0-0	1-2	2	3	5	0	17	2	0	0	1	33
02	Tayler Persons	g	4-8	2-3	4-4	- 0	5	5	2	14	7	4	0	4	33
03	Josh Thompson		1-5	0-3	0-0	- 1	0	- 1	2	2	3	0	0	- 0	20
05	Ishmael El-Amin		3-5	1-2	1-2	- 0	3	3	1	8	1	0	0	- 0	18
15	Zach Gunn		1-2	1-2	0-0	- 0	3	3	5	3	1	1	0	- 0	18
	Team					- 0	1	- 1							
	Totals		29-57	4-15	15-23	9	26	35	22	77	18	10	0	10	200
	PG % 1st Half: 16-31 3FG % 1st Half: 1-10 FT % 1st Half: 2-3	10.0% 2	nd half: 3	i-26 50: i-5 60: i-20 65:	0% Gs	me:	29-57 4-15 15-23		50.9% 56.7% 55.2%						Deadball Rebound 5

Valnaraiso 61 • 6-5

MW	Player		FG-FGA	FG-FGA	FT-FTA	Off	Def	Tot	PF	TP	A	ТО	Blk	Stl	Min
21	Derrik Smits	c	1-2	0-0	0-0	- 0	1	- 1	4	2	0	3	0	- 0	9
00	Javon Freeman	g	1-6	0-2	5-7	- 1	3	4	3	7	1	2	0	2	36
02	Deion Lavender	8	3-5	0-0	2-2	- 0	1	- 1	-0	8	2	3	0	- 0	20
64	Bakari Evelyn	g	2-7	0-3	0-0	- 0	3	3	1	- 4	1	1	0	- 0	23
35	Ryan Fazekas	g	5-14	1-9	8-9	- 1	4	5	3	19	1	2	0	0	37
03	Daniel Sackey		2-4	0-0	0-1	- 0	1	- 1	0	- 4	3	5	0	- 0	15
05	Markus Golder		5-7	2-2	2-3	2	2	4	3	14	0	1	1	1	29
14	Jaume Sorolla		1-5	0-0	1-1	2	4	6	5	3	1	0	1	1	25
23	Mileek McMillan		0-0	0-0	0-0	- 0	1	- 1	- 1	- 0	0	- 0	0	- 0	- 4
33	John Kiser		0-0	0-0	0-0	- 0	0	0	0	0	0	0	0	0	2
	Team					- 1	0	- 1							
	Totals		20-50	3-16	18-23	7	20	27	20	61	9	17	2	4	200
	FG % 1st Half: 11-29 3FG % 1st Half: 2-10	20.0%	and half: 1		7% G:	ime:	20-50 3-16		40.0% 18.8%						Deadha Reboura 2.2
	FT% 1st Half: 1-2	50.0% 2	and half: 17	-21 81.	ttra Gi	ime:	18-23		78.3%						44

Score by periods	İst	2nd	Total
Ball St.	35	42	77
Valeuraiso	25	36	61







Contact: AARON LEAVITT Aaron.Leavitt@valpo.edu

Office: 219.464.6953 Cell: 219.476.6680 www.valpoathletics.com Valpo Sports Media Relations Athletics-Recreation Center 1009 Union Street Valparaiso IN 46383

Game #12 Wednesday, Dec. 19, 2018 Texas A&M 71, Valpo 49

Official Basketball Box Score — Game Totals — Final Statistics Valparaiso vs Texas A&M 12/19/18 7:31 PM at Reed Arena, College Station, Texas Total 3-Ptr Rebounds
FG-FGA FG-FGA FT-FTA Off Def Tot PF TP A TO Blk Stl Min

ANT	Player		_	PG-PGA	PO-POA	FI-FIA	OII	Det	1 ot	PF	112	$-\alpha$	10	DIK	Sti	Min	
00	Javon Freeman			4-8	0-3	1-2	2	2	4	- 4	9	0	3	- 0	0	25	
02	Deion Lavender			1-7	0-1	2-2	0	4	4	1	4	4	2	0	1	29	
04	Bakari Evelyn			2-9	2-9	4-6	0	1	1	- 4	10	2	- 6	0	0	31	
21	Derrik Smits			4-7	0-0	0.0	1	5	6	1	8	- 1	- 1	1	2	26	
35	Ryan Fazekas			2-5	0-3	0-0	1	0	1	- 4	4	3	0	0	0	25	
03	Daniel Sackey			0-2	0-1	0.0	0	1	1	0	0	- 1	- 1	0	1	14	
05	Markus Golder			2-8	0-3	0-0	- 0	3	3	1	- 4	- 1	2	0	- 1	24	
12	Langston Stalling			0-0	0-0	0.0	0	1	1	0	0	0	0	0	0	2	
14	Jaume Sorolla			1-2	0-0	0-0	1	2	3	- 4	2	0	1	0	- 3	10	
23	Mileek McMillan			2-5	1-2	1-2	1	0	1	1	6	0	0	0	0	10	
33	John Kiser			0-0	0-0	2-2	- 0	1	1	0	2	0	0	0	0	4	
	Team						3	1	4								
	Totals		Т	18-53	3-22	10-14	9	21	30	20	49	12	16	1	8	200	
	FG % 1st Half: 7-24	29.2%	2n	d half: 1:	1-29 37	.9% G	ame:	18-53		34.0%						Deadball	
	3FG % 1st Half: 2-10	20.0%					ame:	3-22		13.6%						Rebounds	
	FT% 1st Half: 2-2	100.0%	20	d half: 8	-12 66	.7% G	ame:	10-14		71.4%						2	

			Total	3-Ptr		Rel	bouni	ls							
ere.	Player		FG-FGA	FG-FGA	FT-FTA	Off	Def	Tot	PF	TP	A	TO	Blk	Stl	Min
01	Flagg,Savion		0-3	0-3	0-0	2	2	- 4	0	- 0	0	2	0	2	23
02	Starks,TJ		2-8	1-4	1-1	- 0	4	4	2	6	- 1	3	0	0	17
11	Mitchell,Wendell		3-8	2-5	0-0	0	9	9	3	8	5	2	0	3	33
13	Mahan,Brandon		7-10	4-7	2-3	0	1	1	1	20	2	0	0	2	31
21	Mekowulu,Christian		8-9	1-1	3-7	3	1	4	0	20	- 1	1	2	0	25
00	Chandler, Jay Jay		1-4	0-1	3-4	1	- 4	5	4	5	2	- 1	0	1	18
04	French,Mark		0-0	0-0	0-0	- 0	0	0	0	- 0	- 1	0	0	0	2
05	Walker, Zachary		0-1	0-1	0-0	0	0	0	θ	0	0	0	0	0	1
12	Collins,Chris		0-2	0-2	0-0	- 0	0	0	2	0	0	0	0	0	11
20)	Brown,John		0-0	0-0	0-0	0	0	0	0	0	0	0	0	0	1
24	Walker, John		2-4	1-2	1-3	1	1	2	2	6	0	3	0	0	23
32	Nebo,Josh		3-4	0-0	0-0	2	5	7	1	6	- 1	4	3	0	15
	Team					1	1	2							
	Totals		26-53	9-26	10-18	10	28	38	15	71	13	16	5	8	200
	FG % 1st Half: 12-26	46.2% 2	nd half: 1-	1-27 51.	9% Ga	ime: 3	26-53	-	9.1%						Deadbal
	3FG % 1st Half: 3-10						9-26		4.6%					- 1	Rebound

Score by periods	1st	2nd	Total
Valparaiso	18	31	49
Texas A&M	34	37	71

Game #13 Saturday, Dec. 29, 2018 Valpo 97, Purdue Northwest 61

				Total	3-Ptr			Rel	bounc	ls							
nu.	Player			FG-FGA	FG-FG/	FT-F1	fa c)ff	Def	Tot	PF	TP	Α	то	BIk	Stl	Min
12	Durante Lee		£	1-2	0-1	3-4		1	0	- 1	3	5	0	- 0	0	- 0	13
13	Anthony Barnard		£	4-11	0-0	0-2		1	4	5	1	8	2	0	0	- 0	24
23	Lukas Vilkovsky		£	1-2	0-1	0-0		0	- 1	- 1	- 1	2	1	0	0	- 0	16
04	Richard Robertson		g	5-9	3-4	0-0		1	- 1	2	2	13	1	4	0	- 1	19
21	Timothy Gilmore		g	1-5	1-3	2-3		1	3	4	1	5	0	- 1	0	- 0	19
01	Chase Rankin			0-1	0-0	0-0		0	0	0	3	0	0	2	0	- 0	12
02	Gregory Boyle			0-2	0-2	0-0		0	0	- 0	- 0	0	4	3	- 1	- 1	14
03	Chandler Spring			5-8	5-8	0-0		1	- 1	2	3	15	2	1	0	- 0	17
10	Dean Tate			0-8	0-3	0-0		0	0	0	2	0	3	2	0	- 0	19
11	Franklin Nunn			1-4	0-2	1-2		0	0	0	0	3	0	0	0	- 0	7
15	Mike Vukas			0.0	0-0	0-0		0	0	- 0	- 0	0	0	0	0	- 1	3
22	Ronald Karenzi			1-4	0-0	1-3	- 1	1	2	3	2	3	0	0	0	2	19
24	Brennon Palmer			1-2	0-0	0-0		1	3	4	2	2	0	1	0	- 1	11
32	Brennan Schofield			2-5	0-2	1-1		0	- 1	- 1	1	5	0	0	0	- 0	7
	Team							2	- 1	3							
	Totals			22-63	9-26	8-15	5	9	17	26	21	61	13	14	- 1	6	200
	FG % 1st Half: 10-31	32.3%	2	nd half: 12	-32 3	7.5%	Game	= :	22-63		34.9%						Deadball
	3FG % 1st Half: 4-12 FT % 1st Half: 5-8	33.3%				5.7% 2.9%	Game		9-26		34.6%					1	Rebound

a	paraiso 97 • 7-6														
			Total	3-Ptr		Ro	boun	ds							
	Player		FG-FG.	A FG-FGA	FT-FTA	Off	Def	Tot	PF	TP	A	TO	Blk	Stl	Min
	Markus Golder		f 7-13	1-3	3-4	3	3	- 6	1	18	3	2	0	3	27
	Dernik Smits		c 5-5	0-0	0-0	- 0	- 1	- 1	4	10	1	0	4	- 1	11
	Javon Freeman		g 6-10	1-3	2-2	3	4	7	2	15	4	- 1	0	- 1	27
	Daniel Sackey		g 2-4	0-1	1-2	- 0	4	4	1	5	6	3	0	2	27
	Ryan Fazekas		g 7-12	5-9	0-0	- 1	4	5	0	19	3	0	0	0	25
	Deion Lavender		1-1	0-0	5-6	0	3	3	0	7	5	0	0	0	23
	Langston Stalling		0-3	0-0	0-0	- 0	0	0	2	0	0	0	0	0	5
	Jaume Sorolla		5-11	0-0	1-4	5	4	9	2	11	2	2	2	0	23
	Mileek McMillan		2-4	1-2	4-6	2	4	- 6	0	9	θ	3	0	0	13
	John Kiser		1-1	0-0	1-2	- 1	5	6	1	3	1	1	0	2	15
	Team					- 0	3	3							
	Totals		36-64	8-18	17-26	15	35	50	13	97	25	12	6	9	200
	FG % 1st Half: 17-33	51.5%	2nd half:	19-31 61.	3% G:	umc:	36-64		6.3%						Deadbo
	3FG % 1st Half: 3-8	37.5%	2nd half:			ume:	8-18		4.4%					1	teboun
	FT % 1st Half: 11-17	64.7%	2nd half:	6-9 66	.7% G:	umc:	17-26	- (5.4%						5

Score by periods	1st	2nd	Total
Purdue Northwest	29	32	61
Valruraiso	48	49	97

Game #15 Saturday, Jan. 5, 2019 Valpo 82, Missouri State 66

Valparaiso vs Missouri State 01/05/19 1:05 p.m. at JQH Arena, Springfield, Mo.

			Total	3-Ptr		Re	bouni	ls							
AVF	Player		FG-FGA	FG-FGA	FT-FTA	Off	Def	Tot	PF	TP	A	то	Blk	Stl	Min
35	Ryan Fazekas	- 1	6-14	6-11	0-0	- 0	3	3	3	18	0	1	0	- 0	30
21	Derrik Smits	c	4-6	0.0	2-5	3	4	7	2	10	1	0	0	- 0	18
00	Javon Freeman		3.9	1-2	2-2	1	3	4	2	9	2	2	0	2	25
03	Daniel Sackey	8	1-2	1-1	0.0	0	2	2	1	3	3	- 4	0	1	15
05	Markus Golder		4-6	1-2	2-3	0	3	3	4	11	2	2	0	- 0	18
02	Deion Lavender		3-7	0-1	1-2	- 1	9	10	1	- 7	5	0	0	- 0	32
04	Bakari Evelyn		3-5	3-5	4-4	- 0	2	2	0	13	3	2	0	- 0	22
12	Langston Stalling		0-1	0-1	0.0	- 0	0	0	0	0	0	0	0	0	2
14	Jaume Sorolla		4-5	0.0	1-2	1	5	6	4	9	1	1	1	- 0	20
23	Mileek McMillan		0-1	0-1	0.0	- 0	2	2	2	0	0	1	0	- 0	6
33	John Kiser		1-1	0.0	0-0	1	1	2	3	2	2	0	0	- 0	12
	Team					2	0	2							
	Totals		29-57	12-24	12-18	9	34	43	22	82	19	13	1	3	200
	FG % 1st Half: 17-32			2-25 48.			29-57		60.9%						Deadhal
	3FG % 1st Half: 5-12			-12 58.			12-24		60.0%					1	Rebound
	FT % 1st Half: 7-9	77.8% 2	and half:	5-9 55.	.6% Ga	imc:	12-18	- (6.7%						- 3

				Total	3-Ptr		Ro	bouni	ls							
**	Player			FG-FGA	FG-FGA	FT-FTA	Off	Def	Tot	PF	TP	A	TO	Blk	Stl	Min
23	Kabir Mohammed		í	5-9	0-1	3-3	3	5	8	3	13	0	- 0	2	0	22
30	Tulio Da Silva		£	4-8	0-2	0-2	1	3	- 4	4	8	0	0	0	2	19
00	Josh Webster		8	1-5	0-2	0-0	2	2	4	0	2	- 3	0	0	1	31
11	Jarred Dixon		8	7-18	1-6	8-9	3	1	4	1	23	2	0	0	2	35
20)	Ryan Kreklow		8	1-6	1-6	1-4	0	3	3	3	4	- 4	1	0	0	34
01	Keandre Cook			2-6	1-3	1-2	0	1	1	1	6	0	2	0	0	13
15	Jan Wojcik			1-3	1-3	0-0	1	4	5	3	3	1	2	3	0	20
21	Ross Owens			0.0	0.0	0.0	0	0	0	0	0	0	0	0	0	2
25	Darian Scott			0.0	0.0	0-0	- 0	0	0	0	- 0	0	0	0	0	3
34	Jared Ridder			2-8	2-6	1-2	1	2	3	0	7	0	- 1	1	0	21
	Team						- 0	- 0	0							
	Totals			23-63	6-29	14-22	11	21	32	15	66	10	6	6	5	200
	FG % 1st Half: 9-29	31.0%	2	nd half: 14	1-34 41	.2% Go	ımc:	23-63		6.5%						Deadhall
	3FG % 1st Half: 2-16	12.5%	2	nd half: 4	-13 30	.8% Ga	imc:	6-29	- 3	0.7%						Rebound
	FT % 1st Half: 4-6	66.7%	2	nd half: 10)-16 62	.5% Ga	imc:	14-22		3.6%						3,1

Score by periods	1st	2nd	Total		In	Off	2nd
Valparaiso	46	36	82	Points VALPO	Paint 32	T/O 10	Chane 14
Missouri State	24	42	66	MSU	32	18	13

| In Off 2nd Fast | Points | Points | T/O | Chance | Break | Bench | VALPO | 22 | 17 | 10 | 9 | 14 | TAMU | 30 | 25 | 6 | 10 | 17 |

Game #16 Tuesday, Jan. 8, 2019 Valpo 61, Bradley 50

Official Basketball Box Score — Game Totals — Final Sta Bradley vs Valparaiso 01/08/19 7:00 pm at Valparaiso, Ind. (ARC)

Bradley 50 • 8-8

			Total	3-Ptr			bound	s							
**	Player		FG-FGA	FG-FGA	FT-FTA	Off	Def '	Tot	PF	TP	A	TO	Blk	Stl	Min
10	Elijah Childs	f	3-12	0-1	1-2	3	2	5	4	7	- 1	2	2	2	31
12	Koch Bar	c	0-1	0-0	0-0	- 1	1	2	0	0	0	0	- 1	- 0	15
02	Luqman Lundy	g	2-4	0-0	0-1	0	0	0	1	4	2	- 1	0	1	16
05	Darrell Brown	g	6-18	1-5	1-1	- 1	2	3	4	14	1	5	0	2	34
23	Dwayne Lautier-Ogunl	g	1-4	1-2	8-8	0	9	9	1	11	3	- 1	0	3	38
01	Ari Boya		1-2	0-0	0-1	- 1	1	2	1	2	0	- 1	0	- 0	8
04	Armon Brummett		0-0	0-0	0-0	0	0	0	0	0	0	0	0	- 0	1
13	Luuk van Bree		4-6	3-5	1-1	0	1	1	3	12	0	- 1	0	- 0	24
25	Nate Kennell		0-6	0-3	0-0	0	4	4	2	0	0	- 1	0	- 1	24
35	Jayden Hodgson		0-2	0-2	0-0	0	0	0	0	0	0	- 1	0	- 0	9
	Team					3	0	3				- 1			
	Totals		17-55	5-18	11-14	9	20	29	16	50	- 7	14	3	9	200
	FG % 1st Half: 6-27 22.25		and half: 11	. 1.78 39	3% Ga	mc .	17-55		0.9%						Deadball
	FG % for Hull: 6-27 22.25 3FG % for Hull: 2.9 22.25						5.18		7.8%						Rebounds
	FT% 1st Half: 4-6 66.75		and half:	7-8 87.	5% Gs	mc:	11-14	7	8.6%						1,1
Val	paraiso 61 • 10-6														
			Total	3-Ptr			bound	8							
**	Player		FG-FGA	FG-FGA	FT-FTA	Off	Def '	Tot	PF	TP	A	TO	Blk	Stl	Min
05	Markus Golder	f	3-8	1-4	2-3	1	7	8	3	9	1	- 4	0	- 0	30
21	Dernik Smits	c	3-5	0-0	0-1	0	1	1	4	6	1	2	- 1	1	15
00	Javon Freeman	g	7-10	1-3	2-2	0	2	2	1	17	0	- 1	- 1	3	26
03	Daniel Sackey	8	1-3	1-1	0-0	0	3	3	2	3	6	2	0	1	21
35	Ryan Fazekas	g	1-2	1-1	0-0	- 1	1	2	0	3	0	0	0	- 0	7
02	Deion Lavender		4-8	0-3	0-1	0	5	5	1	8	5	- 1	0	2	28
04	Bakari Evelyn		2-6	2-5	0-0	0	4	4	1	6	3	2	- 1	- 0	27
14	Jaume Sorolla		2-3	1-1	1-2	0	3	3	3	6	2	- 1	0	- 0	22
23	Mileek McMillan		1-2	1-2	0-0	2	2	4	2	3	0	0	0	- 0	10
33	John Kiser		0-2	0-2	0-0	0	0	0	1	θ	0	- 1	0	- 1	14
	Team					3	3	6				4			
	Totals		24-49	8-22	5-9	- 7	31	38	18	61	18	18	3	8	200
	FG % 1st Half: 13-26 50.09		Not half 11	. 23 47	8% G:	enc:	24-49		9.0%						Desdell
	FG % for Helf 4.11 36.45						8-22		6.4%						Rebounds
	FT% 1st Half: 1-3 33.35					enc:	5-9		5.6%						1
	ials: Jeb Hartness, Ed Crenshaw, Joe														
	nical fouls: Bradley-None. Valparaise)-ivone													
A LOUGE	MARINE AUGUS														
Scor	e by periods	1st	2nd T	otal					In	Of		2nd	Fr		
Brad	ley	18	32	50			Points BU		Paint 22	T/0		Chance 0		eak 0	Bench 14
Valo	araiso	31	30	61					30			0			
							VALPO			11			1		23

Game #14 Wednesday, Jan. 2, 2019 Valpo 58, Illinois State 56

Illinois St. vs Valparaiso 01/02/19 7:00 pm at Valparaiso, Ind. (ARC) FG % 1st Half: 11-28 39.3% 3FG % 1st Half: 4-12 33.3% FT % 1st Half: 0-0 0.0% 0-1 0-2 0-2 4-8 0-0 2-5 0-0 0-0 FG % 1st Half: 11-26 42.3% 2nd half: 9-27 33.3% 3FG % 1st Half: 2-7 28.6% 2nd half: 5-14 35.7% FT % 1st Half: 2-4 50.0% 2nd half: 9-16 56.3%

Score by periods	1st	2nd	Total
Illinois St.	26	30	56
Valparaiso	26	32	58

Largest lead - ILS by 12 2nd-11:50, VALPO by 4 1st-06:48.
ILS led for 26:53, VALPO led for 09:11, Game, was tind for 03:51

Game #17 Saturday, Jan. 12, 2019 Valpo 65, Southern Illinois 61

			Total	3-Ptr		Re	bound	ls							
ww	Player		FG-FGA	FG-FGA	FT-FTA	Off	Def	Tot	PF	TP	A	то	Blk	Stl	Min
00	Javon Freeman		4-7	2-3	1-2	- 1	5	6	1	11	3	1	1	2	35
03	Daniel Sackey		2-3	0-1	0-0	- 0	- 1	1	2	4	2	1	0	1	17
05	Markus Golder		5-12	0-2	0-1	2	- 1	3	2	10	3	0	0	2	33
21	Derrik Smits		4-7	0-0	8-9	2	6	8	3	16	1	0	1	1	26
33	John Kiser		2-4	1-3	0.0	- 0	- 1	- 1	0	5	0	0	0	- 0	13
02	Deion Lavender		4-7	0-0	1-1	0	3	3	0	9	4	2	0	- 1	25
04	Bakari Evelyn		1-7	1-5	0.0	- 0	- 1	- 1	1	3	0	1	- 1	- 0	28
14	Jaume Sorolla		3-4	0-0	1-2	- 1	0	1	2	7	0	1	1	0	14
23	Mileek McMillan		0-1	0-1	0.0	- 1	- 1	2	4	0	0	0	0	- 0	9
	Team					0	2	2				- 1			
	Totals		25-52	4-15	11-15	- 7	21	28	15	65	13	7	4	7	200
	FG % 1st Half: 13-27 48.1	% 2	nd half: 12	2-25 48:	0% G:	ime:	25-52	4	8.1%						Deadbal
	3FG % 1st Half: 2-8 25.0	% 2	nd half: 2	2.7 28.	6% G:	imc:	4-15	- 2	6.7%					- 1	Rebound
	FT % 1st Half: 4-5 80.0	% 2	nd half: 7	-10 70:	0% G:	imc:	11-15	7	3.3%						1

So	uthern Illinois 61 • 9-8,	2-2 MVC													
			Total	3-Ptr		Re	bounc	ls							
**	Player		FG-FGA	FG-FGA	FT-FTA	Off	Def	Tot	PF	TP	A	ТО	Blk	Stl	Min
33	Pippen,Kavion	с	10-19	1-2	2-3	3	5	8	3	23	2	5	2	- 1	32
64	McGill,Eric	g	0.3	0-1	0-0	- 1	3	4	3	0	1	1	0	2	20
10	Cook,Aaron	g	3-8	2-5	0.0	- 0	3	3	0	8	6	3	0	- 1	33
13	Lloyd,Sean	g	2-5	1-1	0-0	0	2	2	1	5	0	0	0	0	26
22	Fletcher,Armon	g	5-13	2-5	1-2	- 6	4	10	2	13	1	0	- 1	- 1	37
03	Bartley, Marcus		1-6	1-5	0-0	θ	4	- 4	3	3	3	0	0	2	24
05	Beane,Darius		2-6	0-1	0-2	- 7	- 1	8	0	- 4	1	1	0	-0	20
24	Stradnieks,Rudy		2-4	1-2	0-0	- 1	0	- 1	2	5	0	0	1	0	4
40	Bol,Thik		0-1	0-0	0.0	- 1	1	2	0	0	0	2	0	0	4
	Team					3	0	3				- 1			
	Totals		25-65	8-22	3-7	22	23	45	14	61	14	13	4	7	200
	FG % 1st Half: 11-31			1-34 41.			25-65		8.5%						Deadball
	3FG % 1st Half: 3-9					ime:	8-22		6.4%						icbounds 1
	FT % 1st Half: 0-0	0.0% 2	nd half: 3	-7 42	9% Ga	imc:	3-7	- 4	2.9%						

Score by periods	1st	2nd	Total
Valparaiso	32	33	65
Southern Illinois	25	36	61



2018-19

Men's Basketball Game Notes

Contact: AARON LEAVITT Aaron.Leavitt@valpo.edu

Office: 219.464.6953 **Cell:** 219.476.6680 www.valpoathletics.com Valpo Sports Media Relations Athletics-Recreation Center 1009 Union Street Valparaiso IN 46383

Game #18 Tuesday, Jan. 15, 2019 Loyola 71, Valpo 54

Official Basketball Box Score — Game Totals — Final Statistics Valparaiso vs Loyola Chicago 01/15/19 7:00 p.m. at Gentile Arena - Chicago, III.

			Total	3-Ptr		Re	boun	ls							
AVF.	Player		FG-FGA	FG-FGA	FT-FTA	Off	Def	Tot	PF	TP	Α	TO	Blk	Stl	Min
33	John Kiser	- 6	0-1	0-1	0-0	- 0	1	- 1	4	- 0	- 1	- 0	0	1	18
21	Derrik Smits	c	2-3	0-0	4-4	0	1	- 1	4	8	3	2	1	0	19
00	Javon Freeman	8	3-9	1-5	1-3	1	3	- 4	1	8	2	3	0	0	31
13	Daniel Sackey	8	2-6	1-1	2-2	- 0	2	2	1	7	0	- 1	0	0	31
)5	Markus Golder	8	6-8	3-5	1-2	1	3	4	3	16	0	1	0	1	33
12	Deion Lavender		2-4	0-0	0-0	- 0	4	4	0	- 4	2	5	0	2	21
)4	Bakari Evelyn		0-2	0-1	0-0	- 0	1	1	0	- 0	0	0	0	0	12
14	Jaume Sorolla		1-2	0-0	0-0	1	2	3	0	2	0	- 1	3	0	21
23	Mileek McMillan		1-5	1-5	6-6	- 0	1	- 1	1	9	0	- 1	0	0	14
	Team					- 0	0	0							
	Totals		17-40	6-18	14-17	- 3	18	21	14	54	8	14	- 4	4	200
	FG % 1st Half: 10-20 50.0%	2	nd half: 7	-20 35.	0% Ga	ime:	17-40		42.5%						Deadbal
	3FG % 1st Half: 2-7 28.6%	2	nd half: 4	-11 36.	4% G:	imc:	6-18		33.3%						Rebound

Loyola	Chicago	71	٠	11-7	(4-1)	MV	C

			Total	3-Ptr		Re	boune	ds							
w	Player		FG-FGA	FG-FGA	FT-FTA	Off	Def	Tot	PF	TP	A	TO	Blk	Stl	Min
90	Uguak, Aher	ſ	3-5	0-0	6-6	1	3	4	1	12	3	0	0	1	26
25	Krutwig, Cameron	c	5-10	0-0	2-2	1	4	5	3	12	2	2	0	1	28
1	Williamson, Lucas		3-5	2-4	3-6	1	6	7	0	11	3	2	0	2	34
)5	Townes, Marques	8	4-10	1-3	2-3	- 0	2	2	2	11	2	1	0	1	34
13	Custer, Clayton	8	4-8	1-3	2-2	0	1	1	3	11	3	3	0	1	32
12	Baughman, Jake		0-0	0-0	0.0	- 0	0	0	0	- 0	0	0	0	0	0+
)4	Skokna, Bruno		0-1	0-0	0-0	0	0	- 0	1	0	0	1	0	0	5
12	Negron, Christian		0-0	0-0	0-0	0	0	0	0	0	0	0	0	0	4
22	Bujdoso, Isaiah		0-0	0-0	0-0	0	0	- 0	2	0	0	0	0	0	6
23	Kaifes, Cooper		4-5	4-5	0-0	- 0	5	5	0	12	- 1	0	1	1	23
33	Agunanne, Franklin		1-1	0-0	0-0	- 0	1	1	2	2	- 1	1	0	1	8
15	Alcock, Will		0-0	0-0	0.0	- 0	0	0	0	- 0	0	0	0	0	0+
	Team					1	0	1				- 1			
	Totals		24-45	8-15	15-19	4	22	26	14	71	15	11	1	- 8	200
	FG % 1st Half: 12-26 46.2 3FG % 1st Half: 5-8 62.5 FT % 1st Half: 4-4 100.0	6 2	nd half: 3	1-19 63. 1-7 42. 1-15 73.	9% Ga	ime:	24-45 8-15 15-19		3.3% 3.3% 8.9%						Deadball Rebound

Game #19 Saturday, Jan. 19, 2019 Valpo 75, UNI 66

	II 66 • 8-10 (3-3)															
				Total	3-Ptr		Re	bound	ls							
RH	Player			FG-FGA	FG-FGA	FT-FTA	Off	Def		PF	TP	A	TO	Blk	Stl	λ
34	Luke McDonnell		f	3-8	1-4	6-6	2	3	5	- 4	13	3	2	0	2	
04	AJ Green		g	7-15	1-5	10-10	2	2	- 4	1	25	2	2	0	0	
11	Trae Berhow		g	3-7	2-5	0-0	- 0	- 1	- 1	5	8	0	- 1	0	- 1	
22	Wyatt Lohaus		g	3-6	1-3	0-0	- 0	1	1	1	7	1	1	0	- 1	
24	Isaiah Brown		g	3-6	1-3	0-0	- 0	3	3	3	7	2	2	3	3	
03	Tywhon Pickford			0-0	0-0	1-4	- 1	3	- 4	0	1	- 1	1	0	0	
15	Justin Dahl			1-1	0-0	0-0	- 0	0	0	2	2	0	0	- 1	- 1	
30	Spencer Haldeman			1-5	1-4	0-0	- 0	- 1	1	0	3	2	1	0	1	
	Team						- 1	0	1							
	Totals			21-48	7-24	17-20	6	14	20	16	66	11	10	4	9	2
	FG % 1st Half: 8-19	42.1%		nd half: 1:	5-29 44	8% Ga	mc:	21-48		13.8%						Den
		40.0%					me:	7-24		29.2%						Rebo
		76.9%			7-7 100.			17-20		35.0%						- 2
	John Kiser		f	1-2	1-1	4-4	- 1	5	6	0	7	3	0	0	0	
au	Player			Total	3-Ptr FG-FGA	FT-FTA		bound Def		PF	TP	A	то	Blk	Stl	l »
(6	Markus Golder		f	4-6	1-2	4-4	2	4	6	1	13	1	0	0	2	
33			f													
21	Dernik Smits		¢	9-18	0-0	3-4	4	7	11	3	21	1	5	- 1	0	
			82			0-0		- 1	1	3						
00	Javon Freeman		8.	1-5	0-2		0				2	4	0	0	- 1	
03	Daniel Sackey		g	3-5	1-3	0-0	0	0	0	2	7	-1	- 1	0	0	
((3 ((2	Daniel Sackey Deion Lavender			3-5 2-5	1-3 1-2	0-0 2-2	0	0	3	2	7	1 4	1 3	0	0	
03 02 04	Daniel Sackey Deion Lavender Bakari Evelyn			3-5 2-5 4-8	1-3 1-2 3-6	0-0 2-2 3-5	0 0 1	0 3 1	3	2 4 1	7 7 14	1 4 2	1 3 1	0 0	0	
00 03 02 04 14	Daniel Sackey Deion Lavender Bakari Evelyn Jaume Sorolla			3-5 2-5 4-8 2-2	1-3 1-2 3-6 0-0	0-0 2-2 3-5 0-0	0 0 1 2	0 3 1	3 2 3	2 4 1	7 7 14 4	1 4 2	1 3 1 2	0 0 0 1	0 0 0	
03 02 04	Daniel Sackey Deion Lavender Bakari Evelyn Jaume Sorolla Mileek McMillan			3-5 2-5 4-8	1-3 1-2 3-6	0-0 2-2 3-5	0 0 1 2	0 3 1 1 0	3 2 3 0	2 4 1	7 7 14	1 4 2	1 3 1 2	0 0	0	
03 02 04 14	Daniel Sackey Deion Lavender Bakari Evelyn Jaume Sorolla Mileek McMillan Team			3-5 2-5 4-8 2-2 0-0	1-3 1-2 3-6 0-0 0-0	0-0 2-2 3-5 0-0 0-0	0 1 2 0 2	0 3 1 1 0 0	3 2 3 0 2	2 4 1 1	7 7 14 4 0	1 4 2 1 0	1 3 1 2 1	0 0 0 1	0 0 0 1	
03 02 04 14	Daniel Sackey Deion Lavender Bakari Evelyn Jaume Sorolla Mileek McMillan			3-5 2-5 4-8 2-2	1-3 1-2 3-6 0-0	0-0 2-2 3-5 0-0	0 0 1 2	0 3 1 1 0	3 2 3 0	2 4 1 1	7 7 14 4	1 4 2 1 0	1 3 1 2	0 0 0 1	0 0 0	
03 02 04 14	Daniel Sackey Deion Lavender Bakari Evelyn Jaume Sorolla Mileck McMillan Team Totals	56.5%	g	3-5 2-5 4-8 2-2 0-0	1-3 1-2 3-6 0-0 0-0 7-16	0-0 2-2 3-5 0-0 0-0	0 0 1 2 0 2	0 3 1 1 0 0	3 2 3 0 2	2 4 1 1	7 7 14 4 0	1 4 2 1 0	1 3 1 2 1	0 0 0 1	0 0 0 1 0	2 Desc
63 62 64 14 23	Daniel Sackey Deion Lavender Bakari Evelyn Jaume Sorolla Mileek McMillan Team Totals T6 % 1st Half: 13-23 3FG % 1st Half: 3-8	56.5% 37.5% 87.5%	2 2 2	3-5 2-5 4-8 2-2 0-0 26-51 and half: 13 and half: 4	1-3 1-2 3-6 0-0 0-0 7-16 5-28 46 1-8 50	0-0 2-2 3-5 0-0 0-0 16-19 4% Gi	0 1 2 0 2 12	0 3 1 1 0 0	3 2 3 0 2 34	2 4 1 1 1	7 7 14 4 0	1 4 2 1 0	1 3 1 2 1	0 0 0 1	0 0 0 1 0	Desc Rebo

2018-19 Valparaiso Men's Basketball Valparaiso Combined Team Statistics (as of Jan 19, 2019) All games

RECORD:	OVERALL	HOME	AWAY	NEUTRAL
ALL GAMES	12-7	7-2	4-3	1-2
CONFERENCE	5-1	3-0	2-1	0-0
NON-CONFERENCE	7-6	4-2	2-2	1-2

					Total		3-Poir	nt	F-Thro	W		Rebou	ınds									
##	Player	gp-gs	min	avg	fg-fga	fg%	3fg-fga	3fg%	ft-fta	ft%	off	def	tot	avg	pf	dq	а	to	blk	stl	pts	avg
35	Ryan Fazekas	16-16	425	26.6	67-146	.459	44-100	.440	25-31	.806	20	46	66	4.1	36	1	17	13	1	3	203	12.7
21	Derrik Smits	19-18	436	22.9	96-158	.608	0-1	.000	44-69	.638	38	84	122	6.4	54	1	17	37	24	9	236	12.4
05	Markus Golder	19-7	482	25.4	76-148	.514	20-52	.385	31-44	.705	29	50	79	4.2	36	0	20	27	5	19	203	10.7
00	Javon Freeman	19-19	573	30.2	73-155	.471	16-54	.296	37-55	.673	24	50	74	3.9	38	0	43	29	5	32	199	10.5
04	Bakari Evelyn	18-12	518	28.8	56-163	.344	32-99	.323	30-39	.769	6	35	41	2.3	31	0	49	38	3	10	174	9.7
02	Deion Lavender	19-12	558	29.4	56-109	.514	6-26	.231	28-35	.800	5	84	89	4.7	20	0	93	42	1	21	146	7.7
14	Jaume Sorolla	13-0	201	15.5	22-41	.537	1-1	1.000	6-13	.462	16	25	41	3.2	27	1	7	13	11	6	51	3.9
23	Mileek McMillan	16-1	152	9.5	14-38	.368	6-20	.300	20-28	.714	10	18	28	1.8	31	0	3	11	2	2	54	3.4
03	Daniel Sackey	19-7	276	14.5	20-60	.333	5-20	.250	12-18	.667	0	27	27	1.4	15	0	32	27	0	10	57	3.0
33	John Kiser	16-3	180	11.3	11-20	.550	2-8	.250	10-13	.769	8	24	32	2.0	15	0	10	5	1	5	34	2.1
12	Langston Stalling	5-0	21	4.2	0-7	.000	0-3	.000	4-4	1.000	1	3	4	0.8	3	0	1	0	1	0	4	8.0
01	Micah Bradford	1-0	3	3.0	0-0	.000	0-0	.000	0-0	.000	0	0	0	0.0	0	0	0	1	0	0	0	0.0
	Team										21	24	45					8				
	Total	19	3825		491-1045	.470	132-384	.344	247-349	.708	178	470	648	34.1	306	3	292	251	54	117	1361	71.6
	Opponents	19	3827		472-1091	.433	124-384	.323	210-310	.677	194	439	633	33.3	330	6	233	247	51	134	1278	67.3

TEAM STATISTICS	VALPO	OPP
SCORING	1361	1278
Points per game	71.6	67.3
Scoring margin	+4.4	-
FIELD GOALS-ATT	491-1045	472-1091
Field goal pct	.470	.433
3 POINT FG-ATT	132-384	124-384
3-point FG pct	.344	.323
3-pt FG made per game	6.9	6.5
FREE THROWS-ATT	247-349	210-310
Free throw pct	.708	.677
F-Throws made per game	13.0	11.1
REBOUNDS	648	633
Rebounds per game	34.1	33.3
Rebounding margin	+0.8	-
ASSISTS	292	233
Assists per game	15.4	12.3
TURNOVERS	251	247
Turnovers per game	13.2	13.0
Turnover margin	-0.2	-
Assist/turnover ratio	1.2	0.9
STEALS	117	134
Steals per game	6.2	7.1
BLOCKS	54	51
Blocks per game	2.8	2.7
ATTENDANCE	23703	44917
Home games-Avg/Game	9-2634	7-5404
Neutral site-Avg/Game	-	3-2363

Score by Periods	1st	2nd	OT	Totals
Valparaiso	654	700	7	1361
Opponents	599	677	2	1278

	Date	Opponent		Score	Att.
	11/06/18	CONCORDIA CHICAGO	W	121-65	2098
!	11/15/18	vs Western Ky.	L	71-83	3620
!	11/16/18	vs Monmouth	W	64-53	2830
!	11/18/18	vs Wake Forest	L	63-69	639
	11/21/18	SIUE	Wot	75-70	1940
	11/24/18	at West Virginia	L	76-88	9188
	11/28/18	at UNLV	W	72-64	7587
	12/02/18	UC RIVERSIDE	W	82-73	2112
	12/04/18	HIGH POINT	L	53-55	2479
	12/08/18	at George Washington	W	82-79	2107
	12/17/18	BALL ST.	L	61-77	3636
	12/19/18	at Texas A&M	L	49-71	6684
	12/29/18	PURDUE NORTHWEST	W	97-61	1925
*	01/02/19	ILLINOIS ST.	W	58-56	3818
*	01/05/19	at Missouri State	W	82-66	4179
*	01/08/19	BRADLEY	W	61-50	2535
*	1/12/19	at Southern Illinois	W	65-61	4671
*	01/15/19	at Loyola Chicago	L	54-71	3412
*	01/19/19	UNI	W	75-66	3160

^{! -} Myrtle Beach Invitational (Conway, S.C.)
* - Missouri Valley Conference game

2018-19 Valparaiso Men's Basketball Valparaiso Combined Team Statistics (as of Jan 19, 2019) Conference games only

RECORD:	OVERALL	HOME	AWAY	NEUTRAL
ALL GAMES	5-1	3-0	2-1	0-0
CONFERENCE	5-1	3-0	2-1	0-0
NON-CONFERENCE	0-0	0-0	0-0	0-0

					Total		3-Poi	nt	F-Thr	w	ı	Rebou	ınds									
##	Player	gp-gs	min	avg	fg-fga	fg%	3fg-fga	3fg%	ft-fta	ft%	off	def	tot	avg	pf	dq	а	to	blk	stl	pts	avg
21	Derrik Smits	6-6	128	21.3	26-47	.553	0-1	.000	19-30	.633	12	25	37	6.2	16	0	8	10	4	2	71	11.8
35	Ryan Fazekas	3-3	61	20.3	11-24	.458	11-20	.550	2-2	1.000	2	5	7	2.3	6	0	1	3	0	0	35	11.7
05	Markus Golder	6-6	180	30.0	25-50	.500	7-18	.389	12-18	.667	9	22	31	5.2	17	0	7	9	1	7	69	11.5
00	Javon Freeman	6-6	183	30.5	19-46	.413	5-17	.294	9-13	.692	5	18	23	3.8	9	0	13	9	2	10	52	8.7
04	Bakari Evelyn	6-0	142	23.7	13-38	.342	11-27	.407	7-9	.778	1	11	12	2.0	5	0	9	8	2	2	44	7.3
02	Deion Lavender	6-0	148	24.7	19-37	.514	1-6	.167	4-6	.667	1	28	29	4.8	7	0	23	12	0	5	43	7.2
14	Jaume Sorolla	6-0	106	17.7	13-18	.722	1-1	1.000	4-8	.500	5	13	18	3.0	12	0	4	7	6	2	31	5.2
03	Daniel Sackey	6-6	118	19.7	9-22	.409	4-9	.444	2-2	1.000	0	9	9	1.5	9	0	13	11	0	4	24	4.0
33	John Kiser	6-3	88	14.7	4-10	.400	2-7	.286	4-4	1.000	2	8	10	1.7	8	0	6	1	0	2	14	2.3
23	Mileek McMillan	6-0	44	7.3	2-9	.222	2-9	.222	6-6	1.000	3	6	9	1.5	10	0	0	3	0	0	12	2.0
12	Langston Stalling	1-0	2	2.0	0-1	.000	0-1	.000	0-0	.000	0	0	0	0.0	0	0	0	0	0	0	0	0.0
	Team										8	5	13					7				
	Total	6	1200		141-302	.467	44-116	.379	69-98	.704	48	150	198	33.0	99	0	84	80	15	34	395	65.8
	Opponents	6	1200		132-325	.406	41-127	.323	65-91	.714	57	130	187	31.2	94	1	70	71	22	43	370	61.7

TEAM STATISTICS	VALPO	OPP
SCORING	395	370
Points per game	65.8	61.7
Scoring margin	+4.2	-
FIELD GOALS-ATT	141-302	132-325
Field goal pct	.467	.406
3 POINT FG-ATT	44-116	41-127
3-point FG pct	.379	.323
3-pt FG made per game	7.3	6.8
FREE THROWS-ATT	69-98	65-91
Free throw pct	.704	.714
F-Throws made per game	11.5	10.8
REBOUNDS	198	187
Rebounds per game	33.0	31.2
Rebounding margin	+1.8	-
ASSISTS	84	70
Assists per game	14.0	11.7
TURNOVERS	80	71
Turnovers per game	13.3	11.8
Turnover margin	-1.5	-
Assist/turnover ratio	1.1	1.0
STEALS	34	43
Steals per game	5.7	7.2
BLOCKS	15	22
Blocks per game	2.5	3.7
ATTENDANCE	9513	12262
Home games-Avg/Game	3-3171	3-4087
Neutral site-Avg/Game	-	0-0

Score by Periods	1st	2nd	Totals
Valparaiso	194	201	395
Opponents	156	214	370

	Date	Opponent		Score	Att.
*	01/02/19	ILLINOIS ST.	W	58-56	3818
*	01/05/19	at Missouri State	W	82-66	4179
*	01/08/19	BRADLEY	W	61-50	2535
*	1/12/19	at Southern Illinois	W	65-61	4671
*	01/15/19	at Loyola Chicago	L	54-71	3412
*	01/19/19	UNI	W	75-66	3160

^{! -} Myrtle Beach Invitational (Conway, S.C.) * - Missouri Valley Conference game

2018-19 Valparaiso Men's Basketball Valparaiso Team Game-by-Game (as of Jan 22, 2019) All games

TEAM STATISTICS

				Total		3-Pointers Free throws		Rebounds												
Opponent	Date	Score		fg-fga	pct	3fg-fga	pct	ft-fta	pct	off	def	tot	avg	pf	а	t/o	blk	stl	pts	avg
CONCORDIACHICAGO	11/06/1	121-65	W	43-66	.652	7-18	.389	28-38	.737	7	41	48	48.0	14	23	10	6	10	121	121.
vs Western Ky.	11/15/1	71-83	L	24-61	.393	9-31	.290	14-18	.778	13	18	31	39.5	24	15	12	0	5	71	96.0
vs Monmouth	11/16/1	64-53	W	25-50	.500	7-22	.318	7-13	.538	8	25	33	37.3	15	14	18	1	6	64	85.3
vs Wake Forest	11/18/1	63-69	L	23-54	.426	4-19	.211	13-17	.765	9	20	29	35.2	19	13	11	0	6	63	79.8
SIUE	11/21/1	75-70	Wot	24-53	.453	6-17	.353	21-33	.636	12	24	36	35.4	17	14	13	3	5	75	78.8
at West Virginia	11/24/1	76-88	L	30-56	.536	9-20	.450	7-10	.700	6	22	28	34.2	20	19	14	6	3	76	78.3
at UNLV	11/28/1	72-64	W	26-70	.371	5-18	.278	15-18	.833	17	24	41	35.1	13	16	17	4	13	72	77.4
UC RIVERSIDE	12/02/1	82-73	W	33-55	.600	9-18	.500	7-10	.700	8	24	32	34.8	11	17	10	1	2	82	78.0
HIGH POINT	12/04/1	53-55	L	18-55	.327	3-22	.136	14-20	.700	12	24	36	34.9	9	10	9	7	7	53	75.2
at George Washington	12/08/1	82-79	W	30-56	.536	15-27	.556	7-11	.636	7	22	29	34.3	12	21	12	2	5	82	75.9
BALL ST.	12/17/1	61-77	L	20-50	.400	3-16	.188	18-23	.783	7	20	27	33.6	20	9	17	2	4	61	74.5
at Texas A&M	12/19/1	49-71	L	18-53	.340	3-22	.136	10-14	.714	9	21	30	33.3	20	12	16	1	8	49	72.4
PURDUE NORTHWEST	12/29/1	97-61	W	36-64	.563	8-18	.444	17-26	.654	15	35	50	34.6	13	25	12	6	9	97	74.3
ILLINOISST.	01/02/1	58-56	W	20-53	.377	7-21	.333	11-20	.550	10	24	34	34.6	14	9	14	1	8	58	73.1
at Missouri State	01/05/1	82-66	W	29-57	.509	12-24	.500	12-18	.667	9	34	43	35.1	22	19	13	1	3	82	73.7
BRADLEY	01/08/1	61-50	W	24-49	.490	8-22	.364	5-9	.556	7	31	38	35.3	18	18	18	3	8	61	72.9
at Southern Illinois	1/12/19	65-61	W	25-52	.481	4-15	.267	11-15	.733	7	21	28	34.9	15	13	7	4	7	65	72.5
at Loyola Chicago	01/15/1	54-71	L	17-40	.425	6-18	.333	14-17	.824	3	18	21	34.1	14	8	14	4	4	54	71.4
UNI	01/19/1	75-66	W	26-51	.510	7-16	.438	16-19	.842	12	22	34	34.1	16	17	14	2	4	75	71.6
Valparaiso		1361		491-1045	.470	132-384	.344	247-349	.708	178	470	648	34.1	306	292	251	54	117	1361	71.6
Opponents		1278		472-1091	.433	124-384	.323	210-310	.677	194	439	633	33.3	330	233	247	51	134	1278	67.3

Games played: 19 Points/game: 71.6 FG Pct: 47.0 3FG Pct: 34.4 FT Pct: 70.8 Rebounds/game: 34.1 Assists/game: 15.4 Turnovers/game: 13.2 Assist/turnover ratio: 1.2 Steals/game: 6.2

Blocks/game: 2.8

2018-19 Valparaiso Men's Basketball Valparaiso Points-Rebounds-Assists (as of Jan 22, 2019) All games

		_	00	01	02	03	04	05	12
Opponent	Date	Score	FREEMAN,J		LAVENDER,D			GOLDER,MA	STALLING,L
CONCORDIACHICAGO	11/06/18	121-65 \	N 22-4-4	DNP	9-3-5	13-4-3	12-5-5	16-5-1	4-3-1
vs Western Ky.	11/15/18	71-83	L 10-1-2	DNP	8-2-7	0-0-0	11-4-4	15-8-1	DNP
vs Monmouth	11/16/18	64-53 \	N 12-4-3	0-0-0	15-8-5	0-0-0	5-1-3	8-2-1	0-0-0
vs Wake Forest	11/18/18	63-69	L 11-2-1	DNP	6-5-6	2-0-0	3-2-4	5-3-0	DNP
SIUE	11/21/18	75-70 \	w 11-6-4	DNP	10-9-2	3-1-0	16-0-3	8-5-3	DNP
at West Virginia	11/24/18	76-88	L 9-2-1	DNP	5-6-10	2-0-2	10-4-4	13-5-0	DNP
at UNLV	11/28/18	72-64 \	N 9-2-3	DNP	9-4-3	4-3-0	13-1-5	10-3-2	DNP
UC RIVERSIDE	12/02/18	82-73 \	N 8-1-3	DNP	12-7-7	0-4-4	10-4-2	16-2-1	DNP
HIGHPOINT	12/04/18	53-55	L 9-7-1	DNP	8-6-4	0-0-0	9-2-3	5-2-0	DNP
at George Washington	12/08/18	82-79 \	N 15-7-3	DNP	2-2-10	0-0-0	27-2-4	2-0-0	DNP
BALL ST.	12/17/18	61-77	L 7-4-1	DNP	8-1-2	4-1-3	4-3-1	14-4-0	DNP
at Texas A&M	12/19/18	49-71	L 9-4-0	DNP	4-4-4	0-1-1	10-1-2	4-3-1	0-1-0
PURDUE NORTHWEST	12/29/18	97-61 v	N 15-7-4	DNP	7-3-5	5-4-6	DNP	18-6-3	0-0-0
ILLINOISST.	01/02/19	58-56 \	N 5-6-2	DNP	8-4-3	0-1-1	8-2-1	10-7-0	DNP
at Missouri State	01/05/19	82-66 \	N 9-4-2	DNP	7-10-5	3-2-3	13-2-3	11-3-2	0-0-0
BRADLEY	01/08/19	61-50 \	N 17-2-0	DNP	8-5-5	3-3-6	6-4-3	9-8-1	DNP
at Southern Illinois	1/12/19	65-61 \	w 11-6-3	DNP	9-3-4	4-1-2	3-1-0	10-3-3	DNP
at Loyola Chicago	01/15/19	54-71	L 8-4-2	DNP	4-4-2	7-2-0	0-1-0	16-4-0	DNP
UNI	01/19/19	75-66 \	N 2-1-4	DNP	7-3-4	7-0-1	14-2-2	13-6-1	DNP
			14	21	23	33	35		
Opponent	Date	Score	SOROLLA,JA	A SMITS,DERR	MCMILLAN,M	KISER, JOHN	FAZEKAS,RY		
CONCORDIACHICAGO	11/06/18	121-65 \	w DNP	18-7-0	3-3-2	6-7-2	18-7-0	-	
vs Western Ky.	11/15/18	71-83	L DNP	4-2-0	7-3-0	2-2-0	14-4-1		
vs Monmouth	11/16/18	64-53 \	w DNP	7-7-1	0-1-0	4-3-1	13-4-0		
vs Wake Forest	11/18/18	63-69	L DNP	23-7-1	6-0-0	0-2-0	7-5-1		
SIUE	11/21/18	75-70 \	w DNP	10-8-1	6-0-0	1-0-0	10-5-1		

				• •			•••	•••
Opponent	Date	Score		SOROLLA,JA	SMITS,DERR	MCMILLAN,M	KISER,JOHN	FAZEKAS,RY
CONCORDIACHICAGO	11/06/18	121-65	W	DNP	18-7-0	3-3-2	6-7-2	18-7-0
vs Western Ky.	11/15/18	71-83	L	DNP	4-2-0	7-3-0	2-2-0	14-4-1
vs Monmouth	11/16/18	64-53	W	DNP	7-7-1	0-1-0	4-3-1	13-4-0
vs Wake Forest	11/18/18	63-69	L	DNP	23-7-1	6-0-0	0-2-0	7-5-1
SIUE	11/21/18	75-70	W	DNP	10-8-1	6-0-0	1-0-0	10-5-1
at West Virginia	11/24/18	76-88	L	DNP	20-7-0	2-3-0	0-0-0	15-0-2
at UNLV	11/28/18	72-64	W	2-3-0	20-12-2	DNP	DNP	5-9-1
UC RIVERSIDE	12/02/18	82-73	W	2-0-0	18-6-0	DNP	2-1-0	14-2-0
HIGHPOINT	12/04/18	53-55	L	0-2-0	14-12-0	DNP	DNP	8-4-2
at George Washington	12/08/18	82-79	W	0-0-0	11-9-2	3-1-1	DNP	22-8-1
BALL ST.	12/17/18	61-77	L	3-6-1	2-1-0	0-1-0	0-0-0	19-5-1
at Texas A&M	12/19/18	49-71	L	2-3-0	8-6-1	6-1-0	2-1-0	4-1-3
PURDUE NORTHWEST	12/29/18	97-61	W	11-9-2	10-1-1	9-6-0	3-6-1	19-5-3
ILLINOISST.	01/02/19	58-56	W	3-2-0	10-9-1	0-0-0	0-0-0	14-2-1
at Missouri State	01/05/19	82-66	W	9-6-1	10-7-1	0-2-0	2-2-2	18-3-0
BRADLEY	01/08/19	61-50	W	6-3-2	6-1-1	3-4-0	0-0-0	3-2-0
at Southern Illinois	1/12/19	65-61	W	7-1-0	16-8-1	0-2-0	5-1-0	DNP
at Loyola Chicago	01/15/19	54-71	L	2-3-0	8-1-3	9-1-0	0-1-1	DNP
UNI	01/19/19	75-66	W	4-3-1	21-11-1	0-0-0	7-6-3	DNP

2018-19 Valparaiso Men's Basketball Valparaiso Game-by-Game Highs (as of Jan 22, 2019) All games

Opponent	Date	Score	Points	Rebounds	Assists	Steals	Blocked shots
CONCORDIACHICAGO	11/06/18	121-65	22-Javon Freeman	7-John Kiser	5-Bakari Evelyn	3-Javon Freeman	2-Mileek McMillan
				Derrik Smits Ryan Fazekas	Deion Lavender		Derrik Smits
vs Western Ky.	11/15/18	71-83	15-Markus Golder	8-Markus Golder	7-Deion Lavender	2-Javon Freeman	None
vs Monmouth	11/16/18	64-53	15-Deion Lavender	8-Deion Lavender	5-Deion Lavender	2-Bakari Evelyn Javon Freeman	1-Derrik Smits
vs Wake Forest	11/18/18	63-69	23-Derrik Smits	7-Derrik Smits	6-Deion Lavender	2-Deion Lavender	None
SIUE	11/21/18	75-70	16-Bakari Evelyn	9-Deion Lavender	4-Javon Freeman	2-Javon Freeman Markus Golder	1-Markus Golder Derrik Smits John Kiser
at West Virginia	11/24/18	76-88	20-Derrik Smits	7-Derrik Smits	10-Deion Lavender	2-Javon Freeman	5-Derrik Smits
at UNLV	11/28/18	72-64	20-Derrik Smits	12-Derrik Smits	5-Bakari Evelyn	4-Deion Lavender Bakari Evelyn	2-Markus Golder
UC RIVERSIDE	12/02/18	82-73	18-Derrik Smits	7-Deion Lavender	7-Deion Lavender	1-Javon Freeman Daniel Sackey	1-Derrik Smits
HIGHPOINT	12/04/18	53-55	14-Derrik Smits	12-Derrik Smits	4-Deion Lavender	3-Javon Freeman	2-Javon Freeman Derrik Smits Jaume Sorolla
at George Washington	12/08/18	82-79	27-Bakari Evelyn	9-Derrik Smits	10-Deion Lavender	2-Mileek McMillan Deion Lavender	2-Derrik Smits
BALL ST.	12/17/18	61-77	19-Ryan Fazekas	6-Jaume Sorolla	3-Daniel Sackey	2-Javon Freeman	1-Markus Golder Jaume Sorolla
at Texas A&M	12/19/18	49-71	10-Bakari Evelyn	6-Derrik Smits	4-Deion Lavender	3-Jaume Sorolla	1-Derrik Smits
PURDUE NORTHWEST	12/29/18	97-61	19-Ryan Fazekas	9-Jaume Sorolla	6-Daniel Sackey	3-Markus Golder	4-Derrik Smits
ILLINOISST.	01/02/19	58-56	14-Ryan Fazekas	9-Derrik Smits	3-Deion Lavender	2-Bakari Evelyn Markus Golder Javon Freeman	1-Markus Golder
at Missouri State	01/05/19	82-66	18-Ryan Fazekas	10-Deion Lavender	5-Deion Lavender	2-Javon Freeman	1-Jaume Sorolla
BRADLEY	01/08/19	61-50	17-Javon Freeman	8-Markus Golder	6-Daniel Sackey	3-Javon Freeman	1-Javon Freeman Derrik Smits Bakari Evelyn
at Southern Illinois	1/12/19	65-61	16-Derrik Smits	8-Derrik Smits	4-Deion Lavender	2-Markus Golder Javon Freeman	1-Bakari Evelyn Javon Freeman Derrik Smits Jaume Sorolla
at Loyola Chicago	01/15/19	54-71	16-Markus Golder	4-Javon Freeman Markus Golder Deion Lavender	3-Derrik Smits	2-Deion Lavender	3-Jaume Sorolla
UNI	01/19/19	75-66	21-Derrik Smits	11-Derrik Smits	4-Javon Freeman Deion Lavender	2-Markus Golder	1-Derrik Smits Jaume Sorolla

2018-19 Valparaiso Men's Basketball Valparaiso Team Game-by-Game Comparison (as of Jan 22, 2019) All games

Opponent	1st	2nd	Score	Mar	Total FG	FG Pct	3-Pointers	3FG Pct	Free Throws	FT Pct	Rebo	unds	Assist	T/Over	Block	Steal	Fouls
CONCORDIACHICAGO	63/31	58/34	121-65	+56	43-66/23-73	.652/.315	7-18/8-30	.389/.267	28-38/11-15	.737/.733	48/33	+15	23/15	10/18	6/0	10/7	14/27
Western Ky.	39/49	32/34	71-83	(12)	24-61/27-53	.393/.509	9-31/9-17	.290/.529	14-18/20-33	.778/.606	31/41	(10)	15/13	12/14	0/4	5/8	24/19
Monmouth	29/23	35/30	64-53	+11	25-50/21-53	.500/.396	7-22/4-18	.318/.222	7-13/7-9	.538/.778	33/30	+3	14/6	18/12	1/1	6/7	15/15
Wake Forest	30/33	33/36	63-69	(6)	23-54/23-52	.426/.442	4-19/7-16	.211/.438	13-17/16-22	.765/.727	29/37	(8)	13/13	11/15	0/0	6/3	19/16
SIUE	31/33	37/35	75-70	+5	24-53/29-63	.453/.460	6-17/4-21	.353/.190	21-33/8-15	.636/.533	36/39	(3)	14/10	13/15	3/1	5/7	17/27
West Virginia	36/39	40/49	76-88	(12)	30-56/32-65	.536/.492	9-20/7-17	.450/.412	7-10/17-22	.700/.773	28/35	(7)	19/17	14/7	6/2	3/6	20/11
UNLV	31/35	41/29	72-64	+8	26-70/27-66	.371/.409	5-18/3-17	.278/.176	15-18/7-9	.833/.778	41/45	(4)	16/10	17/25	4/7	13/8	13/19
UC RIVERSIDE	44/35	38/38	82-73	+9	33-55/26-59	.600/.441	9-18/10-23	.500/.435	7-10/11-13	.700/.846	32/24	+8	17/11	10/8	1/2	2/6	11/13
HIGH POINT	24/23	29/32	53-55	(2)	18-55/24-56	.327/.429	3-22/2-13	.136/.154	14-20/5-6	.700/.833	36/37	(1)	10/7	9/12	7/3	7/6	9/18
George Washington	42/44	40/35	82-79	+3	30-56/31-53	.536/.585	15-27/7-18	.556/.389	7-11/10-19	.636/.526	29/26	+3	21/17	12/10	2/3	5/9	12/13
BALL ST.	25/35	36/42	61-77	(16)	20-50/29-57	.400/.509	3-16/4-15	.188/.267	18-23/15-23	.783/.652	27/35	(8)	9/18	17/10	2/0	4/10	20/22
Texas A&M	18/34	31/37	49-71	(22)	18-53/26-53	.340/.491	3-22/9-26	.136/.346	10-14/10-18	.714/.556	30/38	(8)	12/13	16/16	1/5	8/8	20/15
PURDUE NORTHWEST	48/29	49/32	97-61	+36	36-64/22-63	.563/.349	8-18/9-26	.444/.346	17-26/8-15	.654/.533	50/26	+24	25/13	12/14	6/1	9/6	13/21
ILLINOISST.	26/26	32/30	58-56	+2	20-53/22-49	.377/.449	7-21/7-19	.333/.368	11-20/5-9	.550/.556	34/35	(1)	9/13	14/17	1/4	8/5	14/19
Missouri State	46/24	36/42	82-66	+16	29-57/23-63	.509/.365	12-24/6-29	.500/.207	12-18/14-22	.667/.636	43/32	+11	19/10	13/6	1/6	3/5	22/15
BRADLEY	31/18	30/32	61-50	+11	24-49/17-55	.490/.309	8-22/5-18	.364/.278	5-9/11-14	.556/.786	38/29	+9	18/7	18/14	3/3	8/9	18/16
Southern Illinois	32/25	33/36	65-61	+4	25-52/25-65	.481/.385	4-15/8-22	.267/.364	11-15/3-7	.733/.429	28/45	(17)	13/14	7/13	4/4	7/7	15/14
Loyola Chicago	23/33	31/38	54-71	(17)	17-40/24-45	.425/.533	6-18/8-15	.333/.533	14-17/15-19	.824/.789	21/26	(5)	8/15	14/11	4/1	4/8	14/14
UNI	36/30	39/36	75-66	+9	26-51/21-48	.510/.438	7-16/7-24	.438/.292	16-19/17-20	.842/.850	34/20	+14	17/11	14/10	2/4	4/9	16/16

Note: Game totals are displayed in the format TEAM/OPPONENT for each category

Individual Career History

			Micah Bradford																
		1	Total		3-Point		F-Throw	s		Rebou	ınds							1	Scoring
Season 2016-17	gp-gs 33-11	min/avg 461/14.0	fg-fga 46-149	.309	fg-fga 25-85	.294	ft-fta 14-25	.560	off 5	def 42	<u>tot</u> 47	avg 1.4	pf 48	fo 0	ast 26	to 38	blk 0	stl 12	pts avg 131 4.0
2017-18 2018-19	31-0 1-0	507/16.4 3/3.0	55-161 0-0	.342 .000	25-91 0-0	.275 .000	24-49 0-0	.490 .000	4 0	41 0	45 0	1.5 0.0	60 0	1 0	68 0	38 1	2	21	159 5.1 0 0.0
TOTAL	65-11	971/14.9	101-310	.326	50-176	.284	38-74	.514	9	83	92	1.4	108	1	94	77	2	33	290 4.5
							Bakari E	velyn											
Season	gp-gs	min/avq	Total fg-fga	pct	3-Point fg-fga	pct	F-Throws	s pct	off	Rebou def	ınds tot	avg	pf	fo	ast	to	blk	stl	Scoring pts avg
2015-16*	18-0	88/4.9	7-23	.304	2-15	.133	8-8	1.000	2	7	9	0.5	14	0	4	8	0	0	24 1.3
2017-18 2018-19	18-12	1006/31.4 518/28.8	140-312 56-163	.449 .344	57-149 32-99	.383	65-85 30-39	.765 .769	8 6	90 35	98 41	3.1 2.3	71 31	0 0	93 49	88 38	3 3	44 10	402 12.6 174 9.7
TOTAL All*		1524/30.5 1612/23.7	196-475 203-498	.413 .408	89-248 91-263	.359 .346	95-124 103-132	.766 .780	14 16	125 132	139 148	2.8 2.2	102 116	0 0	142 146	126 134	6 6	54 54	576 11.5 600 8.8
* Statistics fr	om prior to	eam/school																	
							Ryan Fa	zekas											
			Total		3-Point		F-Throw	s		Rebou	ınds								Scoring
Season 2015-16*	gp-gs 25-12	min/avg 511/20.4	fg-fga 46-124	.371	fg-fga 33-95	.347	ft-fta 14-19	.737	off 21	def 45	tot 66	avg 2.6	<u>pf</u> 35	fo 0	ast 9		blk 5	stl 11	pts avg 139 5.6
2016-17* 2018-19	30-7 16-16	353/11.8 425/26.6	31-80 67-146	.388 .459	22-59 44-100	.373 .440	6-9 25-31	.667 .806	0 20	33 46	33 66	1.1 4.1	28 36	0 1	9 17	5 13	2 1	11	90 3.0 203 12.7
TOTAL All*	16-16	425/26.6 1289/18.2	67-146 144-350	.459 .411	44-100 99-254	.440	25-31 45-59	.806 .763	20 41	46 124	66 165	4.1	36 99	1	17 35	13 26	1 8	3 25	203 12.7 432 6.1
* Statistics fr		•	144-000	.7111	JJ-2J -	.000	40-00	.700	71	124	100	2.0	33	'	00	20	O	29	4 32 0.1
							Javon Fre	eeman											
		1	Total	I	3-Point		Javon Fre	1		Rebou	ınds							1	Scoring
Season	gp-gs	min/avg	fg-fga	pct	fg-fga	pct	F-Throws	s pct	off	def	tot	avg	pf 20	fo	ast	to	blk	stl	pts avg
Season 2018-19 TOTAL	gp-gs 19-19 19-19	min/avg 573/30.2 573/30.2		pct .471 .471			F-Throw	s				avg 3.9 3.9	pf 38 38	fo 0 0	ast 43 43	to 29 29	blk 5 5	stl 32 32	
2018-19	19-19	573/30.2	fg-fga 73-155	.471	fg-fga 16-54	pct .296	F-Throws ft-fta 37-55	s pct .673 .673	off 24	def 50	tot 74	3.9	38	0	43	29	5	32	pts avg 199 10.5
2018-19	19-19	573/30.2	fg-fga 73-155	.471	fg-fga 16-54	pct .296	F-Throws ft-fta 37-55 37-55 Markus C	s pct .673 .673	off 24 24	def 50	74 74	3.9	38	0	43	29	5	32	pts avg 199 10.5
2018-19 TOTAL Season	19-19 19-19 gp-gs	573/30.2 573/30.2 min/avg	fg-fga 73-155 73-155 Total fg-fga	.471 .471	fg-fga 16-54 16-54 3-Point fg-fga	pct .296 .296 .	F-Throws ft-fta 37-55 37-55 Markus C F-Throws ft-fta	s pct .673 .673 .673 .673 .673	off 24 24	def 50 50 Rebou	tot 74 74 74 unds tot	3.9 3.9	38 38 38	0 0	43 43 ast	29 29 to	5 5 blk	32 32 stl	pts avg 199 10.5 199 10.5 Scoring pts avg
2018-19 TOTAL	19-19 19-19 gp-gs 32-5 19-7	573/30.2 573/30.2 min/avg 724/22.6 482/25.4	fg-fga 73-155 73-155 Total fg-fga 109-221 76-148	.471 .471 pct .493 .514	fg-fga 16-54 16-54 3-Point fg-fga 33-77 20-52	pct .296 .296 .296 .296 .429 .385	F-Throw: ft-fta 37-55 37-55 Markus G F-Throw: ft-fta 54-65 31-44	s pct .673 .673 .673 .673 .673 .673 .673 .673	off 24 24 24 off 27 29	def 50 50 Febou def 111 50	tot 74 74 74 unds tot 138 79	3.9 3.9 avg 4.3 4.2	38 38 38 pf 74 36	0 0 fo 3 0	43 43 ast 41 20	29 29 to 50 27	5 5 blk 16 5	32 32 stl 26 19	pts avg 199 10.5 199 10.5 Scoring pts avg 305 9.5 203 10.7
2018-19 TOTAL	19-19 19-19 gp-gs 32-5 19-7	573/30.2 573/30.2 min/avg 724/22.6	fg-fga 73-155 73-155 Total fg-fga 109-221	.471 .471 pct	fg-fga 16-54 16-54 3-Point fg-fga 33-77	pct .296 .296 .296 .296 .429	F-Throw: ft-fta 37-55 37-55 Markus G F-Throw: ft-fta 54-65 31-44 85-109	s pct .673 .673 .673 .673 .673 .673 .673 .705 .780	off 24 24 24 off 27	def 50 50	tot 74 74 4 minds tot 138	3.9 3.9 avg 4.3	38 38 38 pf 74	0 0 fo 3	43 43 ast 41	29 29 to 50	5 5 blk 16	32 32 stl 26	pts avg 199 10.5 199 10.5 Scoring pts avg 305 9.5
2018-19 TOTAL	19-19 19-19 gp-gs 32-5 19-7	573/30.2 573/30.2 min/avg 724/22.6 482/25.4	fg-fga 73-155 73-155 Total fg-fga 109-221 76-148 185-369	.471 .471 pct .493 .514	fg-fga 16-54 16-54 3-Point fg-fga 33-77 20-52 53-129	pct .296 .296 .296 .296 .429 .385	F-Throw: ft-fta 37-55 37-55 Markus C F-Throw: ft-fta 54-65 31-44 85-109 John K	s pct .673 .673 .673 .673 .673 .673 .705 .780 .780	off 24 24 24 off 27 29	def 50 50 50 Rebou def 111 50 161	tot 74 74 74 unds tot 138 79 217	3.9 3.9 avg 4.3 4.2	38 38 38 pf 74 36	0 0 fo 3 0	43 43 ast 41 20	29 29 to 50 27	5 5 blk 16 5	32 32 stl 26 19	pts avg 199 10.5 199 10.5 Scoring pts avg 305 9.5 203 10.7 508 10.0
2018-19 TOTAL	9-9s 9p-9s 32-5 19-7 51-12	573/30.2 573/30.2 min/avg 724/22.6 482/25.4 1206/23.6	fg-fga 73-155 73-155 Total fg-fga 109-221 76-148 185-369 Total fg-fga	.471 .471 .471 .501	fg-fga 16-54 16-54 3-Point fg-fga 33-77 20-52 53-129 3-Point fg-fga	pct .296 .296 .296 .429 .385 .411 pct	F-Throws ft-fta 37-55 Markus G F-Throws ft-fta 54-65 31-44 85-109 John K F-Throws ft-fta	s pct .673 .673 .673 .673 .705 .780 .780 .5 pct .5	off 24 24 24 off 27 29 56 off	def 50 50 50 Rebou def 111 50 161 Rebou def	tot 74 74 74 unds tot 138 79 217 unds tot	3.9 3.9 4.3 4.2 4.3	38 38 38 pf 74 36 110	0 0 fo 3 0 3	43 43 ast 41 20 61	29 29 to 50 27 77	5 5 blk 16 5 21	32 32 32 stl 26 19 45	pts avg 199 10.5 199 10.5 Scoring pts avg 305 9.5 203 10.7 508 10.0 Scoring pts avg
2018-19 TOTAL	19-19 19-19 gp-gs 32-5 19-7 51-12	573/30.2 573/30.2 min/avg 724/22.6 482/25.4 1206/23.6 min/avg 245/9.8 472/18.2	fg-fga 73-155 73-155 Total fg-fga 109-221 76-148 185-369 Total	9ct .493 .514 .501	fg-fga 16-54 16-54 3-Point fg-fga 33-77 20-52 53-129	pct .296 .296 .296 .429 .385 .411	F-Throw: ft-fta 37-55 Markus G F-Throw: ft-fta 54-65 31-44 85-109 John K F-Throw:	s pct .673 .673 .673 .673 .705 .780 .780	off 24 24 24 off 27 29 56	def 50 50 Rebou def 111 50 161 Rebou	tot 74 74 74 unds tot 138 79 217	3.9 3.9 4.3 4.2 4.3 avg 2.1 3.7	38 38 pf 74 36 110	0 0 fo 3 0 3	43 43 ast 41 20 61	29 29 to 50 27 77	5 5 blk 16 5 21	32 32 stl 26 19 45	pts avg 199 10.5 199 10.5 Scoring pts avg 305 9.5 203 10.7 508 10.0 Scoring
2018-19 TOTAL	9-9s 32-5 19-7 51-12 gp-gs 25-1	573/30.2 573/30.2 min/avg 724/22.6 482/25.4 1206/23.6 min/avg 245/9.8	fg-fga 73-155 73-155 Total fg-fga 109-221 76-148 185-369 Total fg-fga 18-32	pct .563	fg-fga 16-54 16-54 3-Point fg-fga 33-77 20-52 53-129 3-Point fg-fga 1-9	pct .296 .296 .296 .429 .385 .411	F-Throws ft-fta 37-55 Markus G F-Throws ft-fta 54-65 31-44 85-109 John K F-Throws ft-fta 8-10	s pct .673 .673 .673 .673 .673 .705 .780 .780 .580 .580 .580 .580 .580 .580 .580 .5	off 24 24 24 off 27 29 56 off 17	def 50 50 Rebot def 111 50 161 Rebot def 36	tot 74 74 74 unds tot 138 79 217 unds tot 53	3.9 3.9 4.3 4.2 4.3 4.2	38 38 38 pf 74 36 110 pf 27	0 0 fo 3 0 3	43 43 ast 41 20 61 ast 16	29 29 to 50 27 77 to 6	5 5 blk 16 5 21 blk	32 32 32 stl 26 19 45	pts avg 199 10.5 199 10.5 Scoring pts avg 305 9.5 203 10.7 508 10.0 Scoring pts avg 45 1.8
2018-19 TOTAL	9p-gs 32-5 19-7 51-12 gp-gs 25-1 26-3 16-3	573/30.2 573/30.2 min/avg 724/22.6 482/25.4 1206/23.6 min/avg 245/9.8 472/18.2 180/11.3	fg-fga 73-155 73-155 Total fg-fga 109-221 76-148 185-369 Total fg-fga 18-32 19-48 11-20	pct .563 .396 .550	fg-fga 16-54 16-54 3-Point fg-fga 33-77 20-52 53-129 3-Point fg-fga 1-9 9-26 2-8	pct .296 .296 .429 .385 .411 .346 .250 .279	F-Throw: ft-fta 37-55 Markus G F-Throw: ft-fta 54-65 31-44 85-109 John K F-Throw: ft-fta 8-10 25-33 10-13	s pct .673 .673 .673 .673 .673 .673 .780 .780 .780 .758 .769 .768	off 24 24 off 27 29 56 off 17 27 8 52	def 50 50 50 Rebou def 111 50 161 Rebou def 36 69 24	tot 74 74 74 unds tot 138 79 217 unds tot 53 96 32	3.9 3.9 4.3 4.2 4.3 4.3 2.1 3.7 2.0	9f 74 36 110 pf 27 45 15	fo 3 0 3 3 6 0 1 0 0 1 0 0	43 43 41 20 61 41 20 61	29 29 to 50 27 77 to 6 12 5	5 5 blk 16 5 21 blk 6 6	32 32 32 stl 26 19 45 stl	pts avg 199 10.5 199 10.5 Scoring pts avg 305 9.5 203 10.7 508 10.0 Scoring pts avg 45 1.8 72 2.8 34 2.1
2018-19 TOTAL	9p-gs 32-5 19-7 51-12 gp-gs 25-1 26-3 16-3	573/30.2 573/30.2 min/avg 724/22.6 482/25.4 1206/23.6 min/avg 245/9.8 472/18.2 180/11.3	fg-fga 73-155 73-155 Total fg-fga 109-221 76-148 185-369 Total fg-fga 18-32 19-48 11-20	pct .563 .396 .550	fg-fga 16-54 16-54 3-Point fg-fga 33-77 20-52 53-129 3-Point fg-fga 1-9 9-26 2-8	pct .296 .296 .429 .385 .411 .346 .250 .279	F-Throw: ft-fta 37-55 37-55 Markus G F-Throw: ft-fta 54-65 31-44 85-109 John K F-Throw: ft-fta 8-10 25-33 10-13 43-56 Deion Lav	s pct .673 .673 .673 .673 .673 .705 .780 .758 .769 .768 .769 .768	off 24 24	def 50 50 50 Rebou def 111 50 161 Rebou def 36 69 24	tot 74 74 74 unds tot 138 79 217 unds tot 53 96 32 181	3.9 3.9 4.3 4.2 4.3 4.3 2.1 3.7 2.0	9f 74 36 110 pf 27 45 15	fo 3 0 3 3 6 0 1 0 0 1 0 0	43 43 41 20 61 41 20 61	29 29 to 50 27 77 to 6 12 5	5 5 5 blk 6 6 1 13	32 32 32 stl 26 19 45 stl	pts avg 199 10.5 199 10.5 Scoring pts avg 305 9.5 203 10.7 508 10.0 Scoring pts avg 45 1.8 72 2.8 34 2.1
2018-19 TOTAL	9p-gs 32-5 19-7 51-12 9p-gs 25-1 26-3 16-3 67-7	573/30.2 573/30.2 min/avg 724/22.6 482/25.4 1206/23.6 min/avg 245/9.8 472/18.2 180/11.3 897/13.4	fg-fga 73-155 73-155 Total fg-fga 109-221 76-148 185-369 Total fg-fga 18-32 19-48 11-20 48-100	pct .493 .514 .501 .563 .396 .550 .480 .491	fg-fga 16-54 16-54 3-Point fg-fga 33-77 20-52 53-129 3-Point fg-fga 1-9 9-26 2-8 12-43 3-Point fg-fga	pct .296 .296 .429 .385 .411 .411 .346 .250 .279 .279	F-Throw: ft-fta 37-55 Markus G F-Throw: ft-fta 54-65 31-44 85-109 John K F-Throw: ft-fta 8-10 25-33 10-13 43-56 Deion Lav F-Throw: ft-fta	s pct .673 .673 .673 .673 .705 .780 .780 .758 .769 .768 .769 .768 .769 .768 .769 .768 .769 .768 .769 .768 .769 .768 .769 .768 .769 .768 .769 .768 .769 .768 .769 .768 .769 .768 .768 .769 .768	off 24 24 off 27 29 56 off 17 27 8 52	Rebounder	tot 74 74 74 138 79 217 108 108 108 108 108 108 108 108 108 10	3.9 3.9 4.3 4.2 4.3 avg 2.1 3.7 2.0 2.7	pf 74 36 110 pf 45 15 87	fo 3 0 3 3 6 0 1 0 0 1 0 0	43 43 41 20 61 41 20 61 49	29 29 to 50 27 77 to 6 12 5 23	5 5 blk 16 5 21 blk 6 6	32 32 32 stl 26 19 45 41 12 5 21	pts avg 199 10.5 199 10.5 scoring pts avg 305 9.5 203 10.7 508 10.0 scoring pts avg 45 1.8 72 2.8 34 2.1 151 2.3
Season	9p-gs 32-5 19-7 51-12 9p-gs 25-1 26-3 16-3 67-7 9p-gs 32-13 33-14	573/30.2 573/30.2 573/30.2 min/avg 724/22.6 482/25.4 1206/23.6 min/avg 245/9.8 472/18.2 180/11.3 897/13.4	fg-fga 73-155 73-155 Total fg-fga 109-221 76-148 185-369 Total fg-fga 18-32 19-48 11-20 48-100 Total fg-fga 74-171 73-184	pct .493 .514 .501 .563 .396 .550 .480 .433 .397	fg-fga 16-54 16-54 3-Point fg-fga 33-77 20-52 53-129 3-Point fg-fga 1-9 9-26 2-8 12-43 3-Point fg-fga 24-76 7-40	pct .296 .296 .429 .385 .411 .411 .346 .250 .279 .216 .175	F-Throw: ft-fta 37-55 Markus G F-Throw: ft-fta 54-65 31-44 85-109 John K F-Throw: ft-fta 8-10 25-33 10-13 43-56 Deion Lav F-Throw: ft-fta 38-46 50-69	s pct .673 .673 .673 .673 .673 .705 .780 .780 .758 .769 .768 .769 .768 .769 .768 .826 .725 .826 .725	off 24 24	Rebot def 111 50 161 Rebot def 129 Rebot def 71 83	tot 74 74 74 138 79 217 108 108 108 108 108 108 108 108 108 108	3.9 3.9 4.3 4.2 4.3 2.1 3.7 2.0 2.7	pf 74 36 110 pf 45 87 87 87	fo 3 0 3 3 1 1 1 1 1 1 1 1 1 1 1 1 1 1 1 1	43 43 41 20 61 16 23 10 49 ast 26 113	29 29 50 27 77 to 6 12 5 23 to	5 5 5 blk 6 6 1 13 blk	32 32 32 stl 26 19 45 4 12 5 21 stl 4 12 5 21	199 10.5 199 10.5 199 10.5 199 10.5 10.5 10.6 10.7 10.8 10.
Season	9p-gs 32-5 19-7 51-12 9p-gs 25-1 26-3 16-3 67-7	573/30.2 573/30.2 573/30.2 min/avg 724/22.6 482/25.4 1206/23.6 min/avg 245/9.8 472/18.2 180/11.3 897/13.4	fg-fga 73-155 73-155 Total fg-fga 109-221 76-148 185-369 Total fg-fga 18-32 19-48 11-20 48-100 Total fg-fga 74-171	pct .493 .514 .501 .563 .396 .550 .480 .433	fg-fga 16-54 16-54 3-Point fg-fga 33-77 20-52 53-129 3-Point fg-fga 1-9 9-26 2-8 12-43 3-Point fg-fga 24-76	pct .296 .296 .296 .429 .385 .411 .346 .250 .279 .216 .316	F-Throw: ft-fta 37-55 Markus G F-Throw: ft-fta 54-65 31-44 85-109 John K F-Throw: ft-fta 8-10 25-33 10-13 43-56 Deion Lav F-Throw: ft-fta 38-46	s pct .673 .673 .673 .673 .673 .705 .780 .780 .758 .769 .768	off 24 24	Rebot def 111 50 161 Rebot def 129 Rebot def 71	tot 74 74 74 110 110 138 79 217 100 100 100 100 100 100 100	3.9 3.9 4.3 4.2 4.3 avg 2.1 3.7 2.0 2.7	pf 74 36 110 pf 45 15 87 33	fo 3 0 3 3 1 1 1 1 1 1 1 1 1 1 1 1 1 1 1 1	43 43 41 20 61 16 23 10 49	29 29 50 27 77 to 6 12 5 23	5 5 5 blk 6 6 1 13 blk	32 32 32 stl 26 19 45 4 12 5 21 stl 14	pts avg 199 10.5 199 10.5 199 10.5 pts avg 305 9.5 203 10.7 508 10.0 Scoring pts avg 2.3 Scoring pts avg 210 6.6

Individual Career History

			Mileek McMillan																	
		1	Total		3-Point		F-Throw	s		Rebo	ounds	1						- 1	Scori	ng
Season	gp-gs	min/avg	fg-fga	pct	fg-fga	pct	ft-fta	pct	off	def	tot	avg	pf	fo	ast	to	blk	stl	pts	avg
2017-18	32-18	338/10.6	36-87	.414	16-44	.364	14-18	.778	8	38	46	1.4	64	2	11	36	7	5	102	3.2
2018-19	16-1	152/9.5	14-38	.368	6-20	.300	20-28	.714	10	18	28	1.8	31	0	3	11	2	2	54	3.4
TOTAL	48-19	490/10.2	50-125	.400	22-64	.344	34-46	.739	18	56	74	1.5	95	2	14	47	9	7	156	3.3
							Daniel S	ackey	1											
		1	Total	1	3-Point	1	F-Throw			Daha	ounds	ı						1	Scori	
Cassan	an ac	min/avg		not		201	ft-fta		off	def		21/2	n.f	fo	204	40	blk	stl		-
Season 2018-19	gp-gs 19-7	276/14.5	fg-fga 20-60	.333	fg-fga 5-20	.250	12-18	.667	011	27	tot 27	avg 1.4	pf 15	0	32	<u>to</u> 	0	10	pts 57	3.0
TOTAL	19-7	276/14.5	20-60	.333	5-20 5-20	.250	12-18	.667	0	27	27	1.4	15	0	32	27	0	10	57	3.0
		,		.000	0 20	001			·			1		·	-		Ū	١٠٠١	•	0.0
							Derrik S	mits												
		1	Total	Ì	3-Point F-Throws Rebounds					1						- 1	Scori	ng		
Season	gp-gs	min/avg	fg-fga	pct	fg-fga	pct	ft-fta	pct	off	def	tot	avg	pf	fo	ast	to	blk	stl	pts	avg
2016-17	33-15	424/12.8	48-100	.480	0-3	.000	16-38	.421	24	47	71	2.2	75	2	25	36	17	4	112	3.4
2017-18	32-18	570/17.8	91-160	.569	0-0	.000	57-87	.655	43	71	114	3.6	76	1	23	62	21	6	239	7.5
2018-19	19-18	436/22.9	96-158	.608	0-1	.000	44-69	.638	38	84	122	6.4	54	1	17	37	24	9	236	12.4
TOTAL	84-51	1430/17.0	235-418	.562	0-4	.000	117-194	.603	105	202	307	3.7	205	4	65	135	62	19	587	7.0
							Jaume S	orolla	l											
		1	Total	1	3-Point	- 1	F-Throw	.		Rehr	ounds	1						- 1	Scori	na
Season	gp-gs	min/avg	fg-fga	pct	fg-fga	pct	ft-fta	pct	off	def	tot	avg	pf	fo	ast	to	blk	stl	pts	avg
2016-17	32-9	611/19.1	65-136	.478	0-1	.000	35-50	.700	51	89	140	4.4	63	1	21	26	30	5	165	5.2
2017-18	30-14	488/16.3	55-101	.545	0-1	.000	37-48	.771	44	59	103	3.4	74	2	7	25	32	11	147	4.9
2018-19	13-0	201/15.5	22-41	.537	1-1	1.000	6-13	.462	16	25	41	3.2	27	1	7	13	11	6	51	3.9
TOTAL	75-23	1300/17.3	142-278	.511	1-3	.333	78-111	.703	111	173	284	3.8	164	4	35	64	73	22	363	4.8
						- 1	angston	Stallir	าต											
							-ungoton	<u>- Ctanin</u>	<u>'9</u>											
			Total		3-Point		F-Throw	s		Rebo	ounds								Scori	ng
Season	gp-gs	min/avg	fg-fga	pct	fg-fga	pct	ft-fta	pct	off	def	tot	avg	pf	fo	ast	to	blk	stl	pts	avg
2018-19	5-0	21/4.2	0-7	.000	0-3	.000	4-4	1.000	1	3	4	0.8	3	0	1	0	1	0	4	0.8
TOTAL	5-0	21/4.2	0-7	.000	0-3	.000	4-4	1.000	1	3	4	0.8	3	0	1	0	1	0	4	8.0