

# Men's Basketball Game Notes

Contact: AARON LEAVITT Aaron.Leavitt@valpo.edu **Office:** 219.464.6953 **Cell:** 219.476.6680 www.valpoathletics.com Valpo Sports Media Relations Athletics-Recreation Center 1009 Union Street Valparaiso IN 46383

#### 2018-19 Schedule and Results Date Opponent Time/Result

Date	Opponent	Time/Result
Nov. 1	Indianapolis [exhibition]	L 60-57
Nov. 6	Concordia University Chica	go W 121-65
Nov. 15	vs. Western Kentucky !	L 83-71
Nov. 16	vs. Monmouth !	W 64-53
Nov. 18	vs. Wake Forest !	L 69-63
Nov. 21	SIUE	W 75-70 (ot)
Nov. 24	at West Virginia #	L 88-76
Nov. 28	at UNLV \$	W 72-64
Dec. 2	UC Riverside	W 82-73
Dec. 4	High Point	L 55-53
Dec. 8	at George Washington	W 82-79
Dec. 17	Ball State	L 77-61
Dec. 19	at Texas A&M	L 71-49
Dec. 29	Purdue Northwest	W 97-61
Jan. 2	Illinois State *	W 58-56
Jan. 5	at Missouri State *	W 82-66
Jan. 8	Bradley *	W 61-50
Jan. 12	at Southern Illinois *	W 65-61
Jan. 15	at Loyola *	7 p.m.
Jan. 19	UNI *	3 p.m.
Jan. 23	at Indiana State *	6 p.m.
Jan. 26	Drake *	7 p.m.
Jan. 29	Missouri State *	7 p.m.
Feb. 2	at Evansville *	1 p.m.
Feb. 5	at Illinois State *	7 p.m.
Feb. 10	Loyola *	3 p.m.
Feb. 13	Indiana State *	7 p.m.
Feb. 16	at Drake *	2 p.m.
Feb. 20	Southern Illinois *	7 p.m.
Feb. 23	at UNI *	7 p.m.
Feb. 27	at Bradley *	7 p.m.
Mar. 2	Evansville *	1 p.m.
Mar. 7-10		ment
	(St. Louis, Mo.)	

All times Central. Home games in bold and played at Athletics-Recreation Center. ! – Myrtle Beach Invitational (Conway, S.C.) # - Myrtle Beach Invitational non-bracketed game \$ - Mountain West/Missouri Valley Challenge \* - indicates Missouri Valley Conference game

## Valparaiso (11-6, 4-0 MVC) Game #18 - Tuesday, Jan. 15, 2019 - 7 p.m. at Loyola (10-7, 3-1 MVC) Gentile Arena (4,963) - Chicago, III.

**Next Up in Valpo Basketball:** The Valparaiso University men's basketball team continues Missouri Valley Conference play on Tuesday night with a matchup of the top two teams in the MVC standings, as Valpo travels to Loyola looking to extend its winning streak to six consecutive games. A victory would give Valpo a two-game lead in the conference standings.

**Last Time Out:** It was only fitting that graduate transfer Deion Lavender, returning to the home arena from his freshman year, was the one to cap off the Valparaiso University men's basketball team's win at Southern Illinois on Saturday, as Lavender converted on a layup with 13 seconds remaining to secure Valpo's 65-61 win over the Salukis. Derrik Smits paced Valpo in the winning effort with 16 points and eight rebounds.

**Following Valpo Basketball:** *TV* – NBC Sports Chicago – Jordan Bernfield and Jeff Dickerson

Video – ESPN+

#GoValpo

*Radio* – WVUR (95.1 FM, Valparaiso) – Todd Ickow and David Huseman Links for the video, audio and live stats will be available at ValpoAthletics.com.

**Head Coach Matt Lottich:** Matt Lottich (50-32) is in his sixth season overall at Valpo and third as head coach in 2018-19. Lottich led Valpo to 15 victories in his second season in charge in 2017-18 and guided the the program through the transition to the MVC, which ended the campaign ranked eighth nationally in conference RPI. In his first year as head coach, Lottich guided Valpo to its fifth Horizon League regular season championship in the last six years as he led the team to 24 wins and an at-large berth into the NIT.

**Series Notes:** Loyola holds a 36-15 advantage in the all-time series against the Crusaders – a series which dates way back to 1922. Prior to last season, the two squads had not met since February of 2013, as the Ramblers departed the Horizon League for the Missouri Valley Conference following that season. Loyola won both matchups last year, earning a 70-54 win at the ARC and an 80-71 win in Rogers Park. Prior to last season, Valpo had won four straight at the Gentile Arena.



Valpo Men's Basketball





## **Men's Basketball Game Notes**

Contact: AARON LEAVITT Aaron.Leavitt@valpo.edu **Office:** 219.464.6953 **Cell:** 219.476.6680 www.valpoathletics.com

Valpo Sports Media Relations Athletics-Recreation Center 1009 Union Street Valparaiso IN 46383

#### @ValpoBasketball...

#### ...and @ValleyHoops

- Valpo was selected to finish in seventh place in the MVC preseason poll with 173 points.

- Valpo has finished worse in the final standings than its preseason projection just once in the last eight years.

- Valpo is looking to buck MVC history this year - in 110 years of Valley basketball, only 28 teams have gone from last place one year to an upper division finish the following year.

#### ...looking back at last year

Valpo went 15-17 in its first season as a member of the Missouri Valley Conference.
The Brown and Gold posted a 6-12 record in MVC play in a conference which ended the season ranked eighth in the nation in conference RPI.

- The 2017-18 campaign marked the first time in the last eight years that Valpo has not earned a bid to postseason tournament play.

- Sophomore Bakari Evelyn was named to the MVC's All-Newcomer Team, while sophomore Markus Golder earned a spot on the conference's All-Bench Team.

#### ... in the win at Southern Illinois

- A 12-2 run late in the first half gave Valpo the lead for good in the win over the Salukis.

- The two squads traded offensive punches early in the second half, and for the first 11 minutes of the half, Valpo's lead would fluctuate between seven and 11 points.

-Valpo extended its lead to its apex at 59-46 with 6:46 to play before SIU went on a 12-2 run over the next four minutes.

- With the score 63-61 Valpo with 40 seconds to play, SIU elected to play out the defensive possession, and Deion Lavender received a perfect pass from Derrik Smits and laid it in with under 13 seconds remaining to secure the win.

- Valpo won despite playing without leading scorer Ryan Fazekas due to injury.

- Valpo posted a season-low total of seven turnovers while forcing 13 SIU miscues. Valpo enjoyed an 18-4 advantage in points off turnovers.

- Derrik Smits led three Valpo players in double figures with 16 points - 14 of which came in the second half - and recorded a team-high eight rebounds as well.

#### ... in the win over Bradley

- For the second straight game, a late first-half run was key, as Valpo outscored Bradley 18-2 over a nine-minute stretch to extend a one-point lead to 17 points.

- Valpo limited the Braves to just one field goal over the final 13 minutes of the first half, taking a 31-18 lead into halftime.

The lead remained in double figures for the first 15 minutes of the second half, but a 12-2 run by the Braves cut the advantage to 50-45 with less than three minutes to play.
Bakari Evelyn knocked down a 3-pointer on Valpo's next possession and then followed by feeding Javon Freeman for a dunk, and Bradley got no closer than eight the rest of the way.

- Freeman led the way with 17 points, his highest scoring output against a D-I opponent this year, on 7-of-10 shooting. He was the only Valpo player to score in double figures, but five others scored between six and nine points.

- Daniel Sackey matched his career high with six assists in the win, four of which came before the game's first media timeout.

#### ...looking ahead

- A return home to the ARC awaits Valpo on Saturday as it hosts UNI for a 3 p.m. tipoff as part of Basketball Day Indiana.

- Valpo then heads down to Terre Haute for a matchup against the Sycamores of Indiana State next Wednesday, Jan. 23.

#### ... on the road

- Saturday is the sixth of 13 true road games for Valpo in the 2018-19 regular season, as it is currently 4-2 in true road games this year and 2-0 in MVC road games. - Valpo has already surpassed its overall and MVC-only road win totals from last year, as it went just 3-12 in true road games last season and just 1-8 on the road in MVC play. - Prior to last year, Valpo had finished above .500 in true road games in four of the last five seasons.

#### @RamblersMBB

- Loyola enters Tuesday's first-place matchup at 10-7 overall and 3-1 in MVC play following a 67-64 victory over Illinois State on Saturday.

- Loyola has won nine consecutive MVC home games dating back to last season.

- The Ramblers boast a trio of players averaging better than 13 points per game

- Marques Townes (14.3 ppg), Clayton Custer (13.9 ppg) and Cameron Krutwig (13.4 ppg, 7.4 rpg).

#### Looking For 5-0

- Valpo is looking to get to 5-0 in MVC play on Tuesday - a mark it has reached in conference play just twice this century.

- Despite winning five regular season titles in its last six seasons in the Horizon League, the 2015-16 season was the only time in that stretch Valpo won even its first two league games, starting 6-0 en route to a 16-2 league record.

- The 2002-03 Valpo squad also started 6-0 on its way to a 12-2 record and a Mid-Continent Conference regular season championship, the only other time this century Valpo has won even three straight games to open conference play.

- Last season, it took Valpo until its 16th MVC game to earn its fifth conference win.

#### A Winning Streak

- Valpo has reeled off five consecutive victories heading into Tuesday's contest, its longest winning streak of the season.

- Valpo has now recorded at least one winning streak of five or more games in eight of the last nine seasons.

- The last four in this five-game winning streak have all been MVC games - Valpo's longest conference winning streak since winning eight straight Horizon League games in 2016-17.

#### Getting Gritty on Defense

- It's been Valpo's defensive effort which has helped it get out to its 3-0 start in Missouri Valley Conference action.

- Valpo surrendered 69.8 points per game on 44.4% shooting from the floor in non-conference action.

- Meanwhile, in its first three MVC games, Valpo has given up just 58.2 points per game on 37.5% shooting.

- Digging into the analytics, Valpo has held both Illinois State (85 points per 100 possessions) and Bradley (76.4) to their respective worst offensive performances of the season.

#### **Defending Without Fouling**

- Perhaps the biggest change defensively for Valpo this season has been its ability to play defense without committing fouls and sending opponents to the foul line.

- Last year's team ranked 337th nationally (14th from last) in defensive free throw rate, while this year's squad ranks 49th nationally in the same category.

- In terms of raw numbers, last year's Valpo opponents averaged 23.2 FT/game across all games and 22.8 FT/game in conference play, while this year, opponents are averaging 15.9 FT/game overall and 13 FT/game in conference play.

#### The Balanced Attack

- On the offensive end, Valpo has proven to have multiple threats who can step up through the season's first 17 games.

- Entering Tuesday's game, five different players are averaging in double figures in the scoring column, led by Ryan Fazekas' 12.7 points/game.

- Six different players have led Valpo in scoring in a game this season.

- Valpo last featured five different players averaging in double figures in 2007-08, the program's first season in the Horizon League.

#### First-Half Runs

- Big runs in the opening period have proven key to helping Valpo claim each of its last three victories.



# Men's Basketball Game Notes

Contact: AARON LEAVITT Aaron.Leavitt@valpo.edu **Office:** 219.464.6953 **Cell:** 219.476.6680 www.valpoathletics.com Valpo Sports Media Relations Athletics-Recreation Center 1009 Union Street Valparaiso IN 46383

- Missouri State - 30-6 run over span of 8:02 (8:44-0:42 - took tie game and made it a 24-point lead)

- Bradley - 18-2 run over span of 8:27 (12:42-4:15 - took one-point lead and extended it to 17 points)

- Southern Illinois - 22-6 run over span of 8:06 (8:44-0:38 - took seven-point deficit and turned it into nine-point lead)

#### Freeman Delivering as a Freshman

- Freshman wing Javon Freeman has been a consistent producer for Valpo as a rookie this season.

Freeman, who is currently averaging 11.1 points/game, has scored in double figures nine times and has scored seven or more points in all but one of Valpo's first 17 games.
Only eight Valpo freshmen in the last 30 years have averaged in double figures - the seven who completed a full four years at Valpo all currently reside among the top-20 in program history in career scoring.

- Meanwhile, just past the midway point of the season, Freeman has tallied 31 steals - well within range to challenge Lubos Barton's program single-season record of 63 steals.

- Freeman also currently leads the MVC with 1.8 steals/game - since Valpo helped found the Mid-Continent Conference in 1982-83, only seven Valpo players have led their conference in one of the main five statistical categories. None of those seven players were freshmen, and none led their league in steals.

- Meanwhile, only three MVC freshmen in the last 40 seasons have led The Valley in one of the main stat categories as well.

- Freeman is the only Valpo freshman in the last three decades to open his career with five straight games of 10+ points - only two others had started with three straight such games.

#### **Challenging Start to Conference Play**

- Valpo's schedule in the first quarter-plus of MVC play shaped up to be a tough slate entering the season.

- Valpo will face each of the conference's top four teams in the preseason poll within the first five games of MVC action.

- Valpo has already defeated Illinois State (#2) and Bradley (#4) at the ARC, and Southern Illinois (#3) on the road.

#### **Buzzer Beaters**

- Markus Golder's buzzer-beater against Illinois State added to the lore of last-second shots in Valpo history.

- It was Valpo's first game-winner with the clock at zero since Ryan Broekhoff connected on a 3-pointer to give Valpo the 70-69 win in the 2013 Horizon League semifinal at the ARC over Green Bay.

- It was Valpo's first game-winner from beyond halfcourt since Greg Tonagel drilled a heave from the opposite 3-point line for a 71-68 win over Belmont at the ARC on Jan. 11, 1999.
- Of course, the most famous buzzer-beater in program history came courtesy of Bryce Drew in the first round of the 1998 NCAA Tournament versus Ole Miss.

- Golder's shot came in at the top spot on SportsCenter's Top 10 on Wednesday night's countdown. He became the third different Valpo athlete over three different sports to earn a SportsCenter Top 10 spot since Valpo joined The Valley.

#### **Earning Honors**

- Junior Ryan Fazekas became the first Valpo player since the program joined the MVC to earn a weekly award from the conference office, as he was named the MVC Newcomer of the Week on Jan. 2.

## Media Relations Information

Requests to cover home men's basketball games should be made through Aaron Leavitt, Assistant Director of Athletics for Media Relations, by contacting 219.464.6953 or Aaron.Leavitt@valpo.edu . Credentials and media seating are available at the ARC for working media only. Updated statistics and notes from both schools will be available in the media room.

During the week, all player and coach interview requests should be directed to Aaron Leavitt. Media planning to attend practice should call ahead to confirm practice time. Game-day interviews prior to the contest are not permitted. Coach Lottich and requested players will be available following the game in the media room.

MVC Standings						
(as of January 13)						
MVC Overall						
Team	W-L	Pct.	W-L	Pct.		
Valparaiso	4-0	1.000	11-6	.647		
Loyola	3-1	.750	10-7	.588		
Indiana State	2-2	.500	10-6	.625		
Illinois State	2-2	.500	9-8	.529		
Southern Illinois	2-2	.500	9-8	.529		
Missouri State	2-2	.500	8-9	.471		
Evansville	2-2	.500	8-9	.471		
UNI	2-2	.500	7-10	.412		
Drake	1-3	.250	12-5	.706		
Bradley	0-4	.000	8-9	.471		

MVC Ctandinar

## **MVC Schedule**

**Tuesday, January 15** 

\*Southern Illinois at Illinois State, 6 p.m. \*Valparaiso at Loyola, 7 p.m.

#### Wednesday, January 16

\*Drake at Bradley, 7 p.m. \*Indiana State at UNI, 7 p.m. \*Evansville at Missouri State, 7 p.m.

#### Saturday, January 19

\*Loyola at Indiana State, 1 p.m.
\*Illinois State at Evansville, 1 p.m.
\*UNI at Valparaiso, 3 p.m.

#### Sunday, January 20

\*Bradley at Southern Illinois, 3 p.m. \*Missouri State at Drake, 3 p.m.

#### Wednesday, January 23

\*Valparaiso at Indiana State, 6 p.m. \*Illinois State at Bradley, 6 p.m. \*UNI at Southern Illinois, 7 p.m. \*Evansville at Drake, 7 p.m. \*Loyola at Missouri State, 8 p.m.

Saturday, January 26 \*Bradley at Missouri State, 3 p.m. \*Drake at Valparaiso, 7 p.m. \*Evansville at UNI, 7 p.m.

Sunday, January 27 \*Indiana State at Illinois State, 1 p.m. \*Southern Illinois at Loyola, 3 p.m.



## **Men's Basketball Game Notes**

Contact: AARON LEAVITT Aaron.Leavitt@valpo.edu **Office:** 219.464.6953 **Cell:** 219.476.6680 www.valpoathletics.com

Valpo Sports Media Relations Athletics-Recreation Center 1009 Union Street Valparaiso IN 46383

- Fazekas earned the honor after leading all players in scoring with 19 points - including five 3-pointers - in Valpo's win over Purdue Northwest.

- Fazekas repeated as MVC Newcomer of the Week Jan. 7 after pouring in 10 3-pointers over Valpo's first two MVC wins over Illinois State and Missouri State.

#### Shooting - The Highs and the Lows

- The difference in Valpo's 3-point shooting in wins versus losses this year is striking - in its 10 victories, Valpo is hitting 40% from the 3-point line, while in its six losses, Valpo is shooting just 23.8% from deep.

- Valpo has hit more than four 3-pointers just twice in its six losses and has shot better than 29% from deep in a loss just once.

- Meanwhile, Valpo has enjoyed a number of strong shooting performances in wins, including a 15-of-27 effort from deep in its win at George Washington and a 12-of-24 performance in the win at Missouri State.

- The 15 triples were the program's highest total against a Division I opponent since going 15-of-26 from deep in a Feb. 5, 2013 win over UIC.

#### **Redshirts Aplenty**

- Valpo boasts five players on this year's team who have redshirted.

- Derrik Smits redshirted due to injury in his first year at Valpo, while Bakari Evelyn and Ryan Fazekas each sat out as a redshirt after transferring from Nebraska and Providence, respectively.

Deion Lavender and Markus Golder both redshirted before arriving at Valpo as well.
Only 12 schools nationally have more redshirts on their active roster this year than Valpo's five.

- Valpo also has a pair of Division I transfers in Eron Gordon and Nick Robinson sitting out this season as redshirts as well.

#### What's Back

- Seven letterwinners return from last year's team, including three starters.

- The returnees are highlighted by MVC All-Newcomer Team honoree Bakari Evelyn and MVC All-Bench Team selection Markus Golder.

- In all, Valpo returns 63.3% of its scoring, 66.6% of its rebounding and 64.1% of its minutes played from last season in 2018-19.

#### What's New

- Five players have made their Valpo debuts this season.

Valpo's lone senior is a graduate transfer, as Deion Lavender joined the program for his final season of collegiate eligibility after spending the last two years at UAB.
Junior Ryan Fazekas is eligible this year after sitting out last season as a transfer from Providence.

- Valpo welcomed a trio of true freshmen to the fold this year: Chicago native Javon Freeman, Winnipeg product Daniel Sackey and Bowman Academy graduate Langston Stalling.

#### **Developing Pros**

- Valpo has produced a myriad of professional basketball players over the last 25 years, most notably a pair of NBA players in the last two years.

- Ryan Broekhoff (class of 2013) signed a contract with the Dallas Mavericks in the summer of 2018 after spending five seasons playing internationally in Russia and Turkey.

- Broekhoff tallied a season-high 15 points on 6-of-8 shooting from the floor (3-5 3PT) in 22 minutes of action Jan. 5 in a 106-100 loss against Philadelphia.

- Alec Peters (class of 2017) was the 54th pick in the 2017 NBA Draft by the Phoenix Suns.

- Peters appeared in 20 games for the Suns in 2017-18, highlighted by a 36-point performance in the season finale against Dallas - a new single-game high by a Valpo alum in the NBA.

- Peters is currently playing for CSKA Moscow in Russia.

- 2018 Valpo graduates Tevonn Walker and Max Joseph are currently playing for Hamburg Towers in Germany and Nassjo Basket in Sweden, respectively.

- Valpo has now produced 50 pro basketball players over the last 25 years.

#### The International Flavor

- This year's squad continues the international pipeline that Valpo has cultivated over the past two-plus decades.

- The Crusaders boast a pair of international players on this year's roster.

- Represented are Canada (Sackey) and Spain (Sorolla).

- Over the past 22 years, the Crusaders have welcomed 34 international players from 19 different countries.

#### **Deion Lavender**

- Lavender pulled down 10 rebounds to go with seven points and five assists in the win at Missouri State.

- Lavender reached 10 assists for the second time this year in the win at George Washington.

- Lavender tallied 12 points and game highs of seven rebounds and seven assists in the win over UC Riverside.

- Lavender became the first Valpo player in over a decade to reach double figures in assists and the first in 21 years to do so without committing a turnover, posting 10 assists, six rebounds and five points at West Virginia.

- Lavender was named Honorable Mention All-Tournament at Myrtle Beach.

- Lavender led all players in the win over Monmouth with 18 points and eight rebounds.

- Lavender is a graduate transfer who joins the Valpo program after spending the last two years at UAB.

- Lavender led UAB and ranked eighth in Conference USA with 3.4 assists/game in

2016-17, while also ranking ninth in the conference that season in assist/turnover ratio. - Lavender played as a freshman in the MVC for Southern Illinois (2014-15), averaging 6.6 points/game and raising his scoring average to 8.6 points/game within MVC play.

#### Bakari Evelyn

- Evelyn hit a 3-pointer and dished out an assist on back-to-back possessions inside the final three minutes in the win over Bradley, helping extend a five-point lead to 10 points. - Evelyn knocked down a trio of 3-pointers in a 13-point effort in the win at Missouri State.

- Evelyn connected on a career-best 10 field goals, including a career-high six 3-pointers, in finishing with 27 points in the win at George Washington.

- Evelyn finished with 13 points, a team-high five assists and matched his career best with four steals in the win at UNLV.

- Evelyn notched a team-best 16 points - 15 of which came after halftime - and sent

Valpo to overtime with a jumper with 11 seconds to play in the win over SIUE.

- Evelyn was an MVC All-Newcomer Team selection last year.

- Evelyn was the lone Valpo player to start all 32 games and averaged 12.6 points/ game to rank second on the team.

- Evelyn led Valpo with 93 assists and averaged a team-best 14.1 points/game in MVC-only play, connecting at a 42.3% clip from 3-point range against MVC opponents.

#### Markus Golder

- Golder hit a 50-foot buzzer-beater for the win over Illinois State, a play which was number one on SportsCenter's Top 10.

- Golder also had three rebounds, a second-chance basket, a pair of free throws and drew two charges in the final 90 seconds of the win.

- Golder matched his career best with 18 points in the win over PNW, including five dunks.

- Golder matched his season best with 16 points (6-8 FG) vs. UC Riverside.
- Golder paced Valpo with 15 points and eight rebounds versus Western Kentucky.
  Golder scored 16 points in just 18 minutes off the bench in the season-opening

vin over Concordia.

- Golder was named to the MVC All-Bench Team last season in his first year at Valpo. - Golder averaged 22.6 minutes/game, mainly off the bench, and finished third on

the team with 9.5 points/game.

- Golder paced Valpo with 138 total rebounds on the year, and also led Valpo in both 3-point percentage (42.9%) and free throw percentage (83.1%).



## **Men's Basketball Game Notes**

Contact: AARON LEAVITT Aaron.Leavitt@valpo.edu **Office:** 219.464.6953 **Cell:** 219.476.6680 www.valpoathletics.com Valpo Sports Media Relations Athletics-Recreation Center 1009 Union Street Valparaiso IN 46383

#### Ryan Fazekas

- Fazekas exited the game against Bradley with an ankle injury seven minutes in, and missed last game at Southern Illinois.

- Fazekas matched his season high with six 3-pointers, leading the team with 18 points in the win at Missouri State.

- Fazekas paced Valpo with 19 points against Ball State, and again in the win over PNW.

- Fazekas knocked down a career-high six 3-pointers for a career-best 22 points, 16 of which came in the second half, in the win at George Washington.

- Fazekas was nearly perfect from the floor (5-6 FG; 3-4 3PT) for 15 points at West Virginia.

- Fazekas was named Honorable Mention All-Tournament at Myrtle Beach.

- Fazekas has two years of eligibility remaining after sitting out last season following a transfer from Providence.

- Fazekas appeared in 58 games in his two years with the Friars, making 19 starts.

- Fazekas helped lead Marquette Catholic H.S. to the Indiana 1A state championship

in 2014 and a repeat appearance in the state title game in 2015.

#### Jaume Sorolla

- Sorolla knocked down his first career 3-pointer and finished with six points and three rebounds in the win over Bradley.

- Sorolla scored nine points (4-5 FG) and grabbed six rebounds in the win at Missouri State.

- Sorolla narrowly missed a double-double in the win over PNW, finishing with 11 points and nine rebounds.

- Sorolla led Valpo with six rebounds in 25 minutes off the bench against Ball State.

- Sorolla made his season debut at UNLV, scoring two points and grabbing three rebounds in nine minutes of action.

- Sorolla missed Valpo's first six games of the season (ankle).

- Sorolla saw action in 30 games as a sophomore for Valpo, starting 14 times.

- Sorolla averaged 4.9 points and 3.4 rebounds per game as a sophomore and led

Valpo with 32 blocked shots.

#### **Derrik Smits**

- Smits led Valpo with 16 points, 14 of which came in the second half, and eight rebounds last time out in the win at Southern Illinois.

- Smits matched his career high with 12 rebounds and scored a team-best 14 points for his second career double-double against High Point.

- Smits led Valpo with 18 points (8-13 FG) and added six rebounds vs. UCR.

- Smits posted his first career double-double at UNLV, finishing with a team-high 20 points and a career-best 12 rebounds.

Smits scored 20 points (9-12 FG) and blocked a career-high five shots at West Virginia - the first Valpo player to reach both marks in the same game since 1998.
Smits was named Honorable Mention All-Tournament at Myrtle Beach.

- Smits led all players against Wake Forest with a career-high 23 points - 19 of which came in the second half - and added seven rebounds as well.

- Smits appeared in all 32 games for the Crusaders as a sophomore, making 18 starts - including each of the final 16 games of the year.

- Smits averaged 7.5 points and 3.6 rebounds per game in 2017-18, scoring in double figures 10 times as a sophomore.

#### **Micah Bradford**

- Bradford has been inactive the last 13 games.

- Bradford averaged 16.4 minutes/game off the bench as a sophomore for Valpo.

- Bradford scored 5.1 points/game last year and finished second on the team with 68 assists, while also posting the team's best assist/turnover ratio (1.79/1).

#### John Kiser

- Kiser earned his first start in over a calendar last time out in the win at SIU, scoring give points in 13 minutes of action.

- Kiser started the second half and played a total of 14 minutes in the win over Bradley.
- Kiser scored three points and grabbed six rebounds in the win over PNW.

- Kiser finished with six points and a team-high seven rebounds in the season-opening win over Concordia.

- Kiser was awarded a scholarship prior to his sophomore year in 2017-18.

- Kiser averaged 18.2 minutes/game and grabbed 3.7 rebounds/game last season, leading Valpo in rebounds on eight occasions.

#### Mileek McMillan

- McMillan finished with nine points and six rebounds in the win over PNW.

- McMillan scored six points in 10 minutes off the bench at Texas A&M.
- McMillan hit a 3-pointer and tallied a pair of steals in the win at GW.

- McMillan scored seven points against WKU and six points vs. Wake Forest.

- McMillan appeared in all 32 games as a freshman for Valpo, starting each of the season's final 18 games.

- McMillan averaged 10.6 minutes/game as a rookie and shot 36.4% from 3-point range for the season.

#### Javon Freeman

- Freeman led Valpo with his season high against a D-I opponent, scoring 17 points on 7-of-10 shooting in the win over Bradley.

- Freeman tallied 15 points and seven rebounds in the win at GW.

- Freeman is the only Valpo freshman in the last 30 years to open his career with five straight games of 10+ points - only two others had started with three straight such games.

- Freeman posted 11 points, six rebounds and four assists in the win over SIUE.

- Freeman scored in double figures in all three of Valpo's games in Myrtle Beach.

- Freeman was 7-of-8 from the field and 6-of-8 from the foul line for a game-high 22

points to go with four assists and three steals in the season-opening win over Concordia. - Freeman became the first Valpo freshman to lead the team in scoring in a season opener and produced the highest scoring output by a freshman in his debut since Lubos Barton in 1998.

- Freeman finished his senior year fifth in voting for Mr. Basketball in the state of Illinois and was a consensus top-10 player in the Illinois Class of 2018.

- Freeman led Whitney Young to the Illinois class 4A state championship in 2017 as a junior and a second straight championship game appearance in 2018.

#### **Daniel Sackey**

- Sackey matched his season high with six assists in the win over Bradley, four of which came before the first media timeout.

- Sackey finished with five points, four rebounds and six assists in his first career start against PNW.

- Sackey handed out four assists in the win over UC Riverside and added four rebounds.

- Sackey debuted with 13 points, four rebounds and three assists off the bench in the season-opening win over Concordia.

Sackey played his final season of prep basketball for Thornlea Secondary School, earning First Team All-Star honors from the Ontario Scholastic Basketball Association.
Sackey was selected to the 2018 BioSteel All-Canadian Game, where he won the

Slam Dunk Contest leading up to the game. - Sackey played with the Canadian u17 squad at the 2016 FIBA u17 World Cham-

- Sackey played with the Canadian u17 squad at the 2016 FIBA u17 World Championship in Spain.



## Men's Basketball Game Notes

Contact: AARON LEAVITT Aaron.Leavitt@valpo.edu **Office:** 219.464.6953 **Cell:** 219.476.6680 www.valpoathletics.com Valpo Sports Media Relations Athletics-Recreation Center 1009 Union Street Valparaiso IN 46383

#### Langston Stalling

- Stalling grabbed a rebound in two minutes of action at Texas A&M.
- Stalling knocked down all four of his free throw attempts and grabbed three rebounds in his debut vs. Concordia.
  Stalling is a walk-on attending Valparaiso University on a Lilly Scholarship and was class valedictorian at Bowman Academy.
- Stalling averaged 18.6 points, 4.5 rebounds, 2.6 assists and 2.4 steals as a senior for the Eagles.

#### **Eron Gordon**

- Gordon is a transfer from Seton Hall who is sitting out the 2018-19 season and will have two seasons of eligiblity remaining.

- Gordon was an Indiana All-Star selection following his senior year at Cathedral H.S. and was a finalist for Indiana's Mr. Basketball award.

- Gordon is the younger brother of Eric Gordon, who is in his 11th season in the NBA.

#### Nick Robinson

- Robinson is a transfer from Saint Joseph's who is sitting out the 2018-19 season and will have two years of eligibility remaining.

- Robinson started 30 times over his two years at St. Joe's and closed his sophomore year strong, averaging 9.5 points and 5.7 rebounds per game in Atlantic 10 play.

- Robinson was a Second Team All-State selection from both the Associated Press and the IBCA as a senior at Kenwood Academy.

## **Superlatives**

#### **Double-Digit Scoring:**

Valpo - 56 (Smits-12; Fazekas-11; Golder-10; Evelyn-9; Freeman-9; Lavender-3; Sackey-1; Sorolla-1) Opponents - 44

#### **Double-Digit Rebounding:**

Valpo - 3 (Smits-2; Lavender-1) Opponents - 4

#### Double-Digit Assists:

Valpo - 2 (Lavender-2) Opponents - 0

#### **Double Doubles:**

Valpo - 3 (Smits-2; Lavender-1 [pts/asts]) Opponents - 4

#### Dunks:

Valpo - 61 (Golder-18; Smits-16; Freeman-13; Lavender-7; Fazekas-3; McMillan-2; Kiser-1; Sorolla-1) Opponents - 19

## Valpo When...

		Tenpo I			
20	18-19	<b>Under Lottich</b>		2018-19	<b>Under Lottich</b>
Playing at home	6-2	31-8	Outrebounding opponents	7-0	42-5
Playing on the road	4-2	14-20	Outrebounded by opponents	4-6	8-25
Playing at a neutral site	1-2	5-4		11.0	50.0
			Outscoring opponents	11-0	50-0
Playing at night (5 p.m. or later local)	6-3	34-24	Outscored by opponents	0-6	0-32
Playing during the day (noon-4:59 p.m.)	5-2	16-7	Better FG% than opponents	7-1	41-6
Playing during the morning (before noon)	0-1	0-1	Worse FG% than opponents	4-5	9-25
			Worse i Gyt than opponents	15	, 20
Leading at halftime	7-1	38-6	Better FT% than opponents	7-4	36-15
Tied at halftime	1-0	3-1	Worse FT% than opponents	4-2	14-17
Trailing at halftime	3-5	9-25			
Playing overtime	1-0	1-1	Fewer turnovers than opponents	6-3	24-13
			More turnovers than opponents	5-2	25-18
Playing in November	4-3	19-4	Scoring 80 or more points	5-0	22-1
Playing in December	3-3	8-11	Scoring 70-79 points	2-2	18-9
Playing in January	4-0	14-7	Scoring 60-69 points	3-2	9-10
Playing in February	0-0	9-7	Scoring less than 60 points	1-2	1-12
Playing in March	0-0	0-3			
			Opponents score 80 or more points	0-2	2-14
Playing on Sunday	1-1	8-4	Opponents score 70-79 points	3-2	11-10
Playing on Monday	0-1	5-1	Opponents score 60-69 points	5-1	23-6
Playing on Tuesday	2-1	6-3	Opponents score less than 60 points	3-1	14-2
Playing on Wednesday	3-1	8-8	Come desided by 5 mainte on loss	4 1	0.0
Playing on Thursday	0-1	3-7	Game decided by 5 points or less Game decided by 6-10 points	4-1 2-1	8-8 14-8
Playing on Friday	1-0	7-2	Game decided by 0-10 points Game decided by 11-15 points	2-1 2-2	9-6
	4-1	13-7	Game decided by more than 15 points		19-10
Playing on Saturday	4-1	13-/	Sume decided by more than 15 points	52	1710



# Men's Basketball Game Notes

Contact: AARON LEAVITT Aaron.Leavitt@valpo.edu **Office:** 219.464.6953 **Cell:** 219.476.6680 www.valpoathletics.com Valpo Sports Media Relations Athletics-Recreation Center 1009 Union Street Valparaiso IN 46383

## 2018-19 Valparaiso Men's Basketball Roster

#	Name	Pos.	Ht.	Wt.	Yr.	Hometown/High School [Prev. School]
0	Javon Freeman	G	6-3	175	Fr.	Chicago, Ill./Whitney Young
1	<b>Micah Bradford</b>	G	6-2	155	Jr.	Bourbonnais, Ill./Bradley-Bourbonnais
2	<b>Deion Lavender</b>	G	6-3	205	R-Sr.	Alton, Ill./Marquette Catholic [UAB/Southern Illinois]
3	Daniel Sackey	G	5-9	175	Fr.	Winnipeg, Manitoba, Canada/Thornlea
4	Bakari Evelyn	G	6-2	180	R-Jr.	Detroit, Mich./Hillcrest [Ariz.] Academy/Southfield Christian [Nebraska]
5	Markus Golder	G/F	6-6	195	R-Jr.	Portland, Ore./Clackamas [North Idaho]
12	Langston Stalling	G	6-3	210	Fr.	Gary, Ind./Bowman Academy
14	Jaume Sorolla	С	7-0	240	Jr.	Tortosa, Spain/Sunrise Christian [Kan.] Academy
21	<b>Derrik Smits</b>	С	7-1	240	R-Jr.	Zionsville, Ind./Zionsville
23	Mileek McMillan	F	6-8	220	So.	Merrillville, Ind./Merrillville
33	John Kiser	G/F	6-5	205	Jr.	Noblesville, Ind./Noblesville
35	Ryan Fazekas	G/F	6-7	200	R-Jr.	Chesterton, Ind./Marquette Catholic [Providence]
	Eron Gordon	G	6-3	200	Jr.*	Indianapolis, Ind./Cathedral [Seton Hall]
	Nick Robinson	G	6-5	200	Jr.*	Chicago, Ill./Kenwood [Saint Joseph's]

\* - indicates player must sit out the 2017-18 season due to NCAA transfer regulations

## **Coaching Staff**

Head Coach: **Matt Lottich** (Stanford, 2004) – 3rd season Associate Head Coach: **Luke Gore** – 17th season Assistant Coaches: **Todd Townsend** – 1st season; **Rob Holloway** – 1st season Special Assistant to the Head Coach/Director of Basketball Operations: **Matt Bowen** – 1st season Strength and Conditioning Coach: **Derek Bol** – 7th season

## Among the Missouri Valley Conference Leaders

Individual Leaders (among top 5)					
Ryan Fazekas	3PTM/Game	1st	2.8		
Javon Freeman	Steals	1st	1.8		
John Kiser	Field Goal Pct.	5th	.588		
Deion Lavender	Assists	3rd	5.1		
Deion Lavender	Assist/TO Ratio	4th	2.56		
Derrik Smits	Field Goal Pct.	3rd	.620		
Team Leaders (among top 3)					
Scoring Defense		2nd	67.1		
Assists	2nd	15.7			
Assist/Turnover	2nd	1.20			
Scoring Margin	3rd	+5.4			
Field Goal Pct.	3rd	.470			
3-Point Pct. Defe	ense	3rd	.316		
Offensive Rebou	3rd	.288			

## **Pronunciation Guide**

Bakari Evelyn - buh-KAR-ee EE-vuh-lynn Ryan Fazekas - fuh-ZEEK-iss John Kiser - KY-zer Matt Lottich - lot-ICK Mileek McMillan - muh-LEEK Jaume Sorolla - HAO-may [or goes by Jay] suh-ROY-uh

## Valpo Versus Loyola

All-time series: Loyola leads 36-15 At Valpo: Loyola leads 18-6 At Loyola: Loyola leads 18-7 At unknown site: Valpo leads 2-0 Current streak: Loyola W2 Current streak at Valpo: Loyola W2 Current streak at Loyola: Loyola W1 Last 10 meetings: Valpo leads 6-4

Last 10 Meetings					
Date	Site	W/L	Score		
Feb. 14, 2018	Chicago, Ill.	L	80-71		
Jan. 21, 2018	Valparaiso, Ind.	L	70-54		
Feb. 19, 2013	Chicago, Ill.	W	85-76		
Jan. 2, 2013	Valparaiso, Ind.	L	63-54		
Feb. 21, 2012	Valparaiso, Ind.	W(ot)	66-62		
Jan. 19, 2012	Chicago, Ill.	W	69-48		
Feb. 24, 2011	Valparaiso, Ind.	L	68-48		
Dec. 4, 2010	Chicago, Ill.	W	66-56		
Feb. 17, 2010	Valparaiso, Ind.	W	84-73		
Jan. 23, 2010	Chicago, Ill.	W	86-67		



# Men's Basketball Game Notes

Contact: AARON LEAVITT Aaron.Leavitt@valpo.edu **Office:** 219.464.6953 **Cell:** 219.476.6680 www.valpoathletics.com Valpo Sports Media Relations Athletics-Recreation Center 1009 Union Street Valparaiso IN 46383



# Matt Lottich

## 3rd Season \* Stanford, 2004 50-32 Overall and at Valpo

Matt Lottich is in his sixth season overall at Valparaiso University and third season as head coach of the men's basketball program for the 2018-2019 season.

Lottich led Valpo to 15 victories in his second season in charge in 2017-2018 and guided the Crusaders through the move to the Missouri Valley Conference, which ended the campaign ranked eighth nationally in conference RPI.

In his first season at the helm of the Crusader men's basketball program, Lottich guided Valpo to its fifth Horizon League regular season championship in the last six years as he led the Crusaders to 24 wins and an at-large berth into the NIT. Lottich's inaugural season as head coach was highlighted by a home win over a nationally-ranked Rhode Island squad, as well as neutral-site wins over Alabama and BYU to capture the MGM Grand Main Event.

Lottich coached the Horizon League Player of the Year and an NABC Third Team All-American in Alec Peters, guiding the senior as he closed out one of the top careers in program history. Peters enjoyed his finest season as a senior, ranking among the top-20 in the nation in both scoring and rebounding and breaking five of Valpo's career records.

Lottich was hired as the 22nd head coach in the history of the Valpo men's basketball program in April of 2016. Lottich, who had served the previous three seasons as an assistant coach on the Crusaders' staff, became just the program's fifth head coach in the last 36 years.

Lottich arrived at Valparaiso University in summer 2013 and helped guide the Crusaders to 78 victories over his three seasons as an assistant. Valpo won two Horizon League regular season championships and one league tournament title over those three years.

The Crusaders recorded the top two victory totals in program history over Lottich's final two years as an assistant. Valpo broke the previous school record for wins in a season during the 2014-2015 campaign, winning 28 games and earning a berth in the NCAA Tournament. Then, the 2015-2016 season saw Valpo win a program-record 30 games and advance to the NIT championship game at Madison Square Garden.

Lottich brings nearly a decade of professional playing experience to the head coaching position at Valparaiso University. Lottich spent eight years playing professionally in Japan for the Oita Heat Devils and the Osaka Evessa, earning All-Star recognition four times. He also played one season in Germany in the Bundesliga for the Dusseldorf Giants, played one season in New Zealand in the NBL for the Harbor Heat and was a member of the New Jersey Nets' summer league team in 2004.

Lottich played collegiately at Stanford University from 2000 through 2004. As a senior in 2003-2004, he helped lead the Cardinal to the Pac-10 title while earning NABC All-Star plaudits, awarded to the top-15 seniors in college basketball. He was also a member of the Wooden Award midseason watch list and was an Honorable Mention All Pac-10 selection as a senior. Lottich was also a member of the program's conference championship squad as a freshman in 2000-2001 and still ranks among Stanford's single-season and career leaders in 3-pointers made.

Off the court, Lottich came to Valpo from the National Collegiate Scouting Association, where he started in January 2013. Lottich ascended to the position of head scout during his time with the NCSA, which helps high school athletes navigate the world of college recruiting. Lottich also co-founded the TEAM Life Skills basketball camp in 2004 and spent nine years managing and developing the camp.

Lottich played his prep basketball at New Trier [III.] H.S., where he was named the Chicago Tribune Athlete of the Year in 2000 and holds the distinction of being the program's all-time leading scorer. Lottich graduated from Stanford University in 2004 and currently resides in Valparaiso with his wife, Kylan, and their four children: Grace, Matthan, Christian and Landon.

# Men's Basketball Game Notes

Contact: AARON LEAVITT Aaron.Leavitt@valpo.edu Office: 219.464.6953 Cell: 219.476.6680 www.valpoathletics.com

Valpo Sports Media Relations Athletics-Recreation Center 1009 Union Street Valparaiso IN 46383

# **#0 Javon Freeman** Guard \* 6'3" \* 175 lbs. \* Freshman Chicago, III. Whitney Young H.S.



**2018-19:** Opened career with 22 points on 7-of-8 shooting (2-2 3PT) and 6-of-8 from the foul line in Nov. 6 win over Concordia University Chicago ... became first Valpo freshman to pace the Crusaders in their season opener, as well as the highest-scoring Crusader freshman in his Valpo debut, since Lubos Barton scored

27 in a win over South Carolina in November of 1998 ... added four rebounds, four assists and a team-best three steals as well ... tallied 10 points against Western Kentucky on Nov. 15 ... finished with 12 points, four rebounds and three assists in win over Monmouth Nov. 16 ... closed out Myrtle Beach Invitational with 11 points versus Wake Forest Nov. 18 ... tallied 11 points, six rebounds and four assists in overtime win over SIUE Nov. 21 ... first Valpo freshman in at least 30 years to open career with five straight double-figure scoring efforts - only two others (Bryce Drew, Erik Buggs) had opened with even three straight ... had his streak of double-digit scoring totals come to an end Nov. 24 at West Virginia, finishing with nine points ... tallied nine points, three assists and three steals in Nov. 28 win at UNLV ... went 4-of-6 from the floor for eight points and added three assists in Dec. 2 win over UC Riverside ... set a season high with seven rebounds to go with nine points Dec. 4 against High Point ... poured in 15 points and matched season best with seven rebounds, also adding three assists without a turnover in Dec. 8 win at George Washington ... tallied seven points, four rebounds and two steals Dec. 17 against Ball State ... registered nine points and four assists in Dec. 29 win over Purdue Northwest ... finished with five points and six rebounds Jan. 2 in win over Illinois State ... notched nine points and four rebounds in Jan. 5 win at Missouri State ... led all players with 17 points on 7-of-10 shooting in win against Bradley Jan. 8 ... also tallied three steals against the Braves to tie a season best ... registered 11 points, six rebounds, three assists and a pair of steals in Jan. 12 win at Southern Illinois.

**Prep:** Standout for Whitney Young H.S. in his final two years of high school ... finished senior year fifth in voting for Mr. Basketball in the state of Illinois ... a consensus top-10 player in the Illinois Class of 2018 ... led Whitney Young to the Illinois class 4A state championship in 2017 as a junior and a second straight championship game appearance in 2018 ... averaged nearly 20 points and six rebounds per game as a senior, earning First Team All-State honors from the Chicago Sun-Times, the Chicago Tribune and the IHSA ... a Third Team All-State selection as a junior by the IHSA, averaging 13.6 points and better than five rebounds per game ... played previously at Seton H.S. ... played his AAU basketball for Meanstreets.

Personal: Son of Deanna Liberty ... major is sports management.

Points	22, Concordia Chicago (11/6/18)
Rebounds	7, three times (M.R. 12/29/18)
Assists	4, three times (M.R. 12/29/18)
Steals	3, four times (M.R. 1/8/19)
Blocks	2, High Point (12/4/18)
FG Made	7, twice (M.R. 1/8/19)
<b>3PT Made</b>	2, three times (M.R. 12/8/18)
FT Made	6, Concordia Chicago (11/6/18)

# Men's Basketball Game Notes

Contact: AARON LEAVITT Aaron.Leavitt@valpo.edu Office: 219.464.6953 Cell: 219.476.6680 www.valpoathletics.com

Valpo Sports Media Relations Athletics-Recreation Center 1009 Union Street Valparaiso IN 46383

# **#1 Micah Bradford** Guard \* 6'2" \* 155 lbs. \* Junior Bourbonnais, III. Bradley-Bourbonnais H.S.



**2018-19:** Inactive for first two games of the season ... made season debut Nov. 16 in win over Monmouth ... inactive last 13 games.

**2017-18:** Saw action in 31 games off the bench for the Crusaders, averaging 16.4 minutes/game ... scored 5.1 points/game and finished second on the team with 68 assists ... posted team's best assist/turnover ratio (1.79/1) ... led Crusaders in assists on five occasions ... opened season with career-best 20-point effort in just 16 minutes off the bench in Nov. 10 win over North Park ... went 8-of-12 from the field in the win over the Vikings ... scored eight points apiece in three straight wins Nov. 15-21 at SIUE and against SE Louisiana and Samford ... posted nine points and four rebounds at Northwestern Dec. 14 ... scored eight points in just 12 minutes of action Dec. 18 in victory at Santa Clara ... set new career bests with five rebounds and six assists, committing just one turnover, while also scoring eight points in Jan. 6 win over Southern Illinois ... broke career best the next time out, dishing out seven assists in Jan. 10 win over Drake ... set a new career high for the third straight game Jan. 13 at UNI, tallying nine assists against just one turnover while also scoring eight points ... posted nine points in win over Indiana State Jan. 31 ... hit all four of his free throw attempts in six-point, four-assist effort in Feb. 17 win over Bradley ... totaled eight points and five assists in MVC Tournament game against Missouri State Mar. 1.

**2016-17:** Appeared in all 33 games for the Crusaders as a freshman, starting on 11 occasions ... averaged 4.0 points in 14 minutes per game ... scored in double figures three times ... started 11 consecutive Horizon League contests for Valpo Jan. 12-Feb. 17, a stretch during which the Crusaders went 9-2 ... opened career with seven points in 14 minutes of run Nov. 11 versus Southern Utah ... tallied 12 points in Nov. 14 win over Coppin State, including a 4-for-4 effort from the foul line ... also grabbed a season-high five rebounds in the win over the Eagles, a mark he would match Feb. 2 at Milwaukee ... scored eight points apiece in wins over Indiana State (Dec. 17) and Chicago State (Dec. 28) ... made first career start at Youngstown State Jan. 12 ... poured in 11 points in Jan. 16 victory over Green Bay ... knocked down a trio of 3-pointers in win against Northern Kentucky Jan. 29 ... scored season-high 14 points in Feb. 2 victory at Milwaukee, going 5-of-8 from the field - including 3-for-4 from 3-point range - in a season-high 32 minutes of action ... handed out season-best four assists and tallied a pair of steals in Feb. 19 win at Detroit Mercy, as well as recording his first career dunk ... came up with highlight reel play against the Titans as well, hitting a 65-footer that didn't count at halftime buzzer as it ricocheted off of the shot clock before falling through the basket.

**Prep:** A four-year letterwinner for the Boilermakers ... All-Area choice as a senior, averaged 19.2 points, 5.2 rebounds, 3.9 assists and 3 steals per game ... two-time All-Conference selection ... averaged 21 points per game as a junior ... ranked among the top-20 prospects in the Illinois Class of 2016 ... finished career as Bradley-Bourbonnais' all-time leading scorer.

Personal: Son of Barry and Aisha Bradford ... major is communication.

	CAREER HIGHS	2018-19 SEASON HIGHS
Points	20, North Park (11/10/17)	Points
Rebounds	5, three times (M.R. 1/6/18)	Rebounds
Assists	9, at UNI (1/13/18)	Assists
Steals	2, nine times (M.R. 2/24/18)	Steals
Blocks	1, twice (M.R. 1/17/18)	Blocks
FG Made	8, North Park (11/10/17)	FG Made
<b>3PT Made</b>	3, twice (M.R. 2/2/17)	3PT Made
FT Made	4. twice (M.R. 2/17/18)	FT Made

# Men's Basketball Game Notes

Contact: AARON LEAVITT Aaron.Leavitt@valpo.edu Office: 219.464.6953 Cell: 219.476.6680 www.valpoathletics.com Valpo Sports Media Relations Athletics-Recreation Center 1009 Union Street Valparaiso IN 46383

# **#2 Deion Lavender** Guard \* 6'3" \* 205 lbs. \* R-Senior Alton, III. \* Marquette Catholic [UAB/Southern Illinois]

Graduate transfer in his final year of eligibility in 2018-19.



2018-19: Opened Valpo career with nine points, three rebounds, two steals and a team-best five assists (against just one turnover) in Nov. 8 win over Concordia University Chicago ... registered eight points and game-high seven assists Nov. 15 versus Western Kentucky ... led all players with 15 points, eight rebounds and five assists in win over Monmouth Nov. 16 ... tallied six points, five rebounds and six assists Nov. 18 against Wake Forest ... named to Myrtle Beach Invitational Honorable Mention All-Tournament Team ... first Valpo player in at least three decades to record five or more assists in each of the season's first four games ... just missed a double-double in Nov. 21 win over SIUE, tallying 10 points and a game-high nine rebounds ... handed out 10 assists without committing a turnover while also adding five points and six rebounds Nov. 24 at West Virginia ... first Valpo player to reach double figures in assists since February of 2007, and first to tally at least 10 assists without a turnover since January of 1997 ... posted nine points, four rebounds, three assists and a team-high four steals in win at UNLV Nov. 28 ... finished with 12 points (6-8 FG), seven rebounds and seven assists Dec. 2 in win over UC Riverside ... finished with eight points, six rebounds and four assists versus High Point Dec. 4 ... reached double figures in assists again Dec. 8 in win over George Washington, handing out 10 assists ... scored eight points against Ball State Dec. 17 ... finished with four points, four rebounds and four assists Dec. 19 at Texas A&M ... came off bench with seven points and five assists without committing a turnover Dec. 29 in win over Purdue Northwest ... scored eight points on 4-of-6 shooting and added four rebounds and three assists in Jan. 2 win over Illinois State ... set a new season high with 10 rebounds and added seven points and five assists without a turnover Jan. 5 in victory at Missouri State ... posted eight points, five rebounds and five assists in Jan. 8 win over Bradley ... finished with nine points and four assists in win at Southern Illinois Jan. 12, including game-securing layup with under 13 seconds to play.

**UAB:** Played two seasons (2016-18) for the Blazers, appearing in 52 games ... started 14 games as a redshirt sophomore in 2016-17 ... led UAB and ranked eighth in Conference USA with 3.4 assists/game in 2016-17 ... also ranked ninth in the conference that season in assist/turnover ratio ... averaged 6.2 points and 2.8 rebounds per game in 2016-17, while also finishing second on the team with 25 steals.

**Southern Illinois:** Played one season (2014-15) for the Salukis ... appeared in 32 games as a freshman ... started on 13 occasions ... averaged 6.6 points/game and raised his scoring average to 8.6 points/game within MVC play, good for third on the team ... scored in double figures in seven of SIU's final 10 games, averaging 11.2 points/game over that 10-game stretch.

**Prep:** Played for Marquette Catholic H.S. in Alton, Ill. ... averaged 25.5 points/game as a high school senior ... led his team to a 22-7 overall record and regional championship as a senior.

Personal: Son of DeLeon Lavender.

Points	15, vs. Monmouth (11/16/18)		
Rebounds	10, at Missouri St. (1/5/19)		
Assists	10, twice (M.R. 12/8/18)		
Steals	4, at UNLV (11/28/18)		
Blocks	1, at UNLV (11/28/18)		
FG Made	7, vs. Monmouth (11/16/18)		
<b>3PT Made</b>	2, SIUE (11/21/18)		
FT Made	5, twice (M.R. 12/29/18)		

# Men's Basketball Game Notes

Contact: AARON LEAVITT Aaron.Leavitt@valpo.edu **Office:** 219.464.6953 **Cell:** 219.476.6680 www.valpoathletics.com Valpo Sports Media Relations Athletics-Recreation Center 1009 Union Street Valparaiso IN 46383

# **#3 Daniel Sackey** Guard \* 5'9" \* 175 lbs. \* Freshman Winnipeg, Manitoba, Canada Thornlea Secondard School



**2018-19:** Opened Valpo career Nov. 6 with 13 points, four rebounds and three assists off the bench in win over Concordia University Chicago ... scored two points and picked up a steal Nov. 18 against Wake Forest ... scored three points and grabbed a rebound in Nov. 21 win over SIUE ... scored two points and handed out

two assists at West Virginia Nov. 24 ... went a perfect 4-of-4 from the foul line and also grabbed three rebounds Nov. 28 in win at UNLV ... pulled down four rebounds and handed out four assists in win over UC Riverside Dec. 2 ... scored four points and recorded team-best three assists Dec. 17 versus Ball State ... made first career start in Dec. 29 win over Purdue Northwest, scoring five points, grabbing four rebounds and handing out season-best six assists ... knocked down a 3-pointer and handed out three assists in Jan. 5 win at Missouri State ... tied season high with six assists - four of which came prior to the first media timeout - and chipped in three points and three rebounds in win over Bradley Jan. 8 ... finished with four points and a pair of assists in Jan. 12 win at Southern Illinois.

**Prep:** Played final season of prep basketball for Thornlea Secondary School in Thornhill, Ontario ... earned First Team All-Star honors from the Ontario Scholastic Basketball Association ... ranked #16 in his class in Canada by North Pole Hoops ... selected to the 2018 BioSteel All-Canadian Game ... won the Slam Dunk Contest in the festivities leading up to the game, and then finished with 17 points on 7-of-9 shooting to go with five rebounds and four assists as a starter in the All-Canadian Game ... has represented Canada on the international level as well ... played with the Canadian u17 squad at the 2016 FIBA u17 World Championship in Spain, helping the team to a 6-1 record and a fifth-place finish at the tournament.

Personal: Son of David and Mercy Sackey ... major is kinesiology.

Points	13, Concordia Chicago (11/6/18)
Rebounds	4, three times (M.R. 12/29/18)
Assists	6, twice (M.R. 1/8/19)
Steals	2, Purdue Northwest (12/29/18)
Blocks	
FG Made	4, Concordia Chicago (11/6/18)
3PT Made	1, three times (M.R. 1/8/19)
FT Made	5, Concordia Chicago (11/6/18)

# Men's Basketball Game Notes

Contact: AARON LEAVITT Aaron.Leavitt@valpo.edu **Office:** 219.464.6953 **Cell:** 219.476.6680 www.valpoathletics.com Valpo Sports Media Relations Athletics-Recreation Center 1009 Union Street Valparaiso IN 46383

# **#4 Bakari Evelyn** Guard \* 6'2" \* 180 lbs. \* R-Junior Detroit, Mich./Hillcrest Academy/ Southfield Christian H.S. [Nebraska]



**2018-19:** Opened season with 12 points, five rebounds and five assists in victory over Concordia University Chicago Nov. 6 ... knocked down three 3-pointers as part of 11-point, four-rebound, four-assist performance against Western Kentucky Nov. 15 ... registered five points and three assists in Nov. 16 win over Monmouth ... led Valpo with 16 points

- 15 of which came after halftime - in Nov. 21 win over SIUE ... knocked down jumper with 11 seconds to go against the Cougars to force overtime ... finished with 10 points, four rebounds and four assists Nov. 24 at West Virginia ... helped cement win at UNLV Nov. 28, hitting 7-of-8 from the foul line over the final four minutes ... finished with 13 points, a team-best five assists and four steals - matching his career high - in the win over the Runnin' Rebels ... scored 10 points and pulled down four rebounds in Dec. 2 win over UC Riverside ... scored nine points Dec. 4 against High Point ... set new career highs for field goals made (10-15) and 3-pointers made (6-9) in finishing with a game-high 27 points in win at George Washington Dec. 8 ... led Valpo with 10 points at Texas A&M Dec. 19 ... missed game against Purdue Northwest Dec. 29 due to injury ... returned to action Jan. 2 against Illinois State with eight points in a winning effort ... connected on three 3-pointers in a 13-point showing in Jan. 5 win at Missouri State ... made big plays on back-to-back possessions late in Jan. 8 win over Bradley, hitting 3-pointer to extend lead to eight points and then assisting on a dunk the next time down the floor ... finished with six points, four rebounds and three assists in the win over the Braves.

**2017-18:** An MVC All-Newcomer Team selection ... the lone Crusader to start all 32 games, averaged 12.6 points/game to rank second on the team ... led Crusaders with 93 assists ... pushed scoring average to a team-best 14.1 points/game in MVC-only play while connecting at a 42.3% clip from 3-point range ... scored in double figures 22 times on the season, including four efforts of at least 20 points ... scored 14 points and handed out season-high seven assists Nov. 15 in win at SIUE ... tallied six assists to go with 13 points in win over Kent State in Savannah, Ga. Nov. 24 ... followed the next night by exploding for career-high 30 points and eight rebounds as Valpo defeated UNCW ... went 8-of-11 from the floor (3-4 3PT) and 11-of-12 from the foul line in win over the Seahawks ... 30 points marked a Valpo single-game high on the season ... named co-MVP of the Savannah Invitational ... hit season-high five 3-pointers (5-6) en route to 19 points Dec. 28 at Indiana State ... went 5-of-7 from the floor, including 4-of-5 from 3-point range, for 14 points in Jan. 6 win over Southern Illinois ... connected on four 3-pointers on his way to 19 points and four steals Jan. 13 at UNI ... scored 20 points in back-to-back games Jan. 27 at Illinois State and Jan. 31 against Indiana State ... also matched season best with four steals against the Redbirds ... recorded season-high nine rebounds Feb. 3 at Southern Illinois ... finished with team-best 22 points Feb. 11 in win over Illinois State, including four 3-pointers ... posted 19 points in home finale against UNI Feb. 20.

2016-17: Sat out season due to NCAA transfer regulations ... retained three seasons of eligibility.

**2015-16 (Nebraska):** Appeared in 18 games as a freshman for the Cornhuskers ... scored 24 points and grabbed nine rebounds ... knocked down all eight of his free throw attempts ... scored season-best seven points in win over Mississippi Valley State ... scored four points and grabbed two rebounds in Big Ten victory over Rutgers.

**Prep:** Played as a senior for Hillcrest (Ariz.) Academy, averaging 25.4 points, 5.3 rebounds and 4.3 assists per game ... scored 30 or more points on three occasions ... spent first three seasons at Southfield (Mich.) Christian, helping team to 73-7 record and three consecutive Class D state titles ... averaged 17.4 points and 4.4 assists per game as a junior ... First Team All-State as a sophomore.

	CAREER HIGHS	Personal: Son of Gerald Evelyn and Sandee	20	18-19 SEASON HIGHS
Points	30, vs. UNCW (11/25/17)		Points	27, at George Washington (12/8/18)
Rebounds	9, at Southern Illinois (2/3/18)	business minor.	Rebounds	5, Concordia Chicago (11/6/18)
Assists	7, at SIUE (11/15/17)		Assists	5, twice (M.R. 11/28/18)
Steals	4, three times (M.R. 11/28/18)		Steals	4, at UNLV (11/28/18)
Blocks	1, six times (M.R. 1/12/19)		Blocks	1, three times (M.R. 1/12/19)
FG Made	10, at George Washington (12/8/18)		FG Made	10, at George Washington (12/8/18)
<b>3PT Made</b>	6, at George Washington (12/8/18)		<b>3PT Made</b>	6, at George Washington (12/8/18)
FT Made	11, vs. UNCW (11/25/17)		FT Made	7, at UNLV (11/28/18)

# Men's Basketball Game Notes

Contact: AARON LEAVITT Aaron.Leavitt@valpo.edu **Office:** 219.464.6953 **Cell:** 219.476.6680 www.valpoathletics.com Valpo Sports Media Relations Athletics-Recreation Center 1009 Union Street Valparaiso IN 46383

# **#5 Markus Golder** Guard/Forward \* 6'6" \* 195 lbs. \* R-Junior Portland, Ore. \* Clackamas H.S. [North Idaho]



**2018-19:** Went 6-of-9 from the floor for 16 points to go with five rebounds in season-opening win over Concordia University Chicago Nov. 6 ... led Valpo off the bench with 15 points (5-7 FG) and eight rebounds Nov. 15 against Western Kentucky ... scored eight points in win over Monmouth Nov. 16 ... finished with eight points, five rebounds and three

assists Nov. 21 in win over SIUE ... tallied 13 points off the bench and added five rebounds Nov. 24 at West Virginia ... 10-point performance in Nov. 28 win at UNLV included four dunks, two of which were highlight-reel put-back slams ... also blocked a pair of shots in the win over the Runnin' Rebels ... needed just 19 minutes to score 16 points (6-8 FG, 3-4 3-PT) in Dec. 2 win over UC Riverside ... matched career high with three triples against the Highlanders ... scored 14 points on 5-of-7 shooting and grabbed four rebounds Dec. 17 against Ball State ... made first start of season Dec. 29 against Purdue Northwest and matched career high with 18 points, adding six rebounds and three steals as well ... nailed game-winning 50-foot buzzer-beater for victory over Illinois State Jan. 2 ... shot was Valpo's first buzzer-beater for a win from beyond halfcourt in 20 years ... shot earned number 1 spot on ESPN SportsCenter Top 10 ... capped night where he finished with 10 points and seven rebounds ... had a key offensive rebound and putback with 75 seconds to play against the Redbirds, and drew two offensive fouls in final 40 seconds ... went 4-of-6 from the floor for 11 points in win at Missouri State Jan. 5 ... tied season high with eight rebounds and scored nine points Jan. 8 in win over Bradley ... tallied 10 points and handed out three assists in win at Southern Illinois Jan. 12.

**2017-18:** Named to the MVC All-Bench Team ... saw action in all 32 games in his first year with the Crusaders, starting on five occasions ... averaged 22.6 minutes/game ... finished third on the team, averaging 9.5 points/game ... paced Valpo with 138 total rebounds on the year ... led the Crusaders in both 3-point percentage (42.9%) and free throw percentage (83.1%) ... also tallied a team-best 22 dunks on the season ... posted 19 double-figure scoring efforts ... led Valpo in scoring three times, in rebounding on six occasions and in assists five times ... opened Valpo career by scoring in double figures in each of his first three games - the first Crusader to do so since 2009 ... debuted with 12 points and a season-high 10 rebounds in Nov. 10 win over North Park ... followed with 17 points (6-9 FG) and three blocks in Nov. 13 win over Trinity Christian, and 10 points in win at SIUE Nov. 15 ... hit 5-of-7 from the floor for 15 points in Nov. 24 win over Kent State ... tallied 13 points, including a perfect 5-of-5 from the foul line, and four assists in MVC win over Southern Illinois Jan. 6 ... scored season-high 18 points at UNI Jan. 13, finishing 7-of-11 from the floor, including 3-of-5 from 3-point range ... went for 13 points and dished out season-best five assists at Southern Illinois Feb. 3 ... game against the Salukis kicked off a stretch of eight consecutive double-figure scoring efforts to close the season - the longest-such stretch by a Crusader off the bench since the 2002-03 season ... led Crusaders at Evansville Feb. 7 with 15 points (6-10 FG; 3-7 3PT) despite playing just 19 minutes ... went 7-of-10 from the field for 16 points in Feb. 11 win over Illinois State ... paced Crusaders with 16 points (6-8 FG; 2-3 3PT) and also grabbed seven rebounds in victory over Bradley Feb. 17 ... ended regular season with 13 points on 6-of-10 shooting and nine rebounds in Feb. 24 win at Drake.

**North Idaho College:** Led the team as he averaged 18.9 points per game on 55% shooting from the floor as a redshirt freshman in 2016-17 ... also hit at a 39% clip from 3-point range and 81% from the foul line ... registered 6.6 rebounds per game ... helped lead the way as North Idaho finished the season with a 25-5 record, including a 13-3 mark in Northwest Athletic Conference play, and earned the NWAC East Region title ... redshirted as a freshman in 2015-16.

Prep: A three-year letterwinner for the Cavaliers ... earned First Team All-State and All-League accolades as a senior, leading Clackamas in scoring

CAREER HIGHS		back-to-back appearances in the state playoffs.	201	18-19 SEASON HIGHS
Points	18, twice (M.R. 12/29/18)		Points	18, Purdue Northwest (12/29/18)
Rebounds	10, North Park (11/10/17)		Rebounds	8, twice (M.R. 1/8/19)
Assists	5, at Southern Illinois (2/3/18)	communication.	Assists	3, three times (M.R. 1/12/19)
Steals	3, three times (M.R. 12/29/18)		Steals	3, Purdue Northwest (12/29/18)
Blocks	3, Trinity Christian (11/13/17)		Blocks	1, twice (M.R. 1/2/19)
FG Made	7, three times (M.R. 12/29/18)		FG Made	7, Purdue Northwest (12/29/18)
<b>3PT Made</b>	3, four times (M.R. 12/2/18)		<b>3PT Made</b>	3, UC Riverside (12/2/18)
FT Made	5, three times (M.R. 11/15/18)		FT Made	5, vs. Western Kentucky (11/15/18)



# Men's Basketball Game Notes

Contact: AARON LEAVITT Aaron.Leavitt@valpo.edu Office: 219.464.6953 Cell: 219.476.6680 www.valpoathletics.com Valpo Sports Media Relations Athletics-Recreation Center 1009 Union Street Valparaiso IN 46383

# **#12 Langston Stalling** Guard \* 6'3" \* 210 lbs. \* Freshman Gary, Ind. Bowman Academy

Walk-on who is attending Valparaiso University on a Lilly Scholarship.



2018-19: Knocked down all four of his free throw attempts in Valpo debut in Nov. 6 win over Concordia
University Chicago, finishing with four points and three rebounds in 11 minutes ... played final minute in win over Monmouth Nov. 16
... grabbed a rebound in two minutes of action at Texas A&M Dec. 19 ... played final five minutes of win over Purdue Northwest Dec.
29 ... played last two minutes of Jan. 5 win at Missouri State.

**Prep:** Played at Bowman Academy in Gary, Ind. ... averaged 18.6 points, 4.5 rebounds, 2.6 assists and 2.4 steals as a senior for the Eagles ... averaged 24.2 points, 6.0 rebounds and 5.0 assists as a junior ... class valedictorian.

Personal: Son of Kenneth and Pamela Stalling ... major is biochemistry.

Points	4, Concordia Chicago (11/6/18)
Rebounds	3, Concordia Chicago (11/6/18)
Assists	1, Concordia Chicago (11/6/18)
Steals	
Blocks	1, Concordia Chicago (11/6/18)
FG Made	
<b>3PT Made</b>	
FT Made	4, Concordia Chicago (11/6/18)

# Men's Basketball Game Notes

Contact: AARON LEAVITT Aaron.Leavitt@valpo.edu

Office: 219.464.6953 Cell: 219.476.6680 www.valpoathletics.com

Valpo Sports Media Relations Athletics-Recreation Center 1009 Union Street Valparaiso IN 46383

# **#14 Jaume Sorolla** Center \* 7'0" \* 240 lbs. \* Junior Tortosa, Spain Sunrise Christian [Kan.] Academy



2018-19: Missed first six games of season (ankle) ... was in uniform Nov. 24 at West Virginia for first time on the season, but did not see action ... made his season debut Nov. 28 in win at UNLV, chipping in two points and three rebounds in nine minutes of play ... scored on only field goal attempt in 11 minutes of action in Dec. 2 win over UC Riverside

... blocked pair of shots and grabbed two boards versus High Point Dec. 4 ... scored three points and grabbed team-best six rebounds in 25 minutes off the bench Dec. 17 against Ball State ... matched career high with three steals at Texas A&M Dec. 19 ... narrowly missed double-double in Dec. 29 win over Purdue Northwest, tallying 11 points and a game-high nine rebounds off the bench ... went 4-of-5 from the floor for nine points and grabbed six rebounds in Jan. 5 win at Missouri State ... knocked down first career 3-pointer in Jan. 8 win over Bradley, part of six-point, three-rebound effort ... went 3-fo-4 from the floor in finishing with seven points in Jan. 12 win at Southern Illinois.

2017-18: Saw action in 30 games as a sophomore for Valpo, starting 14 times ... played 16.3 minutes/game, averaging 4.9 points and 3.4 rebounds per game ... led Crusaders with 32 blocked shots ... scored in double figures three times ... after missing season's first two games, scored eight points on 4-of-6 shooting in his debut Nov. 15 in win at SIUE ... approached double-double in win in Savannah over UNCW Nov. 25, finishing with eight points and eight rebounds ... set then-career best in win over Utah State Nov. 28 as part of MWC/MVC Challenge, going 5-of-6 from the field and 6-of-7 from the foul line for 16 points to go with eight rebounds ... reached double figures in the rebounding column at #21 Purdue Dec. 7, grabbing 10 rebounds ... set new career high with 17 points in Jan. 6 win over Southern Illinois, going 5-of-6 from the floor and hitting a career-best seven free throws (7-8) ... needed just 12 minutes to tally his 17 points against the Salukis, becoming the first Valpo player in at least 30 years to score 17 or more points while playing 12 or fewer minutes ... followed the next two games with back-to-back nine-point efforts, including doing so on perfect 4-of-4 shooting from the field Jan. 13 at UNI ... blocked season-high four shots at Evansville Feb. 7, a mark he would match in Feb. 17 home win over Bradley ... posted 12 points on 6-of-7 shooting and also blocked three shots at Lovola Feb. 14 ... pulled down seven rebounds in regular season finale at Drake Feb. 24.

2016-17: Played in 32 games for the Crusaders during his freshman season, starting on nine occasions ... averaged 5.2 points and 4.4 rebounds per game while playing an average of 19.1 minutes per contest ... scored in double figures five times and grabbed at least 10 rebounds twice ... stepped up game within Horizon League play, averaging 6.9 points and 4.9 rebounds per game on 54.8% shooting (2.9 points and 3.6 rebounds per game on 32.6% shooting in non-league play) ... led Crusaders with 30 blocked shots ... finished year tied for sixth in the Horizon League overall and tied for fifth within league play in blocked shots/game ... debuted against Southern Utah Nov. 11 with two points and three rebounds in eight minutes of action ... enjoyed best game of season to that point Dec. 7 at #6/7 Kentucky, coming off the bench to approach a double-double with eight points and nine rebounds ... stodd out in post Dec. 17 in win over Indiana State with eight points and season-high 12 rebounds ... picked up double-double versus Oakland on Jan. 6, finishing with 11 points and 10 rebounds to go with three blocked shots ... scored 12 points on three occasions within league play - Jan. 12 at Youngstown State (6-11 FG), Jan. 22 versus UIC (5-8 FG) and Feb. 9 versus Cleveland State (5-7 FG), all three of which were Valpo wins ... blocked three shots to match season best Jan. 27 against Wright State and Feb. 11 versus Youngstown State ... set new career best at Oakland on Feb. 17 with 14 points on 5-of-6 shooting from the field and 4-of-4 from the foul line ... also tallied nine rebounds against the Golden Grizzlies.

Prep: Spent last year in the United States, playing at Sunrise Christian Academy in Wichita, Kansas ... has represented his native Spain in a number of FIBA competitions, including U16 and U18 European Championships ... most recently, was a member of Spain's gold-medal winning U20 European Championship gold medalist squad in July of 2016, averaging 4.7 points and 2.1 rebounds per game ... was a member of Spain's team at the 2014 U17

	CAREER HIGHS
Points	17, Southern Illinois (1/6/18)
Rebounds	12, Indiana St. (12/17/16)
Assists	3, Cleveland St. (2/9/17)
Steals	3, twice (M.R. 12/19/18)
Blocks	4, twice (M.R. 2/17/18)
FG Made	6, twice (M.R. 2/14/18)
<b>3PT Made</b>	1, Bradley (1/8/19)
FT Made	7, Southern Illinois (1/6/18)

World Championships, averaging 7.3 points and 4.6 rebounds per game as the team came in fourth place ... started playing basketball for CB Cantaires ... spent six years playing in the FC Barcelona program.

Personal: Son of Paco Sorolla and Ada Menasanch ... major is international business.

Points	11, Purdue Northwest (12/29/18)
Rebounds	9, Purdue Northwest (12/29/18)
Assists	2, twice (M.R. 1/8/19)
Steals	3, at Texas A&M (12/19/18)
Blocks	2, twice (M.R. 12/29/18)
FG Made	5, Purdue Northwest (12/29/18)
<b>3PT Made</b>	1, Bradley (1/8/19)
FT Made	1, six times (M.R. 1/12/19)

# Men's Basketball Game Notes

Contact: AARON LEAVITT Aaron.Leavitt@valpo.edu **Office:** 219.464.6953 **Cell:** 219.476.6680 www.valpoathletics.com Valpo Sports Media Relations Athletics-Recreation Center 1009 Union Street Valparaiso IN 46383

# **#21 Derrik Smits** Center \* 7'1" \* 240 lbs. \* R-Junior Zionsville, Ind. Zionsville H.S.



**2018-19:** Went 8-of-9 from the floor for 18 points and seven rebounds in just 18 minutes off the bench in season-opening win over Concordia University Chicago Nov. 6 ... registered seven points and seven rebounds in Nov. 16 win over Monmouth ... set new career best Nov. 18 against Wake Forest, scoring 23 points (9-16 FG; 5-6 FT) - 19 of which came

in the second half ... also pulled down a team-high seven rebounds against Wake ... named to Myrtle Beach Invitational Honorable Mention All-Tournament Team ... registered 10 points and matched his then-career best with eight rebounds in Nov. 21 win over SIUE ... led Valpo with 20 points (9-12 FG) and seven rebounds, and set a new career high with five blocked shots Nov. 24 at West Virginia ... led all players with 20 points and set a new career best with 12 rebounds in Nov. 28 win over UNLV, picking up first career double-double ... paced Valpo for fourth time in five-game span with 18 points (8-13 FG) in win over UC Riverside Dec. 2, while also grabbing six rebounds ... recorded second double-double in three games, scoring 14 points and matching career high with 12 boards against High Point Dec. 4 ... narrowly missed another double-double, finishing with 11 points and nine rebounds in Dec. 8 win at George Washington ... also handed out assists on consecutive possessions for a pair of key 3-pointers in final three minutes of the win over the Colonials ... registered eight points and six rebounds at Texas A&M Dec. 19 ... went a perfect 5-of-5 from the field for 10 points in just 11 minutes in Dec. 29 win over Purdue Northwest, blocking four shots as well ... narrowly missed a double-double in Jan. 2 win over Illinois State, finishing with 10 points and a game-high nine rebounds ... needed just 18 minutes to finish with 10 points (4-6 FG) and seven rebounds in win at Missouri State Jan. 5 ... went 3-of-5 from the field for six points in Jan. 8 win over Bradley ... paced Valpo with 16 points and eight points, going a career-best 8-of-9 from the foul line, in Jan. 12 win at Southern Illinois.

**2017-18:** Appeared in all 32 games for the Crusaders as a sophomore, making 18 starts - including each of the final 16 games of the year ... averaged 7.5 points and 3.6 rebounds per game while playing 17.8 minutes per game ... finished second on the team with 21 blocked shots ... scored in double figures on 10 occasions ... surpassed previous career high in season opener, going for 14 points in Nov. 10 win over North Park ... hit all five of his field goal attempts as he finished with 10 points and a career-best eight rebounds in win over Trinity Christian Nov. 13 ... went a perfect 6-for-6 from the floor, finishing with 12 points in Nov. 19 win over SE Louisiana ... totaled 12 points, including 6-of-8 from the fooul line, and six rebounds Dec. 9 at Ball State ... scored in double figures in back-to-back wins in MVC play, posting 11 points Jan. 6 against Southern Illinois and 10 points Jan. 10 win over Drake ... matched career high with six made free throws, going 6-of-8 from the line in 14-point, six-rebound performance against Loyola Jan. 21 ... surpassed career best with 17 points Jan. 27 at Illinois State ... smashed career high in regular season finale at Drake Feb. 24, hitting 10-of-14 from the floor to lead the way with 22 points and six rebounds in the Crusader victory.

**2016-17:** Appeared in all 33 games for the Crusaders during his first season of action, starting 15 consecutive games Dec. 28-Feb. 17 ... averaged 3.4 points and 2.2 rebounds per game in 12.8 minutes per game of play ... finished second on the team with 17 blocked shots on the year ... scored first career points in nine-point effort in win over Ball State Nov. 27 ... posted strong game to open Horizon League play at UIC Dec. 30, finishing with 11 points on 5-of-8 shooting and six rebounds - both of which were season highs ... would go on to grab six rebounds in a game four more times over the last two-plus months of the season ... hit all three of his field goal attempts to finish with eight points in Jan. 8 win over Detroit Mercy ... tallied nine points in win at Cleveland State Jan. 14 ... blocked season-high three shots in victory over UIC Jan. 22 ... went 5-of-7 from the floor for 10 points and recorded a season-best five assists in Feb. 9 win against Cleveland State ... went 4-for-5 from the field to finish with eight points at Detroit Mercy Feb. 19.

2015-16: Sat out season due to injury ... awarded medical redshirt and maintained four seasons of eligibility.

**Prep:** Named an Indiana All-Star following his senior year at Zionsville H.S. ... had eight points, five rebounds and three blocks in Indiana's win over Kentucky to clinch two-game series sweep ... averaged 14.9 points, 5.8 rebounds and 2.6 blocks per game as a senior, helping lead Zionsville to 19 wins

rentuent to	CAREER HIGHS	scored 10.6 points per game as a junior		19 SEASON HIGHS
Points	23, vs. Wake Forest (11/18/18)		Points	23, vs. Wake Forest (11/18/18)
Rebounds	12, twice (M.R. 12/4/18)	AAU for Spiece Indy Heat.	Rebounds	12, twice (M.R. 12/4/18)
Assists	5, Cleveland St. (2/9/17)	Personal: Son of Rik and Candice Smits	Assists	2, twice (M.R. 12/8/18)
Steals	2, at Texas A&M (12/19/18)	father played 12 seasons in the NBA for the	Steals	2, at Texas A&M (12/19/18)
Blocks	5, at West Virginia (11/24/18)	Indiana Pacers and was an NBA All-Star	Blocks	5, at West Virginia (11/24/18)
FG Made	10, at Drake (2/24/18)	in 1998 major is communication, with a	FG Made	9, twice (M.R. 11/24/18)
<b>3PT Made</b>		minor in business administration.	<b>3PT Made</b>	
FT Made	8, at Southern Illinois (1/12/19)		FT Made	8, at Southern Illinois (1/12/19)

# Men's Basketball Game Notes

Contact: AARON LEAVITT Aaron.Leavitt@valpo.edu Office: 219.464.6953 Cell: 219.476.6680 www.valpoathletics.com Valpo Sports Media Relations Athletics-Recreation Center 1009 Union Street Valparaiso IN 46383

# **#23 Mileek McMillan** Forward \* 6'8" \* 220 lbs. \* Sophomore Merrillville, Ind. Merrillville H.S.



**2018-19:** Opened season with three points, three rebounds and two assists in Nov. 6 win over Concordia University Chicago ... tallied seven points and three rebounds Nov. 15 against Western Kentucky ... scored six points Nov. 18 against Wake Forest ... notched six points, including four free throws, in win over SIUE

Nov. 21 ... recorded two points and three rebounds Nov. 24 at West Virginia ... saw first action in a stretch of four games Dec. 8 in win at George Washington, hitting a 3-pointer and adding two steals, a rebound and an assist in nine minutes ... scored six points in 10 minutes off the bench at Texas A&M Dec. 19 ... tallied nine points and six rebounds in 13 minutes of action Dec. 29 in win over Purdue Northwest ... knocked down a 3-pointer and grabbed four rebounds in 10 minutes in Jan. 8 win over Bradley.

**2017-18:** Appeared in all 32 games as a freshman for the Crusaders, starting each of the season's final 18 games ... played 10.6 minutes/ game, averaging 3.2 points and 1.4 rebounds per contest ... shot 36.4% from 3-point range for the season ... debuted for Valpo with eight points and a season-high seven rebounds Nov. 10 in win over North Park ... hit all three of his field goal attempts to finish with seven points in win over Samford Nov. 21 ... tallied six points at UC Riverside Dec. 20 ... debuted in MVC play with six points in 30 minutes of action Dec. 31 against Missouri State ... enjoyed best shooting performance of his rookie year Jan. 24 against Evansville, knocking down 4-of-5 3-point attempts for a season-best 12 points ... averaged 6.7 ppg over stretch of three MVC games Feb. 14-20.

**Prep:** Played AAU for Indiana Elite ... key contributor to Merrillville's success as a junior, averaging nearly seven rebounds per game for the Pirates as they finished the year with a 22-2 record ... stood out at the Indiana Top 80 camp last October, being named the camp's Mr. Defender.

Personal: Son of Greg Lewis and Latina Cross ... major is sports management.

Points	12, Evansville (1/24/18)
Rebounds	7, North Park (11/10/17)
Assists	2, twice (M.R. 11/6/18)
Steals	3, Drake (1/10/18)
Blocks	2, Concordia Chicago (11/6/18)
FG Made	4, Evansville (1/24/18)
<b>3PT Made</b>	4, Evansville (1/24/18)
FT Made	4, three times (M.R. 12/29/18)

Points	9, Purdue Northwest (12/29/18)
Rebounds	6, Purdue Northwest (12/29/18)
Assists	2, Concordia Chicago (11/6/18)
Steals	2, at George Washington (12/8/18)
Blocks	2, Concordia Chicago (11/6/18)
FG Made	2, four times (M.R. 12/29/18)
<b>3PT Made</b>	1, five times (M.R. 1/8/19)
FT Made	4, twice (M.R. 12/29/18)

# Men's Basketball Game Notes

Contact: AARON LEAVITT Aaron.Leavitt@valpo.edu **Office:** 219.464.6953 **Cell:** 219.476.6680 www.valpoathletics.com Valpo Sports Media Relations Athletics-Recreation Center 1009 Union Street Valparaiso IN 46383

# **#33 John Kiser** Guard/Forward \* 6'5" \* 205 lbs. \* Junior Noblesville, Ind. Noblesville H.S.



**2018-19:** Kicked off season with six points and tied for team-high honors with seven rebounds in season-opening win over Concordia University Chicago Nov. 6 ... scored four points and grabbed three rebounds in Nov. 16 win over Monmouth ... played final two minutes of Dec. 2 win over UC Riverside, grabbing a

rebound and knocking down both ends of a critical 1-and-1 ... scored three points, pulled down six rebounds and tallied a pair of steals in Dec. 29 win over Purdue Northwest ... knocked down only field goal attempt and added two rebounds and two assists in Jan. 5 win at Missouri State ... played 14 minutes in Jan. 8 win over Bradley ... earned first start in over a calendar year in Jan. 12 win at Southern Illinois, finishing with five points.

**2017-18:** Received scholarship following freshman year ... saw action in 26 games as a sophomore, starting three times ... averaged 18.2 minutes/game and grabbed 3.7 rebounds/game ... averaged seven points per game over the season's first five victories, scoring at least five points in all five games ... opened year with eight points in win over North Park Nov. 10 ... set new career bests with nine points and nine rebounds in Nov. 13 victory over Trinity Christian ... connected on a pair of 3-pointers for six points in Nov. 19 win against SE Louisiana ... finished with five points, six rebounds and a career-best three assists Nov. 21 in win over Samford ... grabbed six rebounds apiece in consecutive starts Dec. 14 at Northwestern and Dec. 18 at Santa Clara, scoring six points in the latter game as well ... after missing six games with an ankle injury, returned to action Jan. 21 against Loyola and pulled down six boards ... tallied seven boards Jan. 27 at Illinois State ... posted six points and six rebounds Feb. 7 at Evansville ... matched career high with nine rebounds Feb. 11 in home win over Illinois State ... followed the next time out with eight rebounds Feb. 14 at Loyola ... named an MVC Honorable Mention Scholar-Athlete.

**2016-17:** Walk-on saw action in 25 games in his first season with the Crusaders, earning a start Mar. 4 against Milwaukee at the Horizon League Championship ... played an average of 9.8 minutes/game, a mark which increased to 15.4 minutes/game over the season's final 10 games ... finished freshman year with 45 points scored and 53 rebounds, shooting 56.3% from the field ... debuted for Valpo with an assist Nov. 12 in win over Trinity Christian ... not only scored first career basket, but went 4-for-4 from the floor for eight points in Dec. 28 victory over Chicago State ... would match season high with eight points in the Horizon League Championship against Milwaukee Mar. 4 - leading the Crusaders in scoring - and in NIT action at Illinois on Mar. 14, where he went 4-for-6 from the field ... scored four points and grabbed five rebounds in Jan. 12 win at Youngstown State ... pulled down five boards and recorded a pair of steals at Green Bay Feb. 4 ... registered six rebounds in season-high 26 minutes of play in regular season finale at Northern Kentucky Feb. 26 ... totaled a season-best seven rebounds to go with his team-high eight points in league tournament play versus Milwaukee.

**Prep:** Averaged 21.2 points per game as a senior for the Millers, helping lead the team to a 14-9 record ... also averaged 6.9 rebounds and 3.3 assists per game ... played in the Hoosier Reunion Classic All-Star Game ... named an Indiana Junior All-Star following his junior season.

	CAREER HIGHS	Personal: Son of Brian and Christina	2018	-19 SEASON HIGHS
Points	9, Trinity Christian (11/13/17)	Kiser major is mechanical engineer-	Points	6, Concordia Chicago (11/6/18)
Rebounds	9, twice (M.R. 2/11/18)		Rebounds	7, Concordia Chicago (11/6/18)
Assists	3, Samford (11/21/17)	ing.	Assists	2, twice (M.R. 1/5/19)
Steals	2, three times (M.R. 12/29/18)		Steals	2, Purdue Northwest (12/29/18)
Blocks	2, Illinois St. (2/11/18)		Blocks	1, SIUE (11/21/18)
FG Made	4, twice (M.R. 3/14/17)		FG Made	3, Concordia Chicago (11/6/18)
<b>3PT Made</b>	2, SE Louisiana (11/19/17)		3PT Made	1, at Southern Illinois (1/12/19)
FT Made	4. twice (M.R. 11/13/17)		FT Made	2. twice (M.R. 12/19/18)

# Men's Basketball Game Notes

Contact: AARON LEAVITT Aaron.Leavitt@valpo.edu Office: 219.464.6953 Cell: 219.476.6680 www.valpoathletics.com

Valpo Sports Media Relations Athletics-Recreation Center 1009 Union Street Valparaiso IN 46383

# **#35 Ryan Fazekas** Guard/Forward \* 6'7" \* 200 lbs. \* R-Junior Chesterton, Ind. \* Marquette Catholic H.S. [Providence]



**2018-19:** Opened Valpo career with 18 points (6-8 FG; 3-4 3PT) and tied for team-high honors with seven rebounds in win over Concordia University Chicago Nov. 6 ... scored 14 points and grabbed four rebounds Nov. 15 against Western Kentucky ... tallied 13 points, including three 3-pointers, and pulled down four

boards in Nov. 16 win over Monmouth ... posted seven points and five rebounds Nov. 18 against Wake Forest ... named to Myrtle Beach Invitational Honorable Mention All-Tournament Team ... knocked down pair of 3-pointers, finishing with 10 points and five rebounds in Nov. 21 win over SIUE ... went 5-of-6 from the field, including 3-of-4 from 3-point range, in 15-point effort at West Virginia Nov. 24 ... grabbed nine rebounds, six of which came on the offensive end, in Nov. 28 win at UNLV ... went 4-of-6 from the 3-point line in 14-point effort Dec. 2 in win over UC Riverside ... hit pair of 3-pointers in eight-point effort Dec. 4 against High Point, including triple which tied game with 19 seconds to play ... set new collegiate high with 22 points, including six 3-pointers, in Dec. 8 win at George Washington ... scored 16 of his 22 points in the second half, including 3-pointers on back-to-back possessions with three minutes to go to turn a tie game into a five-point lead and both ends of a key 1-and-1 with 17 seconds remaining ... also pulled down eight rebounds against the Colonials ... led Valpo with 19 points, hitting 4-of-5 of his two-point attempts and 8-of-9 from the foul line, and grabbed five rebounds Dec. 17 against Ball State ... led all players with 19 points, including five 3-pointers, Dec. 29 in win over Purdue Northwest ... scored a team-best 14 points in Jan. 2 win over Illinois State ...played all 20 minutes of second half against the Redbirds after being limited to four first-half minutes due to foul trouble, scoring 11 of his 14 in the second half ... scored a team-high 18 points in Jan. 5 win at Missouri State, going 6-of-11 from 3-point range ... after missing first three attempts from deep, hit six of his next seven from downtown ... connected on early 3-pointer in Jan. 8 win over Bradley, but departed game after just seven minutes due to ankle injury ... missed game Jan. 12 at Southern Illinois due to injury.

2017-18: Sat out season due to NCAA transfer regulations ... retained two seasons of eligibility.

**Providence:** Appeared in 58 games in his two years with the Friars, making 19 starts ... scored 232 points over his two seasons, including 56 3-pointers, and also grabbed 100 rebounds ... scored in double figures seven times, including a career-best 17 points on five 3-pointers as a freshman against Brown.

**Prep:** Standout at Marquette Catholic H.S. ... helped lead the Blazers to the 1A state championship in 2014 – where he scored 34 points, including a title-game record seven 3-pointers ... also helped Marquette Catholic to a repeat appearance in the state title game in 2015 ... averaged 25 points, 10 rebounds and four assists per game as a senior ... named an Indiana All-Star following his senior year, as well as a Indiana Junior All-Star after junior campaign ... was nominated for the 2015 McDonald's All-American team ... ranked the fourth-best prospect in Indiana in his class by ESPN.com ... played AAU for Mean Streets.

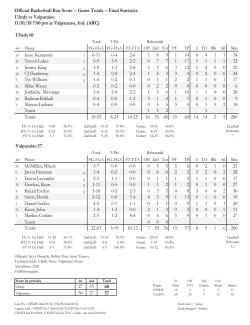
Personal: Son of Bill and Margaret Fazekas ... major is business management.

-	
Points	22, at George Washington (12/8/18)
Rebounds	9, at UNLV (11/28/18)
Assists	3, twice (M.R. 12/29/18)
Steals	1, three times (M.R. 11/18/18)
Blocks	1, High Point (12/4/18)
FG Made	7, twice (M.R. 12/29/18)
<b>3PT Made</b>	6, twice (M.R. 1/5/19)
FT Made	8, Ball St. (12/17/18)

# Men's Basketball Game Notes

Contact: AARON LEAVITT Aaron.Leavitt@valpo.edu **Office:** 219.464.6953 **Cell:** 219.476.6680 www.valpoathletics.com Valpo Sports Media Relations Athletics-Recreation Center 1009 Union Street Valparaiso IN 46383

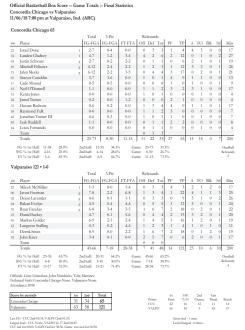
## Exhibition Game Thursday, Nov. 1, 2018 Ulndy 60, Valpo 57



### Game #3 Friday, Nov. 16, 2018 Valpo 64, Monmouth 53

Va	paraiso 64 • 2-1		Total	3.Pre			bound								
					1										
AV4	Player			FG-FGA				Tot	PF	TP		TO	Blk	Stl	Min
21	Dernik Smits			0-0	1-2	2	5	7	3	7	1	5	1	1	28
00	Javon Freeman			1-3	3-6	2	2	- 4	1	12	3	1	0	2	29
02	Deion Lavender		7-8	0.1	1-2	1	7	8	3	15	5	4	0	1	30
04	Bakari Evelyn			1.5	0-1	0	1	- 1	1	5	3	1	- 0	2	33
35	Ryan Fazekas		5-12	3-8	0-0	1	3	- 4	1	13	0	1	0	0	30
01	Micah Bradford		0-0	0-0	0-0	0	0	- 0	0	0	0	1	0	0	3
03	Daniel Sackey		0-1	0-0	0-0	0	0	- 0	0	0	0	1	0	0	7
05	Markus Golder		2-8	2-5	2-2	1	1	2	2	8	1	2	0	0	21
12	Langston Stalling		0-0	0-0	0-0	0	0	- 0	0	0	0	0	0	0	1
23	Mileek McMillan		0-0	0-0	0-0	0	1	- 1	4	0	0	2	0	0	3
33	John Kiser		2-2	0-0	0-0	0	3	3	0	4	1	0	0	0	15
	Team					1	2	3							
	Totals		25-50	7-22	7-13	8	25	33	15	64	14	18	1	6	200
	FG % 1st Half: 11-26 4	12.3%	2nd half: 1	4-24 58	.3% Ga	ame:	25-50	5	0.0%						Deadhal
		21.4%					7-22		1.8%						Rebound
	FT % 1st Half: 4-8 5	50.0%	2nd half:	3-5 60	.0% Gd	ame:	7-13	5	3.8%						0
	Player		Total FG-FGA	3-Ptr FG-FGA	FT-FTA		bound Def		PF	TP	Α	то	Blk	Stl	Min
A14			FG-FGA	FG-FGA		Off	Def	Tot							
444 04	Player Mustapha Traore Ray Salnave		FG-FGA 7-7		FT-FTA 0-0 2-2			Tot 3	PF 3	14	A 1 0	TO 2 2	Blk 0	Stl 1	Min 21 19
444 04	Mustapha Traore Ray Salnave		FG-FGA 7-7 2-7	FG-FGA 0-0	0-0	Off 2	Def 1	Tot 3 2	3	14 7	1	2	0	1	21
04 00 03	Mustapha Traore		FG-FGA 7.7 2.7 2.8	FG-FGA 0-0 1-3	0-0 2-2	Off 2 1	Def 1	Tot 3	3	14	1	2	- 0	1	21 19
04 00 03 05	Mustapha Traore Ray Salnave Deion Hammond		FG-FGA 2-7 2-8 2-8	FG-FGA 0-0 1-3 1-5	0-0 2-2 3-5	Off 2 1 0	Def 1 1 2	Tot 3 2 2	3 0 3	14 7 8	1 0 1	2 2 2	0	1 1 0	21 19 28
04 00 03 05 24	Mustapha Traore Ray Salnave Deion Hammond Nick Rutherford		FG-FGA 2-7 2-8 2-8	FG-FGA 0-0 1-3 1-5 0-1	0-0 2-2 3-5 0-0	Off 2 1 0 0	Def 1 2 3	Tot 3 2 2 3	3 0 3 1	14 7 8 4	1 0 1	2 2 2 1	0 0 0	1 1 0	21 19 28 29
444 00 03 05 24 02	Mustapha Traore Ray Salnave Deion Hammond Nick Rutherford Louie Pillari		FG-FGA 2-7 2-8 2-8 2-8 2-5	FG-FGA 0-0 1-3 1-5 0-1 1-4	0-0 2-2 3-5 0-0 0-0	Off 2 1 0 0 0	Def 1 2 3 3	Tot 3 2 2 3 3	3 0 3 1 2	14 7 8 4 5 2 2	1 0 1 1 0	2 2 2 1	0 0 0 0	1 1 0 1 0	21 19 28 29 19
04 00 03 05 24 10	Mustapha Traore Ray Salnave Deion Hammond Nick Rutherford Louie Pillari Melik Martin		FG-FGA 2-7 2-8 2-8 2-8 2-5 1-1	FG-FGA 0-0 1-3 1-5 0-1 1-4 0-0	0-0 2-2 3-5 0-0 0-0 0-0	Off 2 1 0 0 0 1	Def 1 2 3 3 0	Tot 3 2 3 3 1	3 0 3 1 2 1	14 7 8 4 5 2	1 0 1 1 0 0	2 2 2 1 1 0	0 0 0 0 0 0	1 1 0 1 0 0	21 19 28 29 19 14
444 00 03 05 02 10 11	Mustapha Traore Ray Salnave Deion Hammond Nick Rutherford Louie Pillari Melik Martin Trevon Gross Jr.		FG-FGA 7-7 2-7 2-8 2-8 2-5 1-1 1-3	FG-FGA 0-0 1-3 1-5 0-1 1-4 0-0 0-2	0-0 2-2 3-5 0-0 0-0 0-0 0-0 0-0	Off 2 1 0 0 0 1 0	Def 1 2 3 3 0 0	Tot 3 2 3 3 1 0 0 2	3 0 3 1 2 1 1	14 7 8 4 5 2 2	1 0 1 1 0 0 0 0	2 2 2 1 1 0 0	0 0 0 0 0 0 0	1 0 1 0 0 0 2 1	21 19 28 29 19 14 4
04 00 03 05 24 02 10 11 13	Mustapha Traore Ray Salnave Deion Hammond Nick Rutherfond Louie Pillari Melik Martin Trevon Gross Jr. George Papas Marcus McClary Dave Calloway Jr.		FG-FGA 7-7 2-8 2-8 2-8 2-5 1-1 1-3 2-6 0-0 0-0 0-0	FG-FGA 0-0 1-3 1-5 0-1 1-4 0-0 0-2 1-3 0-0 0-0	0-0 2-2 3-5 0-0 0-0 0-0 0-0 0-0 0-0 0-0 0-0 0-0 0	Off 2 1 0 0 0 1 0 0 0 0 0 0 0 0	Def 1 2 3 3 0 0 0 0 2 0	Tot 3 2 3 3 1 0 0 2 0	3 0 3 1 2 1 1 0 2 0	14 7 8 4 5 2 2 2 5 0 0	1 0 1 0 0 0 3 0 0 0 0	2 2 1 1 0 0 0 0 0 0	0 0 0 0 0 0 1 0	1 0 1 0 0 0 2 1 0	21 19 28 29 19 14 4 15 13 2
444 00 03 05 24 02 10 11 13 14	Mustapha Traore Ray Salnave Deion Hammood Nick Rutherford Louie Pillari Melik Martin Trevon Groos Jr. George Papas Marcus McClary Dave Calloway Jr. Michael James Jr.		FG-FGA 7-7 2-7 2-8 2-8 2-5 1-1 1-3 2-6 0-0 0-0 0-0 0-1	FG-FGA 0-0 1-3 1-5 0-1 1-4 0-0 0-2 1-3 0-0 0-2 1-3 0-0 0-0 0-0 0-0 0-0 0-0 0-0 0	0-0 2-2 3-5 0-0 0-0 0-0 0-0 0-0 0-0 0-0 0-0 0-0 0	Off 2 1 0 0 0 1 0 0 0 0 0 0 0 0 0 0	Def 1 2 3 3 0 0 0 0 2 0 0 0 0 0 0 0 0 0 0 0 0 0	Tot 3 2 3 3 1 0 0 2 0 0 0	3 0 3 1 2 1 1 0 2 0 0 0	14 7 8 4 5 2 2 2 5 0 0 0 0	1 0 1 1 0 0 0 0 3 0 0 0 0 0 0 0	2 2 1 1 0 0 0 0 0 0 0 0 0 0	0 0 0 0 0 0 1 0 0 0 0 0	1 0 1 0 0 2 1 0 0 0 0 0 0 0	21 19 28 29 19 14 4 15 13 2 2 2
04 00 03 05 24 02 10 11 13 14 15 21	Mustapha Traore Ray Salnave Deion Hammond Nick Ratherford Louie Pillari Melik Martin Trevon Gross Jr. George Papas Marcus McClary Dave Calloway Jr. Michael James Jr. Nikkei Rutty		FG-FGA 7-7 2-8 2-8 2-8 2-5 1-1 1-3 2-6 0-0 0-0 0-0 0-1 0-1	FG-FGA 0-0 1-3 1-5 0-1 1-4 0-0 0-2 1-3 0-0 0-0 0-0 0-0 0-0 0-0	0-0 2-2 3-5 0-0 0-0 0-0 0-0 0-0 0-0 0-0 0-0 0-0 0	Off 2 1 0 0 1 0 0 0 0 0 0 0 0 2	Def 1 1 2 3 3 0 0 0 2 0 0 1	Tot 3 2 2 3 3 1 0 0 0 2 0 0 0 3	3 0 3 1 2 1 1 1 0 2 0 0 0 0	14 7 8 4 5 2 2 5 0 0 0 0 2	1 0 1 1 0 0 0 3 0 0 0 0 0 0 0 0 0 0 0 0	2 2 1 1 0 0 0 0 0 0 0 0 0 1	0 0 0 0 0 0 1 0 0 0 0 0 0 0 0 0	1 1 0 1 0 0 2 1 0 0 0 0 0 0 0 0	21 19 28 29 19 14 4 15 13 2 2 2 15
444 00 03 05 24 02 10 11 13 14 15 21 25	Mustapha Traore Ray Salnave Doion Hammond Nick Rutherford Louie Pillari Melik Martin Tervon Groos Jr. George Papas Marcus McClary Dave Calloway Jr. Michael James Jr. Nikkie Rutty Samuel Chaput		FG-FGA 7.7 2.8 2.8 2.5 1.1 1.3 2.6 0.0 0.0 0.1 0.1 0.2	FG-FGA 0-0 1-3 1-5 0-1 1-4 0-0 0-2 1-3 0-0 0-0 0-0 0-0 0-0 0-0 0-0 0-0	0-0 2-2 3-5 0-0 0-0 0-0 0-0 0-0 0-0 0-0 0-0 0-0 0	Off 2 1 0 0 1 0 0 0 0 0 0 0 0 0 0 2 0 0	Def 1 1 2 3 3 0 0 0 2 0 0 0 1 1 1	Tot 3 2 2 3 3 3 1 0 0 0 2 0 0 0 3 1	3 0 3 1 2 1 1 0 2 0 0 0 0 0 0	14 7 8 4 5 2 2 5 0 0 0 0 0 2 0	1 0 1 1 0 0 0 0 3 0 0 0 0 0 0 0 0 0 0 0	2 2 2 1 1 0 0 0 0 0 0 0 0 1 1	0 0 0 0 0 0 1 0 0 0 0 0 0 0 0 0	1 0 1 0 0 2 1 0 0 0 0 0 0 0 0 0 0 0	21 19 28 29 19 14 4 15 13 2 2 2 15 10
444 00 03 05 24 02 10 11 13 14 15 21 25	Mustapha Traore Ray Salnave Decon Hammond Nick Rutherfond Louise Pillni Melik Martin Trevon Gross Jr. George Papas Marcus McClary Dave Calloway Jr. Michael James Jr. Nikkei Ruty Samuel Chaput Daigo Quinn		FG-FGA 7-7 2-8 2-8 2-8 2-5 1-1 1-3 2-6 0-0 0-0 0-0 0-1 0-1	FG-FGA 0-0 1-3 1-5 0-1 1-4 0-0 0-2 1-3 0-0 0-0 0-0 0-0 0-0 0-0	0-0 2-2 3-5 0-0 0-0 0-0 0-0 0-0 0-0 0-0 0-0 0-0 0	Off 2 1 0 0 0 1 0 0 0 0 0 0 0 0 0 0 0 1 0 0 0 1 0 0 0 0 0 0 0 1 0 0 0 0 0 0 0 0 0 0 0 0 0	Def 1 1 2 3 0 0 0 0 0 0 0 0 1 1 6	Tot 3 2 3 3 1 0 0 0 2 0 0 0 3 1 7	3 0 3 1 2 1 1 1 0 2 0 0 0 0	14 7 8 4 5 2 2 5 0 0 0 0 2	1 0 1 1 0 0 0 3 0 0 0 0 0 0 0 0 0 0 0 0	2 2 1 1 0 0 0 0 0 0 0 1 1 1 1	0 0 0 0 0 0 1 0 0 0 0 0 0 0 0 0	1 1 0 1 0 0 2 1 0 0 0 0 0 0 0 0	21 19 28 29 19 14 4 15 13 2 2 2 15
444 00 03 05 24 02 10 11 13 14 15 21 25	Mustapha Traore Ray Salnave Doion Hammond Nick Rutherfond Louis Pilini Melik Mariin Trevon Gross Jr. George Papas Marcus McClary Dave Calloway Jr. Michael James Jr. Nikkei Ratty Samuel Chaput Diago Quinn Team		FG-FGA 7.7 2.8 2.8 2.5 1-1 1.3 2.6 0.0 0.0 0.1 0.1 0.1 2.4	FG-FGA 0-0 1-3 1-5 0-1 1-4 0-0 0-2 1-3 0-0 0-0 0-0 0-0 0-0 0-0 0-0 0-0	0-0 2-2 3-5 0-0 0-0 0-0 0-0 0-0 0-0 0-0 0-0 0-0 2-2 0-0 0-0	Off 2 1 0 0 1 0 0 0 0 0 0 0 2 0 0 1 0 0 1 0	Def 1 1 2 3 3 0 0 0 0 0 0 0 0 0 1 1 6 3	Tot 3 2 3 3 1 0 0 0 2 0 0 0 3 1 7 3	3 0 3 1 2 1 1 0 2 0 0 0 0 0 0 2 2	14 7 8 4 5 2 2 5 0 0 0 0 2 0 4	1 0 1 1 0 0 0 0 0 0 0 0 0 0 0 0 0 0 0 0	2 2 2 2 1 1 1 0 0 0 0 0 0 0 0 0 0 0 1 1 1 1	0 0 0 0 0 0 0 0 0 0 0 0 0 0 0 0 0	1 1 0 1 0 0 0 0 0 0 0 0 0 0 0 0 1	21 19 28 29 19 14 4 15 13 2 2 15 10 9
444 00 03 05 24 02 10 11 13 14 15 21 25	Mustapha Traore Ray Salnave Decon Hammond Nick Rutherfond Louise Pillni Melik Martin Trevon Gross Jr. George Papas Marcus McClary Dave Calloway Jr. Michael James Jr. Nikkei Ruty Samuel Chaput Daigo Quinn		FG-FGA 7.7 2.8 2.8 2.5 1.1 1.3 2.6 0.0 0.0 0.1 0.1 0.2	FG-FGA 0-0 1-3 1-5 0-1 1-4 0-0 0-2 1-3 0-0 0-0 0-0 0-0 0-0 0-0 0-0 0-0	0-0 2-2 3-5 0-0 0-0 0-0 0-0 0-0 0-0 0-0 0-0 0-0 0	Off 2 1 0 0 0 1 0 0 0 0 0 0 0 0 0 0 0 1 0 0 0 1 0 0 0 0 0 0 0 1 0 0 0 0 0 0 0 0 0 0 0 0 0	Def 1 1 2 3 0 0 0 0 0 0 0 0 1 1 6	Tot 3 2 3 3 1 0 0 0 2 0 0 0 3 1 7	3 0 3 1 2 1 1 0 2 0 0 0 0 0 0 2 2	14 7 8 4 5 2 2 5 0 0 0 0 0 2 0	1 0 1 1 0 0 0 0 3 0 0 0 0 0 0 0 0 0 0 0	2 2 1 1 0 0 0 0 0 0 0 1 1 1 1	0 0 0 0 0 0 1 0 0 0 0 0 0 0 0 0	1 0 1 0 0 2 1 0 0 0 0 0 0 0 0 0 0 0	21 19 28 29 19 14 4 15 13 2 2 2 15 10
444 00 03 05 24 02 10 11 13 14 15 21 25	Marapha Traore Ray Salnave Deion Hammond Nick Rutherford Louis Pillini Melik Mariin Tervon Groos Jr. George Papas Marcus McClary Dave Calloway Jr. Michael James Jr. Nikkei Rutty Samuel Chaput Diago Quinn Team Totals		FG-FGA 7-7 2-7 2-8 2-8 2-8 2-8 2-5 1-1 1-3 2-6 0-0 0-0 0-1 0-1 0-1 0-1 0-2 2-4 21-53	FG-FGA 0-0 1-3 1-5 0-1 1-4 0-0 0-2 1-3 0-0 0-0 0-0 0-0 0-0 0-0 0-0 0-0 0-0 0	0.0 2.2 3.5 0.0 0.0 0.0 0.0 0.0 0.0 0.0 0.0 0.0 0	Off 2 1 0 0 0 0 0 0 0 0 0 0 0 0 0 0 0 0 0 0	Def 1 1 2 3 3 0 0 0 0 0 0 0 0 0 1 1 6 3	Tot 3 2 2 3 3 1 0 0 2 0 0 0 3 1 7 3 30	3 0 3 1 2 1 1 0 2 0 0 0 0 0 0 2 2	14 7 8 4 5 2 2 5 0 0 0 0 2 0 4	1 0 1 1 0 0 0 0 0 0 0 0 0 0 0 0 0 0 0 0	2 2 2 2 1 1 1 0 0 0 0 0 0 0 0 0 0 0 1 1 1 1	0 0 0 0 0 0 0 0 0 0 0 0 0 0 0 0 0	1 1 0 0 0 0 2 1 0 0 0 0 0 0 1 7	21 19 28 29 19 14 4 15 13 2 2 15 10 9
444 00 03 05 24 02 10 11 13 14 15 21 25	Marapha Tarore Ray Salanze Ray Salanze Niek Ruhheffol Niek Ruhheffol Meik Marin Meik Marin Merca McClary Dave Calloway Je Marca McClary Dave Calloway Je Michael James Je Nikkie Ruhy Samael Chaput Digo Quinn Team Toala P 0% to the 10–28 2		FG-FGA 7-7 2-7 2-8 2-8 2-8 2-8 2-5 1-1 1-3 2-6 0-0 0-0 0-1 0-1 0-2 2-4 21-53 20d half 1	FG-FGA 0-0 1-3 1-5 0-1 1-4 0-0 0-2 1-3 0-0 0-2 1-3 0-0 0-0 0-0 0-0 0-0 0-0 0-0 0	0-0 2-2 3-5 0-0 0-0 0-0 0-0 0-0 0-0 0-0 0-0 2-2 0-0 0-0	Off 2 1 0 0 0 0 0 0 0 0 0 0 0 0 0	Def 1 1 2 3 3 0 0 0 0 2 0 0 1 1 6 3 23	Tot 3 2 2 3 3 1 0 0 0 0 0 0 0 0 3 1 7 3 30 30 30 30 30 30 30 30 30	3 0 3 1 2 1 1 0 2 0 0 0 0 0 0 2 15	14 7 8 4 5 2 2 5 0 0 0 0 2 0 4	1 0 1 1 0 0 0 0 0 0 0 0 0 0 0 0 0 0 0 0	2 2 2 2 1 1 1 0 0 0 0 0 0 0 0 0 0 0 1 1 1 1	0 0 0 0 0 0 0 0 0 0 0 0 0 0 0 0 0	1 1 0 0 0 0 2 1 0 0 0 0 0 0 1 7	21 19 28 29 19 14 4 4 15 13 2 2 2 2 15 10 0 9 200 Deathal Rebound
444 00 03 05 24 02 10 11 13 14 15 21 25	Mustaphe Tazore Ray Salanze Deion Hammond Nick Rutherford Louie Pillari Melik Marini Tierono Groos Jr. George Papas Marcus McClary Dave Calloway Jr. Michael James Jr. Nikkei Rutty Samuel Chaput Diago Quinn Team Team Team Teal Pillari Ling Ling Science Marcus McClary Diago Quinn Team Teal Pillari Ling Ling Science Michael James Jr.	55.7%	FG-FGA 7-7 2-8 2-8 2-5 1-1 1-3 2-6 0-0 0-0 0-1 0-1 0-2 2-4 21-53 2ad half 1 2ad half 1	FG-FGA 0-0 1-3 1-5 0-1 1-4 0-0 0-2 1-3 0-0 0-2 1-3 0-0 0-0 0-0 0-0 0-0 0-0 0-0 0	0.0 2.2 3.5 0.0 0.0 0.0 0.0 0.0 0.0 0.0 0.0 0.0 0	Off 2 1 0 0 0 0 0 0 0 0 0 0 0 0 0	Def 1 1 2 3 3 0 0 0 0 0 0 0 0 0 0 1 1 1 3 3 0 0 0 0 0 1 1 2 3 3 0 0 0 0 0 1 1 2 3 3 0 0 0 0 0 0 1 1 1 2 3 3 0 0 0 0 0 0 1 1 1 1 2 3 3 0 0 0 0 0 0 1 1 1 1 1 1 1 1 1 1 1 1 1	Tot 3 2 2 3 3 1 0 0 0 0 0 0 0 0 0 0 0 3 1 7 3 30 1 7 3 30 3 2 2 3 3 3 1 0 0 0 0 0 0 3 3 3 3 3 1 0 0 0 0 0 0 0 0 0 0 0 0 0	3 0 3 1 2 1 1 1 0 2 0 0 0 0 0 0 2 15 8.6%	14 7 8 4 5 2 2 5 0 0 0 0 2 0 4	1 0 1 1 0 0 0 0 0 0 0 0 0 0 0 0 0 0 0 0	2 2 2 2 1 1 1 0 0 0 0 0 0 0 0 0 0 0 1 1 1 1	0 0 0 0 0 0 0 0 0 0 0 0 0 0 0 0 0 0	1 1 0 0 0 0 2 1 0 0 0 0 0 0 1 7	21 19 28 29 19 14 4 15 13 2 2 15 10 9 200 Deathal
444 00 03 05 24 02 10 11 13 14 15 21 25 32	Manaphe Trace Ray Salnave Devin Hammond Nack Ratherford Lenie Pillari Milki Martin Milki Martin Tareva Gross Jr. George Papas Marcas McClary Dave Calloway Jr. Michael James Jr. Michael James Jr. Michael James Jr. Machael James Jr. Machael James Jr. Machael James Jr. Daga Quinn Team Team Team Team College Statilation 1.12 PT/5 tor Half 2.22 K	55.7% 8.3% 00.0%	FG-FGA 7.7 2.8 2.8 2.5 1-1 1-3 2.6 0.0 0.0 0.0 0.0 0.0 0.0 0.0 0.0 0.0 0	FG-FGA 0-0 1-3 1-5 0-1 1-4 0-0 0-2 1-3 0-0 0-2 1-3 0-0 0-0 0-0 0-0 0-0 0-0 0-0 0	0.0 2.2 3.5 0.0 0.0 0.0 0.0 0.0 0.0 0.0 0.0 0.0 0	Off 2 1 0 0 0 0 0 0 0 0 0 0 0 0 0	Def 1 1 2 3 3 0 0 0 0 0 0 0 0 0 0 1 1 1 2 3 3 0 0 0 0 0 1 1 2 3 3 0 0 0 0 0 1 1 2 3 3 0 0 0 0 0 1 1 1 1 2 3 3 0 0 0 0 0 1 1 1 1 1 1 1 1 1 1 1 1 1	Tot 3 2 2 3 3 1 0 0 0 0 0 0 0 0 0 0 0 3 1 7 3 30 1 7 3 30 3 2 2 3 3 3 1 0 0 0 0 0 0 3 3 3 3 3 1 0 0 0 0 0 0 0 0 0 0 0 0 0	3 0 3 1 2 1 1 0 0 0 0 0 0 0 2 2 15 8.6% 2.2%	14 7 8 4 5 2 2 5 0 0 0 0 2 0 4	1 0 1 1 0 0 0 0 0 0 0 0 0 0 0 0 0 0 0 0	2 2 2 2 1 1 1 0 0 0 0 0 0 0 0 0 0 0 1 1 1 1	0 0 0 0 0 0 0 0 0 0 0 0 0 0 0 0 0 0	1 1 0 0 0 0 2 1 0 0 0 0 0 0 1 7	21 19 28 29 19 14 4 4 15 13 2 2 2 2 15 10 0 9 200 Deathal Rebound
444 00 03 05 24 02 10 11 13 14 15 22 32 0ff5	Musuph Tazoe Ray Sahave Deion Hammond Nick Ruherford Louie Pillar Melik Martin Tarevon Gross Je. George Papus Marcus McClany Dave Calloway Je. Michael James Je. Nakar Bany Samad Capate Dagio Quain Team Team Team Team Team Team Coll Statistical 122 PF % is 144 122 122 PF % is 144 222 122	85.7% 8.3% 00.0%	FG-FGA 7.7 2.7 2.8 2.8 2.5 1-1 1.3 2.6 0.0 0.0 0.1 0.1 0.1 0.1 0.2 2.4 21-53 2ad half 2ad half 2ad half 2ad half	FG-FGA 0-0 1-3 1-5 0-1 1-4 0-0 0-2 1-3 0-0 0-2 1-3 0-0 0-0 0-0 0-0 0-0 0-0 0-0 0	0.0 2.2 3.5 0.0 0.0 0.0 0.0 0.0 0.0 0.0 0.0 0.0 0	Off 2 1 0 0 0 0 0 0 0 0 0 0 0 0 0	Def 1 1 2 3 3 0 0 0 0 0 0 0 0 0 0 1 1 1 2 3 3 0 0 0 0 0 1 1 2 3 3 0 0 0 0 0 1 1 2 3 3 0 0 0 0 0 1 1 1 1 2 3 3 0 0 0 0 0 1 1 1 1 1 1 1 1 1 1 1 1 1	Tot 3 2 2 3 3 1 0 0 0 0 0 0 0 0 0 0 0 3 1 7 3 30 1 7 3 30 3 2 2 3 3 3 1 0 0 0 0 0 0 3 3 3 3 3 1 0 0 0 0 0 0 0 0 0 0 0 0 0	3 0 3 1 2 1 1 0 0 0 0 0 0 0 2 2 15 8.6% 2.2%	14 7 8 4 5 2 2 5 0 0 0 0 2 0 4	1 0 1 1 0 0 0 0 0 0 0 0 0 0 0 0 0 0 0 0	2 2 2 2 1 1 1 0 0 0 0 0 0 0 0 0 0 0 1 1 1 1	0 0 0 0 0 0 0 0 0 0 0 0 0 0 0 0 0 0	1 1 0 0 0 0 2 1 0 0 0 0 0 0 1 7	21 19 28 29 19 14 4 4 15 13 2 2 2 2 15 10 0 9 200 Deathal Rebound
444 00 03 05 24 02 10 11 13 14 15 22 1 25 32 0ffa	Manaphe Trace Ray Salnave Devin Hammond Nack Ratherford Lenie Pillari Milki Martin Milki Martin Tareva Gross Jr. George Papas Marcas McClary Dave Calloway Jr. Michael James Jr. Michael James Jr. Michael James Jr. Machael James Jr. Machael James Jr. Machael James Jr. Daga Quinn Team Team Team Team College Statilation 1.12 PT/5 tor Half 2.22 K	85.7% 8.3% 00.0%	FG-FGA 7.7 2.7 2.8 2.8 2.5 1-1 1.3 2.6 0.0 0.0 0.1 0.1 0.1 0.1 0.2 2.4 21-53 2ad half 2ad half 2ad half 2ad half	FG-FGA 0-0 1-3 1-5 0-1 1-4 0-0 0-2 1-3 0-0 0-2 1-3 0-0 0-0 0-0 0-0 0-0 0-0 0-0 0	0.0 2.2 3.5 0.0 0.0 0.0 0.0 0.0 0.0 0.0 0.0 0.0 0	Off 2 1 0 0 0 0 0 0 0 0 0 0 0 0 0	Def 1 1 2 3 3 0 0 0 0 0 0 0 0 0 0 1 1 1 2 3 3 0 0 0 0 0 1 1 2 3 3 0 0 0 0 0 1 1 2 3 3 0 0 0 0 0 1 1 1 1 2 3 3 0 0 0 0 0 1 1 1 1 1 1 1 1 1 1 1 1 1	Tot 3 2 2 3 3 1 0 0 0 0 0 0 0 0 0 0 0 3 1 7 3 30 1 7 3 30 3 2 2 3 3 3 1 0 0 0 0 0 0 3 3 3 3 3 1 0 0 0 0 0 0 0 0 0 0 0 0 0	3 0 3 1 2 1 1 0 0 0 0 0 0 0 2 2 15 8.6% 2.2%	14 7 8 4 5 2 2 5 0 0 0 0 2 0 4	1 0 1 1 0 0 0 0 0 0 0 0 0 0 0 0 0 0 0 0	2 2 2 2 1 1 1 0 0 0 0 0 0 0 0 0 0 0 1 1 1 1	0 0 0 0 0 0 0 0 0 0 0 0 0 0 0 0 0 0	1 1 0 0 0 0 2 1 0 0 0 0 0 0 1 7	21 19 28 29 19 14 4 4 15 13 2 2 2 2 15 10 0 9 200 Deathal Rebound
44 14 10 13 14 13 14 15 12 12 13 14 15 12 12 13 14 15 12 12 13 14 15 15 16 17 17 17 17 17 17 17 17 17 17	Manapha Tracee Ray Saharee Davin Hummond Nick Ruherford Louie Pillun Mikel Marrin Daving Coorog Je, George Papas Marcea McClary Dave Calloway Le Dave Calloway Le Dave Calloway Le Mikel Martin Dave Calloway Le Mikel Martin Samad Caput Dave Calloway Le Mikel Martin Samad Caput Dave Calloway Le Mikel Martin Cool Le Mikel Mart	85.7% 8.3% 00.0% is, Mike E Ionmouth-	FG-FGA 7.7 2.8 2.2 2.5 1.1 1.3 2.6 0.0 0.0 0.1 0.1 0.1 0.2 2.4 21-53 2ad half 2ad half 2ad half 2ad half 2ad half 2ad half	FG-FGA           0.0           1.3           1.5           0.1           1.4           0.0           0.2           1.3           0.0           0.2           1.3           0.0           1.25           44           3.6           5.7           71	0.0 2.2 3.5 0.0 0.0 0.0 0.0 0.0 0.0 0.0 0.0 0.0 0	Off 2 1 0 0 0 0 0 0 0 0 0 0 0 0 0	Def 1 1 2 3 3 0 0 0 0 0 0 0 0 0 0 1 1 1 2 3 3 0 0 0 0 0 1 1 2 3 3 0 0 0 0 0 1 1 2 3 3 0 0 0 0 0 1 1 1 1 2 3 3 0 0 0 0 0 1 1 1 1 1 1 1 1 1 1 1 1 1	Tot 3 2 2 3 3 1 0 0 0 0 0 0 0 0 0 0 0 3 1 7 3 30 1 7 3 30 3 2 2 3 3 3 1 0 0 0 0 0 0 3 3 3 3 3 1 0 0 0 0 0 0 0 0 0 0 0 0 0	3 0 3 1 1 2 1 1 0 2 0 0 0 0 0 0 2 2 15 9.6% 7.8%	14 7 8 4 5 2 2 2 5 0 0 0 0 2 0 0 4 4 53	1 0 1 1 0 0 0 0 0 0 0 0 0 0 0 0 0 0 0 0	2 2 2 2 1 1 1 0 0 0 0 0 0 0 0 0 1 1 1 1	0 0 0 0 0 0 0 0 0 0 0 0 0 0 0 1	1 1 0 0 0 0 0 0 0 0 0 0 1 7	21 19 28 29 19 14 4 4 15 13 2 2 2 2 15 10 0 9 200 Deathal Rebound
04 00 03 05 24 02 10 11 13 14 15 21 25 32 0ffi leci 1cci Sco	Mampho Trace Ray Salave Davin Hammond Louis Pillari Miki Martin Louis Pillari Miki Martin Louis Pillari Makas Bang Jang Louis Mikas Jang Jang Martin Mikas Jang Jang Martin Martin Makas Bany Samad Chayu Dang Qaian Tana Totali Co's Isri Iafa 10.2 Co's Isri Iafa 10.2 C	85.7% 8.3% 00.0% is, Mike E Ionmouth-	FG-FGA           7.7           2.8           2.8           2.8           2.8           1-1           1.3           2.6           0.0           0.1           0.2           2.4           2.1-1           1.3           2.6           0.1           0.2           2.4           2.1-53           2ad half           2ad half           wdes           None.	FG-FGA           0-0           1-3           1-5           0-1           1-4           0-0           0-2           1-3           0-0           0-0           0-0           0-0           0-0           0-0           0-0           0-0           0-0           0-0           0-0           0-0           0-1           1-25           44           3-6           5-7           71	0.0 2.2 3.5 0.0 0.0 0.0 0.0 0.0 0.0 0.0 0.0 0.0 0	Off 2 1 0 0 0 0 0 0 0 0 0 0 0 0 0	Def 1 1 2 3 3 0 0 0 0 2 0 0 0 1 1 6 3 23 21-53 4-18 7-9	Tot 3 2 2 3 3 1 0 0 0 0 0 0 0 0 0 0 0 3 1 7 3 30 1 7 3 30 3 2 2 3 3 3 1 0 0 0 0 0 0 3 3 3 3 3 1 0 0 0 0 0 0 0 0 0 0 0 0 0	3 0 3 1 2 1 1 0 2 0 0 0 0 2 2 15 9.6% 2.2% 7.8%	14 7 8 4 5 2 2 2 2 2 5 0 0 0 0 2 0 4 5 3	1 0 1 1 0 0 0 0 0 0 0 0 0 0 0 0 0 0 0 0	2 2 2 2 1 1 1 0 0 0 0 0 0 0 0 0 0 0 0 0	0 0 0 0 0 0 0 0 0 0 0 0 0 0 0 0 0 0 0	1 1 0 0 0 0 0 0 0 0 0 0 0 1 7	21 19 28 29 19 14 4 15 13 2 2 2 15 13 2 2 00 9 200 Daubal Rebound 1
Feel Atte Sco Val	Manapha Tracee Ray Saharee Davin Hummond Nick Ruherford Louie Pillun Mikel Marrin Daving Coorog Je, George Papas Marcea McClary Dave Calloway Le Dave Calloway Le Dave Calloway Le Mikel Martin Dave Calloway Le Mikel Martin Samad Caput Dave Calloway Le Mikel Martin Samad Caput Dave Calloway Le Mikel Martin Cool Le Mikel Mart	85.7% 8.3% 00.0% is, Mike E Ionmouth-	FG-FGA 7.7 2.8 2.2 2.5 1.1 1.3 2.6 0.0 0.0 0.1 0.1 0.1 0.2 2.4 21-53 2ad half 2ad half 2ad half 2ad half 2ad half 2ad half	FG-FGA           0.0           1.3           1.5           0.1           1.4           0.0           0.2           1.3           0.0           0.2           1.3           0.0           1.25           44           3.6           5.7           71	0.0 2.2 3.5 0.0 0.0 0.0 0.0 0.0 0.0 0.0 0.0 0.0 0	Off 2 1 0 0 0 0 0 0 0 0 0 0 0 0 0	Def 1 1 2 3 3 0 0 0 0 0 0 0 0 0 0 1 1 1 2 3 3 0 0 0 0 0 1 1 2 3 3 0 0 0 0 0 1 1 2 3 3 0 0 0 0 0 1 1 1 1 2 3 3 0 0 0 0 0 1 1 1 1 1 1 1 1 1 1 1 1 1	Tot 3 2 2 3 3 1 0 0 0 2 0 0 0 3 1 7 3 30 30 30 30 30 30 30 30 30	3 0 3 1 1 2 1 1 0 2 0 0 0 0 0 0 2 2 15 9.6% 7.8%	14 7 8 4 5 2 2 2 5 0 0 0 0 2 0 0 4 4 53	1 0 1 1 0 0 0 0 0 0 0 0 0 0 0 0 0 0 0 0	2 2 2 2 1 1 1 0 0 0 0 0 0 0 0 0 1 1 1 1	0 0 0 0 0 0 0 0 0 0 0 0 0 0 0 1	1 1 0 0 0 0 0 0 0 0 0 0 1 7	21 19 28 29 19 14 4 4 15 13 2 2 2 2 15 10 0 9 200 Deathal Rebound

## Game #1 Tuesday, Nov. 6, 2018 Valpo 121, Concordia 65



## Game #4 Sunday, Nov. 18, 2018 Wake Forest 69, Valpo 63

#### Official Basketball Box Score -- Game Totals -- Final Statist Wake Forest vs Valparaiso 11/18/18 10:30 am at Conway, S.C. (HTC Arena)

				Total	3-Ptr			bound	15							
	Player			FG-FGA	FG-FGA	FT-FTA	Off	Def	Tot	PF	TP	A	TO	Blk	Stl	Mi
0	Jaylen Hoard		f	5-11	0-0	4-6	3	6	9	2	14	2	1	- 0	1	2
0	Olivier Sarr		с	0-4	0-2	0-0	2	2	- 4	3	- 0	2	1	0	- 0	1
0	Brandon Childress		z	3-5	3.5	3-3	- 0	1	1	2	12	5	- 4	0	1	3
2	Sharone Wright, Jr.		2	4-7	1-3	3.5	1	2	3	1	12	2	0	0	0	2
3	Chaundee Brown			1-5	0-1	4-4	- 4	3	7	0	6	1	3	0	0	1
4	Isaiah Mucius			5.9	3-3	0-0	- 0	1	1	1	13	0	1	0	0	2
4	Torry Johnson			2-6	0-1	0-0	- 0	1	1	1	- 4	1	0	0	1	1
0	Michael Wynn			0-0	0-0	0-0	0	0	0	0	0	0	0	0	0	
s	Jamie Lewis			1-2	0-1	1-2	- 0	1	1	0	3	0	1	0	0	
4	Sunday Okeke			0-0	0-0	1-2	0	0	0	3	1	0	1	0	0	
5	Ikenna Smart			2-3	0-0	0-0	- 0	5	5	3	- 4	- 0	1	0	- 0	1
	Team						3	2	5				2			
	Totals			23-52	7-16	16-22	13	24	37	16	69	13	15	- 0	3	20
	FG % for Half 11.29	37.9%	2	- ad balf = 1:	2,23 52	2% Ge		22.52		4.2%						Death
	3FG % 1st Half: 2-9	22.2%						7-16		3.8%						lebou
	FT % 1st Half: 9-12	75.0%	2	nd half: 7	-10 70.	0% Ga	me:	16-22	1	2.7%						2
7.al	paraiso 63 • 2-2															

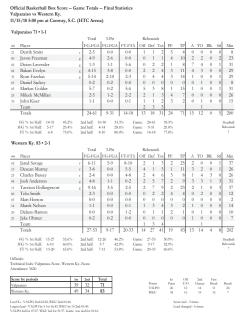
	Player			FG-FGA	FG-FGA	FT-FTA	Off	Def	Tot	PF	TP	- A	TO	Blk	Stl	Min	
21	Derrik Smits		с	9-16	0-0	5-6	2	5	7	3	23	1	2	0	1	29	
0	Javon Freeman		g	4-7	1-2	2-2	1	1	2	2	11	1	1	0	- 0	27	
2	Deion Lavender		8	2-4	0-1	2-2	1	- 4	5	2	6	6	3	0	2	38	
14	Bakari Evelyn		g.	1-9	1-7	0-0	0	2	2	2	- 3	- 4	2	0	- 0	37	
15	Ryan Fazekas		g	2.7	1-5	2-3	2	3	5	2	7	1	- 0	- 0	1	28	
13	Daniel Sackey			1-2	0-1	0.2	0	- 0	- 0	1	2	0	0	- 0	- 1	10	
6	Markus Golder			2-3	1-1	0-0	0	- 3	- 3	3	5	- 0	2	0	- 1	16	
23	Mileek McMillan			2-5	0-2	2-2	0	- 0	- 0	3	6	0	0	0	- 0	9	
33	John Kiser			0-1	0-0	0-0	2	- 0	2	1	- 0	- 0	1	- 0	- 0	6	
	Team						1	2	- 3								
	Totals			23-54	4-19	13-17	9	20	29	19	63	13	11	0	6	200	
	FG % 1st Half: 10-26	38.5%	2	nd half: 13	5-28 46	4% G:	anc:	23-54		12.6%						Deadball	
	3FG % 1st Half: 4-13	30.8%	2			.0% G:	anc	4-19		21.1%						Rebounds	
	FT % 1st Half: 6-9	66.7%	2,	nd half: 1	7-8 87.	5% G:	anc	13-17		16.5%						2	

In Off 2nd Fast Points Paint T/O Chance Break Rench WF 24 8 16 8 25 VALPO 32 14 5 12 13

> Score tied - 3 times. Lead charged - 5 times.

Score by periods	1st	2nd	Total
Wake Forest	33	36	69
Valparaiso	30	33	63

## Game #2 Thursday, Nov. 15, 2018 Western Kentucky 83, Valpo 71



## Game #5 Wednesday, Nov. 21, 2018 Valpo 75, SIUE 70 (ot)

Official Basketball Box Score -- Game Totals -- Final Statistics SIUE vs Valparaiso 11/21/18 7:02 p.m. at Valparaiso, Ind. (ARC) SIUE 70 • 0-3 ## Player FG-FGA FG-FGA FT-FTA Off Def Tot Anselm Uzuegbun
 Brandon Jackson
 Tyrese Williford
 David McFarland 2-4 3-5 10-17 1-5 10-18 0-1 0-1 1-4 1-4 1-1 1-3 2 0 0 0 0 4 0 0 4 7 0 1 31 40-19 2 4 2 5 0 0 0-2 2-8 0-0 0-0 1-3 0-0 0-0 0-0 0-0 0-0 0-3 0 0 David McFarland Cameron Williams Treavon Martin D.J. Jackson Daniel Kinchen Bill Awet Christian Ellis Elcadudusm Ena 0 39 15 Elochukwu Eze Jaylen McCoy 0-0 0-4 1 13 Team 29-63 4-21 8-15 7 224 70 10 15 FG % 1st Half: 14-28 3FG % 1st Half: 1-9 FT % 1st Half: 4-6 2nd half: 14-29 2nd half: 3-10 2nd half: 4-9 48.3% OT: 1-6 30.0% OT: 0-2 44.4% OT: 0-0 16.7% 0.0% Game: 29-63 46.0% Deadball Game: 4-21 19.0% Rebounds Game: 8-15 53.3% 4 50.0% 11.1% 66.7% Valparaiso 75 • 3-2 ## Player 21 Derrik St Off Def To 33 37 41 33 21 8 5-8 4-11 3-7 5-8 2-5 1-5 3-6 1-2 0-1 0 0-0 0-3 2-4 1-3 2-3 1-2 0-3 3-6 2-4 5-6 4-4 0-0 2-2 4-6 1-2 00 Javon Freeman 02 Deion Lavende 04 Bakari Evelyn 0 2 3 1 0 35 Ryan Fazekas 03 Daniel Sackey Markus Golder Mileek McMilli John Kiser 0-1 0-1 0-0 225 24-53 
 FG % 1s; Half:
 10-22
 45.5%
 2nd half:
 12-25
 48.0%
 OT:
 2.6

 3FG % 1s; Half:
 3.8
 37.5%
 2nd half:
 3.9
 33.3%
 OT:
 0.0

 FT % 1s; Half:
 8.14
 57.1%
 2nd half:
 10-15
 66.7%
 OT:
 3.4
 Game: 24-53 45.3% Deadball Game: 6-17 35.3% Rebounds Game: 21.33 63.6% 3 is: Gerry Pollard, John Hendricks, O Off 2nd Fast T/O Chance Break Bench 6 12 6 7 18 13 8 18 In Paint 38 30 Points SIUE VALPO 33 35 2 70 31 37 7 75

Score tied - 17 times.

Last FG - SIUE OT-01:55, VALPO OT-00:14. Langest lead - SIUE by 7 18:40206, VALPO by 6 2nd-11:29. SIUE 164 for 13:47 VALPO by 16:02406, Comp. prov. biol.for 16:01

# Men's Basketball Game Notes

Contact: AARON LEAVITT Aaron.Leavitt@valpo.edu

Office: 219.464.6953 Cell: 219.476.6680 www.valpoathletics.com


Valpo Sports Media Relations Athletics-Recreation Center 1009 Union Street Valparaiso IN 46383

## Game #6 Saturday, Nov. 24, 2018 West Virginia 88, Valpo 76

	paraiso 76 • 3-3														
			Total	3-Ptr		Rc	bound	is .							
**	Player		FG-FGA	FG-FGA	FT-FTA	Off	Def	Tot	PF	TP	A	TO	Blk	Stl	M
35	Ryan Fazekas	ſ	5-6	3-4	2-3	0	0	0	3	15	2	0	0	- 0	- 2
21	Derrik Smits	c	9-12	0-0	2-3	1	6	7	2	20	0	6	5	0	3
00	Javon Freeman	5	3.9	1-3	2-3	2	0	2	- 4	9	1	2	0	2	- 2
02	Deion Lavender	5	2.5	1-2	0-0	0	6	6	2	5	10	0	0	1	3
04	Bakari Evelyn	5	4-11	2-6	0-0	1	3	- 4	2	10	- 4	2	1	- 0	- 3
03	Daniel Sackey		1-2	0-0	0-0	0	0	0	0	2	2	0	0	0	1
05	Markus Golder		5-8	2-4	1-1	1	4	5	3	13	0	3	0	0	- 2
23	Mileek McMillan		1-3	0-1	0-0	1	2	3	3	2	0	1	0	0	
33	John Kiser		0.0	0-0	0-0	0	0	0	1	- 0	0	0	0	0	
	Team					0	1	1							
_	Totals		30-56	9-20	7-10	6	22	28	20	76	19	14	6	3	20
				-27 59. -11 54.		ime: ime:	30-56 9-20		i3.6% i5.0%						Dead Rebox
				-11 54.		ime: ime:	9-20 7-10		10.0%						2
15	West, Lamont	6	4-7	1-3	2-3	3	3	6	1	11	- 3	2	- 0	- 0	- 2
15															- 2
23	Ahmad, Esa	f	12-15	1-1	5-6	-4	0	4	2	30	2	1	- 0	2	- 2
50	Konate, Sagaba	6	9-15	5-8	3-3	2	8	10	2	26	2	0	0	1	- 2
02	Knapper, Brandon	g	1-4	0-0	0-0	0	3	3		2	7	2	- 0	0	
			1-3	0-1	1-1	- 0	- 0	- 0	- 3	- 3	- 0	- 0	0	1	1 2
14	Harler, Chase	5	0.5											0	
05	McCabe, Jordan		0.5	0-2	1-2	0	0	0	1	1	2	0	0	0	
05 10	McCabe, Jordan Haley, Jermaine		2-4	0-0	0-0	2	- 4	6	1	- 4	1	- 0	- 0	2	1
05 10 11	McCabe, Jordan Haley, Jermaine Matthews Jr., Emmitt	8	2-4 1-5	0-0 0-2	0-0 3-4	2	4	6 5	1	4	1	0	0	2	1
05 10 11 12	McCabe, Jordan Haley, Jermaine Matthews Jr., Emmitt Gordon, Andrew	8	2-4 1-5 2-4	0-0 0-2 0-0	0-0 3-4 2-3	2 2 0	4 3 0	6 5 0	1 1 0	4 5 6	1 0 0	0 1 1	0 1 0	2 0 0	1
05 10 11 12	McCabe, Jordan Haley, Jermaine Matthews Jr., Emmitt Gordon, Andrew Routt, Logan	5	2-4 1-5	0-0 0-2	0-0 3-4	2 2 0 0	4 3 0	6 5 0	1	4	1	0	0	2	1
05 10 11 12	McCabe, Jordan Haley, Jermaine Matthews Jr., Emmitt Gordon, Andrew Routt, Logan Team	5	2-4 1-5 2-4 0-3	0-0 0-2 0-0 0-0	0-0 3-4 2-3 0-0	2 2 0 0	4 3 0 0 0	6 5 0 0	1 1 0	4 5 6 0	1 0 0	0 1 1 0	0 1 0 1 1 1	2 0 0	1 1 2
05 10 11 12	McCabe, Jordan Haley, Jermaine Matthews Jr., Emmitt Gordon, Andrew Routt, Logan Team Totals		2-4 1-5 2-4 0-3 32-65	0-0 0-2 0-0 0-0 7-17	0-0 3-4 2-3 0-0 17-22	2 2 0 0 1 14	4 3 0 0 0 21	6 5 0 1 35	1 0 0	4 5 6	1 0 0	0 1 1	0 1 0	2 0 0	1
05 10 11 12 31	McCabe, Jordan Haley, Jermaine Matthews Jr., Emmitt Gordon, Andrew Routt, Logan Team Totals FG % 1st Half. 13-30 43	3% 2	2-4 1-5 2-4 0-3 32-65 ad half 15	0-0 0-2 0-0 0-0 7-17	0-0 3-4 2-3 0-0 17-22 3% Ga	2 2 0 1 14 mc:	4 3 0 0 21 32-65	6 5 0 1 35	1 0 0 11 9.2%	4 5 6 0	1 0 0	0 1 1 0	0 1 0 1 1 1	2 0 0 6	1 2 20 Dead
05 10 11 12 31	McCabe, Jordan Haley, Jernaine Matthews Jr., Emmitt Gordon, Andrew Routt, Logan Team Totab PG % 1st Half: 13-30 43 WG % 1st Half: 15 20	3% 1 0% 2	2-4 1-5 2-4 0-3 32-65 ad half 15 ad half 6	0-0 0-2 0-0 0-0 7-17	0-0 3-4 2-3 0-0 17-22 3% Ga 0% Ga	2 2 0 1 14 me: ime:	4 3 0 0 0 21	6 5 0 1 35	1 0 0	4 5 6 0	1 0 0	0 1 1 0	0 1 0 1 1 1	2 0 0 6	1

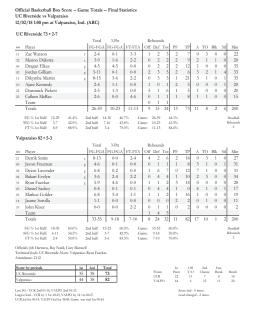
## Game #7 Wednesday, Nov. 28, 2018 Valpo 72, UNLV 64

## Official Basketball Box Score – Game Totals – Final Statistics Valparaiso vs UNLV 11/28/18 7:30 p.m. at Las Vegas, Nev. (Thomas & Mack Center)





## Game #8 Sunday, Dec. 2, 2018 Valpo 82, UC Riverside 73



### Game #9 Tuesday, Dec. 4, 2018 High Point 55, Valpo 53

Official Basketball Box Score – Game Totals -- Final Statistic High Point vs Valparaiso 12/04/18 7:00 pm at Valparaiso, Ind. (ARC) High Point 55 • 4-5 PG-PG 2-6 1-4 7-14 1-6 8-14 2-5 1-3 0-1 2-3 Ricky Madison Jordan Whitehead Brandonn Kamga Curtis Holland III Jahaad Proctor 0-0 0-0 2 6 8 0 5 5 29 20 35 26 34 20 13 6 17 0-0 0-0 2-2 3 3 1 4 0 2 1 1 0 0 0 1 0 1 0-2 0-2 1-4 1-2 0-0 0-0 0-0 3-4 0-0 0-0 0-0 0-0 Jahaad Proctor Jamal Wright Rob Peterson III Sam Berlin Caden Sanchez 0 1 3 4 2 3 200 
 FG % 1st Halé
 11-28
 39.3%

 3FG % 1st Halé
 1-8
 12.5%

 FT % 1st Halé
 0-0
 0.0%
 2nd half: 13-28 2nd half: 1-5 2nd half: 5-6 46.4% Game: 24-56 20.0% Game: 2-13 83.3% Game: 5-6 Deadball Rebounds 42.9% Valparaiso 53 • 5-4 T-FTA Off Def 1 A TO Blk Min 25 39 36 32 28 7 19 14 Payer Derrik Smits Javon Freeman Deion Lavender Bakari Evelyn Ryan Fazekas Daniel Sackey Markus Golder Lurme Scordla 4-6 3-10 2-7 4-15 3-7 0-2 2-7 0-1 0-0 0-3 0-3 1-7 2-5 0-1 0-3 0-0 6-9 3-4 4-4 1 3 2 0 0 0 1 0 0-0 0-0 0-0 1-3 1 1 2 Team 18-55 200 3.22 14.20 
 FG % 1st Half:
 7-24
 29.2%
 2nd half:
 11-31
 35.5%
 Game:
 18-55

 3FG % 1st Half:
 1-8
 12.5%
 2nd half:
 2-14
 14.3%
 Game:
 3-22

 FT % 1st Half:
 9-12
 75.0%
 2nd half:
 5-8
 62.5%
 Game:
 14-20
 Deadball Rebounds 2,1 Score by periods 1st 2nd Total 
 In
 Off
 2nd
 Fast

 Points
 Paint
 T/O
 Chance
 Beeak
 Beench

 HPU
 36
 6
 4
 4
 12

 VALPO
 26
 8
 10
 7
 5
 23 32 55 24 29 53 Last FG - HPU 2nd-00:01, VALPO 2nd-00:19. Largest lead - HPU by 7 2nd-02:37, VALPO by 8 2nd-14:15. HPU led for 12:40. VALPO led for 21:10. Game was isol for 00:01 Score tied - 10 times. Lead changed - 17 times

## Game #10 Saturday, Dec. 8, 2018 Valpo 82, George Washington 79

Official Basketball Box Score -- Game Totals -- Final Statistics Valparaiso vs George Washington 12/08/18 4:02 p.m. at Charles E. Smith Center, Washington, DC



## Game #11 Monday, Dec. 17, 2018 Ball State 77, Valpo 61

Official Part of the Second Construction Figure

Bai	ll St. 77 • 7-4														
			Total	3-Ptr		Rel	bound	s .							
***	Player		FG-FGA	FG-FGA	FT-FTA	Off	Def	Tot	PF	TP	Α	TO	Blk	Stl	M
14	Kyle Mallers		1-4	0-3	0-0	0	0	0	5	2	- 0	0	0	2	2
25	Tahjai Teague		6-14	0.2	7-9	6	6	12	3	19	0	-4	0	2	3
24	Trey Moses		5.9	0-0	2-6	0	5	5	- 4	12	-4	1	0	1	2
00	K.J. Walton	,	8-10	0-0	1-2	2	3	5	0	17	2	0	0	1	3
02	Tayler Persons			2-3	4-4	0	5	5	2	14	7	-4	0	- 4	3
03	Josh Thompson		1-5	0-3	0-0	1	0	1	2	2	3	0	0	0	2
05	Ishmael El-Amin		3-5	1-2	1-2	0	3	- 3	1	8	1	0	0	- 0	1
15	Zach Gunn		1-2	1-2	0-0	0	3	3	5	3	1	1	0	0	1
	Team					0	1	1							
	Totals		29-57	4-15	15-23	9	26	35	22	77	18	10	- 0	10	20
	3FG % 1st Half: 1-10	10.0%	2nd half:		0% Ga	me:	29-57 4-15 15-23	2	0.9% 8.7% 3.2%						Dead Rebou 5
v au	paraiso 61 • 6-5		Total	3-Ptr		p	bound								
														Stl	М
**	Player		FG-FGA				Def		PF	TP	A	TO	Blk		
21	Derrik Smits		1-2	0-0	0-0	0	1	1	4	2	0	3	- 0	0	_
21 00	Derrik Smits Javon Freeman	5	1-2 1-6	0.0 0.2	0-0 5-7	0	1	1	4	2 7	0	3	0	0	3
21 00 02	Derrik Smits Javon Freeman Deion Lavender	1	1-2 1-6 3-5	0-0 0-2 0-0	0-0 5-7 2-2	0 1 0	1 3 1	1 4 1	4 3 0	2 7 8	0 1 2	3 2 3	000000000000000000000000000000000000000	0 2 0	11
21 00 02 04	Derrik Smits Javon Freeman Deion Lavender Bakari Evelyn	1	1-2 1-6 3-5 2-7	0-0 0-2 0-0 0-3	0-0 5-7 2-2 0-0	0 1 0 0	1 3 1 3	1 4 1 3	4 3 0 1	2 7 8 4	0 1 2 1	3 2 3 1	0 0 0 0	0 2 0 0 0	10.00
21 00 02 04 35	Derrik Smits Javon Freeman Deion Lavender Bakari Evelyn Ryan Fazekas	1	1-2 1-6 3-5 2-7 5-14	0-0 0-2 0-0 0-3 1-9	0-0 5-7 2-2 0-0 8-9	0 1 0 0 1	1 3 1 3 4	1 4 1 3 5	4 3 0 1 3	2 7 8 4 19	0 1 2 1	3 2 3 1 2	0 0 0 0	0 2 0 0 0 0	3 2 2 3
21 00 02 04 35 03	Derrik Smits Javon Freeman Deion Lavender Bakari Evelyn Ryan Fazekas Daniel Sackey	1	1-2 1-6 3-5 2-7 5-14 2-4	0-0 0-2 0-0 0-3 1-9 0-0	0-0 5-7 2-2 0-0 8-9 0-1	0 1 0 0 1 0	1 3 1 3 4 1	1 4 1 3 5	4 3 0 1 3 0	2 7 8 4 19 4	0 1 2 1 1 3	3 2 3 1 2 5	0 0 0 0 0	0 2 0 0 0 0 0 0 0	3 2 2 3 1
21 00 02 04 35 03 05	Derrik Smits Javon Freeman Deion Lavender Bakari Evelyn Ryan Fazekas Daniel Sackey Markus Golder	1	1-2 1-6 3-5 2-7 5-14 2-4 5-7	0.0 0.2 0.0 0.3 1.9 0.0 2.2	0-0 5-7 2-2 0-0 8-9 0-1 2-3	0 1 0 0 1 0 2	1 3 1 3 4 1 2	1 4 1 3 5 1 4	4 3 0 1 3 0 3	2 7 8 4 19 4 14	0 1 2 1 1 3 0	3 2 3 1 2 5 1	0 0 0 0 0 0 1	0 2 0 0 0 0 0 1	3 2 2 3 1 2
21 00 02 04 35 03 05 14	Derrik Smits Javon Freeman Deion Lavender Bakari Evelyn Ryan Fazekas Daniel Sackey Markus Golder Jaume Sorolla	1	1-2 1-6 3-5 2-7 5-14 2-4 5-7 1-5	0.0 0.2 0.0 0.3 1.9 0.0 2.2 0.0	0-0 5-7 2-2 0-0 8-9 0-1 2-3 1-1	0 1 0 1 0 1 0 2 2	1 3 1 3 4 1 2 4	1 4 1 3 5 1 4 6	4 3 0 1 3 0 3 5	2 7 8 4 19 4 14 3	0 1 2 1 1 3 0 1	3 2 3 1 2 5 1 0	0 0 0 0 0 0 1 1	0 2 0 0 0 0 1 1	3 2 2 3 1 2 2 2
21 00 02 04 35 03 05 14 23	Derrik Smits Javon Freeman Deion Lavender Bakari Evelyn Ryan Fazekas Daniel Sackey Markus Golder Jaume Sorolla Mileek McMillan	1	1-2 1-6 3-5 2-7 5-14 2-4 5-7 1-5 0-0	0-0 0-2 0-0 0-3 1-9 0-0 2-2 0-0 0-0 0-0	0-0 5-7 2-2 0-0 8-9 0-1 2-3 1-1 0-0	0 1 0 1 0 2 2 0	1 3 1 3 4 1 2 4 1 2 4 1	1 4 1 3 5 1 4 6 1	4 3 0 1 3 0 3 5 1	2 7 8 4 19 4 14 3 0	0 1 2 1 1 3 0 1 0 1 0	3 2 3 1 2 5 1 0 0 0	0 0 0 0 0 1 1 0	0 2 0 0 0 0 1 1 0	3 2 2 3 1 2 2
21 00 02 04 35 03 05 14	Derrik Smits Javon Freeman Deion Lavender Bakari Evelyn Ryan Fazekas Daniel Sackey Markus Golder Jaune Sorolla Mileek McMillan John Kiser	1	1-2 1-6 3-5 2-7 5-14 2-4 5-7 1-5	0.0 0.2 0.0 0.3 1.9 0.0 2.2 0.0	0-0 5-7 2-2 0-0 8-9 0-1 2-3 1-1	0 1 0 0 1 0 2 2 0 0	1 3 1 3 4 1 2 4 1 0	1 4 1 3 5 1 4 6 1 0	4 3 0 1 3 0 3 5	2 7 8 4 19 4 14 3	0 1 2 1 1 3 0 1	3 2 3 1 2 5 1 0	0 0 0 0 0 0 1 1	0 2 0 0 0 0 1 1	
21 00 02 04 35 03 05 14 23	Derrik Smits Javon Freeman Deion Lavender Bakari Evelyn Ryan Fazekas Dariel Sackey Markus Golder Jaume Sorolla Mileek McMillan John Kiser Team	1	1-2 1-6 3-5 2-7 5-14 2-4 5-7 1-5 0-0 0-0 0-0	0-0 0-2 0-0 0-3 1-9 0-0 2-2 0-0 0-0 0-0 0-0	0-0 5-7 2-2 0-0 8-9 0-1 2-3 1-1 0-0 0-0	0 1 0 1 0 2 2 0	1 3 4 1 2 4 1 0 0	1 4 1 3 5 1 4 6 1 0 1	4 3 0 1 3 0 3 5 1 0	2 7 8 4 19 4 14 3 0 0	0 1 2 1 3 0 1 0 0 0 0	3 2 3 1 2 5 1 0 0 0 0	0 0 0 0 1 1 0 0	0 2 0 0 0 0 1 1 0 0 0	3 2 2 3 1 2 2
21 00 02 04 35 03 05 14 23	Derrik Smits Javon Freeman Deion Lavender Bakari Evelyn Ryan Fazekas Daniel Sackey Markus Golder Jaune Sorolla Mileek McMillan John Kiser	1	1-2 1-6 3-5 2-7 5-14 2-4 5-7 1-5 0-0	0-0 0-2 0-0 0-3 1-9 0-0 2-2 0-0 0-0 0-0	0-0 5-7 2-2 0-0 8-9 0-1 2-3 1-1 0-0	0 1 0 0 1 0 2 2 0 0	1 3 1 3 4 1 2 4 1 0	1 4 1 3 5 1 4 6 1 0	4 3 0 1 3 0 3 5 1	2 7 8 4 19 4 14 3 0	0 1 2 1 1 3 0 1 0 1 0	3 2 3 1 2 5 1 0 0 0	0 0 0 0 0 1 1 0	0 2 0 0 0 0 1 1 0	3 2 2 3 1 2 2
21 00 02 04 35 03 05 14 23	Derrik Smits Javon Freeman Deion Lavender Bakari Evelyn Ryan Fazekas Daniel Sackey Markus Golder Jaume Sorolla Mileck McMillan John Kiser Team Totals F 6 % tst Half. 11-29	37.9%	1-2 1-6 3-5 2-7 5-14 2-4 5-7 1-5 0-0 0-0 0-0 20-50 2nd half: 5	0-0 0-2 0-0 0-3 1-9 0-0 2-2 0-0 0-0 0-0 0-0 0-0 3-16	0-0 5-7 2-2 0-0 8-9 0-1 2-3 1-1 0-0 0-0 18-23 9% Ga	0 1 0 1 0 2 2 0 0 0 1 7	1 3 4 1 2 4 1 0 0	1 4 1 3 5 1 4 6 1 0 1 27	4 3 0 1 3 0 3 5 1 0 20 0 00%	2 7 8 4 19 4 14 3 0 0	0 1 2 1 3 0 1 0 0 0 0	3 2 3 1 2 5 1 0 0 0 0	0 0 0 0 1 1 0 0	0 2 0 0 0 0 1 1 1 0 0 4	3 2 2 3 1 2 2 2 2 20 20 Deadl
21 00 02 04 35 03 05 14 23	Derrik Smits Javon Freeman Deion Lavender Bakari Evelyn Ryan Fazekas Daniel Sackey Markus Golder Jaume Sorolla Mileek McMillan John Kiser Team Totals FG % isr Half 11-29 38 G % isr Half 2-10	8 8 8 37.9% 20.0%	1-2 1-6 3-5 2-7 5-14 2-4 5-7 1-5 0-0 0-0 20-50 2nd half: 5 2nd half: 5	0-0 0-2 0-0 0-3 1-9 0-0 2-2 0-0 0-0 0-0 0-0 3-16 -21 42 1-6 16	0-0 5-7 2-2 0-0 8-9 0-1 2-3 1-1 0-0 0-0 18-23 9% Ga 7% Ga	0 1 0 0 1 0 2 2 0 0 0 1 7 7 me:	1 3 1 3 4 1 2 4 1 2 4 1 0 0 20 20-50 3-16	1 4 1 3 5 1 4 6 1 0 1 27 4 1	4 3 0 1 3 0 3 5 1 0 20 20 0.0% 8.8%	2 7 8 4 19 4 14 3 0 0	0 1 2 1 3 0 1 0 0 0	3 2 3 1 2 5 1 0 0 0 0	0 0 0 0 1 1 0 0	0 2 0 0 0 0 1 1 1 0 0 4	3 2 2 3 1 2 2 2 20 20 Deadl Rebox
21 00 02 04 35 03 05 14 23	Derrik Smits Javon Freeman Deion Lavender Bakari Evelyn Ryan Fazekas Daniel Sackey Markus Golder Jaume Sorolla Mileek McMillan John Kiser Team Totals FG % isr Half 11-29 38 G % isr Half 2-10	8 8 8 37.9% 20.0%	1-2 1-6 3-5 2-7 5-14 2-4 5-7 1-5 0-0 0-0 20-50 2nd half: 5 2nd half: 5	0-0 0-2 0-0 0-3 1-9 0-0 2-2 0-0 0-0 0-0 0-0 3-16 -21 42 1-6 16	0-0 5-7 2-2 0-0 8-9 0-1 2-3 1-1 0-0 0-0 18-23 9% Ga 7% Ga	0 1 0 0 1 0 2 2 0 0 0 1 7 7 me:	1 3 1 3 4 1 2 4 1 2 4 1 0 0 20 20-50 3-16	1 4 1 3 5 1 4 6 1 0 1 27 4 1	4 3 0 1 3 0 3 5 1 0 20 20 0.0% 8.8%	2 7 8 4 19 4 14 3 0 0	0 1 2 1 3 0 1 0 0 0	3 2 3 1 2 5 1 0 0 0 0	0 0 0 0 1 1 0 0	0 2 0 0 0 0 1 1 1 0 0 4	De
21 00 02 04 35 03 05 14 23 33 05	Derrik Smits Javon Freeman Deion Lavender Bakari Evelyn Ryan Fazekas Daniel Sackey Markus Golder Jaume Sorolla Mileek McMillan John Kiser Team Totals FG % isr Half 11-29 38 G % isr Half 2-10	37.9% 20.0% 50.0% r Kumpf	1-2 1-6 3-5 2-7 5-14 2-4 5-7 1-5 0-0 0-0 20-50 2nd half 2nd half 1	0-0 0-2 0-0 0-3 1-9 0-0 2-2 0-0 0-0 0-0 0-0 3-16 -21 42 1-6 16	0-0 5-7 2-2 0-0 8-9 0-1 2-3 1-1 0-0 0-0 18-23 9% Ga 7% Ga	0 1 0 0 1 0 2 2 0 0 0 1 7 7 me:	1 3 4 1 2 4 1 0 0 20 20-50	1 4 1 3 5 1 4 6 1 0 1 27 4 1	4 3 0 1 3 0 3 5 1 0 20 0 00%	2 7 8 4 19 4 14 3 0 0	0 1 2 1 3 0 1 0 0 0	3 2 3 1 2 5 1 0 0 0 0	0 0 0 0 1 1 0 0	0 2 0 0 0 0 1 1 1 0 0 4	2 Dear Rabo
21 00 02 04 35 05 14 23 33 33 Offic Tech Attec	Dernik Nenis Javon Freeman Deion Lavender Bakari Rivolyn Ryna Fazekas Daniel Sackey Markus Golder James Sorolla Mäeck McMallan John Kiser Team Team Totals Rei Stati Ida (120) Rei Stati Ida (120) PT% Isti	37.9% 20.0% 50.0% r Kumpf aniso-None	1-2 1-6 3-5 2-7 5-14 2-4 5-7 1-5 0-0 0-0 20-50 2nd half 1 2nd 1 2nd 1	0.0 0.2 0.0 0.3 1.9 0.0 2.2 0.0 0.0 2.2 0.0 0.0 0.0 0.0 3.16 -21 42 1.4 1.4 1.4 1.4 1.4 1.4 1.4 1.4 1.4 1.4	0-0 5-7 2-2 0-0 8-9 0-1 2-3 1-1 0-0 0-0 18-23 9% Ga 7% Ga	0 1 0 0 1 0 2 2 0 0 0 1 7 7 me:	1 3 1 3 4 1 2 4 1 2 0 20 20 20 20 3-16 18-23	1 4 1 3 5 1 4 6 1 0 1 27 4 1	4 3 0 1 3 0 3 5 1 0 20 00% 88%	2 7 8 4 19 4 14 3 0 0 0 61	0 1 2 1 1 3 0 1 0 0 1 0 0 9	3 2 3 1 2 5 1 0 0 0 0 17	0 0 0 0 0 0 1 1 0 0 2	0 2 0 0 0 0 1 1 1 0 0 4	2 Dead tebor 2,2
21 00 02 04 35 03 05 14 23 33 05 14 23 33	Dernik Nenis Javon Freeman Deion Lavender Bakari Rivolyn Ryna Fazekas Daniel Sackey Markus Golder James Sorolla Mäeck McMallan John Kiser Team Team Totals Rei Statidá 11.20 PT% ist ildá 12.00 PT%	37.9% 20.0% 50.0% rr Kumpf araiso-None	1-2 1-6 3-5 2-7 5-14 2-4 5-7 1-5 0-0 0-0 20-50 2nd half 1 2nd half 1 2nd half 1 2nd half 1 2nd half 1 2nd half 1 2nd half 1 2nd half 2nd hal	0.0 0.2 0.0 0.3 1.9 0.0 2.2 0.0 0.0 0.0 0.0 3.16 -21 42 1.4 16 7.21 81.	0-0 5-7 2-2 0-0 8-9 0-1 2-3 1-1 0-0 0-0 18-23 9% Ga 7% Ga	0 1 0 0 1 0 2 2 0 0 0 1 7 7 me:	1 3 1 3 4 1 2 4 1 2 4 1 0 0 20 20-50 3-16	1 4 1 3 5 1 4 6 1 0 1 27 4 1	4 3 0 1 3 0 3 5 1 0 20 20 0,0% 8,8% 8,3%	2 7 8 4 19 4 4 3 0 0 0 61	0 1 2 1 1 3 0 1 0 0 9	3 2 3 1 2 5 1 0 0 0 0 17	0 0 0 0 0 0 1 1 0 0 2	0 2 0 0 0 0 0 1 1 1 0 0 4	2 2 Dead

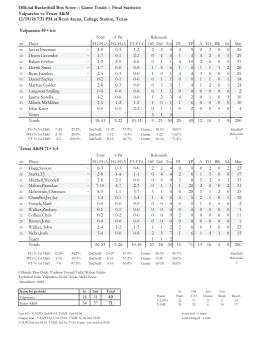
# Men's Basketball Game Notes

**Contact: AARON LEAVITT** Aaron.Leavitt@valpo.edu

Office: 219.464.6953 Cell: 219.476.6680 www.valpoathletics.com

Valpo Sports Media Relations Athletics-Recreation Center 1009 Union Street Valparaiso IN 46383

## Game #12 Wednesday, Dec. 19, 2018 Texas A&M 71, Valpo 49



### Game #15 Saturday, Jan. 5, 2019 Valpo 82, Missouri State 66

Va	lparaiso 82 • 9-6 (2-0 MVC	)													
			Total	3-Ptr			boun								
w.	Player		FG-FGA	FG-FGA		Off	Def	Tot	PF	TP		TO	Blk	Stl	Mi
35	Ryan Fazekas	f	6-14	6-11	0-0	- 0	- 3	3	3	18	- 0	- 1	- 0	- 0	- 3
21	Derrik Smits	c	4-6	0-0	2-5	- 3	- 4	7	2	10	1	- 0	- 0	- 0	1
0	Javon Freeman	5	3.9	1-2	2-2	- 1	3	- 4	2	- 9	2	2	- 0	2	- 2
8	Daniel Sackey	5	1-2	1-1	0-0	- 0	2	2	1	3	- 3	- 4	- 0	1	1
6	Markus Golder	5	4-6	1-2	2-3	- 0	3	3	4	11	2	2	- 0	- 0	1
2	Deion Lavender		3-7	0-1	1.2	- 1	9	10	1	7	5	- 0	- 0	- 0	1
14	Bakari Evelyn		3-5	3-5	4-4	- 0	2	2	0	13	- 3	2	- 0	- 0	1
2	Langston Stalling		0-1	0-1	0-0	- 0	- 0	- 0	0	- 0	- 0	- 0	- 0	- 0	
4	Jaume Sorolla		4-5	0.0	1.2	1	5	6	4	- 9	1	1	1	- 0	- 1
3	Mileek McMillan		0-1	0-1	0-0	- 0	2	2	2	0	0	1	0	0	
8	John Kiser		1-1	0-0	0-0	1	1	2	3	2	2	0	0	0	1
	Team					2	0	2							
	FT % 1st Half: 7-9 77.8														
w 3	issouri State 66 • 6-9 (0-2 M Player Kabir Mohammed	1	5.9	3-Ptr FG-FGA 0-1	3-3	Off 3	5	Tot 8	PF 3	TP 13	0	TO 0	Blk 2	Stl 0	- 1
19 13	issouri State 66 • 6-9 (0-2 M Player Kabir Mohammed Tulio Da Silva	í	FG-FGA 5-9 4-8	FG-FGA 0-1 0-2	3-3 0-2	Off 3	Def 5 3	Tot 8 4	3	13	0	0	2	0	1
99 3 0	ssouri State 66 • 6-9 (0-2 M Player Kabir Mohammed Tulio Da Silva Josh Webster	í í s	FG-FGA 5-9 4-8 1-5	FG-FGA 0-1 0-2 0-2	3-3 0-2 0-0	Off 3 1 2	Def 5 3 2	Tot 8 4 4	3 4 0	13 8 2	0 0 3	0	2 0 0	0 2 1	
98 0 0	issouri State 66 • 6-9 (0-2 M Player Kabir Mohammed Tulio Da Silva Josh Webster Jarred Dixon	í í s	FG-FGA 5-9 4-8 1-5 7-18	FG-FGA 0-1 0-2 0-2 1-6	3-3 0-2 0-0 8-9	Off 3 1 2 3	Def 5 3 2 1	Tot 8 4 4 4	3 4 0	13 8 2 23	0 0 3 2	0 0 0 0 0	2 0 0	0 2 1 2	
99 3 0 1 0	ssouri State 66 • 6-9 (0-2 M Player Kabir Mohammed Tulio Da Săva Josh Webster Jarred Dixon Ryan Kreklow	í í s	FG-FGA 5-9 4-8 1-5 7-18 1-6	FG-FGA 0-1 0-2 0-2 1-6 1-6	3-3 0-2 0-0 8-9 1-4	Off 3 1 2 3 0	Def 5 3 2 1 3	Tot 8 4 4 4 3	3 4 0 1 3	13 8 2 23 4	0 0 3 2 4	000000000000000000000000000000000000000	2 0 0 0 0	0 2 1 2 0	
13 10 10 11	ssouri State 66 • 6-9 (0-2 M Player Kabir Mohammed Tulio Da Silva Josh Webster Jareed Diston Ryan Kreklow Keandre Gook	í í s	FG-FGA 5-9 4-8 1-5 7-18 1-6 2-6	FG-FGA 0-1 0-2 0-2 1-6 1-6 1-3	3-3 0-2 0-0 8-9 1-4 1-2	Off 3 1 2 3 0 0	Def 5 3 2 1 3 1 3	Tot 8 4 4 3 1	3 4 0 1 3 1	13 8 2 23 4 6	0 0 3 2 4 0	0 0 0 1 2	2 0 0 0 0 0	0 2 1 2 0 0	
99 0 1 0 1 5	ssouri State 66 • 6-9 (0-2 M Player Kabir Mohammed Tulio Da Silva Josh Webster Jared Dixon Ryan Kreklow Keandre Gook Jan Wojcik	í í s	FG-FGA 5-9 4-8 1-5 7-18 1-6 2-6 1-3	FG-FGA 0-1 0-2 0-2 1-6 1-6 1-3 1-3	3-3 0-2 0-0 8-9 1-4 1-2 0-0	Off 3 1 2 3 0 0 0 1	Def 5 3 2 1 3 1 4	Tot 8 4 4 3 1 5	3 4 0 1 3 1 3	13 8 2 23 4 6 3	0 0 3 2 4 0	0 0 0 1 2 2	2 0 0 0 0 0 3	0 2 1 2 0 0 0 0	
13 10 11 11 5 11	ssouri State 66 • 6-9 (0-2 M <u>Player</u> Kabir Mohammed Tulio Da Silva Josh Webster Jarred Dixon Ryan Kreklow Keandre Cook Jan Wojcik Ross Owens	í í s	FG-FGA 5-9 4-8 1-5 7-18 1-6 2-6 1-3 0-0	FG-FGA 0-1 0-2 0-2 1-6 1-3 1-3 1-3 0-0	3-3 0-2 0-0 8-9 1-4 1-2 0-0 0-0	Off 3 1 2 3 0 0 0 1 0	Def 5 3 2 1 3 1 4 0	Tot 8 4 4 3 1 5 0	3 4 0 1 3 1 3 0	13 8 2 23 4 6 3 0	0 3 2 4 0 1 0	0 0 0 1 2 2 0	2 0 0 0 0 0 0 3 0	0 2 1 2 0 0 0 0 0	
3 0 1 1 5 1 5	ssouri State 66 • 6-9 (0-2 M Player Kabir Mohammed Tulio Da Silva Josh Webster Jarred Dixon Ryan Kreklow Keandre Gook Jan Wojeak Ross Owens Darian Scott	í í s	FG-FGA 5-9 4-8 1-5 7-18 1-6 2-6 1-3 0-0 0-0	FG-FGA 0-1 0-2 0-2 1-6 1-6 1-3 1-3 0-0 0-0	3.3 0.2 0.0 8.9 1.4 1.2 0.0 0.0 0.0 0.0	Off 3 1 2 3 0 0 1 0 0 0 0 0	Def 5 3 2 1 3 1 4 0 0	Tot 8 4 4 3 1 5 0 0	3 4 0 1 3 1 3 0 0	13 8 2 23 4 6 3 0 0	0 0 3 2 4 0 1 0 0	0 0 0 1 2 2 0 0	2 0 0 0 0 0 3 0 0 0	0 2 1 2 0 0 0 0 0 0 0 0	
	ssouri State 66 + 6-9 (b-2 M Player Kabir Mohammed Tulio Da Silva Jarred Dixon Ryan Kreklow Keandre Cook Jan Wojcak Koss Owens Darain Scott Jarred Ridder	í í s	FG-FGA 5-9 4-8 1-5 7-18 1-6 2-6 1-3 0-0	FG-FGA 0-1 0-2 0-2 1-6 1-3 1-3 1-3 0-0	3-3 0-2 0-0 8-9 1-4 1-2 0-0 0-0	Off 3 1 2 3 0 0 1 0 0 1 0 1 0 1	Def 5 3 2 1 3 1 4 0 0 2	Tot 8 4 4 3 1 5 0 0 3	3 4 0 1 3 1 3 0	13 8 2 23 4 6 3 0	0 3 2 4 0 1 0	0 0 0 1 2 2 0	2 0 0 0 0 0 0 3 0	0 2 1 2 0 0 0 0 0	
3 0 1 1 5 1 5	ssouri State 66 • 6-9 (0-2 M Player Kabir Mohammed Tulio Da Silva Josh Webster Jarred Dixon Ryan Kreklow Keandre Gook Jan Wojeak Ross Owens Darian Scott	í í s	FG-FGA 5-9 4-8 1-5 7-18 1-6 2-6 1-3 0-0 0-0	FG-FGA 0-1 0-2 0-2 1-6 1-6 1-3 1-3 0-0 0-0	3.3 0.2 0.0 8.9 1.4 1.2 0.0 0.0 0.0 0.0	Off 3 1 2 3 0 0 1 0 0 0 0 0	Def 5 3 2 1 3 1 4 0 0	Tot 8 4 4 3 1 5 0 0	3 4 0 1 3 1 3 0 0	13 8 2 23 4 6 3 0 0	0 0 3 2 4 0 1 0 0	0 0 0 1 2 2 0 0	2 0 0 0 0 0 3 0 0 0	0 2 1 2 0 0 0 0 0 0 0 0	
4 0 0 0 1 0 0 1 0 0 1 0 0 1 0 0 1 0 0 1 0 0 1 0	ssouri State 66 + 6-9 (0-2 M Payer Kabir Mohammed Tulio Da Sha Josh Wester Jarred Daton Ryna Kredow Kandref Cook Jarw Voych Ross Overen Dania Kott Jard Rödder <u>Team</u> Pros Nettal 2014 Pros Statial 2015 Pros Sta	r r s s s 7% 2 7% 2 1% 2 1% 2	FG-FGA 5-9 4-8 1-5 7-18 1-6 2-6 1-3 0-0 0-0 2-8 23-63 and half 1- and half 1- and half 1- and half 1- 1- 1- 1- 1- 1- 1- 1- 1- 1- 1- 1- 1-	FG-FGA 0-1 0-2 0-2 1-6 1-6 1-3 1-3 0-0 0-0 2-6 6-29 4-34 41. 1-13 0-0 0-16 62	3.3 0.2 0.0 8.9 1.4 1.2 0.0 0.0 0.0 1.2 14.22 2% Ga 8% Ga	Off 3 1 2 3 0 0 0 1 0 0 1 0 1 1 mc: mc:	Def 5 3 2 1 3 1 4 0 0 2 0	Tot 8 4 4 4 3 1 5 0 0 0 3 0 0 32	3 4 0 1 3 1 3 0 0 0	13 8 2 23 4 6 3 0 0 7	0 3 2 4 0 1 0 0 0	0 0 0 1 2 2 0 0 0 1	2 0 0 0 0 3 0 0 1	0 2 1 2 0 0 0 0 0 0 0 0 5	2 Drad Rabo
4 3 0 1 5 4 4 4 5 4	souri State 64 - 6-9 (0-2 M Payor Kahir Mohammed Jaoh Weister Jooh Weister Jooh Weister Jooh Weister Joon Weister Joan Work Kanadro Cork Jard Ridder Team Totals 100 Statial 246 City Statial 246 C	f f f g g g g g g g g g g g g g g g g g	FG-FGA 5-9 4-8 1-5 7-18 1-6 2-6 1-3 0-0 0-0 2-8 23-63 ad half 1 ad half 4 and half 10 ell suri State-TF	FG-FGA 0-1 0-2 0-2 1-6 1-6 1-6 1-3 1-3 1-3 1-3 0-0 0-0 2-6 6-29 4-34 41 +13 30 0-16 62 4-34 41 +15 30 0-16 62 4-34 41 +15 30 -16 62 4-34 41 -16 62 -17 62 -1	3.3 0.2 0.0 8.9 1.4 1.2 0.0 0.0 0.0 1.2 14.22 2% Ga 8% Ga	Off 3 1 2 3 0 0 0 1 0 0 1 0 1 1 mc: mc:	Def 5 3 2 1 3 1 4 0 0 2 0 21 23-63 14-22	Tot 8 4 4 4 3 1 5 0 0 0 3 2 0 3 2	3 4 0 1 3 1 3 0 0 0 0 0 15 6.5% 0.7% 3.6%	13 8 2 3 4 6 3 0 0 0 7 66	0 0 3 2 4 0 1 0 0 0 0 10	0 0 0 1 2 2 0 0 0 1 1 6	2 0 0 0 0 0 0 0 1 1 6	0 2 1 2 0 0 0 0 0 0 0 5	20 Drad Rebox
13 10 11 15 11 15 14 15 14 15 14	souri State 66 - 6-9 (0-2 M Parce Kalo Da Salo Salo Salo Salo Salo Salo Salo Sal	f f g g g g g y () 1 2 y () 2 y () 2 ) () 2 ) () () 2 ) () 2 ) () () 2 ) () 2 ) () () 2 ) () () 2 ) () () 2 ) () () () 2 ) () () () () () ()) () ()) ()) ()) ())	FG-FGA 5-9 4-8 1-5 7-18 1-6 2-6 1-3 0-0 0-0 2-8 23-63 ad balf 1- ad balf 1- ad balf 1- ad balf 1- ell suri State-TF 2- 36	FG-FGA 0-1 0-2 0-2 1-6 1-3 1-3 1-3 0-0 0-0 2-6 6-29 4-34 41 +13 30, 0-16 62 SAM.	3.3 0.2 0.0 8.9 1.4 1.2 0.0 0.0 0.0 1.2 14.22 2% Ga 8% Ga	Off 3 1 2 3 0 0 0 1 0 0 1 0 1 1 mc: mc:	Def 5 3 2 1 3 1 4 0 0 2 0 21 23-63 6-29	Tot 8 4 4 4 3 1 5 0 0 0 32 32 0	3 4 0 1 3 3 0 0 0 0 0 0 15 6.5% 8.7%	13 8 2 23 4 6 3 0 0 7 7 66	0 0 3 2 4 0 1 0 0 0 0 10	0 0 0 0 1 2 2 0 0 0 1 1 6	2 0 0 0 0 0 0 0 1 1 6	0 2 1 2 0 0 0 0 0 0 0 0 5	M 2 2 Drad Rebox 3,1 Bens

## Game #13 Saturday, Dec. 29, 2018 Valpo 97, Purdue Northwest 61

## Official Basketball Box Score -- Game Totals -- Final Statistics Purdue Northwest vs Valparaiso 12/29/18 1:00 pm at Valparaiso, Ind. (ARC)







Score by periods

 
 1st
 2nd
 Total

 29
 32
 61

 48
 49
 97
 Last FG - PNW 2nd-00:33, VALPO 2nd-01:30. Largest lead - PNW None, VALPO by 38 2nd-00:42. PNW lod for 00:00 VALPO led for 38:43. Game was ind for 01:17

## Game #16 Tuesday, Jan. 8, 2019 Valpo 61, Bradley 50

In Off 2nd Fust Points Paint T/O Chance Brack Bench PNW 16 14 4 11 28 VALPO 54 26 16 25 30

Score tied - 0 times. Lead charaed - 0 times

Official Basketball Box Score – Game Totals – Final St Bradley vs Valparaiso 01/08/19 7:00 pm at Valparaiso, Ind. (ARC) Bradley 50 • 8-8 \*\* Player 15 16 34 38 8 
 12
 Koch Bar

 02
 Laqman Lundy

 05
 Darrell Brown

 23
 Dwayne Lautier-Ogunl

 04
 Armon Brummett

 15
 Lauk van Bree

 25
 Nate Kennell

 35
 Jayden Hodgson Team
 0 0 1 2 1 0 1 5 0 3 1 0 0 1 0 0 1 0 0 0 0 0 1 0 0 1 0 0 1 0 0 1 0 24 24 9 Team Totals \_ 17-55 5-18 11-14 200 Deadball Rebounds FG % 1st Half: 6-27 22.2% 3FG % 1st Half: 2-9 22.2% FT % 1st Half: 4-6 66.7% 
 2nd half
 11-28
 39.3%
 Game:
 17-55

 2nd half
 3-9
 33.3%
 Game:
 5-18

 2nd half
 7-8
 87.5%
 Game:
 11-14
 Valparaiso 61 • 10-6 ## Player FG-FGA FG-FGA FT-FTA Off Def Tor Min 30 15 26 21 05 Markus Golder 21 Derrik Smits 3-8 3-5 7-10 1-3 1-2 4-8 2-6 2-3 1-2 0-2 1-4 0-0 1-3 1-1 0-3 2-5 1-1 1-2 0-2 2-3 0-1 2-2 0-0 0-0 0-1 0-0 1-2 0-0 0-0 0-0 1 7 0 1 1 4 0 1 2 1 0 1 1 
 21
 Derrik Smits

 00
 Javon Freeman

 03
 Daniel Sackey

 95
 Ryan Fazekas

 02
 Deion Lavender

 04
 Bakari Evelyn

 14
 Jaume Sorolla

 23
 Mileek McMillan

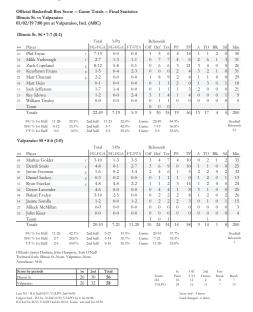
 33
 John Kiser

 Team
 Team
 28 27 22 10 14 2 1 1 0 7 0 0 0 1 2
0
0 Team Totals 200 24-49 8-22 Deadball Rebounds FG % 1st Half: 13-26 50.0% 2nd half: 11-23 47.8% Game: 24-49 49.0% 3FG % 1st Half: 4-11 36.4% 2nd half: 4-11 36.4% Game: 8-22 36.4% FT % 1st Half: 1-3 33.3% 2nd half: 4-6 66.7% Game: 5-9 55.6% Officials: Jeb Hartness, Ed Crenshaw, Joe DeRosa Technical fouls: Bradley-None. Valpariiso-Norw 
 1st
 2nd
 Total

 18
 32
 50

 31
 30
 61
 In Off 2nd Fast Points Paint T/O Chance Break Bench BU 22 12 0 10 14 VALPO 30 11 0 12 23 Score fied - 0 times. Last FG - BU 2nd-00:43, VALPO 2nd-00:40. Largest lead - BU by 1 1st-17:20, VALPO by 17 1st-04:15. BU led for 00:29. VALPO led for 39:13. Game was ited for 00:1

## Game #14 Wednesday, Jan. 2, 2019 Valpo 58, Illinois State 56



## Game #17 Saturday, Jan. 12, 2019 Valpo 65, Southern Illinois 61

	2/19 3:00 PM at Carl Iparaiso 65 • 11-6, 4-0	MVC														
•	ipiniiiso 05 - 11-0, 4-0			Total	3-Ptr		Re	boun	łs							
	Player				A FG-FGA	ET ETA		Def		PF	TP	Α	то	Blk	Stl	Ma
10	Javon Freeman			4.7	2-3	1-2	1	5	6	1	11	3	1	1	2	3
13	Daniel Sackey			2-3	0-1	0.0	0	1	1	2	4	2	1	0	1	1
15	Markus Golder			5-12	0-2	0.1	2	1	3	2	10	3	0	0	2	3
21	Derrik Smits			4-7	0-0	8-9	2	6	8	3	16	1	0	1	1	2
33	John Kiser			2-4	1-3	0.0	0	1	1	0	5	0	0	0	- 0	1
12	Deion Lavender			4-7	0-0	1-1	0	3	3	0	9	4	2	0	1	2
14	Bakari Evelyn			1-7	1.5	0.0	0	1	1	1	3	0	1	1	- 0	2
14	Jaume Sorolla			3.4	0-0	1-2	1	0	1	2	7	0	1	1	0	1
23	Mileek McMillan			0-1	0-1	0.0	1	1	2	- 4	0	0	0	0	- 0	
	Team						0	2	2				1			
	Totals			25-52	4-15	11-15	7	21	28	15	65	13	7	- 4	7	20
	PG % for Half- 13,27	48.1	N.	nd half-	12,25 48	0% G	me	25.52		18 1%						Deadb
	3FG % 1st Half: 2-8	25.0	% .	2nd half:	2.7 28	6% G:	imc:	4-15		6.7%					- 1	
ios	3FG % 1st Haff: 2-8 FT % 1st Haff: 4-5 uthern Illinois 61 • 9- Player	80.0	%	2nd half: Total		0% G	ime: Re		ds	73.3%	TP	А	то	Bik	Sel	Rebox 1
Sou	FT % 1st Half: 4-5 uthern Illinois 61 • 9-	80.0	%	2nd half: Total	7-10 70.	0% G	ime: Re	11-15 boun	ds	73.3%	TP	А	то	Blk		Rebon 1
301 ~~	FT % 1st Half: 4-5 uthern Illinois 61 • 9-	80.0	%	2nd half: Total	7-10 70.	0% G	ime: Re	11-15 boun	ds	73.3%	TP 23	A 2	TO 5	Blk 2	Sd	Rebou 1 Ma
501 M	FT% 1st Half: 4-5 uthern Illinois 61 • 9- Player Pippen,Kavion McGill,Eric	80.0	% MVC	Total	7-10 70. 3-Ptr A FG-FGA	6% G	Re Off	bound Def	ds Tot 8 4	73.3% PF			5		Stl	Kebou 1 Ma
501 14	FT% 1st Half: 4-5 uthern Illinois 61 • 9- Player Pippen,Kavion	80.0	% MVC	Total FG-FG 10-19	7-10 70. 3-Ptr A FG-FGA 1-2	0% G	Re Off 3	bound Def	ds Tot 8	PF 3	23 0 8	2	5	2	Sd	Mi 3 2
800 10 13	FT% Ist Half: 4-5 uthern Illinois 61 • 9- Pippen,Kavion McGill,Eric Cook,Aaron Lloyd,Sean	80.0	wvc	Total FG-FG 10-19 0-3 3-8 2-5	7-10 70. 3-Ptr A FG-FGA 1-2 0-1 2-5 1-1	FT-FTA 2-3 0-0 0-0 0-0	Re Off 3 1 0 0	11-15 bound Def 5 3 3 2	ds Tot 8 4 3 2	PF 3 3 0 1	23 0 8 5	2 1 6 0	5 1 3 0	2 0 0	Stl 1 2 1 0	Ma Ma Ma Ma Ma Ma Ma Ma Ma Ma Ma Ma Ma M
308 308 30 30	FT% 1st Half 4.5 uthern Illinois 61 • 9- Pippen,Kavion McGill,Eric Cook,Aaron Lloyd,Sean Fletcher,Armon	80.0	WIVC	Total FG-FG 10-19 0-3 3-8 2-5 5-13	7-10 70. 3-Ptr A FG-FGA 1-2 0-1 2-5 1-1 2-5	0% G FT-FTA 2-3 0-0 0-0 0-0 1-2	Re Off 3 1 0 0 6	11-15 boun Def 5 3 3 2 4	ds Tot 8 4 3 2 10	PF 3 3 0 1 2	23 0 8 5 13	2 1 6 0	5 1 3 0 0	2 0 0 0	Sd 1 2 1 0	Me 1 3 2 3 2 3 3
505 0 3 2	FT % 1st Hafe 4-5 uthern Illinois 61 • 9- Pipyer Pippen,Kavion McGill,Eric Cook,Aaron Lloyd,Sean Fletcher,Armon Bartley,Marcus	80.0	WIVC c c c c c c c c c c c c c c c c c c c	Total FG-FG 10-19 0-3 3-8 2-5 5-13 1-6	7-10 70. 3-Ptr A FG-FGA 1-2 0-1 2-5 1-1 2-5 1-5	0% G FT-FTA 2-3 0-0 0-0 1-2 0-0	Re Off 3 1 0 0 6 0	11-15 boun Def 5 3 3 2 4 4	ds Tot 8 4 3 2 10 4	PF 3 3 0 1 2 3	23 0 8 5 13 3	2 1 6 0 1 3	5 1 3 0 0 0	2 0 0 1 0	Stl 1 2 1 0 1 2	MB 3 2 3 2 3 2 3 2 3 2
Soa 13 14 13 13 13 13 13 13	FT % 1st Haff. 4.5 uthern Illinois 61 • 9- Payer Pippen,Kavion McGill,Eric Cook,Aaron Lloyd,Sean Fletcher,Armon Bartley,Marcus Beane,Darius	80.0	WIVC c c c c c c c c c c c c c c c c c c c	Total FG-FG 10-19 0.3 3.8 2.5 5-13 1-6 2.6	7-10 70 3-Ptr A FG-FGA 1-2 0-1 2-5 1-1 2-5 1-5 0-1	0% Gr FT-FTA 2.3 0.0 0.0 0.0 1.2 0.0 0.2	Re Off 3 1 0 0 6 0 7	11-15 boun Def 5 3 3 2 4 4 4 1	ds Tot 8 4 3 2 10 4 8	PF 3 3 0 1 2 3 0	23 0 8 5 13 3 4	2 1 6 0 1 3 1	5 1 3 0 0 0 1	2 0 0 1 0 0	Sd 1 2 1 0 1 2 0	Rebou 1 3 2 3 2 2 3 2 2 2 2 2
300 13 14 13 13 13 13 13 13 15	FT % 1st Hafe 4.5 uthern Illinois 61 • 9- Pippen,Kavion MeGil,Eric Cook,Aaron Lloyd,Sean Fletcher,Armon Bartley,Marcus Beane,Darius Stradnicks,Rudy	80.0	WIVC c c c c c c c c c c c c c c c c c c c	Total FG-FG 10-19 0.3 3.8 2.5 5-13 1.6 2.6 2.4	7-10 70 3-Ptr A FG-FGA 1-2 0-1 2-5 1-1 2-5 1-5 0-1 1-2	0% G FT-FTA 2.3 0-0 0-0 1-2 0-0 0-2 0-0	Re Off 3 1 0 0 6 0 7 1	11-15 bound Def 5 3 3 2 4 4 4 1 0	ds Tot 8 4 3 2 10 4 8 1	PF 3 3 0 1 2 3 0 2	23 0 8 5 13 3 4 5	2 1 6 0 1 3 1 0	5 1 3 0 0 0 1 0	2 0 0 1 0 0 1	Sd 1 2 1 0 1 2 0 0	Rebout 1 33 2 3 3 2 2 3 2 2 2
300 13 14 13 14 13 15 15	FT % 1st Hafe 4-5 uthern Illinois 61 • 9- Pippen,Kavion McGill,Eric Cook,Aaron Lloyd,Sean Fletcher,Armon Bartley,Marcus Beane,Darius Stradnicks,Rudy Bol,Thik	80.0	WVC c c c c c c c c c c c c c c c c c c c	Total FG-FG 10-19 0.3 3.8 2.5 5-13 1-6 2.6	7-10 70 3-Ptr A FG-FGA 1-2 0-1 2-5 1-1 2-5 1-5 0-1	0% Gr FT-FTA 2.3 0.0 0.0 0.0 1.2 0.0 0.2	Re Off 3 1 0 0 6 0 7 1 1	11-15 boun Def 5 3 3 2 4 4 4 1 0 1	ds Tot 8 4 3 2 10 4 8 1 2	PF 3 3 0 1 2 3 0	23 0 8 5 13 3 4	2 1 6 0 1 3 1	5 1 3 0 0 0 1 0 2	2 0 0 1 0 0	Sd 1 2 1 0 1 2 0	Rebout 1 33 2 3 3 2 2 3 2 2 2
504 3 4 0 3 2 3 5 4	FT % 1st Half 4.5 uthern Illinois 61 • 9- Pippen,Kavion McGill,Eric Cook,Aaron Lloyd,Sean Fletcher,Armon Bartley,Marcus Beare,Darius Stradnicks,Rudy Bol,Thik Team	80.0	WVC c c c c c c c c c c c c c c c c c c c	Total FG-FG 10-19 0.3 3.8 2.5 5-13 1.6 2.6 2.4 0.1	7-10 70. 3-Par FG-PGA 1-2 0-1 2-5 1-1 2-5 1-5 0-1 1-2 0-0 0-0	FT-FTA 2-3 0-0 0-0 1-2 0-0 0-2 0-0 0-0 0-2 0-0 0-0	Re Off 3 1 0 0 6 0 7 1 1 1 3	11-15 bound Def 5 3 3 2 4 4 4 1 0 1 0	ds Tot 8 4 3 2 10 4 8 1 2 3	PF 3 3 0 1 2 3 0 2 0	23 0 8 5 13 3 4 5 0	2 1 6 0 1 3 1 0 0 0	5 1 3 0 0 0 1 0 2 1	2 0 0 1 0 1 0 1 0	Stl 1 2 1 0 1 2 0 0 0 0 0	Kebou 1 1 3 2 3 2 2 3 2 2 2 2
300 13 14 13 14 13 15 15	FT % 1st Hafe 4-5 uthern Illinois 61 • 9- Pippen,Kavion McGill,Eric Cook,Aaron Lloyd,Sean Fletcher,Armon Bartley,Marcus Beane,Darius Stradnicks,Rudy Bol,Thik	80.0	WVC c c c c c c c c c c c c c c c c c c c	Total FG-FG 10-19 0.3 3.8 2.5 5-13 1.6 2.6 2.4	7-10 70 3-Ptr A FG-FGA 1-2 0-1 2-5 1-1 2-5 1-5 0-1 1-2	0% G FT-FTA 2.3 0-0 0-0 1-2 0-0 0-2 0-0	Re Off 3 1 0 0 6 0 7 1 1	11-15 boun Def 5 3 3 2 4 4 4 1 0 1	ds Tot 8 4 3 2 10 4 8 1 2	PF 3 3 0 1 2 3 0 2 0	23 0 8 5 13 3 4 5	2 1 6 0 1 3 1 0	5 1 3 0 0 0 1 0 2	2 0 0 1 0 0 1	Sd 1 2 1 0 1 2 0 0	Kebou 1 1 3 2 3 2 2 3 2 2 2 2
300 13 14 13 14 13 15 15	FT % 1st Half 4.5 uthern Illinois 61 • 9- Pippen,Kavion McGill,Eric Cook,Aaron Lloyd,Sean Fletcher,Armon Bartley,Marcus Beare,Darius Stradnicks,Rudy Bol,Thik Team	80.0	WVC c g g g g g	Total FG-FG 10-19 0-3 3-8 2-5 5-13 1-6 2-6 2-4 0-1 25-65	7-10 70. 3-Ptr FG-PGA 1-2 0-1 2-5 1-1 2-5 1-5 0-1 1-2 0-0 0-0 8-22	0% G FT-FTA 2.3 0.0 0.0 0.0 1.2 0.0 0.2 0.0 0.2 0.0 0.0 0.2 0.0 0.0	Re Off 3 1 0 0 6 0 6 0 7 1 1 3 22	11-15 bound Def 5 3 3 2 4 4 4 1 0 1 0	ds Tot 8 4 3 2 10 4 8 1 2 3 45	PF 3 3 0 1 2 3 0 2 0	23 0 8 5 13 3 4 5 0	2 1 6 0 1 3 1 0 0 0	5 1 3 0 0 0 1 0 2 1	2 0 0 1 0 1 0 1 0	Sd 1 2 1 0 1 2 0 0 0 0 7	Rebout 1 1 3 2 3 2 2 2 2 2 2 2 2
30 13 14 13 14 13 15 14 15 14 10 15 14 10 15 14 10 15 14 15 14 15 15 14 15 15 15 15 15 15 15 15 15 15	PT% terHalt 4.5  Hypen,Kavion Pippen,Kavion McGill,Ein Cook,Aaron Loyd,Sean Fletcher,Armon Beanley,Marcus Beanl	80.0 8, 2-2 ! 35.5 33.3	MVC c c c c c c c c c c c c c	Total FG-FG 10-19 3-8 2-5 5-13 1-6 2-6 2-4 0-1 25-65 20d half 20d half	7-10 70. 3-Ptr A FG-FGA 1-2 0-1 2-5 1-1 2-5 1-5 0-0 8-22 14-34 41. 5-13 48.	6% G FT-FTA 2.3 0.0 0.0 0.0 0.2 0.0 0.2 0.0 0.0 0.2 0.0 0.0	Re Off 3 1 0 0 6 0 0 7 7 1 1 3 22 mmc imc	11-15 boun Def 5 3 3 2 4 4 4 4 1 0 1 23 25-65 8-22	ds Tot 8 4 3 2 10 4 8 1 2 3 45	PF 3 3 0 1 2 3 0 2 0 14 88.5% 66.4%	23 0 8 5 13 3 4 5 0	2 1 6 0 1 3 1 0 0 0	5 1 3 0 0 0 1 0 2 1	2 0 0 1 0 1 0 1 0	Sd 1 2 1 0 1 2 0 0 0 0 7	Rebou 1 MB 3 2 3 2 2 2 2 2 2 2 2 2 2 2 2 2
30 13 14 13 14 13 15 14 15 14 10 15 14 10 15 14 10 15 14 15 14 15 15 14 15 15 15 15 15 15 15 15 15 15	PT% tor Hale 4.5 uthern Illinois 61 • 9. Pipper, Kavion McGill, Eric Cook, Aaron Loryd, Saan Fletcher, Armon Bartley, Maccus Branc, Darius Stradnicks, Rudy Bod, Thik Team Totals FOS% tor Hale 11-51	80.0 8, 2-2 ! 35.5	MVC c c c c c c c c c c c c c	Total FG-FG 10-19 0.3 3.8 2.5 5-13 1.6 2.6 2.4 0.1 25-65 2nd half	7-10 70. 3-Ptr 1 4 FG-FGA 1-2 0-1 2-5 1-1 2-5 1-5 0-1 2-5 1-5 0-1 2-5 1-4 8-22 14-34 41. 5-13 48.	6% G FT-FTA 2.3 0.0 0.0 0.0 0.2 0.0 0.2 0.0 0.0 0.2 0.0 0.0	Re Off 3 1 0 0 6 0 6 0 7 1 1 3 22 mc	11-15 boun Def 5 3 3 2 4 4 4 4 1 0 1 23 25-65	ds Tot 8 4 3 2 10 4 8 1 2 3 45	PF 3 3 0 1 2 3 0 2 0 1 4 885%	23 0 8 5 13 3 4 5 0	2 1 6 0 1 3 1 0 0 0	5 1 3 0 0 0 1 0 2 1	2 0 0 1 0 1 0 1 0	Sd 1 2 1 0 1 2 0 0 0 0 7	Rebout 1 1 M6 3 2 3 2 3 2 2 2 2 2 0 Dead1
Sox 33 14 10 13 15 34 40	PT% terhaft 4.5  Paper Paper,Kavion McGill,Ein Cook,Aaron Loyd,Sean Fletcher,Armon Bardley,Maron Bardley,Maron Bardley,Maron Bardley,Maron Bod,Tak Team Totals FG% terhaft 1.33 PG% terhaft 0.49 PF% terhaft 0.49 PF% terhaft 0.40	80.0 8, 2-2 E	% MVC 8 8 8 8 8 8 8 8 8 8 8 8 8 8 8 8 8 8 8	Total FG-FG 10-19 0-3 3-8 2-5 5-13 1-6 2-6 2-6 2-4 0-1 25-65 2nd half 2nd half	7-10 70. 3-Ptr A FG-FGA 1-2 0-1 2-5 1-1 2-5 1-5 0-0 8-22 14-34 41. 5-13 48.	6% G FT-FTA 2.3 0.0 0.0 0.0 0.2 0.0 0.2 0.0 0.0 0.2 0.0 0.0	Re Off 3 1 0 0 6 0 0 7 7 1 1 3 22 mmc imc	11-15 boun Def 5 3 3 2 4 4 4 4 1 0 1 23 25-65 8-22	ds Tot 8 4 3 2 10 4 8 1 2 3 45	PF 3 3 0 1 2 3 0 2 0 14 88.5% 66.4%	23 0 8 5 13 3 4 5 0	2 1 6 0 1 3 1 0 0 0	5 1 3 0 0 0 1 0 2 1	2 0 0 1 0 1 0 1 0	Sd 1 2 1 0 1 2 0 0 0 0 7	Rebou 1 MB 3 2 3 2 2 2 2 2 2 2 2 2 2 2 2 2
Sox 33 14 10 13 15 24 40 Off5	PT% terHalt 4.5  Hypen,Kavion Pippen,Kavion McGill,Ein Cook,Aaron Loyd,Sean Fletcher,Armon Beanley,Marcus Beanl	80.0 8, 2-2 1 33.5 33.3 0.0 iartinez, 1	% MVC s s s s s s s s s s s s s s s s s s s	Total FG-FG 10-19 0-3 3-8 2-5 5-13 1-6 2-6 2-4 0-1 25-65 2nd half 2nd half 2nd half	7-10 70. 3-Ptr A FG-FGA 1-2 0-1 2-5 1-1 2-5 1-5 0-0 8-22 14-34 41. 5-13 48.	6% G FT-FTA 2.3 0.0 0.0 0.0 0.2 0.0 0.2 0.0 0.0 0.2 0.0 0.0	Re Off 3 1 0 0 6 0 0 7 7 1 1 3 22 mmc imc	11-15 boun Def 5 3 3 2 4 4 4 4 1 0 1 23 25-65 8-22	ds Tot 8 4 3 2 10 4 8 1 2 3 45	PF 3 3 0 1 2 3 0 2 0 14 88.5% 66.4%	23 0 8 5 13 3 4 5 0	2 1 6 0 1 3 1 0 0 0	5 1 3 0 0 0 1 0 2 1	2 0 0 1 0 1 0 1 0	Sd 1 2 1 0 1 2 0 0 0 0 7	Rebou 1 MB 3 2 3 2 2 2 2 2 2 2 2 2 2 2 2 2
Soa 33 14 10 13 15 34 40 Officients	PT% torHalt 4.5 Parer Papers Papers McGill,Line Cook,Aaron Lloyd,Sean Peletcher,Aaron Bardley,Marcus Beanc,Darius Stradnicks,Rudy Bol,Thik Totals PG% torHalt 11-53 PT% torHalt 15-5 PT% torHal	80.0 8, 2-2 1 33.5 33.3 0.0 iartinez, 1	% MVC s s s s s s s s s s s s s s s s s s s	Total FG-FG 10-19 0-3 3-8 2-5 5-13 1-6 2-6 2-4 0-1 25-65 2nd half 2nd half 2nd half	7-10 70. 3-Ptr A FG-FGA 1-2 0-1 2-5 1-1 2-5 1-5 0-0 8-22 14-34 41. 5-13 48.	6% G FT-FTA 2.3 0.0 0.0 0.0 0.2 0.0 0.2 0.0 0.0 0.2 0.0 0.0	Re Off 3 1 0 0 6 0 0 7 7 1 1 3 22 mmc imc	11-15 boun Def 5 3 3 2 4 4 4 4 1 0 1 23 25-65 8-22	ds Tot 8 4 3 2 10 4 8 1 2 3 45	PF 3 3 0 1 2 3 0 2 0 14 88.5% 66.4%	23 0 8 5 13 3 4 5 0	2 1 6 0 1 3 1 0 0 0	5 1 3 0 0 0 1 0 2 1	2 0 0 1 0 1 0 1 0	Sd 1 2 1 0 1 2 0 0 0 0 7	Rebou 1 MB 3 2 3 2 2 2 20 Deadl Rebou
Sox 33 14 10 13 15 34 40 Off5 Cech Arree	PT% totHalt 4.5 <b>Paper</b> Paper Pipper,Kwion McGill/ric Cook,Aroro LloydSan Picabez,Aroro Banky,Marcus Bean,Darius	80.0 8, 2-2 1 33.5 33.3 0.0 iartinez, 1	MIVC	Total FG-FG 10-19 0-3 3-8 2-5 5-13 1-6 2-6 2-6 2-4 0-1 25-65 2nd half 2nd half 2nd half 2nd half	7-10 70 3-Prr 4 FG-FGA 1-2 0-1 2-5 1-1 2-5 1-5 0-1 2-5 1-5 0-1 2-5 1-5 0-1 2-5 1-5 0-1 2-5 1-5 0-1 1-2 0-0 8-22 14-34 41.5 3.8 8-22 14-34 4.2 5.3 3.7 4.2 5.3 5.4 5.4 5.4 5.4 5.4 5.4 5.4 5.4	6% G FT-FTA 2.3 0.0 0.0 0.0 0.2 0.0 0.2 0.0 0.0 0.2 0.0 0.0	Re Off 3 1 0 0 6 0 0 7 7 1 1 3 22 mmc imc	11-15 boun Def 5 3 3 2 4 4 4 4 1 0 1 23 25-65 8-22	ds Tot 8 4 3 2 10 4 8 1 2 3 45	PF 3 3 0 1 2 3 0 2 0 14 88.5% 66.4%	23 0 8 5 13 3 4 5 0 61	2 1 6 0 1 3 1 0 0 0 14	5 1 3 0 0 0 1 0 2 1	2 0 0 1 0 1 0 1 0	Stl 1 2 1 0 1 2 0 0 0 0 7	kebour 1 Mii 3 2 3 3 2 2 3 2 2 2 2 0 Deadli kebour
Sox 33 14 15 13 15 24 40 Offa Sco Sco	PT% in Half 4.5 Paper Pa	80.0 8, 2-2 1 33.5 33.3 0.0 iartinez, 1	% MVC s s s s s s s s s s s s s s s s s s s	Total FG-FG 10-19 0-3 3-8 2-5 5-13 1-6 2-6 2-4 0-1 25-65 2nd half 2nd half 2nd half	7-10 70. 3-Ptr A FG-FGA 1-2 0-1 2-5 1-1 2-5 1-5 0-0 8-22 14-34 41. 5-13 48.	6% G FT-FTA 2.3 0.0 0.0 0.0 0.2 0.0 0.2 0.0 0.0 0.2 0.0 0.0	Re Off 3 1 0 0 6 0 0 7 7 1 1 3 22 mmc imc	11-15 boun Def 5 3 3 2 4 4 4 4 1 0 1 23 25-65 8-22	ds Tot 8 4 3 2 10 4 8 10 4 5 45	PF 3 3 0 1 2 3 0 2 0 2 0 1 4 14 14 88.5% 66.4% 62.9%	23 0 8 5 13 3 4 5 0	2 1 6 0 1 3 1 0 0 0 1 4	5 1 3 0 0 0 0 1 0 2 1 13	2 0 0 1 0 0 1 0 0 4	Sd 1 2 1 0 0 0 0 0 7	kebour 1 Mii 3 2 3 3 2 2 3 2 2 2 2 0 Deadli kebour

#### 2018-19 Valparaiso Men's Basketball Valparaiso Combined Team Statistics (as of Jan 12, 2019) All games

RECORD:	OVERALL	HOME	AWAY	NEUTRAL
ALL GAMES	11-6	6-2	4-2	1-2
CONFERENCE	4-0	2-0	2-0	0-0
NON-CONFERENCE	7-6	4-2	2-2	1-2

					Total		3-Poir	nt	F-Thro	w		Rebou	inds									
##	Player	gp-gs	min	avg	fg-fga	fg%	3fg-fga	3fg%	ft-fta	ft%	off	def	tot	avg	pf	dq	а	to	blk	stl	pts	avg
35	Ryan Fazekas	16-16	425	26.6	67-146	.459	44-100	.440	25-31	.806	20	46	66	4.1	36	1	17	13	1	3	203	12.7
21	Derrik Smits	17-16	392	23.1	85-137	.620	0-1	.000	37-61	.607	34	76	110	6.5	47	1	13	30	22	9	207	12.2
00	Javon Freeman	17-17	508	29.9	69-141	.489	15-47	.319	36-52	.692	23	46	69	4.1	34	0	37	26	5	31	189	11.1
05	Markus Golder	17-5	416	24.5	66-134	.493	16-45	.356	26-38	.684	26	43	69	4.1	32	0	19	26	5	16	174	10.2
04	Bakari Evelyn	16-12	479	29.9	52-153	.340	29-92	.315	27-34	.794	5	33	38	2.4	30	0	47	37	3	10	160	10.0
02	Deion Lavender	17-12	520	30.6	52-100	.520	5-24	.208	26-33	.788	5	77	82	4.8	16	0	87	34	1	19	135	7.9
14	Jaume Sorolla	11-0	166	15.1	19-37	.514	1-1	1.000	6-13	.462	13	22	35	3.2	26	1	6	10	7	5	45	4.1
23	Mileek McMillan	14-1	136	9.7	13-33	.394	5-15	.333	14-22	.636	10	17	27	1.9	29	0	3	9	2	2	45	3.2
03	Daniel Sackey	17-5	224	13.2	15-49	.306	3-16	.188	10-16	.625	0	25	25	1.5	12	0	31	25	0	10	43	2.5
33	John Kiser	14-1	135	9.6	10-17	.588	1-6	.167	6-9	.667	7	18	25	1.8	11	0	6	5	1	4	27	1.9
12	Langston Stalling	5-0	21	4.2	0-7	.000	0-3	.000	4-4	1.000	1	3	4	0.8	3	0	1	0	1	0	4	0.8
01	Micah Bradford	1-0	3	3.0	0-0	.000	0-0	.000	0-0	.000	0	0	0	0.0	0	0	0	1	0	0	0	0.0
	Team										19	24	43					7				
	Total	17	3425		448-954	.470	119-350	.340	217-313	.693	163	430	593	34.9	276	3	267	223	48	109	1232	72.5
	Opponents	17	3427		427-998	.428	109-345	.316	178-271	.657	184	403	587	34.5	300	5	207	226	46	117	1141	67.1

TEAM STATISTICS	VALPO	OPP		Date	Opponent		Score	Att.
SCORING	1232	1141	-	11/06/18	CONCORDIA CHICAGO	W	121-65	2098
Points per game	72.5	67.1	!	11/15/18	vs Western Ky.	L	71-83	3620
Scoring margin	+5.4	-	!	11/16/18	vs Monmouth	W	64-53	2830
FIELD GOALS-ATT	448-954	427-998	!	11/18/18	vs Wake Forest	L	63-69	639
Field goal pct	.470	.428		11/21/18	SIUE	Wot	75-70	1940
3 POINT FG-ATT	119-350	109-345		11/24/18	at West Virginia	L	76-88	9188
3-point FG pct	.340	.316		11/28/18	at UNLV	W	72-64	7587
3-pt FG made per game	7.0	6.4		12/02/18	UC RIVERSIDE	W	82-73	2112
FREE THROWS-ATT	217-313	178-271		12/04/18	HIGH POINT	L	53-55	2479
Free throw pct	.693	.657		12/08/18	at George Washington	W	82-79	2107
F-Throws made per game	12.8	10.5		12/17/18	BALL ST.	L	61-77	3636
REBOUNDS	593	587		12/19/18	at Texas A&M	L	49-71	6684
Rebounds per game	34.9	34.5		12/29/18	PURDUE NORTHWEST	W	97-61	1925
Rebounding margin	+0.4	-	*	01/02/19	ILLINOIS ST.	W	58-56	3818
ASSISTS	267	207	*	01/05/19	at Missouri State	W	82-66	4179
Assists per game	15.7	12.2	*	01/08/19	BRADLEY	W	61-50	2535
TURNOVERS	223	226	*	1/12/19	at Southern Illinois	W	65-61	4671
Turnovers per game	13.1	13.3						
Turnover margin	+0.2	-	!	- Myrtle Beac	h Invitational (Conway, S.C.)			
Assist/turnover ratio	1.2	0.9	*	- Missouri Va	Illey Conference game			
STEALS	109	117			, ,			
Steals per game	6.4	6.9						
BLOCKS	48	46						
Blocks per game	2.8	2.7						
ATTENDANCE	20543	41505						
	0 0500	0 5700						

Home games-Avg/Gam Neutral site-Avg/Gam			8-256	
Score by Periods	1st	2nd	ОТ	Totals
Valparaiso	595	630	7	1232
Opponents	536	603	2	1141

#### 2018-19 Valparaiso Men's Basketball Valparaiso Combined Team Statistics (as of Jan 12, 2019) Conference games only

RECORD:	OVERALL	HOME	AWAY	NEUTRAL
ALL GAMES	4-0	2-0	2-0	0-0
CONFERENCE	4-0	2-0	2-0	0-0
NON-CONFERENCE	0-0	0-0	0-0	0-0

					Total		3-Poi	nt	F-Thre	w	I	Rebou	nds									
<u>##</u>	Player	gp-gs	min	avg	fg-fga	fg%	3fg-fga	3fg%	ft-fta	ft%	off	def	tot	avg	pf	dq	а	to	blk	stl	pts	avg
35	Ryan Fazekas	3-3	61	20.3	11-24	.458	11-20	.550	2-2	1.000	2	5	7	2.3	6	0	1	3	0	0	35	11.7
21	Derrik Smits	4-4	84	21.0	15-26	.577	0-1	.000	12-22	.545	8	17	25	6.3	9	0	4	3	2	2	42	10.5
00	Javon Freeman	4-4	118	29.5	15-32	.469	4-10	.400	8-10	.800	4	14	18	4.5	5	0	7	6	2	9	42	10.5
05	Markus Golder	4-4	114	28.5	15-36	.417	3-11	.273	7-12	.583	6	15	21	5.3	13	0	6	8	1	4	40	10.0
02	Deion Lavender	4-0	110	27.5	15-28	.536	0-4	.000	2-4	.500	1	21	22	5.5	3	0	17	4	0	3	32	8.0
04	Bakari Evelyn	4-0	103	25.8	9-28	.321	8-20	.400	4-4	1.000	0	9	9	2.3	4	0	7	7	2	2	30	7.5
14	Jaume Sorolla	4-0	71	17.8	10-14	.714	1-1	1.000	4-8	.500	2	10	12	3.0	11	0	3	4	2	1	25	6.3
03	Daniel Sackey	4-4	66	16.5	4-11	.364	2-5	.400	0-0	.000	0	7	7	1.8	6	0	12	9	0	4	10	2.5
33	John Kiser	4-1	43	10.8	3-7	.429	1-5	.200	0-0	.000	1	2	3	0.8	4	0	2	1	0	1	7	1.8
23	Mileek McMillan	4-0	28	7.0	1-4	.250	1-4	.250	0-0	.000	3	5	8	2.0	8	0	0	1	0	0	3	0.8
12	Langston Stalling	1-0	2	2.0	0-1	.000	0-1	.000	0-0	.000	0	0	0	0.0	0	0	0	0	0	0	0	0.0
	Team										6	5	11					6				
	Total	4	800		98-211	.464	31-82	.378	39-62	.629	33	110	143	35.8	69	0	59	52	9	26	266	66.5
	Opponents	4	800		87-232	.375	26-88	.295	33-52	.635	47	94	141	35.2	64	0	44	50	17	26	233	58.2

\* \* \*

TEAM STATISTICS			VALPO	OPP
SCORING			266	233
Points per game			66.5	58.2
Scoring margin			+8.3	-
FIELD GOALS-ATT			98-211	87-232
Field goal pct			.464	.375
3 POINT FG-ATT			31-82	26-88
3-point FG pct			.378	.295
3-pt FG made per gam	е		7.8	6.5
FREE THROWS-ATT			39-62	33-52
Free throw pct			.629	.635
F-Throws made per ga	me		9.8	8.3
REBOUNDS			143	141
Rebounds per game			35.8	35.2
Rebounding margin			+0.5	-
ASSISTS			59	44
Assists per game			14.8	11.0
TURNOVERS			52	50
Turnovers per game			13.0	12.5
Turnover margin			-0.5	-
Assist/turnover ratio			1.1	0.9
STEALS			26	26
Steals per game			6.5	6.5
BLOCKS			9	17
Blocks per game			2.3	4.3
ATTENDANCE			6353	8850
Home games-Avg/Gan	ne		2-3176	2-4425
Neutral site-Avg/Game			-	0-0
Score by Periods	1st	2nd	Totals	
Valparaiso	135	131	266	
Opponents	93	140	233	

Date	Opponent		Score	Att.
01/02/19	ILLINOIS ST.	W	58-56	3818
01/05/19	at Missouri State	W	82-66	4179
01/08/19	BRADLEY	W	61-50	2535
1/12/19	at Southern Illinois	W	65-61	4671

! - Myrtle Beach Invitational (Conway, S.C.) \* - Missouri Valley Conference game

#### 2018-19 Valparaiso Men's Basketball Valparaiso Team Game-by-Game (as of Jan 14, 2019) All games

#### TEAM STATISTICS

				Total		3-Point	ers	Free thr	ows		Rebou	nds								
Opponent	Date	Score		fg-fga	pct	3fg-fga	pct	ft-fta	pct	off	def	tot	avg	pf	а	t/o	blk	stl	pts	avg
CONCORDIA CHICAGO	11/06/18	121-65	W	43-66	.652	7-18	.389	28-38	.737	7	41	48	48.0	14	23	10	6	10	121	121.0
vs Western Ky.	11/15/18	71-83	L	24-61	.393	9-31	.290	14-18	.778	13	18	31	39.5	24	15	12	0	5	71	96.0
vs Monmouth	11/16/18	64-53	W	25-50	.500	7-22	.318	7-13	.538	8	25	33	37.3	15	14	18	1	6	64	85.3
vs Wake Forest	11/18/18	63-69	L	23-54	.426	4-19	.211	13-17	.765	9	20	29	35.2	19	13	11	0	6	63	79.8
SIUE	11/21/18	75-70	Wot	24-53	.453	6-17	.353	21-33	.636	12	24	36	35.4	17	14	13	3	5	75	78.8
at West Virginia	11/24/18	76-88	L	30-56	.536	9-20	.450	7-10	.700	6	22	28	34.2	20	19	14	6	3	76	78.3
at UNLV	11/28/18	72-64	W	26-70	.371	5-18	.278	15-18	.833	17	24	41	35.1	13	16	17	4	13	72	77.4
UC RIVERSIDE	12/02/18	82-73	W	33-55	.600	9-18	.500	7-10	.700	8	24	32	34.8	11	17	10	1	2	82	78.0
HIGH POINT	12/04/18	53-55	L	18-55	.327	3-22	.136	14-20	.700	12	24	36	34.9	9	10	9	7	7	53	75.2
at George Washington	12/08/18	82-79	W	30-56	.536	15-27	.556	7-11	.636	7	22	29	34.3	12	21	12	2	5	82	75.9
BALL ST.	12/17/18	61-77	L	20-50	.400	3-16	.188	18-23	.783	7	20	27	33.6	20	9	17	2	4	61	74.5
at Texas A&M	12/19/18	49-71	L	18-53	.340	3-22	.136	10-14	.714	9	21	30	33.3	20	12	16	1	8	49	72.4
PURDUE NORTHWEST	12/29/18	97-61	W	36-64	.563	8-18	.444	17-26	.654	15	35	50	34.6	13	25	12	6	9	97	74.3
ILLINOIS ST.	01/02/19	58-56	W	20-53	.377	7-21	.333	11-20	.550	10	24	34	34.6	14	9	14	1	8	58	73.1
at Missouri State	01/05/19	82-66	W	29-57	.509	12-24	.500	12-18	.667	9	34	43	35.1	22	19	13	1	3	82	73.7
BRADLEY	01/08/19	61-50	W	24-49	.490	8-22	.364	5-9	.556	7	31	38	35.3	18	18	18	3	8	61	72.9
at Southern Illinois	1/12/19	65-61	W	25-52	.481	4-15	.267	11-15	.733	7	21	28	34.9	15	13	7	4	7	65	72.5
Valparaiso		1232		448-954	.470	119-350	.340	217-313	.693	163	430	593	34.9	276	267	223	48	109	1232	72.5
Opponents		1141		427-998	.428	109-345	.316	178-271	.657	184	403	587	34.5	300	207	226	46	117	1141	67.1

Games played: 17 Points/game: 72.5 FG Pct: 47.0 3FG Pct: 34.0 FT Pct: 69.3 Rebounds/game: 34.9 Assists/game: 15.7 Turnovers/game: 13.1 Assist/turnover ratio: 1.2 Steals/game: 6.4 Blocks/game: 2.8

#### 2018-19 Valparaiso Men's Basketball Valparaiso Points-Rebounds-Assists (as of Jan 14, 2019) All games

				00	01	02	03	04	05	12
Opponent	Date	Score		FREEMAN, JA	BRADFORD,M	LAVENDER,D	SACKEY,DAN	EVELYN,BAK	GOLDER,MAR	STALLING,L
CONCORDIA CHICAGO	11/06/18	121-65	W	22-4-4	DNP	9-3-5	13-4-3	12-5-5	16-5-1	4-3-1
vs Western Ky.	11/15/18	71-83	L	10-1-2	DNP	8-2-7	0-0-0	11-4-4	15-8-1	DNP
vs Monmouth	11/16/18	64-53	W	12-4-3	0-0-0	15-8-5	0-0-0	5-1-3	8-2-1	0-0-0
vs Wake Forest	11/18/18	63-69	L	11-2-1	DNP	6-5-6	2-0-0	3-2-4	5-3-0	DNP
SIUE	11/21/18	75-70	W	11-6-4	DNP	10-9-2	3-1-0	16-0-3	8-5-3	DNP
at West Virginia	11/24/18	76-88	L	9-2-1	DNP	5-6-10	2-0-2	10-4-4	13-5-0	DNP
at UNLV	11/28/18	72-64	W	9-2-3	DNP	9-4-3	4-3-0	13-1-5	10-3-2	DNP
UC RIVERSIDE	12/02/18	82-73	W	8-1-3	DNP	12-7-7	0-4-4	10-4-2	16-2-1	DNP
HIGH POINT	12/04/18	53-55	L	9-7-1	DNP	8-6-4	0-0-0	9-2-3	5-2-0	DNP
at George Washington	12/08/18	82-79	W	15-7-3	DNP	2-2-10	0-0-0	27-2-4	2-0-0	DNP
BALL ST.	12/17/18	61-77	L	7-4-1	DNP	8-1-2	4-1-3	4-3-1	14-4-0	DNP
at Texas A&M	12/19/18	49-71	L	9-4-0	DNP	4-4-4	0-1-1	10-1-2	4-3-1	0-1-0
PURDUE NORTHWEST	12/29/18	97-61	W	15-7-4	DNP	7-3-5	5-4-6	DNP	18-6-3	0-0-0
ILLINOIS ST.	01/02/19	58-56	W	5-6-2	DNP	8-4-3	0-1-1	8-2-1	10-7-0	DNP
at Missouri State	01/05/19	82-66	W	9-4-2	DNP	7-10-5	3-2-3	13-2-3	11-3-2	0-0-0
BRADLEY	01/08/19	61-50	W	17-2-0	DNP	8-5-5	3-3-6	6-4-3	9-8-1	DNP
at Southern Illinois	1/12/19	65-61	W	11-6-3	DNP	9-3-4	4-1-2	3-1-0	10-3-3	DNP

				14	21	23	33	35
Opponent	Date	Score		SOROLLA, JA	SMITS, DERR	MCMILLAN,M	KISER, JOHN	FAZEKAS,RY
CONCORDIA CHICAGO	11/06/18	121-65	W	DNP	18-7-0	3-3-2	6-7-2	18-7-0
vs Western Ky.	11/15/18	71-83	L	DNP	4-2-0	7-3-0	2-2-0	14-4-1
vs Monmouth	11/16/18	64-53	W	DNP	7-7-1	0-1-0	4-3-1	13-4-0
vs Wake Forest	11/18/18	63-69	L	DNP	23-7-1	6-0-0	0-2-0	7-5-1
SIUE	11/21/18	75-70	W	DNP	10-8-1	6-0-0	1-0-0	10-5-1
at West Virginia	11/24/18	76-88	L	DNP	20-7-0	2-3-0	0-0-0	15-0-2
at UNLV	11/28/18	72-64	W	2-3-0	20-12-2	DNP	DNP	5-9-1
UC RIVERSIDE	12/02/18	82-73	W	2-0-0	18-6-0	DNP	2-1-0	14-2-0
HIGH POINT	12/04/18	53-55	L	0-2-0	14-12-0	DNP	DNP	8-4-2
at George Washington	12/08/18	82-79	W	0-0-0	11-9-2	3-1-1	DNP	22-8-1
BALL ST.	12/17/18	61-77	L	3-6-1	2-1-0	0-1-0	0-0-0	19-5-1
at Texas A&M	12/19/18	49-71	L	2-3-0	8-6-1	6-1-0	2-1-0	4-1-3
PURDUE NORTHWEST	12/29/18	97-61	W	11-9-2	10-1-1	9-6-0	3-6-1	19-5-3
ILLINOIS ST.	01/02/19	58-56	W	3-2-0	10-9-1	0-0-0	0-0-0	14-2-1
at Missouri State	01/05/19	82-66	W	9-6-1	10-7-1	0-2-0	2-2-2	18-3-0
BRADLEY	01/08/19	61-50	W	6-3-2	6-1-1	3-4-0	0-0-0	3-2-0
at Southern Illinois	1/12/19	65-61	W	7-1-0	16-8-1	0-2-0	5-1-0	DNP

#### 2018-19 Valparaiso Men's Basketball Valparaiso Game-by-Game Highs (as of Jan 14, 2019) All games

Opponent	Date	Score	Points	Rebounds	Assists	Steals	Blocked shots
CONCORDIA CHICAGO	11/06/18	121-65	22-Javon Freeman	7-John Kiser	5-Bakari Evelyn	3-Javon Freeman	2-Mileek McMillan
				Derrik Smits	Deion Lavender		Derrik Smits
				Ryan Fazekas			
vs Western Ky.	11/15/18	71-83	15-Markus Golder	8-Markus Golder	7-Deion Lavender	2-Javon Freeman	None
vs Monmouth	11/16/18	64-53	15-Deion Lavender	8-Deion Lavender	5-Deion Lavender	2-Bakari Evelyn Javon Freeman	1-Derrik Smits
vs Wake Forest	11/18/18	63-69	23-Derrik Smits	7-Derrik Smits	6-Deion Lavender	2-Deion Lavender	None
SIUE	11/21/18	75-70	16-Bakari Evelyn	9-Deion Lavender	4-Javon Freeman	2-Javon Freeman Markus Golder	1-Markus Golder Derrik Smits John Kiser
at West Virginia	11/24/18	76-88	20-Derrik Smits	7-Derrik Smits	10-Deion Lavender	2-Javon Freeman	5-Derrik Smits
at UNLV	11/28/18	72-64	20-Derrik Smits	12-Derrik Smits	5-Bakari Evelyn	4-Deion Lavender Bakari Evelyn	2-Markus Golder
UC RIVERSIDE	12/02/18	82-73	18-Derrik Smits	7-Deion Lavender	7-Deion Lavender	1-Javon Freeman Daniel Sackey	1-Derrik Smits
HIGH POINT	12/04/18	53-55	14-Derrik Smits	12-Derrik Smits	4-Deion Lavender	3-Javon Freeman	2-Javon Freeman Derrik Smits Jaume Sorolla
at George Washington	12/08/18	82-79	27-Bakari Evelyn	9-Derrik Smits	10-Deion Lavender	2-Mileek McMillan Deion Lavender	2-Derrik Smits
BALL ST.	12/17/18	61-77	19-Ryan Fazekas	6-Jaume Sorolla	3-Daniel Sackey	2-Javon Freeman	1-Markus Golder Jaume Sorolla
at Texas A&M	12/19/18	49-71	10-Bakari Evelyn	6-Derrik Smits	4-Deion Lavender	3-Jaume Sorolla	1-Derrik Smits
PURDUE NORTHWEST	12/29/18	97-61	19-Ryan Fazekas	9-Jaume Sorolla	6-Daniel Sackey	3-Markus Golder	4-Derrik Smits
ILLINOIS ST.	01/02/19	58-56	14-Ryan Fazekas	9-Derrik Smits	3-Deion Lavender	2-Bakari Evelyn Markus Golder Javon Freeman	1-Markus Golder
at Missouri State	01/05/19	82-66	18-Ryan Fazekas	10-Deion Lavender	5-Deion Lavender	2-Javon Freeman	1-Jaume Sorolla
BRADLEY	01/08/19	61-50	17-Javon Freeman	8-Markus Golder	6-Daniel Sackey	3-Javon Freeman	1-Javon Freeman Derrik Smits Bakari Evelyn
at Southern Illinois	1/12/19	65-61	16-Derrik Smits	8-Derrik Smits	4-Deion Lavender	2-Markus Golder Javon Freeman	1-Bakari Evelyn Javon Freeman Derrik Smits Jaume Sorolla

#### 2018-19 Valparaiso Men's Basketball Valparaiso Team Game-by-Game Comparison (as of Jan 14, 2019) All games

Opponent	1st	2nd	Score	Mar	Total FG	FG Pct	3-Pointers	3FG Pct	Free Throws	FT Pct	Rebo	unds	Assist	T/Over	Block	Steal	Fouls
CONCORDIA CHICAGO	63/31	58/34	121-65	+56	43-66/23-73	.652/.315	7-18/8-30	.389/.267	28-38/11-15	.737/.733	48/33	+15	23/15	10/18	6/0	10/7	14/27
Western Ky.	39/49	32/34	71-83	(12)	24-61/27-53	.393/.509	9-31/9-17	.290/.529	14-18/20-33	.778/.606	31/41	(10)	15/13	12/14	0/4	5/8	24/19
Monmouth	29/23	35/30	64-53	+11	25-50/21-53	.500/.396	7-22/4-18	.318/.222	7-13/7-9	.538/.778	33/30	+3	14/6	18/12	1/1	6/7	15/15
Wake Forest	30/33	33/36	63-69	(6)	23-54/23-52	.426/.442	4-19/7-16	.211/.438	13-17/16-22	.765/.727	29/37	(8)	13/13	11/15	0/0	6/3	19/16
SIUE	31/33	37/35	75-70	+5	24-53/29-63	.453/.460	6-17/4-21	.353/.190	21-33/8-15	.636/.533	36/39	(3)	14/10	13/15	3/1	5/7	17/27
West Virginia	36/39	40/49	76-88	(12)	30-56/32-65	.536/.492	9-20/7-17	.450/.412	7-10/17-22	.700/.773	28/35	(7)	19/17	14/7	6/2	3/6	20/11
UNLV	31/35	41/29	72-64	+8	26-70/27-66	.371/.409	5-18/3-17	.278/.176	15-18/7-9	.833/.778	41/45	(4)	16/10	17/25	4/7	13/8	13/19
UC RIVERSIDE	44/35	38/38	82-73	+9	33-55/26-59	.600/.441	9-18/10-23	.500/.435	7-10/11-13	.700/.846	32/24	+8	17/11	10/8	1/2	2/6	11/13
HIGH POINT	24/23	29/32	53-55	(2)	18-55/24-56	.327/.429	3-22/2-13	.136/.154	14-20/5-6	.700/.833	36/37	(1)	10/7	9/12	7/3	7/6	9/18
George Washington	42/44	40/35	82-79	+3	30-56/31-53	.536/.585	15-27/7-18	.556/.389	7-11/10-19	.636/.526	29/26	+3	21/17	12/10	2/3	5/9	12/13
BALL ST.	25/35	36/42	61-77	(16)	20-50/29-57	.400/.509	3-16/4-15	.188/.267	18-23/15-23	.783/.652	27/35	(8)	9/18	17/10	2/0	4/10	20/22
Texas A&M	18/34	31/37	49-71	(22)	18-53/26-53	.340/.491	3-22/9-26	.136/.346	10-14/10-18	.714/.556	30/38	(8)	12/13	16/16	1/5	8/8	20/15
PURDUE NORTHWEST	48/29	49/32	97-61	+36	36-64/22-63	.563/.349	8-18/9-26	.444/.346	17-26/8-15	.654/.533	50/26	+24	25/13	12/14	6/1	9/6	13/21
ILLINOIS ST.	26/26	32/30	58-56	+2	20-53/22-49	.377/.449	7-21/7-19	.333/.368	11-20/5-9	.550/.556	34/35	(1)	9/13	14/17	1/4	8/5	14/19
Missouri State	46/24	36/42	82-66	+16	29-57/23-63	.509/.365	12-24/6-29	.500/.207	12-18/14-22	.667/.636	43/32	+11	19/10	13/6	1/6	3/5	22/15
BRADLEY	31/18	30/32	61-50	+11	24-49/17-55	.490/.309	8-22/5-18	.364/.278	5-9/11-14	.556/.786	38/29	+9	18/7	18/14	3/3	8/9	18/16
Southern Illinois	32/25	33/36	65-61	+4	25-52/25-65	.481/.385	4-15/8-22	.267/.364	11-15/3-7	.733/.429	28/45	(17)	13/14	7/13	4/4	7/7	15/14

Note: Game totals are displayed in the format TEAM/OPPONENT for each category

### Individual Career History

							Micah Bra	adford												
			Total		3-Point		F-Throw	s		Rebo	unds								Scori	ng
Season	gp-gs	min/avg	fg-fga	pct	fg-fga	pct	ft-fta	pct	off	def	tot	avg	pf	fo	ast	to	blk	stl	pts	avg
2016-17	33-11	461/14.0	46-149	.309	25-85	.294	14-25	.560	5	42	47	1.4	48	0	26	38	0	12	131	4.0
2017-18	31-0	507/16.4	55-161	.342	25-91	.275	24-49	.490	4	41	45	1.5	60	1	68	38	2	21	159	5.1
2018-19	1-0	3/3.0	0-0	.000	0-0	.000	0-0	.000	0	0	0	0.0	0	0	0	1	0	0	0	0.0
TOTAL	65-11	971/14.9	101-310	.326	50-176	.284	38-74	.514	9	83	92	1.4	108	1	94	77	2	33	290	4.5
		·		•		•		·				•						·		
						Bakari Evelyn														

			Total		3-Point		F-Throv	vs		Rebo	ounds								Scori	ing
Season	gp-gs	min/avg	fg-fga	pct	fg-fga	pct	ft-fta	pct	off	def	tot	avg	pf	fo	ast	to	blk	stl	pts	avg
2015-16*	18-0	88/4.9	7-23	.304	2-15	.133	8-8	1.000	2	7	9	0.5	14	0	4	8	0	0	24	1.3
2017-18	32-32	1006/31.4	140-312	.449	57-149	.383	65-85	.765	8	90	98	3.1	71	0	93	88	3	44	402	12.6
2018-19	16-12	479/29.9	52-153	.340	29-92	.315	27-34	.794	5	33	38	2.4	30	0	47	37	3	10	160	10.0
TOTAL	48-44	1485/30.9	192-465	.413	86-241	.357	92-119	.773	13	123	136	2.8	101	0	140	125	6	54	562	11.7
All*	66-44	1573/23.8	199-488	.408	88-256	.344	100-127	.787	15	130	145	2.2	115	0	144	133	6	54	586	8.9

\* Statistics from prior team/school

					Ryan Fazekas															
			Total		3-Point		F-Throw	s		Rebo	unds								Scori	ing
Season	gp-gs	min/avg	fg-fga	pct	fg-fga	pct	ft-fta	pct	off	def	tot	avg	pf	fo	ast	to	blk	stl	pts	avg
2015-16*	25-12	511/20.4	46-124	.371	33-95	.347	14-19	.737	21	45	66	2.6	35	0	9	8	5	11	139	5.6
2016-17*	30-7	353/11.8	31-80	.388	22-59	.373	6-9	.667	0	33	33	1.1	28	0	9	5	2	11	90	3.0
2018-19	16-16	425/26.6	67-146	.459	44-100	.440	25-31	.806	20	46	66	4.1	36	1	17	13	1	3	203	12.7
TOTAL	16-16	425/26.6	67-146	.459	44-100	.440	25-31	.806	20	46	66	4.1	36	1	17	13	1	3	203	12.7
All*	71-35	1289/18.2	144-350	.411	99-254	.390	45-59	.763	41	124	165	2.3	99	1	35	26	8	25	432	6.1

\* Statistics from prior team/school

							Javon Fre	eeman												
		1	Total		3-Point	.	F-Throw	s		Rebo	unds								Scor	ing
Season	gp-gs	min/avg	fg-fga	pct	fg-fga	pct	ft-fta	pct	off	def	tot	avg	pf	fo	ast	to	blk	stl	pts	avg
2018-19	17-17	508/29.9	69-141	.489	15-47	.319	36-52	.692	23	46	69	4.1	34	0	37	26	5	31	189	11.1
TOTAL	17-17	508/29.9	69-141	.489	15-47	.319	36-52	.692	23	46	69	4.1	34	0	37	26	5	31	189	11.1

					Markus Golder															
			Total		3-Point		F-Throw	s		Rebo	unds								Scori	ing
Season	gp-gs	min/avg	fg-fga	pct	fg-fga	pct	ft-fta	pct	off	def	tot	avg	pf	fo	ast	to	blk	stl	pts	avg
2017-18	32-5	724/22.6	109-221	.493	33-77	.429	54-65	.831	27	111	138	4.3	74	3	41	50	16	26	305	9.5
2018-19	17-5	416/24.5	66-134	.493	16-45	.356	26-38	.684	26	43	69	4.1	32	0	19	26	5	16	174	10.2
TOTAL	49-10	1140/23.3	175-355	.493	49-122	.402	80-103	.777	53	154	207	4.2	106	3	60	76	21	42	479	9.8

						John Kiser														
			Total		3-Point		F-Throw	s		Rebo	ounds								Scori	ng
Season	gp-gs	min/avg	fg-fga	pct	fg-fga	pct	ft-fta	pct	off	def	tot	avg	pf	fo	ast	to	blk	stl	pts	avg
2016-17	25-1	245/9.8	18-32	.563	1-9	.111	8-10	.800	17	36	53	2.1	27	0	16	6	6	4	45	1.8
2017-18	26-3	472/18.2	19-48	.396	9-26	.346	25-33	.758	27	69	96	3.7	45	1	23	12	6	12	72	2.8
2018-19	14-1	135/9.6	10-17	.588	1-6	.167	6-9	.667	7	18	25	1.8	11	0	6	5	1	4	27	1.9
TOTAL	65-5	852/13.1	47-97	.485	11-41	.268	39-52	.750	51	123	174	2.7	83	1	45	23	13	20	144	2.2

			Total		3-Point		F-Throws		Rebounds									Scori	ng	
Season	gp-gs	min/avg	fg-fga	pct	fg-fga	pct	ft-fta	pct	off	def	tot	avg	pf	fo	ast	to	blk	stl	pts	avg
2014-15*	32-13	733/22.9	74-171	.433	24-76	.316	38-46	.826	9	71	80	2.5	33	0	26	36	1	14	210	6.6
2016-17*	33-14	773/23.4	73-184	.397	7-40	.175	50-69	.725	8	83	91	2.8	52	2	113	65	2	25	203	6.2
2017-18*	19-0	212/11.2	22-40	.550	0-2	.000	10-18	.556	4	32	36	1.9	10	0	27	14	0	5	54	2.8
2018-19	17-12	520/30.6	52-100	.520	5-24	.208	26-33	.788	5	77	82	4.8	16	0	87	34	1	19	135	7.9
TOTAL	17-12	520/30.6	52-100	.520	5-24	.208	26-33	.788	5	77	82	4.8	16	0	87	34	1	19	135	7.9
All*	101-39	2238/22.2	221-495	.446	36-142	.254	124-166	.747	26	263	289	2.9	111	2	253	149	4	63	602	6.0

## Individual Career History

		Mileek McMillan																		
			Total		3-Point	int F-Throws				Rebounds									Scoring	J
Season	gp-gs	min/avg	fg-fga	pct	fg-fga	pct	ft-fta	pct	off	def	tot	avg	pf	fo	ast	to	blk	stl	pts a	avg
2017-18	32-18	338/10.6	36-87	.414	16-44	.364	14-18	.778	8	38	46	1.4	64	2	11	36	7	5		3.2
2018-19	14-1	136/9.7	13-33	.394	5-15	.333	14-22	.636	10	17	27	1.9	29	0	3	9	2	2		3.2
TOTAL	46-19	474/10.3	49-120	.408	21-59	.356	28-40	.700	18	55	73	1.6	93	2	14	45	9	7	147	3.2
Daniel Sackey																				
			Total	I	3-Point F-Throws Rebounds						unds	1						I	Scoring	1
Season	gp-gs	min/avg	fg-fga	pct	fg-fga	pct			off	def tot		avg	nf	pf fo		to	blk stl		•	
2018-19	<u>99-93</u> 17-5	224/13.2	15-49	.306	<u>- 19-194</u> 3-16	.188	10-16	.625	0	25	25	1.5	12	0	<u>ast</u> 31	25	0	10		2.5
TOTAL	17-5	224/13.2	15-49	.306	3-16	.188	10-10	.625	0	25 25	25 25	1.5	12	0	31	25 25	0	10		2.5 2.5
					Dowile Cusito															
					Derrik Smits															
			Total		3-Point		F-Throws			Rebounds									Scoring	J
Season	gp-gs	min/avg	fg-fga	pct	fg-fga	pct	ft-fta	pct	off	def	tot	avg	pf	fo	ast	to	blk	stl		avg
2016-17	33-15	424/12.8	48-100	.480	0-3	.000	16-38	.421	24	47	71	2.2	75	2	25	36	17	4		3.4
2017-18	32-18	570/17.8	91-160	.569	0-0	.000	57-87	.655	43	71	114	3.6	76	1	23	62	21	6		7.5
2018-19	17-16	392/23.1	85-137	.620	0-1	.000	37-61	.607	34	76	110	6.5	47	1	13	30	22	9		2.2
TOTAL	82-49 1	1386/16.9	224-397	.564	0-4	.000	110-186	.591	101	194	295	3.6	198	4	61	128	60	19	558	6.8
							Jaume S	orolla												
			Total		3-Point		F-Throws			Rebo	unds								Scoring	1
Season	gp-gs	min/avg	fg-fga	pct	fg-fga	pct	ft-fta	pct	off	def	tot	avg	pf	fo	ast	to	blk	stl	-	avg
2016-17	32-9	611/19.1	65-136	.478	0-1	.000	35-50	.700	51	89	140	4.4	63	1	21	26	30	5		5.2
2017-18	30-14	488/16.3	55-101	.545	0-1	.000	37-48	.771	44	59	103	3.4	74	2	7	25	32	11	147	4.9
2018-19	11-0	166/15.1	19-37	.514	1-1	1.000	6-13	.462	13	22	35	3.2	26	1	6	10	7	5		4.1
TOTAL	73-23 1	1265/17.3	139-274	.507	1-3	.333	78-111	.703	108	170	278	3.8	163	4	34	61	69	21	357	4.9
Langston Stalling																				
			Total	I	3-Point F-Throws Rebounds						unds							I	Scoring	1
Season	gp-gs	min/avg	fg-fga	pct	fg-fga	pct	ft-fta pct		off	def	tot	avg	pf	fo	ast	to	blk	stl		avg
2018-19	<u>5-0</u>	21/4.2	0-7	.000	0-3	.000		1.000	1	3	4	0.8	3	0	1	0	1	0		0.8
TOTAL	5-0	21/4.2	0-7	.000	0-3	.000		1.000	1	3	4	0.8	3	Ő	1	Õ	1	Ő		0.8