

Contact: AARON LEAVITT Aaron.Leavitt@valpo.edu

Office: 219.464.6953 Cell: 219.476.6680 www.valpoathletics.com

Valpo Sports Media Relations Athletics-Recreation Center 1009 Union Street Valparaiso IN 46383

2019-20 Schedule and Results Date Opponent Time/Result Nov. 10 vs. Ohio State! L 89-38 Nov. 15 at North Dakota State W 66-54 Nov. 17 at North Dakota L 65-63 Nov. 21 at Northwestern L 69-48 Nov. 24 Bowling Green W 95-90 (ot) Nov. 27 at Toledo W 61-54 at Detroit W 77-58 Dec. 5 Dec. 15 UIC W 63-37 Dec. 17 Morehead State W 55-53 Dec. 28 Chicago State W 95-49 Dec. 30 at Eastern Illinois W 78-66 **Southern Illinois *** Jan. 3 L 67-51 Jan. 5 #21/19 Missouri State * L 81-68 Jan. 10 at Indiana State * W 75-56 W 88-66 Jan. 12 at Evansville * Jan. 17 Illinois State * L 72-60 L 75-61 Jan. 19 **Bradlev** * Jan. 24 Loyola * W 66-64 Jan. 31 at Drake * L 87-66 Feb. 2 at UNI * L 77-70 Feb. 6 Evansville * W 72-54 Feb. 8 Indiana State * 1 p.m. Feb. 14 at Bradley * 7 p.m. at Illinois State * Feb. 16 2 p.m. Feb. 22 at Loyola * 2 p.m. Feb. 28 UNI * 6 p.m. March 1 Drake * 1 p.m.

All times Central.

Championship (Moline, Ill.)

March 5 at Missouri State *

March 7 at Southern Illinois *

Mar. 12-15 at MVC Women's Basketball

Home games in bold and played at Athletics-Recreation Center.

- ! Game played at Wittenberg University (Springfield, Ohio)
- * indicates Missouri Valley Conference game

Valparaiso (12-9, 4-6 MVC) Game #22 - Saturday, February 8 - 1 p.m. Indiana State (3-19, 1-9 MVC) Athletics-Recreation Center (5,000) - Valparaiso, Ind.

Next Up in Valpo Basketball: Coming off of a season series sweep of Evansville on Thursday night, the Valpo women's basketball team looks to make it a clean sweep of the state of Indiana Saturday afternoon when it welcomes Indiana State to the ARC.

Previously: Valpo overcame an 11-point first half deficit Thursday evening at the ARC against Evansville, outscoring the Purple Aces by 20 in the second half to pull away for a 72-54 victory. Senior Grace Hales led the Valpo charge with 20 points, including a career-high six 3-pointers made, while sophomore Shay Frederick tied her career best with eight assists.

Following Valpo Basketball: Streaming Video: ESPN3

Radio: WVUR (95.1 FM, Valparaiso)

Live Stats/Streaming Audio: Available via ValpoAthletics.com

Head Coach Mary Evans: Mary Evans (20-33) is in her second season as head coach of the Valpo women's basketball program in 2019-20. Evans' impact on the program was immediately clear in her first year, as Valpo shattered its previous program record of 224 made 3-pointers in a single season by knocking down 276 trifectas - a mark which ranks seventh in MVC history. Valpo ranked among the top-25 nationally in both total 3-pointers and 3-pointers per game in Evans' first season at the helm of the Valpo program.

Series Notes: Indiana State holds an 8-4 advantage in the all-time series over Valpo and is 4-2 in six matchups since the Brown and Gold joined the MVC prior to the 2017-18 season. Valpo has won the last two meetings, however, as it edged out ISU 79-77 in the opening round of the 2019 MVC Tournament and then earned a 75-56 victory in Terre Haute earlier this season. Addison Stoller led three players in double figures in the latter win with 16 points, while Valpo shot 56.9% from the field for the game and scored 44 points in the paint.



Valpo Women's Basketball

7 p.m.

2 p.m.



@ValpoWBB





Contact: AARON LEAVITT Aaron.Leavitt@valpo.edu

Office: 219.464.6953 **Cell:** 219.476.6680 www.valpoathletics.com

Valpo Sports Media Relations Athletics-Recreation Center 1009 Union Street Valparaiso IN 46383

2019-20 Valparaiso Women's Basketball Roster

#	Name	Pos.	Ht.	Yr.	Hometown/High School (Prev. School)
0	Maya Meredith	G	5-7	Sr.	Indianapolis, Ind./Cathedral
1	Grace White	G/F	5-10	Jr.	Redby, Minn./Red Lake (Denver)
2	Cara VanKempen	G/F	6-0	Fr.	Coopersville, Mich./Coopersville
3	Alexis Cowan	G	5-7	R-Sr.	Bolingbrook, Ill./Bolingbrook (Florida Atlantic/State Fair C.C.)
4	Ilysse Pitts	G	5-7	So.	Aurora, Ill./Montini Catholic
5	Shay Frederick	G	5-7	So.	Greenville, Wis./Hortonville
11	Marlee Profitt	F	6-2	R-Jr.	Medina, Ohio/Highland
12	Addison Stoller	G/F	6-0	R-Jr.	Cissna Park, Ill./Cissna Park
13	Ella Ellenson	F	6-2	Jr.	Rice Lake, Wis./Rice Lake
15	Carie Weinman	G	5-9	R-So.	Glenview, Ill./Glenbrook South (Denver)
20	Nicole Konieczny	G	5-9	R-So.	Granger, Ind./South Bend Saint Joseph
24	Zoe MacKay Zacker	G	5-10	Fr.	St. Charles, Ill./Montini Catholic
25	Grace Hales	G/F	6-0	Sr.	Cromwell, Ind./Westview
40	Caitlin Morrison	F	6-2	R-Jr.	Glenview, Ill./Glenbrook South

Coaching Staff

Head Coach: Mary Evans (Georgia Southern, 2000) – 2nd season Assistant Coaches: Gabby Johnson – 2nd season; Dani Franklin – 1st season; Mark Schwitzgable – 1st season Director of Basketball Operations: Kaylin Speedy – 1st season Strength and Conditioning Coach: Derek Bol – 8th year at Valpo; 1st season with WBB

Valpo Versus Indiana State

All-time series: ISU leads 8-4
At Valpo: ISU leads 4-0
At ISU: ISU leads 3-2
At neutral sites: Valpo leads 2-1
Current streak: Valpo W2
Current streak at Valpo: ISU W4
Current streak at ISU: Valpo W1
Last 10: ISU leads 6-4

Date	Site	W/L	Score
Jan. 10, 2020	Terre Haute, Ind.	W	75-56
March 14, 2019	Moline, Ill.	W	79-77
Feb. 17, 2019	Terre Haute, Ind.	L	67-59
Jan. 18, 2019	Valparaiso, Ind.	L(ot)	86-82
Feb. 23, 2018	Terre Haute, Ind.	L	64-46
Jan. 28, 2018	Valparaiso, Ind.	L	67-54
Dec. 2, 2006	Indianapolis, Ind.	L	83-71
Dec. 8, 2001	Muncie, Ind.	W	69-65
Feb. 16, 1995	Terre Haute, Ind.	W	69-60
Feb. 9, 1988	Valparaiso, Ind.	L	77-68

Pronunciation Guide

2 Cara VanKempen – CARE-uh 3 Alexis Cowan – COW-in 4 Ilysse Pitts – uh-LEESE 12 Addison Stoller – STOLE-er 15 Carie Weinman – WINE-men 20 Nicole Konieczny – con-NESH-nee 24 Zoe MacKay Zacker – zo-ee

Among the Missouri Valley Conference Leaders

Individual Leaders (among top 5) Shay Frederick Assists t-2nd 4.5 t-4th Shay Frederick Steals 1.7 Shay Frederick Assist/TO Ratio 5th 1.77 Grace Hales Free Throw Pct. 1st .923 Grace Hales 3-Point Pct. 3rd .418 Caitlin Morrison Blocked Shots 3rd 1.3 Addison Stoller 3-Point Pct. 2nd .449 Addison Stoller Steals t-4th 1.7 Carie Weinman Steals 1st 2.0 Team Leaders (among top 3) Free Throw Pct. .781 1st 3-Pointers/Game 1st 8.8 Steals 10.4 1st Turnover Margin 1st +2.433-Point Pct. Defense 2nd .284



Contact: AARON LEAVITT Aaron.Leavitt@valpo.edu

Office: 219.464.6953 Cell: 219.476.6680 www.valpoathletics.com

Valpo Sports Media Relations Athletics-Recreation Center 1009 Union Street Valparaiso IN 46383

@ValpoWBB...

...and @ValleyHoops

- Valpo has been selected to finish in eighth place in the MVC preseason poll, totaling 126 points.
- Valpo is in its third season as a member of the Missouri Valley Conference in 2019-20.
- ...looking back at last year
- Valpo posted an 8-24 record last season in head coach Mary Evans' first year at the helm and went 3-15 in MVC play.
- Last year's Valpo squad was ravaged by injuries, many times dressing just nine scholarship players.
- Valpo shattered its program record for 3-pointers in a season in 2018-19, knocking down 276 triples to race past the previous record of 224.
- Valpo also moved into seventh place in a single season in MVC history in 3-pointers made.
- Shay Frederick was named to the MVC All-Freshman Team, while Meredith Hamlet was an Honorable Mention MVC Scholar-Athlete.

...versus Evansville

- Evansville scored the game's first five points and led by as many as eight in the first quarter. A 7-0 spurt for Valpo tied the game at 15-15 with 1:39 to play in the opening perio, but Evansville responded with the final six points of the quarter to lead 21-15 at the end of the first.
- The Purple Aces opened the second quarter by scoring six of the first seven points, earning their largest lead at 27-16 with 7:52 to play in the half.
- Valpo came back immediately with consecutive 3-point plays from Addison Stoller and Shay Frederick 26 seconds apart, quickly slicing the 11-point deficit to just five points.
- Evansville enjoyed a seven-point lead with three minutes to play in the half, but Frederick scored the final five points of the half to pull Valpo to within 34-32 at intermission.
- Evansville extended its lead to five points at 40-35 two minutes into the third quarter before Valpo rattled off 10 consecutive points to take the lead for good.
- Valpo saw its advantage cut down to one point with three minutes to play in the third before the Crusaders ended the quarter on a 10-2 run. Grace Hales connected on a triple in the final seconds of the period to make it a 55-46 lead with 10 minutes to play.
- A 3-pointer for the Purple Aces on their first possession of the fourth quarter cut Valpo's lead to 55-49, but the Brown and Gold held Evansville scoreless for the next 5:54. Over that stretch, Valpo rattled off 14 consecutive points including three 3-pointers from Hales to pull out to a 20-point lead.
- The win gave Valpo a sweep of the season series with Evansville, its third sweep since joining the MVC. The 2017-18 team swept both Evansville and

Media Relations Information

Requests to cover home women's basketball games should be made through Aaron Leavitt, Assistant Director of Athletics for Media Relations, by contacting 219.464.6953 or Aaron.Leavitt@valpo.edu . Credentials and media seating are available at the ARC for working media only. Updated statistics and notes from both schools will be available in the media room.

During the week, all player and coach interview requests should be directed to Aaron Leavitt. Media planning to attend practice should call ahead to confirm practice time. Game-day interviews prior to the contest are not permitted. Coach Evans and requested players will be available following the game in the media room.

Loyola in Valpo's first season of competition in the Valley.

- Valpo did most of its damage from behind the arc on Thursday, scoring 42 of its 72 points from deep as it went 14-of-34 (41.2%) from 3-point range. The 14 triples tie a season high for the Brown and Gold for the third time and are tied for the sixth-most in a single game in program history.
- Leading the downtown barrage was Hales. After scoring just three points in the first half, the senior exploded for 17 second-half points, connecting on five triples in the final 20 minutes alone. For the game, Hales went 6-of-9 from deep, setting a career high with the six 3-pointers made.

...at UNI

- UNI closed the opening quarter with a 20-10 lead, but Valpo turned the tables to start the second quarter, reeling off a 13-2 run over the first six minutes of the period to go in front, 23-22.
- Following the run, the Brown and Gold went scoreless for more than three minutes and UNI scored seven straight points. The Panthers eventually took a 31-25 lead into halftime.
- UNI put together runs of 8-0 and 9-0 in the third quarter, the latter pushing its lead to 53-39 with one minute to go in the quarter. Valpo scored the final four points of the quarter to move within 10.
- The Panthers scored eight of the first 10 points of the fourth period to take their largest lead of the game at 61-45.
- Valpo scored on nine of 11 possessions over a stretch of five minutes to go on a 22-9 run and pull within 70-67 with 2:46 to play.
- Valpo went scoreless on its next two trips with a chance to potentially tie the game, however, and UNI's Karli Rucker hit a 3-pointer with 1:17 to go to push the Panthers' lead to six. Valpo would not score again until three seconds to play.
- Caitlin Morrison blocked three shots on one possession in the first quarter and added three more blocks to finish with six blocks, matching her career high set earlier this year against Chicago State. The six blocks again tie her for third-most in a single game in program history.
- All five Valpo starters scored in double figures, led by 19 points from Carie Weinman just one off her season best.
- Valpo connected on double-digit 3-pointers for the 10th time this season with its third-best percentage from deep this year, going 10-for-21 (47.6%). The Crusaders were just 14-for-35 inside the arc, however.
- UNI also enjoyed strong shooting days from the 3-point line (13-of-30) and the free throw line (14-of-15). Valpo held a 22-13 advantage in points off turnovers, as it forced 17 Panther miscues, but UNI turned 15 offensive rebounds into 15 second-chance points.

...looking ahead

- The Brown and Gold take on central Illinois next weekend, starting with a Friday night game at Bradley.
- The weekend concludes Sunday afternoon at Illinois State.

...at the ARC

- Saturday will be Valpo's 11th home game of the season, as it currently owns a 6-4 record at home this year.
- Valpo swept all four of its non-conference home games, with wins over Bowling Green, UIC, Morehead State and Chicago State.
- Following the win last time out over Evansville, Valpo is 2-4 in MVC play to date at home, having also defeated Loyola. All four conference home losses have been against top-80 RPI teams.
- Valpo went 4-11 at the ARC last year in Mary Evans' first season at the helm of the program.
- Valpo was just 1-5 last season at home in non-conference action before earning a trio of home wins during MVC play.



Contact: AARON LEAVITT Aaron.Leavitt@valpo.edu **Office:** 219.464.6953 **Cell:** 219.476.6680 www.valpoathletics.com

Valpo Sports Media Relations Athletics-Recreation Center 1009 Union Street Valparaiso IN 46383

MVC Standings

(As of February 6)

·		,, um j 0	,	
	MVC	-	Overall	
<u>Team</u>	W-L	Pct.	W-L	Pct.
Missouri State	8-1	.889	18-3	.857
Bradley	7-2	.778	16-4	.800
Drake	7-2	.778	15-6	.714
Southern Illinois	5-4	.556	13-7	.650
Illinois State	5-4	.556	13-7	.650
UNI	5-4	.556	13-7	.650
Loyola	5-5	.500	14-7	.667
Valparaiso	4-6	.400	12-9	.571
Indiana State	1-9	.100	3-19	.136
Evansville	0-10	.000	3-18	.143

MVC Schedule

Friday, February 7

- *Southern Illinois at Drake, 6 p.m.
- *Missouri State at UNI, 6:30 p.m.
- *Bradley at Illinois State, 7 p.m.

Saturday, February 8

- *Indiana State at Valpo, 1 p.m.
- *Evansville at Loyola, 2 p.m.

Sunday, February 9

- *Southern Illinois at UNI, 2 p.m.
- *Missouri State at Drake, 2 p.m.

Thursday, February 13

- *Drake at Evansville, 6 p.m.
- *UNI at Indiana State, 6 p.m.

Friday, February 14

- *Loyola at Illinois State, 7 p.m.
- *Valpo at Bradley, 7 p.m.

Saturday, February 15

- *Drake at Indiana State, 1 p.m.
- *UNI at Evansville, 1 p.m.
- *Southern Illinois at Missouri State, 3 p.m.

Sunday, February 16

- *Loyola at Bradley, 2 p.m.
- *Valpo at Illinois State, 2 p.m.

Thursday, February 20

- *Bradley at Drake, 6 p.m.
- *Illinois State at UNI, 6:30 p.m.

@IndStWBB

- Indiana State enters Saturday's game at 3-19 overall this year and 1-9 in MVC play.
- The Sycamores dropped a 65-55 decision at Loyola on Thursday evening, one game after earning their lone Valley win of the year over Evansville, 68-58.
- No ISU player is averaging in double figures, as leading scorer Jamyra Mc-Christine posts 9.7 points/game.

Racking Up the Wins

- The victory over Evansville is already Valpo's 12th win of the season, all of which have come against Division I teams.
- The 12 wins over \bar{D} -I opponents is the program's highest total since the 2008-09 team picked up 16 wins.

Sweeping Indiana

- The win over Evansville secured a season sweep of the Purple Aces for Valpo.
- After winning in Terre Haute earlier this year, the Crusaders have an opportunity to sweep the season series from Indiana State as well on Saturday.
- A win on Saturday would cap a perfect 4-0 mark for this year's squad against teams from the Hoosier state.
- It would be the first Valpo team to go undefeated against fellow Indiana schools since the 2011-12 team went 5-0, beating IU Northwest, IPFW, Ball State, and Butler twice.

Raining Threes

- Passels of 3-pointers have become a familiar sight for Valpo women's basketball fans over the last couple years.
- Last time out against Evansville, the triples were raining down again, as Valpo went 14-for-34 (41.2%) from 3-point range, including 9-for-14 after halftime from deep.
- The 14 triples tie a season high for the Brown and Gold for the third time and are tied for the sixth-most in a single game in program history.
- Five of the top-eight single-game 3-pointers totals have come in the last two years.
- The Crusaders are hitting at a 43.6% clip from three over the last two games after shooting just 28.2% from deep over the previous four contests.
- Valpo has connected on 185 3-pointers to date this season, already just four shy of the team's single-season top-10 chart.
- This year's team ranks fourth nationally in 3-point rate and 11th in percentage of points from 3-pointers.

Hales Leads the Way

- Senior Grace Hales paced Valpo in the win over Evansville with 20 points, her season high in an MVC game.
- After scoring just three points in the first half, Hales exploded for 17 second-half points, connecting on five triples in the final 20 minutes alone. For the game, Hales went 6-of-9 from deep, setting a career high with the six 3-pointers made.
- Hales' final 3-pointer of the game not only set a new personal single-game best, it also gave her solo possession of eighth place on Valpo's career 3-pointers made chart with 152 career triples.
- Hales became the 16th player in program history to reach the 1,000-point milestone for her career with a basket in the final minute last Friday at Drake and currently ranks 15th in program history with 1,035 career points.
- Hales reached the mark thanks to her consistency, as she has played in all 115 Valpo games since she stepped on campus. She has seen her scoring average go up year by year and is averaging a team-best 12.7 points/game this year.
- Hales also ranks among Valpo's all-time best in a pair of shooting categories, as she sits second in free throw pct. (.862) and tied for fourth in 3-point pct. (.373).
- In the MVC record book, which will only count years played in the Valley, Hales currently ranks fifth all-time in free throw pct. (165-of-188; .878).



Contact: AARON LEAVITT Aaron.Leavitt@valpo.edu

Office: 219.464.6953 Cell: 219.476.6680 www.valpoathletics.com

Valpo Sports Media Relations Athletics-Recreation Center 1009 Union Street Valparaiso IN 46383

A Helping Hand

- Sophomore point guard Shay Frederick handed out eight assists in Thursday's win over Evansville to match her career best in the category for a third time.
- Frederick is currently tied for second among MVC players with 4.5 assists/game and owns an assist rate of 33.3%, good for 40th nationally.
- The sophomore has led Valpo in assists in 15 of its 21 games this season.
- Given her current average, Frederick is on pace to crack Valpo's single-season top-10 chart in the category.

Getting It Done With Defense

- The effort on the defensive end, especially over the final three quarters, helped lift Valpo to its win over Evansville last time out.
- After surrendering 21 first quarter points, Valpo allowed the Purple Aces to score just 33 points over the final three quarters.
- Evansville's 54 points were the fewest the Crusaders have allowed in MVC play this year.
- Valpo surrendered a season-low nine 2-pointers to the Purple Aces.
- Valpo forced 20 Evansville turnovers which it turned into 22 points, the 11th time this season the Brown and Gold have forced at least 20 turnovers in a game.

Gotta Hit the Twos

- So far this season, Valpo's 2-point percentage has been a strong indicator of whether it will emerge victorious or not from any given ballgame.
- In 12 wins this year, Valpo is shooting at a 56.3% clip from inside the arc.
- Meanwhile, in its nine losses, Valpo is shooting just 40.1% from 2-point range.
- The difference has been even more pronounced in MVC play, as Valpo has hit 58.9% of its 2-point attempts in its four Valley wins versus maintaining its 40.1% clip over its six losses.
- Last time out against Evansville was an anomaly, however, as Valpo shot just 8-for-19 (42.1%) from inside the arc. It was the team's worst 2-point percentage in a win this year and just the second time in its 12 wins it's been under 50% inside the arc.

Starters, Assemble

- Valpo has trotted out the same starting five through each of its first 19 games of the season: Shay Frederick, Carie Weinman, Grace Hales, Addison Stoller and Caitlin Morrison.
- Hales and Stoller were regular starters a season ago, while Frederick joined the starting lineup midway through last year. Morrison was a regular starter each of her first two years as well before missing last season due to injury.
- Within MVC play, the quintet has played 138:52 together and has out-scored the opposition 259-238 (74.6-68.6 per 40 minutes). That includes a 33-30 advantage in 17:58 of playing time together against Missouri State, and a 24-23 edge in 12:42 together at Drake.
- Valpo has never had a season where the same five players started every single game. The 2007-08, 1997-98 and 1983-84 Valpo squads had four players who started every game of the season.
- All five starters scored in double figures in the game at UNI, the first time that has happened for Valpo this season.

Thievery

- One area in which Valpo has been consistent all year long has been coming up with steals on the defensive end.
- Valpo has recorded at least six steals in all but one game this season and is averaging an MVC-best 10.4 steals/game, good for 26th nationally.
- The team is currently on pace to finish with its highest single-season steals total in nearly two decades.
- Valpo took the thefts to another level in the win at Evansville.
- The Brown and Gold recorded 21 steals in the win over the Purple Aces, tied

for the seventh-most in a single game in MVC history.

- 21 steals also is tied for 10th-most in a single game in program history and matches the most in a single game since 1995.

What A Rally

- The 13-point comeback in the fourth quarter against Loyola was Valpo's largest final-quarter rally since the women's game moved to four quarters.
- Ironically, the last time Valpo rallied from that kind of deficit within the game's final 10 minutes came at Loyola on Feb. 17, 2011. The Crusaders trailed that day by 14 points with 8:45 to play (and later 8 points with 2:45 to play) and went on to a 72-68 victory.
- Valpo's largest deficit in the win over the Ramblers was a 14-point deficit late in the third quarter, the largest deficit it has come at any point in a game to win since rallying from down 15 for a 67-59 win at Youngstown State on Jan. 12, 2013.
- It was the second rally of that type this year for Valpo, as in non-conference play against BGSU, it trailed by 12 in the fourth quarter and by 8 with 3:30 to play before coming back to force overtime and eventually win.
- Last time out against Evansville, Valpo recovered from a double-figure deficit to win for the third time this year, but this deficit came early in the second quarter, as Valpo trailed 27-16 with 7:52 to play in the first half.

Streak Comes to a Close

- The MVC-opening loss to Southern Illinois snapped Valpo's seven-game winning streak, just the seventh-such winning streak in program history and the first since 2002.
- It was the team's first loss since Nov. 21, a span of 43 days. Along the way, Valpo posted a perfect 5-0 record in December just the third perfect month in program history.
- This year's squad just missed matching the 1991-92 team for the most wins before suffering its fourth loss of the season the 1991-92 team started 9-3 before dropping its fourth game.

Best Pre-Conference Mark

- With its win Dec. 30 at Eastern Illinois, Valpo closed pre-conference play with an 8-3 record, setting a new program standard for the best winning percentage before the start of conference action.
- The 2001-02 team held the previous best winning percentage in pre-conference play, going 9-4 before opening Mid-Continent Conference action.

Avenging Defeats

- Valpo took full advantage of the chances it had this year to avenge defeats from last season's non-conference slate.
- Six games on this year's non-conference schedule were against teams the Crusaders lost to last year, and Valpo went 5-1 in those games defeating North Dakota State, Bowling Green, Toledo, UIC and Morehead State, while dropping a two-point decision at North Dakota.
- Valpo improved its scoring margin in those six contests by an average of 14.7 points/game.

Non-Conference Challenges

- Valpo tested itself in the non-conference schedule with four matchups against programs which appeared in the postseason a year ago.
- Valpo opened the season against Ohio State (WNIT) and also played at Northwestern, a WNIT finalist, in the early going.
- Valpo's pre-Thanksgiving win at Toledo came against a program which also advanced to the second round of the 2019 WNIT, and most recently, the Brown and Gold defeated Morehead State, which also was a second round WNIT team last year.



Contact: AARON LEAVITT Aaron.Leavitt@valpo.edu

Office: 219.464.6953 Cell: 219.476.6680 www.valpoathletics.com Valpo Sports Media Relations Athletics-Recreation Center 1009 Union Street Valparaiso IN 46383

- The four contests against postseason teams from a season ago set the stage for an MVC slate which features two matchups apiece against three postseason teams last year: Missouri State (NCAA Sweet 16), Drake (NCAA) and UNI (WNIT).

From Way Downtown

- Valpo showcased a new style of play a year ago in the first season under head coach Mary Evans, smashing program records offensively.
- The 2018-19 squad set a single-season record with 276 3-pointers made, shattering the previous mark of 224 shared by the 1991-92 and 2007-08 Valpo teams and moving into seventh place in a single season in MVC history.
- Last year's team also established a new watermark with 837 3-point attempts, roaring past the previous record of 676 held by the 1991-92 squad.
- The 2018-19 team boasts two of the top-five games in program history in 3-pointers made, including a record-tying 17 on Dec. 21, 2018 versus BGSU.
- Last year's squad also holds five of the top-six games in terms of 3-pointers attempted, highlighted by a record-setting 44 tries from downtown on Feb. 8, 2019 against Drake.
- Looking at advanced metrics, Valpo ranked seventh nationally in 3-point rate (41.0%) the percentage of all scoring attempts that are 3-point attempts and eighth nationally in percentage of points from 3-point attempts (40.5%).
- It was a balanced effort from beyond the arc as well, as no one player had more than 58 triples on the year. Seven different players attempted at least two 3-pointers/game, with three of those seven trying at least four triples per contest.

What's Back

- Six letterwinners from last year's team return for Valpo in 2019-20.
- Included among the six returning letterwinners are a trio of full-time starters: senior Grace Hales, redshirt junior Addison Stoller and junior Ella Ellenson.
- Sophomore Shay Frederick started each of the last 13 games last year as well en route to MVC All-Freshman Team accolades, while senior Maya Meredith and sophomore Ilysse Pitts also return.
- In all, Valpo returns 64.0% of its minutes played, 64.4% of its scoring and 72.3% of its rebounding from last year's squad.

Returning Wounded

- Valpo has three players on this year's roster who were on the team last year, but missed the entirety of last season due to injury.
- The trio includes redshirt juniors Caitlin Morrison and Marlee Profitt, and redshirt sophomore Nicole Konieczny.
- Morrison and Profitt returned to action in the season opener against Ohio State, with Morrison earning the start in her first game in over a year.
- In addition, a pair of injured Crusaders from a season ago are still on the bench, but not in a playing capacity: Hannah Schaub, who missed the last 13 games of the year, decided to forego her final season of eligibility and is serving as a graduate manager, while Taylor Richards has transitioned into a role as a student assistant after two seasons on the active roster.

What's New

- Five newcomers round out the Valpo roster this year.
- Graduate transfer Alexis Cowan joined the program with one year of eligibility after spending two seasons at Florida Atlantic, including a medical redshirt last year.
- A pair of transfers from Denver reunited on the court this season. Redshirt sophomore Carie Weinman is eligible after transferring in the summer of 2018 and sitting out last year, while junior Grace White is immediately eligible after transferring in May of 2019 and receiving a waiver from the NCAA.
- Two true freshmen round out the Valpo roster: St. Charles, Ill. native Zoe MacKay Zacker, who rejoins prep teammate Ilysse Pitts, and Coopersville, Mich. native Cara VanKempen.

Grace Hales

- Hales led all players with 20 points last time out in the win over Evansville, going 6-of-9 from 3-point range to set a career high for 3-pointers made.
- Hales posted 15 points (3-4 3PT) and six rebounds at UNI.
- Hales reached the 1,000-point milestone for her career as she paced Valpo with 15 points at Drake.
- Hales tallied 14 points (5-7 FG; 2-4 3PT) in the win at Indiana State.
- Hales went 5-for-6 from 3-point range for a team-high 17 points against MSU, in the process cracking Valpo's top-20 for career points scored.
- Hales set a career high with 25 points (7-13 FG; 4-8 3PT; 7-7 FT) and grabbed six rebounds as well in the win at EIU.
- Hales led Valpo with 17 points in the win at UDM, including connecting on all four of her 2-point attempts.
- Hales scored 21 points (7-10 FG; 7-7 FT), including a key 3-point play in the final minute of overtime, and grabbed seven rebounds in the win over BGSU.
- Hales nearly posted a double-double in the win at NDSU, tying a career high with nine rebounds and scoring 14 points.
- Hales became a full-time starter last season after playing off the bench her first two years, ranking third on the team with 10.9 ppg.
- Hales scored in double figures 19 times, including three efforts of 20+ points.
- Hales led Valpo with a .377 3-point percentage in 2018-19.

Maya Meredith

- Meredith scored a basket, grabbed a rebound and tallied a steal last time out in the win over Evansville.
- Meredith scored five points at Drake, making a pair of field goals.
- Meredith knocked down a 3-pointer in the win at Indiana State.
- Meredith tied her career high with three steals and scored two points as well in the win at UIC.
- Meredith tallied two points, one rebound and one steal in six minutes off the bench in the season opener versus Ohio State.
- Meredith battled through injuries last year to appear in 16 games off the bench.
- Meredith set Valpo's single-game record for assists on Dec. 15, 2017 against IU Northwest, dishing out 16 assists.

Alexis Cowan

- Cowan knocked down a free throw and also tallied an assist and a steal last time out in the win over Evansville.
- Cowan made her first appearance since the season opener Jan. 31 at Drake, blocking a shot.
- Cowan made her Valpo debut and appeared in a competitive game for the first time since Feb. 25, 2018 in the season opener versus Ohio State.
- Cowan joined the Valpo program this year as a graduate transfer from FAU.
- Cowan was a medical redshirt last year at FAU after appearing in 17 games for the Owls as a junior in 2017-18, averaging 4.2 ppg.
- Cowan was an NJCAA Division I Third Team All-American as a sophomore at State Fair C.C. in 2016-17, ranking second nationally as she connected at a 50% clip from 3-point range.

Addison Stoller

- Stoller posted 16 points, including a perfect 3-for-3 mark from deep, and led Valpo with seven points and three steals last time out in the win over Evansville.
- Stoller scored 13 points, including a 6-of-6 effort at the foul line, tied for game-high honors with seven rebounds and matched her career high with four assists at UNI.
- Stoller scored 11 of her 13 points in the first quarter at Drake.
- Stoller posted 11 points, a team-high eight rebounds, four assists and three steals in the come-from-behind win over Loyola.
- Stoller scored a game-high 16 points (6-8 FG; 2-2 3PT) and tied for game-high honors with five rebounds in the win at Indiana State.
- Stoller tallied 13 points and led Valpo with six rebounds versus MSU.
- Stoller led all players with 18 points in the win over Morehead State (5-8 FG; 7-8 FT) and also tied for team-high honors with four boards.
- Stoller scored 13 points and tied for game-high honors with seven rebounds five of which were offensive in the win at UDM.
- Stoller led all players and was one point off her career high with 23 points at North Dakota, while also grabbing nine rebounds six offensive.



Contact: AARON LEAVITT Aaron.Leavitt@valpo.edu Office: 219.464.6953 Cell: 219.476.6680 www.valpoathletics.com Valpo Sports Media Relations Athletics-Recreation Center 1009 Union Street Valparaiso IN 46383

- Stoller scored a game-high 21 points in the win over NDSU, including three 3-pointers (3-for-5) to tie a career high.
- Stoller opened the season with an 11-point, six-rebound effort against Ohio State Nov. 10, leading Valpo in both categories.
- Stoller took a giant step forward as a redshirt sophomore last year, leading Valpo in scoring (12.8 ppg), rebounding (6.6 rpg) and steals (67).
- Stoller's 67 steals were the most by a Valpo player since 2012 and ranked third in the MVC.
- Stoller connected on 109 free throws last season, eighth-most in a single year in program history.
- Stoller scored in double figures 22 times, including six 20+-point efforts, and grabbed double-digit rebounds on five occasions.

Ella Ellenson

- Ellenson registered six points and three rebounds at Drake.
- Ellenson scored a season-high 10 points in the win at Evansville, going 3-of-3 from the floor, including a pair of 3-pointers.
- Ellenson finished with six points and a pair of assists in the win over CSU.
- Ellenson connected on a key 3-pointer to open the scoring in overtime and give Valpo the lead for good in the win over BGSU.
- Ellenson tallied six points at North Dakota.
- Ellenson averaged 6.2 points and 3.4 rebounds per game as a sophomore in 2018-19, starting 29 of Valpo's 32 games.
- Ellenson paced Valpo defensively with 38 blocked shots.
- Ellenson scored in double figures seven times as a sophomore, including a career-high 16 points against Evansville on Jan. 20, 2019.

Caitlin Morrison

- Morrison tallied 12 points and matched her career high with six blocked shots at UNI.
- Morrison notched 10 points at Drake.
- Morrison scored 13 points (5-8 FG; 3-6 3PT) in the come-from-behind win over Loyola and added three steals as well.
- Morrison surpassed her career best for the second time in MVC play with a teamhigh 15 points against Bradley.
- Morrison hit a pair of 3-pointers and finished with eight points and four rebounds against Illinois State.
- Morrison set a career best against MSU with 13 points, including a 3-for-6 effort from the 3-point line.
- Morrison enjoyed a career game in the win over CSU, matching her then-career high with 11 points (5-7 FG) and tying a career high with four steals.
- Morrison also blocked a career-best six shots in the win over the Cougars, tied for the third-most in a single game in program history.
- Morrison returns to action for Valpo this year after missing the entirety of the 2018-19 season due to injury.
- Morrison blocked 39 shots as a sophomore in 2017-18, tenth-most in a single season in program history.
- Morrison averaged 4.5 points and 4.3 rebounds per game over her first two years.

Marlee Profit

- Profitt smashed her previous career best in the win over CSU, going 7-of-8 from the floor for 17 points while also grabbing a season-high eight rebounds.
- Profitt posted eight points on 4-of-5 shooting from the floor and also nabbed three boards in the win over Morehead State.
- Profitt chipped in seven points and five rebounds in the win over UIC.
- Profitt scored a pair of key baskets on consecutive possessions in the final three minutes in the win at Toledo, extending a two-point lead to six points.
- Profitt matched her D-I high with 10 points at Northwestern, going 3-3 from the field and 3-4 from the foul line.
- Profitt returns for Valpo in 2019-20 after missing the etnire 2018-19 campaign due to injury.
- Profitt averaged 3.9 points and 3.4 rebounds off the bench in 2017-18.

Grace White

- White scored in double figures with 10 points and five rebounds versus SIU.
- White exploded with 20 points (6-8 FG; 4-6 3PT; 4-4 FT), 10 rebounds and seven assists in the win at EIU.

- White posted Valpo's first double-double of the season and was the first player with a 20/10/7 line or better since January 2008.
- White scored 11 points and grabbed six rebounds in the win over CSU.
- White scored all six of her points in the final two minutes of regulation and overtime in the win over BGSU, including the game-tying 3-point play with 20 seconds remaining, and also led Valpo with eight rebounds.
- White led Valpo with 15 points (5-8 FG) at Northwestern.
- White debuted for Valpo with seven points and five rebounds in 22 minutes against Ohio State.
- White is immediately eligible to play this season after transferring from Denver in May of this year and receiving a waiver from the NCAA.
- White appeared in 60 games over her two seasons at Denver, scoring a career-best 25 points as a sophomore against Lamar.
- White is a Native American and a member of the Ojibwe tribe. She is the first member of her home tribe to play Division I athletics.

Shay Frederick

- Frederick tied a career high with eight assists last time out in the win over Evansville and added 15 points and five rebounds as well.
- Frederick scored all 11 of her points in the fourth quarter and also handed out a game-high seven assists at UNI.
- Frederick scored Valpo's final seven points in a span of 14.5 seconds, including the game-winning 3-point play with 5.2 seconds remaining, to cap the epic comefrom-behind win over Loyola.
- Frederick scored 14 fourth-quarter points in the win over the Ramblers to cap a 21-point night, tying her career high. She also matched a career best with six rebounds and handed out five assists in the win.
- Frederick scored 12 points and dished out five assists without a turnover against Illinois State.
- Frederick set a career high with seven baskets, scoring 18 points, and matched a career best with six steals in the win at Evansville.
- Frederick scored 13 points (5-6 FG) and led all players with five assists against just one turnover in the win at Indiana State.
- Frederick totaled 10 points, four rebounds, three assists and a season-high five steals against MSU.
- Frederick matched a career high with eight assists in the win over Morehead State and also tallied three steals.
- Frederick led all players with 15 points in the win over UIC.
- Frederick scored all 13 of her points in the first quarter and dished out a game-best five assists in the win at UDM.
- Frederick tied for team-high honors and matched her career high with 21 points in the win over BGSU, going 13-of-14 from the foul line, and added a team-high six assists.
- Frederick was named to the MVC All-Freshman Team as a rookie in 2018-19.
- Frederick started each of the last 13 games of her freshman season, averaging 7.9 ppg and dishing out a team-high 106 assists.
- Frederick scored in double figures 11 times, highlighted by a 21-point effort against Bradley on Feb. 1, 2019.

Ilysse Pitts

- Pitts tied for game-high honors with five assists in the win at Evansville.
- Pitts registered five points, five rebounds and three assists in the win at EIU.
- Pitts notched seven points, four rebounds and three steals in the win over CSU.
- Pitts set a career high with five steals in the win over UIC.
- Pitts tallied seven points and five rebounds in the win at Toledo.
- Pitts averaged 3.0 points and 2.4 rebounds in 14.9 minutes per game of action off the bench as a freshman in 2018-19 and added 32 steals.
- Pitts scored in double figures twice as a rookie.

Carie Weinman

- Weinman notched 15 points last time out in the win over Evansville.
- Weinman came up one point shy of her season high, leading all players with 19 points at UNI.
- Weinman hit three 3-pointers as part of a 12-point night and also led all players with four steals against Illinois State.
- Weinman earned her second MVC Newcomer of the Week accolade Jan. 13 for her performances against UE and INS.



Contact: AARON LEAVITT Aaron.Leavitt@valpo.edu **Office:** 219.464.6953 **Cell:** 219.476.6680 www.valpoathletics.com

Valpo Sports Media Relations Athletics-Recreation Center 1009 Union Street Valparaiso IN 46383

- Weinman scored a game-high 19 points (7-11 FG; 4-7 3PT) and set a career best with six steals in the win at Evansville.
- Weinman scored nine points (4-6 FG) and pulled down four rebounds in the win at Indiana State..
- Weinman was named MVC Newcomer of the Week after leading Valpo with 20 points in the win at Toledo.
- Weinman connected on 6-of-8 from the 3-point line in that game, tied for the sixth-best single-game 3-point percentage (minimum 7 attempts) in program history and the best percentage by a Valpo player since 2011.
- Weinman poured in 18 points, including 4-of-8 from 3-point range, in the win over BGSU.
- Weinman is eligible for Valpo this season after sitting out last year following her transfer from Denver.
- Weinman averaged 6.4 ppg and hit at a 44% clip from 3-point range in her lone season with the Pioneers.
- Weinman tallied 34 points against Northern Arizona on Dec. 3, 2017, the fourth highest single-game output in Denver program history.

Cara VanKempen

- VanKempen knocked down both her 3-point attempts, grabbed four rebounds and came up with a pair of steals in the win at Evansville.
- VanKempen was perfect shooting in a seven-point effort in the win over CSU, going 2-for-2 from the floor and from the foul line.
- VanKempen notched a season-high five rebounds in the win over UIC.
- VanKempen played 18 minutes in the second half and overtime, knocking down 3-of-4 from behind the arc for nine points and four rebounds in the win over BGSU.
- VanKempen saw 11 minutes of action in her collegiate debut against Ohio State, picking up a steal.
- VanKempen joins the Valpo program this year after a four-year career at Coopersville [Mich.] H.S.
- VanKempen earned Honorable Mention All-State honors each of the last two years and was a three-time All-Conference recipient.

Zoe MacKay Zacker

- MacKay Zacker hit a pair of free throws in five minutes of action at Drake.
- MacKay Zacker drew the critical charge with 12 seconds to play against Loyola, returning the ball to the Crusaders for a chance to take the lead, and also deflected the Ramblers' inbounds pass with 5.2 seconds remaining.
- MacKay Zacker scored a basket and came up with two steals in the win over CSU.
- MacKay Zacker made her collegiate debut at UDM, scoring on her first career shot attempt.
- MacKay Zacker comes to Valpo this year from Montini Catholic [Ill.] H.S., where she was prep teammates with Ilysse Pitts.
- Mackay Zacker was an All-Conference honoree as a senior, helping to lead Montini to a division title.

Superlatives

Double-Digit Scoring:

Valpo - 56 (Hales-14; Stoller-13; Frederick-10; Morrison-6; Weinman-6; White-4; Profitt-2; Ellenson-1)

Opponents - 60

Double-Digit Rebounding:

Valpo - 1 (White-1) Opponents - 7

Double-Digit Assists:

Valpo - 0 Opponents - 0

Double Doubles:

Valpo - 1 (White-1) Opponents - 4

Valpo When					
20	019-20	Under Evans		2019-20	Under Evans
Playing at home	6-4	10-15	Outrebounding opponents	3-0	5-2
Playing on the road	6-4	8-16	Outrebounded by opponents	9-9	15-31
Playing at a neutral site	0-1	2-2		12.0	20.0
			Outscoring opponents	12-0	20-0
Playing at night (5 p.m. or later local)	7-4	10-17	Outscored by opponents	0-9	0-33
Playing during the day (noon-4:59 p.m.)	4-5	9-15	Better FG% than opponents	11-3	16-3
Playing during the morning (before noon)	1-0	1-1	Worse FG% than opponents	1-6	3-30
			•		
Leading at halftime	8-1	15-9	Better FT% than opponents	12-6	18-21
Tied at halftime	0-0	0-1	Worse FT% than opponents	0-3	2-12
Trailing at halftime	4-8	5-22	T (1	10.5	14.20
Playing overtime	1-0	1-1	Fewer turnovers than opponents	10-5 2-3	14-20
			More turnovers than opponents	2-3	6-11
Playing in November	3-3	5-8	Scoring 80 or more points	3-0	5-1
Playing in December	5-0	7-3	Scoring 80 or more points Scoring 70-79 points	4-1	8-3
Playing in January	3-5	4-11	Scoring 60-69 points	4-5	6-12
Playing in February	1-1	2-9	Scoring less than 60 points	1-3	1-17
Playing in March	0-0	2-2			
, ,			Opponents score 80 or more points	1-3	1-11
Playing on Sunday	3-5	5-15	Opponents score 70-79 points	0-3	5-11
Playing on Monday	1-0	1-1	Opponents score 60-69 points	3-3 8-0	5-9
Playing on Tuesday	1-0	1-0	Opponents score less than 60 points	8-0	9-2
Playing on Wednesday	1-0	2-2	Game decided by 5 points or less	3-1	8-4
Playing on Thursday	2-1	4-2	Game decided by 6-10 points	1-1	3-8
Playing on Friday	3-3	4-12	Game decided by 11-15 points	2-3	2-6
Playing on Saturday	1-0	3-1	Game decided by more than 15 points	6-4	7-15
, ,					



Contact: AARON LEAVITT Aaron.Leavitt@valpo.edu Office: 219.464.6953 Cell: 219.476.6680 www.valpoathletics.com

Valpo Sports Media Relations Athletics-Recreation Center 1009 Union Street Valparaiso IN 46383



Mary Evans

Head Coach 2nd Season * Georgia Southern, 2000 20-33 overall and at Valpo

Mary Evans completed her first year as the head coach of the Valparaiso University women's basketball program in 2018-19.

In her first season at the helm, Evans' impact was immediately clear. She led Valpo to its best 3-point shooting season in program history as the team shattered the program record for made 3s in a season with 276, breaking the previous mark of 224 that had stood since 1991-92. Not only did the 3-point barrage set school history, but it cracked the Missouri Valley Conference record book. The team's total number of made 3s was the seventh-most in the rich history of The Valley.

Valpo finished in the top-25 nationally by averaging 8.6 made 3-pointers per game and ranked 20th in the nation in total made 3-pointers.

Entering the 2018-19 season, Valpo had made 13 or more 3s in a game 17 times in the entire history of the program. That feat occurred six times in Evans' first season alone. Valpo had 15+ 3s in a game only three times in program history before Evans took over and reached that mark twice in her first season. One of those games with 15+ made 3s came on Dec. 21 vs. Bowling Green, when the squad swished 17 triples to match a single-game program record that had stood since 2004.

Under Evans' guidance, Valpo had two 400-point scorers in the same season for the first time since 2007-08 in 2018-19 as Addison Stoller and Meredith Hamlet each surpassed that mark. Stoller joined Dani Franklin and Tabitha Gerardot as the only Valpo players in a decade's time with 400+ points and 200+ rebounds in the same season. Stoller had the most steals by a Valpo player since 2011-12 with 67 and the most made free throws by a Valpo individual since 2007 with 109.

Evans instructed a Missouri Valley Conference All-Freshman Team honoree in her first season as Shay Frederick became the first Valpo player to garner that recognition in The Valley and the first to do so in any conference since Meredith Hamlet was a member of the 2015-16 Horizon League All-Freshman Team.

Evans, who spent five seasons as an assistant coach at Ohio University before coming to Valpo, became the eighth head coach in program history on April 13, 2018. She brought 15 years of Division I experience with her to Northwest Indiana.

During her time on Ohio's staff under head coach Bob Boldon, Evans helped the Bobcats to three seasons of 22 wins or more, three postseason appearances and three Top 75 RPI finishes. The 2014-15 team established a school record with 27 wins, a 21-win improvement from two years earlier and an 18-win improvement from the previous season. The Bobcats won the 2014-15 MAC regular season and tournament titles and reached the NCAA Tournament.

Evans spent the 2012-13 season at Youngstown State University, where she helped the Penguins to a 23-10 record and a first-round win at Indiana State in the Women's National Invitation Tournament (WNIT). She has also coached at Georgia Southern University (2007-2012), the University of South Carolina, Aiken (2005-2007) and Seton Hall University (2001-2005).

The five-year stint at Georgia Southern provided Evans with the opportunity to work at her alma mater. She helped guide the 2009-10 team to a 19-12 record, the program's highest win total since 2002-03. During her time at Division II South Carolina, Aiken, Evans was an assistant coach and the recruiting coordinator, helping the program to its first 20-win season since 2001-02 in 2006-07.

At Seton Hall, Evans was on staff as the Pirates reached the WNIT in 2003-04 and 2004-05. She was the recruiting coordinator during the 2004-05 season.

At Aiken, Evans worked under Mike Brandt, who provided her with the opportunity to run the defense. When she returned to Georgia Southern under Rusty Cram, she was the offensive coach and had the chance to run practices. For six seasons prior to her appointment as Valpo head coach, she served on Boldon's staff, first at Youngstown State and then at Ohio.

Evans was a two-sport athlete at Georgia Southern, where she earned her Bachelor of Science degree in 2000. She won four letters in basketball (1995-1999) and three in soccer during her time as a collegiate athlete. A native of Summerville, S.C., Evans was inducted into the Summerville High School Hall of Fame in 2008. She and her husband Daryl have two children, Keegan Thomas and Zoe Mae.



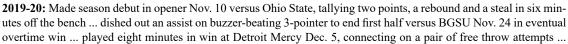
Contact: AARON LEAVITT Aaron.Leavitt@valpo.edu

Office: 219.464.6953 **Cell:** 219.476.6680 www.valpoathletics.com

Valpo Sports Media Relations Athletics-Recreation Center 1009 Union Street Valparaiso IN 46383

#0 Maya Meredith

Guard * 5'7" * Senior Indianapolis, Ind. Cathedral H.S.





made first field goal of the season and matched career best with three steals in 10 minutes of action in Dec. 15 win over UIC ... tallied two points, one rebound, one assist and a blocked shot without committing a turnover in 15 minutes in Dec. 28 win over Chicago State ... knocked down a 3-pointer late in win at Indiana State Jan. 10 ... handed out two assists and recorded a steal in Jan. 12 win at Evansville ... hit a pair of shots for a season-high five points at Drake Jan. 31 ... scored a basket and picked up a rebound and a steal Feb. 6 in win over Evansville.

2018-19: Played in 16 games and averaged 1.0 points, 0.7 assists and 1.1 rebounds... Appeared in the first three games of the season, then did not see action until Jan. 27 at Missouri State, when she knocked down a 3-pointer on her only field-goal attempt...Missed 15 games with an injury to her lower legs...Pulled down a career-high six rebounds on Feb. 28 at Bradley.

2017-18: Appeared in all 31 games and made six starts as a sophomore... Saw a significant uptick in playing time, averaging 16.1 minutes per game with 4.1 points per game, 1.7 rebounds per game and 2.4 assists per game. That came on the heels of a freshman season where she played just 9.1 minutes per game and averaged 1.5 points, 1.3 rebounds and 1.7 assists...Made her first career start on Dec. 15 against IU Northwest and broke the program record for assists in a single game with 16. In addition to shattering a mark that had stood since 1992, she became the 10th player in Missouri Valley Conference history to notch 16 or more assists in a game and the second player in the nation to do so that season...Scored in double figures for the third time in 2017-18 after not doing so at all in 2016-17 ago by posting 11 points on Dec. 18 at Eastern Illinois...Set a career-high with five rebounds on Dec. 31 at UNI, while reaching double figures for the fourth time this season with 10 points and matching career highs for made field goals (4) and made 3-pointers (2)...Had nine points on Feb. 2 at Bradley before fouling out for the first time in her career...Hit a buzzer-beater from nearly half court to send the Feb. 16 game against Southern Illinois to overtime. That shot was No. 9 on the next morning's SportsCenter Top 10...Had a career night in that Feb. 16 game against Southern Illinois, scoring a career-high 14 points while also setting career watermarks for field goals made (5) and steals (3)...Led the team with five assists in the first round of the MVC Tournament on March 8 vs. Loyola.

2016-17: Appeared in 28 games as a freshman at Valpo...Made her collegiate debut on Nov. 12 at Stetson, seeing three minutes of action...Scored the first point and pulled down the first rebound of her collegiate career on Nov. 16 at Chicago State...Made the first field goal of her collegiate career on Nov. 21 against IU Kokomo...Knocked down a 3-pointer for the first time in her collegiate career on Jan. 22 against Wright State...Posted a career-high seven points on Feb. 16 against Oakland.

Prep: Honorable mention all-state as a senior...Averaged 16.6 points, 5.6 assists, 4.4 rebounds, 3.2 steals and 2.0 blocks per game at Cathedral High School in Indianapolis... Surpassed the 1,000-point plateau in her final campaign with the Fighting Irish... Was elected First Team All-City, Most Outstanding Teammate and team Most Valuable Player.

Personal: Daughter of Donyell Sr. and Trena Meredith ...healthcare leadership major.

	CAREER HIGHS
Points	14, Southern Illinois (2/16/18)
Rebounds	6, at Bradley (2/28/19)
Assists	16, IU Northwest (12/15/17)
Steals	3, twice (M.R. 12/15/19)
Blocks	2, three times (M.R. 1/27/18)
FG Made	5, Southern Illinois (2/16/18)
3PT Made	2, three times (M.R. 2/16/17)
FT Made	4, at Eastern Illinois (12/18/17)

2019-20 SEASON HIGHS				
Points	5, at Drake (1/31/20)			
Rebounds	1, seven times (M.R. 2/6/20)			
Assists	2, at Evansville (1/12/20)			
Steals	3, UIC (12/15/19)			
Blocks	1, Chicago St. (12/28/19)			
FG Made	2, at Drake (1/31/20)			
3PT Made	1, at Indiana St. (1/10/20)			
FT Made	2, twice (M.R. 12/5/19)			



Contact: AARON LEAVITT Aaron.Leavitt@valpo.edu

Office: 219.464.6953 Cell: 219.476.6680 www.valpoathletics.com Valpo Sports Media Relations Athletics-Recreation Center 1009 Union Street Valparaiso IN 46383

#1 Grace White

Guard/Forward * 5'10" * Junior Redby, Minn. Red Lake H.S. (Denver)

Transfer from Denver; has immediate eligibility after receiving waiver from NCAA on Oct. 26.



2019-20: Made Valpo debut in season opener versus Ohio State Nov. 10 ... scored a pair of baskets in the opening five minutes en route to a final line of seven points and five rebounds in 22 minutes off the bench ... recorded eight points in 27 minutes off the bench Nov. 15 at North Dakota State ... registered five points and a season-high seven rebounds at North Dakota Nov. 17 ... led Valpo with 15 points in 20 minutes off the bench, going 5-of-8 from the field and 4-of-4 from the foul line, Nov. 21 at Northwestern ... scored all six of her points in the final two minutes of the fourth quarter and overtime, including the game-tying 3-point play with 20 seconds left in regulation, in overtime victory over BGSU Nov. 24 ... also led Valpo with a season-best eight rebounds against the Falcons ... notched nine points and a game-high eight rebounds in Nov. 27 win at Toledo ... scored eight points, grabbed four rebounds and led all players with four steals in win at Detroit Mercy Dec. 5 ... picked up seven points and three rebounds and blocked a pair of shots Dec. 17 in win over Morehead State ... tallied 11 points and six rebounds in Dec. 28 win versus Chicago State ... had all-around standout performance in Dec. 30 win at Eastern Illinois ... set season best with 20 points, pulled down career-high 10 rebounds and also set new career best with seven assists ... added two steals and two blocked shots as well ... went 6-of-8 from the floor, including 4-of-6 from 3-point range in the win over the Panthers ... 20/10/7 line made her the first Crusader to reach all three marks in the same game since January 2008 ... tallied 10 points and five rebounds Jan. 3 versus Southern Illinois ... finished with nine points, four rebounds, four assists and three steals Jan. 19 against Bradley ... nailed key 3-pointer in final minute of rally for win over Loyola Jan. 24, while also tallying four rebounds ... missed last three games due to injury.

2018-19 (Denver): Appeared in 31 games and averaged 16.4 minutes per game ... Scored 4.6 points per outing while averaging 4.2 rebounds... Shot 37.4 percent from the field and 28 percent from 3... Poured in a career-high 25 points against Lamar on Nov. 23... Scored in double figures twice ... Grabbed a season-best eight rebounds three times ... Knocked down a season-high four 3s on against Lamar on Nov. 23.

2017-18 (Denver): Played in 29 games with five starts while averaging 14.2 minutes per appearance...Shot 39.2 percent from the field and 37.5 percent from deep...Totaled 80 rebounds, 64 of which were on defense...Handed out 29 assists on the season... Scored 14 points on Jan. 2 vs. Utah Valley...Grabbed eight rebounds at Western Illinois on Jan. 24...Connected on a trio of 3s on two occasions – vs. North Dakota State on Jan. 13 and vs. Liberty on Dec. 19.

Prep: Won multiple letters in high school ... Scored over 2,400 career points... Played multiple positions during her prep career... Was named team MVP as a volleyball player... Played first base and shortstop in softball... Was a member of the National Honor Society and Student Council.

Personal: Daughter of Roger and Tara White ... majoring in psychology and communication ... comes from a Native American reservation and is the first person from her tribe to compete in Division I athletics.

2019-20 SEASON HIGHS				
20, at Eastern Illinois (12/30/19)				
10, at Eastern Illinois (12/30/19)				
7, at Eastern Illinois (12/30/19)				
4, at Detroit Mercy (12/5/19)				
2, four times (M.R. 1/10/20)				
6, at Eastern Illinois (12/30/19)				
4, at Eastern Illinois (12/30/19)				
4, three times (M.R. 12/30/19)				

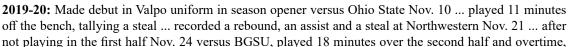


Contact: AARON LEAVITT Aaron.Leavitt@valpo.edu Office: 219.464.6953 Cell: 219.476.6680 www.valpoathletics.com

Valpo Sports Media Relations Athletics-Recreation Center 1009 Union Street Valparaiso IN 46383

#2 Cara VanKempen

Guard/Forward * 6'0" * Freshman Coopersville, Mich. Coopersville H.S.





knocking down three 3-pointers (3-of-4) and grabbing four rebounds to help Valpo to come-from-behind win ... tallied two points and two rebounds in Dec. 5 win at Detroit Mercy ... set season high with five rebounds in win over UIC Dec. 15 ... scored seven points, hitting both her field goal attempts and going 2-of-2 from the foul line, in Dec. 28 win over Chicago State ... hit her only shot attempt for two points in Jan. 10 win at Indiana State ... hit both of her 3-point attempts while also tallying four rebounds, an assist and two steals in win at Evansville Jan. 12 ... hit 3-pointer in win over Loyola Jan. 24.

Prep: A four-year letterwinner at Coopersville H.S. ... an Honorable Mention All-State selection by the Detroit Free Press, the Detroit News and the Associated Press as a senior ... also earned Honorable Mention All-State notice from the Free Press as a junior ... selected to play in Addix Bank Champions Classic, featuring the top seniors from the greater Grand Rapids area ... a three-time All-Conference and two-time All-Area performer ... also played volleyball and competed in track and field.

Personal: Daughter of Pete and Bethany VanKempen ... undecided upon major.

2019-20	0 SEASON HIGHS
Points	9, Bowling Green (11/24/19)
Rebounds	5, UIC (12/15/19)
Assists	1, five times (M.R. 1/31/20)
Steals	2, at Evansville (1/12/20)
Blocks	1, three times (M.R. 1/19/20)
FG Made	3, Bowling Green (11/24/19)
3PT Made	3, Bowling Green (11/24/19)
FT Made	2, Chicago St. (12/28/19)



Contact: AARON LEAVITT Aaron.Leavitt@valpo.edu

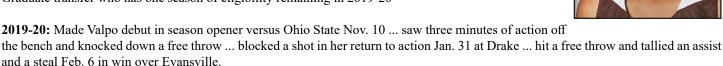
Office: 219.464.6953 **Cell:** 219.476.6680 www.valpoathletics.com

Valpo Sports Media Relations Athletics-Recreation Center 1009 Union Street Valparaiso IN 46383

#3 Alexis Cowan

Guard * 5'7" * R-Senior Bolingbrook, III. Auburn H.S. (Florida Atlantic/State Fair C.C.)

Graduate transfer who has one season of eligibility remaining in 2019-20



Florida Atlantic: Missed the entirety of the 2018-19 campaign due to injury ... appeared in 17 games as a junior in 2017-18, making a pair of starts while averaging 4.2 points and 2.8 rebounds per game ... scored in double figures twice for the Owls, recording 11 points against Rice and a season-best 15 points in a win over Southern Miss.

State Fair C.C.: An NJCAA Division I Third Team All-American as a sophomore in 2016-17 ... earned First Team All-Region and First Team All-Conference honors as she led the Roadrunners to 19 wins, scoring a team-high 12.4 points per game ... connected at a 50% clip from the 3-point line as a sophomore, ranking second nationally in the category ... as a freshman in 2015-16, averaged 7.7 points and 4.6 rebounds per game for a State Fair squad which won a regional title and advanced to the district championship game.

Prep: Earned All-Conference honors and was named team MVP ... chosen as an All-Star to compete in the Rising Stars Classic.

Personal: Enrolled in sports administration master's program at Valpo after earning bachelor's degree in sociology from FAU ... daughter of Karen and Michael Cowan.

A	

2019-20 SEASON HIGHS		
Points	1, twice (M.R. 2/6/20)	
Rebounds		
Assists	1, Evansville (2/6/20)	
Steals	1, Evansville (2/6/20)	
Blocks	1, at Drake (1/31/20)	
FG Made		
3PT Made		
FT Made	1, twice (M.R. 2/6/20)	

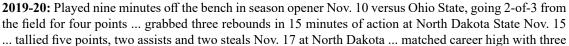


Contact: AARON LEAVITT Aaron.Leavitt@valpo.edu **Office:** 219.464.6953 **Cell:** 219.476.6680 www.valpoathletics.com

Valpo Sports Media Relations Athletics-Recreation Center 1009 Union Street Valparaiso IN 46383

#4 Ilysse Pitts

Guard * 5'7" * Sophomore Aurora, III. Montini Catholic H.S.





steals Nov. 21 at Northwestern ... also tied for team-high honors with four assists and added three points and three rebounds against the Wildcats ... finished with seven points and five rebounds in 20 minutes off the bench in Nov. 27 win at Toledo ... notched two assists and two steals Dec. 5 in win at Detroit Mercy ... set career best with a Valpo season-high five steals in victory over UIC Dec. 15 ... dished out pair of assists in Dec. 17 win over Morehead State ... registered seven points, four rebounds, three steals and two assists in win over Chicago State Dec. 28 ... tallied five points and three assists Dec. 30 in win at Eastern Illinois, also matching season best with five rebounds ... knocked down key 3-pointer to break tie late in the 3rd quarter and jump-start a 23-0 run ... tied for team-high honors with five assists and added two points, two rebounds and two steals in Jan. 12 win at Evansville ... registered two rebounds, two assists and two steals Feb. 2 at UNI ... notched four rebounds and three assists in win over Evansville Feb. 6.

2018-19: Appeared in 31 of the team's 32 games and averaged 3.0 points and 2.4 rebounds while dishing out 25 assists as a true freshman... Burst onto the scene on Nov. 16 at Morehead State with 10 points on 3-of-3 shooting, her first career double-figure scoring output. Followed that by chipping in seven points on Nov. 17 vs. St. Francis Brooklyn... Matched a career high with 10 points while establishing a personal best with eight rebounds on Dec. 16 vs. North Dakota State... Dished out a career-high six assists while scoring eight points and matching a career best with three steals on Jan. 13 at Drake.

Prep: Four-year letter winner... Averaged 12.5 points, 4.5 assists, 3.9 rebounds and 3.5 steals as a senior... Led her team to a state runner-up finish in 2018... Averaged 8.7 points, 2.9 rebounds, 3.3 assists and 3.1 steals as a junior Helped Montini Catholic to a 33-2 overall record as the Broncos finished in third place in the 2017 IHSA 4A state tournament... Team also finished third in the 3A state tournament in 2015... Earned MVP honors at the Chicagoland Invitational Showcase in 2016 after pouring in 20 points in a game... Earned academic all-conference honors all four years and was a four-year honor roll member.

Personal: Majoring in exercise science ... daughter of Ivan and Denise Pitts.

	CAREER HIGHS
Points	10, twice (M.R. 12/16/18)
Rebounds	8, North Dakota State (12/16/18)
Assists	6, at Drake (1/13/19)
Steals	5, UIC (12/15/19)
Blocks	1, four times (M.R. 1/12/20)
FG Made	3, six times (M.R. 3/3/19)
3PT Made	2, at Drake (1/13/19)
FT Made	3, four times (M.R. 11/27/19)

2019-20 SEASON HIGHS				
Points	7, twice (M.R. 12/28/19)			
Rebounds	5, twice (M.R. 12/30/19)			
Assists	5, at Evansville (1/12/20)			
Steals	5, UIC (12/15/19)			
Blocks	1, at Evansville (1/12/20)			
FG Made	2, three times (M.R. 12/28/19)			
3PT Made	1, three times (M.R. 12/30/19)			
FT Made	3, twice (M.R. 11/27/19)			



Contact: AARON LEAVITT Aaron.Leavitt@valpo.edu

Office: 219.464.6953 Cell: 219.476.6680 www.valpoathletics.com Valpo Sports Media Relations Athletics-Recreation Center 1009 Union Street Valparaiso IN 46383

#5 Shay Frederick

Guard * 5'7" * Sophomore Greenville, Wis. Hortonville H.S.

2018-19 MVC All-Freshman Team 2018-19 Valparaiso University Female Newcomer of the Year



2019-20: Played a team-high 35 minutes in season opener Nov. 10 versus Ohio State, tying for game-high honors with three assists ... also tallied four rebounds and two steals ... led all players with four assists Nov. 15 in win over North Dakota State and also chipped in seven points, four rebounds and three steals ... registered four steals at North Dakota Nov. 17 ... tied career high with six rebounds at Northwestern Nov. 21 ... tied for team-high honors and matched her career high with 21 points in the come-from-behind win over Bowling Green Nov. 24 ... did most of her damage from the foul line, going 13-for-14 from the stripe - tied for the fifth-most free throws made in a single game in program history ... also led all players with six assists in the win over the Falcons ... scored 13 of her 21 points in the fourth quarter and overtime ... scored six points and handed out a season-best seven assists in Nov. 27 win at Toledo ... scored all 13 of her points in Dec. 5 win at Detroit Mercy in the first quarter ... also dished out a game-best five assists in the win over the Titans ... led all players with 15 points Dec. 15 in win over UIC, including season-high three 3-pointers ... matched career high with eight assists and tallied three steals as well Dec. 17 in win over Morehead State ... scored five points Dec. 28 in win against Chicago State ... knocked down pair of 3-pointers for six points and handed out five assists against just one turnover in win at Eastern Illinois Dec. 30 ... racked up season-high five steals while also totaling 10 points, four rebounds and three assists Jan. 5 versus #21/19 Missouri State ... scored 13 points (5-6 FG) and handed out game-high five assists against just one turnover Jan. 10 in win at Indiana State ... made career-high seven shots from the field in scoring 18 points in Jan. 12 win at Evansville ... also tied for game-high honors with five assists and matched career best with six steals against the Purple Aces ... scored 12 points, including three 3-pointers, and handed out five assists without committing a turnover Jan. 17 against Illinois State ... notched seven points and seven assists versus just one turnover Jan. 19 against Bradley ... capped Valpo's epic rally for a win Jan. 24 against Loyola with seven points in the final 20 seconds, including game-winning 3-point play with 5.2 seconds to play ... finished the win over the Ramblers by matching her career highs with 21 points and six rebounds, while adding a team-best five assists as well ... tallied six points and three rebounds Jan. 31 at Drake ... scored all 11 of her points at UNI Feb. 2 in the fourth quarter and tallied a game-high seven assists as well as four rebounds ... matched career high with eight assists, scored 15 points and grabbed five rebounds in win over Evansville Feb. 6.

2018-19: Became the first Valpo player to garner MVC All-Freshman Team honors and the first to do so in any conference since Meredith Hamlet was a member of the 2015-16 Horizon League All-Freshman Team... Was named the Female Newcomer of the Year in Valpo Athletics at the end-of-year ARC Awards, as voted on by her peers... Appeared in all 32 games and made 13 starts for Valpo, averaging 7.9 points and 2.3 rebounds in 29.4 minutes while totaling a team-high 106 assists against just 43 turnovers... Had 49 steals to rank second on the team... Ranked sixth in The Valley and first among freshmen with 3.3 assists per game... Ranked 13th in the conference and fourth among freshmen with 1.5 steals per game... Ranked second in the MVC and first among freshmen with a 2.0 assist to turnover ratio... Played the most minutes per game of any freshman in the conference... Had a strong showing in her collegiate debut on Nov. 7 at UIC, filling up the stat sheet with seven points, three steals and a team-high four assists... After scoring 10 points on Nov. 16 at Morehead State, finished in double figures for the third time in four games on Nov. 17 vs. St. Francis Brooklyn. She racked up career highs in points (19), assists (5), made 3s (4), made field goals (5) and made free throws (5) while committing just one turnover... Became just the fourth Valpo player since the 2001-02 season to average double figures over the first five games of her freshman year by turning in 10.2 points per game through the first five games this season... Dished out a game-high six assists on Nov. 26 vs. Toledo, setting a career watermark... Went 5-of-7 from the field to score 12 points off the bench on Jan. 18 vs. Indiana State... Led all scorers on Jan. 27 at Missouri State with a 17-point performance that included a career-high six made field goals. She matched a personal best with four made triples while finishing two points shy of a career watermark... Made her first career start on Feb. 1 vs. Bradley and turned in career highs in points (21) and

Prep: Led Hortonville to its first state tournament final four appearance in 30 years as a junior and senior...Helped her team to back-to-back FVA conference championships as a freshman and sophomore... Won regional titles all four years and sectional championships in 2017 and 2018... Led the team in scoring and assists in each of her final three seasons... Fab Five (Preseason Top 5 Players for Northeast Wisconsin) as a sophomore, junior and senior... All-Area First-Team selection all four years... WBCA D2 All-State First Team as a junior and senior and honorable mention as a sophomore... Associated Press Third Team All-State as a senior and honorable mention as a junior... McDonald's All-American nominee... Finished as the school's all-time leader in scoring, assists, steals and 3-pointers (boys and girls)... Compiled 1,451 points, 403 assists, 205 steals and 282 made 3s... Averaged 16.7 points and 5.2 assists per game as a senior after scoring 16.5 points per contest as a junior... Voted the top shooter

CAREER HIGHS	
Points	21, three times (M.R. 1/24/20)
Rebounds	6, three times (M.R. 1/24/20)
Assists	8, three times (M.R. 2/6/20)
Steals	6, twice (M.R. 1/12/20)
Blocks	1, Indiana State (1/18/19)
FG Made	7, twice (M.R. 1/24/20)
3PT Made	4, four times (M.R. 2/1/19)
FT Made	13, Bowling Green (11/24/19)

in the state of Wisconsin... Selected to play in the WBCA 2018 Senior All-Star Game... Earned the US Marine Corp Distinguished Athlete Award at Hortonville... First Team All-Conference (Fox Valley Association) all four years... Ranked sixth by WIS Sports for the Class of 2018.

Personal: Daughter of Jim and Colleen Frederick ... majoring in business marketing with a minor in sports management.

2019-20 SEASON HIGHS	
Points	21, twice (M.R. 1/24/20)
Rebounds	6, twice (M.R. 1/24/20)
Assists	8, twice (M.R. 2/6/20)
Steals	6, at Evansville (1/12/20)
Blocks	
FG Made	7, twice (M.R. 1/24/20)
3PT Made	3, three times (M.R. 2/2/20)
FT Made	13, Bowling Green (11/24/19)



Contact: AARON LEAVITT Aaron.Leavitt@valpo.edu

Office: 219.464.6953 Cell: 219.476.6680 www.valpoathletics.com

Valpo Sports Media Relations Athletics-Recreation Center 1009 Union Street Valparaiso IN 46383

#11 Marlee Profitt

Forward * 6'2" * R-Junior Medina, Ohio Highland H.S.

2019-20: Made her return to the court in season opener versus Ohio State Nov. 10 ... picked up a rebound in seven minutes of action ... stood out at Northwestern Nov. 21, hitting all three of her field goal attempts - including her first career 3-point attempt - and going 3-of-4 from the foul line for 10 points, her first double-digit scoring output since



Jan. 26, 2018 ... also grabbed three rebounds against the Wildcats ... knocked down another triple Nov. 24 in win over BGSU ... scored two key baskets in final minutes of fourth quarter Nov. 27 in win at Toledo ... scored five points and tallied two assists in win at Detroit Mercy Dec. 5 ... scored seven points and grabbed season-high five rebounds Dec. 15 in win over UIC ... went 4-of-5 from the floor in 13 minutes of action for eight points to go with three rebounds in win over Morehead State Dec. 17 ... smashed previous career high with 17-point effort in win over Chicago State Dec. 28 ... went 7-of-8 from the field, hitting all six of her attempts from inside the 3-point line ... also led Valpo with eight rebounds in the win over the Cougars, one off her career best ... scored seven points in Dec. 30 win at Eastern Illinois ... knocked down lone 3-point attempt and finished with five points and two rebounds Jan. 5 against #21/19 Missouri State ... tallied seven points and tied for game-high honors with five rebounds in Jan. 10 win at Indiana State ... hit all three of her field goal attempts for six points and four rebounds Jan. 12 in win at Evansville ... scored three points and grabbed three boards Jan. 19 against Bradley ... has missed last four games due to injury.

2018-19: Sat out season due to injury.

2017-18: Played in 28 games and made one start... Averaged 3.9 points and 3.4 rebounds per game... Scored the first field goal of her collegiate career in Valpo's season opener against IU Kokomo on a memorable coast-to-coast layup. Also hauled in a career-high five rebounds in that contest... Set then career highs in points (nine) and rebounds (six) in the first road game of the season on Nov. 21 against Miami (Ohio)... Had the first two steals of her Valpo career on Dec. 3 at Longwood, scoring seven points and pulling down five rebounds... Upped her career best to 11 points after going 5-of-7 from the floor on Dec. 15 against IU Northwest... Paced the team in rebounding for the first time in her collegiate career on Dec. 29 at Drake with six, matching a career best... Shattered her previous rebounding career high before halftime and had nine boards (eight in the first half) to lead the team on Jan. 21 at Southern Illinois... Scored 10 points, her highest career total against a Division-I team, while also gobbling up eight rebounds on Jan. 26 vs. Evansville... Made her first career start on Feb. 4 at Illinois State.

2016-17: Played in two games during her first season on campus... Made her collegiate debut on Nov. 16, seeing three minutes of action at Chicago State... Scored the first points of her collegiate career on Nov. 21 vs. IU Kokomo, swishing a pair of free throws... Missed the bulk of the season due to an injury... Received a medical redshirt and retained four years of elgibility.

Prep: Was well on her way to 1,000 career points as a senior until a knee injury derailed her final month and a half... Rattled off 17.6 points, 9.8 rebounds, 3.2 steals and 1.5 blocks per game in her final prep campaign with the Highland (Ohio) Hornets... Collected honorable mention All-State on top of First Team All-Suburban League and All Tri-County... Was touted as the 38th-ranked player in the state of Ohio and first-team all-Ohio before her senior season... Won Suburban League Player of the Year Award.

Personal: Parents are Scott and Laura Profitt ... majoring in biomedical engineering with a minor in Spanish.

CAREER HIGHS	
Points	17, Chicago St. (12/28/19)
Rebounds	9, at Southern Illinois (1/21/18)
Assists	3, Southern Illinois (2/16/18)
Steals	2, at Longwood (12/3/17)
Blocks	1, 11 times (M.R. 1/12/20)
FG Made	7, Chicago St. (12/28/19)
3PT Made	1, five times (M.R. 1/5/20)
FT Made	4, twice (M.R. 2/16/18)

2019-20 SEASON HIGHS		
Points	17, Chicago St. (12/28/19)	
Rebounds	8, Chicago St. (12/28/19)	
Assists	2, twice (M.R. 1/10/20)	
Steals	1, at Northwestern (11/21/19)	
Blocks	1, five times (M.R. 1/12/20)	
FG Made	7, Chicago St. (12/28/19)	
3PT Made	1, five times (M.R. 1/5/20)	
FT Made	3, at Northwestern (11/21/19)	



Contact: AARON LEAVITT Aaron.Leavitt@valpo.edu

Office: 219.464.6953 Cell: 219.476.6680 www.valpoathletics.com Valpo Sports Media Relations Athletics-Recreation Center 1009 Union Street Valparaiso IN 46383

#12 Addison Stoller

Guard/Forward * 6'0" * R-Junior Cissna Park, III. Cissna Park H.S.

2019-20: Led Valpo in scoring and rebounding in Nov. 10 season opener versus Ohio State, tallying 11 points and six rebounds ... scored a game-high 21 points in Nov. 15 win at North Dakota State (6-12 FG; 3-5 3PT; 6-8 FT) ... matched career high with three 3-pointers against the Bison ... posted 23 points and nine rebounds Nov. 17 at North Dakota ... set career high with four assists and tied for team-high honors with six rebounds at Northwestern Nov. 21 ... grabbed six rebounds and came up with three steals in Nov.



27 win at Toledo ... finished with 13 points and a game-high seven rebounds in Dec. 5 win at Detroit Mercy ... totaled five points, a team-high six rebounds and three assists in win over UIC Dec. 15 ... led all players with 18 points (5-8 FG; 7-8 FT) and tied for team-high honors with four rebounds in win over Morehead State Dec. 17 ... posted seven points, four rebounds and tied for team-high honors with three assists in Dec. 28 win over Chicago State ... notched eight points and five rebounds in win at Eastern Illinois Dec. 30 ... led team with 13 points Jan. 3 against Southern Illinois and posted season-high four steals as well ... scored 13 points and pulled down team-high six rebounds versus #21/19 Missouri State Jan. 5 ... led all players with 16 points (6-8 FG; 2-2 3PT) and tied for game-high honors with five rebounds Jan. 10 in win at Indiana State ... added team-high three steals against the Sycamores as well ... knocked down all six of her free throw attempts and finished with eight points to go with four rebounds and three assists in win at Evansville Jan. 12 ... led Valpo with 13 points versus Illinois State Jan. 17 ... tallied 11 points and a team-high eight rebounds and matched career high with four assists in come-from-behind win over Loyola Jan. 24 ... scored 11 of her 13 points in the first quarter at Drake Jan. 31 ... finished with 13 points and a team-high seven rebounds and three steals in Feb. 6 win over Evansville ... went a perfect 3-for-3 from 3-point range in the win over the Purple Aces.

2018-19: Had a breakout season, starting all 32 games while leading the team in scoring at 12.8 points per game and rebounding at 6.6 per contest... Ranked 13th in The Valley in scoring and ninth in rebounding while also finished third in The Valley in steals per game with 2.1 and seventh in offensive rebounds per game with 2.3... Was one of two Valpo players (along with Meredith Hamlet) to exceed 400 points, marking the first time since 2007-08 that Valpo had two players exceed 400 points in the same season... Joined Dani Franklin and Tabitha Gerardot as the only Valpo players in the last decade with 400+ points and 200+ rebounds in the same season... Had 67 steals, the most by a Valpo player since Laura Richards in 2011-12... Finished the season with 109 made free throws, the most by a Valpo player since 2007... Poured in a then career-high 17 points on 7-of-14 shooting while making her second career start in the season opener on Nov. 7 at UIC ... Made 10 free throws on her way to setting a career best with 18 points on Nov. 29 at Chicago State, finishing one rebound shy of a double-double... After coming close on several prior occasions, enjoyed her first career double-double on Dec. 16 vs. North Dakota State with 11 points and 10 rebounds, equaling a career best on the boards... Posted a career-high 20 points to lead all scorers in a 68-64 win on Dec. 19 at Purdue Fort Wayne, while also registering a game-high four steals ... Scored in double figures for the seventh time in an eight-game span by sharing the team lead with 13 points on Jan. 11 at UNI... had career highs in scoring (22) and rebounding (11) while turning in Valpo's first 20&10 game since November 2017 on Jan. 25 at Southern Illinois, her second career double-double... Finished two points shy of a career high with 20 and two rebounds shy of a double-double in a Feb. 1 win over Bradley... Led the team in scoring with 15 points while finishing a rebound shy of a double-double on Feb. 15 at Evansville... Matched a career high with 22 points against first-place Missouri State on Feb. 22, reaching double figures for the fifth straight game... Accounted for over half of her team's scoring by pouring in a career-high 24 points in a 58-47 defeat vs. Southern Illinois on Feb. 24... Had her third career double-double with 22 points and 11 rebounds, matching a career high in boards while helping Valpo beat Loyola on March 9 at the ARC... was honored at the year-end Valpo Athletics awards banquet, the ARC Awards, as the Rebecca D. Carter Memorial Award winner, which is given to the female student-athlete who best exemplifies integrity and sportsmanship while representing Valparaiso University.

2017-18: Played in 17 games and made one start as a redshirt freshman for Valpo... Scored 3.3 points per game and pulled down 1.9 rebounds per contest... Played in her first game in over a calendar year on Dec. 2 at Liberty, scoring her first basket of the season by converting a layup despite being fouled... Enjoyed her highest scoring output of the season on Dec. 29 at Drake, scoring eight points while making four field goals in a single game for the first time in her career... Pulled down a season-high four rebounds on Dec. 31 at UNI ... Had a strong second quarter on Jan. 19 at Missouri State, scoring six points on 2-of-2 shooting and 2-of-2 at the free-throw line in that quarter alone... Made her first career start on Feb. 4 at Illinois State.

2016-17: Played in the first five games of the season before suffering a season-ending knee injury on Nov. 25 vs. Liberty... Received a medical redshirt and retained four seasons of elgibility... Had her best performance of the year in her return to her hometown area on Nov. 19 at Illinois State, turning in nine points and seven rebounds... Received the team's Hardest Worker Award.

Prep: Graduated from Cissna Park High School as one of the best to don a Timberwolves' uniform... Illinois Basketball Coaches Association First Team All-State selection... Holds the school

	CAREER HIGHS
Points	24, Southern Illinois (2/24/19)
Rebounds	11, twice (M.R. 3/9/19)
Assists	4, three times (M.R. 2/2/20)
Steals	5, at Morehead State (11/16/18)
Blocks	2, three times (M.R. 12/15/19)
FG Made	9, at Southern Illinois (1/25/19)
3PT Made	3, five times (M.R. 2/6/20)
FT Made	10, at Chicago State (11/29/18)

record in career rebounds (1,110), steals (381) and assists (358)... Concluded her prep career with 1,807 points, the second-most in program history... Averaged 18.1 points, 9.8 rebounds, 3.5 steals and 2.5 assists per contest... Carried the Timberwolves to a 29-3 record and a berth in the 2016 IHSA Girls Basketball State Championships.

Personal: Parents are Sam and Sue Stoller ... majoring in exercise science and minoring in human biology, with plans of getting a master's in athletic training.

2019-20 SEASON HIGHS		
Points	23, at North Dakota (11/17/19)	
Rebounds	9, at North Dakota (11/17/19)	
Assists	4, three times (M.R. 2/2/20)	
Steals	4, Southern Illinois (1/3/20)	
Blocks	2, UIC (12/15/19)	
FG Made	8, at North Dakota (11/17/19)	
3PT Made	3, three times (M.R. 2/6/20)	
FT Made	7, Morehead St. (12/17/19)	



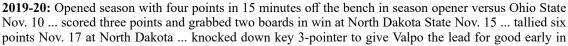
Contact: AARON LEAVITT Aaron.Leavitt@valpo.edu

Office: 219.464.6953 Cell: 219.476.6680 www.valpoathletics.com

Valpo Sports Media Relations Athletics-Recreation Center 1009 Union Street Valparaiso IN 46383

#13 Ella Ellenson

Forward * 6'2" * Junior Rice Lake, Wis. Rice Lake H.S.





overtime in victory over BGSU Nov. 24 ... connected on a 3-pointer in win at Toledo Nov. 27 ... hit a 3-pointer, grabbed three rebounds and blocked three shots Dec. 5 in win at Detroit Mercy ... scored two points and came up with two steals in Dec. 15 win over UIC ... tallied six points, two rebounds and two steals in win over Chicago State Dec. 28 ... connected on 3-pointer in 10 minutes off the bench Jan. 5 versus #21/19 Missouri State ... scored season-best 10 points in 10 minutes Jan. 12 in win at Evansville (3-3 FG; 2-2 3PT; 2-2 FT) ... scored six points and pulled down three offensive rebounds Jan. 31 at Drake.

2018-19: Appeared in all 32 games and made 29 starts during her sophomore season... Averaged 6.2 points, 3.4 rebounds and 20.5 minutes per game... Made her first career start in the season opener on Nov. 7 at UIC, going 2-of-3 from the field for five points... Set a season high with eight points and matched a career best with five rebounds on Dec. 8 vs. Miami (Ohio)... Came within one rebound of a career high and set a season best on Dec. 16 vs. North Dakota State, corralling eight caroms. She also chipped in five points... Achieved a career high with 15 points while also blocking two shots on Dec. 19 in a win at Purdue Fort Wayne... Hit double figures for the second time during the season with 10 points on Jan. 13 at Drake. She also led the team in rebounds with five and had a career-high four steals... Equaled a career high with 15 points to go along with a team-best six rebounds on Jan. 18 vs. Indiana State. She also matched a career best with five made field goals in a game and needed just seven shots to do so... Poured in a career-high 16 points on Jan. 20 vs. Evansville... Connected on five triples on Feb. 8 vs. Drake after she had previously made no more than two 3s in a single game in her career. Scored 15 points in that game, one shy of a career watermark.

2017-18: Played in 30 games as a true freshman at Valpo, averaging 3.3 points and 2.8 rebounds per contest... Contributed six points and six rebounds in the first game of her collegiate career, the season opener against IU Kokomo... Knocked down her first career 3-pointer on Dec. 15 against IU Northwest... Reached double figures for the first time in her career by scoring 10 points on Dec. 21 against Fort Wayne... Squeezed what at the time was a season-high seven rebounds on Jan. 7 vs. Bradley, leading the team in that area for the first time in her collegiate career. Played 18 minutes in that game, eclipsing her previous season high of 13... Had five rebounds in only eight minutes on Jan. 19 at Missouri State... Scored a career-high 13 points on 5-of-9 shooting on Jan. 26 vs. Evansville... Had 10 points in just 11 minutes off the bench on Feb. 18 vs. Missouri State... Grabbed seven rebounds on Feb. 23 at Indiana State... Had a career-high nine rebounds to lead the team in that area on Feb. 25 at Evansville.

Prep: Scored 1,000 points early in her senior year... Was a four-year starter and two-year captain for the Warrior girls.... Earned four varsity letters in basketball and track... As a senior, scored 15.4 points per game, averaged 8 rebounds, 2.0 assists and had 40 blocks... Is the 800M recordholder for RLHS and participated in the Wisconsin State Track meet all four years of her high school career.... Also earned varsity letters in golf, academics and music... Was named to the WBCA All-Star game and the Border Battle All-Star Game... Was named to the Big Rivers All-Conference Team all four years.

	CAREER HIGHS
Points	16, Evansville (1/20/19)
Rebounds	9, at Evansville (2/25/18)
Assists	2, five times (M.R. 12/28/19)
Steals	4, at Drake (1/13/19)
Blocks	4, Bradley (2/1/19)
FG Made	5, six times (M.R. 3/14/19)
3PT Made	5, Drake (2/8/19)
FT Made	4, twice (M.R. 3/3/19)

Personal: Daughter of John and Holly Ellenson ... major is physical education - teacher education ... brother Henry is a member of the Brooklyn Nets organization in the NBA.

2019-20	SEASON HIGHS
Points	10, at Evansville (1/12/20)
Rebounds	3, four times (M.R. 2/6/20)
Assists	2, Chicago St. (12/28/19)
Steals	2, UIC (12/15/19)
Blocks	3, at Detroit Mercy (12/5/19)
FG Made	3, at Evansville (1/12/20)
3PT Made	2, at Evansville (1/12/20)
FT Made	2, four times (M.R. 1/31/20)



Contact: AARON LEAVITT Aaron.Leavitt@valpo.edu

Office: 219.464.6953 Cell: 219.476.6680 www.valpoathletics.com Valpo Sports Media Relations Athletics-Recreation Center 1009 Union Street Valparaiso IN 46383

#15 Carie Weinman

Guard * 5'9" * R-Sophomore Glenview, III. Glenbrook South H.S. (Denver)

2019-20: Earned starting assignment in first game at Valpo, playing 22 minutes in opener versus Ohio State Nov. 10 ... scored six points and tallied three rebounds Nov. 15 in win at North Dakota State ... knocked down a pair of 3-pointers Nov. 17 at North Dakota and recorded three steals ... scored four points and grabbed a



pair of rebounds at Northwestern Nov. 21 ... exploded for 18 points in comeback win over BGSU Nov. 24, going 6-of-10 from the field, including a 4-of-8 mark from the 3-point line ... scored a game-high 20 points in road win at Toledo Nov. 27 ... was on fire from the 3-point line, finishing the night 6-of-8 from downtown - tied for the sixth-best single-game 3-point percentage (minimum 7 attempts) in program history and the best percentage by a Valpo player since 2011 ... scored 11 of her 20 points in the third quarter, helping turn a one-point halftime deficit into a nine-point lead at the end of three ... named MVC Newcomer of the Week for her performance against the Rockets ... knocked down a pair of 3-pointers as part of an eight-point effort to go with four rebounds Dec. 5 in win at Detroit Mercy ... scored eight points, including a pair of 3-pointers, and led all players with four assists in win over UIC Dec. 15 ... scored eight points and racked up season-high and game-high four steals Dec. 17 in win over Morehead State ... notched eight points and four rebounds and tied for team-high honors with three assists Dec. 28 in win over Chicago State ... scored five points and pulled down season-best seven rebounds in Dec. 30 win at Eastern Illinois ... scored eight points and recorded three assists and three steals Jan. 3 against Southern Illinois ... led Valpo with five assists and scored five points as well Jan. 5 against #21/19 Missouri State ... recorded nine points (4-6 FG) and four rebounds in win at Indiana State Jan. 10 ... led all players with 19 points in Jan. 12 win at Evansville (7-11 FG; 4-7 3PT) ... registered a career-best six steals in the win over the Purple Aces as well ... named MVC Newcomer of the Week for a second time Jan. 13 for her performances the prior two games ... totaled 12 points, including three 3-pointers, four rebounds and four steals against Illinois State Jan. 17 ...finished with eight points and three assists Jan. 19 against Bradley ... scored six fourth-quarter points in Jan. 24 come-from-behind win over Loyola ... totaled nine points, three assists and a game-high four steals at Drake Jan. 31 ... led all players with 19 points (7-13 FG; 4-4 FT) while adding four rebounds, two assists, two steals and two blocked shots Feb. 2 at UNI ... tallied 15 points and three steals in Feb. 6 win over Evansville.

2018-19: Sat out due to transfer rules.

2017-18 (Denver): Averaged 6.4 points per game and shot 44 percent from 3-point range in her one season with the Pioneers.... Poured in 34 points on 11-of-22 shooting on Dec. 3, 2017, helping Denver to an 80-73 victory over Northern Arizona. The 34-point output ranked tied for fourth in program history and was the highest single-game point total by a Pioneer in 17 years.

Prep: Was high school and AAU teammates with Valpo's Caitlin Morrison... Was named to the Associated Press Class 4A All-State second team as a senior after averaging 21.7 points, 6 rebounds, 2.3 assists and 4.6 steals per game... Finished as the third leading scorer in program history (1,433), was the Central Suburban South Player of the Year and garnered the Pioneer Press Newspaper Girls Basketball Player of the Year honor for 2016-2017... Four-year starter who finished as the school's

all-time leader in steals.

Personal: Daughter of Paul and Heidi Weinman ... majoring in psychology.

2019-20 SEASON HIGHS **Points** 20, at Toledo (11/27/19) Rebounds 7, at Eastern Illinois (12/30/19) **Assists** 5, #21/19 Missouri St. (1/5/20) Steals 6, at Evansville (1/12/20) **Blocks** 2, at UNI (2/2/20) FG Made 7, three times (M.R. 2/2/20) **3PT Made** 6, at Toledo (11/27/19) FT Made 4, at UNI (2/2/20)



Contact: AARON LEAVITT Aaron.Leavitt@valpo.edu

Office: 219.464.6953 **Cell:** 219.476.6680 www.valpoathletics.com

Valpo Sports Media Relations Athletics-Recreation Center 1009 Union Street Valparaiso IN 46383

#20 Nicole Konieczny

Guard * 5'9" * R-Sophomore Granger, Ind.
South Bend Saint Joseph H.S.

2019-20: Has not played this season due to injury.

2018-19: Sat out due to an injury... Retained three seasons of eligibility.



2017-18: Appeared in 30 games and made 22 starts as a true freshman... Averaged 5.9 points, 1.5 rebounds and 3.2 assists per game, fourth in the conference... Ranked second in the conference with an assist to turnover ratio of 1.6... Had six points in her collegiate debut on Nov. 16 against IU Kokomo... Dished out six assists in the first road game of her career on Nov. 21 at Miami (Ohio)... Made her first career start on Nov. 25 against Grand Canyon and turned in eight points and seven assists... Had career highs in points (13) and assists (8) on Nov. 28 at Bowling Green, becoming the first Valpo player with eight or more assists and 10 or more points in a single game since Jessica Carr in 2015... Set new career highs in points (18), made field goals (6) and made 3-pointers (3) on Jan. 7 vs. Bradley... Had her fourth career double-figure scoring output on Jan. 12 vs. Loyola, scoring 12 points as one of five Valpo players in double figures against the Ramblers. That was her second straight game in double figures, the first time in her young collegiate career she had double figures in back-to-back contests. She also pulled down a career-high five rebounds in that game... Notched her third straight game in double figures with 11 points on Jan. 19 at Missouri State.

Prep: Named a 2016-17 Indiana All-Star, earning a place on the 13-player roster... Led South Bend St. Joseph to the 2016-17 Indiana Class 3A state title, averaging 14.4 points per game and 3.1 assists per game during her senior season... Helped the Indians finish her senior season with a 26-2 record... Scored nine points in the state championship game, a 57-49 win over North Harrison... Scored 12.5 points per game as a junior, helping the Indians to a semistate appearance... Started her prep career at LaPorte before transferring to South Bend St. Joseph... Other accomplishments include Indiana Junior All-Star, first-team Duneland Athletic Conference, first-team Northern Indiana conference, Northern Indiana Underclassmen of the Year, IBCA Subway Player of the Week, Burger King Outstanding Student-Athlete of the Month, IBCA Supreme 15 Underclassmen Team and all-tournament team at the TCU Lady Tiger Classic.

Personal: Parents are Debbie and Doug Konieczny ... majoring in business management.

	CAREER HIGHS
Points	18, Bradley (1/7/18)
Rebounds	5, Loyola (1/12/18)
Assists	8, at Bowling Green (11/28/17)
Steals	3, twice (M.R. 2/11/18)
Blocks	
FG Made	6, Bradley (1/7/18)
3PT Made	3, Bradley (1/7/18)
FT Made	6, Grand Canyon (11/25/17)

2019-20 SEASON HIGHS

Points Rebounds Assists Steals Blocks FG Made 3PT Made FT Made

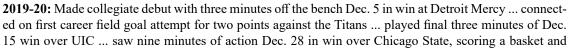


Contact: AARON LEAVITT Aaron.Leavitt@valpo.edu

Office: 219.464.6953 Cell: 219.476.6680 www.valpoathletics.com Valpo Sports Media Relations Athletics-Recreation Center 1009 Union Street Valparaiso IN 46383

#24 Zoe MacKay Zacker

Guard * 5'10" * Freshman St. Charles, III. Montini Catholic H.S.





recording two steals ... played final two minutes Jan. 10 in win at Indiana State and Jan. 12 in win at Evansville ... made pair of key plays late in Valpo's come-from-behind win over Loyola Jan. 24, taking a charge on an inbounds pass with 12 seconds to play to give Valpo possession back, and then deflecting the last Rambler inbounds pass with 5.2 seconds remaining to help secure the victory ... knocked down a pair of free throws and drew an offensive foul at Drake Jan. 31 ... played 91 seconds Feb. 2 at UNI.

Prep: Earned All-Conference honors as a senior, helping to lead Montini to division title ... battled numerous injuries that kept her sidelined for the vast majority of her first three years of high school.

Personal: Daughter of Molly and Dave Zacker ... enrolled in the physician's assistant program.

2019-20 SEASON HIGHS		
Points	2, three times (M.R. 1/31/20)	
Rebounds		
Assists		
Steals	2, Chicago St. (12/28/19)	
Blocks		
FG Made	1, twice (M.R. 12/28/19)	
3PT Made		
FT Made	2, at Drake (1/31/20)	



Contact: AARON LEAVITT Aaron.Leavitt@valpo.edu Office: 219.464.6953 Cell: 219.476.6680 www.valpoathletics.com

Valpo Sports Media Relations Athletics-Recreation Center 1009 Union Street Valparaiso IN 46383

#25 Grace Hales

Guard/Forward * 6'0" * Senior Cromwell, Ind. Westview H.S.

2019-20: Tallied five points in 22 minutes in season opener Nov. 10 versus Ohio State ... narrowly missed a double-double in Nov. 15 win at North Dakota State, finishing with 14 points and nine rebounds - the latter mark matching her career high and leading Valpo ... went a perfect 5-for-5 from the foul line in 10-point effort at North Dakota Nov. 17 ... matched her career best and tied for team-high honors in come-from-behind win over BGSU Nov. 24, dropping 21 points to go with seven rebounds ... went 7-of-10 from the field



and a perfect 7-of-7 from the foul line in the win ... finished with seven points in Nov. 27 win at Toledo ... led all players with 17 points in Dec. 5 win at Detroit Mercy ... scored 13 points in Dec. 15 win over UIC ... tallied eight points and four rebounds Dec. 17 in win over Morehead State ... recorded 12 points (4-5 FG; 2-2 3PT; 2-2 FT) and three rebounds in Dec. 28 win over Chicago State ... set career high with a game-best 25 points Dec. 30 in win at Eastern Illinois (7-13 FG; 4-8 3PT; 7-7 FT) ... added six rebounds against the Panthers as well ... scored nine points, knocking down pair of 3-pointers, versus Southern Illinois Jan. 3 ... scored a team-high 17 points, including matching a career high with five 3-pointers (5-6), Jan. 5 against #21/19 Missouri State ... moved into top-20 in Valpo history in career scoring against the Bears ... notched 14 points (5-7 FG; 2-4 3PT) in Jan. 10 win at Indiana State ... scored 12 points (4-6 FG; 3-4 3PT) in win at Evansville Jan. 12 ... tallied eight points against Illinois State Jan. 17 ... scored 13 points, including a 6-of-6 effort from the foul line, Jan. 19 versus Bradley ... totaled nine points and four rebounds in Jan. 24 come-from-behind win over Loyola ... reached 1,000-point milestone for her career with final basket of team-best 15-point performance at Drake Jan. 31 ... notched 15 points, six rebounds and three steals at UNI Feb. 2 ... set career high by making six 3-pointers (6-9) and led all players with 20 points in win over Evansville Feb. 6.

2018-19: Appeared in 32 games and made 27 starts as a junior... Averaged 10.9 points, 3.4 rebounds and 31.6 minutes per game, one of three Valpo players to average in double figures in scoring... Ranked second on the team with a conference scoring average of 12.2... Went 73-of-85 at the free-throw line to finish the season with a free-throw percentage of .859, which ranked tied for second in program history... Enters her senior season with a career 3-point percentage of .358, which ranks tied for eighth in program history... Led the team with a 3-point field goal percentage of .377... Ranked 20th in the MVC in scoring, 13th in field goal percentage (.431, led team), fourth in free-throw percentage, seventh in 3-point percentage and 10th in minutes played (31.6, led team)... Had her best day in a Valpo uniform on Dec. 2 vs. Eastern Illinois with 21 points, seven made field goals, three made 3s, seven rebounds, two assists and one turnover... Hit a key 3-pointer in the final minute of a four-point win at Purdue Fort Wayne on Dec. 19 to cap a 17-point output... Buried five 3s on Dec. 21 vs. Bowling Green to lead the team and contribute to the team's total of 17, which equaled a school record. That matched a career high and her way to equaling a career Hales hit five 3s in a game... Finished three points shy of a career high with 18 on Jan. 13 at Drake. She scored 15 of those points in the second half on her way to equaling a career watermark with seven made field goals. She also set career bests in assists (4) and steals (4) in a game against a team receiving votes nationally... Matched a career high with 21 points on Jan. 20 vs. Evansville. She knocked down eight of her nine field-goal attempts, tying for sixth in program history for single-game field-goal percentage... Equaled a career high and set a season best with nine rebounds on Feb. 1 vs. Bradley... Had her third 21-point game of the season, again matching a career high on Feb. 3 vs. Illinois State... Made five 3s in a single game for the fourth time in he

2017-18: Appeared in all 31 games and made one start... Averaged 8.0 points per game, third on the team and second among returnees for 2018-19... Second on the team in free throw percentage at .863... Led the team with a .384 3-point percentage (43-112)... Made a career-high five field goals while scoring 12 points – one shy of a career best – in the season-opening win over IU Kokomo... Drained a career-high of four 3-pointers to finish with 12 points in the first road game of the season on Nov. 21 at Miami (Ohio)... Is the only Valpo player who scored in double figures in the first three games of the season, the first stretch of three straight double-figure outputs in her career... Hit seven straight 3-point attempts on Dec. 2 at Liberty and Dec. 3 at Longwood, going 4-for-4 against the Flames before knocking down her first three triples against the Lancers. Scored a then career-high 14 points at Liberty, the only Valpo player in double figures in that game... Returned to double figures with 13 points on Dec. 18 at Eastern Illinois, her fifth double-figure game of the season... Had a banner-day on Jan. 12 vs. Loyola, leading the team in scoring for the second time in 2017-18 with a career-high 15 points on 5-of-8 shooting... Had her seventh double-figure output of the season and second straight with 12 points on Jan. 19 at Missouri State... Matched a career-high by burying four triples on Jan. 21 at Southern Illinois, finishing the game with 16 points, her third straight contest in double figures.

2016-17: Was a consistent force off the bench, contributing 5.5 points per game while making one start in 31 appearances... Knocked down three 3s in her Valpo debut, becoming the first Valpo freshman to do so in the last decade... Also made a good first impression in the Horizon League opener on Dec. 29, scoring a career-high 13 points at Detroit Mercy... Led the team in scoring on Feb. 16 against Oakland with 11 points ... Finished the season second on the team in free-throw percentage at 81.4 after enjoying a stretch of 21 straight made free throws that spanned December, January and February... Was named the team's Sixth Player of the Year.

Prep: Averaged 19.2 points, 3.2 assists and 4.7 rebounds per game in her season at Westview... Led the Warriors to a 21-6 record and an appearance in the IHSAA Class 2A Girls Basketball State Tournament... Team captured four sectional titles in her four years of college... Was named all-state by both Indiana Coaches of Girls Sports Association (ICGSA)

	CAREER HIGHS
Points	25, at Eastern Illinois (12/30/19)
Rebounds	9, four times (M.R. 11/15/19)
Assists	4, at Drake (1/13/19)
Steals	4, at Drake (1/13/19)
Blocks	2, at Toledo (11/27/19)
FG Made	8, twice (M.R. 2/3/19)
3PT Made	6, Evansville (2/6/20)
FT Made	8, at Evansville (2/25/18)

and the Indiana Basketball Coaches Association (IBCA)... Hales departed Westview as the all-time leading scorer (1,600 points), the single-season scoring record holder (513 points) and owning the single-game watermark for 3-pointers made (7).

Personal: Parents are Ross and Candace Hales ... graduated in May 2019 with a bachelor's degree in communication ... currently working towards her master's degree in sports media.

2019-20 SEASON HIGHS		
Points	25, at Eastern Illinois (12/30/19)	
Rebounds	9, at North Dakota St. (11/15/19)	
Assists	2, twice (M.R. 12/15/19)	
Steals	3, at UNI (2/2/20)	
Blocks	2, at Toledo (11/27/19)	
FG Made	7, twice (M.R. 12/30/19)	
3PT Made	6, Evansville (2/6/20)	
FT Made	7, twice (M.R. 12/30/19)	



Contact: AARON LEAVITT Aaron.Leavitt@valpo.edu

Office: 219.464.6953 Cell: 219.476.6680 www.valpoathletics.com Valpo Sports Media Relations Athletics-Recreation Center 1009 Union Street Valparaiso IN 46383

#40 Caitlin Morrison

Forward * 6'2" * R-Junior Glenview, III. Glenbrook South H.S.

2019-20: Made her return to action in season opener versus Ohio State Nov. 10, starting and playing 23 minutes ... knocked down a 3-pointer and registered three rebounds and two steals ... tallied seven points in Nov. 15 win at North Dakota State ... posted six points and six rebounds at North Dakota Nov. 17 ... scored two points and grabbed four



rebounds Nov. 27 in win at Toledo ... tallied four points, two rebounds and two steals Dec. 5 in win at Detroit Mercy ... scored six points and tied for team-high honors with six rebounds in Dec. 15 victory over UIC ... matched career highs with 11 points (5-7 FG) and four steals and set career best with six blocked shots in Dec. 28 win over Chicago State ... six rejections against the Cougars are tied for third-most in a single game in program history ... cracked top-10 in career blocked shots as well against CSU .. set career high with 13 points scoring Jan. 5 against #21/19 Missouri State, including a 3-for-6 effort from the 3-point line ... scored five points in Jan. 10 win at Indiana State ... tallied seven points and three rebounds in win at Evansville Jan. 12 ... connected on pair of 3-pointers en route to eight points and four rebounds Jan. 17 against Illinois State ... broke her career best with 15 points Jan. 19 versus Bradley, hitting a career-high seven shots from the floor ... also paced Valpo against the Braves with five rebounds as well ... finished with 13 points (5-8 FG; 3-6 3PT), three rebounds, two assists and three steals in Jan. 24 come-from-behind win over Loyola ... scored 10 points and grabbed three rebounds in Jan. 31 game at Drake ... tallied 12 points and four rebounds and matched her career high with six blocked shots Feb. 2 at UNI ... tied season high with six rebounds in Feb. 6 win over Evansville.

2018-19: Sat out due to an injury... Retained two seasons of eligibility.

2017-18: Made 29 starts as a sophomore... Averaged 4.0 points and 4.5 rebounds per game... Is Valpo's leading returning rebounder for 2018-19... Led the team in steals with 1.2 per game and blocked shots with 1.3 per contest... Ranked fourth in the conference in blocks per game... Established a career watermark in assists (four) and had three steals in Valpo's season opener against IU Kokomo.... Squeezed a career-high 10 rebounds on Nov. 21 at Miami (OH)... Turned away five shots on Nov. 25 against Grand Canyon, besting her previous single-game career best of two blocks. The fifth block sealed the win as it rejected a 3-point try that would have tied the game with less than 10 seconds left... Knocked down a pair of 3s on Dec. 18 at Eastern Illinois, her first game of the season with multiple makes from beyond the arc... Had a career-high four steals and knocked down a career-best five field goals while scoring a season-high 10 points on Jan. 26 vs. Evansville... Equaled a career high with four steals on Feb. 2 at Bradley... Led the team in rebounds with eight in the first round of the MVC Tournament on March 8 vs. Loyola... Led the team in points (11) and rebounds (7) in the final game of the season in March 9 MVC quarterfinal against Drake. Matched her career high in scoring in that game. Both of her 11-point performances have come in conference tournament games.

2016-17: Made an immediate splash during her freshman campaign, averaging 5.1 points and 4.2 rebounds per game while making 25 starts and seeing action in 29 games... Notched 12 blocks and picked up 25 steals... Reached double figures for the first time in her collegiate career with 10 points against Grace College on Dec. 10... Matched her season high in rebounds and established her season high in scoring in the first round of the Horizon League Tournament, posting 11 points and eight rebounds to help Valpo to a victory over Youngstown State... Named the team's Rookie of the Year.

Prep: Amassed 16.6 points, 7.1 rebounds and 54 3-pointers en route to Second Team All-State accolades as a senior at Glenbrook South High School in Glenview, Ill. Was a member of the 1,000-point club while being named to the Central Suburban League All-Conference Team... Was selected to the all-tournament team for both the Mundelein Thanksgiving Tournament and the Holiday Classic... Shot 55 percent from the field in 2015-16.

	CAREER HIGHS
Points	15, Bradley (1/19/20)
Rebounds	10, at Miami (11/21/17)
Assists	4, IU Kokomo (11/16/17)
Steals	4, three times (M.R. 12/28/19)
Blocks	6, twice (M.R. 2/2/20)
FG Made	7, Bradley (1/19/20)
3PT Made	3, four times (M.R. 1/24/20)
FT Made	6, Cleveland State (2/4/17)

Personal: Parents are Scott and Karen Morrison ... father played for the Valpo men's basketball program from 1990-92 under legendary head coach Homer Drew ... majoring in finance, with a minor in business analytics.

2019-2	0 SEASON HIGHS
Points	15, Bradley (1/19/20)
Rebounds	6, three times (M.R. 2/6/20)
Assists	2, twice (M.R. 1/24/20)
Steals	4, Chicago St. (12/28/19)
Blocks	6, twice (M.R. 2/2/20)
FG Made	7, Bradley (1/19/20)
3PT Made	3, twice (M.R. 1/24/20)
FT Made	4, at North Dakota (11/17/19)



Contact: AARON LEAVITT Aaron.Leavitt@valpo.edu

Office: 219.464.6953 **Cell:** 219.476.6680 www.valpoathletics.com

Valpo Sports Media Relations Athletics-Recreation Center 1009 Union Street Valparaiso IN 46383

Game #1 Sunday, Nov. 10, 2019 Ohio State 89, Valpo 38

Val	paraiso 38 • 0-1, 0-0														
			Total	3-Ptr		Reb	oounc	İs							
	Player		FG-FGA	FG-FGA	FT-FTA	Off	Def	Tot	PF	TP	А	то	Blk	Stl	Min
ns.	Frederick, Shav		0-1	0-1	1-2	0	4	4	Π	- 1	3	4	0	2	35
12	Stoller, Addison		3-10	0-3	5-8	2	4	6	3	11	1	3	0	2	25
15	Weinman, Carle		0-5	0-3	0-0	0	1	1	1	0	0	1	0	0	22
25	Hales, Grace		2-9	1-5	0-0	1	0	1	2	5	0	0	0	0	22
10	Morrison, Caitlin		1-5	1-4	0-0	0	3	3	4	3	0	3	1	2	23
00	Meredith, Maya		0-0	0-0	2-2	0	1	1	0	2	0	1	0	1	6
01	White, Grace		3-10	0-3	1-2	2	3	5	0	7	1	5	1	0	22
12	VanKempen, Cara		0-4	0-3	0-0	0	0	0	1	0	0	0	0	1	11
33	Cowan, Alexis		0-0	0-0	1-2	0	0	0	0	1	0	1	0	0	3
04	Pitts, Ilvsse		2-3	0-1	0-0	0	0	0	0	4	0	2	0	0	9
11	Profitt, Marlee		0-0	0-0	0-0	0	1	1	0	0	0	1	0	0	7
13	Ellenson, Ella		1-5	0-2	2-2	0	0	0	2	4	0	1	0	1	15
	Team					0	0	0				3			
	Totals		12-52	2-25	12-18	5	17	22	13	38	5	25	2	9	200
			35.7%	3rd: 2-18	11.1%				28.6%						Dearthall
	3FG %: 1-5 20.0% FT %: 4-6 66.7%	2nd: 5-14 1-7 0-0	14.3% 0.0%	0.9	0.0% 0.0%	40:	2-7 0-4 8-12		0.0% 66.7%	Garr	#: 12-1 2-2 12-	8	23.1% 8.0% 66.7%		
	3FG %: 1-5 20.0%	1-7	14.3%	0.9	0.0%		0-4		0.0%	Garr	2-2	8	8.0%		Rebound
Ohi	IFG %: 1-5 20.0% FT %: 4-6 66.7% io St. 89 • 1-0, 0-0	1-7	seas cos Total	0.9 0.0 3-Ptr	0.0%	Ret	0-4 8-12	is	0.0%		2-3 12-	111	8.0% 66.7%		Rebound 6,5
Ohi	3FG %: 1-5 20.0% FT %: 4-6 66.7%	1-7	14.3% 0.0%	0.9	0.0%	Ret	0-4 8-12 counc	is Tot	0.0% 66.7%	TP 12	2-2	8	8.0%	StI	Rebound
Dhi	arg %: 1-5 20.0% FT%: 4-6 66.7% io St. 89 • 1-0, 0-0 Player	1-7	Total	3-Ptr	non non	Ret	0-4 8-12	is	0.0% 66.7% PF	тр	2-1 12-	TO	8.0% 66.7% Blk	Sti	Rebound 6,5 Min
Ohi	16 St. 15 20.0% FT St. 46 66.7% io St. 89 • 1-0, 0-0 Player Janai Crooms Braxtin Miller	1-7	Total FG-FGA 4-5 2-5	3-Ptr FG-FGA 1-2 0-2	FT-FTA	Ret Off 0	0-4 8-12 Dounce Def 3	ts Tot 3	PF 0 3	TP 12 5	A 3 2	TO 2	8.0% 66.7% Blk 1	Sti 1	Min 17 20
Ohi	365 1-5 20.0% FT%: 46 667% io St. 89 • 1-0, 0-0 Player Janai Crooms	1-7	Total FG-FGA 4-5	3-Ptr FG-FGA	6.0% 0.0% FT-FTA 3-5 1-1	Ret Off	0-4 8-12 Doung	is Tot	0.0% 66.7% PF	TP 12	2-1 12-	TO 2	Blk	Sti	Min
Dhi	186 %: 1-5 20.08 FT %: 4-6 66.78 io St. 89 • 1-0, 0-0 Player Janai Crooms Braxtin Miller Aba Wone Aranaz	1-7	Total FG-FGA 4-5 2-5 1-4	3-Ptr FG-FGA 1-2 0-2 0-1	0.0% 0.0% FT-FTA 3-5 1-1 0-0	Reb Off 0 0	Def 3 4 5	Tot 3 4 5	PF 0 3 2	TP 12 5 2	A 3 2 2	TO 2 1 2	Blk 1 0 0	Sti 1 1 2	Min 17 20
Ohi	arcs: 15 20.08 rTs: 46 66.78 io St. 89 • 1-0, 0-0 Player Janai Crooms Braxtin Miller Abka Wone Aranaz Dorka Juhasz	1-7 0-0	Total FG-FGA 4-5 2-5 1-4 4-6	3-Ptr FG-FGA 1-2 0-2 0-1 2-4	3-5 1-1 0-0 6-8	0 0 0 3	0-4 8-12 Def 3 4 5 4	Tot 3 4 5 7	PF 0 3 2 1	TP 12 5 2 16	A 3 2 2	TO 2 1 2 2	Blk 1 0 0 1 1	Stl 1 1 2 0	Min 17 20 20
Dhi	aros : 15 20.08 FTS: 46 66.78 io St. 89 • 1-0, 0-0 Player Janai Crooms Braxtin Miller Aba Wone Aranaz Dorka Juhasz Kierstan Bell	1-7 0-0	Total FG-FGA 4-5 2-5 1-4 4-6 4-8	3-Ptr FG-FGA 1-2 0-2 0-1 2-4 2-4	5.0% 0.0% FT-FTA 3-5 1-1 0-0 6-8 0-0	0 0 0 0 3 1	0-6 8-12 Def 3 4 5 4 2	Tot 3 4 5 7 3	PF 0 3 2 1 2	TP 12 5 2 16 10	A 3 2 2 0	TO 2 1 2 2 3	Blk 1 0 0 1	Sti 1 1 2 0	Min 17 20 20 16
Dhi 33 10 11 14 24	aross: 1-5 20.08 FTS: 4-6 66.78 io St. 89 • 1-0, 0-0 Player Janal Crooms Braxtin Miller Aba Wone Aranaz Dorka Juhasz Kierstan Bell Madison Greene	1-7 0-0	Total FG-FGA 4-5 2-5 1-4 4-6 4-8 3-6	3-Ptr FG-FGA 1-2 0-2 0-1 2-4 2-4 1-1	3-5 1-1 0-0 6-8 0-0 0-0	0 0 0 3 1 0	0-6 B-12 Def 3 4 5 4 2 0	Tot 3 4 5 7 3	PF 0 3 2 1 2 2 2	TP 12 5 2 16 10 7	A 3 2 2 0 1	TO 2 1 2 2 3 1	Blk 1 0 0 1 1 1 1	Stl 1 1 2 0 1	Min 17 20 20 20 16 25
Dhi 33 10 11 14 24 30 34	Jack 15 2008 FTS: 46 6079 Io St. 89 • 1-0, 0-0 Player Janai Crooms Braxtin Miller Alxa Wone Aranaz Dorka Juhasz Kierstan Bell Madison Greene Jacy Sheldon	1-7 0-0	Total FG-FGA 4-5 2-5 1-4 4-6 4-8 3-6 5-9	3-Ptr FG-FGA 1-2 0-2 0-1 2-4 2-4 1-1 1-3	3-5 1-1 0-0 6-8 0-0 0-0 1-2	Reb Off 0 0 0 3 1 0	0-6 8-12 00unc Def 3 4 5 4 2 0 2	3 4 5 7 3 0 2	PF 0 3 2 1 2 2 2 2	TP 12 5 2 16 10 7	A 3 2 2 0 1 3 0	TO 2 1 2 2 3 1 2	Blk 1 0 0 1 1 1 0	Stl 1 1 2 0 1 1 1 0 0	Min 17 20 20 20 16 25 27
Ohi 33 10 11 14 24 30 34 35 23	Jack 15 2008 FTR: 46 6078 io St. 89 • 1-0, 0-0 Player Janai Crooms Braxtin Miller Akoa Wone Aranaz Dorka Juhasz Kierstan Bell Madison Greene Jacy Sheldon Kaelynn Satterfield	1-7 0-0	Total FG-FGA 4-5 2-5 1-4 4-6 4-8 3-6 5-9 4-8	3-Ptr FG-FGA 1-2 0-2 0-1 2-4 2-4 1-1 1-3 1-3	3-5 1-1 0-0 6-8 0-0 0-0 1-2 0-0	Reb Off 0 0 0 3 1 0 0	0-6 8-12 Def 3 4 5 4 2 0 2	Tot 3 4 5 7 3 0 2 4	PF 0 3 2 1 2 2 2 2 2 2	TP 12 5 2 16 10 7 12 9	A 3 2 2 0 1 3 0 2	TO 2 1 2 2 3 1 2 3	Blk 1 0 0 1 1 1 0	Sti 1 1 2 0 1 1 1 0 1 1	Min 17 20 20 20 16 25 27 23
Ohi 33 10 11 14 24 30 34 35 23	Jack : 1-5 2006; Trick : 46 6079; Oct 18.89 • 1-0, 0-0 Player Janai Crooms Braxtin Miller Alxa Wone Aranaz Dorka Juhasz Kierstan Bell Madison Greene Jacy Sheldon Kaelynn Satterfield Kaelkon Satterfield	1-7 0-0	Total FG-FGA 4-5 2-5 1-4 4-6 5-9 4-8 4-6	3-Ptr FG-FGA 1-2 0-2 0-1 2-4 2-4 1-1 1-3 1-3 0-1	3-5 1-1 0-0 6-8 0-0 0-0 1-2 0-0 0-0	Res Off 0 0 0 3 1 0 0 0	0-4 8-12 000unc Def 3 4 5 4 2 0 2 4 1	5 7 3 0 2 4 4	PF 0 3 2 1 2 2 2 2 0 0	TP 12 5 2 16 10 7 12 9	A 3 2 2 0 1 3 0 2	TO 2 1 2 2 3 1 2 2 3 1 2 3 1 1	Blk 1 0 0 1 1 1 0 0	Stil 1 1 2 0 1 1 1 0 1 1 2	Min 17 20 20 16 25 27 23
Ohi 03 10 11 14 24 00 04 05 23	Jacobs 1-5 2008; Tris: 46 6078 io St. 89 • 1-0, 0-0 Player Janal Crooms Braxtin Miller Alxa Wone Aranaz Dorka Juhasz Kierstan Bell Madison Greene Jacy Sheldon Kaelynn Satterfield Rebeka Mikulasikova Aaliyah Patty	1-7 0-0	Total FG-FGA 4-5 2-5 1-4 4-6 5-9 4-8 4-6	3-Ptr FG-FGA 1-2 0-2 0-1 2-4 2-4 1-1 1-3 1-3 0-1	3-5 1-1 0-0 6-8 0-0 0-0 1-2 0-0 0-0	Ret Off 0 0 0 3 1 0 0 0 3 2	0-4 8-12 000unc Def 3 4 5 4 2 0 2 4 1 4	3 4 5 7 3 0 2 4 4 6	PF 0 3 2 1 2 2 2 2 0 0	TP 12 5 2 16 10 7 12 9	A 3 2 2 0 1 3 0 2	TO 2 1 2 2 3 1 2 3 1 0 0	Blk 1 0 0 1 1 1 0 0	Stil 1 1 2 0 1 1 1 0 1 1 2	Min 17 20 20 16 25 27 23
0hi 03 10 11 14 24 00 04 05 23	Jack : 1-5 2006; Trick : 46 6079; Oct 18.89 • 1-0, 0-0 Player Janai Crooms Braxtin Miller Alxa Wone Aranaz Dorka Juhasz Kierstan Bell Madison Greene Jacy Sheldon Kaelynn Satterfield Kaelkon Satterfield	1-7 0-0	Total FG-FGA 4-5 2-5 1-4 4-6 5-9 4-8 4-6	3-Ptr FG-FGA 1-2 0-2 0-1 2-4 2-4 1-1 1-3 1-3 0-1	3-5 1-1 0-0 6-8 0-0 0-0 1-2 0-0 0-0	Res Off 0 0 0 3 1 0 0 0	0-4 8-12 000unc Def 3 4 5 4 2 0 2 4 1	5 7 3 0 2 4 4	PF 0 3 2 1 2 2 2 2 0 0	TP 12 5 2 16 10 7 12 9	A 3 2 2 0 1 3 0 2	TO 2 1 2 2 3 1 2 2 3 1 2 3 1 1	Blk 1 0 0 1 1 1 0 0	Stil 1 1 2 0 1 1 1 0 1 1 2	Min 17 20 20 20 16 25 27 23
Ohi 03 10 11 14 24 00 04 05 23 32	150%: 1-5 200%; TT%: 4-6 667% IOS.1.89 *1-0, 0-0 Player Player Janai Crooms Braxtin Miller Alca Wone Aranaz Dorka Juhasz Kierstan Bell Madison Greene Jacy Sheldon Kaelynn Satterfield Rebeta Mikulasikova Aaliyah Patty Team	2nd: 9-18 69 3-4 Nate Bake	Total FG-FGA 4-5 2-5 1-4 4-6 4-8 3-6 4-10 35-67 52.0%	3-Ptr FG-FGA 1-2 0-2 0-1 2-4 2-4 1-1 1-3 1-3 1-3 0-1 0-3	6.9% 3-5 1-1 0-0 6-8 0-0 0-0 1-2 0-0 0-0	Reti Off 0 0 0 3 1 0 0 0 3 2	0-4 8-12 000unc Def 3 4 5 4 2 0 2 4 1 4 0	7 3 4 5 7 3 0 2 4 4 6 0 38	PF 0 3 2 1 2 2 2 2 0 3	TP 12 5 2 16 10 7 12 9 8 8	A 3 2 2 0 1 3 0 2 2 0 2	TO 2 1 2 2 3 1 2 3 1 1 1 8 67 7 88	Blk 1 0 0 1 1 1 0 0 0 0 0	Stl 1 1 2 0 1 1 1 0 1 2 2 2 1 1 1	Min 17 20 20 16 25 27 23 13
Ohi 03 10 11 14 24 00 04 05 23 32 Office Ohio	JISON 15 200 MIN THE MEN THE M	2nd: 9-18 69 3-4 Nate Bake	Total FG-FGA 4-5 2-5 1-4 4-6 4-8 3-6 4-10 35-67 52.0%	3-Ptr FG-FGA 1-2 0-2 0-1 1-3 1-3 1-3 1-3 1-3 2-4 1-1 1-3 1-3 1-3 1-3 1-3 1-3 1-3 1-3 1-3	6.9% 1-1 0-0 6-8 0-0 0-0 1-2 0-0 0-0 1-16 7-16 7-18	Red Off 0 0 0 3 1 0 0 0 3 2 0 9	0-4 8-12 00unc Def 3 4 5 4 2 0 2 4 1 4 0 29	7 3 4 5 7 3 0 2 4 4 6 0 38	PF 0 3 2 1 2 2 2 2 2 0 3 3 17 17 184.4%	TP 12 5 2 16 10 7 12 9 8 8	A 3 2 2 0 1 3 0 2 0 2 2 15 82 11-1	TO 2 1 2 2 3 1 2 3 1 1 1 8 67 7 88	Blk 1 0 0 1 1 1 1 0 0 0 0 0 4 522N 113N	Sti 1 1 2 0 1 1 1 0 1 1 2 2 2 1 1 1	Min 17 20 20 20 16 25 27 23 13 19 200 Deathall National Automotive Control of the
Ohi 03 10 11 14 24 00 05 23 32 Office Ohio Score	JIGN. 15 2006. ISS. 189 1-10, 0-0 Player Janai Crooms Braxtin Miller Aka Wone Arnaz Dorka Jahasz Kierstan Bell Madison Greene Jacy Sheldon Kaselynn Satterfield Kaeshon Satterfield Kaeshon Satterfield Totals Totals Jack Sheldon Totals Jack Sheldon Jac	2nd: 9-18 4-9 3-4 Nate Bake	Total FG-FGA 4-5 2-5 1-4 4-6 5-9 4-8 4-6 4-10 35-67 200%	3-Ptr FG-FGA 1-2 0-2 0-1 1-3 1-3 1-3 1-3 1-3 2-4 1-1 1-3 1-3 1-3 1-3 1-3 1-3 1-3 1-3 1-3	0.0% 0.0% 3-5 1-1 0-0 6-8 0-0 0-0 1-2 0-0 0-0 0-0 1-1 11-16	Red Off 0 0 0 3 1 0 0 0 3 2 0 9	0-4 8-12 00unc Def 3 4 5 4 2 0 2 4 1 4 0 29	Tot 3 4 5 7 3 0 2 2 4 4 6 0 38	PF 0 3 2 1 2 2 2 2 0 3 3 177 64.6%	TP 12 5 2 16 10 7 12 9 8 8 8 8 9 Game	A 3 2 2 0 1 3 0 2 2 0 2 2 15 15 15 15 15 15 15 15 15 15 15 15 15	TO 2 1 2 2 3 1 2 3 1 1 18 18 18 18 18 18 18 18 18 18 18 18	Blk 1 0 0 1 1 1 0 0 0 522% 3333% 6838	Sti 1 1 2 0 1 1 1 0 1 1 2 2 2 1 1 1	Min 17 20 20 20 16 25 27 23 13 19 200 Deathall National Automotive Control of the

Game #2 Friday, Nov. 15, 2019 Valpo 66, North Dakota St. 54

Va	lparaiso 66 • 1-1,0-0 MVC														
			Total	3-Ptr			boun								
**	Player		FG-FGA	FG-FGA	FT-FTA		Def		PF	TP	Α	TO	Blk	Stl	Mir
12	Stoller, Addison	f	6-12	3-5	6-8	1	2	3	2	21	1	0	1	1	36
10	Morrison, Caitlin	f	2-6	1-5	2-2	0	0	0	3	7	0	0	1	1	25
15	Frederick, Shay		3-6	1-3	0-0	0	4	- 4	5	7	4	3	0	3	31
15	Weinman, Carie	8	2-11	2-8	0-0	1	2	3	3	6	0	1	1	1	30
IS	Hales, Grace	8	5-10	2-6	2-2 0-0	1 0	8	9	2	14	1	1	0	1	27
10	Meredith, Maya White, Grace		2-5	0-0	4-6	1	0	1	2	8	2	1	1	1	27
11	Pitts, Ilvsse		0-2	0-0	0-0	0	3	3	5	0	1	2	0	0	15
13	Ellenson, Ella		1-3	1-1	0-0	0	2	2	2	3	0	0	1	1	9
	Team		1.5		0.0	2	0	2	-				•	•	-
_	Totals		21-55	10-30	14-18	6	21	27	24	66	9	8	5	9	200
	3FG %: 2-5 49.0% FT %: 1-2 59.0%	3-8 0-0	29.4% 37.5% 0.0%	3rd: 6-14 4-11 4-4	42.9% 36.4% 100.0%	40:	5-11 1-6 9-12		15.5% 16.7% 15.0%	Cam	10- 14-	30	38.2% 33.3% 77.8%		Deadb Rebour 2
٧o	rth Dakota St. 54 • 0-3,0-) Sum		2.0											
) Sum	Total	3-Ptr	Lonona		boun		ne.	l		mo	D.II	61	
	Player		Total FG-FGA	FG-FGA		Off	Def	Tot	PF	TP	A	T0	Blk	Stl	
w 1	Player Rylee Nudell	ſ	Total FG-FGA 1-2	FG-FGA 0-1	4-4	Off 4	Def 2	Tot 6	3	6	1	3	0	0	23
1 4	Player Rylee Nudell Emily Dietz	f	Total FG-FGA	FG-FGA		Off	Def	Tot	3	6 14	1		0		23
11 11 14	Player Rylee Nudell Emily Dietz Sofija Zivaljevic	f f	Total FG-FGA 1-2 6-7	FG-FGA 0-1 0-0	4-4 2-4	Off 4 4	Def 2 2 11	Tot 6 6 11	3 2	6	1	3 5 4	0	0	23 22 33
# 11 14 14 15 15 16 16 16 16 16 16 16 16 16 16 16 16 16	Player Rylee Nudell Emily Dietz	f f 8	Total FG-FGA 1-2 6-7 1-10	FG-FGA 0-1 0-0 0-4	4-4 2-4 3-4	Off 4 4 0	Def 2 2 11 5	Tot 6	3	6 14 5 10	1 1 2	3 5 4 3	0	0	23 22 33 28
# 11 14 14 15 2	Player Rylee Nudell Emily Dietz Sofija Zivaljevic Ryan Cobbins	f f	Total FG-FGA 1-2 6-7 1-10 5-11	0-1 0-0 0-4 0-3	4-4 2-4 3-4 0-1	0ff 4 4 0 1	Def 2 2 11	Tot 6 6 11 6	3 2 3	6 14 5	1 1 2 0	3 5 4	0 0 0	0 0	23 22 33 28 37
11 14 14 15 2	Player Rylee Nudell Emily Dietz Sofija Zivaljevic Ryan Cobbins Michelle Gaislerova	f f 8	Total FG-FGA 1-2 6-7 1-10 5-11 4-11	FG-FGA 0-1 0-0 0-4 0-3 0-4	4-4 2-4 3-4 0-1 4-4	Off 4 4 0 1	Def 2 2 11 5 3	Tot 6 6 11 6 4	3 2 3 2	6 14 5 10 12 4 2	1 2 0 0	3 5 4 3 2	0 0 0 0	0 0 0	23 22 33 28 33 11
1 14 14 15 16 17 18 18 18 18 18 18 18 18 18 18 18 18 18	Player Rylee Nudell Emily Dietz Sofija Zivaljevic Ryan Cobbins Michelle Gaislerova Nicole Scales	f f 8	Total FG-FGA 1-2 6-7 1-10 5-11 4-11 0-0	0-1 0-0 0-4 0-3 0-4 0-0	4-4 2-4 3-4 0-1 4-4 4-4	0ff 4 4 0 1 1 0	Def 2 2 11 5 3 1 0 2	Tot 6 6 11 6 4 1 0 2	3 2 3 2 0 2	6 14 5 10 12 4 2	1 1 2 0 0	3 5 4 3 2	0 0 0 0	0 0 0 0 0 0	23 22 33 28 33 11 12
# 1 1 1 1 1 1 1 1 1 1 1 1 1 1 1 1 1 1 1	Player Rylee Nudell Emily Dietz Sofija Zivaljevic Ryan Cobbins Michelle Gaislerova Nicole Scales Cirkeline Rimdal Olivia Skibiel Raquel Terrer van Go	f f 8	Total FG-FGA 1-2 6-7 1-10 5-11 4-11 0-0 1-4 0-0 0-3	FG-FGA 0-1 0-0 0-4 0-3 0-4 0-0 0-1 0-0	4-4 2-4 3-4 0-1 4-4 4-4 0-2 0-0 0-0	0ff 4 4 0 1 1 1 0 0 0	Def 2 2 11 5 3 1 0 2	Tot 6 6 11 6 4 1 0 2	3 2 3 2 0 2 1 3	6 14 5 10 12 4 2 0	1 2 0 0 0 0 0	3 5 4 3 2 1 0 0	0 0 0 0 1 0 0	0 0 0 0 0 0 0	23 22 33 28 37 11 12 8
# 1 4 4 6 2 0 3 3 3 3	Player Rylec Nudell Emily Dietz Sofija Zivaljevic Ryan Cobbins Michelle Gaislerova Nicole Scales Cirkeline Rimdal Olivia Skibiel Raquel Terrer van Go Danneka Voegeli	f f 8	Total FG-FGA 1-2 6-7 1-10 5-11 4-11 0-0 1-4 0-0	FG-FGA 0-1 0-0 0-4 0-3 0-4 0-0 0-1 0-0	4-4 2-4 3-4 0-1 4-4 4-4 0-2 0-0	0ff 4 4 0 1 1 0 0 0 0 3	Def 2 2 11 5 3 1 0 2 0	Tot 6 6 11 6 4 1 0 2 0 4	3 2 3 2 0 2	6 14 5 10 12 4 2	1 2 0 0 0 0	3 5 4 3 2 1 0 0 1 2	0 0 0 0 1 0 0	0 0 0 0 0 0	23 22 33 28 37 11 12 8
# 1 4 4 6 2 0 3 3 3 3	Player Rylee Nudell Emily Dietz Sofija Zivaljevic Ryan Cobbins Michelle Gaislerova Nicole Scales Cirkeline Rimdal Olivia Sköhel Raquel Terrer van Go Danneka Voegeli Team	f f 8	Total FG-FGA 1-2 6-7 1-10 5-11 4-11 0-0 1-4 0-0 0-3 0-0	FG-FGA 0-1 0-0 0-4 0-3 0-4 0-0 0-1 0-0 0-1	4-4 2-4 3-4 0-1 4-4 4-4 0-2 0-0 0-0 1-2	Off 4 4 0 1 1 0 0 0 0 0 3 2	Def 2 2 11 5 3 1 0 2 0 1 3	Tot 6 6 11 6 4 1 0 2 0 4 5	3 2 3 2 0 2 1 3 2	6 14 5 10 12 4 2 0 0	1 2 0 0 0 0 0	3 5 4 3 2 1 0 0 1 2	0 0 0 0 1 0 0 0 0	0 0 0 0 0 0 0 0	23 22 33 28 37 11 12 8 12
# 1 4 4 6 2 0 3 3 3 3	Player Rylec Nudell Emily Dietz Sofija Zivaljevic Ryan Cobbins Michelle Gaislerova Nicole Scales Cirkeline Rimdal Olivia Skibiel Raquel Terrer van Go Danneka Voegeli	f f 8	Total FG-FGA 1-2 6-7 1-10 5-11 4-11 0-0 1-4 0-0 0-3	FG-FGA 0-1 0-0 0-4 0-3 0-4 0-0 0-1 0-0	4-4 2-4 3-4 0-1 4-4 4-4 0-2 0-0 0-0	0ff 4 4 0 1 1 0 0 0 0 3	Def 2 2 11 5 3 1 0 2 0	Tot 6 6 11 6 4 1 0 2 0 4	3 2 3 2 0 2 1 3 2	6 14 5 10 12 4 2 0	1 2 0 0 0 0 0	3 5 4 3 2 1 0 0 1 2	0 0 0 0 1 0 0	0 0 0 0 0 0 0	23 22 33 28 31 11 12 8 14
1 4 4 5 2 0 3 3 4	Player Rylee Nudell Emily Dietz Sofija Zivaljevic Ryan Cobbins Michelle Gaislerova Nicole Scales Cirkeline Rimdal Olivia Sköhel Raquel Terrer van Go Danneka Voegeli Team	f f 8 8 8	Total FG-FGA 1-2 6-7 1-10 5-11 4-11 0-0 1-4 0-0 0-3 0-0	FG-FGA 0-1 0-0 0-4 0-3 0-4 0-0 0-1 0-0 0-1	4-4 2-4 3-4 0-1 4-4 4-4 0-2 0-0 0-0 1-2	Off 4 4 0 1 1 0 0 0 0 0 3 2	Def 2 2 11 5 3 1 0 2 0 1 3 3 3 3	Tot 6 6 6 11 6 4 1 0 2 0 4 5 45	3 2 3 2 0 2 1 3 2	6 14 5 10 12 4 2 0 0 1	1 2 0 0 0 0 0	3 5 4 3 2 1 0 0 1 2 1 2 2 1 2 2	0 0 0 0 1 0 0 0 0	0 0 0 0 0 0 0 0 0 1	2: 2: 3: 2: 3: 1: 1: 1: 20:
# 1 1 1 1 1 1 1 1 1 1 1 1 1 1 1 1 1 1 1	Player Rylee Nudell Emily Dietz Sofija Zivaljevic Ryan Cobbins Michelle Gaislerova Nicole Scales Cirkeline Rimdal Olivia Skibiel Raquel Terrer van Go Danneka Voegeli Team Totals	f f f 8 8 8 8 8 8 9 10 10 10 10 10 10 10 10 10 10 10 10 10	Total FG-FGA 1-2 6-7 1-10 5-11 4-11 0-0 1-4 0-0 0-3 0-0 18-48 33.3% 0.0% arson h Dakota St	FG-FGA 0-1 0-0 0-4 0-3 0-4 0-0 0-1 0-0 0-1 0-0 0-14 3ré: 8-12 -Nome.	4-4 2-4 3-4 0-1 4-4 4-2 0-0 0-0 1-2 18-25 66.7% 0.0%	0ff 4 4 0 1 1 1 0 0 0 0 3 2 15	Def 2 2 11 5 3 1 0 2 0 1 1 3 3 3 0 2 0 1 1 3 0 1 1 1 2 0 1 1 1 1 1 1 1 1 1 1 1 1 1 1	Tot 6 6 6 11 6 4 1 0 2 0 4 5 45	3 3 2 3 2 0 2 1 3 2 2 1 3 2	6 14 5 10 12 4 2 0 0 1	1 1 2 0 0 0 0 0 0 0 0 0	3 5 4 3 2 1 0 0 1 2 1 2 2 1 2 2	0 0 0 0 1 0 0 0 0 2	0 0 0 0 0 0 0 0 0 1	23 22 33 28 33 11 12 8 12 14 200 Deadbs
11 14 14 15 13 13 13 14 16 17 17 18 18 18 18 18 18 18 18 18 18 18 18 18	Player Rylee Nudell Emily Dietz Sofig Zivaljevic Ryna Colbinis Ryna Colbinis Michelle Galsierova Nicole Scales Cirkeline Rimdal Olivia Sakineti Rougel Terrer van Go Dannelea Voegeli Team Totals Totals 18-16/16, 527 2446, 20 225/6, 20 22	f f f 8 8 8 8 8 8 9 10 10 10 10 10 10 10 10 10 10 10 10 10	Total FG-FGA 1-2 6-7 1-10 5-11 4-11 0-0 1-4 0-0 0-3 0-0 18-48 31.3% 0.0% 0.0% 0.0% 0.0% 0.0% 0.0% 0.0% 0	FG-FGA 0-1 0-0 0-4 0-3 0-4 0-0 0-1 0-0 0-1 0-0 0-1 0-14 3rd: 8-12 0-3 4-4 -Nome.	4-4 2-4 3-4 0-1 4-4 4-2 0-0 0-0 1-2 18-25 66.7% 0.0%	0ff 4 4 0 1 1 1 0 0 0 0 3 2 15	Def 2 2 11 5 3 1 0 2 0 1 1 3 3 3 0 2 0 1 1 3 0 1 1 1 2 0 1 1 1 1 1 1 1 1 1 1 1 1 1 1	Tot 6 6 6 11 6 4 1 0 2 0 4 5 45	3 3 2 3 2 0 2 1 3 2 2 1 3 2	6 14 5 10 12 4 2 0 0 1	1 1 2 0 0 0 0 0 0 0 0 0	3 5 4 3 2 1 0 0 1 2 1 2 2 1 2 2	0 0 0 0 1 0 0 0 0 2	0 0 0 0 0 0 0 0 0 1	Mirr 23 22 333 28 37 11 12 8 12 14 200 Deadls Reboun 1
21 34 05 22 10 13 23 33 44	Player Rylee Nudell Emily Dietz Sofija Zivaljevic Rylae (Sofija Zivaljevic) Rylae (So	f f f 8 8 8 8 8 8 8 8 8 10 10 10 10 10 10 10 10 10 10 10 10 10	Total FG-FGA 1-2 6-7 1-10 5-11 4-11 0-0 1-4 0-0 0-3 0-0 18-48 33.96 0.0% arson h Dakota St th Dakota St	FG-FGA 0-1 0-0 0-4 0-3 0-4 0-0 0-1 0-0 0-1 0-0 0-1 0-1 4-4None. t. vs Valpar 120	4-4 2-4 3-4 0-1 4-4 4-2 0-0 0-0 1-2 18-25 66.7% 0.0% 100.0%	0ff 4 4 0 1 1 1 0 0 0 0 3 2 15	Def 2 2 11 5 3 1 0 2 0 1 1 3 3 3 0 2 0 1 1 3 0 1 1 1 2 0 1 1 1 1 1 1 1 1 1 1 1 1 1 1	Tot 6 6 6 11 6 4 1 0 2 0 4 5 45	3 3 2 3 2 0 2 1 3 2 2 1 3 2	6 14 5 10 12 4 2 0 0 1	1 1 2 0 0 0 0 0 0 0 0 0	3 5 4 3 2 1 0 0 1 2 1 2 2 1 2 2	0 0 0 0 1 0 0 0 0 2	0 0 0 0 0 0 0 0 0 1	23 22 33 28 33 11 12 8 12 14 200 Deadbs

Game #3 Sunday, Nov. 17, 2019 North Dakota 65, Valpo 63

va	lparaiso 63 • 1-2,0-0	MVC														
				Total	3-Ptr		Reb	oun	ds							
**	Player			FG-FGA	FG-FGA	FT-FTA	Off		Tot	PF	TP	Α	TO	Blk	Stl	Min
12	Stoller, Addison		f	8-19	3-5	4-5	6	3	9	4	23	1	6	1	2	33
40	Morrison, Caitlin		f	1-4	0-1	4-5	1	5	6	4	6	0	2	1	0	28
15	Frederick, Shay		R	1-7	0-4	0-0	0	2	2	0	2	2	4	0	4	32
15	Weinman, Carie		8	2-7	2-6	0-0	1	1	2	0	6	0	1	0	3	25
25	Hales, Grace		8	2-4	1-3	5-5	0	4	4	3	10	0	1	0	1	36
)1	White, Grace			1-5	0-1	3-7	1	6	7	2	5	1	1	0	1	19
04	Pitts, Ilysse			1-2	0-1	3-4	0	2	2	3	5	2	3	0	2	16
13	Ellenson, Ella			2-6	1-4	1-2	0	0	0	3	6	0	1	0	0	11
	Team						0	1	1			_	1			
	Totals			18-54	7-25	20-28	9	24	33	19	63	6	20	2	13	200
	1st - PG%: 4-10 40.0%	Zed	7-17	41.2%	3rd: 5-16	31.3%	4dx			182%	Garne	184	54	33.3%		Deadba
	3FG%: 2-4 50.0% FT%: 6-9 66.7%		3-9 3-4	33.3% 75.0%	2-8 6-10	25.0% 60.0%		0-4 5-5		0.0%		7-2		28.0%	F	leboun 6.1
						322,0										0,1
No	rth Dakota 65 • 3-1,0	-0 Su	nmit													
No	rth Dakota 65 • 3-1,0	1-0 Su	nmit	Total	3-Ptr		Reb	oun	ds							
	rth Dakota 65 • 3-1,0	I-O Sui	nmit		3-Ptr FG-FGA	FT-FTA	Off	Def	ds Tot	PF	тр	A	то	Blk	Stl	Min
		1-0 Sui	nmit	Total		FT-FTA	Off 3			4	TP 16	1	2	Blk 0	2	
01	Player Jaclyn Jarnot Julia Fleecs	1-0 Sur		Total FG-FGA 5-11 1-4	FG-FGA 2-5 0-1	4-4 4-4	Off 3	Def 8	Tot 11	4	16 6	1	2 5	0	2	31 22
88 01 24	Player Jaclyn Jarnot Julia Fleecs Claire Orth	1-0 Sur	f	Total FG-FGA 5-11 1-4 1-7	FG-FGA 2-5 0-1 0-3	4-4 4-4 0-0	0ff 3 0 2	Def 8 1 0	Tot 11 1 2	4 3 1	16 6 2	0 2	2 5 3	0	0	31 22 25
01 24 10	Player Jaclyn Jarnot Julia Fleecs Claire Orth Alaina Jarnot	1-0 Sui	f f	Total FG-FGA 5-11 1-4 1-7 3-4	FG-FGA 2-5 0-1 0-3 1-2	4-4 4-4 0-0 3-5	0 g	Def 8 1 0 3	Tot 11 1 2 3	4 3 1 0	16 6 2 10	1 0 2 5	2 5 3	0 0 0	2 0 1 2	31 22 25 31
01 24 10 12 20	Player Jaclyn Jarnot Julia Fleecs Claire Orth Alaina Jarnot Mikayla Reinke	1-0 Sun	f f	Total FG-FGA 5-11 1-4 1-7 3-4 2-3	2-5 0-1 0-3 1-2 0-0	4-4 4-4 0-0 3-5 1-2	0 ff 0 2 0 1	Def 8 1 0 3 5	Tot 11 1 2 3 6	4 3 1 0 3	16 6 2 10 5	1 0 2 5	2 5 3 0	0 0 0 1	2 0 1 2 3	31 22 25 31 34
01 24 10 12 20 03	Player Jaclyn Jarnot Julia Fleecs Claire Orth Alaina Jarnot Mikayla Reinke Maggie Manson	1-0 Sur	f f 8	Total FG-FGA 5-11 1-4 1-7 3-4 2-3 2-7	FG-FGA 2-5 0-1 0-3 1-2 0-0 2-7	4-4 4-4 0-0 3-5 1-2 2-2	0 ff 0 2 0 1 0 0	Def 8 1 0 3 5	Tot 11 1 2 3 6 0	4 3 1 0 3 0	16 6 2 10 5 8	1 0 2 5 2 0	2 5 3 0 0	0 0 0 1 0	2 0 1 2 3 0	31 22 25 31 34 9
01 24 10 12 20 03	Player Jaclyn Jarnot Julia Fleecs Claire Orth Alaina Jarnot Mikayla Reinke Maggie Manson Melissa Leet	1-0 Sur	f f 8	Total FG-FGA 5-11 1-4 1-7 3-4 2-3 2-7 2-8	FG-FGA 2-5 0-1 0-3 1-2 0-0 2-7 1-1	4-4 4-4 0-0 3-5 1-2 2-2 3-4	Off 3 0 2 0 1 0 3	Def 8 1 0 3 5 0 6	Tot 11 1 2 3 6 0 9	4 3 1 0 3 0 3	16 6 2 10 5 8	1 0 2 5 2 0 1	2 5 3 3 0 0 4	0 0 0 1 0 0	2 0 1 2 3 0 0	31 22 25 31 34 9
01 24 10 12 20 03 05 11	Player Jaclyn Jarnot Julia Fleecs Claire Orth Alaina Jarnot Mikayla Reinke Maggie Manson Melissa Leet Kacie Borowicz	1-0 Sur	f f 8	Total FG-FGA 5-11 1-4 1-7 3-4 2-3 2-7 2-8 2-5	FG-FGA 2-5 0-1 0-3 1-2 0-0 2-7 1-1 1-2	4-4 4-4 0-0 3-5 1-2 2-2 3-4 0-0	Off 3 0 2 0 1 0 3 0	Def 8 1 0 3 5 0 6	Tot 11 1 2 3 6 0 9	4 3 1 0 3 0 3 0	16 6 2 10 5 8 8	1 0 2 5 2 0 1	2 5 3 0 0 4 2	0 0 0 1 0 0 2	2 0 1 2 3 0 0	31 22 25 31 34 9 18
01 24 10 12 20 03 05 11	Player Jadyn Jarnot Julia Fleecs Claire Orth Alaina Jarnot Mikayla Reinke Maggie Manson Melissa Leet Kael Borowicz Lilly Keplin	-0 Sur	f f 8	Total FG-FGA 5-11 1-4 1-7 3-4 2-3 2-7 2-8 2-5 1-8	FG-FGA 2-5 0-1 0-3 1-2 0-0 2-7 1-1 1-2 1-6	4-4 4-4 0-0 3-5 1-2 2-2 3-4 0-0 2-4	0 0 2 0 1 0 3 0 0 0 0	Def 8 1 0 3 5 0 6 1 2	Tot 11 1 2 3 6 0 9 1	4 3 1 0 3 0 3 0 3	16 6 2 10 5 8 8 5 5	1 0 2 5 2 0 1 0	2 5 3 0 0 4 2 2	0 0 0 1 0 0 2 0	2 0 1 2 3 0 0 0	31 22 25 31 34 9 18 8
01 24 10 12 20 03 05 11	Player Jaclyn Jarnot Julia Fleecs Claire Orth Alaina Jarnot Mikayla Reinke Maggie Manson Melissa Leet Kacle Borowicz Lilly Keplin Megan Zander	-0 Sur	f f 8	Total FG-FGA 5-11 1-4 1-7 3-4 2-3 2-7 2-8 2-5	FG-FGA 2-5 0-1 0-3 1-2 0-0 2-7 1-1 1-2	4-4 4-4 0-0 3-5 1-2 2-2 3-4 0-0	Off 3 0 2 0 1 0 3 0 0	Def 8 1 0 3 5 0 6 1 2	Tot 11 1 2 3 6 0 9 1 2	4 3 1 0 3 0 3 0	16 6 2 10 5 8 8	1 0 2 5 2 0 1	2 5 3 0 0 4 2	0 0 0 1 0 0 2	2 0 1 2 3 0 0	31 22 25 31 34 9 18
01 01 024 00 12 00 03 05 11	Player Jaclyn Jarnot Julia Fleecs Claire Orth Alaina Jarnot Mikayla Reinke Maggie Manson Melissa Leet Kacie Borowicz Lilly Keplin Megan Zander Team	-0 Sur	f f 8	Total FG-FGA 5-11 1-4 1-7 3-4 2-3 2-7 2-8 2-5 1-8 0-1	FG-FGA 2-5 0-1 0-3 1-2 0-0 2-7 1-1 1-2 1-6 0-0	4-4 4-4 0-0 3-5 1-2 2-2 3-4 0-0 2-4 0-0	Off 3 0 2 0 1 0 3 0 0 1 4	Def 8 1 0 3 5 0 6 1 2 1 2	Tot 11 1 2 3 6 0 9 1 2 2 6	4 3 1 0 3 0 3 0 3 1	16 6 2 10 5 8 8 5 5 0	1 0 2 5 2 0 1 0 1	2 5 3 0 0 4 2 2	0 0 0 1 0 0 2 0 0	2 0 1 2 3 0 0 0 0	31 22 25 31 34 9 18 8 15
01 24 10 12 20 03 05 11	Player Jaclyn Jarnot Julia Fleecs Claire Orth Alaina Jarnot Mikayla Reinke Maggie Manson Melissa Leet Kacle Borowicz Lilly Keplin Megan Zander	-0 Sur	f f 8	Total FG-FGA 5-11 1-4 1-7 3-4 2-3 2-7 2-8 2-5 1-8	FG-FGA 2-5 0-1 0-3 1-2 0-0 2-7 1-1 1-2 1-6	4-4 4-4 0-0 3-5 1-2 2-2 3-4 0-0 2-4	Off 3 0 2 0 1 0 3 0 0	Def 8 1 0 3 5 0 6 1 2	Tot 11 1 2 3 6 0 9 1 2	4 3 1 0 3 0 3 0 3 1	16 6 2 10 5 8 8 5 5	1 0 2 5 2 0 1 0	2 5 3 0 0 4 2 2	0 0 0 1 0 0 2 0	2 0 1 2 3 0 0 0	22 25 31 34 9 18 8
01 24 10 12 20 03 05 11 15 22	Player Jadyn Jarnot Julia Fleecs Claire Orth Alaina Jarnot Mikayla Reinke Maggie Manson Melissa Leet Kacie Borowicz Lilly Keplin Megan Zander Team Totals		f f 8 8 8 R	Total FG-FGA 5-11 1-4 1-7 3-4 2-3 2-7 2-8 2-5 1-8 0-1 19-58	FG-FGA 2-5 0-1 0-3 1-2 0-0 2-7 1-1 1-2 1-6 0-0 8-27	4-4 4-4 0-0 3-5 1-2 2-2 3-4 0-0 2-4 0-0	Off 3 0 2 0 1 0 3 0 0 1 4	Def 8 1 0 3 5 0 6 1 2 1 2 29	Tot 11 1 2 3 6 0 9 1 2 2 2 6	4 3 1 0 3 0 3 0 3 1	16 6 2 10 5 8 8 5 5 0	1 0 2 5 2 0 1 0 1 0	2 5 3 3 0 0 4 2 2 0	0 0 0 1 0 0 2 0 0 0 3	2 0 1 2 3 0 0 0 0 0	31 22 25 31 34 9 18 8 15 7
01 24 10 12 20 33 35 11 15 22	Player Jadyn Jarnot Julia Fleecs Claire Orth Alaina Jarnot Mikayla Reinke Maggie Manson Melissa Leet Kacie Borowicz Lilly Keplin Megan Zander Team Totals 18-15-08-7377 4128-81276-8278-8278-8278-8278-8278-8278-8278-8		f f 8 8 8 8 8	Total FG-FGA 5-11 1-4 1-7 3-4 2-3 2-7 2-8 2-5 1-8 0-1 19-58	FG-FGA 2-5 0-1 0-3 1-2 0-0 2-7 1-1 1-2 1-6 0-0 8-27	4-4 4-4 0-0 3-5 1-2 2-2 3-4 0-0 2-4 0-0 19-25	Off 3 0 2 0 1 0 3 0 1 4 14	Def 8 1 0 3 5 0 6 1 2 1 2 2 29	Tot 11 1 2 3 6 0 9 1 2 2 2 6	4 3 1 0 3 0 3 0 3 0 3 1	16 6 2 10 5 8 8 5 5 0	1 0 2 5 2 0 1 0 1 0	2 5 3 3 0 0 4 2 2 0	0 0 0 1 0 0 2 0 0 0 0 3	2 0 1 2 3 0 0 0 0 0	31 22 25 31 34 9 18 8 15 7 200 Deadbus
01 24 10 12 20 03 05 11 15 22	Player Jackyn Jarnot Julia Fleecs Claire Orth Alaina Jarnot Mikayla Reinke Maggie Manson Melissa Leet Kacie Borowicz Lilly Keplin Megan Zander Team Totals 10-18-57-58 5-27 41.2% 315-08 2-37 42.3% 315-08 2-37 42.3%	2nd:	f f 8 8 8 R	Total FG-FGA 5-11 1-4 1-7 3-4 2-3 2-7 2-8 2-5 1-8 0-1 19-58	FG-FGA 2-5 0-1 0-3 1-2 0-0 2-7 1-1 1-2 1-6 0-0 8-27	4-4 4-4 0-0 3-5 1-2 2-2 3-4 0-0 2-4 0-0	Off 3 0 2 0 1 0 3 0 1 4 14	Def 8 1 0 3 5 0 6 1 2 1 2 29	Tot 11 1 2 3 6 0 9 1 2 2 2 6	4 3 1 0 3 0 3 0 3 1	16 6 2 10 5 8 8 5 5 0	1 0 2 5 2 0 1 0 1 0	2 5 3 3 0 0 4 2 2 0	0 0 0 1 0 0 2 0 0 0 3	2 0 1 2 3 0 0 0 0 0	31 22 25 31 34 9 18 8 15 7
01 24 10 12 20 33 35 11 15 22	Player Jachyn Jarnot Julia Fieces Claire Orth Alaina Jarnot Mikayla Reinke Maggie Manson Mikayla Reinke Maggie Manson Melissa Leet Kacie Borowicz Lily Keplin Megan Zander Team Lily Keplin Megan Zander Team Lily Keplin Megan Zander Team Lily Keplin Megan Zander Team Lily Keplin Megan Zander Team Lily Keplin Megan Zander Team Lily Keplin Megan Zander Team Lily Keplin Megan Zander Team Lily Keplin Megan Zander Megan Zand	Zad:	f f 8 8 8 8 8 8	Total FG-FGA 5-11 1-4 1-7 3-4 2-3 2-7 2-8 2-5 1-8 0-1 19-58	FG-FGA 2-5 0-1 0-3 1-2 0-0 2-7 1-1 1-2 1-6 0-0 8-27	4-4 4-4 0-0 3-5 1-2 2-2 3-4 0-0 2-4 0-0 19-25	Off 3 0 2 0 1 0 3 0 1 4 14	Def 8 1 0 3 5 0 6 1 2 1 2 2 29	Tot 11 1 2 3 6 0 9 1 2 2 2 6	4 3 1 0 3 0 3 0 3 0 3 1	16 6 2 10 5 8 8 5 5 0	1 0 2 5 2 0 1 0 1 0	2 5 3 3 0 0 4 2 2 0	0 0 0 1 0 0 2 0 0 0 0 3	2 0 1 2 3 0 0 0 0 0	31 22 25 31 34 9 18 8 15 7
000 01 024 00 12 00 00 00 00 00 00 00 00 00 00 00 00 00	Player Jacyp Jarnot Julia Fleece Julia Fleece Julia Fleece Laire Orth Alaina Jarnot Milcayla Reinke Maggie Manson Milcayla Reinke Maggie Manson Melissa Leet Kacle Borowica Lilly Keplin Megan Zander Totals July Keplin July	Zuź: Lie Kram ne. Nort	f f g g g 4-13 2-6 2-4 er,Zac	Total FG-FGA 5-11 1-4 1-7 3-4 2-3 2-7 2-8 2-5 1-8 0-1 19-58 10-1 19-58 Brost Ma-Nome.	FG-FGA 2-5 0-1 0-3 1-2 0-0 2-7 1-1 1-2 1-6 0-0 8-27 3ed: 5-16 5-17 7-9	4-4 4-4 0-0 3-5 1-2 2-2 3-4 0-0 2-4 0-0 19-25	Off 3 0 2 0 1 0 3 0 0 1 4 4 14 44:	Def 8 1 0 3 5 0 6 1 2 1 2 2 29	Tot 11 1 2 3 6 0 9 1 2 2 2 6	4 3 1 0 3 0 3 0 3 0 3 1	16 6 2 10 5 8 8 5 5 0	1 0 2 5 2 0 1 0 1 0	2 5 3 3 0 0 4 2 2 0	0 0 0 1 0 0 2 0 0 0 0 3	2 0 1 2 3 0 0 0 0 0	31 22 25 31 34 9 18 8 15 7
000 01 024 00 12 00 00 00 00 00 00 00 00 00 00 00 00 00	Player Jackyn Jarnot Julia Fleecs Claire Orth Alaina Jarnot Mikayla Reinke Maggie Manson Mikayla Reinke Maggie Manson Meginsa Leet Kacie Borowicz Lilly Keplin Megan Zander Team Totals JENE 274 4298. JE	Zuź: Lie Kram ne. Nort	f f g g g 4-13 2-6 2-4 er,Zac	Total FG-FGA 5-11 1-4 1-7 3-4 2-3 2-7 2-8 2-5 1-8 0-1 19-58 10-1 19-58 Brost Ma-Nome.	FG-FGA 2-5 0-1 0-3 1-2 0-0 2-7 1-1 1-2 1-6 0-0 8-27 3ed: 5-16 5-17 7-9	4-4 4-4 0-0 3-5 1-2 2-2 3-4 0-0 2-4 0-0 19-25	Off 3 0 2 0 1 0 3 0 0 1 4 4 14 44:	Def 8 1 0 3 5 0 6 1 2 1 2 2 29	Tot 11 1 2 3 6 0 9 1 2 2 2 6	4 3 1 0 3 0 3 0 3 0 3 1	16 6 2 10 5 8 8 5 5 0	1 0 2 5 2 0 1 0 1 0	2 5 3 3 0 0 4 2 2 0	0 0 0 1 0 0 2 0 0 0 0 3	2 0 1 2 3 0 0 0 0 0	31 22 25 31 34 9 18 8 15 7
011 24 100 12 20 33 35 11 15 22 0ffid itte	Player Jackyn Jarnot Julia Fieces Claire Orth Claire Orth Micayla Reinke Maggie Manson Micayla Reinke Maggie Manson Micayla Reinke Maggie Manson Melissa Leet Kacie Borowicz Lilly Keplin Megan Zander Totals Totals Jack 23 4 4298 Jack 24 4298 Ja	Zuź: Lie Kram ne. Nort	f f 8 8 8 8 8 9 4-13 2-6 2-4 h Dake	Total FG-FGA 5-11 1-4 1-7 3-4 2-3 2-7 2-8 2-5 1-8 0-1 19-58 2009 Brost nia-None.	FG-FGA 2-5 0-1 0-3 1-2 0-0 2-7 1-1 1-2 1-6 0-0 8-27 3ed: 5-16 2-11 7-9	4-4 4-4 0-0 3-5 1-2 2-2 3-4 0-0 2-4 0-0 19-25	Off 3 0 2 0 1 0 3 0 0 1 4 4 14 44:	Def 8 1 0 3 5 0 6 1 2 1 2 2 29	Tot 11 1 2 3 6 0 9 1 2 2 2 6	4 3 1 0 3 0 3 0 3 0 3 1 1 18 25,0%	16 6 2 10 5 8 8 5 5 0	1 0 2 5 2 0 1 0 1 0	2 5 3 3 0 0 4 2 2 0	0 0 0 1 0 0 2 0 0 0 0 3 32,276,55 76,055	2 0 1 2 3 0 0 0 0 0 0 8	31 22 25 31 34 9 18 8 15 7
01 24 10 12 20 33 35 11 15 22	Player Jackyn Jarnot Julia Fleecs Claire Orth Alaina Jarnot Mikavla Beinke Maggie Manson Melissa Leet Kacie Borowicz Lilly Keplin Megan Zander Team Totals Lin Freen Kraess Jackyn Jacky	Zuź: Lie Kram ne. Nort	f f 8 8 8 8 8 9 4-13 2-6 2-4 cer,Zac h Dako	Total FG-FGA 5-11 1-4 1-7 3-4 2-3 2-7 2-8 2-5 1-8 0-1 19-58 10.5% 13.3% 50.5% 50.5% 50.5% 50.5% 60.5% 13.3% 50.5% 50.5% 13.3% 50.5% 13.3% 50.5% 13.3% 50.5% 13.3% 50.5% 13.3% 50.5% 13.3% 50.5% 13.3% 50.5% 13.3% 50.5% 13.3% 50.5% 13.3% 50.5% 13.3% 50.5% 13.3% 50.5% 13.3% 50.5% 13.3% 50.5% 13.3% 50.5% 13.3% 50.5% 13.3% 50.5% 13.3% 50.5%	FG-FGA 2-5 0-1 0-3 1-2 0-0 2-7 1-1 1-2 1-6 0-0 8-27 Int 5-16 1-7-9	4-4 4-4 0-0 3-5 1-2 2-2 3-4 0-0 2-4 0-0 19-25 31.3% 27.3% 27.3%	Off 3 0 2 0 1 0 3 0 0 1 4 14 4 44c	Def 8 1 0 3 5 0 6 1 2 1 2 2 29	Tot 11 1 2 3 6 0 9 1 2 2 6 43	4 3 1 0 3 0 3 0 3 0 3 1	16 6 2 10 5 8 8 5 5 0	1 0 2 5 2 0 1 0 1 0 1 0	2 5 3 3 0 0 4 2 2 0	0 0 0 1 0 0 2 0 0 0 0 3 3 32,0% 76,0%	2 0 1 2 3 0 0 0 0 0 0 8	31 22 25 31 34 9 18 8 15 7
01 24 10 12 20 33 35 11 15 22 0fficients	Player Jackyn Jarnot Julia Fieces Claire Orth Claire Orth Micayla Reinke Maggie Manson Micayla Reinke Maggie Manson Micayla Reinke Maggie Manson Melissa Leet Kacie Borowicz Lilly Keplin Megan Zander Totals Totals Jack 23 4 4298 Jack 24 4298 Ja	Zuź: Lie Kram ne. Nort	f f 8 8 8 8 8 9 4-13 2-6 2-4 h Dake	Total FG-FGA 5-11 1-4 1-7 3-4 2-3 2-7 2-8 2-5 1-8 0-1 19-58 2009 Brost nia-None.	FG-FGA 2-5 0-1 0-3 1-2 0-0 2-7 1-1 1-2 1-6 0-0 8-27 3ed: 5-16 2-11 7-9	4-4 4-4 0-0 3-5 1-2 2-2 3-4 0-0 2-4 0-0 19-25	Off 3 0 2 0 1 0 3 0 0 1 4 14 4 40:	Def 8 1 0 3 5 0 6 1 2 1 2 2 2 2 9 3 3 5 6 6 1 2 6 6 7 8 8 8 8 9 8 9 8 9 8 9 8 9 8 9 8 9 8 9	Tot 11 1 2 3 6 0 9 1 2 2 6 43	4 3 1 0 3 0 3 0 3 0 3 1 1 18 25.0% 0.0%	16 6 2 10 5 8 8 8 5 5 0	1 0 2 5 2 0 1 0 1 0 1 0	2 5 3 3 0 0 4 2 2 0 0 21 21 225	0 0 0 1 0 0 0 2 0 0 0 3 3 32,8% 29,6% 76,0%	2 0 1 2 3 0 0 0 0 0 0 8	31 22 25 31 34 9 18 8 15 7 200 Deadha leboune 6

Game #4 Thursday, Nov. 21, 2019 Northwestern 69, Valpo 48

	lparaiso 48 • 1-3,0-0 M	V.C		Total	3-Ptr		D-L	ound								
	Player			FG-FGA		FT-FTA		Def		PF	TP	Α	то	Blk	Stil	Min
**			-	1-8	0-3	2-4	1	5	6	3	4	A 4	5	0	0	29
12	Stoller, Addison		f	1-8	0-3	1-2	0	2	2	1	3		3	2	0	29
40	Morrison, Caitlin		f	2-5	2-4	0-0	0	6	6	3	6	1	3	0	0	24
05	Frederick, Shay		R	2-5	0-3		0	2	2	1	4	0	2	0	1	27
15	Weinman, Carie		8	1-5	1-4	0-0	0	0	0	1	3	1	1	0	1	20
25	Hales, Grace		R	0-1			0	1	1	0	0	0	0	0	0	3
00	Meredith, Maya			5-8	0-1	0-0	1	1	2	2	15	1	3	0	0	20
01	White, Grace			0-2	0-2	0-0	0	1	1	2	15	1	0	1	0	11
02	VanKempen, Cara			1-1	1-1	0-0	0	3	3	3	3	4	1	0	3	21
04	Pitts, Ilysse Profitt, Marlee			3-3	1-1	3-4	1	2	3	0	10	0	0	1	1	14
11				0-1	0-0	0-0	0	1	3	3	10	1	0	0	0	14
13	Ellenson, Ella			0-1	0-0	0-0	3	2	5	- 3	0	1	2	0	0	9
_	Team Totals		_	16-46	6-25	10-14	6	26	32	19		14	20	4	_	200
	Totals			10-40	0-25	10-14	1 0	26	32	19	48	14	20	4	6	200
			1-0	12.5%	3rd: 5-15	33.3%	4ds	5-13		18.5%	Gam	e: 16-		34.0%		Deadbai
	3FG%: 4-6 66.7% FT%: 1-2 50.0%		1-2	50.0%	0-6 3-4	0.0% 75.0%		2-8 5-6		11.7%		6-1		24.0%	5	Li 1.1
	Player			FG-FGA		FT-FTA		Def	Tot	PF	TP	Α	TO	Blk	Stl	Min
ee 21	Abbie Wolf		c	3-8	0-0	5-6	5	4	9	3	11	2	2	3	0	Min 27
21 44	Abie Wolf Abi Scheid		c	3-8 8-11	0-0 5-7	5-6 0-0	5	4	9	3	11 21	2	2	3	0	27 30
21 44 03	Abbie Wolf Abi Scheid Sydney Wood		c g	3-8 8-11 2-5	0-0 5-7 0-0	5-6 0-0 0-0	5 0 3	4 5 4	9 5 7	3 1 1	11 21 4	2 1 6	0 3	3 0 0	0 1 3	27 30 32
21 44 03 10	Abbie Wolf Abi Scheid Sydney Wood Lindsey Pulliam		c	3-8 8-11 2-5 1-12	0-0 5-7 0-0 0-3	5-6 0-0 0-0 0-2	5 0 3 0	4 5 4 5	9 5 7 5	3 1 1	11 21 4 2	2 1 6 3	2 0 3 1	3 0 0	0 1 3 2	27 30 32 25
21 44 03 10 12	Abbie Wolf Abi Scheid Sydney Wood Lindsey Pulliam Veronica Burton		c g	3-8 8-11 2-5 1-12 3-11	0-0 5-7 0-0 0-3 0-6	5-6 0-0 0-0 0-2 5-6	5 0 3 0	4 5 4 5 3	9 5 7 5 4	3 1 1 1 1	11 21 4 2	2 1 6 3 5	2 0 3 1 2	3 0 0 0	0 1 3 2 3	27 30 32 25 30
21 44 03 10 12 01	Abbie Wolf Abi Scheid Sydney Wood Lindsey Pulliam Veronica Burton Kaylah Rainey		c 8 8	3-8 8-11 2-5 1-12 3-11 0-0	0-0 5-7 0-0 0-3 0-6 0-0	5-6 0-0 0-0 0-2 5-6 0-0	5 0 3 0 1	4 5 4 5 3 0	9 5 7 5 4 0	3 1 1 1 1 1	11 21 4 2 11 0	2 1 6 3 5	2 0 3 1 2 0	3 0 0 0 0	0 1 3 2 3 0	27 30 32 25 30 2
21 44 03 10 12 01 02	Abbie Wolf Abi Scheid Sydney Wood Lindsey Pulliam Veronica Burton Kaylah Rainey Lauryn Satterwhite		c 8 8	3-8 8-11 2-5 1-12 3-11 0-0 1-2	0-0 5-7 0-0 0-3 0-6 0-0 0-1	5-6 0-0 0-0 0-2 5-6 0-0 0-0	5 0 3 0 1 0	4 5 4 5 3 0	9 5 7 5 4 0	3 1 1 1 1 1 0	11 21 4 2 11 0	2 1 6 3 5 1	2 0 3 1 2 0	3 0 0 0 0 0	0 1 3 2 3 0 0	27 30 32 25 30 2
21 44 03 10 12 01 02 04	Abbie Wolf Abi Scheid Sydney Wood Lindsey Pulliam Veronica Burton Kaylah Rainey Lauryn Satterwhite Bryana Hopkins		c 8 8	3-8 8-11 2-5 1-12 3-11 0-0 1-2 0-2	0-0 5-7 0-0 0-3 0-6 0-0 0-1 0-0	5-6 0-0 0-0 0-2 5-6 0-0 0-0 2-4	5 0 3 0 1 0 0	4 5 4 5 3 0 0	9 5 7 5 4 0 0 2	3 1 1 1 1 1 1 0	11 21 4 2 11 0 2	2 1 6 3 5 1 0	2 0 3 1 2 0 1	3 0 0 0 0 0 0	0 1 3 2 3 0 0	27 30 32 25 30 2 8
21 44 03 10 12 01 02 04 15	Abbie Wolf Abi Scheid Sydney Wood Lindsey Pulliam Veronica Burton Kaylah Rainey Lauryn Satterwhite Bryana Hopkins Courtney Shaw		c 8 8	3-8 8-11 2-5 1-12 3-11 0-0 1-2 0-2 1-2	0-0 5-7 0-0 0-3 0-6 0-0 0-1 0-0 0-0	5-6 0-0 0-0 0-2 5-6 0-0 0-0 2-4 1-2	5 0 3 0 1 0 0 1	4 5 4 5 3 0 0 1	9 5 7 5 4 0 2 2	3 1 1 1 1 1 1 0 1 5	11 21 4 2 11 0 2 2 3	2 1 6 3 5 1 0 0	2 0 3 1 2 0 1 0	3 0 0 0 0 0 0	0 1 3 2 3 0 0 0	27 30 32 25 30 2 8 9
21 44 03 10 12 01 02 04 15 22	Abbie Wolf Abi Scheid Sydney Wood Lindsey Pulliam Veronica Burton Kaylah Rainey Lauryn Satterwhite Bryana Hopkins Courtney Shaw Byrdy Galernik		c 8 8	3-8 8-11 2-5 1-12 3-11 0-0 1-2 0-2 1-2 4-6	0-0 5-7 0-0 0-3 0-6 0-0 0-1 0-0 0-0 2-2	5-6 0-0 0-0 0-2 5-6 0-0 0-0 2-4 1-2 0-0	5 0 3 0 1 0 0 1 1 0	4 5 4 5 3 0 0 1 1	9 5 7 5 4 0 0 2 2	3 1 1 1 1 1 1 0 1 5	11 21 4 2 11 0 2 2 3 10	2 1 6 3 5 1 0 0 1	2 0 3 1 2 0 1 0 1	3 0 0 0 0 0 0 0	0 1 3 2 3 0 0 0 0	27 30 32 25 30 2 8 9 10
21 44 03 10 12 01 02 04 15 22 32	Abbie Wolf Abi Scheid Sydney Wood Lindsey Pulliam Veronica Burton Kaylah Rainey Lauryn Satterwhite Bryana Hopkins Courtney Shaw Byrdy Galernik Amber Jamison		c 8 8	3-8 8-11 2-5 1-12 3-11 0-0 1-2 0-2 1-2 4-6 0-2	0-0 5-7 0-0 0-3 0-6 0-0 0-1 0-0 0-0 2-2 0-0	5-6 0-0 0-0 0-2 5-6 0-0 0-0 2-4 1-2 0-0 0-0	5 0 3 0 1 0 0 1 1 0 2	4 5 4 5 3 0 0 1 1 1 0	9 5 7 5 4 0 0 2 2 0 3	3 1 1 1 1 1 0 1 5 0	11 21 4 2 11 0 2 2 3 10 0	2 1 6 3 5 1 0 0 1 1	2 0 3 1 2 0 1 0 1 1 0	3 0 0 0 0 0 0 0 0	0 1 3 2 3 0 0 0 0 0	27 30 32 25 30 2 8 9 10 18 6
21 44 03 10 12 01 02 04 15 22 32	Abbie Wolf Abi Scheid Sydney Wood Lindsey Pulliam Veronica Burton Kaylah Rainey Lauryn Satterwhite Bryana Hopkins Courtney Shaw Byrdy Galernik Amber Jamison Laya Hartman		c 8 8	3-8 8-11 2-5 1-12 3-11 0-0 1-2 0-2 1-2 4-6	0-0 5-7 0-0 0-3 0-6 0-0 0-1 0-0 0-0 2-2	5-6 0-0 0-0 0-2 5-6 0-0 0-0 2-4 1-2 0-0	5 0 3 0 1 0 0 1 1 1 0 2	4 5 4 5 3 0 0 1 1 1 0	9 5 7 5 4 0 0 2 2 0 3 1	3 1 1 1 1 1 1 0 1 5	11 21 4 2 11 0 2 2 3 10	2 1 6 3 5 1 0 0 1	2 0 3 1 2 0 1 0 1	3 0 0 0 0 0 0 0	0 1 3 2 3 0 0 0 0	27 30 32 25 30 2 8 9 10 18
21 44 03 10 12 01 02 04 15 22	Abbis Wolf Abi Scheid S		c 8 8	3-8 8-11 2-5 1-12 3-11 0-0 1-2 0-2 1-2 4-6 0-2 1-3	0-0 5-7 0-0 0-3 0-6 0-0 0-1 0-0 0-0 2-2 0-0 1-2	5-6 0-0 0-0 0-2 5-6 0-0 0-0 2-4 1-2 0-0 0-0	5 0 3 0 1 0 0 1 1 0 0 2	4 5 4 5 3 0 0 1 1 1 0 1 1 2	9 5 7 5 4 0 0 2 2 0 3 1 4	3 1 1 1 1 1 0 1 5 0 0	11 21 4 2 11 0 2 2 3 10 0 3	2 1 6 3 5 1 0 0 1 1 0	2 0 3 1 2 0 1 0 1 1 0 0	3 0 0 0 0 0 0 0 0	0 1 3 2 3 0 0 0 0 0 1 0	27 30 32 25 30 2 8 9 10 18 6
21 44 03 10 12 01 02 04 15 22 32	Abbie Wolf Abi Scheid Sydney Wood Lindsey Pulliam Veronica Burton Kaylah Rainey Lauryn Satterwhite Bryana Hopkins Courtney Shaw Byrdy Galernik Amber Jamison Laya Hartman		c 8 8	3-8 8-11 2-5 1-12 3-11 0-0 1-2 0-2 1-2 4-6 0-2	0-0 5-7 0-0 0-3 0-6 0-0 0-1 0-0 0-0 2-2 0-0	5-6 0-0 0-0 0-2 5-6 0-0 0-0 2-4 1-2 0-0 0-0	5 0 3 0 1 0 0 1 1 1 0 2	4 5 4 5 3 0 0 1 1 1 0	9 5 7 5 4 0 0 2 2 0 3 1	3 1 1 1 1 1 0 1 5 0 0	11 21 4 2 11 0 2 2 3 10 0	2 1 6 3 5 1 0 0 1 1	2 0 3 1 2 0 1 0 1 1 0	3 0 0 0 0 0 0 0 0	0 1 3 2 3 0 0 0 0 0 1 0 0	27 30 32 25 30 2 8 9 10 18 6 3
21 44 03 10 12 01 02 04 15 22 32 33	Abbis Wolf Abi Scheid Abi Scheid Sydney Wood Lindsey Pulliam Veronica Burton Kaylah Rainey Lauryn Satter Lauryn Satter Lauryn Satter Bryana Hopkins Courtney Shaw Syrdy Galernik Amber Jamison Laya Hartman Team Team Team Team Team Team Team Team		c 8 8 8	3-8 8-11 2-5 1-12 3-11 0-0 1-2 0-2 1-2 4-6 0-2 1-3 24-64	0-0 5-7 0-0 0-3 0-6 0-0 0-1 0-0 0-0 2-2 0-0 1-2	5-6 0-0 0-0 0-2 5-6 0-0 0-0 2-4 1-2 0-0 0-0 0-0	5 0 3 0 1 0 0 1 1 0 0 2	4 5 4 5 3 0 0 1 1 1 0 1 1 2 27	9 5 7 5 4 0 0 2 2 0 3 1 4 42	3 1 1 1 1 1 1 0 1 5 0 0 0 0	11 21 4 2 11 0 2 2 3 10 0 3	2 1 6 3 5 1 0 0 1 1 1 0 0	2 0 3 1 2 0 1 0 1 1 0 0 1 1 0 0	3 0 0 0 0 0 0 0 0 0 0 0 0 0 0 0 0 0 0 0	0 1 3 2 3 0 0 0 0 1 0 0	27 30 32 25 30 2 8 9 10 18 6 3
21 44 03 10 12 01 02 04 15 22 32 33	Abbie Wolf Abi Scheid Abi Scheid Sydney Wood Lindsey Pulliam Veronica Burton Kaylah Rainey Lauryn Satterwhite Bryana Hopkins Courtney Shaw Byrdy Galernik Amber Jamison Laya Hartman Team Totals		c 8 8 8	3-8 8-11 2-5 1-12 3-11 0-0 1-2 0-2 1-2 4-6 0-2 1-3	0-0 5-7 0-0 0-3 0-6 0-0 0-1 0-0 0-0 2-2 0-0 1-2	5-6 0-0 0-0 0-2 5-6 0-0 0-0 2-4 1-2 0-0 0-0 0-0	5 0 3 0 1 0 0 1 1 0 2 0 2	4 5 4 5 3 0 0 1 1 1 0 1 1 2 27	9 5 7 5 4 0 0 2 2 0 3 1 4 42	3 1 1 1 1 1 0 1 5 0 0 0	11 21 4 2 11 0 2 2 3 10 0 3	2 1 6 3 5 1 0 0 1 1 0 0	2 0 3 1 2 0 1 0 1 1 0 0 0	3 0 0 0 0 0 0 0 0 0	0 1 3 2 3 0 0 0 0 1 0 0	27 30 32 25 30 2 8 9 10 18 6 3
21 44 03 10 12 01 02 04 15 22 32 33	Abbis Wolf Abi Scheid Sydney Wood Lindsey Pulliam Veronica Burton Kaylah Rainey Lauryn Satterwhite Bryana Hopkins Courtney Shaw Byrdy Galernik Amber Jamison Team Team Team Team Team Team Team Team	2	c 8 8 8 8	3-8 8-11 2-5 1-12 3-11 0-0 1-2 0-2 1-2 4-6 0-2 1-3 24-64	0-0 5-7 0-0 0-3 0-6 0-0 0-1 0-0 0-0 2-2 0-0 1-2 8-21	5-6 0-0 0-0 0-2 5-6 0-0 0-0 2-4 1-2 0-0 0-0 13-20	5 0 3 0 1 0 0 1 1 0 2 0 2	4 5 4 5 3 0 0 1 1 1 0 1 1 2 27	9 5 7 5 4 0 0 2 2 0 3 1 4 42	3 1 1 1 1 1 1 0 1 5 0 0 0 0	11 21 4 2 11 0 2 2 3 10 0 3	2 1 6 3 5 1 0 0 1 1 1 0 0	2 0 3 1 2 0 1 0 1 1 0 0 0	3 0 0 0 0 0 0 0 0 0 0 0 0 0 0 0 0 0 0 0	0 1 3 2 3 0 0 0 0 1 0 0	27 30 32 25 30 2 8 9 10 18 6 3
21 44 03 10 12 01 02 04 15 22 32 33	Abbie Wolf Abi Scheid Sydney Wood Lindsey Pulliam Veronica Barton Kaylah Rainey Lauryn Satterwhite Bryana Hopkins Courtney Shaw Byrdy Galernik Amber Jamison Laya Hartman Totals John John John John John John John John	lnouye,	c 8 8 8 8	3-8 8-11 2-5 1-12 3-11 0-0 1-2 0-2 1-2 4-6 0-2 1-3 24-64	0-0 5-7 0-0 0-3 0-6 0-0 0-1 0-0 0-0 2-2 0-0 1-2 8-21	5-6 0-0 0-0 0-2 5-6 0-0 0-0 2-4 1-2 0-0 0-0 13-20	5 0 3 0 1 0 0 1 1 0 2 0 2	4 5 4 5 3 0 0 1 1 1 0 1 1 2 27	9 5 7 5 4 0 0 2 2 0 3 1 4 42	3 1 1 1 1 1 1 0 1 5 0 0 0 0	11 21 4 2 11 0 2 2 3 10 0 3	2 1 6 3 5 1 0 0 1 1 1 0 0	2 0 3 1 2 0 1 0 1 1 0 0 0	3 0 0 0 0 0 0 0 0 0 0 0 0 0 0 0 0 0 0 0	0 1 3 2 3 0 0 0 0 1 0 0	27 30 32 25 30 2 8 9 10 18 6 3
21 44 03 10 12 01 02 04 15 22 33 33	Abbis Wolf Abi Scheid Sydney Wood Lindsey Pulliam Veronica Burton Kaylah Rainey Lauryn Satterwhite Bryana Hopkins Courtney Shaw Brydy Galernik Amber Jamison Laya Hartman Team Team Laya Hartman Laya	Inouye, Norths	c 8 8 8 8 8-4 3-2 Gina	3-8 8-11 2-5 1-12 3-11 0-0 1-2 0-2 1-2 4-6 0-2 1-3 24-64 75.9% 0.2% 0.2% 0.2% 0.2% 0.2% 0.2% 0.2% 0.2	0-0 5-7 0-0 0-3 0-6 0-0 0-1 0-0 0-2 2-2 0-0 1-2 8-21	5-6 0-0 0-0 0-2 5-6 0-0 0-0 2-4 1-2 0-0 0-0 0-0 13-20 22.8% 14.3%	5 0 3 0 1 0 0 1 1 1 0 2 0 2 1 15	4 5 4 5 3 0 0 1 1 1 0 1 1 2 27	9 5 7 5 4 0 0 2 2 0 3 1 4 42	3 1 1 1 1 1 1 0 1 5 0 0 0 0	11 21 4 2 11 0 2 2 3 10 0 3	2 1 6 3 5 1 0 0 1 1 1 0 0	2 0 3 1 2 0 1 0 1 1 0 0 0	3 0 0 0 0 0 0 0 0 0 0 0 0 0 0 0 0 0 0 0	0 1 3 2 3 0 0 0 0 1 0 0	277 300 322 255 300 2 8 8 9 100 188 6 6 3
21 44 03 10 12 01 02 04 15 22 32 33 Tecl Atte	Abbis Wolf Abi Scheid Sydney Wood Lindsey Pulliam Veronica Burton Kaylah Raine Veronica Burton Kaylah Raine Byrana Hopkins Courtney Shaw Byrang Hopkins Courtney Shaw Byrang Hopkins Totals Let Tee Burton Let Tee	Inouye, Norths and: 0.	c 8 8 8 8 8-4 3-2 Gina	3-8 8-11 2-5 1-12 3-11 0-0 1-2 0-2 1-2 4-6 0-2 1-3 24-64 75.9% 0.2% 0.2% 0.2% 0.2% 0.2% 0.2% 0.2% 0.2	0-0 5-7 0-0 0-3 0-6 0-0 0-1 0-0 0-0 2-2 0-0 1-2 8-21 2-4 5-18 5	5-6 0-0 0-0 0-2 5-6 0-0 0-0 2-4 1-2 0-0 0-0 0-0 13-20 22.8% 14.3%	5 0 3 0 1 0 0 1 1 1 0 2 0 2 1 15	4 5 4 5 3 0 0 1 1 1 0 1 1 2 27	9 5 7 5 4 0 0 2 2 0 3 1 4 42	3 1 1 1 1 1 1 0 1 5 0 0 0 0	11 21 4 2 11 0 2 2 3 10 0 3	2 1 6 3 5 1 0 0 1 1 1 0 0 20	2 0 3 1 2 0 1 0 1 1 0 0 0	3 0 0 0 0 0 0 0 0 0 0 0 0 0 0 0 0 0 0 0	0 1 3 2 3 0 0 0 0 0 1 0 0	277 300 322 255 300 2 8 8 9 100 188 6 6 3
21 44 03 10 12 01 02 04 15 22 32 33 0fflid Teckle Attec	Abbie Wolf Ahi Scheid Sydney Wood Lindsey Pulliam Veronica Burton Kaylah Rainey Lauryn Satterwhite Beynan Hopkins Courtney Shaw Bayrdy Galernik Amber Jamison Layay Hartman Team Team Team Team Team Team Team Team	Inouye, Norths and: 0.	c 8 8 8 8 8 8 6 1-4 1-4 1-2 Gino west	3-8 8-11 2-5 1-12 3-11 0-0 1-2 0-2 1-2 4-6 0-2 1-3 24-64	0-0 5-7 0-0 0-3 0-6 0-0 0-1 0-0 2-2 0-0 1-2 8-21 2rd 5-38 45	5-6 0-0 0-0 0-2 5-6 0-0 0-0 2-4 1-2 0-0 0-0 13-20 27.0% 13-20 0-0 Played at	5 0 3 0 1 0 0 1 1 1 0 2 0 2 1 15	4 5 4 5 3 0 0 1 1 1 0 1 1 2 27	9 5 7 5 4 0 0 2 2 0 3 1 4 42	3 1 1 1 1 1 1 0 0 1 5 0 0 0 0	111 21 4 2 11 0 2 2 3 10 0 3	2 1 6 3 5 1 0 0 1 1 1 0 0 20 20 8 13-13-14-14-14-14-14-14-14-14-14-14-14-14-14-	2 0 3 1 2 0 1 0 1 1 0 0 1 1 1 0 0	3 0 0 0 0 0 0 0 0 0 0 0 0 0 0 0 0 0 0 0	0 1 3 2 3 0 0 0 0 0 1 0 0	277 300 322 255 300 2 8 8 9 100 188 6 6 3

Last FG - VALPO 4th-02:16, NU 4th-00:48. Largest lead - VALPO None, NU by 31 4th-05:52. VALPO led for 00:00. NU led for 39:50. Game was tied for 00:10.

Game #5 Sunday, Nov. 24, 2019 Valpo 95, Bowling Green 90 (ot)

D.	wling Green 90 • 3-1.0-0	MAC													
ьо	wing di een 50 • 3-1,0-0	MAC	Total	3-Ptr		Rel	nunc	k							
	Player		FG-FGA		FT-FTA			Tot	PF	TP	Α	TO	RIk	Stl	Min
35	Kadie Hempfling	ſ	4-8	1-1	2-2	2	3	5	5	11	3	3	0	1	20
24	Iane Uecker		1-1	0-0	0-0	1	0	1	4	2	0	1	0	0	7
04	Madisen Parker	8	10-17	7-12	1-2	2	3	5	1	28	2	3	0	0	44
11	Mari Hill		1-4	0-3	2-4	0	0	0	4	4	1	0	0	0	22
23	Caterrion Thompson		5-13	0-3	6-8	3	9	12	2	16	5	3	0	1	36
05	Elissa Brett		1-8	0-1	3-7	4	5	9	2	5	1	2	0	0	27
14	Kaillie Hall		1-6	0-0	3-4	i	1	2	5	5	3	1	0	1	28
21	Morgan McMillen		3-7	3-6	0-0	0	2	2	2	9	0	1	0	0	14
55	Angela Perry		3-7	0-0	4-8	3	4	7	3	10	0	2	2	1	27
33	Team		1 3 3	""		1	1	2	,			-	-	-	
_	Totals		29-67	11-26	21-35	17	28	45	28	90	15	16	2	4	225
		nd: 5-14	35.7%	3nt 8-13	61.5%	40:	6-14		12.9%	Gam	e: 29-		43.7%		Deadball
	3FG%: 4-10 40.0% ET%: 56 81.1%	3-5	60.0%	1-1	100.0%		2-6		13.3%		11- 21-		42.3%		Rebounds 7
															,
Va	lparaiso 95 • 2-3,0-0 MV	rc .													
			Total	3-Ptr			onunc	le .							
	Player		FG-FGA	FG-FGA	FT-FTA	Off	Def		PF	TP	Α	TO	Blk	Stl	Min
	Player Stoller, Addison	f		FG-FGA 1-1	FT-FTA 0-0			Tot 6	5	TP	A 0	3	Blk 0	2	Min 24
12		f	FG-FGA			Off	Def	Tot	5						24 13
12 40	Stoller, Addison		FG-FGA 3-6	1-1	0-0	Off 3	Def 3 0 1	Tot 6 0	5 4 3	7	0	3	0 1 0	0	24
12 40 05	Stoller, Addison Morrison, Caitlin Frederick, Shay Weinman, Carie	f	FG-FGA 3-6 1-5	1-1	0-0 2-2	Off 3 0	Def 3 0	6 0 1	5 4 3 3	7 4 21 18	0 6 1	3 2	0	2	24 13
12 40 05 15	Stoller, Addison Morrison, Caitlin Frederick, Shay	f 8	FG-FGA 3-6 1-5 4-11	1-1 0-4 0-4	0-0 2-2 13-14	0 off 0	Def 3 0 1	Tot 6 0 1 4 7	5 4 3 3	7 4 21	0	3 2 1	0 1 0	2 0 1 1	24 13 34
12 40 05 15 25	Stoller, Addison Morrison, Caitlin Frederick, Shay Weinman, Carie	8	3-6 1-5 4-11 6-10	1-1 0-4 0-4 4-8	0-0 2-2 13-14 2-4	0 0 0 1 1 0 0	Def 3 0 1 3 6	Tot 6 0 1 4 7	5 4 3 3 2 0	7 4 21 18	0 0 6 1	3 2 1 1 0 0	0 1 0 0	2 0 1 1 1 0	24 13 34 39 42 1
12 40 05 15 25 00	Stoller, Addison Morrison, Caitlin Frederick, Shay Weinman, Carie Hales, Grace	8	FG-FGA 3-6 1-5 4-11 6-10 7-10	1-1 0-4 0-4 4-8 0-2 0-0 0-1	0-0 2-2 13-14 2-4 7-7	0 0 1 1 0 3 3	Def 3 0 1 3 6 0 5	Tot 6 0 1 4 7 0 8	5 4 3 3 2 0 2	7 4 21 18 21 0 6	0 0 6 1 2 1	3 2 1 1 0 0 5	0 1 0 0	2 0 1 1 1 0 0	24 13 34 39 42
12 40 05 15 25 00	Stoller, Addison Morrison, Caitlin Frederick, Shay Weinman, Carie Hales, Grace Meredith, Maya	8	3-6 1-5 4-11 6-10 7-10 0-0	1-1 0-4 0-4 4-8 0-2 0-0	0-0 2-2 13-14 2-4 7-7 0-0	0 0 0 1 1 0 0	Def 3 0 1 3 6 0 5 4	Tot 6 0 1 4 7 0 8 4	5 4 3 3 2 0 2	7 4 21 18 21 0 6	0 6 1 2 1 1	3 2 1 1 0 0	0 1 0 0 0	2 0 1 1 1 0 0	24 13 34 39 42 1
12 40 05 15 25 00 01 02	Stoller, Addison Morrison, Caitlin Frederick, Shay Weinman, Carie Hales, Grace Meredith, Maya White, Grace	8	3-6 1-5 4-11 6-10 7-10 0-0 2-6	1-1 0-4 0-4 4-8 0-2 0-0 0-1 3-4 0-1	0-0 2-2 13-14 2-4 7-7 0-0 2-3	0 0 0 1 1 0 3 0 1 1	Def 3 0 1 3 6 0 5 4	Tot 6 0 1 4 7 0 8 4 3	5 4 3 3 2 0 2 3 4	7 4 21 18 21 0 6 9	0 6 1 2 1 1 1	3 2 1 1 0 0 5	0 1 0 0 0 0	2 0 1 1 1 0 0 1	24 13 34 39 42 1 19 18 16
12 40 05 15 25 00 01 02 04	Stoller, Addison Morrison, Caitlin Frederick, Shay Weinman, Carie Hales, Grace Meredith, Maya White, Grace VanKempen, Cara	8	7-10 0-0 2-6 3-5 4-11 6-10 7-10 0-0 2-6 3-5	1-1 0-4 0-4 4-8 0-2 0-0 0-1 3-4	0-0 2-2 13-14 2-4 7-7 0-0 2-3 0-0	0 0 0 1 1 1 0 3 0 0	Def 3 0 1 3 6 0 5 4	Tot 6 0 1 4 7 0 8 4 3 0	5 4 3 3 2 0 2 3 4 0	7 4 21 18 21 0 6 9 3 3	0 6 1 2 1 1	3 2 1 1 0 0 5 0 1	0 1 0 0 0 0 0	2 0 1 1 1 0 0 1 0 0	24 13 34 39 42 1 19
12 40 05 15 25 00 01 02 04 11	Stoller, Addison Morrison, Caitlin Frederick, Shay Weinman, Carie Hales, Grace Meredith, Maya White, Grace VanKempen, Cara Pitts, Ilysse	8	FG-FGA 3-6 1-5 4-11 6-10 7-10 0-0 2-6 3-5 1-3	1-1 0-4 0-4 4-8 0-2 0-0 0-1 3-4 0-1	0-0 2-2 13-14 2-4 7-7 0-0 2-3 0-0 1-2	0 0 0 1 1 0 3 0 1 1	Def 3 0 1 3 6 0 5 4 2 0 1	Tot 6 0 1 4 7 0 8 4 3 0 2	5 4 3 3 2 0 2 3 4	7 4 21 18 21 0 6 9	0 6 1 2 1 1 1	3 2 1 1 0 0 5 0	0 1 0 0 0 0 0	2 0 1 1 1 0 0 1	24 13 34 39 42 1 19 18 16
12 40 05 15 25 00 01 02 04 11	Stoller, Addison Morrison, Caitlin Frederick, Shay Weinman, Carie Hales, Grace Meredith, Maya White, Grace Vankempen, Cara Pitts, Ilysse Profitt, Marlee	8	FG-FGA 3-6 1-5 4-11 6-10 7-10 0-0 2-6 3-5 1-3	1-1 0-4 0-4 4-8 0-2 0-0 0-1 3-4 0-1 1-3	0-0 2-2 13-14 2-4 7-7 0-0 2-3 0-0 1-2 0-0	Off 3 0 0 1 1 0 3 0 1	Def 3 0 1 3 6 0 5 4 2	Tot 6 0 1 4 7 0 8 4 3 0 2 3	5 4 3 3 2 0 2 3 4 0	7 4 21 18 21 0 6 9 3 3	0 6 1 2 1 1 1 2	3 2 1 1 0 0 5 0 1	0 1 0 0 0 0 0 1	2 0 1 1 1 0 0 1 0 0	24 13 34 39 42 1 19 18 16 5
12 40 05 15 25 00 01 02 04 11	Stoller, Addison Morrison, Caitlin Frederick, Shay Weinman, Carie Hales, Grace Hales, Grace VanKempen, Cara Pitts, Ilysse Profitt, Marlee Ellenson, Ella	8	FG-FGA 3-6 1-5 4-11 6-10 7-10 0-0 2-6 3-5 1-3	1-1 0-4 0-4 4-8 0-2 0-0 0-1 3-4 0-1 1-3	0-0 2-2 13-14 2-4 7-7 0-0 2-3 0-0 1-2 0-0	Off 3 0 0 1 1 0 3 0 1 0	Def 3 0 1 3 6 0 5 4 2 0 1	Tot 6 0 1 4 7 0 8 4 3 0 2	5 4 3 3 2 0 2 3 4 0	7 4 21 18 21 0 6 9 3 3	0 6 1 2 1 1 1 2	3 2 1 1 0 0 5 0 1	0 1 0 0 0 0 0 1	2 0 1 1 1 0 0 1 0 0	24 13 34 39 42 1 19 18 16 5
12 40 05 15 25 00 01 02 04 11	Stoller, Addison Morrison, Caitlin Frederick, Shay Weinman, Carie Hales, Grace Meredith, Maya White, Grace VanKempen, Cara Pitts, Ilysse Profitt, Marlee Ellenson, Ella Team Totals	f 8 8 8 8	FG-FGA 3-6 1-5 4-11 6-10 7-10 0-0 2-6 3-5 1-3 1-4 1-6 29-66	1-1 0-4 0-4 4-8 0-2 0-0 0-1 3-4 0-1 1-3 1-5	0-0 2-2 13-14 2-4 7-7 0-0 2-3 0-0 1-2 0-0 0-0	Off 3 0 0 1 1 0 3 0 1 0 1	Def 3 0 1 3 6 0 5 4 2 0 1 2 27	Tot 6 0 1 4 7 0 8 4 3 0 2 3 38	5 4 3 3 2 0 2 3 4 0 5	7 4 21 18 21 0 6 9 3 3 3	0 0 6 1 2 1 1 1 2 1 1 1 1 2 1	3 2 1 1 0 0 5 0 1 0 2	0 1 0 0 0 0 0 0 1 0 0 1 3	2 0 1 1 1 0 0 1 0 0 0	24 13 34 39 42 1 19 18 16 5 14 225
12 40 05 15 25 00 01 02 04 11	Stoller, Addison Morrison, Caitlin Frederick, Shay Weinman, Carie Hales, Grace Meredith, Maya White, Grace VanKempen, Cara Pitts, Ilysse Profitt, Mariee Ellenson, Ella Team	f 8 8 8 8	FG-FGA 3-6 1-5 4-11 6-10 7-10 0-0 2-6 3-5 1-3 1-4 1-6	1-1 0-4 0-4 4-8 0-2 0-0 0-1 3-4 0-1 1-3 1-5	0-0 2-2 13-14 2-4 7-7 0-0 2-3 0-0 1-2 0-0 0-0	Off 3 0 0 1 1 1 0 3 0 1 1 1 1 1 1 1 1 1 1 1	Def 3 0 1 3 6 0 5 4 2 0 1 2 27	Tot 6 0 1 4 7 0 8 4 3 0 2 3 38	5 4 3 3 2 0 2 3 4 0 5	7 4 21 18 21 0 6 9 3 3 3	0 0 6 1 2 1 1 1 1 2 1 1	3 2 1 1 0 0 5 0 1 0 2	0 1 0 0 0 0 0 0 1 0 0 1	2 0 1 1 1 0 0 1 0 0 0	24 13 34 39 42 1 19 18 16 5 14 225
12 40 05 15 25 00 01 02 04 11	Stoller, Addison Morrison, Caitlin Frederick, Shay Weinman, Carie Hales, Grace Meredith, Maya Mitte, Grace VanKempen, Cara Pitts, Ilysse Profitt, Marlee Ellerson, Ella Team Totals Totals 18 105 105 105 105 105 105 105 105 105 105	f 8 8 8 8 8 8 8 18 18 18 18 18 18 18 18 1	FG-FGA 3-6 1-5 4-11 6-10 7-10 0-0 2-6 3-5 1-3 1-4 1-6 29-66	1-1 0-4 0-4 4-8 0-2 0-0 0-1 3-4 0-1 1-3 1-5	0-0 2-2 13-14 2-4 7-7 0-0 2-3 0-0 1-2 0-0 0-0 27-32 50.0% 44.4% 87.5%	Off 3 0 0 1 1 1 0 3 0 1 1 1 1 1 1 1 1 1 1 1	Def 3 0 1 3 6 0 5 4 2 0 1 2 27	Tot 6 0 1 4 7 0 8 4 3 0 2 3 38	5 4 3 3 2 0 2 3 4 0 5	7 4 21 18 21 0 6 9 3 3 3	0 0 6 1 2 1 1 1 1 2 1 1 1 1 1 2	3 2 1 1 0 0 5 0 1 0 2	0 1 0 0 0 0 0 0 1 0 0 1 3	2 0 1 1 1 0 0 1 0 0 0	24 13 34 39 42 1 19 18 16 5 14 225
12 40 05 15 25 00 01 02 04 11 13	Stoller, Addison Morrison, Caitlin Frederick, Shay Weinman, Carie Hales, Grace Meredith, Maya White, Grace VanKempen, Cara Pitts, Ilysse Profitt, Marfee Ellenson, Ella Team Totals In-FES. 412 333% 25 FTS. 64 22 2020%, 137 FTS. 64 2020%, 137 FTS. 64 2020%, 137 FTS. 65 2020%, 137 FTS. 64 2020%, 137 FTS. 65 2020%, 137 FTS. 65 2020%, 137 FTS. 66 2020%, 137	nd: 6-16 2-9 1-1	FG-FGA 3-6 1-5 4-11 6-10 7-10 0-0 2-6 3-5 1-3 1-4 1-6 29-66 37.5% 22.2% 100.0% Camarota,	1-1 0-4 0-4 4-8 0-2 0-0 0-1 3-4 0-1 1-3 1-5	0-0 2-2 13-14 2-4 7-7 0-0 2-3 0-0 1-2 0-0 0-0 27-32 50.0% 44.4% 87.5%	Off 3 0 0 1 1 1 0 3 0 1 1 1 1 1 1 1 1 1 1 1	Def 3 0 1 3 6 0 5 4 2 0 1 2 27	Tot 6 0 1 4 7 0 8 4 3 0 2 3 38	5 4 3 3 2 0 2 3 4 0 5	7 4 21 18 21 0 6 9 3 3 3	0 0 6 1 2 1 1 1 1 2 1 1 1 1 1 2	3 2 1 1 0 0 5 0 1 0 2	0 1 0 0 0 0 0 0 1 0 0 1 3	2 0 1 1 1 0 0 1 0 0 0	24 13 34 39 42 1 19 18 16 5 14 225
12 40 05 15 25 00 01 02 04 11 13	Stoller, Addison Morrison, Caitlin Frederick, Shay Weinman, Carie Hales, Grace Meredith, Maya Mitte, Grace VanKempen, Cara Pitts, Ilysse Profitt, Marlee Ellerson, Ella Team Totals Totals 18 105 105 105 105 105 105 105 105 105 105	nd: 6-16 2-9 1-1	FG-FGA 3-6 1-5 4-11 6-10 7-10 0-0 2-6 3-5 1-3 1-4 1-6 29-66 37.5% 22.2% 100.0% Camarota,	1-1 0-4 0-4 4-8 0-2 0-0 0-1 3-4 0-1 1-3 1-5	0-0 2-2 13-14 2-4 7-7 0-0 2-3 0-0 1-2 0-0 0-0 27-32 50.0% 44.4% 87.5%	Off 3 0 0 1 1 1 0 3 0 1 1 1 1 1 1 1 1 1 1 1	Def 3 0 1 3 6 0 5 4 2 0 1 2 27	Tot 6 0 1 4 7 0 8 4 3 0 2 3 38	5 4 3 3 2 0 2 3 4 0 5	7 4 21 18 21 0 6 9 3 3 3	0 0 6 1 2 1 1 1 1 2 1 1 1 1 1 2	3 2 1 1 0 0 5 0 1 0 2	0 1 0 0 0 0 0 0 1 0 0 1 3	2 0 1 1 1 0 0 1 0 0 0	24 13 34 39 42 1 19 18 16 5 14 225
12 40 05 15 25 00 01 02 04 11 13	Stoller, Addison Morrison, Caitlin Frederick, Shay Weinman, Carie Hales, Grace Mercelith, Maya White, Grace VanKempen, Cara Pitts, Ilysse Profitt, Marlee Ellerston, Ella Team Totals Totals Team Totals	nd: 6-16 2-9 1-1 Herriman	FG-FGA 3-6 1-5 4-11 6-10 0-0 2-6 3-5 1-3 1-4 1-6 29-66 37.5% 22.2% 100.0%	1-1 0-4 0-4 4-8 0-2 0-0 0-1 3-4 0-1 1-3 1-5	0-0 2-2 13-14 2-4 7-7 0-0 2-3 0-0 1-2 0-0 0-0 27-32	Off 3 0 0 0 1 1 0 3 0 0 1 1 1 1 1 1 1 46:	Def 3 0 1 3 6 0 5 4 2 0 1 2 27	Tot 6 0 1 4 7 0 8 4 3 0 2 3 38	5 4 3 3 2 0 2 3 4 0 5	7 4 21 18 21 0 6 9 3 3 3	0 0 6 1 2 1 1 1 1 2 1 1 1 1 1 2	3 2 1 1 0 0 5 0 1 0 2	0 1 0 0 0 0 0 0 1 0 0 1 3	2 0 1 1 1 0 0 1 0 0 0	24 13 34 39 42 1 19 18 16 5 14 225
12 40 65 15 25 60 61 62 64 11 13 Office Atte 201	Stoller, Addison Morrison, Catilin Frederick, Shay Weinman, Carie Hales, Grace Meredith, Maya White, Grace VanKempen, Cara Pitts, Ilysse Profitt, Mariee Ellerson, Ella Team Totals 1815-556 412 133% 2 2 3556 1 3 143% 1815-556 412 133% 2 143% 1815-556 412 133% 2 143% 1815-556 412 133% 2 143% 1815-556 412 133% 2 143% 1815-556 412 133% 2 143% 1815-556 412 133% 2 143% 1815-556 412 133% 1815-5	nd: 6-16 2-9 1-11 Herriman ne: Valpan nd: 0. Bov	FG-FGA 3-6 1-5 4-11 6-10 0-0 2-6 3-5 1-3 1-4 1-6 29-66 37.5% 22.2% 100.0%	1-1 0-4 0-4 4-8 0-2 0-0 0-1 3-4 0-1 1-3 1-5 10-33 3rd 7-14 4-9 7-8 Brad Maxey	0-0 2-2 13-14 2-4 7-7 0-0 2-3 0-0 1-2 0-0 0-0 27-32	Off 3 0 0 1 1 0 3 0 1 1 0 1 1 1 1 1 1 1 1 1	Def 3 0 1 3 6 0 5 4 2 0 1 2 27 8-15 2-4 7-10	Tot 6 0 1 4 7 0 8 4 3 0 2 3 38	5 4 3 3 2 0 2 2 3 4 0 5 5	7 4 21 18 21 0 6 9 3 3 3 3 3	0 0 6 1 2 1 1 1 2 1 1 1 2 1 1 1 2 1 2 1 2 1	3 2 1 1 0 0 5 0 1 0 2 15 15 2 2 1 1 1 2 2 1 1 1 1 1 1 1 1 1	0 1 0 0 0 0 0 0 1 0 0 1 3 3 43.9%	2 0 1 1 1 1 0 0 0 0 0 0 6	24 13 34 39 42 1 19 18 16 5 14 225 Deadball 3,1
12 40 05 15 25 00 01 02 04 11 13 Offici Atte 201	Stoller, Addison Morrison, Caitlin Frederick, Shay Weimman, Carie Hales, Grace Mercelith, Maya White, Grace VanKempen, Cara Pitts, Ilysse Profitt, Marie Ellenson, Ella Team Totals In-Stw. #12 1239, 2 MSW. 127 1439, 1 MSW. 127 1	nd: 6-16 2-9 1-1 Herriman ne. Valpan	FG-FGA 3-6 1-5 4-11 6-10 7-10 0-0 2-6 3-5 1-3 1-4 1-6 129-66 275% 229% 1000% 1000% 10100 Gamarota, raiso-None.	1-1 0-4 0-4 4-8 0-2 0-0 0-1 3-4 0-1 1-3 1-5 10-33 3rd: 7-16 4-9 7-4 Brad Maxes	0-0 2-2 13-14 2-4 7-7 0-0 2-3 0-0 1-2 0-0 0-0 27-32 50.0% 44.0% 87.5%	Off 3 0 0 1 1 0 3 0 1 1 1 1 1 1 1 1 1 1 1 1	Def 3 0 1 3 6 0 5 4 2 0 1 2 27	Tot 6 0 1 4 7 0 8 4 3 0 2 3 38	5 4 3 3 2 0 2 3 4 0 5 3 3 1 2 0 5 3 3 3 3 3 3 3 3 3 3 3 3 3 3 3 3 3 3	7 4 21 18 21 0 6 9 3 3 3 3 3	0 0 6 1 2 1 1 1 2 1 1 1 1 1 1 1 1 1 1 1 1 1	3 2 1 1 0 0 5 0 1 0 2 15	0 1 0 0 0 0 0 0 1 0 0 1 3 3 43.9%	2 0 1 1 1 0 0 0 0 0 6	24 13 34 39 42 1 19 18 16 5 14 225

Game #6 Wednesday, Nov. 27, 2019 Valpo 61, Toledo 54

Vai	lparaiso 61 • 3-3.0-0	MVC														
• ••	ipurui30 01 - 5 5,0 0			Total	3-Ptr		Rel	onin	łe							
	Player			FG-FG/	FG-FGA	FT-FTA	Off	Def	Tot	PF	TP	Α	TO	RIk	Sti	Min
12	Stoller, Addison		f	1-7	0-3	1-2	1	5	6	2	3	2	1	0	3	30
40	Morrison, Caitlin		f	1-3	0-1	0-0	0	4	4	2	2	0	0	0	1	13
15	Frederick, Shav		8	2-8	1-4	1-2	0	3	3	1	6	7	2	0	î	30
15	Weinman Carie		8	7-10	6-8	0-0	0	2	2	2	20	1	0	0	0	32
25	Hales, Grace		8	2-4	1-2	2-2	0	1	1	3	7	1	2	2	0	30
11	White Grace			3-6	1-2	2-2	1	7	8	2	9	1	4	0	2	27
12	VanKempen, Cara			0-1	0-1	0-0	0	0	0	1	0	0	1	0	0	4
14	Pitts, Ilvsse			2-3	0-1	3-4	1	4	5	3	7	1	2	0	1	20
11	Profitt, Marlee			2-2	0-0	0-0	1	2	3	2	4	0	2	0	0	8
13	Ellenson, Ella			1-1	1-1	0-0	0	0	0	1	3	0	0	0	0	6
	Team						0	0	0		- "	-	2			
	Totals			21-45	10-23	9-12	4	28	32	19	61	13	16	2	8	200
	1e-80% 7.17 913%	7nd	5.15	111%	Ted: 6-10	60.0%	an-	1.0		75%	Gara	e 21.	45	46.7%		Deadhal
	TECN: 44 667%		3.8	37.5%	3.5											
	FT%: 0-0 0.0% ledo 54 • 1-4,0-0 MA	2	2-2	Total	3-Ptr	SELPS SELPS		0-4 6-8 oune	-	0.0% '5.0% PF	тр	10- 9-		43.5% 75.0% Blk	Stil	tebound 3
	FT%: 0-0 0.0% ledo 54 • 1-4,0-0 MA	Ē.		Total	3-Ptr	50.0%		6-8 soun	is .	5.0%	TP 7	9.	12	75.0%		3
To	Player	С	2-2	Total FG-FG/	3-Ptr FG-FGA	50.0% FT-FTA	Off	Def 0	is Tot	PF 2 2		A	TO	75.0% Blk	Stl 0 0	3 Min
11	Player Mali Morgan-Elliott		2-2	Total FG-FG/ 2-5	3-Ptr FG-FGA 0-2 0-0 0-3	50.0% FT-FTA 3-4	0ff 3 3 4	Def 0 3	is Tot 3 6	PF 2 2 2 2	7 13 8	A 1 0 0	TO 1	75.0% Blk 0 0	Stl 0 0 3	Min 22 29 32
11 23	Player Mali Morgan-Elliott Tanaya Beacham		2-2 f	Total FG-FG/ 2-5 5-7	3-Ptr FG-FGA 0-2 0-0	50.0% FT-FTA 3-4 3-3	0ff 3 3 4 0	Def 0	Is Tot 3 6 6	PF 2 2 2 2 2 2 2	7	A 1 0 0 0 0	TO 1	75.0% Blk 0 0	Stl 0 0	Min 22 29
11 23 33	Player Mali Morgan-Elliott Tanaya Beacham Mariella Santucci Tatyana Davis Nakiah Black	c	2-2 f f	Total FG-FG/ 2-5 5-7 3-11	3-Ptr FG-FGA 0-2 0-0 0-3 2-6 1-11	FT-FTA 3-4 3-3 2-6	Off 3 3 4 0 2	Def 0 3 2 3 4	1s Tot 3 6 6 3	PF 2 2 2 2 2 2 2 2	7 13 8 10 4	A 1 0 0 0 5	TO 1 4 4 1	75.0% Blk 0 0 0 0	Stl 0 0 3 3 1	Min 22 29 32
11 23 33 12 33	Player Mali Morgan-Elliott Tanaya Beacham Mariella Santucci Tatyana Davis Nakiah Black Sara Rokkanen	C	f f 8 8	Total FG-FG/ 2-5 5-7 3-11 4-12 1-12	3-Ptr FG-FGA 0-2 0-0 0-3 2-6 1-11 1-3	50.0% FT-FTA 3-4 3-3 2-6 0-0 1-2 0-0	Off 3 3 4 0 2	Def 0 3 2 3 4	Tot 3 6 6 3 6 2	PF 2 2 2 2 2 1	7 13 8 10 4 3	A 1 0 0 0 5 1	TO 1 1 4 4 1 0	75.0% Blk 0 0 0 0 0	Stl 0 0 3 3 1 1 1	Min 22 29 32 29 33 16
11 23 33 12 33	Player Mali Morgan-Elliott Tanaya Beacham Mariella Santucci Tatyana Davis Nakiah Black Sara Rokkanen Sophia Wiard	C	f f 8 8	Total FG-FG/ 2-5 5-7 3-11 4-12 1-12 1-4 2-4	3-Ptr FG-FGA 0-2 0-0 0-3 2-6 1-11 1-3 0-1	50.0% FT-FTA 3-4 3-3 2-6 0-0 1-2 0-0 1-1	0ff 3 3 4 0 2 1	0 3 2 3 4 1	1s Tot 3 6 6 3 6 2	PF 2 2 2 2 2 2 1 0	7 13 8 10 4 3 5	A 1 0 0 0 5 1	TO 1 1 4 4 1 0 1 1	Blk 0 0 0 0 0 0 0 0 0 0	Stl 0 0 3 3 1 1 0	Min 22 29 32 29 33 16 16
11 23 33 31 31 31 32 34	ledo 54 • 1-4,0-0 MAI Player Mali Morgan-Elliott Tanaya Beacham Mariella Santucci Tatyana Davis Nakiah Black Sara Rokkanen Sophia Wiard Soleil Barnes	С	f f 8 8	Total FG-FG/ 2-5 5-7 3-11 4-12 1-12 1-4 2-4 0-0	3-Ptr FG-FGA 0-2 0-0 0-3 2-6 1-11 1-3 0-1 0-0	3-4 3-3 2-6 0-0 1-2 0-0 1-1 0-0	0ff 3 3 4 0 2 1 0	0 3 2 3 4 1 3	1s Tot 3 6 6 3 6 2 3 0	PF 2 2 2 2 2 1 0 0 0	7 13 8 10 4 3 5	A 1 0 0 0 5 1 1	TO 1 1 4 4 1 0 1 0 0	75.0% Blk 0 0 0 0 0 0 0	Sti 0 0 3 3 1 1 0 0 0	Min 22 29 32 29 33 16 16
11 23 33 31 22 33 31 31 32 34	Player Mali Morgan-Elliott Tanaya Beacham Mariella Santucci Tatyana Davis Nakiah Black Sara Rokkanen Sophia Wiard Soleil Barnes Quinesha Lockett	c	f f 8 8	Total FG-FG/ 2-5 5-7 3-11 4-12 1-12 1-4 2-4 0-0 1-5	3-Ptr FG-FGA 0-2 0-0 0-3 2-6 1-11 1-3 0-1 0-0	3-4 3-3 2-6 0-0 1-2 0-0 1-1 0-0 0-2	0ff 3 3 4 0 2 1 0 0	0 3 2 3 4 1 3 0 0	3 6 6 3 6 2 3 0 1	PF 2 2 2 2 2 1 0 0 0 0	7 13 8 10 4 3 5 0 2	A 1 0 0 0 5 1 1 0 0	TO 1 1 4 4 1 0 1 0 0	75.0% Blk 0 0 0 0 0 0 0 0	Stil 0 0 3 3 3 1 1 0 0 0 0	Min 22 29 32 29 33 16 16 1 14
11 13 13 13 12 13 11 12 14	ledo 54 • 1-4,0-0 MAI Player Mali Morgan-Elliott Tanaya Beacham Mariella Santucci Tatyana Davis Askiah Black Sara Rokkanen Sophia Wiard Soleil Barnes Quinesha Lockett Arianne Whitaker	c	f f 8 8	Total FG-FG/ 2-5 5-7 3-11 4-12 1-12 1-4 2-4 0-0	3-Ptr FG-FGA 0-2 0-0 0-3 2-6 1-11 1-3 0-1 0-0	3-4 3-3 2-6 0-0 1-2 0-0 1-1 0-0	0ff 3 3 4 0 2 1 0 0 1	0 3 2 3 4 1 3 0 0 1	1s Tot 3 6 6 3 6 2 3 0 1 2	PF 2 2 2 2 2 1 0 0 0	7 13 8 10 4 3 5	A 1 0 0 0 5 1 1	TO 1 1 4 4 1 0 1 0 0	75.0% Blk 0 0 0 0 0 0 0	Sti 0 0 3 3 1 1 0 0 0	Min 22 29 32 29 33 16 16
11 13 13 13 12 13 11 12 14	Player Mali Morgan-Elliott Tanaya Beacham Mariella Santuci Tatyana Davis Nakiah Black Sara Rokkanen Sophia Wiard Soleil Barnes Quinesha Lockett Arianne Whitaker Team	c	f f 8 8	Total FG-FG/ 2-5 5-7 3-11 4-12 1-4 2-4 0-0 1-5 1-1	3-Ptr FG-FGA 0-2 0-0 0-3 2-6 1-11 1-3 0-1 0-0 0-1	3-4 3-3 2-6 0-0 1-2 0-0 1-1 0-0 0-2 0-0	Off 3 3 4 0 2 1 0 0 1 1 1 2	0 3 2 3 4 1 3 0 0 1 4 4	ds Tot 3 6 6 6 3 6 2 3 0 1 2 6	PF 2 2 2 2 2 2 1 0 0 0 2 2	7 13 8 10 4 3 5 0 2	A 1 0 0 0 5 1 1 0 0	TO 1 1 4 4 1 0 1 1 0 0 1 1	Blk 0 0 0 0 0 0 0 0 0 1 1	Stil 0 0 3 3 3 1 1 0 0 0 0 0 0	Min 22 29 32 29 33 16 16 14 8
11 23 33 12 33 31 32 34 35 25	iedo 54 • 1 - 4,0 - 0 Mai ledo 54 • 1 - 4,0 - 0 Mai Mali Morgan-Elliott Tanaya Beacham Mariella Santucci Tatyana Davis Nakiah Black Sara Rokkanen Sophia Wiard Soleil Barnes Quinesha Lockett Arianne Whitaker Team Totals		f f 8 8 8	Total FG-FG/ 2-5 5-7 3-11 4-12 1-4 2-4 0-0 1-5 1-1	3-Ptr FG-FGA 0-2 0-0 0-3 2-6 1-11 1-3 0-1 0-0 0-1 0-0 4-27	3-4 3-3 2-6 0-0 1-2 0-0 1-1 0-0 0-2 0-0	Off 3 3 4 0 2 1 0 1 1 2 17	0 3 2 3 4 1 3 0 0 1 4 21	ds Tot 3 6 6 3 6 2 3 0 1 2 6	PF 2 2 2 2 2 1 0 0 0 2 2 13	7 13 8 10 4 3 5 0 2 2	A 1 0 0 0 0 5 1 1 0 0 0 0 8	TO 1 1 4 4 1 1 0 0 1 1 1 3 1 3	Blk 0 0 0 0 0 0 0 0 0 1 1	Stil 0 0 3 3 1 1 1 0 0 0 0 0 8	3 Min 22 29 32 29 33 16 16 1 14 8
11 23 33 12 33 31 32 34 35 25	ledo 54 - 1 - 4,0 - 0 MAI Player Mall Morgan-Elliott Tanaya Beacham Mariella Samucoi Tatyana Davis Nakiah Black Sara Rokkanen Sophia Wiard Soleil Barnes Quinesha Lockett Team Totals Totals Les Foss 8-17 - 47.3%	Zndt	f f 8 8 8 8	Total FG-FG/ 2-5 5-7 3-11 4-12 1-12 1-4 2-4 0-0 1-5 1-1 20-61	3-Ptr FG-FGA 0-2 0-0 0-3 2-6 1-11 1-3 0-1 0-0	3-4 3-3 2-6 0-0 1-2 0-0 1-1 0-0 0-2 0-0	Off 3 3 4 0 2 1 0 0 1 1 1 2	0 3 2 3 4 1 3 0 0 1 4 21 5-21	is Tot 3 6 6 3 6 2 3 0 1 2 6 38	PF 2 2 2 2 2 2 1 0 0 0 2 2 13	7 13 8 10 4 3 5 0 2 2	A 1 0 0 0 0 5 1 1 0 0 0 0 8 sec 20 8	TO 1 1 4 4 1 0 0 1 1 1 1 3 61	Blk 0 0 0 0 0 0 0 0 1 1 1 1 1 1 1 1 1 1 1	Stil 0 0 3 3 1 1 0 0 0 0 0 8	3 Min 22 29 32 29 33 16 16 1 14 8 200 Deadbal
11 13 13 13 12 13 11 12 14 15	iedo 54 • 1 - 4,0 - 0 Mai ledo 54 • 1 - 4,0 - 0 Mai Mali Morgan-Elliott Tanaya Beacham Mariella Santucci Tatyana Davis Nakiah Black Sara Rokkanen Sophia Wiard Soleil Barnes Quinesha Lockett Arianne Whitaker Team Totals		f f 8 8 8	Total FG-FG/ 2-5 5-7 3-11 4-12 1-4 2-4 0-0 1-5 1-1	3-Ptr FG-FGA 0-2 0-0 0-3 2-6 1-11 1-3 0-1 0-0 0-1 0-0 4-27	3-4 3-3 2-6 0-0 1-2 0-0 1-1 0-0 0-2 0-0	Off 3 3 4 0 2 1 0 1 1 2 17	0 3 2 3 4 1 3 0 0 1 4 21	1s Tot 3 6 6 3 6 2 3 0 1 2 6 38	PF 2 2 2 2 2 1 0 0 0 2 2 13	7 13 8 10 4 3 5 0 2 2	A 1 0 0 0 0 5 1 1 0 0 0 0 8	TO 1 1 4 4 1 0 1 1 0 0 1 1 13	Blk 0 0 0 0 0 0 0 0 0 1 1	Stil 0 0 3 3 1 1 0 0 0 0 0 8	3 Min 22 29 32 29 33 16 16 1 14 8 200 Deadbal
11 23 33 31 31 32 34 35 35 35 36 37	ledo 54 - 1 - 4,0-0 MAP Player Mall Morgan-Elliott Tanaya Beacham Mariella Santucci Tatyana Davis Nakiah Black Sara Rokkanen Sophia Wiard Soleil Barnes Quinesha Lockett Arianne Whitaker Team Totals ### Totals	Zadi	2-2 f f f 8 8 8 8 8	Total FG-FG/ 2-5 5-7 3-11 4-12 1-14 2-4 0-0 1-5 1-1 20-61 20-66	3-Ptr FG-FGA	50.0% FT-FTA 3-4 3-3 2-6 0-0 1-2 0-0 1-1 0-0 0-2 0-0 10-18	Off 3 3 4 0 2 1 0 1 1 2 17	00000000000000000000000000000000000000	1s Tot 3 6 6 3 6 2 3 0 1 2 6 38	PF 2 2 2 2 2 2 1 0 0 0 2 2 13	7 13 8 10 4 3 5 0 2 2	A 1 0 0 0 5 1 1 0 0 0 0 0 8	TO 1 1 4 4 1 0 1 1 0 0 1 1 13	Blk 0 0 0 0 0 0 0 0 1 1 1 1 1 1 1 1 1 1 1	Stil 0 0 3 3 1 1 0 0 0 0 0 8	Min 22 29 32 29 33 16 16 1 14 8 200 Deadball Rebound
11 23 33 12 33 31 32 34 35 35	ledo 54 - 1 - 4,0 - 0 MAI Player Mall Morgan-Elliott Tanaya Beacham Mariella Santucci Tatyana Davis Nakah Black Sara Rokkanen Sopha Ward Soleil Barnec Quinesha Lockett Arianne Whitaker Team Totals 144-150-6, 547 - 42-155, 167-65.	2nd:	2-2 f f f 8 8 8 8 8-12 1-5 7-11	Total FG-FG/ 2-5 5-7 3-11 4-12 1-4 2-4 0-0 1-5 1-1 20-61 313% 200% 620% erron Inou	3-Ptr FG-FGA	50.0% FT-FTA 3-4 3-3 2-6 0-0 1-2 0-0 1-1 0-0 0-2 0-0 10-18	Off 3 3 4 0 2 1 0 1 1 2 17	00000000000000000000000000000000000000	1s Tot 3 6 6 3 6 2 3 0 1 2 6 38	PF 2 2 2 2 2 2 1 0 0 0 2 2 13	7 13 8 10 4 3 5 0 2 2	A 1 0 0 0 5 1 1 0 0 0 0 0 8	TO 1 1 4 4 1 0 1 1 0 0 1 1 13	Blk 0 0 0 0 0 0 0 0 1 1 1 1 1 1 1 1 1 1 1	Stil 0 0 3 3 1 1 0 0 0 0 0 8	Min 22 29 32 29 33 16 16 1 14 8 200 Deadball Rebound
11 23 33 12 33 31 32 34 35 25	Player Mali Morgan-Elliott Tanaya Beacham Mariella Santucci Tatyana Davis Nakah Black Sara Rokkanen Sopha Ward Sopha Ward Guinesha Lockett Arianne Whitaker Team Totals ### 150 ### 1	2nd: Caldwei	2-2 f f f 8 8 8 8 8 8 1-5 7-11 ILCam	Total FG-FG/ 2-5 5-7 3-11 4-12 1-4 2-4 0-0 1-5 1-1 20-61 220% 636% erron Inou me.	3-Ptr FG-FGA 0-2 0-0 0-3 2-6 1-11 1-3 0-1 0-0 0-1 0-0 4-27 2nt 3-12 0-7 0-2 Ne	50.0% FT-FTA 3-4 3-3 2-6 0-0 1-1 0-0 0-2 0-0 10-18 25.0% 0.0%	Off 3 3 4 0 2 1 0 0 1 1 2 17 46x	00000000000000000000000000000000000000	1s Tot 3 6 6 3 6 2 3 0 1 2 6 38	PF 2 2 2 2 2 2 1 0 0 0 2 2 13	7 13 8 10 4 3 5 0 2 2	A 1 0 0 0 5 1 1 0 0 0 0 0 8	TO 1 1 4 4 1 0 1 1 0 0 1 1 13	Blk 0 0 0 0 0 0 0 0 1 1 1 1 1 1 1 1 1 1 1	Stil 0 0 3 3 1 1 0 0 0 0 0 8	Min 22 29 32 29 33 16 16 1 14 8 200 Deadball Rebound
11 23 33 12 33 31 32 34 35 25	ledo 54 - 1 - 4,0-0 MAI Player Mali Morgan-Elliott Tanaya Beacham Mariella Santucci Tatyana Davis Nakiah Black Sara Rokkanen Sophia Ward Sophia Ward Soleil Barnes Quinesha Lockett Arianne Whitaker Team Totals 16-15-16-16-16-16-17-17-18-11-18-11-18-11-18-18-18-18-18-18-18-	2nd: Caldwei	2-2 f f f 8 8 8 8 8 8 1-5 7-11 ILCam	Total FG-FG/ 2-5 5-7 3-11 4-12 1-4 2-4 0-0 1-5 1-1 20-61 220% 636% erron Inou me.	3-Ptr FG-FGA 0-2 0-0 0-3 2-6 1-11 1-3 0-1 0-0 0-1 0-0 4-27 2nt 3-12 0-7 0-2 Ne	50.0% FT-FTA 3-4 3-3 2-6 0-0 1-1 0-0 0-2 0-0 10-18 25.0% 0.0%	Off 3 3 4 0 2 1 0 0 1 1 2 17 46x	00000000000000000000000000000000000000	1s Tot 3 6 6 3 6 2 3 0 1 2 6 38	PF 2 2 2 2 2 2 1 0 0 0 2 2 13	7 13 8 10 4 3 5 0 2 2	A 1 0 0 0 5 1 1 0 0 0 0 0 8	TO 1 1 4 4 1 0 1 1 0 0 1 1 13	Blk 0 0 0 0 0 0 0 0 1 1 1 1 1 1 1 1 1 1 1	Stil 0 0 3 3 1 1 0 0 0 0 0 8	Min 22 29 32 29 33 16 16 1 14 8 200 Deadball Rebound
11 23 33 31 22 34 35 25 0fficients	Lebo 5 - 1-4,0-0 Male Glob 5 - 1-4,0-0 Male Morgan-Elliott Tanaya Beachillott Tanaya Beachillott Tanaya Beachillott Tanaya Beachillott Tatyana Davis Nakaha Black Sarar Rokkanen Soleil Barnes Quinesha Lockett Arianne Whitaker Team Totals Ber Follow 8-17 6-23% and 1-24 1-24 1-24 1-24 1-24 1-24 1-24 1-24	2nd: Caldwei	2-2 f f f 8 8 8 8 4-12 7-11 ILCammdo-Netholocolocolocolocolocolocolocolocolocolo	Total FG-FG/G 2-5 5-7 3-11 4-12 1-12 1-4 2-4 0-0 1-5 1-1 20-61 32.3% are rown inour mee.	3-Ptr FG-FGA 0-2 0-0 0-3 2-6 1-11 1-3 0-1 0-0 0-1 4-27 2-4 2-7 0-2 Ne 0-2 Ne 0-1 4-1 1-1 1-1 1-1 1-1 1-1 1-1 1-1 1-1 1	50.0% FT-FTA 3-4 3-3 2-6 0-0 1-2 0-0 1-1 0-0 0-2 0-0 10-18 25.0% 0.0% 0.0% bd at John F	Off 3 3 4 0 2 1 0 0 1 1 2 17 46x	0 3 2 3 4 1 3 0 0 1 4 21 5-21 2-9 2-4	1s Tot 3 6 6 3 6 2 3 0 1 2 6 3 8	PF 2 2 2 2 2 2 1 0 0 0 2 2 13 1550%	7 13 8 10 4 3 5 0 2 2 2	A 1 0 0 0 0 5 1 1 0 0 0 8 er 20 6 10 10 10	TO 1 1 4 4 1 0 0 1 1 3 4 4 1 1 3 4 1 1 1 3 4 1 1 1 1 1 1	75.0% Blk 0 0 0 0 0 0 0 0 0 1 1 1 1 1 1 1 1 1 1 1 1 1	Stil 0 0 3 3 3 1 1 0 0 0 0 8 8	Min 22 29 32 29 33 16 16 1 14 8 200 Deadball Rebsund 4
11 23 33 31 32 34 35 36 36 37 37 38 38 38 38 38 38 38 38 38 38 38 38 38	Le de Communication de la	2nd: Caldwei	2-2 f f 8 8 8 8 8 8 1-5 7-11 II,Cam do-No	Total FG-FG/G 2-5 5-7 3-11 4-12 1-12 1-4 2-4 0-0 1-5 1-1 20-61 32.3% are rown inour mee.	3-Ptr FG-FGA 0-2 0-0 2-6 1-11 1-3 0-1 0-0 4-27 2-6 3-7 0-2	50.0% FT-FTA 3-4 3-3 2-6 0-0 1-2 0-0 1-1 0-0 0-2 0-0 10-18 25.0% 0.0% 0.0%	Off 3 3 4 0 2 1 0 0 1 1 2 17 4th:	00000000000000000000000000000000000000	1s Tot 3 6 6 3 6 2 3 0 1 2 6 38	PF 2 2 2 2 2 2 1 0 0 0 2 2 13	7 13 8 10 4 3 5 0 2 2 2	A 1 0 0 0 5 1 1 1 0 0 0 0 6 6 6 10 10 10 10 10 10 10 10 10 10 10 10 10	TO 1 1 4 4 1 1 0 0 1 1 1 3 4 1 1 3 1 3 1 1 1 1 1 1 1 1 1 1	75.0% Blk 0 0 0 0 0 0 0 0 0 1 1 1 1 1 1 1 1 1 1 1 1 1	Stil 0 0 3 3 3 1 1 0 0 0 0 8 8	Min 22 29 32 29 33 16 16 1 14 8 200 Deadball Rebound



Contact: AARON LEAVITT Aaron.Leavitt@valpo.edu

Office: 219.464.6953 **Cell:** 219.476.6680 www.valpoathletics.com

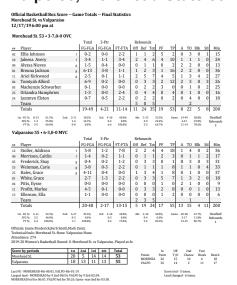
Valpo Sports Media Relations Athletics-Recreation Center 1009 Union Street Valparaiso IN 46383

Game #7 Thursday, Dec. 5, 2019 Valpo 77, Detroit Mercy 58

Game #8 Sunday, Dec. 15, 2019 Valpo 63, UIC 37

37 • 1-9,0-0 Horizon														
		Total	3-Ptr			boune								
Player		FG-FGA		FT-FTA	Off	Def	Tot	PF	TP	A	TO	Blk	Stl	Min
Jada Nneji	f	2-7	0-0	1-2	1	3	4	4	5	0	- 4	3	0	24
Shelby Case	f	1-4	0-0	1-4					3	0	4	1		30
Jealissa Presswood		2-7	0-1						11	0		0		38
	8	5-10	0-3			3						0		27
		1-6				1						1		34
Kiarra Thompson		1-7	0-3	4-8	2	6	8	3	6	0		0		30
Ahsha Spencer		0-1	0-0	0-0	0	1	1	1	0	0		0		4
Tylah Lampley		0-3	0-0	0-0	1	3	4	0	0	1	2	0	0	13
Team					3	1	4							
Totals		12-45	0-7	13-28	14	29	43	17	37	6	29	5	7	200
t-FG%: 5-11 45.5%	2nd: 2-8	25.0%	3rd: 4-12	33.3%	40:			7.1%	Gan			26.7%		Deadba
													- 1	kebounc 7
		30.079	3-10	20099		3-10		10.079		1.0		40.499		7
araiso 63 • 5-3,0-0 M	ivc		2.0											
				l										
														Min
														28
														15
														23
														24
														31
														10
														18
														11
														12
														14
														11
		0-1	0-1	0-0				0	0	0	0	0	0	3
		22.50	0.25	10.12				22	(2)	17	10	_	10	200
Totals		22-50	9-35	10-13	0	21	35	22	0.3	10	10	9	10	200
1-FG%: 4-12 33.3%	2nd: 8-15	53.7%	3rd: 6-15											
180 % 7.0 22.2%	286 9-15	53.3% 47.9%	37E 6-15	40.0%	40:	4-16 7-10		15.0%	Gas	ne: 22		37.9%		Deadba Reboun
	Shelby Case lealissa Presswood Kimeira Burks Abreanna Lake Kiarra Thompson Ahsha Spencer Tylah Lampley Team Totals	Shelby Case Leadisas Presswood Kimieria Brurks Abreama Lale Abreama	1-4	Shelly Case	Shelly Case	Schelly Case	Shelby Case	Schelly Case	Shelly Case	Shebly Case 1-4 0-0 1-4 3 6 9 2 3 Relation Pressure 2 2 3 Relation Pressure 3 5-10 0-3 0-0 0 3 5 8 1 1 1 Relation Pressure 3 5-10 0-3 0-0 0 3 5 8 1 1 Relation Pressure 3 5-10 0-3 0-0 0 3 5 8 1 5 10 Relation Pressure 3 5-10 0-0 0-0 0 3 1 3 5 10 Relation Pressure 3 5-10 0-0 0-0 0 3 1 3 5 10 Relation Pressure 3 5-10 0-0 0-0 0 3 1 1 4 1 1 1 1 1 1 1 1 1 1 1 1 1 1 1 1	Shelly Cise 1-4 0-0 1-4 3 6 9 2 3 0	Shelly Cise 144 0-0 1-44 3 6 9 2 3 0 0 4 1 6 1 1 1 0 5 1 1 1 1	Shelly Case 1-4 0-0 1-4 3 6 0 2 3 0 4 1 0 5 0 Bellais Presswood 2-7 0-7 1-7 12 3 3 5 1 11 0 5 0 Rimeira Burks 5-10 0-3 0-0 0 3 3 5 1 11 0 5 0 Rimeira Burks 5-10 0-3 0-0 0 3 3 5 1 1 0 4 5 Fee 1-7 0-7 0-7 0-7 0 0 0 1 1 0 0 2 0 Bellais Presswood 0-10 0-0 0 0 1 1 0 0 0 0 Fee 0-7 0-7 0-7 0-7 0 0 0 0 0 0 0 Fee 0-7 0-7 0-7 0 0-7 0 0 0 0 0 Fee 0-7 0-7 0-7 0 0-7 0 0 0 0 0 Fee 0-7 0-7 0-7 0 0-7 0 0 0 0 Fee 0-7 0-7 0-7 0 0-7 0 0 0 0 Fee 0-7 0-7 0-7 0 0-7 0 0 0 0 Fee 0-7 0-7 0-7 0 0 0 0 0 0 Fee 0-7 0-7 0-7 0 0 0 0 0 Fee 0-7 0-7 0-7 0 0 0 0 0 Fee 0-7 0-7 0 0 0 0 0 0 Fee 0-7 0-7 0 0 0 0 0 0 Fee 0-7 0-7 0 0 0 0 0 0 Fee 0-7 0-7 0 0 0 0 0 0 0 Fee 0-7 0-7 0 0 0 0 0 0 0 0 Fee 0-7 0-7 0 0 0 0 0 0 0 0 Fee 0-7 0-7 0 0 0 0 0 0 0 0 Fee 0-7 0-7 0 0 0 0 0 0 0 0 Fee 0-7 0-7 0 0 0 0 0 0 0 0 Fee 0-7 0-7 0 0 0 0 0 0 0 0 Fee 0-7 0-7 0 0 0 0 0 0 0 0 Fee 0-7 0-7 0 0 0 0 0 0 0 0 Fee 0-7 0-7 0 0 0 0 0 0 0 0 Fee 0-7 0-7 0 0 0 0 0 0 0 0 Fee 0-7 0-7 0 0 0 0 0 0 0 0 Fee 0-7 0-7 0 0 0 0 0 0 0 Fee 0-7 0-7 0 0 0 0 0 0 0 Fee 0-7 0-7 0 0 0 0 0 0 0 Fee 0-7 0-7 0 0 0 0 0 0 Fee 0-7 0-7 0 0 0 0 0 0 Fee 0-7 0-7 0 0 0 0 0 Fee 0-7 0-7 0 0 0 0 0 Fee 0-7 0-7 0 0 0 0 Fee 0-7 0-7 0 0 0 0 Fee 0-7 0-7 0 0 0 0 Fee	Shelly Case 14

Game #9 Tuesday, Dec. 17, 2019 Valpo 55, Morehead State 53



Game #10 Saturday, Dec. 28, 2019 Valpo 95, Chicago State 49

cn	icago St. 49 • 0-12,0-0 W	AC	Total	3-Ptr		D-L	ound:								
	Player		FG-FGA		FT-FTA			s Tot	PF	TP	А	то	Blk	Sti	Min
04	Alexandria Cliff	ſ	3-4	0-0	0-0	2	3	5	1	6	0	1	1	0	19
20	Bethany Carstens	f	4-19	0-0	0-0	4	1	5	2	8	3	3	0	1	23
	Ines Mata Boix		0-2	0-0	2-4	3		11	1	2	1	0	0	0	26
22	Tyeshia Bowers	f	7-23	0-0	4-7	1	1	2	3	18	1	9	0	1	37
23	Kourtney Crane	8	0-5	0-0	4-6	1	0	1	4	4	1	1	0	0	23
02	Taylor Robinson	R	0-5	0-0	2-2	1	1	2	2	2	0	3	0	0	27
	Nadia Miller		2-4	0-0	2-2	4	3	7	3	6	0	2	0	0	18
05	Nadia Miller Precious Adediran		1-2	0-0	1-2	2	2	4	2	3	0	4	0	4	25
14	Zippora Johnson		0-0	0-0	0-0	0	0	0	0	0	0	0	0	0	25
24	Zippora Johnson Team		0-0	0-0	0-0	9		14	U	0	0	0	0	0	- 2
-	Team		17-68	0-8	15-25	27		51	18	49	6	23	1	6	200
	Totals		111-00	1 0.0	13-23	1 4/	24	21	10	49	0	43	1	0	200
		nd: 4-20	20.0%	3rd: 4-19	21.1%	4th:	7-19		6.0%	Gam	e: 17-		25.0%		Deadhai
	3FG%: 0-1 0.0% FT%: 3-6 50.0%	0-3 4-4	0.0%	0-2 5-8	62.5%		0-2 3-7		0.0% 2.9%		15-		60.0%	1	Rebound
10	Player		FG-FGA					Tot	PF	TP	Α	то	Blk	Stl	Min
12	Stoller, Addison	f	2-6	0-1	3-3	3	1	4	3	7	3	1	0	1	16
40	Morrison, Caitlin	f	5-7	1-2	0-1	0	2	2	3	11	2	1	6	4	20
05	Frederick, Shav	8	1-6	1-5	2-2		0	0	1	5	0	0	0	0	20
us						0									
15	Weinman, Carie	8	3-9	2-7	0-0	0	4	4	0	8	3	0	1	1	16
15 25	Weinman, Carie Hales, Grace		3-9 4-5	2-7	0-0 2-2	0	4	4	0	8 12	3	0	1	1 0	16
15 25 00	Weinman, Carie Hales, Grace Meredith, Maya	8	3-9 4-5 1-1	2-7 2-2 0-0	0-0 2-2 0-2	0 1 1	4 2 0	4 3 1	0 0 2	8 12 2	3 0 1	0 0	1 0 1	0 0	16 14
15 25 00 01	Weinman, Carie Hales, Grace Meredith, Maya White, Grace	8	3-9 4-5 1-1 4-8	2-7 2-2 0-0 1-2	0-0 2-2 0-2 2-3	0 1 1	4 2 0 5	4 3 1 6	0 0 2 2	8 12 2 11	3 0 1 2	0 0 0 2	1 0 1	0 0 2	16 14 17
15 25 00 01 02	Weinman, Carie Hales, Grace Meredith, Maya White, Grace VanKempen, Cara	8	3-9 4-5 1-1 4-8 2-2	2-7 2-2 0-0 1-2 1-1	0-0 2-2 0-2 2-3 2-2	0 1 1 1 0	4 2 0 5	4 3 1 6	0 0 2 2 3	8 12 2 11 7	3 0 1 2	0 0 2 1	1 0 1 1 0	1 0 0 2	16 14 17 18
15 25 00 01 02 04	Weinman, Carie Hales, Grace Meredith, Maya White, Grace VanKempen, Cara Pitts, Ilysse	8	3-9 4-5 1-1 4-8 2-2 2-6	2-7 2-2 0-0 1-2 1-1 1-2	0-0 2-2 0-2 2-3 2-2 2-2	0 1 1 1 0 0	4 2 0 5 1 4	4 3 1 6 1 4	0 0 2 2 2 3	8 12 2 11 7 7	3 0 1 2 1 2	0 0 2 1 2	1 0 1 1 0 0	1 0 0 2 0 3	16 14 17 18 22
15 25 00 01 02 04 11	Weinman, Carie Hales, Grace Meredith, Maya White, Grace VanKempen, Cara Pitts, Ilysse Profitt, Marlee	8	3-9 4-5 1-1 4-8 2-2 2-6 7-8	2-7 2-2 0-0 1-2 1-1 1-2 1-2	0-0 2-2 0-2 2-3 2-2 2-2 2-5	0 1 1 1 0 0 3	4 2 0 5 1 4 5	4 3 1 6 1 4 8	0 0 2 2 3 2	8 12 2 11 7 7 7	3 0 1 2 1 2	0 0 0 2 1 2 2	1 0 1 1 0 0 0	1 0 0 2 0 3 0	16 14 17 18 22 18
15 25 00 01 02 04 11	Weinman, Carie Hales, Grace Meredith, Maya White, Grace VanKempen, Cara Pitts, Ilysse Profitt, Marlee Ellenson, Ella	8	3-9 4-5 1-1 4-8 2-2 2-6 7-8 2-3	2-7 2-2 0-0 1-2 1-1 1-2 1-2 0-0	0-0 2-2 0-2 2-3 2-2 2-2 2-5 2-4	0 1 1 1 0 0 3 1	4 2 0 5 1 4 5	4 3 1 6 1 4 8 2	0 0 2 2 3 2 0 5	8 12 2 11 7 7 17 6	3 0 1 2 1 2 1 2	0 0 0 2 1 2 2 0	1 0 1 1 0 0 0	1 0 0 2 0 3 0 0	16 14 17 18 22 18
15 25 00 01 02 04 11	Weinman, Carie Hales, Grace Meredith, Maya White, Grace VanKempen, Cara Pitts, Ilysse Profitt, Marlee Ellenson, Ella MacKay Zacker, Zoe	8	3-9 4-5 1-1 4-8 2-2 2-6 7-8	2-7 2-2 0-0 1-2 1-1 1-2 1-2	0-0 2-2 0-2 2-3 2-2 2-2 2-5	0 1 1 1 0 0 3 1	4 2 0 5 1 4 5 1	4 3 1 6 1 4 8 2 0	0 0 2 2 3 2	8 12 2 11 7 7 7	3 0 1 2 1 2	0 0 0 2 1 2 2 0 0	1 0 1 1 0 0 0	1 0 0 2 0 3 0	16 14 17 18 22 18
15 25 00 01 02 04 11	Weinman, Carie Hales, Grace Meredith, Maya White, Grace Vankempen, Cara Pitts, Ilysse Profitt, Marlee Ellenson, Ella MacKay Zacker, Zoe Team	8	3-9 4-5 1-1 4-8 2-2 2-6 7-8 2-3 1-2	2-7 2-2 0-0 1-2 1-1 1-2 1-2 0-0 0-0	0-0 2-2 0-2 2-3 2-2 2-2 2-5 2-4 0-0	0 1 1 1 0 0 3 1 0	4 2 0 5 1 4 5 1 0 4	4 3 1 6 1 4 8 2 0 4	0 0 2 2 2 3 2 0 5	8 12 2 11 7 7 7 17 6 2	3 0 1 2 1 2 1 2 0	0 0 0 2 1 2 2 0 0	1 0 1 1 0 0 0 0	1 0 0 2 0 3 0 0 2	16 14 17 18 22 18 14
15 25 00 01 02 04	Weinman, Carie Hales, Grace Meredith, Maya White, Grace VanKempen, Cara Pitts, Ilysse Profitt, Marlee Ellenson, Ella MacKay Zacker, Zoe	8	3-9 4-5 1-1 4-8 2-2 2-6 7-8 2-3	2-7 2-2 0-0 1-2 1-1 1-2 1-2 0-0	0-0 2-2 0-2 2-3 2-2 2-2 2-5 2-4	0 1 1 1 0 0 3 1	4 2 0 5 1 4 5 1 0 4	4 3 1 6 1 4 8 2 0	0 0 2 2 3 2 0 5	8 12 2 11 7 7 17 6	3 0 1 2 1 2 1 2	0 0 0 2 1 2 2 0 0	1 0 1 1 0 0 0	1 0 0 2 0 3 0 0	16 14 17 18 22 18 14
15 25 00 01 02 04 11 13 24	Weinman, Carie Hales, Grace Meredith, Maya White, Grace VanKempen, Cara Pitts, Ilysse Profitt, Marlee Illenson, Ella MacKay Zacker, Zoe Team Totals 10-18-18-18-18-18-18-18-18-18-18-18-18-18-	8 8	3-9 4-5 1-1 4-8 2-2 2-6 7-8 2-3 1-2 34-63	2-7 2-2 0-0 1-2 1-1 1-2 1-2 0-0 0-0	0-0 2-2 0-2 2-3 2-2 2-2 2-5 2-4 0-0	0 1 1 1 0 0 3 1 0 0	4 2 0 5 1 4 5 1 0 4 29	4 3 1 6 1 4 8 2 0 4 39	0 0 2 2 3 2 0 5 2	8 12 2 11 7 7 17 6 2	3 0 1 2 1 2 1 2 0	0 0 0 2 1 2 2 0 0 1	1 0 1 1 0 0 0 0 0	1 0 0 2 0 3 0 0 2	16 14 17 18 22 18 14 9
15 25 00 01 02 04 11 13 24	Weinman, Carie Hales, Grace Meredith, Maya White, Grace Vankempen, Cara Pitts, Ilysse Profitt, Marlee Ellenson, Ella MacKay Zacker, Zoe Team Totals	8 8	3-9 4-5 1-1 4-8 2-2 2-6 7-8 2-3 1-2	2-7 2-2 0-0 1-2 1-1 1-2 1-2 0-0 0-0	0-0 2-2 0-2 2-3 2-2 2-2 2-5 2-4 0-0	0 1 1 1 0 0 3 1 0 0	4 2 0 5 1 4 5 1 0 4 29	4 3 1 6 1 4 8 2 0 4 39	0 0 2 2 2 3 2 0 5 2	8 12 2 11 7 7 17 6 2	3 0 1 2 1 2 1 2 0	0 0 0 2 1 2 2 0 0 1 10	1 0 1 1 0 0 0 0 0	1 0 0 2 0 3 0 0 2	16 14 17 18 22 18 14 9 200 Deadhail
15 25 00 01 02 04 11 13 24	Weinman, Carie Hales, Grace Meredith, Maya White, Grace VanKempen, Cara Pitts, Ilysse Profitt, Marlee Ellenson, Ella MacKay Zacker, Zoe Team Totals Totals 10: 10: 10: 10: 10: 10: 10: 10: 10: 10:	8 8 8 mt 6-16 1-6 5-7	3-9 4-5 1-1 4-8 2-2 2-6 7-8 2-3 1-2 34-63 37-5% 14-7% 71-4%	2-7 2-2 0-0 1-2 1-1 1-2 1-2 0-0 0-0	0-0 2-2 0-2 2-3 2-2 2-2 2-5 2-4 0-0	0 1 1 1 0 0 3 1 0 0	4 2 0 5 1 4 5 1 0 4 29	4 3 1 6 1 4 8 2 0 4 39	0 0 2 2 3 2 0 5 2	8 12 2 11 7 7 17 6 2	3 0 1 2 1 2 1 2 0	0 0 0 2 1 2 2 0 0 1 10	1 0 1 1 0 0 0 0 0 0 0 9	1 0 0 2 0 3 0 0 2	16 14 17 18 22 18 14
15 25 00 01 02 04 11 13 24	Weinman, Carie Hales, Grace Meredith, Maya White, Grace VanKempen, Cara Pitts, Ilysse Profitt, Marlee Ellenson, Ella MacKay Zacker, Zoe Team Totals 101-1F6% 1024 72.6% 22 200% 4-5 200% FFW 5-7 72.6% 200% 1034 2036 FFW 5-7 72.6%	st 6-16 5-7 e,Tom Hi	3-9 4-5 1-1 4-8 2-2 2-6 7-8 2-3 1-2 34-63	2-7 2-2 0-0 1-2 1-1 1-2 1-2 0-0 0-0	0-0 2-2 0-2 2-3 2-2 2-2 2-5 2-4 0-0	0 1 1 1 0 0 3 1 0 0	4 2 0 5 1 4 5 1 0 4 29	4 3 1 6 1 4 8 2 0 4 39	0 0 2 2 3 2 0 5 2	8 12 2 11 7 7 17 6 2	3 0 1 2 1 2 1 2 0	0 0 0 2 1 2 2 0 0 1 10	1 0 1 1 0 0 0 0 0 0 0 9	1 0 0 2 0 3 0 0 2	16 14 17 18 22 18 14 9 200 Deadhail
15 25 00 01 02 04 11 13 24	Weinman, Carie Hales, Grace Meredith, Maya White, Grace VanKempen, Cara Pitts, Ilysse Profitt, Marlee Ellenson, Ella MacKay Zacker, Zoe Team Totals Totals 10: 10: 10: 10: 10: 10: 10: 10: 10: 10:	st 6-16 5-7 e,Tom Hi	3-9 4-5 1-1 4-8 2-2 2-6 7-8 2-3 1-2 34-63	2-7 2-2 0-0 1-2 1-1 1-2 1-2 0-0 0-0	0-0 2-2 0-2 2-3 2-2 2-2 2-5 2-4 0-0	0 1 1 1 0 0 3 1 0 0	4 2 0 5 1 4 5 1 0 4 29	4 3 1 6 1 4 8 2 0 4 39	0 0 2 2 3 2 0 5 2	8 12 2 11 7 7 17 6 2	3 0 1 2 1 2 1 2 0	0 0 0 2 1 2 2 0 0 1 10	1 0 1 1 0 0 0 0 0 0 0 9	1 0 0 2 0 3 0 0 2	16 14 17 18 22 18 14 9 200 Deadhail
15 25 00 01 02 04 11 13 24	Weinman, Carie Hales, Grace Meredith, Maya White, Grace VanKempen, Gara Pitts, Ilysse Profitt, Marlee Ellenson, Ella MacKay Zacker, Zoe Team Totals Inst-Fifs: 18-94 77-8% 28-87-88-98-98-98-98-98-98-98-98-98-98-98-98-	st 6-26 1-6 5-7 e,Tom Ha	3-9 4-5 1-1 4-8 2-2 2-6 7-8 2-3 1-2 34-63 37-5% 56-7% 71-6%	2-7 2-2 0-0 1-2 1-1 1-2 1-2 0-0 0-0 10-24	0-0 2-2 0-2 2-3 2-2 2-2 2-5 2-4 0-0 17-26	0 1 1 1 0 0 3 1 0 0 10	4 2 0 5 1 4 5 1 0 4 29	4 3 1 6 1 4 8 2 0 4 39	0 0 2 2 3 2 0 5 2	8 12 2 11 7 7 17 6 2	3 0 1 2 1 2 1 2 0	0 0 0 2 1 2 2 0 0 1 10	1 0 1 1 0 0 0 0 0 0 0 9	1 0 0 2 0 3 0 0 2	16 14 17 18 22 18 14 9 200 Deadhail
15 25 00 01 02 04 11 13 24 Officient	Weinman, Carie Hales, Grace Mercelith, Maya White, Grace VanKempen, Cara Pitts, Ilysse Profitt, Mariee Ellenson, Ella MacKay Zacker, Zoe Team Language St. 1048 1 72-05, 22 Totals Language St. 1048 1 72-05, 22 Totals Language St. 1048 1 72-05, 22	st 6-26 1-6 5-7 e,Tom Ha	3-9 4-5 1-1 4-8 2-2 2-6 7-8 2-3 1-2 34-63 37-5% 56-7% 71-6%	2-7 2-2 0-0 1-2 1-1 1-2 1-2 0-0 0-0 10-24 2-6 2-9 5-6	0-0 2-2 0-2 2-3 2-2 2-2 2-5 2-4 0-0 17-26	0 1 1 1 1 0 0 3 1 1 0 0 0	4 2 0 5 1 4 5 1 0 4 29	4 3 1 6 1 4 8 2 0 4 39	0 0 2 2 2 3 2 0 5 5 2 2 23 3.3 2.7 5 2.2 2.3 3.3 2.7 6 3.7 6 6 3.7 6 3.7 6 3.7 6 3.7 6 3 6 3 7 6 3 6 3 6 3 6 3 6 3 6 3 6 3	8 12 2 11 7 7 17 6 2 95 Gam	3 0 1 2 1 2 1 2 1 2 0	0 0 0 2 1 2 2 2 0 0 1 1 10	1 0 1 1 1 0 0 0 0 0 0 0 0 41.7% 41.7% 65.4%	1 0 0 2 0 3 0 0 2 13	16 14 17 18 22 18 14 9 200 Deadhai
15 25 00 01 02 04 11 13 24 Offin Tech Atte	Weimman, Carie Hales, Grace Mercelith, Maya White, Grace VanKempen, Cara PITS, Ilysse Profitt, Marlee Ellenson, Ella MacKay Zacker, Zoe Team Totals In Film 1944 71,6% 2 2000, 100, 100, 100, 100, 100, 100, 1	st 6-16 1-6 5-7 e,Tom Hi alparaisc	3-9 4-5 1-1 4-8 2-2 2-6 7-8 2-3 1-2 34-63 37-5% 16-7% 71-4% dllead -None.	2-7 2-2 0-0 1-2 1-1 1-2 1-2 0-0 0-0 10-24 2-7 2-9 5-6 4th	0-0 2-2 0-2 2-3 2-2 2-2 2-5 2-4 0-0 17-26 35.9% 22.2% 8137%	0 1 1 1 1 0 0 3 1 0 0 0 1 1 0 0	4 2 0 5 1 4 5 1 0 4 29	4 3 1 6 1 4 8 2 0 4 39	0 0 2 2 3 2 0 5 2 2 3 2 0 5 2 2 3 3 2 3 3 2 3 3 3 3 3 3 3 3 3 3 3	8 12 2 11 7 7 7 17 6 2 95 Gam	3 0 1 2 1 2 1 2 1 2 0	0 0 0 2 1 2 2 0 0 1 10	1 0 1 1 1 0 0 0 0 0 0 0 0 41.7% 41.7% 65.4%	1 0 0 2 0 3 0 0 2 13	16 14 17 18 22 18 14 9 200 Deadhail

Game #11 Monday, Dec. 30, 2019 Valpo 78, Eastern Illinois 66

	paraiso 78 • 8-3,0-0	MVC														
				Total	3-Ptr			ounds								
v.	Player			FG-FGA	FG-FGA	FT-FTA		Def T		PF	TP	A	TO	Blk	Stl	Min
2	Stoller, Addison		f	3-9	2-5	0-1	2	3	5	4	8	2	3	0	0	29
0	Morrison, Caitlin		f	1-3	0-1	0-0	1	1	2	3	2	1	1	1	1	16
5	Frederick, Shay			2-7	2-6	0-0	0	0	0	0	6	5	1	0	0	28
5	Weinman, Carie		8	2-8	0-4	1-1	1	6	7	2	5	1	1	0	1	29
5	Hales, Grace			7-13	4-8	7-7	2	4	6	0	25	1	0	0	0	39
1	White, Grace			6-8	4-6	4-4	3		10	2	20	7	6	2	2	27
4	Pitts, Ilysse			1-3	1-2	2-2	0	5	5	2	5	3	3	0	0	12
1	Profitt, Marlee			3-5	0-0	1-2	1	1	2	1	7	0	0	0	0	20
	Team						1	2	3				_ 1			
	Totals			25-56	13-32	15-17	11	29 4	101	14	78	20	16	3	4	200
	lst - PG %: 7-18 38.9%	2nd:	7-13	53,8%	3rd: 5-12	41.7%	40-	6-13	46	2%	Com	e: 25-	56	44.6%		Deadhal
	3FG%: 3-8 37.5% ET%: 3-7 100.0%		4-9 7-8	44.4% 87.5%	5-7	71.4%		1-8		5%		13-	32	40.6%	- 1	Rebound
	FT%: 2-2 100.0%		7-8	87.5%	3-4	75.0%		3-3	100	.0%		15-	17	88.2%		1,1
35	stern Ill. 66 • 6-5,0-0	ovc														
				Total	3-Ptr		Reb	ounds								
	Player			FG-FGA	FG-FGA	FT-FTA	Off	Def T	ot	PF	TP	Α	TO	Blk	Stl	Min
1	Abby Wahl		ſ	4-7	1-1	0-0	7	1	8	0	9	1	1	1	2	27
1	Kira Arthofer		8	5-9	0-2	0-1	0	2	2	1	10	3	3	0	3	35
1	Karle Pace		8	2-11	2-6	0-0	0	1	1	2	6	2	2	0	2	24
5	Taylor Steele		8	4-15	1-6	4-4	0	2	2	2	13	3	2	0	2	29
	Lariah Washington		8	4-8	2-3	3-6		5	6	0	13	0	- 1			31
							1							0	1	
	Jordyn Hughes		ů	1-4	0-2	0-0	0	2	2	1	2	1	0	0	1	12
2			Ů													12 12
2	Jordyn Hughes		·	1-4	0-2	0-0	0	2	2	1	2	1	0	0	1	
2	Jordyn Hughes Paige Schumann			1-4 1-2	0-2 0-0	0-0 2-2	0	2	2	1	2 4 2	1	0	0	1	12
2 2 5 1	Jordyn Hughes Paige Schumann Claudia Stan			1-4 1-2 1-2	0-2 0-0 0-0	0-0 2-2 0-0	0 0	0 0	0 0	1 0	2 4 2	0 0	0	0	1 1 0	12
2 2 5 1	Jordyn Hughes Paige Schumann Claudia Stan Morgan Litwiller			1-4 1-2 1-2 1-3	0-2 0-0 0-0 0-2	0-0 2-2 0-0 0-0	0 0 0 1	0 0 3	2 0 0 4	1 0 2	2 4 2	0 0 0	0 0	0 0 0 1	1 0 0	12 5 12
2 2 5 1	Jordyn Hughes Paige Schumann Claudia Stan Morgan Litwiller Jennifer Nehls			1-4 1-2 1-2 1-3	0-2 0-0 0-0 0-2	0-0 2-2 0-0 0-0	0 0 0 1	2 0 0 3 3 2	2 0 0 4 3	1 0 2	2 4 2	0 0 0	0 0	0 0 0 1	1 0 0	12 5 12
2 2 5 1 2 2	Jordyn Hughes Paige Schumann Claudia Stan Morgan Litwiller Jennifer Nehls Team Totals			1-4 1-2 1-2 1-3 1-2	0-2 0-0 0-0 0-2 1-1	0-0 2-2 0-0 0-0 2-2	0 0 0 1 0 1 0	2 0 0 3 3 2 21	2 0 0 4 3 3	1 1 0 2 2	2 4 2 2 5	1 0 0 0 0	0 0 0 0	0 0 0 1 0	1 0 0 0	12 5 12 13
2 2 5 1 2 2	Jordyn Hughes Paige Schumann Claudia Stan Morgan Litwiller Jennifer Nehls Team Totals 18-76-96 4-14 28-09 310-96 2-29 22-29	2nd:	9-21	1-4 1-2 1-2 1-3 1-2 24-63	0-2 0-0 0-0 0-2 1-1 7-23	0-0 2-2 0-0 0-0 2-2 11-15	0 0 0 1 0	2 0 0 3 3 2 21 3	2 0 0 4 3 3	1 1 0 2 2 2	2 4 2 2 5	1 0 0 0 0	0 0 0 0	0 0 0 1 0	1 0 0 0	12 5 12 13 200 Deadbal
2 2 5 1 2 2	Jordyn Hughes Paige Schumann Claudia Stan Morgan Litwiller Jennifer Nehls Team Totals	2nd:	9-21	1-4 1-2 1-2 1-3 1-2 24-63	0-2 0-0 0-0 0-2 1-1 7-23	0-0 2-2 0-0 0-0 2-2 11-15	0 0 0 1 0 1 0	2 0 0 3 3 2 21 3	2 0 0 4 3 3	1 1 0 2 2 2	2 4 2 2 5	1 0 0 0 0	0 0 0 0	0 0 0 1 0	1 0 0 0	12 5 12 13 200 Deadbal
2 2 5 1 2	Jordyn Hughes Paige Schumann Claudia Stan Morgan Litwiller Jennifer Nehls Team Totals 10: 16: 56: 4-14 28:69; 316: 52: 22 22:8; 17: 6-0 20: 6: 6: 6: 6: 6: 6: 6: 6: 6: 6: 6: 6: 6:	Moistne	9-21 1-5 3-5 r,Mise	1-4 1-2 1-2 1-3 1-2 24-63 42.9% 20.0% 60.0% by Brooks	0-2 0-0 0-0 0-2 1-1 7-23	0-0 2-2 0-0 0-0 2-2 11-15	0 0 0 1 0 1 0	2 0 0 3 3 2 21 3	2 0 0 4 3 3	1 1 0 2 2 2	2 4 2 2 5	1 0 0 0 0	0 0 0 0	0 0 0 1 0	1 0 0 0	12 5 12 13 200 Deadbal Rebound
2 2 5 1 2	Jordyn Hughes Paige Schumann Claudia Stan Morgan Litwiller Jennifer Nehls Team Totals 10-15% 6-14 28.6% 175% 0-0 8.5% 185% 194 30.8% 186% 194 30.8% 186% 194 30.8% 186% 194 30.8%	Moistne	9-21 1-5 3-5 r,Mise	1-4 1-2 1-2 1-3 1-2 24-63 42.9% 20.0% 60.0% by Brooks	0-2 0-0 0-0 0-2 1-1 7-23	0-0 2-2 0-0 0-0 2-2 11-15	0 0 0 1 0 1 0	2 0 0 3 3 2 21 3	2 0 0 4 3 3	1 1 0 2 2 2	2 4 2 2 5	1 0 0 0 0	0 0 0 0	0 0 0 1 0	1 0 0 0	12 5 12 13 200 Deadbal Rebound
ffic ech tte	Jordyn Hughes Paige Schumann Claudia Stan Morgan Litwiller Jennifer Nehls Team Totals 10-5% 4-14 28-6% 376% 29 222% FF% 60 28-28 FF% 60 28-28 FF% 10-28 28-28 FF% 10-38 28-28 FF% 10-38 28-28 FF% 10-38 28-28 FF% 10-38 28-28	Moistne e. East	9-21 1-5 3-5 ern Ill	1-4 1-2 1-2 1-3 1-2 24-63 429% 60.0% by Brooks	0-2 0-0 0-0 0-2 1-1 7-23	0-0 2-2 0-0 0-0 2-2 11-15	0 0 0 1 0 1 0	2 0 0 3 3 2 21 3	2 0 0 4 3 3	1 1 0 2 2 2	2 4 2 2 5	1 0 0 0 0	0 0 0 0	0 0 0 1 0	1 0 0 0	12 5 12 13 200 Deadbal Rebound
2 2 5 1 2 fficechenter	Jordyn Hughes Paige Schumann Claudia Stan Morgan Litwiller Jennifer Nehls Team Totals 10-15% 6-14 28.6% 175% 0-0 8.5% 185% 194 30.8% 186% 194 30.8% 186% 194 30.8% 186% 194 30.8%	Moistne e. East	9-21 1-5 3-5 ern Ill	1-4 1-2 1-2 1-3 1-2 24-63 429% 60.0% by Brooks	0-2 0-0 0-0 0-2 1-1 7-23	0-0 2-2 0-0 0-0 2-2 11-15	0 0 0 1 0 1 0	2 0 0 3 3 2 21 3	2 0 0 4 3 3	1 1 0 2 2 2	2 4 2 2 5	1 0 0 0 0	0 0 0 0	0 0 0 1 0	1 0 0 0	12 5 12 13 200 Deadbal Rebound
i i i i i i i i i i i i i i i i i i i	Jordyn Hughes Paige Schumann Claudia Stan Morgan Litwiller Jennifer Nehls Team Totals 10-5% 4-14 28-6% 376% 29 222% FF% 60 28-28 FF% 60 28-28 FF% 10-28 28-28 FF% 10-38 28-28 FF% 10-38 28-28 FF% 10-38 28-28 FF% 10-38 28-28	Moistne e. East	9-21 1-5 3-5 r,Mise ern III	1-4 1-2 1-2 1-3 1-2 24-63 42.9% 20.0% 60.0% 9 Brooks None.	0-2 0-0 0-0 0-2 1-1 7-23 are 5-15 4-7 1-2 alparaiso. F	0-0 2-2 0-0 0-0 2-2 11-15 33.9% 57.1% 50.0%	0 0 0 1 0 1 10	2 0 0 3 3 2 21 3 6-13 0-2 7-6	2 0 0 4 3 3 3 3 1	1 1 0 2 2 2 111 2% 5%	2 4 2 2 5 66 Care	1 0 0 0 0 10 ==========================	0 0 0 0 0 0 9 63 23 15	0 0 1 0 2 38.1% 73.9%	1 1 0 0 0	12 5 12 13 200 Deadbal Rebound 3
2 2 5 1 2 2 mile contraction	Jordyn Hughes Paige Schumann Claudia Stan Morgan Litwiller Jennifer Nehls Team Totals 10-75% 6-14 28-5%, 175% 0-0 28-5% 175% 0-0 38-5% 10-10-10-10-10-10-10-10-10-10-10-10-10-1	Moistne e. East	9-21 1-5 3-5 rr,Miss ern III 1. East 19	1-4 1-2 1-2 1-3 1-2 24-63 42.9% 20.0% 60.0% 9 Brooks None. em III. vs V 2nd 3rd 25 18	0-2 0-0 0-0 0-2 1-1 7-23 3rd: 5-15 4-7 1-2	0-0 2-2 0-0 0-0 2-2 11-15 33.3% 50.0%	0 0 0 1 0 1 10	2 0 0 3 3 2 21 3 6-13 0-2 7-8	2 0 0 4 3 3 3 3 1	1 1 0 2 2 2 11 2% 5%	2 4 2 2 5 66 Care	1 0 0 0 0 0 10 == 24-7-7-7-11-	0 0 0 0 0 0 0 9 63 23 23 15	0 0 0 1 0 2 38.1% 73.3%	1 1 0 0 0 12	12 5 12 13 200 Deadbal Rebound 3
2 2 5 1 2 2 mile contraction	Jordyn Hughes Paige Schumann Claudia Stan Morgan Litwiller Jennifer Nehls Team Totals 10: 16: 56: 6: 4-14 28.6% 315: 6: 2-9 22.2% 17: 6: 6: 6: 6: 6: 6: 6: 6: 6: 6: 6: 6: 6:	Moistne e. East	9-21 1-5 3-5 r,Mise ern III	1-4 1-2 1-2 1-3 1-2 24-63 42.9% 20.0% 60.0% 9 Brooks None.	0-2 0-0 0-0 0-2 1-1 7-23 3rd: 5-15 4-7 1-2	0-0 2-2 0-0 0-0 2-2 11-15 33.9% 57.1% 50.0%	0 0 0 1 0 1 10	2 0 0 3 3 2 21 3 6-13 0-2 7-6	2 0 0 4 3 3 3 3 1	1 1 0 2 2 2 111 2% 5%	2 4 2 2 5 66 Care	1 0 0 0 0 0 10 ========================	0 0 0 0 0 0 9 63 23 15	0 0 1 0 2 38.1% 73.9%	1 1 0 0 0 12	12 5 12 13 200 Deadbal Rebound 3

Game #12 Friday, Jan. 3, 2020 Southern Illinois 67, Valpo 51

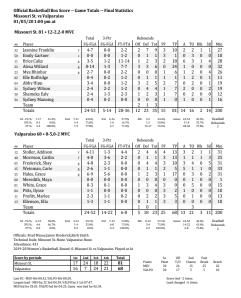
01	uthern Ill. 67 • 9-3	1-0 MV	C	Total		3-Ptr		D-1	houn								
	Player			FG-FG		FG-FGA	FT-FTA		Def	Tot	PF	TP	А	то	RIk	Sti	Min
ς.	Abby Brockmeyer		f	5-9	200	0-0	7-11	9	3	12	3	17	1	3	1	1	28
	Nicole Martin		f	2-3		0-0	3-6	2	4	6	4	7	0	1	2	1	19
n	Brittney Patrick		8	1-7		1-6	4-4	1	3	4	1	7	4	4	0	î	34
,	Makenzie Silvey		8	9-17	,	3-9	3-4	0	4	4	2	24	2	3	0	3	36
	Kristen Nelson		8	1-10		0-5	0-0	2	3	5	2	2	5	1	3	1	35
	Caitlin Link			1-3		1-2	0-2	0	1	1	1	3	0	0	0	1	7
0	Gabby Walker			0-0		0-0	0-0	0	0	0	i	0	0	0	0	0	5
1	Payton McCalliste	r		0-2		0-2	0-0	0	1	1	0	0	1	2	0	0	7
	Lauren Hartman			0-0		0-0	0-0	1	2	3	0	0	0	1	0	0	7
	Rachel Pudlowski			0-0		0-0	0-0	0	0	0	1	0	0	0	0	0	- 1
5	Awa Keita			3-6		0-0	1-2	1	4	5	3	7	0	2	1	0	21
	Team							2	3	5				_		, i	
7	Totals			22-5	7	5-24	18-29	18	28	46	18	67	13	17	7	8	200
	14 PCN - E 17 - 61 PN	744		47.10		7nd 7.15	1770		4.17		7.70		- 22		70.00		Dandhall
	1e-FG%: B-13 61.5% 3FG%: 2-4 50.0% FT%: 4-6 66.7% slparaiso 51 • 8-4,0	-1 MVC	8-17 1-5 1-1	47.1% 20.0% 100.0%		3nd: 2-15 1-7 6-10	13.3% 14.3% 60.0%	4ds	7-12		13.3% 12.5% 18.3%	Gara	s: 22- 5-2 18-	4	38.6% 20.8% 62.1%		
а	3FG%: 2-4 50.0% FT%: 4-6 66.7%		1-5	20.0%		1-7	14.3%	Rel	146	ds	2.5%	TP	5-2	4 29	20.8%		
a	3FG%: 2-4 50.0% FT%: 4-6 66.7% slparaiso 51 • 8-4,0		1-5	20.0% 100.0% Total	I A F	1-7 6-10 3-Ptr	14.3%	Rel Off	7-12 bound	ds Tot	PF 2	TP 13	5-2 18-	4 29	20.8% 62.1% Blk	Stl 4	tebound 7
a	3FC%: 24 50.0% FT%: 46 66.7% alparaiso 51 • 8-4,0		1-5 1-1	Total	I A F	3-Ptr FG-FGA	14.3% 60.0% FT-FTA	Rel	7-12 bound	ds Tot 4	PF 2	TP 13 5	A 0 0	TO 4 1	20.8% 62.1% Blk 0	Stl 4	tebound 7 Min
'ai	#ET%: 24 50.0% FT%: 46 66.7% Ilparaiso 51 • 8-4,0 Player Stoller, Addison		1-5 1-1	20.0% 100.0% Total FG-FG 3-10	I A F	3-Ptr FG-FGA	14.3% 60.0% FT-FTA 6-8	Rel Off 1 1 0	Def 3	ds Tot 4 2	PF 2 1 2	TP 13 5 2	A 0 0 3	TO 4 1 2	20.8% 62.1% Blk	Stl 4	Min 34 17 25
a 2 0 5	Player Stoller, Addison Morrison, Caitlin Frederick, Shay Weinman, Carie		1-5 1-1	Total FG-FG 3-10 1-4 0-3 4-6	I A F	3-Ptr FG-FGA 1-1 1-3 0-0 0-1	FT-FTA 6-8 2-2 2-2 0-0	Rel Off 1 1 0	Def 3 1 0	ds Tot 4 2 1	PF 2 1 2 1	TP 13 5 2 8	A 0 0 3 3	TO 4 1 2 2 2	Blk 0 0 1	Stl 4 1 1 3	Min 34 17 25 29
2 0 5	38% 24 50.0% FT% 46 62% Iparaiso 51 • 8-4,0 Player Stoller, Addison Morrison, Caitlin Frederick, Shay Weinman, Carie Hales, Grace		1-5 1-1 f f	Total FG-FG 3-10 1-4 0-3 4-6 3-4	I A F	3-Ptr FG-FGA 1-1 1-3 0-0 0-1 2-3	FT-FTA 6-8 2-2 2-2 0-0 1-2	Rel Off 1 1 0 0	Def 3 1 0 2	ds Tot 4 2 1 0	PF 2 1 2 1 2 1 2	TP 13 5 2 8	A 0 0 3 3	TO 4 1 2 2 0	Blk 0 0 0 1	Stl 4 1 1 3 1	Min 34 17 25 29 30
a .	385% 24 52.0% First 6 66.7% Ilparaiso 51 • 8-4,0 Player Stoller, Addison Morrison, Caitlin Frederick, Shay Weinman, Carie Hales, Grace		1-5 1-1 f f 8	Total FG-FG 3-10 1-4 0-3 4-6 3-4 3-9	I A F	3-Ptr FG-FGA 1-1 1-3 0-0 0-1 2-3 2-5	FT-FTA 6-8 2-2 2-2 0-0 1-2 2-2	Rel Off 1 1 0 0	3 1 1 0 2 5	ds Tot 4 2 1 0 2 5	PF 2 1 2 1 2 5 5	TP 13 5 2 8 9	A 0 0 3 3 0	TO 4 1 2 2 0 3	Blk 0 0 0 1 0 2	Stl 4 1 1 3 1 0	Min 34 17 25 29 30 28
a .	316% 24 52.0% First to 66.7% Ilparaiso 51 • 8-4,0 Player Stoller, Addison Morrison, Caitlin Frederick, Shay Weinman, Carie Hales, Grace White, Grace Pitts, Ilysse		1-5 1-1 f f 8	Total FG-FG 3-10 1-4 0-3 4-6 3-4 3-9 0-7	I A F	3-Ptr FG-FGA 1-1 1-3 0-0 0-1 2-3 2-5 0-2	FT-FTA 6-8 2-2 2-2 0-0 1-2 2-2 2-2	Rel Off 1 1 0 0 0	Def 3 1 1 0 2 5	ds Tot 4 2 1 0 2 5	PF 2 1 2 1 2 5 4	TP 13 5 2 8 9 10 2	A 0 0 3 3 0 1 2	TO 4 1 2 2 0 3 2	Blk 0 0 0 1 0 2	Stl 4 1 1 3 1 0 1 1	Min 34 17 25 29 30 28 20
a .	JIN 24 52.09 Player Stoller, Addison Morrison, Caitlin Frederick, Shay Weinman, Carie Hales, Grace White, Grace Pitts, llysse Profitt, Marlee		1-5 1-1 f f 8	Total FG-FG 3-10 1-4 0-3 4-6 3-4 3-9 0-7 1-2	I A F	3-Ptr FG-FGA 1-1 1-3 0-0 0-1 2-3 2-5 0-2 0-0	FT-FTA 6-8 2-2 2-2 0-0 1-2 2-2 2-2 0-2	Rel Off 1 1 0 0 0 0 0	Def 3 1 1 0 2 5 2	ds Tot 4 2 1 0 2 5 2	PF 2 1 2 1 2 5 4 2	TP 13 5 2 8 9 10 2 2	A 0 0 3 3 0 1 2	TO 4 1 2 2 0 3 2 1	Blk 0 0 0 1 0 2 0	Std 4 1 1 3 1 0 0 1 0 0	Min 34 17 25 29 30 28 20 8
a .	315% 24 50.0% First to 66.7% Addison Morrison, Caitlin Frederick, Shay Weinman, Carie Hales, Grace Pitts, Ilysse Profitt, Marlee Ellenson, Ella		1-5 1-1 f f 8	Total FG-FG 3-10 1-4 0-3 4-6 3-4 3-9 0-7	I A F	3-Ptr FG-FGA 1-1 1-3 0-0 0-1 2-3 2-5 0-2	FT-FTA 6-8 2-2 2-2 0-0 1-2 2-2 2-2	Rel Off 1 1 0 0 0 0 0 0	7-12 boound 3 1 1 0 2 5 2 1 3	ds Tot 4 2 1 0 2 5 2 1 3	PF 2 1 2 1 2 5 4	TP 13 5 2 8 9 10 2	A 0 0 3 3 0 1 2	TO 4 1 2 2 0 3 2 1 0	Blk 0 0 0 1 0 2	Stl 4 1 1 3 1 0 1 1	Min 34 17 25 29 30 28 20
a .	JTCN: 24 2008 JTTN: 46 2008 Player Stoller, Addison Morrison, Caitlin Frederick, Shay Weinman, Carle Hales, Grace Witts, Ilysse Profitt, Marlee Ellenson, Ella Team		1-5 1-1 f f 8	Total FG-FG 3-10 1-4 0-3 4-6 3-4 3-9 0-7 1-2 0-3	I I I	3-Ptr FG-FGA 1-1 1-3 0-0 0-1 2-3 2-5 0-2 0-0 0-2	FT-FTA 6-8 2-2 2-2 0-0 1-2 2-2 2-2 0-0 0-0	Rel Off 1 0 0 0 0 0 0 0	1-8 7-12 Def 3 1 1 0 2 5 2 1 3 3 3	ds Tot 4 2 1 0 2 5 2 1 3 6	PF 2 1 2 1 2 5 4 2 4	TP 13 5 2 8 9 10 2 2 0	A 0 0 0 3 3 0 1 1 2 1	TO 4 1 2 2 0 3 2 1 0 2	Blk 0 0 0 1 0 2 0 0 0 2 2 0 0 2 2	Std 4 1 1 3 1 0 1 1 0 1 1	Min 34 17 25 29 30 28 20 8
a .	JECNE 24 2089 FITN: 46 2089 Player Stoller, Addison Morrison, Caitlin Frederick, Shay Weinman, Carie Hales, Grace White, Grace Pitts, Ilysse Profitt, Marlee Ellenson, Ella Team Totals	-1 MVC	1-5 1-1 f f f 8 8 8 8	Total FG-FG 3-10 1-4 0-3 4-6 3-4 3-9 0-7 1-2 0-3	III	3-Ptr FG-FGA 1-1 1-3 0-0 0-1 2-3 2-5 0-2 0-0 0-2	FT-FTA 6-8 2-2 2-2 0-0 1-2 2-2 2-2 0-0 15-20	Rel 0ff 1 1 0 0 0 0 0 0 0 3 5	Def 3 1 1 0 2 5 2 1 3 3 3 21	ds Tot 4 2 1 0 2 5 2 1 3 6 26	PF 2 1 2 1 2 5 4 2 4 23	TP 13 5 2 8 9 10 2 2 2 0	A 0 0 0 3 3 0 1 2 1 0	TO 4 1 2 2 0 3 2 1 0 0 2 17	Blk 0 0 0 1 0 2 0 0 0 2 5	Std 4 1 1 3 1 1 0 1 1 1 1 2 1 2	Min 34 17 25 29 30 28 20 8 9
2 0 5 5 1 4 1 3	JECN. 24 2089, Flayer Stoller, Addison Morrison, Caitlin Frederick, Shay Weinman, Caitlin Frederick, Shay Weinman, Care Hales, Grace Pitts, llysse Profitt, Marlee Ellenson, Ella Team Totals		15 1-1 f f f 8 8 8 8	Total FG-FG 3-10 1-4 0-3 4-6 3-4 3-9 0-7 1-2 0-3	III	3-Ptr FG-FGA 1-1 1-3 0-0 0-1 2-3 2-5 0-2 0-0 0-2	FT-FTA 6-8 2-2 2-2 0-0 1-2 2-2 0-2 0-0 15-20	Rel Off 1 0 0 0 0 0 0 0	1-8 7-12 500um 500	ds Tot 4 2 1 0 2 5 2 1 3 3 6 26	PF 2 1 2 1 2 5 4 2 4 23 11.4%	TP 13 5 2 8 9 10 2 2 2 0	A 0 0 0 3 3 0 1 2 1 0	TO 4 1 2 2 0 3 2 1 1 0 2 17	Blk 0 0 0 1 1 0 2 0 0 2 5 5 11.3%	Std 4 1 1 3 1 0 1 1 0 1 1 1 1 2	Min 34 17 25 29 30 28 20 8 9 200 Deadball
a .	JECNE 24 2089 Player Stoller, Addison Morrison, Caitlin Frederick, Shay Weinman, Carle Hales, Grace White, Grace Pitts, Ilysse Profitt, Market Ellenson, Ella Team Totals	-1 MVC	15 1-1 f f f 8 8 8	Total FG-FG 3-10 1-4 0-3 4-6 3-4 3-9 0-7 1-2 0-3	III	3-Ptr FG-FGA 1-1 1-3 0-0 0-1 2-3 2-5 0-2 0-2 0-2 6-17	FT-FTA 6-8 2-2 2-2 0-0 1-2 2-2 0-0 1-5-20 15-20	Rel 0ff 1 1 0 0 0 0 0 0 0 3 5	1-8 7-12 500um Def 3 1 1 0 2 5 2 1 3 3 3 21 1-14 1 1 1 1 1 1 1 1 1 1 1 1 1 1 1 1 1	ds Tot 4 2 1 0 2 5 2 1 3 3 6 26	PF 2 1 2 1 2 5 4 2 4 23 23 214%	TP 13 5 2 8 9 10 2 2 2 0	A 0 0 3 3 0 1 2 1 0	TO 4 1 2 2 0 3 2 1 1 0 2 17	Blk 0 0 0 1 0 2 0 0 2 5 31.3%	Std 4 1 1 3 1 0 1 1 0 1 1 1 1 2	Min 34 17 25 29 30 28 20 8 9
2 0 5 5 1 4 1 3	JECN. 2-4 200% Flayer Stoller, Addison Morrison, Caitlin Frederick, Shay Weinman, Caitlin Frederick, Grace Pitts, Ilysse Profitt, Marlee Ellenson, Ella Team Totals Lin-Rick, 1-9 77,000 Frederick, 1-100,000 Frederick, 1-10	-1 MVC	1-5 1-1 f f 8 8 8 8 8	Total FG-FG 3-10 1-4 0-3 4-6 3-4 3-9 0-7 1-2 0-3 15-44 313.5 310.00 5 mmell Tinz	1 FA F	3-Ptr FG-FGA 1-1 1-3 0-0 0-1 2-3 2-5 0-2 0-0 0-2 6-17 3ed: 1-12 0-4 7-8	FT-FTA 6-8 2-2 2-2 0-0 1-2 2-2 0-2 0-0 15-20	Rel 0ff 1 1 0 0 0 0 0 0 0 3 5	1-8 7-12 500um 500	ds Tot 4 2 1 0 2 5 2 1 3 3 6 26	PF 2 1 2 1 2 5 4 2 4 23 11.4%	TP 13 5 2 8 9 10 2 2 2 0	A 0 0 0 3 3 0 1 2 1 0	TO 4 1 2 2 0 3 2 1 1 0 2 17	Blk 0 0 0 1 1 0 2 0 0 2 5 5 11.3%	Std 4 1 1 3 1 0 1 1 0 1 1 1 1 2	Min 34 17 25 29 30 28 20 8 9
2 D S S S 1 4 1 3 3	JECNE 24 2009. JETRIN 46 607% Player Stoller, Addison Morrison, Caltlin Frederick, Shay Weinman, Cartlin Frederick, Shay Weinman, Cartlin Frederick, Shay Weinman, Cartlin Frederick, Shay Weinman, Cartlin Frederick, Shay Weinman, Caltlin Frederick, Shay Weinman, Caltlin Frederick, Shay Weinman, Caltlin Frederick, Shay Frontit, Marke Ellenson, Ella Team Totals JECNE 25 2009% JETRIN 26 2009%	-1 MVC	1-5 1-1 f f 8 8 8 8 8	Total FG-FG 3-10 1-4 0-3 4-6 3-4 3-9 0-7 1-2 0-3 15-44 313.5 310.00 5 mmell Tinz	1 FA F	3-Ptr FG-FGA 1-1 1-3 0-0 0-1 2-3 2-5 0-2 0-0 0-2 6-17 3ed: 1-12 0-4 7-8	FT-FTA 6-8 2-2 2-2 0-0 1-2 2-2 0-2 0-0 15-20	Rel 0ff 1 1 0 0 0 0 0 0 0 3 5	1-8 7-12 500um 500	ds Tot 4 2 1 0 2 5 2 1 3 3 6 26	PF 2 1 2 1 2 5 4 2 4 23 11.4%	TP 13 5 2 8 9 10 2 2 2 0	A 0 0 0 3 3 0 1 2 1 0	TO 4 1 2 2 0 3 2 1 1 0 2 17	Blk 0 0 0 1 1 0 2 0 0 2 5 5 11.3%	Std 4 1 1 3 1 0 1 1 0 1 1 1 1 2	Min 34 17 25 29 30 28 20 8 9
2 0 5 5 1 4 1 3	JECN: 24 2029 FINE 46 2029 Player Stoller, Addison Morrison, Caitlin Frederick, Shay Weinman, Carie Hales, Grace White, Grace White, Grace Pritts, Ilysse Profitt, Market Ellenson, Ella Team Totals Let 10 20 20 20 20 20 20 20 20 20 20 20 20 20	-1 MVC	1-5 1-1 f f f 8 8 8 8 8 8 8 8 8 8 8	Total FG-FG 3-10 1-4 0-3 4-6 3-4 3-9 0-7 1-2 0-3 15-44 100.0% nmell Tinz so-Nome.	B Nap	3-Ptr FG-FGA 1-1 1-3 0-0 0-1 2-3 2-5 0-2 0-0 0-2 6-17	FT-FTA 6-8 2-2 2-2 0-0 1-2 2-2 2-2 0-0 15-20 15-20 15-20	Rel Off 1 1 0 0 0 0 0 0 0 0 0 3 5	1-8 7-12 2 5 5 2 1 3 3 2 1 1-14 1-14 1-14	ds Tot 4 2 1 0 2 5 2 1 3 3 6 26	PF 2 1 2 1 2 5 4 2 4 23 11.4%	TP 13 5 2 8 9 10 2 2 2 0	A 0 0 0 3 3 0 1 2 1 0	TO 4 1 2 2 0 3 2 1 1 0 2 17	Blk 0 0 0 1 1 0 2 0 0 2 5 5 11.3%	Std 4 1 1 3 1 0 1 1 0 1 1 1 1 2	Min 34 17 25 29 30 28 20 8 9 200 Deadbal labound
2 0 5 5 1 4 1 3	JECNE 24 2009. JETRIN 46 607% Player Stoller, Addison Morrison, Caltlin Frederick, Shay Weinman, Cartlin Frederick, Shay Weinman, Cartlin Frederick, Shay Weinman, Cartlin Frederick, Shay Weinman, Cartlin Frederick, Shay Weinman, Caltlin Frederick, Shay Weinman, Caltlin Frederick, Shay Weinman, Caltlin Frederick, Shay Frontit, Marke Ellenson, Ella Team Totals JECNE 25 2009% JETRIN 26 2009%	-1 MVC	1-5 1-1 f f f 8 8 8 8 8 8 8 8 8 8 8	Total FG-FG 3-10 1-4 0-3 4-6 3-4 3-9 0-7 1-2 0-3 15-44 100.0% nmell Tinz so-Nome.	B Nap	3-Ptr FG-FGA 1-1 1-3 0-0 0-1 2-3 2-5 0-2 0-0 0-2 6-17	FT-FTA 6-8 2-2 2-2 0-0 1-2 2-2 2-2 0-0 15-20 15-20 15-20	Rel Off 1 1 0 0 0 0 0 0 0 0 0 3 5	1-8 7-12 2 5 5 2 1 3 3 2 1 1-14 1-14 1-14	ds Tot 4 2 1 0 2 5 2 1 3 3 6 26	PF 2 1 2 1 2 5 4 2 4 23 11.4%	TP 13 5 2 8 9 10 2 2 2 0	A 0 0 0 3 3 0 1 2 1 0	TO 4 1 2 2 0 3 2 1 1 0 2 17	Blk 0 0 0 1 1 0 2 0 0 2 5 5 11.3%	Std 4 1 1 3 1 0 1 1 0 1 1 1 1 2	Min 34 17 25 29 30 28 20 8 9
'a'	JECN. 24 2091 JETN. 46 6278 Player Stoller, Addison Morrison, Caitlin Frederick, Shay Weinman, Carie Hales, Grace White, Grace White, Grace Pitts, Ilysse Profitt, Marlee Ellenson, Ella Team Totals 10-10-00 70 7788 JETN. 26 20 10009 JETN. 26 10009 JETN.	-1 MVC	1-5 1-1 f f f 8 8 8 8 8 8 8 8 8 8 8 8 8 1-1 1-1 1-1 1	200%; 160.0%;	1 8 8 s a Nap	3-Ptr FG-FGA 1-1 1-3 0-0 0-1 2-3 2-5 0-2 0-0 0-2 6-17 2-4 1-4 1-4 1-4 1-4 1-4 1-4 1-4 1-4 1-4 1	FT-FTA 6-8 2-2 2-2 0-0 1-2 2-2 2-2 0-0 15-20 825% 825%	Rel Off 1 1 0 0 0 0 0 0 0 0 0 3 5	7-12 7-12 Def 3 1 1 0 2 5 2 1 3 3 21 3 3 21	ds Tot 4 2 1 0 2 5 2 2 1 3 6 6 26	PF 2 1 2 2 1 2 2 4 2 2 3 2 2 2 4 2 2 3 2 2 2 3 2 2 2 3 2 2 3 2 3	TP 13 5 2 8 9 10 2 2 0 51 Game	A 0 0 0 3 3 0 1 2 1 0 0 10 6-3 15-3	TO 4 1 2 2 0 3 2 1 0 0 2 17 7 20 2 2 2 2 2 2 2 2 2 2 2 2 2 2 2 2 2	20.0% 62.1% 0 0 0 1 0 2 0 0 2 2 5 313.7% 152.7% 775.0%	Std 4 1 1 3 1 1 0 0 1 1 1 1 2	Min 34 17 25 29 30 28 8 9 200 Deadbull labounds 5
22 2 2 2 5 5 5 1 1 1 1 3 3 3 1 1 1 1 1 1 1 1 1 1	JECN. 2-4 2007, This is a second of the control of	-1 MVC	1-5 1-1 f f f 8 8 8 8 8 8 8 8 8 8 0.Sou	200%, 100.0% Total FG-FG-FG 3-10 1-4 0-3 4-6 3-4 3-9 0-7 1-2 0-3 15-4 10.0% 115-4 10.0% 115-4 118	B S S S S S S S S S S S S S S S S S S S	3-Ptr FG-FGA 1-1 1-3 0-0 0-1 2-3 2-5 0-2 0-0 0-2 6-17 2-4 1-12 1-1 1-1 1-1 1-1 1-1 1-1 1-1 1-1 1-	FT-FTA 6-8 2-2 2-2 0-0 1-2 2-2 2-2 0-0 15-20 15-20 15-20 15-20 15-20 Played at A	Rel Off 1 1 0 0 0 0 0 0 0 0 0 3 5	1-8 7-12 2 5 5 2 1 3 3 2 1 1-14 1-14 1-14	ds Tot 4 2 1 0 2 5 2 2 1 3 6 6 26	PF 2 1 2 1 2 5 4 2 4 2 3 11.5%	TP 13 5 2 8 9 10 2 2 0	A 0 0 0 3 3 0 1 2 1 0 0 15 64 15 15 15 15 15 15 15 15 15 15 15 15 15	TO 4 1 2 2 0 3 2 2 1 0 0 2 17 7 20 18 7 7 20 18 18 18 18 18 18 18 18 18 18 18 18 18	Blk 0 0 0 1 0 2 2 0 0 2 2 5 31.3%	Stil 4 1 1 3 3 1 0 0 1 1 12	Min 34 17 25 29 30 28 20 8 9



Contact: AARON LEAVITT Aaron.Leavitt@valpo.edu

Office: 219.464.6953 Cell: 219.476.6680 www.valpoathletics.com Valpo Sports Media Relations Athletics-Recreation Center 1009 Union Street Valparaiso IN 46383

Game #13 Sunday, Jan. 5, 2020 #21/19 Missouri St. 81, Valpo 68



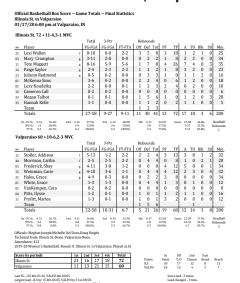
Game #14 Friday, Jan. 10, 2020 Valpo 75, Indiana State 56

Val	cial Basketball Box S paraiso vs Indiana St		Ga	me Tota	ls Final	Statistic	s									
	10/205:00 pm at															
Val	paraiso 75 • 9-5,1-2	MVC														
				Total	3-Ptr			boun								
**	Player			FG-FGA		FT-FTA		Def			TP	_A	T0		Stl	Min
12	Stoller, Addison		f	6-8	2-2	2-2	0	5	5	2	16	2	5	0	3	24
10	Morrison, Caitlin		f	2-4	0-2	1-2	0	1	1	4	5	0	1	1	0	14
6	Frederick, Shay			5-6	1-2	2-4	1	2	3	1	13	5	1	0	1	25
15	Weinman, Carie		8	4-6	1-2	0-0	0	4	- 4	0	9	0	1	0	2	33
lS.	Hales, Grace		*	5-7	2-4	2-2	1	0	1	2	14	1	0	0	1	33
0	Meredith, Maya			1-1	1-1	0-0	0	0	0	1	3	0	0	0	0	3
1	White, Grace			1-7	0-2	2-2	2	2	4	2	4	3	3	2	2	17
2	VanKempen, Cara			1-1	0-0	0-0	0	1	1	1	2	0	1	0	0	11
14	Pitts, Ilvsse			1-4	0-0	0-0	1	0	1	2	2	2	2	0	1	12
11	Profitt, Marlee			3-5	0-0	1-2	3	2	5	3	7	2	1	0	0	20
3	Ellenson, Ella			0-2	0-1	0-0	1	1	2	4	0	0	2	0	0	- 6
4	MacKay Zacker, Zoe			0-0	0-0	0-0	0	0	0	0	0	0	0	0	0	- 1
	Team						0	3	3		-		2			_
	Totals			29-51	7-16	10-14	9	21	30	22	75	15	19	3	10	200
	nt-PG%: B-14 57.1%	2nd:	7-14	50.0%	3rd: 4-7	57.1%	400	16.1		67.5%	- '	: 29		56.9%		Deadb
	3FG%: 1-1 100.0%	286	1-5	20.0%	1-3	33.3%	465	4-7		57.1%	Gara	73	1.6	43.8%		Rebour
	FT%: 3-4 75.0%		4-6	66.7%	3-4	75.0%		0-0		0.0%		10	14	71.4%		1
	lana St. 56 • 2-13,0-3			Total	3-Ptr FG-FGA	FT-FTA		boun Def		PF	TP	Λ	mo	Blk	Stl	Mir
10				1-2	0-0	0-0	011	2	1 ot 2	1	2	0	10	D IK	5ti	23
12	Jamyra McChristine		ſ		1-1	6-8		2	4	2				0		23
14	CeCe Mayo		f	3-9			2	0			13	1	4	0	4	32
12	Sommer Pitzer		8	2-7	0-2	4-4	1	4	1	2	10	0	2	0	1	32
15	Marie Hunter		8	4-11					5							
1	Del'Janae Williams		- 8	1-4	0-1	0-1	1	1	2	2	2	2	6	0	0	29
11	Adrian Folks			1-1	0-0	0-0	0	0	0	0	2	0	0	0	0	5
4	Hattie Westerfeld			1-1	0-0	0-0	0	4	- 4	0	2	1	0	0	1	14
4	Jasmine Elder			1-4	0-3	0-0	0	0	0	2	2	0	4	0	1	21
14	Caitlin Anderson			4-8	0-0	3-5	3	2	5	4	11	3	4	0	2	17
	Team						3	1	4	_		_		_	_	
	Totals			18-47	3-11	17-25	11	16	27	14	56	7	22	0	11	200
1	at - PG %: 4-11 36.4%	2nd:	4-14	28.6%	3rd: 4-14	28.6%	40:	6-0		75.0%	Came	: 15	47	38.2%		Deadba
	3FG%: 0-1 0.0% FT%: 4-6 66.7%		1-4	25.0%	0-3	0.0%		2-3		66.7%		3-		27.3%		Reboun
	FT%: 4-6 66.7%		3-4	75.0%	4-8	50.0%		6-7		85.7%		17-	25	68.0%		5
	ials: Trey Miles, Felisha Gri															
	nical fouls: Valparaiso-Non	e. Indi	iana St	TEAM.												
	ndance: 1334 I-20 Women's Basketball. B	cound:	0. Ind	iana St. vs V	'alparaiso. I	layed at Hu	à									
	e by periods	_	1st	2nd 3r		Total				la	Of	,	2nd	F		
	araiso	_	20	2nd 3r 19 1		75		Point	s	Paint	T/I		Znd Chano		st uk	Bench
		-	12	12 1		56		VALE	0	44	19		7		5	18
ndi	ana St.	_	12	12 1.	2 20	90		INS		26	15		5	1	0	17
	G - VALPO 4th-00:52, INS 4th- st lead - VALPO by 23 4th-02:		M								ore ties					

Game #15 Sunday, Jan. 12, 2020 Valpo 88, Evansville 66

Vа	paraiso 88 • 10-5,2-2 !	MVC													
			Total	3-Ptr			boun								
	Player		FG-FG.		FT-FTA			Tot	PF	TP	A		Blk	Stl	Min
12	Stoller, Addison			0-0	6-6	1	3	- 4	2	8	3	1	0	2	21
10	Morrison, Caitlin			1-3	2-2	0	3	3	3	7	1	2	0	1	22
15	Frederick, Shay			2-8	2-4	0	0	0	1	18	5	5	0	6	30
15	Weinman, Carie			4-7	1-2	0	3	3	2	19	1	1	1	6	32
15	Hales, Grace			3-4	1-2	2	1	3	1	12	1	1	0	1	23
30	Meredith, Maya		0-0	0-0	0-0	0	0	0	1	0	2	2	0	1	7
11	White, Grace		0-2	0-2	0-0	0	0	0	4	0	2	1	0	0	10
12	VanKempen, Cara		2-2	2-2	0-0	0	4	4	0	6	1	0	0	2	16
14	Pitts, Ilysse		1-3	0-1	0-0	0	2	2	1	2	5	4	1	2	12
1	Profitt, Marlee		3-3	0-0	0-0	0	4	4	1	6	0	3	1	0	15
13	Ellenson, Ella		3-3	2-2	2-2	0	0	0	4	10	0	1	0	0	10
24	MacKay Zacker, Zoe		0-0	0-0	0-0	0	0	0	0	0	0	0	0	0	2
_	Team					0	3	3				_1	_		
	Totals		30-52	14-29	14-18	3	23	26	20	88	21	22	3	21	200
		Zad: 9-13	69.2%	3rd: 2-11	182%	400	9-12		75.0%	Gara	e: 30-		57.7%		Deadba
	3FG%: 6-12 50.0% FT%: 0-1 0.0%	4-6 2-4	66.7% 50.0%	0-5 9-10	90.0%		4-6 3-3		16.7%		14-		48.3% 77.8%	- 1	Rebouni
v	nsville 66 • 3-12,0-4 N	4VC	Total	3-Ptr		Rel	houns	de							
	Player		FG-FG	A FG-FGA	FT-FTA	Off	Def	Tot	PF	TP	A		Blk	Stl	
18	Player Jada Poland		FG-FG. 2-3	A FG-FGA 0-0	1-4	Off 6	Def 2	Tot 8	0	5	0	2	1	0	20
15	Player Jada Poland Abby Feit		FG-FG. 2-3 3-8	A FG-FGA 0-0 1-4	1-4 7-8	Off 6 2	Def 2 11	Tot 8 13	0 2	5 14	0	2	1 2	0	20 40
15 14 22	Player Jada Poland Abby Feit Jossie Hudson		FG-FG 2-3 3-8 1-2	0-0 1-4 0-1	1-4 7-8 3-4	0ff 6 2 2	Def 2 11 1	Tot 8 13 3	0 2 3	5 14 5	0 2 0	6 2	1 2 0	0 3 1	20 40 18
15 14 22	Player Jada Poland Abby Feit Jossie Hudson Anna Newman		2-3 3-8 1-2 1-8	0-0 1-4 0-1 0-4	1-4 7-8 3-4 0-2	0ff 6 2 2 0	Def 2 11 1 3	Tot 8 13 3	0 2 3 4	5 14 5 2	0 2 0 4	2 6 2 5	1 2 0 0	0 3 1 2	20 40 18 28
15 14 22 11	Player Jada Poland Abby Feit Jossie Hudson Anna Newman Lola Bracy		2-3 3-8 1-2 1-8 6-13	0-0 1-4 0-1 0-4 3-6	1-4 7-8 3-4 0-2 3-4	0ff 6 2 2 0 0	Def 2 11 1 3 3	Tot 8 13 3 3	0 2 3 4 2	5 14 5 2 18	0 2 0 4 0	2 6 2 5	1 2 0 0	0 3 1 2 2	20 40 18 28 33
15 14 22 31 33	Player Jada Poland Abby Feit Jossie Hudson Anna Newman Lola Bracy NaTaya Partee		FG-FG 2-3 3-8 1-2 1-8 6-13 0-2	0-0 1-4 0-1 0-4 3-6 0-0	1-4 7-8 3-4 0-2 3-4 0-0	0ff 6 2 2 0 0	Def 2 11 1 3 3 0	Tot 8 13 3 3 3	0 2 3 4 2	5 14 5 2 18 0	0 2 0 4 0	2 6 2 5 5 0	1 2 0 0 0	0 3 1 2 2	20 40 18 28 33 3
15 14 22 11 13 12	Player Jada Poland Abby Feit Jossie Hudson Anna Newman Lola Bracy NaTaya Partee Makayla Wallace		FG-FG 2-3 3-8 1-2 1-8 6-13 0-2 5-10	0-0 1-4 0-1 0-4 3-6 0-0 2-5	1-4 7-8 3-4 0-2 3-4 0-0 6-6	0ff 6 2 2 0 0 1	Def 2 11 1 3 3 0 0	Tot 8 13 3 3 3 1 0	0 2 3 4 2 0 4	5 14 5 2 18 0 18	0 2 0 4 0 0	2 6 2 5 5 0 5	1 2 0 0 0 0	0 3 1 2 2 0 2	20 40 18 28 33 3
15 14 12 13 13 12 14	Player Jada Poland Abby Feit Jossie Hudson Anna Newman Lola Bracy NaTaya Partee Makayla Wallace Sydney Tucker		FG-FG 2-3 3-8 1-2 1-8 6-13 0-2 5-10 2-10	A FG-FGA 0-0 1-4 0-1 0-4 3-6 0-0 2-5 0-5	1-4 7-8 3-4 0-2 3-4 0-0 6-6 0-0	0ff 6 2 2 0 0 1 0 3	Def 2 11 1 3 3 0 0	Tot 8 13 3 3 3 1 0 4	0 2 3 4 2 0 4	5 14 5 2 18 0 18 4	0 2 0 4 0 0 1 2	2 6 2 5 5 0 5	1 2 0 0 0 0 0	0 3 1 2 2 0 2	20 40 18 28 33 3 30 24
15 14 12 13 13 12 14	Player Jada Poland Abby Feit Jossie Hudson Anna Newman Lola Bracy NaTaya Partee Makayla Wallace Sydney Tucker Alexis Thomas		FG-FG 2-3 3-8 1-2 1-8 6-13 0-2 5-10	0-0 1-4 0-1 0-4 3-6 0-0 2-5	1-4 7-8 3-4 0-2 3-4 0-0 6-6	0ff 6 2 2 0 0 1 0 3 0	Def 2 11 1 3 3 0 0 1	Tot 8 13 3 3 3 1 0 4	0 2 3 4 2 0 4	5 14 5 2 18 0 18	0 2 0 4 0 0	2 6 2 5 5 0 5	1 2 0 0 0 0	0 3 1 2 2 0 2	20 40 18 28 33 3
15 14 12 13 13 12 14	Player Jada Poland Abby Feit Jossie Hudson Anna Newman Lola Bracy NaTaya Partee Makayla Wallace Sydney Tucker		FG-FG 2-3 3-8 1-2 1-8 6-13 0-2 5-10 2-10	A FG-FGA 0-0 1-4 0-1 0-4 3-6 0-0 2-5 0-5 0-1	1-4 7-8 3-4 0-2 3-4 0-0 6-6 0-0	0ff 6 2 2 0 0 1 0 3	Def 2 11 1 3 3 0 0	Tot 8 13 3 3 3 1 0 4	0 2 3 4 2 0 4	5 14 5 2 18 0 18 4	0 2 0 4 0 0 1 2	2 6 2 5 5 0 5	1 2 0 0 0 0 0	0 3 1 2 2 0 2	20 40 18 28 33 3 30 24
15 14 22 31 33 32 34 12 34	Player Jada Poland Abby Feit Jossie Hudson Anna Newman Lola Bracy NaTaya Partee Makayla Wallace Sydney Tucker Alexis Thomas Team Totals	1	FG-FG. 2-3 3-8 1-2 1-8 6-13 0-2 5-10 2-10 0-1 20-55	A FG-FGA 0-0 1-4 0-1 0-4 3-6 0-0 2-5 0-5 0-1	1-4 7-8 3-4 0-2 3-4 0-0 6-6 0-0 0-0	Off 6 2 2 0 0 1 0 3 0 2 16	Def 2 11 1 3 3 0 0 1 0 21	Tot 8 13 3 3 3 1 0 4 4 0 2 37	0 2 3 4 2 0 4 1 1	5 14 5 2 18 0 18 4 0	0 2 0 4 0 0 1 2 0	2 6 2 5 5 0 5 1 1	1 2 0 0 0 0 0 1 0	0 3 1 2 2 0 2 0 0	20 40 18 28 33 3 30 24 4
15 14 22 31 33 32 34 12 34	Player Jada Poland Abby Feit Jossie Hudson Anna Newman Lola Bracy NaTaya Partee Makayla Wallace Sydney Tucker Alexis Thomas Team Totals Let Fig. 3.20 20.098, 20.5% 1.5 20.099	2nd: 7-26:	FG-FG. 2-3 3-8 1-2 1-8 6-13 0-2 5-10 0-1 20-57	A FG-FGA 0-0 1-4 0-1 0-4 3-6 0-0 2-5 0-5 0-1 7 6-26	1-4 7-8 3-4 0-2 3-4 0-0 6-6 0-0 0-0	Off 6 2 2 0 0 1 0 3 0 2 16	Def 2 11 1 3 3 0 0 0 1 0 0 21	Tot 8 13 3 3 3 1 0 0 4 0 2 37	0 2 3 4 2 0 4 1 1	5 14 5 2 18 0 18 4 0	0 2 0 4 0 0 1 2 0	2 6 2 5 5 0 5 1 1	1 2 0 0 0 0 0 1 0 4	0 3 1 2 2 0 2 0 0	40 18 28 33 30 24 4 200 Deadbal Rebound
15 14 22 31 33 32 34 12 34	Player Jada Poland Abby Feit Jossie Hudson Anna Newman Lola Bracy Naffaya Partee Makayla Wallace Sydney Tucker Alexis Thomas Team Totals 16-16 Totals 16-16 Totals 16-16 Totals 10-20 200%	2nd: 7-26	FG-FG. 2-3 3-8 1-2 1-8 6-13 0-2 5-10 0-1 20-55	A FG-FGA 0-0 1-4 0-1 0-4 3-6 0-0 2-5 0-5 0-1 7 6-26	1-4 7-8 3-4 0-2 3-4 0-0 6-6 0-0 0-0	Off 6 2 2 0 0 1 0 3 0 2 16	Def 2 11 1 3 3 0 0 1 0 0 21	Tot 8 13 3 3 3 1 0 0 4 0 2 37	0 2 3 4 2 0 4 1 1	5 14 5 2 18 0 18 4 0	0 2 0 4 0 0 1 2 0	2 6 2 5 5 0 5 1 1	1 2 0 0 0 0 0 1 0	0 3 1 2 2 0 2 0 0	20 40 18 28 33 3 30 24 4 200
15 14 22 31 33 32 34 12 34	Player Jada Poland Abby Feit Jossie Hudson Anna Newman Lola Bracy NaTaya Partee Makayla Wallace Sydney Tucker Alexis Thomas Team Totals List Fig. 2.30 2009, JT No. 68 72.09, Sids: Sids: 8.75.09, Sids: 1.55.09, Sids:	2nd: 7-28 3-16	FG-FG. 2-3 3-8 1-2 1-8 6-13 0-2 5-10 0-1 20-57 35.0% 16.7%	A FG-FGA 0-0 1-4 0-1 0-4 3-6 0-0 2-5 0-5 0-1 7 6-26	1-4 7-8 3-4 0-2 3-4 0-0 6-6 0-0 0-0	Off 6 2 2 0 0 1 0 3 0 2 16	Def 2 11 1 3 3 0 0 0 1 0 0 21	Tot 8 13 3 3 3 1 0 0 4 0 2 37	0 2 3 4 2 0 4 1 1	5 14 5 2 18 0 18 4 0	0 2 0 4 0 0 1 2 0	2 6 2 5 5 0 5 1 1	1 2 0 0 0 0 0 1 0 4	0 3 1 2 2 0 2 0 0	20 40 18 28 33 30 24 4 200 Deadba
15 14 22 31 33 32 34 12 34	Player Jada Poland Abby Feit Jossie Hudson Anna Newman Lola Bracy NaTaya Partee Makayla Wallace Sydney Tucker Alexis Thomas Team Totals Team Totals 15 2008 1756 2008 1756 2008 1557 15 2008 1557 15 2008 1557 15 2008 1557 15 2008 1557 15 2008 1557 1557 15 2008 1557 1557 1557 1557 1557 1557 1557 1557	2nd: 7-28 3-16	FG-FG. 2-3 3-8 1-2 1-8 6-13 0-2 5-10 0-1 20-57 35.0% 16.7%	A FG-FGA 0-0 1-4 0-1 0-4 3-6 0-0 2-5 0-5 0-1 7 6-26	1-4 7-8 3-4 0-2 3-4 0-0 6-6 0-0 0-0	Off 6 2 2 0 0 1 0 3 0 2 16	Def 2 11 1 3 3 0 0 0 1 0 0 21	Tot 8 13 3 3 3 1 0 0 4 0 2 37	0 2 3 4 2 0 4 1 1	5 14 5 2 18 0 18 4 0	0 2 0 4 0 0 1 2 0	2 6 2 5 5 0 5 1 1	1 2 0 0 0 0 0 1 0 4	0 3 1 2 2 0 2 0 0	20 40 18 28 33 3 30 24 4 200 Deadbal Rebound
15 14 12 13 12 14 12 14	Player Jada Poland Abby Feit Jossie Hudson Anna Newman Lola Bracy NaTaya Partee Makayla Wallace Sydney Tucker Alexis Thomas Team Totals List Fig. 2.30 2009, JT No. 68 72.09, Sids: Sids: 8.75.09, Sids: 1.55.09, Sids:	2nd: 7-26 3-16 1-6	FG-FG 2-3 3-8 1-2 1-8 6-13 0-2 5-10 0-1 20-55 25.0% 16.7%	A FG-FGA 0-0 1-4 0-1 0-4 3-6 0-0 2-5 0-5 0-1 7 6-26	1-4 7-8 3-4 0-2 3-4 0-0 6-6 0-0 0-0	0ff 6 2 2 0 0 1 0 3 0 2 2 1 0 4 4 4 4	Def 2 11 1 3 3 0 0 0 1 0 0 21	Tot 8 13 3 3 3 1 0 0 4 0 2 37	0 2 3 4 2 0 4 1 1	5 14 5 2 18 0 18 4 0	0 2 0 4 0 0 1 2 0	2 6 2 5 5 0 5 1 1	1 2 0 0 0 0 0 1 0 4	0 3 1 2 2 0 2 0 0	20 40 18 28 33 30 24 4 200 Deadba
15 14 22 31 32 34 12 34 12 34	Player Jada Poland Abby Feit Jossie Hudson Anna Newman Lola Bracy NaTaya Partee Makayla Wallace Sydney Tucker Alexis Thomas Team Totals Team Team Team Team Team Team Team Team	Zad: 7-2E 3-31 1-6 Evansvill und: 0. Ev	FG-FG 2-3 3-8 1-2 1-8 6-13 0-2 5-10 0-1 20-55 20-95 16.7% -Nome.	A FG-FGA 0-0 1-4 0-1 0-1 0-1 3-6 0-0 2-5 0-5 0-1 7 6-26 2e± 5-13 1-7 4-4 Valparaiso. F	1-4 7-8 3-4 0-2 3-4 0-0 6-6 0-0 0-0 20-28 33.3% 14.3% 100.0%	0ff 6 2 2 0 0 1 0 3 0 2 2 1 0 4 4 4 4	Def 2 11 1 3 3 0 0 1 0 0 21 5-12 1-4 9-16	Tot 8 13 3 3 3 1 0 4 4 0 2 37	0 2 3 4 2 0 4 1 1 1 17 17 17 18 18 19 19 19 19 19 19 19 19 19 19 19 19 19	5 14 5 2 18 0 18 4 0 66	0 2 0 4 0 0 1 2 0 9	2 6 2 5 5 5 0 5 1 1 1 27 27 16 28 28 28 2 8 2 8 2 8 2 8 2 8 2 8 2 8 2	1 2 0 0 0 0 0 0 1 0 4 23.1% 71.4%	0 3 1 2 2 0 2 0 0 0	200 400 188 288 33 30 244 4 2000 Deadha
115 14 122 13 13 13 14 12 14 12 13 14 12 16 16 16 16 16 16 16 16 16 16 16 16 16	Player Jada Poland Abby Feit Jossie Hudson Anna Newman Lola Bracy NaTaya Partee Makayah Wallace Sydney Tucker Alexsi Thomas Totals Totals Totals Lola Bracy NaTaya Partee Makayah Wallace Josephane	2nd: 7-26 3-36 1-6 Evansvill und: 0. Ev	FG-FG 2-3 3-8 1-2 1-8 6-13 0-2 5-10 0-1 20-5: 20-5: 20-5: 20-8-Nome. amsville vs	A FG-FGA 0-0 1-4 0-1 0-4 3-6 0-0 2-5 0-5 0-1 7 6-26 3et 5-13 1-7 4-4 Valparaiso. F	1-4 7-8 3-4 0-2 3-4 0-0 6-6 0-0 0-0 20-28 32.3%, 14.3%, 100.0%	0ff 6 2 2 0 0 1 0 3 0 2 2 1 0 4 4 4 4	Def 2 11 1 3 3 0 0 0 1 0 0 21 5-12 1-4 9-16	Tot 8 13 3 3 3 1 0 0 4 4 0 2 37	0 2 3 4 2 0 4 1 1 17 17 17 181.7%	5 14 5 2 18 0 18 4 0 66 Gam	0 2 0 4 0 0 1 1 2 0 9	2 6 2 5 5 0 5 1 1 1 27 57 57 57 57 57 57 57 57 57 57 57 57 57	1 2 0 0 0 0 0 0 1 0 1 23.1% 23.1% 71.4%	0 3 1 2 2 0 2 0 0 0	200 40 18 28 33 3 30 24 4 200 Deadhal
15 14 12 11 13 12 14 14 14 16 17 18 18 19 19 19 19 19 19 19 19 19 19 19 19 19	Player Jada Poland Alby Feit Jossie Hudson Anan Newman Lola Bracy NaTaya Partee Makayah Wallace Sydney Tucker Alexis Thomas Totals Zad: 7-2E 3-31 1-6 Evansvill und: 0. Ev	FG-FG 2-3 3-8 1-2 1-8 6-13 0-2 5-10 0-1 20-57 15.0% 16.7% Nome. amoville vs	A FG-FGA 0-0 1-4 0-1 0-1 0-1 3-6 0-0 2-5 0-5 0-1 7 6-26 2e± 5-13 1-7 4-4 Valparaiso. F	1-4 7-8 3-4 0-2 3-4 0-0 6-6 0-0 0-0 20-28 33.3% 14.3% 100.0%	0ff 6 2 2 0 0 1 0 3 0 2 2 1 0 4 4 4 4	Def 2 11 1 3 3 0 0 1 0 0 21 5-12 1-4 9-16	Tot 8 13 3 3 3 1 0 0 4 4 0 2 37	0 2 3 4 2 0 4 1 1 1 17 17 17 18 18 19 19 19 19 19 19 19 19 19 19 19 19 19	5 14 5 2 18 0 18 4 0 66	0 2 0 4 0 0 1 2 0 0 65 28 5	2 6 2 5 5 5 0 5 1 1 1 27 27 16 28 28 28 2 8 2 8 2 8 2 8 2 8 2 8 2 8 2	1 2 0 0 0 0 0 0 1 0 4 23.1% 71.4%	0 3 1 2 2 0 2 0 0 0	200 400 188 288 33 30 244 4 2000 Deadha	

Game #16 Friday, Jan. 17, 2020 Illinois State 72, Valpo 60



Game #17 Sunday, Jan. 19, 2020 Bradley 75, Valpo 61

Br	adley 75 • 14-2,5-0 MVC														
			Total	3-Ptr			boune								
**	Player			FG-FGA			Def			TP	A		Blk	Stl	Min
05	Chelsea Brackmann	f	5-5	0-0	4-8	0	3	3	0	14	1	2	1	2	29
45	Nyjah White	f	9-12	0-0	1-2	1	8	9	3	19	3	4	3	1	36
03	Gabi Haack		6-8	4-6	5-5	2	3	5	3	21	2	3	0	2	37
11	Lasha Petree	8	5-15	1-5	6-7	0	4	4	3	17	0	5	4	3	38
13	Tatum Koenig		0-2	0-2	0-0	0	0	0	3	0	6	4	0	0	22
10	Mahri Petree		1-1	0-0	0-0	1	0	1	1	2	0	1	0	0	5
14	Ryan Wilkins		0-2	0-1	0-0	0	2	2	0	0	0	1	0	0	18
30	Emily Marsh		0-0	0-0	2-2	1	2	3	1	2	1	0	0	0	15
_	Team					1	3	4					_	_	
	Totals		26-45	5-14	18-24	6	25	31	14	75	13	20	8	8	200
		d: 4-12	33.3%	3rd: 6-12	50.0%	40:	7-10		10.0%	Gam	e: 26-		57.0%		Deadbal
	3FG%: 1-2 50.0% FT%: 1-3 33.3%	0-3 5-7	71.4%	3-5	60.0% E4.6%		1-4		15.0%		5-1		35.7% 75.0%	8	ebouno
**	Player		FG-FGA		FT-FTA			Tot		TP	_A	T0	Blk	Stl	Min
12	Stoller, Addison	f	1-5	0-1	2-2	2	2	4	5	4	2	4	0	1	25
40	Morrison, Caitlin	f	7-15	1-6	0-0	0	5	5	2	15	0	1	0	2	30
05	Frederick, Shay		3-9	1-2	0-0	0	0	0	3	7	7	1	0	2	31
15	Weinman, Carie		4-11	0-4	0-0				2						
						1	1	2		8	3	2	0	1	40
34	Grace Hales	8	3-8	1-3	6-6	0	3	3	3	13	0	0	0	2	35
01	White, Grace		3-7	1-3 1-4	6-6 2-2	0	3	3	3	13 9	0	0	0	2	35 20
01 02	White, Grace VanKempen, Cara		3-7 0-2	1-3 1-4 0-2	6-6 2-2 0-0	0 1	3 3 0	3 4 1	3 4 1	13 9 0	0 4 0	0 3 1	0 0 1	2 3 0	35 20 4
01 02 04	White, Grace VanKempen, Cara Pitts, Ilysse		3-7 0-2 0-0	1-3 1-4 0-2 0-0	6-6 2-2 0-0 0-2	0 1 1 0	3 0 0	3 4 1 0	3 4 1	13 9 0	0 4 0	0 3 1 2	0 0 1	2 3 0	35 20 4 10
01 02 04	White, Grace VanKempen, Cara Pitts, Ilysse Profitt, Marlee	8	3-7 0-2 0-0 1-1	1-3 1-4 0-2 0-0 0-0	6-6 2-2 0-0 0-2 1-1	0 1 1 0	3 0 0 2	3 4 1 0 3	3 4 1 1 0	13 9 0 0 3	0 4 0 0 0	0 3 1 2 0	0 0 1 0	2 3 0 0	35 20 4 10 4
01 02 04	White, Grace VanKempen, Cara Pitts, Ilysse Profitt, Marlee Ellenson, Ella		3-7 0-2 0-0	1-3 1-4 0-2 0-0	6-6 2-2 0-0 0-2	0 1 1 0 1 0	3 0 0 2 0	3 4 1 0 3 0	3 4 1	13 9 0	0 4 0	0 3 1 2 0	0 0 1	2 3 0	35 20 4 10
01 02 04	White, Grace VanKempen, Cara Pitts, Ilysse Profitt, Marlee Ellenson, Ella Team		3-7 0-2 0-0 1-1 1-1	1-3 1-4 0-2 0-0 0-0 0-0	6-6 2-2 0-0 0-2 1-1 0-0	0 1 1 0 1 0 3	3 0 0 2 0	3 4 1 0 3 0 3	3 4 1 1 0 2	13 9 0 0 3 2	0 4 0 0 0	0 3 1 2 0 1 2	0 0 1 0 0	2 3 0 0 0	35 20 4 10 4
01 02 04 11	White, Grace VanKempen, Cara Pitts, Ilysse Profitt, Marlee Ellenson, Ella Team Totals		3-7 0-2 0-0 1-1 1-1	1-3 1-4 0-2 0-0 0-0 0-0	6-6 2-2 0-0 0-2 1-1 0-0	0 1 1 0 1 0 3	3 0 0 2 0 0	3 4 1 0 3 0 3 25	3 4 1 1 0 2	13 9 0 0 3 2	0 4 0 0 0 0	0 3 1 2 0 1 2	0 0 1 0 0 0	2 3 0 0 0 0	35 20 4 10 4 1
01 02 04 11	White, Grace VanKempen, Cara Pitts, Ilysse Profitt, Marlee Ellenson, Ella Team Totals	8 4-12 1-6	3-7 0-2 0-0 1-1 1-1 23-59	1-3 1-4 0-2 0-0 0-0 0-0	6-6 2-2 0-0 0-2 1-1 0-0	0 1 1 0 1 0 3	3 0 0 2 0 0	3 4 1 0 3 0 3 25	3 4 1 1 0 2	13 9 0 0 3 2	0 4 0 0 0	0 3 1 2 0 1 2 17	0 0 1 0 0 0	2 3 0 0 0 0	35 20 4 10 4 1
01 02 04 11	White, Grace VanKempen, Cara Pitts, Ilysse Profitt, Marlee Ellenson, Ella Team Totals	d: 4-12	3-7 0-2 0-0 1-1 1-1	1-3 1-4 0-2 0-0 0-0 0-0 4-22	6-6 2-2 0-0 0-2 1-1 0-0	0 1 1 0 1 0 3	3 0 0 2 0 0 16	3 4 1 0 3 0 3 25	3 4 1 1 0 2	13 9 0 0 3 2	0 4 0 0 0 0	0 3 1 2 0 1 2 17	0 0 1 0 0 0	2 3 0 0 0 0	35 20 4 10 4 1
01 02 04 11 13	White, Grace VanKempen, Cara Pitts, Ilysse Profitt, Marlee Ellenson, Ella Team Totals 181-76-76: 7-15 46-7% 28 2076: 15 22.00%	d: 4-12 1-0 3-3	3-7 0-2 0-0 1-1 1-1 23-59 33.3% 12.5% 100.0%	1-3 1-4 0-2 0-0 0-0 0-0 0-0 4-22	6-6 2-2 0-0 0-2 1-1 0-0	0 1 1 0 1 0 3	3 0 0 2 0 0 0 16	3 4 1 0 3 0 3 25	3 4 1 1 0 2	13 9 0 0 3 2	0 4 0 0 0 0 0	0 3 1 2 0 1 2 17	0 0 1 0 0 0	2 3 0 0 0 0	35 20 4 10 4 1 200 Deadbal
01 02 04 11 13	White, Grace Vankempen, Cara Pitts, Ilysse Profitt, Marlee Ellenson, Ella Team Totals 1er-Fix F-75 44.7% 2a 32.7% 24 52.0% 175 24 52.0% 175 24 52.0% 175 24 52.0% 175 24 52.0% 175 25 24 52.0% 175 26 175 175 175 175 175 175 175 175 175 175	d: 4-12 1-8 3-3	3-7 0-2 0-0 1-1 1-1 23-59 33.3% 12.5% 100.0%	1-3 1-4 0-2 0-0 0-0 0-0 0-0 4-22	6-6 2-2 0-0 0-2 1-1 0-0	0 1 1 0 1 0 3	3 0 0 2 0 0 0 16	3 4 1 0 3 0 3 25	3 4 1 1 0 2	13 9 0 0 3 2	0 4 0 0 0 0 0	0 3 1 2 0 1 2 17	0 0 1 0 0 0	2 3 0 0 0 0	35 20 4 10 4 1 200 Seadba
01 02 04 11 13	White, Grace Vankempen, Cara Pitts, Illysse Profitt, Marlee Ellenson, Ella Team Totals Int-% % 7-15 44-7% 22 20 6% FT% 2-24 540% This 2-24 540% Intelligent Enterline, 1 hinked fooks Bradfley-None Valpundance: 444	d: 4-12 1-6 3-3 Todd Moi araiso-N	3-7 0-2 0-0 1-1 1-1 23-59 23-59 23-59 12-59 12-59 10-00.	1-3 1-4 0-2 0-0 0-0 0-0 4-22	6-6 2-2 0-0 0-2 1-1 0-0 11-13	0 1 1 0 1 0 3 9	3 0 0 2 0 0 0 16	3 4 1 0 3 0 3 25	3 4 1 1 0 2	13 9 0 0 3 2	0 4 0 0 0 0 0	0 3 1 2 0 1 2 17	0 0 1 0 0 0	2 3 0 0 0 0	35 20 4 10 4 1 200 Seadba
01 02 04 11 13	White, Grace Vankempen, Cara Pitts, Ilysse Profitt, Marlee Ellenson, Ella Team Totals 1e - F-6 ke - 7-15 46.7% 2a 3276 2a 26.0% 178 24 32.0% 178 24 32.0% 178 18 18 18 18 18 18 18 18 18 18 18 18 18	d: 4-12 1-6 3-3 Todd Moi araiso-N	3-7 0-2 0-0 1-1 1-1 23-59 23-59 23-59 12-59 12-59 10-00.	1-3 1-4 0-2 0-0 0-0 0-0 4-22	6-6 2-2 0-0 0-2 1-1 0-0 11-13	0 1 1 0 1 0 3 9	3 0 0 2 0 0 0 16	3 4 1 0 3 0 3 25	3 4 1 1 0 2	13 9 0 0 3 2	0 4 0 0 0 0 0	0 3 1 2 0 1 2 17	0 0 1 0 0 0	2 3 0 0 0 0	35 20 4 10 4 1 200 200 200 200 200 200 200 200 200 2
01 02 04 11 13 0ffi fect	White, Grace Vankempen, Cara Pitts, Illysse Profitt, Marlee Ellenson, Ella Team Totals Int-% % 7-15 44-7% 22 20 6% FT% 2-24 540% This 2-24 540% Intelligent Enterline, 1 hinked fooks Bradfley-None Valpundance: 444	d: 4-12 1-6 3-3 Todd Moi araiso-N	3-7 0-2 0-0 1-1 1-1 23-59 23-59 23-59 12-59 12-59 10-00.	1-3 1-4 0-2 0-0 0-0 0-0 0-0 4-22 3rd: 8-18 2-4 2-2	6-6 2-2 0-0 0-2 1-1 0-0 11-13 44.4% 1337% 100.0%	0 1 1 0 1 0 3 9	3 3 0 0 2 0 0 16	3 4 1 0 3 0 3 25	3 4 1 1 0 2 23 23 23 23 200%	13 9 0 0 3 2 61	0 4 0 0 0 0 0	0 3 1 2 0 1 1 2 17	0 0 1 0 0 0 1 1 29,296 116,296	2 3 0 0 0 0 11	35 20 4 10 4 1 200 200 200 200 4
ffi ecc otto	White, Grace VanKempen, Cara Pitts, Ilysse Profitt, Mariee Ellersson, Ella Team Totals 10-25%, 235 46.7%, 248 175%, 244 269% 175%, 244 269% 175%, 244 269% 175%, 249 269%	d: 4-12 1-8 3-3 Codd Moi araiso-N	3-7 0-2 0-0 1-1 1-1 23-59 23-59 12-56 100.0% stiner one.	1-3 1-4 0-2 0-0 0-0 0-0 0-0 4-22 are s-m 2-4 2-2	6-6 2-2 0-0 0-2 1-1 0-0 11-13 44.0% 33.37% 100.0%	0 1 1 0 1 0 3 9	3 0 0 2 0 0 0 16	3 4 1 0 3 0 3 25	3 4 1 1 0 2 23 23	13 9 0 0 3 2 61	0 4 0 0 0 0 0	0 3 1 2 0 1 2 17	0 0 1 0 0 0 1 1 29,296 116,296	2 3 0 0 0 0 0 11	2 Dea

Last FG - BU 4th-00:30, VALPO 4th-01:27. Largest lead - BU by 17 4th-02:34, VALPO by 1 2nd-02:16. BU led for 37:33. VALPO led for 00:18. Game was tied for 02:09.

Bradley 20 13 26 16 75 BU 34 14 7 9 4 Valparaiso 17 12 20 12 61 VALPO 38 15 5 15 14

Game #18 Friday, Jan. 24, 2020 Valpo 66. Lovola 64

Lo	yola Chicago 64 • 13-5	4-3 MV	2												
			Total	3-Ptr		Rel	boun	ds							
	Player		FG-FGA	FG-FGA	FT-FTA	Off	Def	Tot	PF	TP	A	TO	Blk	Stl	Min
4	Abby O'Connor		5-8	2-4	4-8	0	7	7	3	16	0	1	2	0	33
1	Allison Day		3-5	0-0	1-2	0	1	1	3	7	1	5	0	1	17
12	Ellie Rice		1-9	0-4	4-6	1	3	4	3	6	0	2	0	0	28
15	Tiara Wallace		3-9	0-1	2-6	1	10	11	3	8	4	3	1	2	34
1	Janae Gonzales		1-6	1-5	1-2	0	2	2	1	4	0	2	1	0	18
11	Jala Johnson		5-7	0-1	2-2	1	1	2	3	12	0	1	0	0	16
13	Alexis Meyer		1-1	0-0	0-1	1	0	1	2	2	1	1	0	2	24
2	Sam Galanopoulos		4-7	1-2	0-0	1	5	6	1	9	5	2	0	1	24
32	Kat Nolan		0-0	0-0	0-0	0	0	0	1	0	0	0	0	0	6
	Team		-			2	0	2		_				_	
	Totals		23-52	4-17	14-27	7	29	36	20	64	11	17	4	6	200
	1et-FG%: 6-13 46.2%	Znd: 4-12	33.3%	3rd: 7-15	46.7%	401	6-12		i0.0%	Gara	ne: 23	52	44.2%		Deadbal
	3FG%: 2-5 40.0% FT%: 1-2 50.0%	0-4 4-5	66.7%	0-4 4-7	0.0% 57.1%		2-4 5-12		12%		14		23.5%	- 1	Rebound
	paraiso 66 • 11-7,3-4	MVC	Total	3-Ptr	PT-PTA		boun	ds	DE	тоІ				SH	Min
	Player		FG-FGA	FG-FGA	FT-FTA	Off	Def	ds Tot	PF 4	TP	A	то	Blk	Stl	Min
12	Player Stoller, Addison		FG-FGA 4-10		FT-FTA 3-6 0-1		boun	ds Tot	4	TP 11				3	Min 32 28
12	Player		FG-FGA 4-10 5-8	FG-FGA 0-2	3-6	Off 0	Def 8	ds Tot		11	A 4	TO 1	Blk 0		32
12	Player Stoller, Addison Morrison, Caitlin		FG-FGA 4-10 5-8 7-14	FG-FGA 0-2 3-6	3-6 0-1	Off 0 1	Def 8	ds Tot 8	4 5	11 13	A 4 2	TO 1 1	Blk 0 0	3	32 28
12 40 35	Player Stoller, Addison Morrison, Caitlin Frederick, Shay		FG-FGA 4-10 5-8 7-14	FG-FGA 0-2 3-6 2-5	3-6 0-1 5-5	0ff 0 1 0	Def 8 2 6	ds Tot 8 3 6	4 5 2	11 13 21	A 4 2 5	T0 1 1 4	Blk 0 0 0 0	3 3 0	32 28 36
12 12 15 15	Player Stoller, Addison Morrison, Caitlin Frederick, Shay Weinman, Carie		FG-FGA 4-10 5-8 7-14 3-10	9-2 3-6 2-5 0-5	3-6 0-1 5-5 0-0	0 1 0 0	Def 8 2 6 2	Tot 8 3 6 2	4 5 2 5	11 13 21 6	A 4 2 5 0	T0 1 1 4 2	Blk 0 0 0	3 0 0	32 28 36 26
12 12 15 15 15	Player Stoller, Addison Morrison, Caitlin Frederick, Shay Weinman, Carie Hales, Grace		FG-FGA 4-10 5-8 7-14 3-10 4-9	FG-FGA 0-2 3-6 2-5 0-5 1-4	3-6 0-1 5-5 0-0 0-0	0 1 0 0 2 0 1 1	Bef 8 2 6 2 2 1	ds Tot 8 3 6 2 4 1	4 5 2 5 0 0 4	11 13 21 6 9 0 3	A 4 2 5 0 0 0 2	T0 1 1 4 2 3	Blk 0 0 0 0 0 0 0 0 0 0	3 0 0 0 0	32 28 36 26 38 4 21
12 40 15 15 25 30	Player Stoller, Addison Morrison, Caitlin Frederick, Shay Weinman, Carie Hales, Grace Meredith, Maya White, Grace VanKempen, Cara		FG-FGA 4-10 5-8 7-14 3-10 4-9 0-0 1-6 1-2	FG-FGA 0-2 3-6 2-5 0-5 1-4 0-0 1-5 1-2	3-6 0-1 5-5 0-0 0-0 0-0 0-0	0 1 0 0 2 0 1 1 0 0	8 2 6 2 2 1 3 0	1 Tot 8 3 6 2 4 1 4 0	4 5 2 5 0 0 4 2	11 13 21 6 9 0 3	A 4 2 5 0 0 0 2 0 0	TO 1 1 4 2 3 0 1	Blk 0 0 0 0 0 0 0 0 0 0 0	3 0 0 0 0 1	32 28 36 26 38 4 21 8
12 40 15 15 25 30 31 32	Player Stoller, Addison Morrison, Caitlin Frederick, Shay Weinman, Carie Hales, Grace Meredith, Maya White, Grace VanKempen, Cara Ellenson, Ella		FG-FGA 4-10 5-8 7-14 3-10 4-9 0-0 1-6 1-2 0-1	FG-FGA 0-2 3-6 2-5 0-5 1-4 0-0 1-5 1-2 0-1	3-6 0-1 5-5 0-0 0-0 0-0 0-0 0-0	0 ff 0 1 0 0 2 0 1 0 0 0 0 0 0 0 0 0 0 0 0 0	Def 8 2 6 2 2 1 3 0	ds Tot 8 3 6 2 4 1 4 0 2	4 5 2 5 0 0 4 2 2	11 13 21 6 9 0 3 3	A 4 2 5 0 0 0 2 0 0 0	TO 1 4 2 3 0 1 1 0	Blk 0 0 0 0 0 0 0	3 0 0 0 0 1 0	32 28 36 26 38 4 21 8 7
12 40 15 15 25 30 31 32	Player Stoller, Addison Morrison, Caitlin Frederick, Shay Weinman, Carie Hales, Grace Meredith, Maya White, Grace VanKempen, Cara Ellenson, Ella MacKay Zacker, Zoe		FG-FGA 4-10 5-8 7-14 3-10 4-9 0-0 1-6 1-2	FG-FGA 0-2 3-6 2-5 0-5 1-4 0-0 1-5 1-2	3-6 0-1 5-5 0-0 0-0 0-0 0-0	0 ff 0 1 0 0 2 0 1 0 0 0 0 0 0	Def 8 2 6 2 2 1 3 0 2 0	ds Tot 8 3 6 2 4 1 4 0 2 0	4 5 2 5 0 0 4 2	11 13 21 6 9 0 3	A 4 2 5 0 0 0 2 0 0	T0 1 1 4 2 3 0 1 1 1 0 0	Blk 0 0 0 0 0 0 0 0 0 0 0	3 0 0 0 0 1	32 28 36 26 38 4 21 8
12 12 15 15 15 11 11 12	Player Stoller, Addison Morrison, Caitlin Frederick, Shay Weinman, Carie Hales, Grace Meredith, Maya White, Grace VanKempen, Cara Ellenson, Ella MacKay Zacker, Zoe Team		FG-FGA 4-10 5-8 7-14 3-10 4-9 0-0 1-6 1-2 0-1 0-0	FG-FGA 0-2 3-6 2-5 0-5 1-4 0-0 1-5 1-2 0-1 0-0	3-6 0-1 5-5 0-0 0-0 0-0 0-0 0-0 0-0	0 1 0 0 2 0 1 0 0 0 1 1 0 0 1 1	8 2 6 2 2 1 3 0 2 0 2	ds Tot 8 3 6 2 4 1 1 4 0 2 0 3	4 5 2 5 0 0 4 2 2 2	11 13 21 6 9 0 3 3 0	A 4 2 5 0 0 2 0 0 0	TO 1 1 4 2 3 0 1 1 1 0 0 0	Blk 0 0 0 0 0 0 0 0 0 1 0 0	3 0 0 0 0 1 0 0	32 28 36 26 38 4 21 8 7
12 40 15 15 25 30 31 32	Player Stoller, Addison Morrison, Caitlin Frederick, Shay Weinman, Carie Hales, Grace Meredith, Maya White, Grace VanKempen, Cara Ellenson, Ella MacKay Zacker, Zoe		FG-FGA 4-10 5-8 7-14 3-10 4-9 0-0 1-6 1-2 0-1	FG-FGA 0-2 3-6 2-5 0-5 1-4 0-0 1-5 1-2 0-1	3-6 0-1 5-5 0-0 0-0 0-0 0-0 0-0	0 ff 0 1 0 0 2 0 1 0 0 0 0 0 0	Def 8 2 6 2 2 1 3 0 2 0	ds Tot 8 3 6 2 4 1 4 0 2 0	4 5 2 5 0 0 4 2 2	11 13 21 6 9 0 3 3	A 4 2 5 0 0 0 2 0 0 0	T0 1 1 4 2 3 0 1 1 1 0 0	Blk 0 0 0 0 0 0 0	3 0 0 0 0 1 0	32 28 36 26 38 4 21 8 7
12 40 15 15 25 30 31 32 13	Player Stoller, Addison Morrison, Caitlin Frederick, Shay Weinman, Carie Hales, Grace Meredith, Maya White, Grace VanKempen, Cara Ellenson, Ella MacKay Zacker, Zoe Team Totals	2mt 1-13	FG-FGA 4-10 5-8 7-14 3-10 4-9 0-0 1-6 1-2 0-1 0-0 25-60	FG-FGA 0-2 3-6 2-5 0-5 1-4 0-0 1-5 1-2 0-1 0-0 8-30	3-6 0-1 5-5 0-0 0-0 0-0 0-0 0-0 0-0 0-0 8-12	0 1 0 0 2 0 1 0 0 0 1 1 0 0 1 1	Def 8 2 6 2 2 1 3 0 2 0 2 2 2 1 3	1 ds Tot 8 3 6 2 4 1 1 4 0 2 0 3 3 3 3 3	4 5 2 5 0 0 4 2 2 0	11 13 21 6 9 0 3 3 0 0	A 4 2 2 5 0 0 0 0 2 0 0 0 0 13	TO 1 1 4 2 3 0 0 1 1 1 0 0 0 1 1 14	Blk 0 0 0 0 0 0 0 0 0 1 0 1 41.7%	3 3 0 0 0 0 0 1 0 0 0 7	32 28 36 26 38 4 21 8 7 0+
12 40 15 15 25 30 31 32 13	Player Stoller, Addison Morrison, Caitlin Frederick, Shay Weinman, Carie Hales, Grace Meredith, Maya White, Grace VanKempen, Cara Ellenson, Ella MacKay Zacker, Zoe Team Totals	1	FG-FGA 4-10 5-8 7-14 3-10 4-9 0-0 1-6 1-2 0-1 0-0	FG-FGA 0-2 3-6 2-5 0-5 1-4 0-0 1-5 1-2 0-1 0-0 8-30	3-6 0-1 5-5 0-0 0-0 0-0 0-0 0-0 0-0 0-0	Off 0 1 0 0 2 0 1 0 0 0 1 5	Def 8 2 6 2 2 1 3 0 2 0 2 2 2 2 1 3 0 2 2 2 2 2 2 2 3 0 2 2 0 2 0 2 0 2 0	ds Tot 8 3 6 2 4 1 1 4 0 2 0 3 33	4 5 2 5 0 0 4 2 2 0	11 13 21 6 9 0 3 3 0 0	A 4 2 5 0 0 0 0 2 0 0 0 13	TO 1 1 4 2 3 0 1 1 1 0 0 1 1 14	Blk 0 0 0 0 0 0 0 0 0 1 1 0 0	3 3 0 0 0 0 0 1 0 0 0 7	32 28 36 26 38 4 21 8 7 0+ 200 Deadbal Rebound
12 12 15 15 15 15 11 12 13	Player Stoller, Addison Morrison, Catilin Frederick, Shay Weinman, Carie Hales, Grace Meredith, Maya White, Grace VanKempen, Cara Ellenson, Ella MacKay Zacker, Zoe Team Totals JECH Co. 2-5 40.9% JECH Co. 2-6 40.9% JECH Co. 2-6 40.9% JECH CO. 33.198	2mi: 1-13 0-11 0-0	FG-FGA 4-10 5-8 7-14 3-10 4-9 0-0 1-6 1-2 0-1 0-0 25-60 25% 0.0%	FG-FGA 0-2 3-6 2-5 0-5 1-4 0-0 1-5 1-2 0-1 0-0 8-30	3-6 0-1 5-5 0-0 0-0 0-0 0-0 0-0 0-0 0-0 0-0 0-0	Off 0 1 0 0 2 0 1 0 0 0 1 5	bound 8 2 6 2 2 1 3 0 2 0 2 28	ds Tot 8 3 6 2 4 1 1 4 0 2 0 3 33	4 5 2 5 0 0 4 2 2 0	11 13 21 6 9 0 3 3 0 0	A 4 2 5 0 0 0 0 2 0 0 0 13	TO 1 1 4 2 3 0 1 1 1 0 0 1 1 14	Blk 0 0 0 0 0 0 0 0 0 1 0 1 1 0 1 1 1 1 1	3 3 0 0 0 0 0 1 0 0 0 7	32 28 36 26 38 4 21 8 7 0+
12 12 15 15 15 15 11 12 13	Player Stoller, Addison Morrison, Caitlin Frederick, Shay Weinman, Carie Hales, Grace Meredith, Maya White, Grace VanKempen, Cara Ellenson, Ella MacKay Zacker, Zoe Team Totals 18-P.P.S. 53.1 53.898 18-P.P.S. 53.1 53.898	2nd: 1-11 0-11 0-0 Roberts,M	FG-FGA 4-10 5-8 7-14 3-10 4-9 0-0 1-6 1-2 0-1 0-0 25-60 25-60	FG-FGA 0-2 3-6 2-5 0-5 1-4 0-0 1-5 1-2 0-1 0-0 8-30	3-6 0-1 5-5 0-0 0-0 0-0 0-0 0-0 0-0 0-0 0-0	Off 0 1 0 0 2 0 1 0 0 0 1 5	bound 8 2 6 2 2 1 3 0 2 0 2 28	ds Tot 8 3 6 2 4 1 1 4 0 2 0 3 33	4 5 2 5 0 0 4 2 2 0	11 13 21 6 9 0 3 3 0 0	A 4 2 5 0 0 0 0 2 0 0 0 13	TO 1 1 4 2 3 0 1 1 1 0 0 1 1 14	Blk 0 0 0 0 0 0 0 0 0 1 0 1 1 0 1 1 1 1 1	3 3 0 0 0 0 0 1 0 0 0 7	32 28 36 26 38 4 21 8 7 0+ 200 Deadbal Rebound
12 12 15 15 15 11 12 13 14	Player Stoller, Addison Morrison, Catilin Frederick, Shay Weinman, Carie Hales, Glaze Weinman, Carie Hales, Glaze Watte, Grabaya Watte, Graba	Znd: 1-13 0-13 0-0 Koberts,Milone. Valp	FG-FGA 4-10 5-8 7-14 3-10 4-9 0-0 1-6 1-2 0-1 0-0 25-60 25% cs//cs//cs//cs//cs//cs//cs//cs//cs//cs/	FG-FGA 0-2 3-6 2-5 0-5 1-4 0-0 1-5 1-2 0-1 0-0 8-30	3-6 0-1 5-5 0-0 0-0 0-0 0-0 0-0 0-0 0-0 8-12 40.0%	Off 0 1 1 0 0 2 2 0 0 1 1 0 0 0 1 5 444:	bound 8 2 6 2 2 1 3 0 2 0 2 28	ds Tot 8 3 6 2 4 1 1 4 0 2 0 3 33	4 5 2 5 0 0 4 2 2 0	11 13 21 6 9 0 3 3 0 0	A 4 2 5 0 0 0 0 2 0 0 0 13	TO 1 1 4 2 3 0 1 1 1 0 0 1 1 14	Blk 0 0 0 0 0 0 0 0 0 1 0 1 1 0 1 1 1 1 1	3 3 0 0 0 0 0 1 0 0 0 7	32 28 36 26 38 4 21 8 7 0+ 200 Deadbal Rebound
12 40 15 15 25 20 21 32 13 24	Player Stoller, Addison Morrison, Cattlin Frederick, Shay Weinman, Carie Hales, Grace Meredith, Maya Witte, Grace Weite, Grace Weite, Grace Weite, Grace Weite, Grace Heredith, Maya MacKay Jacker, Zoe Team Totals Jacker, Zoe Team Joseph Jacker, Zoe Jose	Znd: 1-13 0-13 0-0 Koberts,Milone. Valp	FG-FGA 4-10 5-8 7-14 3-10 4-9 0-0 1-6 1-2 0-1 0-0 25-60 25% cs//cs//cs//cs//cs//cs//cs//cs//cs//cs/	FG-FGA 0-2 3-6 2-5 0-5 1-4 0-0 1-5 1-2 0-1 0-0 8-30 3ed: 6-15 1-7 0-0	3-6 0-1 5-5 0-0 0-0 0-0 0-0 0-0 0-0 0-0 8-12 40.0%	Off 0 1 1 0 0 2 2 0 0 1 1 0 0 0 1 5 444:	bound 8 2 6 2 2 1 3 0 2 0 2 28	ds Tot 8 3 6 2 4 1 1 4 0 2 0 3 33	4 5 2 5 0 0 4 2 2 0	11 13 21 6 9 0 3 3 0 0	A 4 2 5 0 0 0 0 2 0 0 0 13	TO 1 1 4 2 3 0 1 1 1 0 0 1 1 14	Blk 0 0 0 0 0 0 0 0 0 1 0 1 1 0 1 1 1 1 1	3 3 0 0 0 0 0 1 0 0 0 7	32 28 36 26 38 4 21 8 7 0+ 200 Deadbal Rebound
12 90 15 15 25 20 01 32 13 24	Player Stoller, Addison Morrison, Catilin Frederick, Shay Weinman, Carie Hales, Glaze Weinman, Carie Hales, Glaze Watte, Grabaya Watte, Graba	Znd: 1-13 0-13 0-0 Roberts,Milone. Valp	FG-FGA 4-10 5-8 7-14 3-10 4-9 0-0 1-6 1-2 0-1 0-0 25-60 25% cs//cs//cs//cs//cs//cs//cs//cs//cs//cs/	FG-FGA 0-2 3-6 2-5 0-5 1-4 0-0 1-5 1-2 0-1 0-0 2nd: 6-15 1-7 0-0 ovs Valpara	3-6 0-1 5-5 0-0 0-0 0-0 0-0 0-0 0-0 0-0 8-12 40.0%	Off 0 1 1 0 0 2 2 0 0 1 1 0 0 0 1 5 444:	bound 8 2 6 2 2 1 3 0 2 0 2 28	ds Tot 8 3 6 2 4 1 1 4 0 2 0 3 33	4 5 2 5 0 0 4 2 2 0	11 13 21 6 9 0 3 3 0 0	A 4 2 2 5 0 0 0 0 2 0 0 0 0 13 3 sec 25 8 8 8 8 8 8 8 8 8 8 8 8 8 8 8 8 8 8	TO 1 1 4 2 3 0 1 1 1 0 0 1 1 14	Blk 0 0 0 0 0 0 0 0 0 1 0 1 1 0 1 1 1 1 1	3 3 0 0 0 0 0 1 0 0 0 0 7	32 28 36 26 38 4 21 8 7 0+ 200 Deadbal Rebound
12 40 15 15 25 30 31 32 13 24	Player Stoller, Addison Morrison, Caitlin Frederick, Shay Weinman, Carie Hales, Grace Meredith, Maya White, Grace White, Grace Team White, Grace Team White, Grace Team Totals 10 10 10 10 10 10 10 10 10 10 10 10 10 1	Znd: 1-13 0-13 0-0 Roberts,Milone, Valp	FG-FGA 4-10 5-8 7-14 3-10 4-9 0-0 1-6 1-2 0-1 0-0 25-60 25-60 25-60 6.8% c.8% c.8% c.8% c.8% c.8% c.8% c.8% c	FG-FGA 0-2 3-6 2-5 0-5 1-4 0-0 1-5 1-2 0-1 0-0 8-30 2nd: 6-15 3-7 0-0 0 vs Valpara d 4th	3-6 0-1 5-5 0-0 0-0 0-0 0-0 0-0 0-0 0-0 8-12 40.0%, 42.9%, 0.0%,	Off 0 1 1 0 0 2 2 0 0 1 1 0 0 0 1 5 444:	bound 8 2 6 2 2 1 3 0 2 0 2 28	ds Tot 8 3 6 2 4 1 4 0 2 0 3 333	4 5 2 5 0 0 4 2 2 2 0 24 17.9% 122.9%	111 133 211 66 9 0 33 3 0 0	A 4 2 2 5 0 0 0 0 2 0 0 0 0 13 mm	TO 1 1 4 2 3 0 1 1 1 0 0 1 1 14 1 2 3 3 0 1 1 1 1 1 1 1 1 1 1 1 1 1 1 1 1 1	Blk 0 0 0 0 0 0 0 0 0 1 0 0 1 1 0 1 1 1 1	3 3 0 0 0 0 1 0 0 0 7	32 28 36 26 38 4 21 8 7 0+ 200 Deadbal Rebound



Contact: AARON LEAVITT
Aaron.Leavitt@valpo.edu

Office: 219.464.6953 **Cell:** 219.476.6680 www.valpoathletics.com

Valpo Sports Media Relations Athletics-Recreation Center 1009 Union Street Valparaiso IN 46383

Game #19 Friday, Jan. 31, 2020 Drake 87, Valpo 66

٧a	lparaiso 66 • 11-8,3-5 MV	/C													
			Total	3-Ptr		Reb	oound	s .							
	Player		FG-FGA	FG-FGA	FT-FTA	Off	Def '	Tot	PF	TP	A	TO	Blk	Stl	Min
12	Stoller, Addison	f	4-12	1-3	4-4	1	1	2	3	13	3	4	1	0	29
ю	Morrison, Caitlin	f	3-7	2-4	2-3	1	2	3	4	10	0	3	0	2	31
15	Frederick, Shay	R	2-5	2-4	0-0	0	3	3	1	6	2	2	0	1	29
15	Weinman, Carie	8	4-14	1-6	0-0	0	2	2	3	9	3	1	0	4	27
25	Hales, Grace	g	5-12	3-8	2-2	0	3	3	2	15	1	3	0	1	31
00	Meredith, Maya		2-3	0-0	1-1	0	1	1	0	5	0	2	0	0	10
)2	VanKempen, Cara		0-1	0-1	0-0	0	2	2	1	0	1	0	0	1	11
13	Cowan, Alexis		0-0	0-0	0-0	0	0	0	0	0	0	0	1	0	3
)4	Pitts, Ilysse		0-0	0-0	0-0	0	1	1	0	0	1	2	0	0	11
13	Ellenson, Ella		2-5	0-1	2-2	3	0	3	5	6	0	0	0	0	13
24	MacKay Zacker, Zoe		0-0	0-0	2-2	0	0	0	0	2	0	0	0	0	5
	Team Totals		22-59	9-27	13-14	6	16	22	19	66	11	19	2	9	200
or	ake 87 • 14-6,6-2 MVC		Tetal	2 Da		D-1	7-8		17.5%		13-	14	92.9%		1
			Total	3-Ptr	Гетета		ound	s .		тоІ				CH	
u	Player		FG-FGA	FG-FGA		Off	ound Def	s Tot	PF	TP	A	то	Blk	Stl	Min
12		ſ			FT-FTA 0-0 3-3		ound	rot		TP 9				4	
12	Player Brenni Rose	f	FG-FGA 4-7	FG-FGA 1-2	0-0	Off 0	Def 3	Tot	PF 2	9 13	A 11	TO 4 4	Blk 0	4	Min 22
12 50 12	Player Brenni Rose Sara Rhine	f 8	FG-FGA 4-7 5-9	FG-FGA 1-2 0-1	0-0 3-3	Off 0 0	Def 3	rot	PF 2 3	9	A 11 0	TO 4	Blk 0 2	4	Min 22 25
12 50 02	Player Brenni Rose Sara Rhine Maddie Monahan	f	FG-FGA 4-7 5-9 0-2	FG-FGA 1-2 0-1 0-0	0-0 3-3 2-2	0 0 0 1	Def 3	Tot 3 1	PF 2 3 0	9 13 2	A 11 0 8	T0 4 4 3	Blk 0 2 0	1 0	Min 22 25 30
12 50 02 05	Player Brenni Rose Sara Rhine Maddie Monahan Becca Hittner Hannah Fuller Allie Wooldridge	f 8 8	FG-FGA 4-7 5-9 0-2 6-9	FG-FGA 1-2 0-1 0-0 1-3	0-0 3-3 2-2 3-3	0 0 1 0 1 1 1	3 1 2 6 2	3 1 3 6 3 5	PF 2 3 0 2 4 0	9 13 2 16 2 9	A 11 0 8 2	TO 4 4 3 4 0 1	Blk 0 2 0 0	4 1 0 1 0	Min 22 25 30 24
12 50 02 05 22 15	Player Brenni Rose Sara Rhine Maddie Monahan Becca Hittner Hannah Fuller Allie Wooldridge Maggie Negaard	f 8 8	FG-FGA 4-7 5-9 0-2 6-9 1-3 3-7 5-7	FG-FGA 1-2 0-1 0-0 1-3 0-1 0-0 3-4	0-0 3-3 2-2 3-3 0-0 3-5 0-0	0 0 1 0 1 1 1 0 0 1 1 0 0 0 0 0 0 0 0 0	Def 3 1 2 6 2 4	3 1 3 6 3 5	PF 2 3 0 2 4 0 0 0	9 13 2 16 2 9 13	A 11 0 8 2 2 1	TO 4 4 3 4 0 1 5	Blk 0 2 0 0 0 1	4 1 0 1 0 1 0	Min 22 25 30 24 20 17 24
12 50 02 05 22 15 23	Player Brenni Rose Sara Rhine Maddie Monahan Becca Hittner Hannah Fuller Allie Wooldridge Maggie Negaard Monica Burich	f 8 8	FG-FGA 4-7 5-9 0-2 6-9 1-3 3-7 5-7 3-3	FG-FGA 1-2 0-1 0-0 1-3 0-1 0-0 3-4 0-0	0-0 3-3 2-2 3-3 0-0 3-5 0-0 1-1	0 0 1 1 0 1 1 0 2	Def 3 1 2 6 2 4 2	3 1 3 6 3 5 2	PF 2 3 0 2 4 0 0 4	9 13 2 16 2 9 13 7	A 11 0 8 2 2 1 4	TO 4 4 3 4 0 1 5 1	Blk 0 2 0 0 0 1 0	4 1 0 1 0 1 0 2	Min 22 25 30 24 20 17 24 15
12 50 02 05 22 15 23 31	Player Brenni Rose Sara Rhine Maddie Monahan Becca Hittner Hannah Fuller Allie Wooldridge Maggie Negaard Monica Burich Sarah Beth Guldner	f 8 8	FG-FGA 4-7 5-9 0-2 6-9 1-3 3-7 5-7 3-3 6-8	FG-FGA 1-2 0-1 0-0 1-3 0-1 0-0 3-4 0-0 4-6	0-0 3-3 2-2 3-3 0-0 3-5 0-0 1-1 0-0	0 0 1 0 1 1 1 0 2 0 0	Def 3 1 2 6 2 4 2 3	3 1 3 6 3 5 2 5	PF 2 3 0 2 4 0 0 4 1	9 13 2 16 2 9 13 7	A 11 0 8 2 2 1 4 2	TO 4 4 3 4 0 1 5 1 2	Blk 0 2 0 0 0 1 0 0	4 1 0 1 0 1 0 2	Min 22 25 30 24 20 17 24 15
12 50 02 05 22 15 23 31	Player Brenni Rose Sara Rhine Maddie Monahan Becca Hittner Hannah Fuller Allie Wooldridge Maggie Negaard Monica Burich Sarah Beth Gueldner Mya Mertz	f 8 8	FG-FGA 4-7 5-9 0-2 6-9 1-3 3-7 5-7 3-3	FG-FGA 1-2 0-1 0-0 1-3 0-1 0-0 3-4 0-0	0-0 3-3 2-2 3-3 0-0 3-5 0-0 1-1	0 0 1 1 0 1 1 0 2 0 0 0	3 1 2 6 2 4 2 3 3	3 1 3 6 3 5 2 5 3 0	PF 2 3 0 2 4 0 0 4	9 13 2 16 2 9 13 7	A 11 0 8 2 2 1 4	TO 4 4 3 4 0 1 5 1	Blk 0 2 0 0 0 1 0	4 1 0 1 0 1 0 2	Min 22 25 30 24 20 17 24 15
12 50 02 05 22 15 23 31	Player Brenni Rose Sara Rhine Maddie Monahan Becca Hittner Hannah Fuller Hannah Fuller Maggie Negaard Monica Burich Sarah Beth Gueldner Mya Mertz Team	f 8 8	FG-FGA 4-7 5-9 0-2 6-9 1-3 3-7 5-7 3-3 6-8 0-0	1-2 0-1 0-0 1-3 0-1 0-0 3-4 0-0 4-6 0-0	0-0 3-3 2-2 3-3 0-0 3-5 0-0 1-1 0-0	0 0 1 1 0 1 1 0 2 0 0 2	3 1 2 6 2 4 2 3 3 0	3 1 3 6 3 5 2 5 3 0	PF 2 3 0 2 4 0 0 4 1 1 1	9 13 2 16 2 9 13 7 16 0	A 11 0 8 2 2 1 4 2 0	TO 4 4 3 4 0 1 5 1 2 0	Blk 0 2 0 0 0 1 0 0 1 0 0	4 1 0 1 0 1 0 2 1	Min 22 25 30 24 20 17 24 15 18
12 50 02 05 22 15 23 31	Player Brenni Rose Sara Rhine Maddie Monahan Becca Hittner Hannah Fuller Allie Wooldridge Maggie Negaard Monica Burich Sarah Beth Gueldner Mya Mertz	f 8 8	FG-FGA 4-7 5-9 0-2 6-9 1-3 3-7 5-7 3-3 6-8	FG-FGA 1-2 0-1 0-0 1-3 0-1 0-0 3-4 0-0 4-6	0-0 3-3 2-2 3-3 0-0 3-5 0-0 1-1 0-0	0 0 1 1 0 1 1 0 2 0 0 0	3 1 2 6 2 4 2 3 3 0	3 1 3 6 3 5 2 5 3 0	PF 2 3 0 2 4 0 0 4 1	9 13 2 16 2 9 13 7	A 11 0 8 2 2 1 4 2	TO 4 4 3 4 0 1 5 1 2	Blk 0 2 0 0 0 1 0 0	4 1 0 1 0 1 0 2	Min 22 25 30 24 20 17 24 15
12 50 02 05 22 15 23 31	Player Brenni Rose Sara Rhine Maddie Monahan Becca Hittner Hannah Puller Allie Wooldridge Mogica Burich Mogica Burich Sarah Beth Gueldner Mya Mertz Team Totals	f 8 8 8	FG-FGA 4-7 5-9 0-2 6-9 1-3 3-7 5-7 3-3 6-8 0-0 33-55	FG-FGA 1-2 0-1 0-0 1-3 0-1 0-0 3-4 0-0 4-6 0-0 9-17	0-0 3-3 2-2 3-3 0-0 3-5 0-0 1-1 0-0 0-0	0 0 1 1 0 1 1 0 2 0 0 2	Def ' 3 1 2 6 2 4 2 3 3 0 3 29	3 1 3 6 3 5 2 5 3 0 5	PF 2 3 0 0 2 4 0 0 0 4 1 1 1 17	9 13 2 16 2 9 13 7 16 0	A 11 0 8 2 2 1 4 2 0 1	TO 4 4 3 3 4 0 1 5 1 2 0 0 24	Bilk 0 2 0 0 0 0 1 0 0 1 0 0 4 66 pts	4 1 0 1 0 1 0 2 1 0	Min 22 25 30 24 20 17 24 15 18 5
12 50 02 05 22 15 23 31	Player Brenni Rose Sara Rhine Maddie Monahan Becca Hittner Hannah Puller Allie Wooldridge Maggie Negaard Monica Burich Sarah Beth Gueldner Mya Mertz Team Totals	f 8 8 8	FG-FGA 4-7 5-9 0-2 6-9 1-3 3-7 5-7 3-3 6-8 0-0	FG-FGA 1-2 0-1 0-0 1-3 0-1 0-0 3-4 0-0 4-6 0-0	0-0 3-3 2-2 3-3 0-0 3-5 0-0 1-1 0-0 0-0	Off 0 0 1 0 1 1 0 2 0 0 2 7	Def ' 3 1 2 6 2 4 2 3 3 0 3	3 1 3 6 3 5 2 5 3 0 5	PF 2 3 0 2 4 0 0 4 1 1 1 1 1 7	9 13 2 16 2 9 13 7 16 0	A 11 0 8 2 2 1 4 2 0 1	TO 4 4 3 3 4 0 1 5 1 2 0 0 24	Blk 0 2 0 0 0 1 0 0 1 0 0 1 0 0	4 1 0 1 0 1 0 2 1 0	Min 22 25 30 24 20 17 24 15 18 5
12 50 02 05 22 15 23 31 34	Player Brenni Rose Sara Rhine Maddie Monahan Becca Hittner Hannah Fulla Allie Wooldridge Mogica Burich Mogica Burich Sarah Beth Gueldner Mya Mertz Team Totals #### Totals ####################################	f 8 8 8 8 8 2 7-11 2-4 3-3	FG-FGA 4-7 5-9 0-2 6-9 1-3 3-7 5-7 3-3 6-8 0-0 33-55 614% 52.0% 100.0%	FG-FGA 1-2 0-1 0-0 1-3 0-1 0-0 3-4 0-0 4-6 0-0 9-17 Int. 8-14 4-6 2-2	0-0 3-3 2-2 3-3 0-0 3-5 0-0 1-1 0-0 0-0	Off 0 0 1 0 1 1 0 2 0 0 2 7	3 1 2 6 2 4 2 3 3 0 3 29	3 1 3 6 3 5 2 5 3 0 5	PF 2 3 0 2 4 0 0 4 1 1 1 17 17 14-29%	9 13 2 16 2 9 13 7 16 0	A 11 0 8 2 2 1 4 2 0 1 1 31 set 334	TO 4 4 3 3 4 0 1 5 1 2 0 0 24	Blk 0 2 0 0 0 0 1 0 0 1 0 0 4 662.0%	4 1 0 1 0 1 0 2 1 0	Min 22 25 30 24 20 17 24 15 18 5
12 50 02 05 22 15 23 31 34 80	Flayer Brenni Rose Brenni Rose Sara Rhine Maddie Monahan Beecca Hittner Hannah Fuller Hannah Fuller Maggie Negaard Team Totals 1818 FER 9-148 64.758 22 22 22 22 22 22 22 22 22 22 22 22 22	f 8 8 8 8 8 8 7-11 2-4 3-3 rr,Micha	FG-FGA 4-7 5-9 0-2 6-9 1-3 3-7 5-7 3-3 6-8 0-0 33-55 6130% 620%	FG-FGA 1-2 0-1 0-0 1-3 0-1 0-0 3-4 0-0 4-6 0-0 9-17 Int. 8-14 4-6 2-2	0-0 3-3 2-2 3-3 0-0 3-5 0-0 1-1 0-0 0-0	Off 0 0 1 0 1 1 0 2 0 0 2 7	3 1 2 6 2 4 2 3 3 0 3 29	3 1 3 6 3 5 2 5 3 0 5	PF 2 3 0 2 4 0 0 4 1 1 1 17 17 14-29%	9 13 2 16 2 9 13 7 16 0	A 11 0 8 2 2 1 4 2 0 1 1 31 set 334	TO 4 4 3 3 4 0 1 5 1 2 0 0 24	Blk 0 2 0 0 0 0 1 0 0 1 0 0 4 662.0%	4 1 0 1 0 1 0 2 1 0	Min 22 25 30 24 20 17 24 15 18 5
12 50 02 05 22 15 34 80	Player Brennt Rose Sara Rhine Maddie Monahan Becca Hittner Hannah Fuller Hannah Fuller Hannah Fuller Monica Burich Sarah Beth Gueldner Mya Mertz Team Language 1944 645% 220 120 120 120 120 120 120 120 120 120	f 8 8 8 8 8 8 7-11 2-4 2-5 rr, Micha ake-Nor	FG-FGA 4-7 5-9 0-2 6-9 1-3 3-7 5-7 3-3 6-8 0-0 33-55 6100, 5000, 1000% el McConne	FG-FGA 1-2 0-1 0-0 1-3 0-1 0-0 3-4 0-0 4-6 0-0 9-17 2rd: 8-14 2-2	0-0 3-3 2-2 3-3 0-0 3-5 0-0 1-1 0-0 0-0	Off 0 0 1 1 0 1 1 1 0 2 0 0 2 7 4th:	3 1 2 6 2 4 2 3 3 0 3 29	3 1 3 6 3 5 2 5 3 0 5	PF 2 3 0 2 4 0 0 4 1 1 1 17 17 14-29%	9 13 2 16 2 9 13 7 16 0	A 11 0 8 2 2 1 4 2 0 1 1 31 set 334	TO 4 4 3 3 4 0 1 5 1 2 0 0 24	Blk 0 2 0 0 0 0 1 0 0 1 0 0 4 662.0%	4 1 0 1 0 1 0 2 1 0	Min 22 25 30 24 20 17 24 15 18 5
12 50 02 05 22 15 23 31 34 80	Player Brenni Rose Sarra Bhine Maddie Monahan Bacca Hittner Hannah Fuller Allie Wooldridge Maggie Negarad Monica Burich Monica Burich Sarrah Beth Goedner Mya Mertz Team Team Team Team Team Team Team Team	f 8 8 8 8 8 8 8 12-4 2-4 2-3 3-3 rr,Micha ake-Nooile 0. Drai	FG-FGA 4-7 5-9 0-2 6-9 1-3 3-7 5-7 3-3 6-8 0-0 33-55 616% 520% 1000% el McConne se.	FG-FGA 1-2 0-1 0-0 1-3 0-1 0-0 3-4 0-0 4-6 0-0 9-17 2nt 8-14 4-6 2-2	0-0 3-3 2-2 3-3 0-0 3-5 0-0 1-1 0-0 0-0 12-14 57.1% 66.7% 100.0%	Off 0 0 1 1 0 1 1 1 0 2 0 0 2 7 4th:	3 1 2 6 2 4 2 3 3 0 3 29	3 1 3 6 3 5 2 5 3 0 5	PF 2 3 0 2 4 0 0 4 1 1 1 17 64.3% 64.2%	9 13 2 16 2 9 13 7 16 0	A 11 0 8 2 2 1 4 2 0 1 1 31	TO 4 4 3 4 0 1 5 1 2 0 0 24 24 35 1 1 4	Blk 0 2 0 0 0 1 0 0 1 0 0 4 4 66.0% 552.9% 85.7%	4 1 0 1 0 1 0 2 1 0	Min 22 25 30 24 20 17 24 15 18 5
12 50 02 05 22 15 23 31 34 40	Player Brenii Roce Sara Rhine Maddle Monahan Becca Hittner Hannah Valler Hannah Valler Megge Hegaard Monica Burich Monica Burich Sarah Bech Goeddner Mya Metta Team Totals Han Waller Hannah Valler Ha	f 8 8 8 8 8 8 7-11 2-4 2-5 rr, Micha ake-Nor	FG-FGA 4-7 5-9 0-2 6-9 1-3 3-7 5-7 3-3 6-8 0-0 33-55 6100, 5000, 1000% el McConne	FG-FGA 1-2 0-1 0-0 1-3 0-1 0-0 3-4 0-0 4-6 0-0 9-17 2nt 8-14 4-6 2-2	0-0 3-3 2-2 3-3 0-0 3-5 0-0 1-1 0-0 0-0	Off 0 0 1 1 0 1 1 1 0 2 0 0 2 7 4th:	3 1 2 6 2 4 2 3 3 0 3 29	3 1 3 6 3 5 2 5 3 0 5	PF 2 3 0 2 4 0 0 4 1 1 1 17 17 14-29%	9 13 2 16 2 9 13 7 16 0	A 11 0 8 2 2 1 4 2 0 1 1 31 31 31 12 12 12 12 12 12 12 12 12 12 12 12 12	TO 4 4 3 3 4 0 1 5 1 2 0 0 24	Blk 0 2 0 0 0 1 0	4 1 0 1 0 1 0 2 1 0	Min 22 25 30 24 20 17 24 15 18 5

Last FG - VALPO 4th-00:36, DU 4th-00:24. Largest lead - VALPO by 8 2nd-05:31, DU by 26 4th-02:00. VALPO led for 15:36. DU led for 23:30. Game was tied for 00:54.

Game #20 Sunday, Feb. 2, 2020 UNI 77, Valpo 70

Official Basketball Box Score -- Game Totals -- Final Statistics

22 Solder, Addison 3-6 1-1 6-6 1-6 7-4 13 4 4 1 1 2	Va	lparaiso 70 • 11-9,3-6 M	VC													
22 Solder, Addison 3-6 1-1 6-6 1-6 7-4 13 4 4 1 1 2				Total	3-Ptr		Rel	oound:								
Morrison Carlin		Player		FG-FGA	FG-FGA	FT-FTA	Off	Def 1	ot	PF	TP	Α	TO	Blk	Stl	Min
Separate	12	Stoller, Addison	ſ	3-6	1-1	6-6	1	6	7	4	13	4	4	1	1	32
Second S	40	Morrison, Caitlin	f	5-11	2-6	0-0	2	2	4	4	12	1	1	6	0	38
State Grace 5-9	05	Frederick, Shay		4-11	3-5	0-0	0	4	4	3	11	7	6	0	1	32
22 VanKempen, Cara	15	Weinman, Carie		7-13	1-1	4-4	1	3	4	1	19	2	1	2	2	39
Section Part	25	Hales, Grace	8	5-9	3-4	2-2	2	4	6	0	15	0	0	0	3	36
33 Ellection, Ella 0-0 0-0 0-0 0 0 0 0 0	02	VanKempen, Cara		0-1	0-1	0-0	0	0	0	4	0	0	0	0	0	11
MacKay Zacker, Zoe	04	Pitts, Ilysse		0-5	0-3	0-0	1	1	2	2	0	2	2	0	2	11
Totals	13	Ellenson, Ella		0-0	0-0	0-0	0	0	0	1	0	0	0	0	0	0+
Totals	24	MacKay Zacker, Zoe		0-0	0-0	0-0	0	0	0	1	0	0	1	0	0	1
		Team											1			
No.		Totals		24-56	10-21	12-12	8	23	31	20	70	16	16	9	9	200
Trie 108m 0							40:				Gam					Deadball
Total 3-Pt 3-P																
Total 3-Ptr Debumbs Ptr tr																U
IP re Gamels	0	177-137,34040														
20 Megan Mashs 3-5 3-1 0-0 3 2 5 2 7 0 2 0 0 19 3 Meril Bucker 5-16 3-6 4-4 1 5 1 17 5 2 17 5 Nicole Kroeger 5-11 4-9 4-4 0 1 1 2 18 2 4 0 3 34 6 Nicole Kroeger 5-11 4-9 4-4 0 1 1 2 18 2 4 0 3 34 1 Ably Gerris 3-1 1-6 4-6 1 1 2 1 1 3 2 1 1 1 Ably Gerris 3-1 1-6 4-6 0 1 2 1 1 3 1 1 1 Ably Gerris 3-1 3-1 3-1 3-1 3-1 1 Ably Gerris 3-1 3-1 3-1 3-1 3-1 1 Ably Gerris 3-1 3-1 3-1 3-1 1 Ably Gerris 3-1 3-1 3-1 3-1 1 Ably Gerris 3-1 1 Ably Gerris 3-1 3-1 1 Ably Gerris 3-1 1 Ably Gerris 3-1 1 Ably Gerris 3-1 2 Ably Gerris 3-1 3 Ably Gerris 3-1 4 Ably Gerris 3-1 3 Ably Gerris 3-1 3 Ably Gerris 3-1 4 Ably Gerris 3-1 3 Ably Gerris 3-1 4 Ably Gerris 3-1 4 Ably Gerris 3-1 5 Ably Gerris																
Marl Rucker 5-16 3-6 4-4 1 4 5 1 17 5 3 2 1 39		Player		FG-FGA	FG-FGA		Off	Def 1	ot							
Nicole Noroger 5-11 4-9 4-4 0 1 1 2 18 2 4 0 3 34 14 14 14 14 14 14	,,	Player Bre Gunnels		FG-FGA 2-2	FG-FGA 0-0	2-2	Off	Def 1	ot 7	4	6	0	2	0	0	21
11 Abby Certifs 3-11 1-6 4-4 1 1 1 3 2 1 11 3 2 1 2 2 3 2 1 2 3 2 0 0 2 2 3 3 2 0 0 0 0 2 2 3 3 2 0	11	Player Bre Gunnels Megan Maahs		FG-FGA 2-2 3-5	FG-FGA 0-0 1-1	2-2 0-0	Off 1 3	Def 1 6 2	7 5	4 2	6 7	0	2	0	0	21 19
22 Rose Simon-Receier 2-3 2-2 0-0 0 2 2 3 6 3 2 0 2 0	11 50 03	Player Bre Gunnels Megan Maahs Karli Rucker	f	FG-FGA 2-2 3-5 5-16	FG-FGA 0-0 1-1 3-6	2-2 0-0 4-4	0ff 1 3 1	Def 1 6 2 4	7 5 5	4 2 1	6 7 17	0 5	2 2 3	0 0 2	0	21 19 39
us Cynthia Wolf 0-4 0-2 0-0 1 5 6 1 0 0 0 0 0 0 1 3 2 12 0	11 50 03 05	Player Bre Gunnels Megan Maahs Karli Rucker Nicole Kroeger	f 8	2-2 3-5 5-16 5-11	FG-FGA 0-0 1-1 3-6 4-9	2-2 0-0 4-4 4-4	0ff 1 3 1 0	Def 1 6 2 4 1	7 5 5	4 2 1 2	6 7 17 18	0 0 5 2	2 2 3 4	0 0 2 0	0 1 3	21 19 39 34
Kristina Creey	11 50 03 05 41	Player Bre Gunnels Megan Maahs Karli Rucker Nicole Kroeger Abby Gerrits	f 8 8	2-2 3-5 5-16 5-11 3-11	9-1-6	2-2 0-0 4-4 4-4 4-4	0ff 1 3 1 0 1	Def 1 6 2 4 1	7 5 5 1	4 2 1 2	6 7 17 18 11	0 5 2 3	2 2 3 4 2	0 0 2 0	0 1 3	21 19 39 34 25
22 Helds Hillyard O-O	11 50 03 05 41 22	Player Bre Gunnels Megan Maahs Karli Rucker Nicole Kroeger Abby Gerrits Rose Simon-Ressler	f 8 8	2-2 3-5 5-16 5-11 3-11 2-3	FG-FGA 0-0 1-1 3-6 4-9 1-6 2-2	2-2 0-0 4-4 4-4 4-4 0-0	0ff 1 3 1 0 1	Def 1 6 2 4 1 1	7 5 5 1 2 2 2	4 2 1 2 1 3	6 7 17 18 11 6	0 0 5 2 3	2 2 3 4 2	0 2 0 1	0 0 1 3 1	21 19 39 34 25 20
Teals	11 50 03 05 41 22 30	Player Bre Gunnels Megan Maahs Karli Rucker Nicole Kroeger Abby Gerrits Rose Simon-Ressler Cynthia Wolf	f 8 8	FG-FGA 2-2 3-5 5-16 5-11 3-11 2-3 0-4	FG-FGA 0-0 1-1 3-6 4-9 1-6 2-2 0-2	2-2 0-0 4-4 4-4 4-4 0-0 0-0	0ff 1 3 1 0 1 0	Def 1 6 2 4 1 1 2 5	7 5 5 1 2 2 6	4 2 1 2 1 3 1	6 7 17 18 11 6 0	0 0 5 2 3 3	2 2 3 4 2 2	0 0 2 0 1 0	0 0 1 3 1 0	21 19 39 34 25 20 13
Totals 25-62 13-30 14-15 15 24 39 18 77 16 17 3 5 200 11-17-15 6-16 27.70 2nd 5-15 2339 8-17 16 17 3 5 200 11-17-15 6-16 27.70 2nd 5-15 2339 8-17 17 12 19 60 7-14 5209 6-20 20 20 20 20 20 20 20 20 20 20 20 20 2	11 50 03 05 41 22 30	Player Bre Gunnels Megan Maahs Karla Rucker Nicole Kroeger Abby Gerrits Rose Simon-Ressler Cynthia Wolf Kristina Cavey	f 8 8	FG-FGA 2-2 3-5 5-16 5-11 3-11 2-3 0-4 5-10	FG-FGA 0-0 1-1 3-6 4-9 1-6 2-2 0-2 2-4	2-2 0-0 4-4 4-4 4-4 0-0 0-0 0-1	0ff 1 3 1 0 1 0 1 3	Def 1 6 2 4 1 1 2 5	7 5 5 1 2 2 6 3	4 2 1 2 1 3 1 2	6 7 17 18 11 6 0 12	0 0 5 2 3 0 3	2 3 4 2 2 0	0 0 2 0 1 0 0	0 1 3 1 0 0	21 19 39 34 25 20 13 21
1st-75% 6-16 17.5% 2 nm 5-15 33.3% 2 nm 7-74 42.0% 4m 7-14 50.0% Came 25-62 40.7% Deadhulling 175% 48 50.0% 13-3 33.3% 4-11 56.0% 48 50.0% 13-3 43.0% Robouses 175% 48 50.0% 14-15 50.0% 6-1 100.0% 14-15 50.0% 0 0 0 0 0 0 0 0 0 0 0 0 0 0 0 0 0 0	11 50 03 05 41 22 30	Player Bre Gunnels Megan Maahs Karil Rucker Nicole Kroeger Abby Gerrits Rose Simon-Ressler Cynthia Wolf Kristina Cavey Heidi Hillyard	f 8 8	FG-FGA 2-2 3-5 5-16 5-11 3-11 2-3 0-4 5-10	FG-FGA 0-0 1-1 3-6 4-9 1-6 2-2 0-2 2-4	2-2 0-0 4-4 4-4 4-4 0-0 0-0 0-1	0ff 1 3 1 0 1 0 1 3 0 1	Def 1 6 2 4 1 1 2 5 0	7 5 5 1 2 2 6 3 0	4 2 1 2 1 3 1 2	6 7 17 18 11 6 0 12	0 0 5 2 3 0 3	2 3 4 2 2 0	0 0 2 0 1 0 0	0 1 3 1 0 0	21 19 39 34 25 20 13 21
3FF(% 48 526% 1-2 323% 4-11 36.0% 4-8 520% 1-30 43.7% Rebount 17 (* 44 526% 6-0 20% 4-5 82.0% 6-4 10.0% 1-1 50.0% 1-	11 50 03 05 11 12 80	Player Bre Gunnels Megan Maahs Karif Rucker Nicole Kroeger Abby Gerrits Rose Simon-Ressler Cynthia Wolf Kristina Cavey Heidi Hillyard Team	f 8 8	FG-FGA 2-2 3-5 5-16 5-11 3-11 2-3 0-4 5-10 0-0	FG-FGA 0-0 1-1 3-6 4-9 1-6 2-2 0-2 2-4 0-0	2-2 0-0 4-4 4-4 4-4 0-0 0-0 0-1 0-0	0 ff 1 3 1 0 1 0 1 3 0 5	Def 1 6 2 4 1 1 2 5 0 0 3	7 5 5 1 2 2 6 3 0 8	4 2 1 2 1 3 1 2 2	6 7 17 18 11 6 0 12 0	0 5 2 3 0 3 0	2 2 3 4 2 2 0 1	0 0 2 0 1 0 0 0	0 0 1 3 1 0 0	21 19 39 34 25 20 13 21 8
FT %: 44 100.0% 0-0 0.0% 4-5 80.0% 6-6 100.0% 14-15 93.3% 0 (fficials: Britt White,Zac Brost,Missy Brooks	11 50 03 05 41 22 30	Player Bre Gunnels Megan Maahs Karif Rucker Nicole Kroeger Abby Gerrits Rose Simon-Ressler Cynthia Wolf Kristina Cavey Heidi Hillyard Team	f 8 8	FG-FGA 2-2 3-5 5-16 5-11 3-11 2-3 0-4 5-10 0-0	FG-FGA 0-0 1-1 3-6 4-9 1-6 2-2 0-2 2-4 0-0	2-2 0-0 4-4 4-4 4-4 0-0 0-0 0-1 0-0	0 ff 1 3 1 0 1 0 1 3 0 5	Def 1 6 2 4 1 1 2 5 0 0 3	7 5 5 1 2 2 6 3 0 8	4 2 1 2 1 3 1 2 2	6 7 17 18 11 6 0 12 0	0 5 2 3 0 3 0	2 2 3 4 2 2 0 1	0 0 2 0 1 0 0 0	0 0 1 3 1 0 0	21 19 39 34 25 20 13 21 8
fficials: Britt White,Zac Brost,Missy Brooks	11 50 03 05 41 22 30 31 32	Player Bre Gunnels Megan Maahs Karii Rucker Nicole Kroeger Abby Gerrits Rose Simon-Ressler Cynthia Wolf Kristina Cavey Heidi Hillyard Team Totals	f 8 8 8	FG-FGA 2-2 3-5 5-16 5-11 3-11 2-3 0-4 5-10 0-0 25-62	FG-FGA 0-0 1-1 3-6 4-9 1-6 2-2 0-2 2-4 0-0 13-30 3-6 7-17	2-2 0-0 4-4 4-4 4-4 0-0 0-0 0-1 0-0 14-15	Off 1 3 1 0 1 0 1 3 0 5 15	Def 1 6 2 4 1 1 2 5 0 0 3 24 7-14	7 5 5 5 1 2 2 6 6 3 0 8 8 39 50	4 2 1 2 1 3 1 2 2 2	6 7 17 18 11 6 0 12 0	0 0 5 2 3 0 3 0	2 2 3 4 2 2 0 1 1	0 0 2 0 1 0 0 0 0	0 0 1 3 1 0 0 0	21 19 39 34 25 20 13 21 8
echnical fouls: Valparaiso-None. UNI-None.	11 50 03 05 41 22 30	Player Bre Gunnels Megan Maahs Karli Rucker Nicole Kroeger Abby Gerrits Rose Simon-Ressler Cynthia Wolf	f 8 8	FG-FGA 2-2 3-5 5-16 5-11 3-11 2-3 0-4	FG-FGA 0-0 1-1 3-6 4-9 1-6 2-2 0-2	2-2 0-0 4-4 4-4 4-4 0-0 0-0	0ff 1 3 1 0 1 0	Def 1 6 2 4 1 1 2 5	7 5 5 1 2 2 6	4 2 1 2 1 3 1	6 7 17 18 11 6 0		0 0 5 2 3 3 0	0 2 0 2 5 3 2 4 3 2 3 2 0 0	0 2 0 0 2 0 5 3 2 2 4 0 3 2 1 3 2 0 0 0 0	0 2 0 0 0 2 0 0 5 3 2 1 2 4 0 3 3 2 1 1 3 2 0 0 0 0 0 0
	11 50 03 05 41 22 30 31 32	Player Bre Gunnels Megan Maahs Karil Rucker Nicole Kroeger Abby Gerrits Rose Simon-Ressler Cynthia Wolf Kristina Cavey Heidi Hillyard Team Totals In Color C	f 8 8 8 8 8	FG-FGA 2-2 3-5 5-16 5-11 3-11 2-3 0-4 5-10 0-0 25-62	FG-FGA 0-0 1-1 3-6 4-9 1-6 2-2 0-2 2-4 0-0 13-30 3rd: 7-17 4-11	2-2 0-0 4-4 4-4 4-4 0-0 0-0 0-1 0-0 14-15	Off 1 3 1 0 1 0 1 3 0 5 15	Def 1 6 2 4 1 1 2 5 0 0 3 24 7-14 4-8	7 5 5 5 1 2 2 6 3 0 8 8 39	4 2 1 2 1 3 1 2 2 2	6 7 17 18 11 6 0 12 0	0 0 5 2 3 0 3 0	2 2 3 4 2 2 0 1 1 1	0 0 2 0 1 0 0 0 0	0 0 1 3 1 0 0 0	21 19 39 34 25 20 13 21 8 200 Deadball
	98 11 50 03 05 41 22 30 31 32 Officed	Player Bre Gunnels Megan Maahs Karil Rucker Nicole Kroeger Abby Gerrits Rose Simon-Ressler Cynthia Wolf Kristina Cavey Heidi Hillyard Team Totals 1816-55% 6-166 27-25% 22-25% 17-1676 17-1676 17-1676 17-1676 17-1676 17-1676 17-1676 17-1676 17-1676 1816-1816 1816-1816 1816-1816 1816-1816	f 8 8 8 8 8 8 9 1-3 0-0 9 Brooks NI-None.	2-2 3-5 5-16 5-11 3-11 2-3 0-4 5-10 0-0 25-62	FG-FGA 0-0 1-1 3-6 4-9 1-6 2-2 0-2 2-4 0-0 13-30 3rd 7-17 4-11 4-5	2-2 0-0 4-4 4-4 4-4 0-0 0-0 0-1 0-0 14-15	Off 1 3 1 0 1 0 1 3 0 5 15 46:	Def 1 6 2 4 1 1 2 5 0 0 3 24 7-14 4-8	7 5 5 5 1 2 2 6 3 0 8 8 39	4 2 1 2 1 3 1 2 2 2	6 7 17 18 11 6 0 12 0	0 0 5 2 3 0 3 0	2 2 3 4 2 2 0 1 1 1	0 0 2 0 1 0 0 0 0	0 0 1 3 1 0 0 0	21 19 39 34 25 20 13 21 8 200 Deadball
ntendance: 1538 019-20 Women's Basketball. Round: 0. UNI vs Valparaiso. Played at McLeod Cent	98 11 50 03 05 41 22 30 31 32 Officed	Player Bre Gunnels Megan Maahs Karil Rucker Nicole Kroeger Abby Gerrits Rose Simon-Ressler Cynthia Wolf Kristina Cavey Heidi Hillyard Team Totals 1816-55% 6-166 27-25% 22-25% 17-1676 17-1676 17-1676 17-1676 17-1676 17-1676 17-1676 17-1676 17-1676 1816-1816 1816-1816 1816-1816 1816-1816	f 8 8 8 8 8 8 9 1-3 0-0 9 Brooks NI-None.	2-2 3-5 5-16 5-11 3-11 2-3 0-4 5-10 0-0 25-62	FG-FGA 0-0 1-1 3-6 4-9 1-6 2-2 0-2 2-4 0-0 13-30 3rd 7-17 4-11 4-5	2-2 0-0 4-4 4-4 4-4 0-0 0-0 0-1 0-0 14-15	Off 1 3 1 0 1 0 1 3 0 5 15 46:	Def 1 6 2 4 1 1 2 5 0 0 3 24 7-14 4-8	7 5 5 5 1 2 2 6 3 0 8 8 39	4 2 1 2 1 3 1 2 2 2	6 7 17 18 11 6 0 12 0	0 0 5 2 3 0 3 0	2 2 3 4 2 2 0 1 1 1	0 0 2 0 1 0 0 0 0	0 0 1 3 1 0 0 0	21 19 39 34 25 20 13 21 8 200 Deadball
019-20 Women's Backethall. Round: 0. UNI vs Valparaiso. Played at McLeed Cent Core by periods Ist 2nd 3rd 4th Total In Off 2nd First	111 50 03 05 41 22 30 31 32 Office Utte 201	Player Bre Gumels Megan Mashs Megan Mashs Karli Rucker Nicole Kroeger Abby Gerrits Rose Simon-Resider Cynthia Wolf Kristina Cavey Heid Hillyard Team Totals Heif Hillyard Team Totals Let Supply Let S	f 8 8 8 8 8 8 9 1-1-2 1-2 1-2 1-2 1-2 1-2 1-2 1-2 1-2 1	FG-FGA 2-2 3-5 5-16 5-11 3-11 2-3 0-4 5-10 0-0 25-62 x1.3% 0.0%	FG-FGA 0-0 1-1 3-6 4-9 1-6 2-2 0-2 2-4 0-0 13-30 3r6 7-17 4-11 4-5 so. Played a	2-2 0-0 4-4 4-4 4-4 0-0 0-0 0-1 0-0 14-15 14-15 14-15 10-0%	Off 1 3 1 0 1 0 1 3 0 5 15 46:	Def 1 6 2 4 1 1 2 5 0 0 3 24	7 5 5 5 1 2 2 2 6 6 3 0 8 8 39 50.	4 2 1 2 1 3 1 2 2 2 2 18	6 7 17 18 11 6 0 12 0 77 Cam	0 0 5 2 3 0 3 0 16	2 2 3 4 2 2 2 0 1 1 1 17 62 30 15 2nd	0 0 2 0 1 0 0 0 0 0 3 40.7% 43.7%	0 0 1 3 1 0 0 0 0	21 19 39 34 25 20 13 21 8 200 Deadbal
019-20 Women's Baskethall. Round: 0. UNI vs Valparaiso. Played at McLeod Cent	111 50 03 05 41 22 30 31 32 Officed Uttee 201	Flayer Bre Gumels Bre Gumels Megan Maahs Karli Recker Nicole Kroeger Abhy Gerrits Rose Simon-Resider Cyntha Wolf Kristina Cavey Heed Hillyard Totals Total	f 8 8 8 8 8 8 8 1-12 0-0 y Brooks NI-Nome. d: 0. UNI	FG-FGA 2-2 3-5 5-16 5-11 3-11 2-3 0-4 5-10 0-0 25-62 x1.3% 0.0%	FG-FGA 0-0 1-1 3-6 4-9 1-6 2-2 0-2 2-4 0-0 13-30 3r6 7-17 4-11 4-5 so. Played a	2-2 0-0 4-4 4-4 4-4 0-0 0-0 0-1 0-0 14-15 412% 164% 80.0%	Off 1 3 1 0 1 0 1 3 0 5 15 46:	Def 1 6 2 4 1 1 2 5 0 0 3 24 7-14 4-8 6-6	7 5 5 5 1 2 2 2 6 6 3 0 8 8 39 50.	4 2 1 2 1 3 1 2 2 2 18 0%, 0%, 0%	6 7 17 18 11 6 0 12 0 77 Cam	0 0 5 2 3 3 0 3 0 16	2 2 3 4 2 2 0 1 1 1 17 62 30 115 2nd Chance	0 0 2 2 0 1 1 0 0 0 0 0 3 3 40.7%	0 0 1 3 1 0 0 0 0 0	21 19 39 34 25 20 13 21 8 200 Deadball

Game #21 Thursday, Feb. 6, 2020 Valpo 72, Evansville 54

Ev:	ansville 54 • 3-18,0-1	o mv	С													
				Total	3-Ptr		Reb	onuo	ls .							
	Player			FG-FGA	FG-FGA	FT-FTA	Off	Def	Tot	PF	TP	A	TO	Blk	Stl	Min
5	Jada Poland		f	4-7	3-4	2-4	0	2	2	2	13	3	0	0	0	25
4	Abby Feit		f	3-12	1-7	1-1	2	8	10	2	8	2	2	3	1	39
2	Jossie Hudson		f	1-3	0-1	0-0	2	3	5	2	2	1	1	0	1	21
1	Anna Newman		8	0-0	0-0	2-4	2	3	5	2	2	4	2	0	1	31
5	Sydne Caddy		g	3-11	2-8	0-0	1	1	2	3	8	0	0	0	0	22
3	Lola Bracy			2-6	0-3	0-1	0	1	1	3	4	1	5	0	1	13
4	Makayla Wallace			2-3	1-1	1-3	1	1	2	4	6	2	4	1	0	14
2	Sydney Tucker			1-3	1-3	0-0	1	0	1	0	3	0	3	0	1	12
1	A'Niah Griffin			2-6	1-3	0-0	0	3	3	3	5	1	3	0	0	13
4	Alexis Thomas			1-5	1-5	0-0	0	0	0	0	3	0	0	0	0	10
	Team						2	2	4		_				_	
	Totals			19-56	10-35	6-13	11	24	35	21	54	14	20	4	5	200
	1st - FG %: 8-19 42.1%	Zed:		28.6%	3rd: 4-12	33.3%	4dx	3-11		7.3%	Gara	e: 194		11.9%		Deadba
					1-6	12.5%			- 2	2.2%						Sehren
	Player 1-1 100.0%	MVC	2-5	Total FG-FGA	3-Ptr FG-FGA	429% FT-FTA	Ret	o o ounc		o.os; PF	TP	6-1 A	TO	46.2% Blk	Stil	2
	FT%: 1-1 100.0% Iparaiso 72 • 12-9,4-6	MVC	2-5	Total	3-Ptr			oune	ls		TP 16			46.2%		
2	pris: 1-1 100.0% Iparaiso 72 • 12-9,4-6 Player Stoller, Addison Morrison, Caitlin	MVC	2-5	Total FG-FGA 4-10 0-1	3-Ptr FG-FGA 3-3 0-1	FT-FTA 5-5 0-0	Off 2 0	Def 5	Tot 7 6	PF 3 1	16 0	A 2 0	TO 3 2	Blk 0 2	Stil 3	Min 32 22
2	Iparaiso 72 • 12-9,4-6 Player Stoller, Addison Morrison, Caitlin Frederick, Shay	MVC	2-5 f	Total FG-FGA 4-10 0-1 4-10	3-Ptr FG-FGA 3-3 0-1 2-7	FT-FTA 5-5 0-0 5-5	0ff 2 0 1	Def 5 6 4	Tot 7 6 5	PF 3 1 4	16 0 15	A 2 0 8	TO 3 2 2 2	Blk 0 2 0	Stl 3 2 1	Min 32 22 28
2 0 5	practice 1-1 100.0% player Stoller, Addison Morrison, Caitlin Frederick, Shay Weinman, Carie	MVC	2-5	Total FG-FGA 4-10 0-1 4-10 6-13	3-Ptr FG-FGA 3-3 0-1 2-7 3-9	FT-FTA 5-5 0-0 5-5 0-0	0 ff 0 1 0	Def 5 6 4	Tot 7 6 5 3	PF 3 1 4 2	16 0 15 15	A 2 0 8 2	T0 3 2 2 2	Blk 0 2 0	Stl 3 2 1 3	Min 32 22 28 36
2 0 5 5	paraiso 72 • 12-9,4-6 Player Stoller, Addison Morrison, Caitlin Frederick, Shay Weinman, Carie Hales, Grace	MVC	2-5 f f	Total FG-FGA 4-10 0-1 4-10 6-13 6-10	3-Ptr FG-FGA 3-3 0-1 2-7 3-9 6-9	FT-FTA 5-5 0-0 5-5 0-0 2-2	0 ff 0 1 0 2	Def 5 6 4 3	Tot 7 6 5 3	PF 3 1 4 2 1	16 0 15 15 20	A 2 0 8 2 0	TO 3 2 2 0 3	Blk 0 2 0 1 0	Stl 3 2 1 3 0	Min 32 22 28 36 30
2 2 5 5 5 5 0	paraiso 72 • 12-9,4-6 Player Stoller, Addison Morrison, Caitlin Frederick, Shay Weinman, Carie Hales, Grace Meredith, Maya	i MVC	2-5 f f 8	Total FG-FGA 4-10 0-1 4-10 6-13 6-10 1-3	3-Ptr FG-FGA 3-3 0-1 2-7 3-9 6-9 0-0	FT-FTA 5-5 0-0 5-5 0-0 2-2 0-0	0 ff 0 1 0 2 0 0	5 6 4 3 2	Tot 7 6 5 3 4	PF 3 1 4 2 1 0	16 0 15 15 20 2	A 2 0 8 2 0 0	TO 3 2 2 0 3 0	Blk 0 2 0 1 0 0 0	Stl 3 2 1 3 0 1	Min 32 22 28 36 30 2
2 0 5 5 5 0 2	player Stoller, Addison Morrison, Caitlin Frederick, Shay Weinman, Carie Hales, Grace Meredith, Maya VanKempen, Cara	S MVC	2-5 f f 8	Total FG-FGA 4-10 0-1 4-10 6-13 6-10 1-3 1-3	3-Ptr FG-FGA 3-3 0-1 2-7 3-9 6-9 0-0 0-2	FT-FTA 5-5 0-0 5-5 0-0 2-2 0-0 0-0	0 ff 2 0 1 0 2 0 0 0	5 6 4 3 2 1	Tot 7 6 5 3 4 1 1	PF 3 1 4 2 1 0 0 0	16 0 15 15 20 2	A 2 0 8 2 0 0 0 0	TO 3 2 2 0 3 0 1	Blk 0 2 0 1 0 0	Stl 3 2 1 3 0 1 0 0	Min 32 22 28 36 30 2
2 0 5 5 0 2 3	praiso 72 • 12-9,4-6 Player Stoller, Addison Morrison, Caitlin Frederick, Shay Weinman, Carie Hales, Grace Meredith, Maya VanKempen, Cara Cowan, Alexis	6 MVC	2-5 f f 8	Total FG-FGA 4-10 0-1 4-10 6-13 6-10 1-3 1-3 0-0	3-Ptr FG-FGA 3-3 0-1 2-7 3-9 6-9 0-0 0-2 0-0	5-5 0-0 5-5 0-0 2-2 0-0 0-0 1-2	Off 2 0 1 0 2 0 0 0 0	5 6 4 3 2 1 1	Tot 7 6 5 3 4 1 1 0	PF 3 1 4 2 1 0 0	16 0 15 15 20 2 2	A 2 0 8 2 0 0 0 1	TO 3 2 2 0 3 0 1	Blk 0 2 0 1 0 0 0	Stl 3 2 1 3 0 1 0 1 1	2 Min 32 22 28 36 30 2 10 2
2 0 5 5 0 2 3	paraiso 72 • 12-9,4-6 Player Stoller, Addison Morrison, Caitlin Frederick, Shay Weinman, Carie Hales, Grace Meredith, Maya VanKempen, Cara Cowan, Alexis Pitts, Ilysse	MVC	2-5 f f 8	Total FG-FGA 4-10 0-1 4-10 6-13 6-10 1-3 1-3 0-0 0-1	3-Ptr FG-FGA 3-3 0-1 2-7 3-9 6-9 0-0 0-2 0-0 0-1	5-5 0-0 5-5 0-0 2-2 0-0 0-0 1-2 0-2	Off 2 0 1 0 2 0 0 0 0 0 0	5 6 4 3 2 1 1 0	7 6 5 3 4 1 1 0 4	PF 3 1 4 2 1 0 0 1 1 3	16 0 15 15 20 2 2 1 0	A 2 0 8 2 0 0 0 1 3	TO 3 2 2 0 3 0 1 0 2	Blk 0 2 0 1 0 0 0 0 0 0	Stl 3 2 1 3 0 1 0 1 0 1 0	2 Min 32 22 28 36 30 2 10 2
2 0 5 5 5 6 2 3 4	praiso 72 • 12-9,4-6 Player Stoller, Addison Morrison, Caitlin Frederick, Shay Weinman, Carie Hales, Grace Meredith, Maya VanKempen, Cara Cowan, Alexis Pitts, Ilysse Ellenson, Ella	s MVC	2-5 f f 8	Total FG-FGA 4-10 0-1 4-10 6-13 6-10 1-3 1-3 0-0 0-1 0-2	3-Ptr FG-FGA 3-3 0-1 2-7 3-9 6-9 0-0 0-2 0-0 0-1 0-2	5-5 0-0 5-5 0-0 2-2 0-0 0-0 1-2 0-2 1-2	Off 2 0 1 0 2 0 0 0 0 1 1	Def 5 6 4 3 2 1 1 0 4 2	1s Tot 7 6 5 3 4 1 1 0 4 3	PF 3 1 4 2 1 0 0 1 3 1	16 0 15 15 20 2 2 1 0	2 0 8 2 0 0 0 1 3	TO 3 2 2 0 3 0 1 0 2 1	Blk 0 2 0 1 0 0 0 0 0 0 0	Stl 3 2 1 3 0 1 0 0 1 0 0	Min 32 22 28 36 30 2 10 2 18
2 0 5 5 5 6 2 3 4	paraiso 72 • 12 · 9,4-6 paraiso 72 • 12 · 9,4-6 player Stoller, Addison Morrison, Caitlin Frederick, Shay Weinman, Carie Hales, Grace Hales, Grace Weredith, Maya VanKempen, Cara Cowan, Alexis Ellenson, Ella MacKay Zacker, Zoe	6 MVC	2-5 f f 8	Total FG-FGA 4-10 0-1 4-10 6-13 6-10 1-3 1-3 0-0 0-1	3-Ptr FG-FGA 3-3 0-1 2-7 3-9 6-9 0-0 0-2 0-0 0-1	5-5 0-0 5-5 0-0 2-2 0-0 0-0 1-2 0-2	Off 2 0 1 0 2 0 0 0 0 1 1 0 0 0 0 0 0 0	5 6 4 3 2 1 1 0 4 2	1s Tot 7 6 5 3 4 1 1 0 4 3 0	PF 3 1 4 2 1 0 0 1 1 3	16 0 15 15 20 2 2 1 0	A 2 0 8 2 0 0 0 1 3	TO 3 2 2 0 3 0 1 1 0 2 1 0 0	Blk 0 2 0 1 0 0 0 0 0 0	Stl 3 2 1 3 0 1 0 1 0 1 0	2 Min 32 22 28 36 30 2 10 2 18
2 0 5 5 5 6 2 3 4	player Stoller, Addison Morrison, Caitlin Frederick, Shay Weinman, Carle Hales, Grace Meredith, Maya VanKempen, Cara Cowan, Alexis Pitts, Ilysse Ellenson, Ella MacKay Zacker, Zoe Team	i MVC	2-5 f f 8	Total FG-FGA 4-10 0-1 4-10 6-13 6-10 1-3 1-3 0-0 0-1 0-2	3-Ptr FG-FGA 3-3 0-1 2-7 3-9 6-9 0-0 0-2 0-0 0-1 0-2	5-5 0-0 5-5 0-0 2-2 0-0 0-0 1-2 0-2 1-2 0-0	Off 2 0 1 0 2 0 0 0 0 1 1 2 2 2 2 2 2 2 2 2	5 6 4 3 2 1 1 0 4 2 0 3	Tot 7 6 5 3 4 1 1 0 4 3 0 5	PF 3 1 4 2 1 0 0 1 3 1 0	16 0 15 15 20 2 2 2 1 0 1	A 2 0 8 2 0 0 0 1 3 1 0	TO 3 2 2 0 3 0 1 0 2 1 0 3 3	Blk 0 2 0 1 0 0 0 0 0 0 0 0 0	Stl 3 2 1 3 0 1 0 0 0 0 0	32 222 28 36 30 2 10 2 18 18
2 0 5 5 5 6 2 3 4	paraiso 72 • 12 · 9,4-6 paraiso 72 • 12 · 9,4-6 player Stoller, Addison Morrison, Caitlin Frederick, Shay Weinman, Carie Hales, Grace Hales, Grace Weredith, Maya VanKempen, Cara Cowan, Alexis Ellenson, Ella MacKay Zacker, Zoe	5 MVC	2-5 f f 8	Total FG-FGA 4-10 0-1 4-10 6-13 6-10 1-3 1-3 0-0 0-1 0-2	3-Ptr FG-FGA 3-3 0-1 2-7 3-9 6-9 0-0 0-2 0-0 0-1 0-2	5-5 0-0 5-5 0-0 2-2 0-0 0-0 1-2 0-2 1-2	Off 2 0 1 0 2 0 0 0 0 1 1 0 0 0 0 0 0 0	5 6 4 3 2 1 1 0 4 2	1s Tot 7 6 5 3 4 1 1 0 4 3 0	PF 3 1 4 2 1 0 0 1 3 1	16 0 15 15 20 2 2 1 0	2 0 8 2 0 0 0 1 3	TO 3 2 2 0 3 0 1 1 0 2 1 0 0	Blk 0 2 0 1 0 0 0 0 0 0 0	Std 3 2 1 3 0 1 1 0 0 0 0 11	Min 322 228 366 300 2 100 2 188 188 2 2000
2 0 5 5 5 2 3 4 3	paraiso 72 - 12-9,4-6 Player Stoller, Addison Morrison, Catilin Frederick, Shay Weimman, Carie Hales, Grace Meredith, Maya VanKempen, Cara Cowan, Alexis Pitt, Ilysse Ellenson, Ella MacKay Zacker, Zoe Team Totals Totals	2nd:	f f 8 8 8	Total FG-FGA 4-10 0-1 4-10 6-13 6-10 1-3 1-3 0-0 0-1 0-2 0-0	3-Ptr FG-FGA 3-3 0-1 2-7 3-9 6-9 0-0 0-2 0-0 0-1 0-2 0-0 14-34	FT-FTA 5-5 0-0 5-5 0-0 2-2 0-0 0-0 1-2 0-2 1-2 0-0 14-18	Off 2 0 1 0 2 0 0 0 0 1 1 2 2 2 2 2 2 2 2 2	5 6 4 3 2 1 1 0 4 2 0 3 31 6-12	Tot 7 6 5 3 4 1 1 1 0 4 3 0 5 3 9	PF 3 1 4 2 1 0 0 1 1 3 1 0 0 16 60 00 16	16 0 15 15 20 2 2 1 0 1 0	A 2 0 8 2 0 0 0 1 3 1 0 17 er 22:	TO 3 2 2 0 3 0 1 0 0 2 1 0 3 17	Blk 0 2 0 1 0 0 0 0 0 0 0 0 0 0 0 0 0 0 0 0	Stil 3 2 1 3 0 1 0 0 0 0 11	Min 32 22 28 36 30 2 10 12 18 18 2 200 Deadhai
	player Stoller, Addison Morrison, Caitlin Frederick, Shay Weinman, Carie Hales, Grace Meredith, Maya Vankempen, Cara Cowan, Alexis Pitts, Ilysse Ellenson, Ella MacKay Zacker, Zoe Team Totals		f f 8 8 8	Total FG-FGA 4-10 0-1 4-10 6-13 6-10 1-3 1-3 0-0 0-1 0-2 0-0	3-Ptr FG-FGA 3-3 0-1 2-7 3-9 6-9 0-0 0-2 0-0 0-1 0-2 0-0	5-5 0-0 5-5 0-0 2-2 0-0 0-0 1-2 0-2 1-2 0-0	Off 2 0 1 0 2 0 0 0 0 1 0 2 8	Def 5 6 4 3 2 1 1 0 4 2 0 3 3	15 7 6 5 3 4 1 1 0 4 3 0 5 3 9	PF 3 1 4 2 1 0 0 1 3 1 0	16 0 15 15 20 2 2 1 0 1 0	A 2 0 8 2 0 0 0 1 3 1 0	TO 3 2 2 0 3 0 1 0 0 2 1 0 3 17	Blk 0 2 0 1 0 0 0 0 0 0 0 0 0 0 0 0 0 0 0 0	Stil 3 2 1 3 0 1 0 0 0 0 11	Min 32 222 28 366 300 2 100 2 18 18 2 2000 Deadles
2 0 5 5 6 2 3 4 3	paraiso 72 - 12-9,4-6 Player Stoller, Addison Morrison, Caitlin Frederick, Shay Weinman, Carie Hales, Grace Meredith, Maya VanKempen, Cara Cowan, Alexis Filts, Ilysse Ellenson, Ella MacKay Zacker, Zoe Team MacKay Zacker, Zoe	2nd:	f f 8 8 8 8 547 2411 5-6	Total FG-FGA 4-10 0-1 4-10 0-1 1-3 1-3 0-0 0-1 0-2 0-0 22-53	3-Ptr FG-FGA 3-3 0-1 2-7 3-9 0-0 0-2 0-0 0-1 0-2 0-0 14-34	5-5 0-0 5-5 0-0 2-2 0-0 0-0 1-2 0-2 1-2 0-0	Off 2 0 1 0 2 0 0 0 0 1 0 2 8	5 6 4 3 2 1 1 0 4 2 0 3 3 31 6-12 4-6	15 7 6 5 3 4 1 1 0 4 3 0 5 3 9	PF 3 1 4 2 1 0 0 1 1 3 1 0 16 (6.0%), (4.7%)	16 0 15 15 20 2 2 1 0 1 0	A 2 0 8 2 0 0 0 1 3 1 0 17	TO 3 2 2 0 3 0 1 0 0 2 1 0 3 17	Blk 0 2 0 1 0 0 0 0 0 0 0 0 0 0 0 0 0 0 0 0	Stil 3 2 1 3 0 1 0 0 0 0 11	Min 32 22 28 36 30 2 10 2 18 18 2 200 Deathsi Rebound
2 0 5 5 5 2 3 4 3 4	paraiso 72 - 12-9,4-6 paraiso 72 - 12-9,4-6 player Stoller, Addison Morrison, Cattlin Frederick, Shay Weimman, Carie Hales, Grace Good, Alexis Concus, Carie Totals Tot	Znd: Il Duffe,	f f 8 8 8 8 8 8 8 8 8 8 8 8 8 8 8 8 8 8	Total FG-FGA 4-10 0-1 4-10 6-13 6-10 1-3 1-3 0-0 0-1 0-2 0-0 0-1 0-0 0-1 0-2 0-0 0-1 0-0 0-1 0-0 0-1 0-0 0-1 0-0 0-1 0-0 0-1 0-0 0-1 0-0 0	3-Ptr FG-FGA 3-3 0-1 2-7 3-9 0-0 0-2 0-0 0-1 0-2 0-0 14-34	5-5 0-0 5-5 0-0 2-2 0-0 0-0 1-2 0-2 1-2 0-0	Off 2 0 1 0 2 0 0 0 0 1 0 2 8	5 6 4 3 2 1 1 0 4 2 0 3 3 31 6-12 4-6	15 7 6 5 3 4 1 1 0 4 3 0 5 3 9	PF 3 1 4 2 1 0 0 1 1 3 1 0 16 (6.0%), (4.7%)	16 0 15 15 20 2 2 1 0 1 0	A 2 0 8 2 0 0 0 1 3 1 0 17	TO 3 2 2 0 3 0 1 0 0 2 1 0 3 17	Blk 0 2 0 1 0 0 0 0 0 0 0 0 0 0 0 0 0 0 0 0	Stil 3 2 1 3 0 1 0 0 0 0 11	Min 32 22 28 36 30 2 10 2 18 18 2 200 Deathsi Rebound
2 0 5 5 5 6 2 3 4 3 4	paraiso 72 - 12-9,4-6 paraiso 72 - 12-9,4-6 paraiso 72 - 12-9,4-6 Player Stoller, Addison Morrison, Cattlin Frederick, Slay Weinman, Carte Hales, Grace Meredith, Maya VanKempen, Cara Cowan, Alexis Pitts, Ilysse Ellenson, Ella MacKay Zacker, Zoe Team Totals Totals Totals Totals Totals Line Total Line Line VanDires, Johnson, Johnson Line Lindow VanDyles, Line	2nd: ii Duffe, e. Valpa	f f 8 8 8 8 8 8 8 8 8 8 8 8 8 8 8 8 8 8	Total FG-FGA 4-10 0-1 4-10 6-13 6-10 1-3 1-3 0-0 0-1 0-2 0-0 22-53 29.4% 18.2% Maxey Nome.	3-Ptr FG-FGA 3-3 0-1 2-7 3-9 6-9 0-0 0-2 0-0 0-1 0-2 0-0	5-5 0-0 5-5 0-0 2-2 0-0 0-0 1-2 0-2 1-2 0-0 14-18	Off 2 0 1 0 2 0 0 0 0 1 0 2 8 40x	5 6 4 3 2 1 1 0 4 2 0 3 3 31 6-12 4-6	15 7 6 5 3 4 1 1 0 4 3 0 5 3 9	PF 3 1 4 2 1 0 0 1 1 3 1 0 16 (6.0%), (4.7%)	16 0 15 15 20 2 2 1 0 1 0	A 2 0 8 2 0 0 0 1 3 1 0 17	TO 3 2 2 0 3 0 1 0 0 2 1 0 3 17	Blk 0 2 0 1 0 0 0 0 0 0 0 0 0 0 0 0 0 0 0 0	Stil 3 2 1 3 0 1 0 0 0 0 11	Min 32 22 28 36 30 2 10 2 18 18 2 200 Deathsi Rebound
2 0 5 5 5 6 2 3 4 3 4	paraiso 72 - 12-9,4-6 paraiso 72 - 12-9,4-6 player Stoller, Addison Morrison, Cattlin Frederick, Shay Weimman, Carie Hales, Grace Good, Alexis Concus, Carie Totals Tot	2nd: ii Duffe, e. Valpa	f f 8 8 8 8 8 8 8 8 8 8 8 8 8 8 8 8 8 8	Total FG-FGA 4-10 0-1 4-10 6-13 6-10 1-3 1-3 0-0 0-1 0-2 0-0 22-53 29.4% 18.2% Maxey Nome.	3-Ptr FG-FGA 3-3 0-1 2-7 3-9 6-9 0-0 0-2 0-0 0-1 0-2 0-0	5-5 0-0 5-5 0-0 2-2 0-0 0-0 1-2 0-2 1-2 0-0 14-18	Off 2 0 1 0 2 0 0 0 0 1 0 2 8 40x	5 6 4 3 2 1 1 0 4 2 0 3 3 31 6-12 4-6	15 7 6 5 3 4 1 1 0 4 3 0 5 3 9	PF 3 1 4 2 1 0 0 1 1 3 1 0 16 (6.0%), (4.7%)	16 0 15 15 20 2 2 1 0 1 0	A 2 0 8 2 0 0 0 1 3 1 0 17	TO 3 2 2 0 3 0 1 0 0 2 1 0 3 17	Blk 0 2 0 1 0 0 0 0 0 0 0 0 0 0 0 0 0 0 0 0	Stil 3 2 1 3 0 1 0 0 0 0 11	Min 32 22 28 36 30 2 10 2 18 18 2 200 Deathsi Rebound
# 2 0 5 5 5 6 2 3 4 3 4 4 6 6 6 6 6 6 6 6 6 6 6 6 6 6 6	paraiso 72 - 12-9,4-6 paraiso 72 - 12-9,4-6 paraiso 72 - 12-9,4-6 Player Stoller, Addison Morrison, Cattlin Frederick, Slay Weinman, Carte Hales, Grace Meredith, Maya VanKempen, Cara Cowan, Alexis Pitts, Ilysse Ellenson, Ella MacKay Zacker, Zoe Team Totals Totals Totals Totals Totals Line Total Line Line VanDires, Johnson, Johnson Line Lindow VanDyles, Line	2nd: ii Duffe, e. Valpa	f f 8 8 8 8 8 8 8 8 8 8 8 8 8 8 8 8 8 8	Total FG-FGA 4-10 0-1 4-10 6-13 6-10 1-3 1-3 0-0 0-1 0-2 0-0 22-53 29.4% 18.2% Maxey Nome.	3-Ptr FG-FGA 3-3 0-1 2-7 3-9 6-9 0-0 0-2 0-0 0-1 0-2 0-0 14-34 2nd 6-10 6-8	5-5 0-0 5-5 0-0 2-2 0-0 0-0 1-2 0-2 1-2 0-0 14-18	Off 2 0 1 0 2 0 0 0 0 1 0 2 8 40x	Def 5 6 4 3 2 1 1 0 4 2 0 3 3 31 6-12	ds Tot 7 6 5 3 4 1 1 0 4 3 0 5 3 9	PF 3 1 4 2 1 0 0 1 3 1 0 0 16 (6.7%) (6.7%)	16 0 15 15 20 2 2 1 0 1 0 72	A 2 0 8 2 0 0 0 1 3 1 0 0 17 14 14 14 14 14	TO 3 2 2 0 3 0 1 1 0 0 2 1 1 0 3 3 17	Blk 0 2 0 1 0 0 0 0 0 3 41.5%	Std 3 2 1 3 0 0 1 1 0 0 0 0 11 1	Min 32 22 28 36 30 2 2 100 2 18 18 2 2000 Deadbas Rebsons 3
# 2 0 5 5 5 5 0 2 3 4 3 4	Player Stoller, Addison Morrison, Caitlin Frederick, Shay Weinman, Carie Hales, Grace Mercedith, Mayara Cowan, Alexis Filts, Ilysse Ellenson, Ella MacKay Zacker, Zoe Team MacKay Zacker, Zoe Team Totals Line 160, 151 151 151 151 151 151 151 151	2nd: ii Duffe, e. Valpa	f f 8 8 8 8 8 8 8 8 8 8 8 8 8 8 8 8 8 8	Total FG-FGA 4-10 0-1 4-10 6-13 6-10 1-3 1-3 0-0 0-1 0-2 0-0 0-2 0-0 Maxey None.	3-Ptr FG-FGA 3-3 0-1 2-7 3-9 6-9 0-0 0-2 0-0 0-1 10-2 0-0 14-34	5-5 0-0 5-5 0-0 2-2 0-0 0-0 1-2 0-2 1-2 0-0 14-18	Off 2 0 1 0 2 0 0 0 0 1 0 2 8 40x	5 6 4 3 2 1 1 0 4 2 0 3 3 31 6-12 4-6	ds Tot 7 6 5 3 4 1 1 0 4 3 0 5 3 9	PF 3 1 4 2 1 0 0 1 1 3 1 0 0 166.0%	16 0 15 15 20 2 2 1 0 1 0	A 2 0 8 2 0 0 0 1 3 1 0 0 17 14 14 14 14 14 14 14 14 14 14 14 14 14	TO 3 2 2 0 3 0 1 0 2 1 0 3 17	Blk 0 2 0 1 0 0 0 0 0 3 41.5%	Std 3 2 1 3 0 1 0 0 1 1 1 1 1 1 1 1 1 1 1 1 1 1	Min 32 22 28 36 30 2 10 2 218 18 2 200 Deadbal Rebound

2019-20 Valpo Basketball Valparaiso Combined Team Statistics (as of Feb 06, 2020) All games

RECORD:	OVERALL	HOME	AWAY	NEUTRAL
ALL GAMES	12-9	6-4	6-4	0-1
CONFERENCE	4-6	2-4	2-2	0-0
NON-CONFERENCE	8-3	4-0	4-2	0-1

					Total		3-Poi	nt	F-Thro	W		Rebou	ınds									
##	Player	gp-gs	min	avg	fg-fga	fg%	3fg-fga	3fg%	ft-fta	ft%	off	def	tot	avg	pf	dq	а	to	blk	stl	pts	avg
25	Hales, Grace	21-21	656	31.2	89-178	.500	41-98	.418	48-52	.923	17	55	72	3.4	32	0	11	25	2	16	267	12.7
12	Stoller, Addison	21-21	607	28.9	71-185	.384	22-49	.449	76-93	.817	40	73	113	5.4	67	2	46	67	8	35	240	11.4
15	Weinman, Carie	21-21	629	30.0	78-188	.415	34-104	.327	11-14	.786	6	51	57	2.7	41	1	33	22	10	41	201	9.6
05	Frederick, Shay	21-21	617	29.4	64-162	.395	30-88	.341	40-49	.816	2	50	52	2.5	38	1	94	53	0	35	198	9.4
01	White, Grace	18-0	352	19.6	41-109	.376	16-49	.327	30-39	.769	21	60	81	4.5	46	2	32	48	12	20	128	7.1
40	Morrison, Caitlin	21-21	454	21.6	50-124	.403	18-68	.265	21-27	.778	9	51	60	2.9	56	1	12	31	27	29	139	6.6
11	Profitt, Marlee	15-0	183	12.2	36-53	.679	5-12	.417	9-20	.450	13	29	42	2.8	19	0	7	12	5	1	86	5.7
13	Ellenson, Ella	19-0	183	9.6	18-51	.353	8-26	.308	10-16	.625	8	16	24	1.3	54	3	6	11	8	5	54	2.8
04	Pitts, Ilysse	20-0	283	14.2	14-48	.292	3-21	.143	15-22	.682	5	34	39	2.0	43	1	37	40	1	22	46	2.3
02	VanKempen, Cara	15-0	157	10.5	11-33	.333	7-27	.259	2-2	1.000	1	21	22	1.5	21	0	5	7	3	5	31	2.1
00	Meredith, Maya	13-0	69	5.3	6-13	.462	1-4	.250	5-7	.714	1	6	7	0.5	4	0	4	7	1	6	18	1.4
24	MacKay Zacker, Zoe	9-0	27	3.0	2-4	.500	0-1	.000	2-2	1.000	0	0	0	0.0	3	0	0	1	0	2	6	0.7
03	Cowan, Alexis	3-0	8	2.7	0-0	.000	0-0	.000	2-4	.500	0	0	0	0.0	1	0	1	1	1	1	2	0.7
	Team										27	38	65					31				
	Total	21	4225		480-1148	.418	185-547	.338	271-347	.781	150	484	634	30.2	425	11	288	356	78	218	1416	67.4
	Opponents	21	4225		477-1186	.402	124-436	.284	305-454	.672	276	531	807	38.4	358	-	259	407	70	165	1383	65.9

TEAM STATISTICS	VALPO	OPP
SCORING	1416	1383
Points per game	67.4	65.9
Scoring margin	+1.6	-
FIELD GOALS-ATT	480-1148	477-1186
Field goal pct	.418	.402
3 POINT FG-ATT	185-547	124-436
3-point FG pct	.338	.284
3-pt FG made per game	8.8	5.9
FREE THROWS-ATT	271-347	305-454
Free throw pct	.781	.672
F-Throws made per game	12.9	14.5
REBOUNDS	634	807
Rebounds per game	30.2	38.4
Rebounding margin	-8.2	-
ASSISTS	288	259
Assists per game	13.7	12.3
TURNOVERS	356	407
Turnovers per game	17.0	19.4
Turnover margin	+2.4	-
Assist/turnover ratio	0.8	0.6
STEALS	218	165
Steals per game	10.4	7.9
BLOCKS	78	70
Blocks per game	3.7	3.3
ATTENDANCE	3732	19174
Home games-Avg/Game	10-373	10-1732
Neutral site-Avg/Game	-	1-1857

Score by Periods	1st	2nd	3rd	4th	OT	Totals
Valparaiso	364	310	336	391	15	1416
Opponents	364	308	354	347	10	1383

	Date	Opponent		Score	Att.
	11/10/19	vs Ohio St.	L	38-89	1857
	11/15/19	at North Dakota St.	W	66-54	766
	11/17/19	at North Dakota	L	63-65	1582
	11/21/19	at Northwestern	L	48-69	678
	11/24/19	BOWLING GREEN	Wot	95-90	382
	11/27/19	at Toledo	W	61-54	3319
	12/05/19	at Detroit Mercy	W	77-58	4574
	12/15/19	UIC	W	63-37	302
	12/17/19	MOREHEAD ST.	W	55-53	274
	12/28/19	CHICAGO ST.	W	95-49	273
	12/30/19	at Eastern III.	W	78-66	451
*	01/03/20	SOUTHERN ILL.	L	51-67	406
*	01/05/20	MISSOURI ST.	L	68-81	431
*	01/10/20	at Indiana St.	W	75-56	1334
*	01/12/20	at Evansville	W	88-66	286
*	01/17/20	ILLINOIS ST.	L	60-72	412
*	01/19/20	BRADLEY	L	61-75	444
*	01/24/20	LOYOLA CHICAGO	W	66-64	461
*	01/31/20	at Drake	L	66-87	2789
*	02/02/20	at UNI	L	70-77	1538
*	02/06/20	EVANSVILLE	W	72-54	347

^{* =} Conference game

2019-20 Valpo Basketball Valparaiso Combined Team Statistics (as of Feb 06, 2020) Conference games only

RECORD:	OVERALL	HOME	AWAY	NEUTRAL
ALL GAMES	4-6	2-4	2-2	0-0
CONFERENCE	4-6	2-4	2-2	0-0
NON-CONFERENCE	0-0	0-0	0-0	0-0

					Total		3-Poi	nt	F-Thro	hrow		Rebou	nds									
##	Player	gp-gs	min	avg	fg-fga	fg%	3fg-fga	3fg%	ft-fta	ft%	off	def	tot	avg	pf	dq	а	to	blk	stl	pts	avg
25	Hales, Grace	10-10	321	32.1	45-83	.542	26-48	.542	16-18	.889	10	21	31	3.1	15	0	3	13	0	11	132	13.2
12	Stoller, Addison	10-10	292	29.2	35-88	.398	10-18	.556	40-45	.889	12	39	51	5.1	32	1	26	36	4	20	120	12.0
05	Frederick, Shay	10-10	301	30.1	40-91	.440	18-44	.409	17-22	.773	2	24	26	2.6	24	0	50	27	0	19	115	11.5
15	Weinman, Carie	10-10	327	32.7	45-100	.450	14-42	.333	6-7	.857	2	23	25	2.5	22	1	21	14	6	25	110	11.0
40	Morrison, Caitlin	10-10	247	24.7	31-68	.456	15-42	.357	11-14	.786	5	27	32	3.2	27	1	6	13	12	15	88	8.8
11	Profitt, Marlee	6-0	72	12.0	11-17	.647	1-2	.500	2-7	.286	5	11	16	2.7	12	0	3	6	1	0	25	4.2
01	White, Grace	7-0	123	17.6	9-37	.243	5-22	.227	6-6	1.000	5	20	25	3.6	23	1	12	17	4	6	29	4.1
13	Ellenson, Ella	9-0	74	8.2	7-20	.350	3-10	.300	5-6	.833	5	9	14	1.6	26	1	1	5	3	1	22	2.4
00	Meredith, Maya	6-0	27	4.5	4-7	.571	1-1	1.000	1-1	1.000	0	3	3	0.5	2	0	2	5	0	2	10	1.7
02	VanKempen, Cara	8-0	79	9.9	5-14	.357	3-12	.250	0-0	.000	1	8	9	1.1	9	0	2	4	1	3	13	1.6
04	Pitts, Ilysse	9-0	120	13.3	4-23	.174	0-8	.000	2-6	.333	3	10	13	1.4	17	0	17	17	1	6	10	1.1
03	Cowan, Alexis	2-0	5	2.5	0-0	.000	0-0	.000	1-2	.500	0	0	0	0.0	1	0	1	0	1	1	1	0.5
24	MacKay Zacker, Zoe	6-0	12	2.0	0-0	.000	0-0	.000	2-2	1.000	0	0	0	0.0	1	0	0	1	0	0	2	0.3
	Team										13	23	36					18				
	Total	10	2000		236-548	.431	96-249	.386	109-136	.801	63	218	281	28.1	211	5	144	176	33	109	677	67.7
	Opponents	10	2000		237-542	.437	69-215	.321	156-222	.703	114	249	363	36.3	167	-	145	198	39	83	699	69.9

TEAM STATISTICS	VALPO	OPP
SCORING	677	699
Points per game	67.7	69.9
Scoring margin	-2.2	-
FIELD GOALS-ATT	236-548	237-542
Field goal pct	.431	.437
3 POINT FG-ATT	96-249	69-215
3-point FG pct	.386	.321
3-pt FG made per game	9.6	6.9
FREE THROWS-ATT	109-136	156-222
Free throw pct	.801	.703
F-Throws made per game	10.9	15.6
REBOUNDS	281	363
Rebounds per game	28.1	36.3
Rebounding margin	-8.2	-
ASSISTS	144	145
Assists per game	14.4	14.5
TURNOVERS	176	198
Turnovers per game	17.6	19.8
Turnover margin	+2.2	-
Assist/turnover ratio	0.8	0.7
STEALS	109	83
Steals per game	10.9	8.3
BLOCKS	33	39
Blocks per game	3.3	3.9
ATTENDANCE	2501	5947
Home games-Avg/Game	6-417	4-1487
Neutral site-Avg/Game	-	0-0

Score by Periods	1st	2nd	3rd	4th	Totals
Valparaiso	176	132	162	207	677
Opponents	183	156	173	187	699

	Date	Opponent		Score	Att.
*	01/03/20	SOUTHERN ILL.	L	51-67	406
*	01/05/20	MISSOURI ST.	L	68-81	431
*	01/10/20	at Indiana St.	W	75-56	1334
*	01/12/20	at Evansville	W	88-66	286
*	01/17/20	ILLINOIS ST.	L	60-72	412
*	01/19/20	BRADLEY	L	61-75	444
*	01/24/20	LOYOLA CHICAGO	W	66-64	461
*	01/31/20	at Drake	L	66-87	2789
*	02/02/20	at UNI	L	70-77	1538
*	02/06/20	EVANSVILLE	W	72-54	347

^{* =} Conference game

2019-20 Valpo Basketball Valparaiso Team Game-by-Game (as of Feb 06, 2020) All games

TEAM STATISTICS

				Total		3-Point	ers	Free throws			Rebou	nds								
Opponent	Date	Score		fg-fga	pct	3fg-fga	pct	ft-fta	pct	off	def	tot	avg	pf	а	t/o	blk	stl	pts	avg
vs Ohio St.	11/10/19	38-89	L	12-52	.231	2-25	.080	12-18	.667	5	17	22	22.0	13	5	25	2	9	38	38.0
at North Dakota St.	11/15/19	66-54	W	21-55	.382	10-30	.333	14-18	.778	6	21	27	24.5	24	9	8	5	9	66	52.0
at North Dakota	11/17/19	63-65	L	18-54	.333	7-25	.280	20-28	.714	9	24	33	27.3	19	6	20	2	13	63	55.7
at Northwestern	11/21/19	48-69	L	16-46	.348	6-25	.240	10-14	.714	6	26	32	28.5	19	14	20	4	6	48	53.8
BOWLING GREEN	11/24/19	95-90	Wot	29-66	.439	10-33	.303	27-32	.844	11	27	38	30.4	31	16	15	3	6	95	62.0
at Toledo	11/27/19	61-54	W	21-45	.467	10-23	.435	9-12	.750	4	28	32	30.7	19	13	16	2	8	61	61.8
at Detroit Mercy	12/05/19	77-58	W	26-57	.456	10-29	.345	15-18	.833	12	19	31	30.7	13	15	17	6	12	77	64.0
UIC	12/15/19	63-37	W	22-58	.379	9-35	.257	10-13	.769	8	27	35	31.3	22	16	18	5	18	63	63.9
MOREHEAD ST.	12/17/19	55-53	W	20-48	.417	2-17	.118	13-15	.867	5	19	24	30.4	17	13	15	4	11	55	62.9
CHICAGO ST.	12/28/19	95-49	W	34-63	.540	10-24	.417	17-26	.654	10	29	39	31.3	23	17	10	9	13	95	66.1
at Eastern III.	12/30/19	78-66	W	25-56	.446	13-32	.406	15-17	.882	11	29	40	32.1	14	20	16	3	4	78	67.2
SOUTHERN ILL.	01/03/20	51-67	L	15-48	.313	6-17	.353	15-20	.750	5	21	26	31.6	23	10	17	5	12	51	65.8
MISSOURI ST.	01/05/20	68-81	L	24-52	.462	14-22	.636	6-8	.750	5	18	23	30.9	25	13	21	3	11	68	66.0
at Indiana St.	01/10/20	75-56	W	29-51	.569	7-16	.438	10-14	.714	9	21	30	30.9	22	15	19	3	10	75	66.6
at Evansville	01/12/20	88-66	W	30-52	.577	14-29	.483	14-18	.778	3	23	26	30.5	20	21	22	3	21	88	68.1
ILLINOIS ST.	01/17/20	60-72	L	22-58	.379	10-31	.323	6-7	.857	5	21	26	30.3	19	12	14	3	8	60	67.6
BRADLEY	01/19/20	61-75	L	23-59	.390	4-22	.182	11-13	.846	9	16	25	29.9	23	16	17	1	11	61	67.2
LOYOLA CHICAGO	01/24/20	66-64	W	25-60	.417	8-30	.267	8-12	.667	5	28	33	30.1	24	13	14	1	7	66	67.1
at Drake	01/31/20	66-87	L	22-59	.373	9-27	.333	13-14	.929	6	16	22	29.7	19	11	19	2	9	66	67.1
at UNI	02/02/20	70-77	L	24-56	.429	10-21	.476	12-12	1.000	8	23	31	29.8	20	16	16	9	9	70	67.2
EVANSVILLE	02/06/20	72-54	W	22-53	.415	14-34	.412	14-18	.778	8	31	39	30.2	16	17	17	3	11	72	67.4
Valparaiso		1416		480-1148	.418	185-547	.338	271-347	.781	150	484	634	30.2	425	288	356	78	218	1416	67.4
Opponents		1383		477-1186	.402	124-436	.284	305-454	.672	276	531	807	38.4	358	259	407	70	165	1383	65.9

Games played: 21 Points/game: 67.4 FG Pct: 41.8 3FG Pct: 33.8 FT Pct: 78.1 Rebounds/game: 30.2 Assists/game: 13.7 Turnovers/game: 17.0 Assist/turnover ratio: 0.8 Steals/game: 10.4 Blocks/game: 3.7

2019-20 Valpo Basketball Valparaiso Points-Rebounds-Assists (as of Feb 06, 2020) All games

				00	01	02	03	04	05	11
Opponent	Date	Score		MEREDITH,M	WHITE,GRAC	VANKEMPEN,	COWAN,ALEX	PITTS,ILYS	FREDERICK,	PROFITT,MA
vs Ohio St.	11/10/19	38-89	L	2-1-0	7-5-1	0-0-0	1-0-0	4-0-0	1-4-3	0-1-0
at North Dakota St.	11/15/19	66-54	W	0-0-0	8-1-2	DNP	DNP	0-3-1	7-4-4	DNP
at North Dakota	11/17/19	63-65	L	DNP	5-7-1	DNP	DNP	5-2-2	2-2-2	DNP
at Northwestern	11/21/19	48-69	L	0-1-0	15-2-1	0-1-1	DNP	3-3-4	6-6-1	10-3-0
BOWLING GREEN	11/24/19	95-90	W	0-0-1	6-8-1	9-4-1	DNP	3-3-2	21-1-6	3-0-1
at Toledo	11/27/19	61-54	W	DNP	9-8-1	0-0-0	DNP	7-5-1	6-3-7	4-3-0
at Detroit Mercy	12/05/19	77-58	W	2-0-0	8-4-2	2-2-0	DNP	0-1-2	13-1-5	5-1-2
UIC	12/15/19	63-37	W	2-1-0	3-2-1	0-5-0	DNP	2-0-1	15-2-3	7-5-0
MOREHEAD ST.	12/17/19	55-53	W	DNP	7-3-1	DNP	DNP	0-0-2	1-3-8	8-3-0
CHICAGO ST.	12/28/19	95-49	W	2-1-1	11-6-2	7-1-1	DNP	7-4-2	5-0-0	17-8-1
at Eastern III.	12/30/19	78-66	W	DNP	20-10-7	DNP	DNP	5-5-3	6-0-5	7-2-0
SOUTHERN ILL.	01/03/20	51-67	L	DNP	10-5-1	DNP	DNP	2-2-2	2-1-3	2-1-1
MISSOURI ST.	01/05/20	68-81	L	0-0-0	0-4-0	DNP	DNP	2-0-1	10-4-3	5-2-0
at Indiana St.	01/10/20	75-56	W	3-0-0	4-4-3	2-1-0	DNP	2-1-2	13-3-5	7-5-2
at Evansville	01/12/20	88-66	W	0-0-2	0-0-2	6-4-1	DNP	2-2-5	18-0-5	6-4-0
ILLINOIS ST.	01/17/20	60-72	L	DNP	3-4-0	0-0-0	DNP	2-1-1	12-0-5	2-1-0
BRADLEY	01/19/20	61-75	L	DNP	9-4-4	0-1-0	DNP	0-0-0	7-0-7	3-3-0
LOYOLA CHICAGO	01/24/20	66-64	W	0-1-0	3-4-2	3-0-0	DNP	DNP	21-6-5	DNP
at Drake	01/31/20	66-87	L	5-1-0	DNP	0-2-1	0-0-0	0-1-1	6-3-2	DNP
at UNI	02/02/20	70-77	L	DNP	DNP	0-0-0	DNP	0-2-2	11-4-7	DNP
EVANSVILLE	02/06/20	72-54	W	2-1-0	DNP	2-1-0	1-0-1	0-4-3	15-5-8	DNP
0	D. C.	0		12	13	15	24	25	40	
Opponent vs Ohio St.	Date 11/10/19	Score 38-89		STOLLER,AD 11-6-1	ELLENSON,E	WEINMAN,CA	MACKAY ZAC DNP	HALES,GRAC	MORRISON,C 3-3-0	•
at North Dakota St.	11/10/19	66-54	L W	21-3-1	4-0-0 3-2-0	0-1-0 6-3-0	DNP	5-1-0 14-9-1	3-3-0 7-0-0	
at North Dakota	11/13/19	63-65		23-9-1	6-0-0	6-2-0	DNP	10-4-0	6-6-0	
at Northwestern	11/17/19	48-69	L	4-6-4	0-0-0	4-2-0	DNP	3-0-1	3-2-1	
BOWLING GREEN	11/21/19	95-90	W	7-6-0	3-2-1	18-4-1	DNP	21-7-2	4-0-0	
at Toledo	11/24/19	61-54	W	3-6-2	3-0-0	20-2-1	DNP	7-1-1	2-4-0	
at Detroit Mercy	12/05/19	77-58	W	13-7-2	3-3-0	8-4-1	2-0-0	17-4-0	4-2-1	
UIC	12/05/19	63-37	W	5-6-3	2-0-1	8-2-4	0-0-0	13-2-2	6-6-1	
MOREHEAD ST.	12/13/19	55-53	W	18-4-1	2-0-1	8-1-1	DNP	8-4-0	3-1-0	
CHICAGO ST.	12/17/19	95-49	W	7-4-3	6-2-2	8-4-3	2-0-0	12-3-0	11-2-2	
at Eastern III.	12/20/19	78-66		8-5-2	DNP	5-7-1	DNP	25-6-1	2-2-1	
SOUTHERN ILL.	01/03/20	51-67			0-3-0	8-0-3	DNP	9-2-0	5-2-0	
MISSOURI ST.	01/05/20	68-81	L		3-1-0	5-1-5	DNP	17-3-0	13-1-1	
at Indiana St.	01/03/20	75-56	W	16-5-2	0-2-0	9-4-0	0-0-0	14-1-1	5-1-0	
at Evansville					10-0-0	19-3-1	0-0-0	12-3-1	7-3-1	
at Evalisville	01/12/20	88-66		∪-4- J		10-0-1	0-0-0	12-0-1	1-0-1	
ILLINOIS ST	01/12/20	88-66 60-72					DND	8-2-0	8-1-1	
	01/17/20	60-72	L	13-4-3	DNP	12-4-2	DNP	8-2-0 13-3-0	8-4-1 15-5-0	
BRADLEY	01/17/20 01/19/20	60-72 61-75	L L	13-4-3 4-4-2	DNP 2-0-0	12-4-2 8-2-3	DNP	13-3-0	15-5-0	
BRADLEY LOYOLA CHICAGO	01/17/20 01/19/20 01/24/20	60-72 61-75 66-64	L L W	13-4-3 4-4-2 11-8-4	DNP 2-0-0 0-2-0	12-4-2 8-2-3 6-2-0	DNP 0-0-0	13-3-0 9-4-0	15-5-0 13-3-2	
ILLINOIS ST. BRADLEY LOYOLA CHICAGO at Drake	01/17/20 01/19/20 01/24/20 01/31/20	60-72 61-75 66-64 66-87	L W L	13-4-3 4-4-2 11-8-4 13-2-3	DNP 2-0-0 0-2-0 6-3-0	12-4-2 8-2-3 6-2-0 9-2-3	DNP 0-0-0 2-0-0	13-3-0 9-4-0 15-3-1	15-5-0 13-3-2 10-3-0	
BRADLEY LOYOLA CHICAGO	01/17/20 01/19/20 01/24/20	60-72 61-75 66-64	L W L	13-4-3 4-4-2 11-8-4	DNP 2-0-0 0-2-0	12-4-2 8-2-3 6-2-0	DNP 0-0-0	13-3-0 9-4-0	15-5-0 13-3-2	

2019-20 Valpo Basketball Valparaiso Game-by-Game Highs (as of Feb 06, 2020) All games

Opponent	Date	Score	Points	Rebounds	Assists	Steals	Blocked shots
vs Ohio St.	11/10/19	38-89	11-Stoller, Addison	6-Stoller, Addison	3-Frederick, Shay	2-Frederick, Shay Stoller, Addison Morrison, Caitlin	1-White, Grace Morrison, Caitlin
at North Dakota St.	11/15/19	66-54	21-Stoller, Addison	9-Hales, Grace	4-Frederick, Shay	3-Frederick, Shay	1-Morrison, Caitlin White, Grace Ellenson, Ella Weinman, Carie Stoller, Addison
at North Dakota	11/17/19	63-65	23-Stoller, Addison	9-Stoller, Addison	2-Frederick, Shay Pitts, llysse	4-Frederick, Shay	1-Morrison, Caitlin Stoller, Addison
at Northwestern	11/21/19	48-69	15-White, Grace	6-Stoller, Addison Frederick, Shay	4-Stoller, Addison Pitts, llysse	3-Pitts, Ilysse	2-Morrison, Caitlin
BOWLING GREEN	11/24/19	95-90	21-Frederick, Shay Hales, Grace	8-White, Grace	6-Frederick, Shay	2-Stoller, Addison	1-Morrison, Caitlin VanKempen, Cara Ellenson, Ella
at Toledo	11/27/19	61-54	20-Weinman, Carie	8-White, Grace	7-Frederick, Shay	3-Stoller, Addison	2-Hales, Grace
at Detroit Mercy	12/05/19	77-58	17-Hales, Grace	7-Stoller, Addison	5-Frederick, Shay	4-White, Grace	3-Ellenson, Ella
UIC	12/15/19	63-37	15-Frederick, Shay	6-Stoller, Addison Morrison, Caitlin	4-Weinman, Carie	5-Pitts, Ilysse	2-Stoller, Addison
MOREHEAD ST.	12/17/19	55-53	18-Stoller, Addison	4-Hales, Grace Stoller, Addison	8-Frederick, Shay	4-Weinman, Carie	2-White, Grace
CHICAGO ST.	12/28/19	95-49	17-Profitt, Marlee	8-Profitt, Marlee	3-Stoller, Addison Weinman, Carie	4-Morrison, Caitlin	6-Morrison, Caitlin
at Eastern III.	12/30/19	78-66	25-Hales, Grace	10-White, Grace	7-White, Grace	2-White, Grace	2-White, Grace
SOUTHERN ILL.	01/03/20	51-67	13-Stoller, Addison	5-White, Grace	3-Weinman, Carie Frederick, Shay	4-Stoller, Addison	2-White, Grace Ellenson, Ella
MISSOURI ST.	01/05/20	68-81	17-Hales, Grace	6-Stoller, Addison	5-Weinman, Carie	5-Frederick, Shay	1-Weinman, Carie Morrison, Caitlin Stoller, Addison
at Indiana St.	01/10/20	75-56	16-Stoller, Addison	5-Profitt, Marlee Stoller, Addison	5-Frederick, Shay	3-Stoller, Addison	2-White, Grace
at Evansville	01/12/20	88-66	19-Weinman, Carie	4-VanKempen, Cara Stoller, Addison Profitt, Marlee	5-Frederick, Shay Pitts, llysse	6-Weinman, Carie Frederick, Shay	1-Profitt, Marlee Weinman, Carie Pitts, llysse
ILLINOIS ST.	01/17/20	60-72	13-Stoller, Addison	4-Morrison, Caitlin White, Grace Weinman, Carie Stoller, Addison	5-Frederick, Shay	4-Weinman, Carie	2-Morrison, Caitlin
BRADLEY	01/19/20	61-75	15-Morrison, Caitlin	5-Morrison, Caitlin	7-Frederick, Shay	3-White, Grace	1-VanKempen, Cara
LOYOLA CHICAGO	01/24/20	66-64	21-Frederick, Shay	8-Stoller, Addison	5-Frederick, Shay	3-Morrison, Caitlin Stoller, Addison	1-Ellenson, Ella
at Drake	01/31/20	66-87	15-Hales, Grace	3-Ellenson, Ella Frederick, Shay Hales, Grace Morrison, Caitlin	3-Stoller, Addison Weinman, Carie	4-Weinman, Carie	1-Cowan, Alexis Stoller, Addison
at UNI	02/02/20	70-77	19-Weinman, Carie	7-Stoller, Addison	7-Frederick, Shay	3-Hales, Grace	6-Morrison, Caitlin
EVANSVILLE	02/06/20	72-54	20-Hales, Grace	7-Stoller, Addison	8-Frederick, Shay	3-Stoller, Addison Weinman, Carie	2-Morrison, Caitlin

2019-20 Valpo Basketball Valparaiso Team Game-by-Game Comparison (as of Feb 06, 2020) All games

Opponent	1st	2nd	Score	Mar	Total FG	FG Pct	3-Pointers	3FG Pct	Free Throws	FT Pct	Rebo	unds	Assist	T/Over	Block	Steal	Fouls
Ohio St.	22/40	16/49	38-89	(51)	12-52/35-67	.231/.522	2-25/8-24	.080/.333	12-18/11-16	.667/.688	22/38	(16)	5/15	25/18	2/4	9/11	13/17
North Dakota St.	26/23	40/31	66-54	+12	21-55/18-48	.382/.375	10-30/0-14	.333/.000	14-18/18-25	.778/.720	27/45	(18)	9/4	8/22	5/3	9/1	24/21
North Dakota	36/34	27/31	63-65	(2)	18-54/19-58	.333/.328	7-25/8-27	.280/.296	20-28/19-25	.714/.760	33/43	(10)	6/12	20/21	2/3	13/8	19/18
Northwestern	18/35	30/34	48-69	(21)	16-46/24-64	.348/.375	6-25/8-21	.240/.381	10-14/13-20	.714/.650	32/42	(10)	14/20	20/11	4/3	6/10	19/14
BOWLING GREEN	30/40	50/40	95-90	+5	29-66/29-67	.439/.433	10-33/11-26	.303/.423	27-32/21-35	.844/.600	38/45	(7)	16/15	15/16	3/2	6/4	31/28
Toledo	33/34	28/20	61-54	+7	21-45/20-61	.467/.328	10-23/4-27	.435/.148	9-12/10-18	.750/.556	32/38	(6)	13/8	16/13	2/1	8/8	19/13
Detroit Mercy	44/34	33/24	77-58	+19	26-57/23-54	.456/.426	10-29/5-23	.345/.217	15-18/7-11	.833/.636	31/33	(2)	15/10	17/25	6/2	12/7	13/15
UIC	35/17	28/20	63-37	+26	22-58/12-45	.379/.267	9-35/0-7	.257/.000	10-13/13-28	.769/.464	35/43	(8)	16/6	18/29	5/5	18/7	22/17
MOREHEAD ST.	31/25	24/28	55-53	+2	20-48/19-49	.417/.388	2-17/4-21	.118/.190	13-15/11-14	.867/.786	24/35	(11)	13/8	15/22	4/5	11/8	17/19
CHICAGO ST.	47/19	48/30	95-49	+46	34-63/17-68	.540/.250	10-24/0-8	.417/.000	17-26/15-25	.654/.600	39/51	(12)	17/6	10/23	9/1	13/6	23/18
Eastern III.	44/32	34/34	78-66	+12	25-56/24-63	.446/.381	13-32/7-23	.406/.304	15-17/11-15	.882/.733	40/31	+9	20/10	16/9	3/2	4/12	14/11
SOUTHERN ILL.	33/40	18/27	51-67	(16)	15-48/22-57	.313/.386	6-17/5-24	.353/.208	15-20/18-29	.750/.621	26/46	(20)	10/13	17/17	5/7	12/8	23/18
MISSOURI ST.	23/41	45/40	68-81	(13)	24-52/24-53	.462/.453	14-22/5-14	.636/.357	6-8/28-36	.750/.778	23/35	(12)	13/14	21/16	3/2	11/14	25/15
Indiana St.	39/24	36/32	75-56	+19	29-51/18-47	.569/.383	7-16/3-11	.438/.273	10-14/17-25	.714/.680	30/27	+3	15/7	19/22	3/0	10/11	22/14
Evansville	50/31	38/35	88-66	+22	30-52/20-57	.577/.351	14-29/6-26	.483/.231	14-18/20-28	.778/.714	26/37	(11)	21/9	22/27	3/4	21/10	20/17
ILLINOIS ST.	24/37	36/35	60-72	(12)	22-58/27-58	.379/.466	10-31/9-27	.323/.333	6-7/9-11	.857/.818	26/41	(15)	12/17	14/18	3/3	8/6	19/13
BRADLEY	29/33	32/42	61-75	(14)	23-59/26-45	.390/.578	4-22/5-14	.182/.357	11-13/18-24	.846/.750	25/31	(6)	16/13	17/20	1/8	11/8	23/14
LOYOLA CHICAGO	19/27	47/37	66-64	+2	25-60/23-52	.417/.442	8-30/4-17	.267/.235	8-12/14-27	.667/.519	33/36	(3)	13/11	14/17	1/4	7/6	24/20
Drake	34/41	32/46	66-87	(21)	22-59/33-55	.373/.600	9-27/9-17	.333/.529	13-14/12-14	.929/.857	22/36	(14)	11/31	19/24	2/4	9/10	19/17
UNI	25/31	45/46	70-77	(7)	24-56/25-62	.429/.403	10-21/13-30	.476/.433	12-12/14-15	1000/.933	31/39	(8)	16/16	16/17	9/3	9/5	20/18
EVANSVILLE	32/34	40/20	72-54	+18	22-53/19-56	.415/.339	14-34/10-35	.412/.286	14-18/6-13	.778/.462	39/35	+4	17/14	17/20	3/4	11/5	16/21

Note: Game totals are displayed in the format TEAM/OPPONENT for each category

Individual Career History

					Cowan, Alexis														
			Total		3-Point		F-Throw	s		Rebou	unds	1							Scoring
Season	gp-gs	min/avg	fg-fga	pct	fg-fga	pct	ft-fta	pct	off	def	tot	avg	pf	fo	ast	to	blk	stl	pts avg
2017-18* 2019-20	17-2 3-0	306/18.0 8/2.7	22-63 0-0	.349	4-18 0-0	.222	23-39 2-4	.590 .500	24 0	23 0	47 0	2.8	29 1	1 0	12 1	17 1	4 1	17 1	71 4.2 2 0.7
TOTAL	3-0	8/2.7	0-0	.000	0-0	.000	2- 4 2-4	.500	0	0	0	0.0	1	0	1	1	1	1	2 0.7
All*	20-2	314/15.7	22-63	.349	4-18	.222	25-43	.581	24	23	47	2.4	30	1	13	18	5	18	73 3.7
* Statistics f	rom prior	team/school																	
							Ellenson	, Ella											
		1	Total	1	3-Point	1	F-Throw	s		Rebou	unds	- 1						- 1	Scoring
Season	gp-gs	min/avg	fg-fga	pct	fg-fga	pct	ft-fta	pct	off	def	tot	avg	pf	fo	ast	to	blk	stl	pts avg
2017-18	30-0	262/8.7	31-75	.413	1-2	.500	36-43	.837	29	55	84	2.8	51	0	5	19	10	7	99 3.3
2018-19 2019-20	32-29 19-0	656/20.5 183/9.6	71-194 18-51	.366 .353	28-86 8-26	.326	29-43 10-16	.674 .625	24 8	86 16	110 24	3.4 1.3	129 54	14 3	18 6	58 11	38 8	25 5	199 6.2 54 2.8
TOTAL	81-29	1101/13.6	120-320	.375	37-114	.325	75-102	.735	61	157	218	2.7	234	17	29	88	56	37	352 4.3
	Frederick, Shay																		
			Total		3-Point		F-Throw	s		Rebou	unds	1						- 1	Scoring
Season	gp-gs	min/avg	fg-fga	pct	fg-fga	pct	ft-fta	pct	off	def	tot	avg	pf	fo	ast	to	blk	stl	pts avg
2018-19 2019-20	32-13 21-21	942/29.4 617/29.4	81-223 64-162	.363 .395	51-154 30-88	.331	40-49 40-49	.816 .816	10 2	65 50	75 52	2.3	49 38	2 1	106 94	53 53	1	49 35	253 7.9 198 9.4
TOTAL	53-34	1559/29.4	145-385	.377	81-242	.335	80-98	.816	12	115	127	2.4	87	3	200	106	1	84	451 8.5
	Hales, Grace																		
		1	Total	1	3-Point		F-Throw	s		Rebou	unds							- 1	Scoring
Season	gp-gs	min/avg	fg-fga	pct	fg-fga	pct	ft-fta	pct	off	def	tot	avg	pf	fo	ast	to	blk	stl	pts avg
2016-17	31-1	515/16.6	51-147	.347	22-76	.289	48-59	.814	21	36	57	1.8	63	1	16	29	4	12	172 5.5
2017-18 2018-19	31-1 32-27	695/22.4 1011/31.6	80-195 115-267	.410 .431	43-112 46-122	.384	44-51 73-85	.863 .859	28 25	61 83	89 108	2.9 3.4	62 88	1 3	12 24	13 56	2 5	7 22	247 8.0 349 10.9
2019-20	21-21	656/31.2	89-178	.500	41-98	.418	48-52	.923	17	55	72	3.4	32	0	11	25	2	16	267 12.7
TOTAL	115-50	2877/25.0	335-787	.426	152-408	.373	213-247	.862	91	235	326	2.8	245	5	63	123	13	57	1035 9.0
						ŀ	Conieczny	, Nicol	е										
			Total		3-Point		F-Throw	s		Rebou	unds								Scoring
Season 2017-18	gp-gs 30-22	min/avg 671/22.4	fg-fga 55-158	.348	fg-fga 12-44	.273	ft-fta 55-71	.775	off 4	def 40	<u>tot</u> 44	avg 1.5	pf 50	<u>fo</u> 1	ast 95	to 50		stl 23	pts avg 177 5.9
TOTAL	30-22	671/22.4	55-158	.348	12-44	.273	55-71	.775	4	40	44	1.5	50	1	95	58 58	0 0	23	177 5.9 177 5.9
						M	acKay Zac	ker, Z	oe										
		1	Total		3-Point		F-Throw	s		Rebou	unds								Scoring
Season	gp-gs	min/avg	fg-fga	pct	fg-fga	pct	ft-fta	pct	off	def	tot	avg	pf	fo	ast	to	blk	stl	pts avg
2019-20 TOTAL	9-0 9-0	27/3.0 27/3.0	2-4 2-4	.500 .500	0-1 0-1	.000		1.000 1.000	0	0	0 0	0.0	3	0	0	1 1	0	2 2	6 0.7 6 0.7
TOTAL	3-0	2170.0	2-4	.500	0-1	.0001						0.0	3	U	U	'	U	4	0 0.7
		1	.	ı	0.5.1	ı	Meredith,	D . 1	l -	1						1	Candra		
Season	gp-gs	min/avg	Total fg-fga	pct	3-Point fg-fga	pct	F-Throw ft-fta	s pct	off	Rebou def	unds tot	avg	pf	fo	ast	to	blk	stl	Scoring pts avg
2016-17	28-0	256/9.1	13-67	.194	3-20	.150	14-25	.560	6	29	35	1.3	25	0	41	49	5	8	43 1.5
2017-18	31-6	499/16.1	44-132	.333	14-54	.259	25-38	.658	3	49	52	1.7	33	1	73	49	7	20	127 4.1
2018-19 2019-20	16-0 13-0	115/7.2 69/5.3	5-30 6-13	.167 .462	2-14 1-4	.143 .250	4-6 5-7	.667 .714	2 1	15 6	17 7	1.1 0.5	17 4	0	11 4	14 7	0 1	5 6	16 1.0 18 1.4
TOTAL	88-6	939/10.7	68-242	.281	20-92	.217	48-76	.632	12	99	111	1.3	79	1	129	119	13	39	204 2.3
•		•																-	

Individual Career History

					Morrison, Caitlin														
		1	Total	- 1	3-Point		F-Throw	s		Rebo	unds	1						1	Scoring
Season	gp-gs	min/avg	fg-fga	pct	fg-fga	pct	ft-fta	pct	off	def	tot	avg	pf	fo	ast	to	blk	stl	pts avg
2016-17 2017-18	29-25 29-29	638/22.0 628/21.7	50-159 39-125	.314 .312	22-80 12-43	.275 .279	26-33 25-33	.788 .758	24 32	97 98	121 130	4.2 4.5	77 69	2 1	9 20	50 36	12 39	25 36	148 5.1 115 4.0
2019-20	21-21	454/21.6	50-124	.403	18-68	.265	21-27	.778	9	51	60	2.9	56	1	12	31	27	29	139 6.6
TOTAL	79-75	1720/21.8	139-408	.341	52-191	.272	72-93	.774	65	246	311	3.9	202	4	41	117	78	90	402 5.1
							Pitts, Ily	/sse											
			Total	- 1	3-Point		F-Throw	s		Rebo	unds								Scoring
Season	gp-gs	min/avg	fg-fga	pct	fg-fga	pct	ft-fta	pct	off	def	tot	avg	pf	fo	ast	to	blk	stl	pts avg
2018-19 2019-20	31-0 20-0	462/14.9 283/14.2	32-94 14-48	.340 .292	12-46 3-21	.261 .143	17-30 15-22	.567 .682	14 5	61 34	75 39	2.4 2.0	51 43	1 1	25 37	44 40	3 1	32 22	93 3.0 46 2.3
TOTAL	51-0	745/14.6	46-142	.324	15-67	.224	32-52	.615	19	95	114	2.2	94	2	62	84	4	54	139 2.7
							Profitt, N	larlee											
		1	Total	1	3-Point	- 1	F-Throw	s		Rebo	unds	1						- 1	Scoring
Season	gp-gs	min/avg	fg-fga	pct	fg-fga	pct	ft-fta	pct	off	def	tot	avg	pf	fo	ast	to	blk	stl	pts avg
2016-17 2017-18	2-0 28-1	8/4.0 348/12.4	0-1 37-77	.000 .481	0-0 0-0	.000	2-2 36-54	1.000	1 30	0 65	1 95	0.5	0 44	0 1	0 11	0 33	0 11	0 10	2 1.0 110 3.9
2017-16	15-0	183/12.2	36-53	.679	5-12	.417	9-20	.450	13	29	42	3.4 2.8	19	0	7	12	5	1	110 3.9 86 5.7
TOTAL	45-1	539/12.0	73-131	.557	5-12	.417	47-76	.618	44	94	138	3.1	63	1	18	45	16	11	198 4.4
			Total		3-Point		F-Throw			Rebo									Scoring
Season 2016-17	gp-gs 5-0	min/avg 52/10.4	fg-fga 6-15	.400	fg-fga 0-0	.000	<u>ft-fta</u> 6-8	.750	<u>off</u> 5	<u>def</u> 6	<u>tot</u> 11	2.2	<u>pf</u> 11	<u>fo</u> 1	ast 2	<u>to</u>	blk 0	stl 2	pts avg 18 3.6
2017-18	17-1	142/8.4	21-54	.389	0-3	.000	14-22	.636	17	16	33	1.9	22	0	3	9	1	7	56 3.3
2018-19 2019-20	32-32 21-21	925/28.9 607/28.9	138-321 71-185	.430 .384	23-79 22-49	.291 .449	109-156 76-93	.699 .817	74 40	136 73	210 113	6.6 5.4	133 67	15 2	34 46	77 67	8 8	67 35	408 12.8 240 11.4
TOTAL	75-54	1726/23.0	236-575	.410	45-131	.344	205-279	.735	136	231	367	4.9	233	18	85	157	17	111	722 9.6
						١	/anKempe	n, Car	a										
		1	Total	1	3-Point	- 1	F-Throw	s		Rebo	unds	-						- 1	Scoring
Season	gp-gs	min/avg	fg-fga	pct	fg-fga	pct	ft-fta	pct	off	def	tot	avg	pf	fo	ast	to	blk	stl	pts avg
2019-20 TOTAL	15-0 15-0	157/10.5 157/10.5	11-33 11-33	.333 .333	7-27 7-27	.259 .259		1.000	1	21 21	22 22	1.5 1.5	21 21	0	5 5	7 7	3 3	5 5	31 2.1 31 2.1
•		'		ı			Weinman	Carie	Y			•						•	
		1	Total		3-Point	ı	F-Throw	1		Rebo	ıınde	ı						ı	Scoring
Season	gp-gs	min/avg	fg-fga	pct	fg-fga	pct	ft-fta	pct	off	def	tot	avg	pf	fo	ast	to	blk	stl	pts avg
2017-18*	30-2	393/13.1	67-154	.435	40-91	.440	17-22	.773	25	39	64	2.1	49	0	31	25	4	18	191 6.4
2019-20 TOTAL	21-21 21-21	629/30.0 629/30.0	78-188 78-188	.415 .415	34-104 34-104	.327 .327	11-14 11-14	.786 .786	6 6	51 51	57 57	2.7 2.7	41 41	1 1	33 33	22 22	10 10	41 41	201 9.6 201 9.6
All*	51-23		145-342	.424	74-195	.379	28-36	.778	31	90	121	2.4	90	1	64	47	14	59	392 7.7
* Statistics fr	om prior	team/school																	
							White, G	race											
			Total		3-Point		F-Throw	s		Rebo	unds								Scoring
Season	gp-gs	min/avg	fg-fga	pct	fg-fga	pct	ft-fta	pct 640	off 16	def	tot	avg	pf 42	fo 1	ast	<u>to</u>	blk o	stl	pts avg
2017-18* 2018-19*	29-5 31-0	413/14.2 507/16.4	47-120 52-139	.392 .374	24-64 21-75	.375 .280	16-25 18-28	.640 .643	16 31	64 99	80 130	2.8 4.2	42 71	1 0	29 16	39 57	8 23	11 21	134 4.6 143 4.6
2019-20	18-0	352/19.6	41-109	.376	16-49	.327	30-39	.769	21	60	81	4.5	46	2	32	48	12	20	128 7.1
TOTAL All*	18-0 78-5	352/19.6 1272/16.3	41-109 140-368	.376 .380	16-49 61-188	.327 .324	30-39 64-92	.769 .696	21 68	60 223	81 291	4.5 3.7	46 159	2	32 77	48 144	12 43	20 52	128 7.1 405 5.2

^{*} Statistics from prior team/school