

Men's Basketball Game Notes

Contact: AARON LEAVITT Aaron.Leavitt@valpo.edu Office: 219.464.6953 Cell: 219.476.6680 www.valpoathletics.com

Valpo Sports Media Relations Athletics-Recreation Center 1009 Union Street Valparaiso IN 46383

2014-15 Schedule and Results

2014-	15 Schedule and R	esuits
Date		me/Result
Nov. 6	Grand Valley State (exhibition)	W 60-52
Nov. 14	East Tennessee State	W 90-76
Nov. 16	at Missouri	L56-41
Nov. 19	IU South Bend!	W 91-55
Nov. 21	vs. Arkansas-Pine Bluff #	W 59-46
Nov. 23	vs. Maine #	W 93-70
Nov. 28	vs. Drake!	W 66-46
Nov. 29	vs. Murray State!	W 93-58
Nov. 30	vs. Portland!	W 70-55
Dec. 3	at Eastern Kentucky	W 72-66
Dec. 6	New Mexico	L 63-46
Dec. 10	Trinity International	W 79-54
Dec. 13	Ball State	7:05 p.m.
Dec. 20	at IPFW	6 p.m.
Dec. 21	Goshen	1:35 p.m.
Dec. 29	at James Madison	6 p.m.
Jan. 2	at Oakland *	6 p.m.
Jan. 4	Youngstown State *	1:35 p.m.
Jan. 8	UIC*	7:05 p.m.
Jan. 10	Cleveland State *	7:05 p.m.
Jan. 17	at Wright State *	6 p.m.
Jan. 20	at Youngstown State *	6 p.m.
Jan. 23	at Green Bay *	8 p.m.
Jan. 26	Milwaukee *	7:05 p.m.
Jan. 31	at UIC *	3 p.m.
Feb. 4	Detroit *	7:05 p.m.
Feb. 8	Oakland *	1:35 p.m.
Feb. 13	Green Bay *	TBD
Feb. 15	at Milwaukee *	1 p.m.
Feb. 21	Wright State *	7:05 p.m.
Feb. 25	at Detroit *	6 p.m.
Feb. 27	at Cleveland State *	9 p.m.
Mar. 3-10	Horizon League Championship	

All times Central.

Home games in bold and played at Athletics-Recreation Center.

- !—Challenge in Music City (Campus sites/Nashville, Tenn.) #- Central Michigan Tournament (Mt. Pleasant, Mich.)
 - * indicates Horizon League game

Valparaiso (9-2, 0-0 Horizon)

Game #12 - Saturday, December 13 - 7:05 p.m. Ball State (3-3, 0-0 MAC)

Athletics-Recreation Center (5,000) - Valparaiso, Ind.

Next Up in Crusader Basketball: Valparaiso looks to earn its tenth win of the season Saturday night as the Crusaders host in-state foe Ball State at the ARC. The game closes out a three-game homestand for Valpo and is the squad's seventh contest in the last 16 days.

Last Time Out: Valparaiso improved to 9-2 on the season Wednesday night at the ARC, as all ten Crusaders who dressed played at least 14 minutes in Valpo's 79-54 victory over Trinity International. All ten players scored at least four points, with a quartet of Crusaders finishing in double figures - led by 15 points from Tevonn Walker.

Following the Crusaders: *Audio* - Valpo Sports Network (WVUR, 95.1 FM, Valparaiso; WEFM, 95.9 FM, Michigan City; WJOB, 1230 AM, Hammond) - Todd Ickow (PxP) and David Huseman (Color)

Video - Horizon League Network/ESPN3.com

Links for the audio and video, as well as live stats, will be available at ValpoAthletics.com.

Head Coach Bryce Drew: Bryce Drew (75-38) is in his fourth season at the helm of the Crusader men's basketball program in 2014-15. In his first three years, Drew led Valpo to 66 victories and postseason berths in each of his three seasons. The 2012 HL Coach of the Year, Drew ascended to the head coaching position on May 17, 2011 after spending six seasons as an assistant and associate head coach with the Crusaders.

Series Notes: One of the Crusaders' most common opponents in program history, Wednesday will mark the 61st all-time meeting on the hardwood between Valparaiso and Ball State. The Cardinals own a narrow 31-29 advantage in the all-time series, but the series is tilted 12-4 in BSU's favor since Valpo joined Division I. The Crusaders have won three of the last four meetings, however, including a 69-50 win last season in Muncie. In that contest, Valpo held Ball State to 26.9% shooting from the field.



@ ValpoBasketball #ValpoGameday #GoValpo



Valpo Men's Basketball



Men's Basketball Game Notes

Contact: AARON LEAVITT Aaron.Leavitt@valpo.edu Office: 219.464.6953 Cell: 219.476.6680 www.valpoathletics.com

Valpo Sports Media Relations Athletics-Recreation Center 1009 Union Street Valparaiso IN 46383

@ValpoBasketball...

- ...and the @HorizonLeague
- @ValpoBasketball has been picked to finish in fourth place in the league standings in 2014-15 in preseason polling.
- The Crusaders have not finished worse than their preseason projection in the last four years.
- Sophomore Alec Peters was the lone underclassman on the preseason #HLMBB First Team All-League squad.
- ...looking back at last year
- @ValpoBasketball won 18 games and finished in fourth place in the #HLMBB regular season.
- The Crusaders advanced to the postseason for the fourth straight year, falling in the first round of the CIT to Columbia.
- Lavonte Dority was a First Team All-League selection and also earned All-Region honors.
- Alec Peters and Lexus Williams were both named to the league's All-Freshman Team.

...notes from Trinity International

- Valpo played ten players in the win over TIU, all ten of whom played between 14 and 24 minutes and all scored at least four points.
- The Crusaders overcame a deficit of more than three points in a win for the first time this year.
- Four players finished in double figures, led by 15 points from Tevonn Walker off the bench.
- Valpo ended the night with ten blocked shots and 11 steals just the second time in the last 15 years it has reached double figures in both in the same game.
- The ten blocks were the most by a Crusader team since registering ten rejections at UIC on Feb. 1 last season.
- The Crusaders limited Trinity International to 28.8% shooting.
- The win was the 28th consecutive victory for Valparaiso in regular season play over non-Division I opponents.

...looking ahead

- @ValpoBasketball takes next week off for final exams before returning to action Saturday night at IPFW.
- It will be a quick turnaround for the Crusaders, as after returning from Fort Wayne, they face off against Goshen at the ARC on Sunday afternoon.

...at the ARC

- @ValpoBasketball has 14 regular season home games scheduled for the ARC in 2014-15. #ValpoGameday
- The Crusaders posted a 12-6 mark at the ARC last season, and are now 3-1 at home this year.
- Over the last 20+ years, @ValpoBasketball owns a 238-57 (.807) record on its home court.
- A win on Saturday would clinch a winning record in regular season non-league play at the ARC for the eighth straight year.

@BallStateMBB

- Ball State enters Saturday night's game with a 3-3 record this season, most recently beating Indiana State at home, 70-63.

- The Cardinals have alternated wins and losses this year winning all three of their home games, but dropping all three on the road.
- Ball State is one of the nation's youngest teams, ranking 337th nationally (15th from bottom) in Ken Pomeroy's experience metric.
- The Cardinals are averaging 75.7 ppg this year, led by 15.0 ppg from Zavier Turner and 14.7 ppg from Sean Sellers.
- BSU is connecting at a 42.3% clip from downtown through six games, with its top four shooters all hitting at least 42%.

Looking For Double Figures

- @ValpoBasketball is trying to become one of the nation's first teams to reach ten wins this season.
- As of Thursday's games, Kentucky was the lone ten-win team in the nation, while the Crusaders were one of 12 with nine victories.
- If Valpo wins Saturday, it will reach ten victories earlier than any other team in program history.
- The 2007-08 squad earned its tenth win on Dec. 15, the only team in program history to hit the mark before Christmas.

Great Start

- @ValpoBasketball is still enjoying one of its best starts since the move to Division I.
- The Crusaders are 9-2 through 11 games, just the third time since the move to D-I they have at least nine wins in their first 11.
- Valpo started 10-1 through 11 games in the 2007-08 season, and was also 9-2 in 1996-97.
- Valpo won seven games in a row to set its longest winning streak under Bryce Drew [won six in a row twice in 2012-13].

You're Hot Then You're Cold

- There's been little in between for @ValpoBasketball from behind the 3-point line so far this season.
- Four times, the Crusaders have connected on better than 50% from deep, but four times, they have been below 30% from downtown.
- Valpo has shot just .136 and .154 from 3-point range the last two games, its worst back-to-back shooting performances from deep since Feb. 24-26, 2011.

Hitting the Glass

- Valpo enjoyed a 44-33 edge on the boards over TIU last time out, its sixth advantage of at least +10 on the glass this season.
- By contrast, the Crusaders have only been outrebounded on two occasions their only two losses of the year.
- Valpo leads #HLMBB in rebounding margin (+8.2) by more than five boards, and also paces the circuit in both offensive and defensive rebounding percentage.

Peters Stands Out

- Sophomore Alec Peters was named #HLMBB Player of the Week by College Sports Madness for a second straight week after his MVP performance at the Challenge in Music City.
- Peters averaged 18.7 points and 5.7 rebounds in the Crusaders' three wins, hitting 53.8% from the field and 10-of-17 from 3-point range.
- Peters claimed his first career Player of the Week honor from the Horizon League office the previous week, also earning CSM honors.
- Peters averaged 21.3 ppg and 6.0 rpg that week while shooting 69.7% (23-of-33) from the floor and 50% (7-of-14) from 3-point range.



Men's Basketball Game Notes

Contact: AARON LEAVITT Aaron.Leavitt@valpo.edu Office: 219.464.6953 Cell: 219.476.6680 www.valpoathletics.com Valpo Sports Media Relations Athletics-Recreation Center 1009 Union Street Valparaiso IN 46383

Horizon League Standings

(through games of Dec. 8)

,	Horizon		Overall	
<u>Team</u>	$\underline{\mathbf{W-L}}$	Pct.	$\underline{\mathbf{W-L}}$	Pct.
Valparaiso	0-0	.000	9-2	.818
Green Bay	0-0	.000	6-2	.750
Detroit	0-0	.000	6-3	.667
Youngstown State	e 0 - 0	.000	7-4	.636
Wright State	0-0	.000	6-4	.600
Cleveland State	0-0	.000	4-4	.500
Oakland	0-0	.000	4-5	.444
Milwaukee	0-0	.000	4-6	.400
UIC	0-0	.000	3-7	.300

Around the Horizon League

Saturday, Dec. 13

Wichita State at Detroit, 11 a.m.

Drake at Green Bay, 1 p.m.

Cleveland State at Bowling Green, 3 p.m.

Youngstown State at Texas A&M, 4 p.m.

Ball State at Valparaiso, 7:05 p.m.

Sunday, Dec. 14

Montana at Milwaukee, 5 p.m. Miami (Ohio) at Wright State, 6 p.m. Oakland at Michigan State, 7 p.m.

Monday, Dec. 15

Mt. Vernon Nazarene at Cleveland State, 6 p.m. UT-Martin at UIC, 7 p.m.

Tuesday, Dec. 16

Oakland at Arizona, 9 p.m.

Wednesday, Dec. 17

Kennesaw State at Youngstown State, 6 p.m. Detroit at UCF, 6:30 p.m. Morehead State at Green Bay, 7 p.m. UIC at SMU, 7 p.m.

Thursday, Dec. 18

Cleveland State at Virginia, 6 p.m. Wright State at Western Carolina, 6 p.m.

Friday, Dec. 19

Wilberforce at Youngstown State, 12:30 p.m.

- Peters ranks fifth in #HLMBB in scoring (17.4 ppg) and ranks among the top six in four other categories as well.
- Peters' three 30-point games since the start of last season is the most over that stretch by any current #HLMBB player.

Vashil and His Block Party

- Senior Vashil Fernandez registered four blocked shots last time out in the win over TIU, giving him 29 on the year and 101 for his career.
- Fernandez moved past Ryan Broekhoff (100) for fourth place on the Crusaders' all-time blocked shots list.
- Next up for Fernandez is Kikas Gomes, who tallied 111 blocks over his four-year career.
- Led by Fernandez, the Crusaders are averaging 4.9 bpg this year, just off their record-setting 5.1 bpg pace from last season.

Going Advanced

- Valpo's offense has averaged at least a point per possession in all but two games this year the Crusaders' losses at Missouri and vs. New Mexico.
- Defensively, the Crusaders have surrendered less than a point per possession in every game but Eastern Kentucky.
- Alec Peters ranks ninth nationally in Offensive Rating among players who use at least 24% of their team's possessions.
- Peters also ranks among the top-40 nationally in both true shooting pct. and effective field goal pct.
- Vashil Fernandez currently sits 15th nationally in block percentage.

Big Wins

- The win at Eastern Kentucky was Valpo's first of the season that didn't come by at least 13 points.
- There wasn't much drama down the stretch of that game, as the closest the Colonels got was five points with ten seconds to play.
- The 59-46 UAPB win was the previous closest of the year for Valpo, but even that was a 21-point game in the final minutes.
- The Crusaders won six consecutive games by double figures, the first time they have achieved that since a streak in the middle of the 2005-06 season.

Who's Back This Season

- @ ValpoBasketball returns just seven letterwinners from its 2013-14 team, returning 48.3% of scoring and 56.8% of rebounding.
- Leading the returness is preseason First Team All-League selection Alec Peters (12.7 ppg, 4.8 rpg).
- Jubril Adekoya (5.8 ppg, 53.7% FG%) and Vashil Fernandez (58 blocks last year, fourth-most in program history) also are returning starters.
- Sophomore Lexus Williams returns as well, but is expected to miss the entire season.

Media Relations Information

Requests to cover home men's basketball games should be made through Aaron Leavitt, Assistant Director of Athletics for Media Relations, by contacting 219.464.6953 or Aaron.Leavitt@valpo.edu . Press row seating is available at the ARC for working media only. Updated statistics and notes from both schools will be available in the media room.

During the week, all player and coach interview requests should be directed to Aaron Leavitt. Media planning to attend practice should call ahead to confirm practice time. Game-day interviews prior to the contest are not permitted. Coach Drew and requested players will be available following the game in the media room.



Men's Basketball Game Notes

Contact: AARON LEAVITT Aaron.Leavitt@valpo.edu Office: 219.464.6953 Cell: 219.476.6680 www.valpoathletics.com Valpo Sports Media Relations Athletics-Recreation Center 1009 Union Street Valparaiso IN 46383

Lots of New Faces

- Nearly half of the @ValpoBasketball roster (6 of 14 players) is new to the program this season.
- Five players are eligible for the first time this season, including Charlotte transfer E. Victor Nickerson, who sat out at Valpo last year.
- Darien Walker came to Valpo from junior college, while Max Joseph, David Skara and Tevonn Walker are all true freshmen.
- Shane Hammink (LSU) and Chandler Levingston Simon (UMKC) both transferred to Valpo last off-season and have to sit out this year.

The International Flavor

- This year's squad continues the international pipeline that @ValpoBasketball has cultivated over the past two decades.
- The Crusaders boast five international players on this year's roster from four different countries.
- Represented are Canada (Joseph, T. Walker), Croatia (Skara), Jamaica (Fernandez) and Netherlands (Hammink).
- The duo from Canada mark the first Canadian players in program history.
- Over the past two decades, @ValpoBasketball has welcomed 31 international players from 18 different countries.
- Crusader signee Daniel Relvao is from Portugal and will become the first Portugese player in program history when he joins in 2015-16.

In the Crusaders' Future

- Daniel Relvao and Derrik Smits have both signed NLIs to join @ValpoBasketball as freshmen for the 2015-16 campaign.
- Relvao (6'9", 235 lbs.) hails from Coimbra, Portugal and currently plays prep ball at Mountain Mission [Va.] School.
- Relvao averaged 8.2 ppg, 5.2 rpg and 3.3 bpg for Portugal last summer in Division B of the FIBA U18 World Championship.
- Smits (7'0", 230 lbs.) will join Valpo from Zionsville [Ind.] H.S., where he averaged in double figures last season & also posted 3.6 rpg and 1.8 bpg.
- Smits is the son of former Indiana Pacers star center Rik Smits.

Bryce Drew

- Bryce Drew is in his fourth season as head coach of @ ValpoBasketball and is in his tenth season overall on the coaching staff.
- Last season, Drew led the Crusaders to 18 wins and their fourth straight postseason berth.
- In 2012-13, Drew guided Valpo to its second straight regular season title, its first tournament title and a school record 26 wins.
- Drew was named #HLMBB Coach of the Year in 2011-12 in his first season as head coach 22 wins and #HLMBB regular season title.
- Drew was the first Crusader men's basketball Coach of the Year since 2001-02, when dad Homer won the honor in the Mid-Con.
- Prior to coaching, Drew spent seven seasons playing professionally, including six seasons in the NBA.
- Drew was a two-time Mid-Con MVP in his playing days with Valparaiso, helping the team to three NCAA tournament appearances.
- Drew hit "The Shot", a buzzer-beating 3-pointer in the first round of the 1998 NCAA tournament, to lift the Crusaders over Ole Miss. "The Shot" was named one of the top-35 All-Time Madness Moments
- "The Shot" was named one of the top-35 All-Time Madness Moments by the NCAA as part of the celebration of 75 Years of March Madness.

#DrewFamilyDynasty

- Bryce is the third member of the Drew family to serve as head coach of @ValpoBasketball.
- Father Homer was head coach from 1988-2002, and then returned to lead Valpo from 2003-11.
- Brother Scott (current head coach of @BaylorMBB) led the Crusaders during the 2002-03 season after nine seasons as an assistant under Homer.
- A Drew has been at the helm of the Crusaders for the last 26 years. #DrewFamilyDynasty
- The Drew family has combined to lead @ValpoBasketball to 466 victories and 12 postseason appearances. #DrewFamilyDynasty
- Overall, the trio of Drews owns 949 collegiate victories over a combined 45+ seasons of head coaching. #DrewFamilyDynasty

#CoachesWhoCanPlay

- @ ValpoBasketball boasts one of the nation's highest-scoring staffs, as a trio of coaches combined for 4,211 points during their D-I careers.
- Head coach Bryce Drew scored 2,142 points during his four-year career with the Crusaders.
- Assistant coach Roger Powell Jr. tallied 1,178 points during his four-year career with Illinois.
- Assistant coach Matt Lottich poured in 891 points over his fouryear career at Stanford.
- Assistant coach Luke Gore also played collegiately at NAIA Bethel [Tenn.] College.

Alec Peters

- Peters matched his career high with seven 3-pointers, leading all scorers with 21 points and grabbing seven rebounds at EKU.
- Peters was named MVP of the Challenge in Music City and named #HLMBB Player of the Week by College Sports Madness.
- Peters scored 26 points and grabbed eight rebounds in the win over Murray State, and scored 20 points in the win over Portland.
- Peters was named to the All-Tournament Team at CMU and was named #HLMBB Player of the Week.
- Peters set a new career high with 31 points (9-13 FG, 4-6 3PT, 9-10 FT) in the win over Maine.
- Peters is one of just three Crusaders with three 30+ point games in their careers in the last two decades.
- Peters tied for game-high honors with 27 points in the season-opening win over ETSU, going 9-of-15 from the floor.
- Peters was a preseason First Team All-League selection after earning All-Freshman team honors last year as a rookie.
- Peters averaged 12.7 ppg and 4.8 rpg last year, becoming the highest-scoring Valpo freshman since 1998-99.
- A four-time #HLMBB Freshman of the Week, Peters also grabbed the most rebounds by a Valpo freshman since 1999-2000.
- Peters paced the Crusaders in scoring in eight of the season's final ten games.

Vashil Fernandez

- Fernandez registered ten points, six rebounds and four blocks last time out in the win over TIU, moving into fourth on Valpo's block chart.
- Fernandez was a perfect 6-of-6 from the field for 12 points and six rebounds in the win at EKU.



Men's Basketball Game Notes

Contact: AARON LEAVITT Aaron.Leavitt@valpo.edu Office: 219.464.6953 Cell: 219.476.6680 www.valpoathletics.com

Valpo Sports Media Relations Athletics-Recreation Center 1009 Union Street Valparaiso IN 46383

- Fernandez was named to the All-Tournament Team at CMU.
- Fernandez was one off his career high with six blocked shots and also scored six points and grabbed six rebounds in the win over Maine.
- Fernandez recorded 11 points, seven rebounds and five blocks in the win over UAPB.
- Fernandez registered his third career double-double in the win versus IUSB, scoring 13 points and pulling down ten rebounds.
- Fernandez averaged 4.3 points and 5.1 rebounds per game as a junior, and blocked 58 shots fourth-most in a season in Valpo history.
- Fernandez averaged 2.4 blocks/game in league play, second-most in the Horizon League.
- Fernandez matched the program record for blocks in a game with seven rejections last year at UIC.
- Fernandez set new career bests last season with 14 points (Murray State) and 14 rebounds (at East Tennessee State).
- Fernandez spent the summer of 2014 playing for the Jamaican national team at FIBA Centrobasket.

Keith Carter

- Carter scored 12 points and pulled down a career-high seven rebounds last time out in the win over TIU.
- Carter matched a career best with four steals against New Mexico.
- Carter matched his career high with seven assists and scored nine second-half points in the win at EKU.
- Carter scored 15 points on 5-of-8 shooting in the victory over Drake and recorded a career-high four steals the next night versus Murray State.
- Carter handed out a career-best seven assists in the win over UAPB.
- Carter appeared in each of the final 22 games of the 2013-14 season after becoming eligible, averaging 5.7 ppg and 2.3 apg.
- Carter connected at a 40% clip from 3-point range in his first year as a Crusader.
- Carter scored in double figures three times last year, including a career-best 19 points in come-from-behind win over UIC.
- Carter handed out at least four assists on six occasions, including a season-best six assists against Youngstown State.
- Carter, a former Illinois Mr. Basketball runner-up, came to Valpo after spending the first half of his freshman year at Saint Louis.

Jubril Adekoya

- Adekoya scored six points and grabbed five rebounds versus Drake, and pulled down seven boards the next day against Murray State.
- Adekoya came off the bench for the first time this season against UAPB, registering seven points and seven rebounds.
- Adekoya tallied eight points and grabbed six rebounds in each of Valpo's first two wins of the season.
- Adekoya appeared in all 34 games as a rookie for Valpo in 2013-14, starting 24 times and averaging 5.8 points and 3.4 rebounds per game.
- Adekoya shot at a 63.6% clip from inside the 3-point line last year.
- Adekoya led the Crusaders in rebounding four times and scored in double figures on seven occasions.
- Adekoya scored a season-high 13 points at Youngstown State and pulled down a season-best nine rebounds at Detroit.

David Chadwick

- Chadwick posted four points and three rebounds last time out vs. TIU.
- Chadwick made both his field goal attempts, including a 3-pointer, en route to seven points in five minutes in the win over Murray State.
- Chadwick made his first career start as a Crusader in the win over IUSB, playing 19 minutes and grabbing four rebounds.
- Chadwick appeared in 12 games last season in his first season playing for the Crusaders, scoring career-best 14 points vs. Cincinnati Christian.
- Chadwick appeared in 52 games over his first two collegiate seasons at Rice.

Nick Davidson

- Davidson made his first career start last time out, scoring four points.
- Davidson grabbed a pair of rebounds in the victory over Drake.
- Davidson hit a pair of second-half 3-pointers in the win over Maine.
- Davidson saw 11 minutes off the bench versus IUSB, scoring three points and tallying a pair of steals.
- Davidson appeared in 14 games off the bench as a freshman, going for seven points and five assists in a win over Cincinnati Christian.
- Davidson was the area Player of the Year following his senior year at Andrean [Ind.] H.S.

E. Victor Nickerson

- Nickerson scored seven points in the win over Murray State and went 4-of-5 for eight points in the victory against Portland.
- Nickerson handed out a game-high four assists in the win over Maine.
- Nickerson paced Valpo with 12 points (4-5 FG, 3-3 FT) off the bench at Missouri.
- Nickerson sat out last season after transferring to Valpo from Charlotte.
- Nickerson appeared in 60 games for Charlotte over his first two years, starting 15 times as a sophomore.
- Nickerson was an Honorable Mention All-State selection as a senior in HS, helping lead Norcross to Georgia 5A state title.

Max Joseph

- Joseph scored seven points, grabbed four rebounds and came up with four steals last time out in the win over Trinity International.
- Joseph tallied three points, four rebounds and three assists in the victory over IUSB.
- Joseph was a RSEQ Second Team All-Star in his senior season at Vanier College.
- Joseph earned First Team All-Star honors at the national tournament, helping lead Vanier to a berth in the bronze medal match.

David Skara

- Skara made his first career start last time out against TIU, tallying 11 points and four boards.
- Skara led all players with nine rebounds in 20 minutes of action in the win at EKU.
- Skara reached double figures for the fourth time this season in the win over Murray State, scoring ten points in 18 minutes.
- Skara scored ten second-half points off the bench in the win over Maine.
- Skara led all players with 17 points (6-9 FG) and also handed out six assists without committing a turnover in the win over IUSB.



Men's Basketball Game Notes

Contact: AARON LEAVITT Aaron.Leavitt@valpo.edu Office: 219.464.6953 Cell: 219.476.6680 www.valpoathletics.com

Valpo Sports Media Relations Athletics-Recreation Center 1009 Union Street Valparaiso IN 46383

- Skara scored in double figures off the bench in the season opener vs. ETSU, going for 11 points and five rebounds in just 15 minutes.
- Skara spent last season at Midwest Elite Prep (Ind.) Academy, averaging 16 points and eight rebounds per game for the Warriors.
- Skara represented Croatia at the 2012 FIBA U17 World Championship, helping team to the bronze medal he appeared in four games, recording ten points and five rebounds in a win over South Korea.

Darien Walker

- Walker was named to the All-Tournament Team at the Challenge in Music City after scoring in double figures all three games.
- Walker scored a game-high 19 points (7-14 FG) against Drake.
- Walker added 18 points (7-10 FG, 4-5 3PT) in the win over Murray State and scored 13 points in the clinching win over Portland.
- Walker made his first two Crusader starts at Central Michigan, scoring 11 points in just 21 minutes in the win over Maine.
- Walker scored 20 points in the season-opening win over ETSU, including 5-of-7 from 3-point range.
- Walker spent last season at John A. Logan College, where he averaged 13.4 ppg and was a First Team All-Region 24 selection.
- Walker played as a freshman at Arizona Western College, registering 11.1 ppg and 4.4 rpg.
- Walker helped Chicago powerhouse Simeon H.S. to back-to-back Illiois 4A state titles.

Tevonn Walker

- Walker led the Crusaders with 15 points off the bench last time out in the win over TIU.
- Walker registered 15 points and four rebounds in the win at Eastern Kentucky.
- Walker matched his season best with 16 points versus Maine, hitting 6-of-10 from the field and grabbing four rebounds.
- Walker registered four steals in the win against Arkansas-Pine Bluff.
- Walker made his Crusader debut in the season opener against East Tennessee State, starting and playing a team-high 32 minutes.

Val	ро	When	
Playing at home	3-1	Outrebounding opponents	9-0
Playing on the road	1-1	Outrebounded by opponents	0-2
Playing at a neutral site	5-0	ourcesumed by opponents	Ŭ -
, ,		Better FG% than opponents	9-0
Playing at night (5 p.m. or later local)	6-2	Worse FG% than opponents	0-2
Playing during the day (noon-4:59 p.m.)	2-0	···	~ _
Playing during the morning (before noon)	1-0	Better FT% than opponents	2-1
		Worse FT% than opponents	7-1
Leading at halftime	9-0	······································	
Tied at halftime	0-0	Fewer turnovers than opponents	5-1
Trailing at halftime	0-2	More turnovers than opponents	2-1
Playing overtime	0-0	T. F.	
		Scoring 80 or more points	4-0
Playing in November	7-1	Scoring 70-79 points	3-0
Playing in December	2-1	Scoring 60-69 points	1-0
Playing in January	0-0	Scoring less than 60 points	1-2
Playing in February	0-0		
Playing in March	0-0	Opponents score 80 or more points	0-0
		Opponents score 70-79 points	2-0
Playing on Sunday	2-1	Opponents score 60-69 points	1-1
Playing on Monday	0-0	Opponents score less than 60 points	6-1
Playing on Tuesday	0-0		
Playing on Wednesday	4-0	Game decided by 5 points or less	0-0
Playing on Thursday	0-0	Game decided by 6-10 points	1-0
Playing on Friday	3-0	Game decided by 11-15 points	3-1
Playing on Saturday	1-1	Game decided by more than 15 points	5-1

Superlatives

Double-Digit Scoring:

Valpo - 32. (Peters - 8; D. Walker - 6; Skara - 5; T. Walker - 5; Fernandez - 4; Carter - 3; Nickerson - 1) Opponents - 25.

Double-Digit Rebounding:

Valpo - 2. (Fernandez - 2) Opponents - 0.

Double Doubles:

Valpo - 1. (Fernandez - 1) Opponents - 0.

Dunks:

Valpo - 18. (Fernandez - 11; Skara - 2; D. Walker - 2; Adekoya - 1; Chadwick - 1; Joseph - 1) Opponents - 11.

- Walker finished with 16 points, including a perfect 8-8 from the foul line, and also handed out three assists without a turnover.
- Walker was an All-Canadian selection as a senior and ranked as high as eighth in his class nationally.
- Walker was league Player of the Year as a senior at Vanier College, leading the league and ranking 14th nationally with 20.8 ppg.

Lexus Williams

- Williams is expected to miss the entire season after suffering an offseason knee injury.
- Williams was a Horizon League All-Freshman Team selection as a rookie last year.
- Williams appeared in all 34 games for the Crusaders as a freshman, averaging 6.5 ppg and 2.4 apg.
- Williams led the team as a freshman with 35 steals.
- Williams scored in double figures eight times, including a career-best 22 points in a win at Detroit.



Men's Basketball Game Notes

Contact: AARON LEAVITT Aaron.Leavitt@valpo.edu Office: 219.464.6953 Cell: 219.476.6680 www.valpoathletics.com

Valpo Sports Media Relations Athletics-Recreation Center 1009 Union Street Valparaiso IN 46383

2014-15 Valparaiso Men's Basketball Roster

#	Name	Pos.	Ht.	Wt.	Yr.	Hometown/High School [Prev. School]
0	Keith Carter	G	6-1	185	Jr.	Maywood, Ill./Proviso East [Saint Louis]
1	E. Victor Nickerson	G/F	6-8	180	R-Jr.	Atlanta, Ga./Norcross [Charlotte]
2	Tevonn Walker	G	6-1	195	Fr.	Montreal, Quebec/Vanier College
3	Max Joseph	G	6-1	205	Fr.	Montreal, Quebec/Vanier College
5	Darien Walker	G	6-3	215	Jr.	Chicago, Ill./Simeon [John A. Logan/Arizona Western]
10	David Skara	F	6-8	215	Fr.	Zadar, Croatia/Ekonomska Skola Zadar
14	Vashil Fernandez	F	6-10	245	Sr.	Kingston, Jamaica/Princeton Day [Md.] Academy
15	Lexus Williams	G	6-0	160	So.	Chicago, Ill./Marist
22	Nick Davidson	G	6-4	195	So.	Munster, Ind./Andrean
23	Jubril Adekoya	F	6-7	230	So.	Tinley Park, Ill./Andrew
25	Alec Peters	F	6-9	225	So.	Washington, Ill./Washington
32	David Chadwick	F	6-9	220	R-Sr.	Charlotte, N.C./Hargrave Military Academy [Rice]
	Shane Hammink	G	6-7	210	Jr.*	Millingen aan de Rijn, Netherlands/Oakley College [LSU]
	Chandler Levingston Simon	F	6-7	220	So.*	Vernon Hills, Ill./Stevenson [UMKC]

^{* -} must sit out entire 2014-15 season due to NCAA transfer regulations

Coaching Staff

Head Coach: **Bryce Drew** (Valparaiso, 1998) – 4th season Assistant Coaches: **Roger Powell Jr.** – 4th season; **Luke Gore** – 13th season; **Matt Lottich** – 2nd season Director of Basketball Operations: **Will Phipps** – 4th season Strength and Conditioning Coach: **Derek Bol** – 3rd season

Pronunciation Guide

Jubril Adekoya: juh-BRILL add-uh-KOY-uh Vashil Fernandez: va-SHEEL David Skara: SCAR-uh

Tevonn Walker: tuh-VONN (first syllable sounds like the Le in LeBron)

Valpo All-Time Versus Ball State

Date	Site	W/L	Score	
Jan. 11, 1978	Muncie, Ind.	L	69-64	
Dec. 30, 1978	Valparaiso, Ind.	L	80-63	
Jan. 14, 1980	Muncie, Ind.	L	71-56	
Dec. 14, 1985	Valparaiso, Ind.	L	84-63	
Dec. 12, 1986	Muncie, Ind.	L	62-61	
Dec. 30, 1987	Muncie, Ind.	L	69-63	
Dec. 13, 1988	Valparaiso, Ind.	L	63-56	
Dec. 13, 1989	Valparaiso, Ind.	L	69-62	
Dec. 12, 1990	Muncie, Ind.	L	94-58	
Dec. 21, 1991	Mucnie, Ind.	L	67-46	
Dec. 12, 1992	Valparaiso, Ind.	W(2ot)	78-75	
Dec. 16, 2006	Muncie, Ind.	L	61-40	
Dec. 1, 2007	Valparaiso, Ind.	W	71-58	
Nov. 13, 2009	Muncie, Ind.	L	88-78	
Dec. 28, 2010	Valparaiso, Ind.	W	69-52	
Dec. 4, 2013	Muncie, Ind.	W	69-50	
(Division I only listed)				
All-time series: Ball State leads 31-29				
At V	alparaiso: Valpo lead.	s 17-10		

At Ball State: Ball State leads 21-12

Among the Horizon League Leaders

Keith Carter Assists 5th 3.7 Vashil Fernandez Blocked Shots 1 st 2.6 Alec Peters 3-Point Pct. 3rd .517 Alec Peters Free Throw Pct. 4th .833 Alec Peters 3-Pointers/Game 4th 2.7 Alec Peters Scoring 5th 17.4 Team Leaders (within top 3) Scoring Defense Scoring Margin 1 st .478 Field Goal Pct. 1 st .478 Field Goal Pct. Defense 1 st .386 Rebounding Offense 1 st .37.3 Rebounding Defense 1 st .29.1 Rebounding Margin 1 st .42.2 Blocked Shots 2 nd 4.9 Scoring Offense t-3rd 72.7 3-Point Pct. 3rd .380 3-Point Pct. Defense 3rd .325 Assists 3rd 7.1 3-Pointers Made/Game 3rd 7.5	Individual Leaders (within top 5)			
Alec Peters 3-Point Pct. 3rd .517 Alec Peters Free Throw Pct. 4th .833 Alec Peters 3-Pointers/Game 4th 2.7 Alec Peters Scoring 5th 17.4 Team Leaders (within top 3) Scoring Defense 1st 58.6 Scoring Margin 1st .478 Field Goal Pct. 1st .478 Field Goal Pct. Defense 1st .386 Rebounding Offense 1st .29.1 Rebounding Margin 1st +8.2 Blocked Shots 2nd 4.9 Scoring Offense t-3rd 72.7 3-Point Pct. 3rd .380 3-Point Pct. Defense 3rd .325 Assists 3rd 7.1	Keith Carter	Assists	5th	3.7
Alec Peters Free Throw Pct. 4th .833 Alec Peters 3-Pointers/Game 4th 2.7 Alec Peters Scoring 5th 17.4 Team Leaders (within top 3) Scoring Defense 1st 58.6 Scoring Margin 1st +14.1 Field Goal Pct. 1st .478 Field Goal Pct. Defense 1st .386 Rebounding Offense 1st 29.1 Rebounding Defense 1st 29.1 Rebounding Margin 1st +8.2 Blocked Shots 2nd 4.9 Scoring Offense t-3rd 72.7 3-Point Pct. 3rd .380 3-Point Pct. Defense 3rd .325 Assists 3rd 13.5 Steals 3rd 7.1	Vashil Fernande	z Blocked Shots	1st	2.6
Alec Peters 3-Pointers/Game 4th 2.7 Alec Peters Scoring 5th 17.4 Team Leaders (within top 3) Scoring Defense 1st 58.6 Scoring Margin 1st +14.1 Field Goal Pct. 1st .478 Field Goal Pct. Defense 1st .386 Rebounding Offense 1st 29.1 Rebounding Defense 1st 29.1 Rebounding Margin 1st +8.2 Blocked Shots 2nd 4.9 Scoring Offense t-3rd 72.7 3-Point Pct. 3rd .380 3-Point Pct. Defense 3rd .325 Assists 3rd 13.5 Steals 3rd 7.1	Alec Peters	3-Point Pct.	3rd	.517
Team Leaders (within top 3) Scoring Defense 1st 58.6 Scoring Margin 1st +14.1 Field Goal Pct. 1st .478 Field Goal Pct. Defense 1st .386 Rebounding Offense 1st 37.3 Rebounding Defense 1st 29.1 Rebounding Margin 1st +8.2 Blocked Shots 2nd 4.9 Scoring Offense t-3rd 72.7 3-Point Pct. 3rd .380 3-Point Pct. Defense 3rd .325 Assists 3rd 13.5 Steals 3rd 7.1	Alec Peters	Free Throw Pct.	4th	.833
Team Leaders (within top 3) Scoring Defense 1st 58.6 Scoring Margin 1st +14.1 Field Goal Pct. 1st .478 Field Goal Pct. Defense 1st .386 Rebounding Offense 1st 29.1 Rebounding Defense 1st 29.1 Rebounding Margin 1st +8.2 Blocked Shots 2nd 4.9 Scoring Offense t-3rd 72.7 3-Point Pct. 3rd .380 3-Point Pct. Defense 3rd .325 Assists 3rd 13.5 Steals 3rd 7.1	Alec Peters	3-Pointers/Game	4th	2.7
Scoring Defense 1st 58.6 Scoring Margin 1st +14.1 Field Goal Pct. 1st .478 Field Goal Pct. Defense 1st .386 Rebounding Offense 1st 37.3 Rebounding Defense 1st 29.1 Rebounding Margin 1st +8.2 Blocked Shots 2nd 4.9 Scoring Offense t-3rd 72.7 3-Point Pct. 3rd .380 3-Point Pct. Defense 3rd .325 Assists 3rd 13.5 Steals 3rd 7.1	Alec Peters	Scoring	5th	17.4
Scoring Defense 1st 58.6 Scoring Margin 1st +14.1 Field Goal Pct. 1st .478 Field Goal Pct. Defense 1st .386 Rebounding Offense 1st 37.3 Rebounding Defense 1st 29.1 Rebounding Margin 1st +8.2 Blocked Shots 2nd 4.9 Scoring Offense t-3rd 72.7 3-Point Pct. 3rd .380 3-Point Pct. Defense 3rd .325 Assists 3rd 13.5 Steals 3rd 7.1	T	oom I oodons (within	ton 2)	
Scoring Margin 1st +14.1 Field Goal Pct. 1st .478 Field Goal Pct. Defense 1st .386 Rebounding Offense 1st 37.3 Rebounding Defense 1st 29.1 Rebounding Margin 1st +8.2 Blocked Shots 2nd 4.9 Scoring Offense t-3rd 72.7 3-Point Pct. 3rd .380 3-Point Pct. Defense 3rd .325 Assists 3rd 13.5 Steals 3rd 7.1				50.6
Field Goal Pct. 1st .478 Field Goal Pct. Defense 1st .386 Rebounding Offense 1st 37.3 Rebounding Defense 1st 29.1 Rebounding Margin 1st +8.2 Blocked Shots 2nd 4.9 Scoring Offense t-3rd 72.7 3-Point Pct. 3rd .380 3-Point Pct. Defense 3rd .325 Assists 3rd 13.5 Steals 3rd 7.1				
Field Goal Pct. Defense 1st .386 Rebounding Offense 1st 37.3 Rebounding Defense 1st 29.1 Rebounding Margin 1st +8.2 Blocked Shots 2nd 4.9 Scoring Offense t-3rd 72.7 3-Point Pct. 3rd .380 3-Point Pct. Defense 3rd .325 Assists 3rd 13.5 Steals 3rd 7.1	Scoring Margin		1st	+14.1
Rebounding Offense 1st 37.3 Rebounding Defense 1st 29.1 Rebounding Margin 1st +8.2 Blocked Shots 2nd 4.9 Scoring Offense t-3rd 72.7 3-Point Pct. 3rd .380 3-Point Pct. Defense 3rd .325 Assists 3rd 13.5 Steals 3rd 7.1	Field Goal Pct.		1st	.478
Rebounding Defense 1st 29.1 Rebounding Margin 1st +8.2 Blocked Shots 2nd 4.9 Scoring Offense t-3rd 72.7 3-Point Pct. 3rd .380 3-Point Pct. Defense 3rd .325 Assists 3rd 13.5 Steals 3rd 7.1	Field Goal Pct. Defense		1st	.386
Rebounding Margin 1st +8.2 Blocked Shots 2nd 4.9 Scoring Offense t-3rd 72.7 3-Point Pct. 3rd .380 3-Point Pct. Defense 3rd .325 Assists 3rd 13.5 Steals 3rd 7.1	Rebounding Offense		1st	37.3
Blocked Shots 2nd 4.9 Scoring Offense t-3rd 72.7 3-Point Pct. 3rd .380 3-Point Pct. Defense 3rd .325 Assists 3rd 13.5 Steals 3rd 7.1	Rebounding Defense		1st	29.1
Scoring Offense t-3rd 72.7 3-Point Pct. 3rd .380 3-Point Pct. Defense 3rd .325 Assists 3rd 13.5 Steals 3rd 7.1	Rebounding Margin		1st	+8.2
3-Point Pct. 3rd .380 3-Point Pct. Defense 3rd .325 Assists 3rd 13.5 Steals 3rd 7.1		2nd	4.9	
3-Point Pct. Defense 3rd .325 Assists 3rd 13.5 Steals 3rd 7.1	Scoring Offense	t-3rd	72.7	
Assists 3rd 13.5 Steals 3rd 7.1	3-Point Pct.		3rd	.380
Steals 3rd 7.1	3-Point Pct. Defense		3rd	.325
	Assists	3rd	13.5	
3-Pointers Made/Game 3rd 7.5	Steals	3rd	7.1	
	3-Pointers Mad	3rd	7.5	



Men's Basketball Game Notes

Contact: AARON LEAVITT Aaron.Leavitt@valpo.edu Office: 219.464.6953 Cell: 219.476.6680 www.valpoathletics.com

Valpo Sports Media Relations Athletics-Recreation Center 1009 Union Street Valparaiso IN 46383



Bryce Drew Head Coach 4th Season 75-38 overall and at Valpo

Bryce Drew was named head coach of the Valparaiso men's basketball program in May of 2011 and enters his fourth season at the helm of the program in 2014-2015.

Valparaiso, 1998

Drew reloaded the Valpo program entering the 2013-2014 campaign, as despite returning less than 25% of the scoring from the previous year's squad, the Crusaders won 18 games and earned their fourth consecutive postseason berth - the program's 13th in the last 19 years.

Drew coached a First Team All-League and an All-District selection in Lavonte Dority, while a pair of members of the Crusaders' talented freshman class earned Horizon League All-Freshman Team accolades.

Drew guided the Crusaders to their second straight Horizon League regular season title during the 2012-2013 season and also led Valpo to its first Horizon League Championship crown, returning the Crusaders to the NCAA Tournament for the first time since 2004. Along the way, Valpo won a school-record 26 games, including a record 16 victories at the ARC and a Division I-best 10 true road victories. Drew guided four players who earned postseason honors from the Horizon League, including a pair of All-District honorees in Ryan Broekhoff and Kevin Van Wijk.

Drew led Valpo to 22 victories in his rookie season at the helm of the program, including a 14-4 mark in Horizon League play to capture the league regular season title by two games. He also guided the Crusaders to the Postseason NIT. Drew was honored as the Horizon League Coach of the Year for his efforts on the bench, while he coached two First Team All-League selections in Van Wijk and Broekhoff, the latter of whom was named the league Player of the Year and an Honorable Mention All-American.

Drew, the most decorated player in Crusader men's basketball history, spent the six seasons prior to his hiring as head coach as a member of the Valparaiso coaching staff, including the previous five years as associate head coach. Drew, who helped guide Valpo through their transition into a top-ten league in the Horizon League, became just the fourth new head coach of the Crusader men's basketball program in the last 31 years.

Drew joined the Valparaiso coaching staff prior to the 2005-2006 season, and over his six seasons on the bench as an assistant/associate helped lead the Crusaders to 102 victories. With Drew on the staff, Valpo moved into the Horizon League in 2007-2008 and returned to the postseason with a trip to the College Basketball Invitational, where it won its first-round game at Washington. In his final season as associate head coach, he helped guide the Crusaders to 23 wins and a postseason berth in the College Insider.com Tournament while receiving votes in the ESPN/USA Today Top 25 Coaches Poll for four consecutive weeks.

As a student-athlete, Drew cemented himself as the best player in Valparaiso men's basketball history. Drew, who arrived at Valpo after earning Indiana Mr. Basketball honors and being named Indiana Gatorade Player of the Year in 1994, began his career by garnering Mid-Continent Conference Newcomer of the Year and Mid-Con Tournament MVP honors as a freshman. Drew, a four time All-Conference honoree, shined during the conference tournaments, earning All-Tournament Team honors each of his four seasons and picking up three Mid-Continent Conference Tournament MVP awards. He was also twice decorated as Mid-Con Most Valuable Player, one of only four players to be so honored twice in their career. Drew's career culminated as a senior by being named a Third Team All-American by the Basketball Times.

Drew led the Crusaders to four Mid-Continent Conference regular season championships, four tournament titles and three trips to the NCAA Tournament. Drew, the career leader in points (2,142), three-point field goals (364) and assists (626) at Valpo, etched his name into the American consciousness in 1998 when he hit "The Shot" in the first round of the NCAA Tournament to beat Ole Miss. The play, in which Drew caught a tip pass from teammate Bill Jenkins off a full-court feed from Jamie Sykes, won Drew an ESPY award and gave Valpo its first NCAA Tournament win in school history, propelling the Crusaders to the Sweet Sixteen.

Drew also excelled internationally during his time on the court with the Crusaders, playing for the gold-medal winning Team USA at the World University Games in 1997. Following his collegiate career, Drew again made school history when the Houston Rockets drafted him with the 16th pick in the 1998 NBA Draft, the first time a Crusader had been chosen in the first round. Drew's NBA career lasted six seasons with the Rockets, Chicago Bulls, and Charlotte and New Orleans Hornets, with his best season coming in 2000-2001 when he started 41 games for the Bulls, averaging 6.3 points and 3.9 assists per game. A prolific shooter, Drew set a Hornet record when he connected on nine consecutive three-point attempts. He competed in the postseason twice as a pro, with Houston in 1999 and with Charlotte in 2002.

Over the course of his NBA career, Drew scored over 1,000 points and made 37% of his three-point attempts. In 1999, he was honored by the NBA with the Henry P. Iba Citizen Athlete Award for sportsmanship. Drew played alongside 12 NBA All-Stars during his time in the NBA, including three players who were named among the Top 50 NBA Players of All Time. He also played under a quintet of head coaches who have combined for five NBA Championship rings. Following his six seasons in the NBA, Drew played professionally overseas for a season, playing for Reggio Calabria (Italian Serie A) and Pamesa Valencia (Spanish Liga ACB) before returning to the States to join the Crusader coaching staff.

Drew is twice a member of the Valparaiso University Hall of Fame, as he was inducted as an individual in 2003 and as part of the 1997-1998 Sweet Sixteen team in 2009. He also has been honored as one of the 150 most influential people in Valparaiso University's 150 years.

Drew graduated from Valparaiso in 1998 with a bachelor's degree in sports management and a minor in business. He and his wife Tara reside in Valparaiso with their son, Bryson.

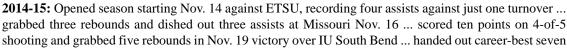


Men's Basketball Game Notes

Contact: AARON LEAVITT Aaron.Leavitt@valpo.edu Office: 219.464.6953 Cell: 219.476.6680 www.valpoathletics.com Valpo Sports Media Relations Athletics-Recreation Center 1009 Union Street Valparaiso IN 46383

#0 Keith Carter

Guard * 6'1" * 185 lbs. * Junior Maywood, III. * Proviso East [Saint Louis]





assists in win over Arkansas-Pine Bluff Nov. 21 ... posted six points, three rebounds, four assists and matched career high with three steals in victory against Maine Nov. 23 ... scored season-high 15 points in win over Drake Nov. 28, hitting 5-of-8 from the floor, including careerbest three 3-pointers ... tallied seven points, three assists and career-high four steals in victory against Murray State Nov. 29 ... handed out four assists and scored nine points in win over Portland Nov. 30. ... matched career high with seven assists in win at Eastern Kentucky Dec. 3 ... also scored nine second-half points in the winning effort against the Colonels ... tallied seven points, four rebounds, four assists and career-high tying four steals Dec. 6 against Saint Louis ... scored 12 points in just 20 minutes of action (5-7 FG) and grabbed career-best seven rebounds Dec. 10 in win over Trinity International.

2013-14: Sat out first semester due to NCAA transfer regulations ... debuted for the Crusaders Dec. 21 against Southeastern, scoring eight points and handing out five assists ... appeared in each of the season's final 22 games, averaging 5.7 points and 2.3 assists per game ... connected at a 40% rate from 3-point range on the season ... scored career-high and team-best 19 points Jan. 2 in come-from-behind win over UIC, going 7-of-8 from the field ... scored in double figures three times on the year, also posting 10 points apiece at Oakland (Jan. 4) and against Milwaukee (Jan. 18) ... also grabbed season-best five rebounds at Oakland ... tallied at least four assists on six occasions, including a season-high six helpers versus Youngstown State (Feb. 22) ... registered seven points and five assists without committing a turnover in CIT game against Columbia Mar. 18.

2012-13 (Saint Louis): Appeared in three games for the Billikens as a freshman while dealing with an injury ... scored six points in 21 minutes against Eastern Illinois and three points in 14 minutes versus USC Upstate ... also saw action against Santa Clara ... transferred to Valpo prior to the start of the spring semester.

Prep: A four-year letterwinner for the Pirates ... runner-up for Illinois Mr. Basketball 2012 ... a first-team All-State honoree from both the Associated Press and Chicago Tribune as a senior ... helped lead Proviso East to a runner-up finish in the 4A state championship and a 32-1 record during his final season ... averaged more than 20 points and five assists per game as a senior ... earned All-Conference honors his junior and sophomore seasons ... named MVP of the Proviso West Tournament his senior year after averaging more than 17 ppg during the four-game tourney ... played AAU basketball for Next Level Performance.

Personal: Keith is the son of Keith Carter Sr. and Rosalyn Martin ... major is sports management.

CAR	REER HIGHS (at Valpo)
Points	19, UIC (1/2/14)
Rebounds	7, Trinity International (12/10/14)
Assists	7, twice (M.R. 12/3/14)
Steals	4, twice (M.R. 12/6/14)
Blocks	1, five times (M.R. 12/10/14)
FG Made	7, UIC (1/2/14)
3PT Made	3, vs. Drake (11/28/14)
FT Made	4, Green Bay (1/29/14)

201	4-15 SEASON HIGHS
Points	15, vs. Drake (11/28/14)
Rebounds	7, Trinity International (12/10/14)
Assists	7, twice (M.R. 12/3/14)
Steals	4, twice (M.R. 12/6/14)
Blocks	1, twice (M.R. 12/10/14)
FG Made	5, twice (M.R. 12/10/14)
3PT Made	3, vs. Drake (11/28/14)
FT Made	2, twice (M.R. 12/3/14)






Contact: AARON LEAVITT Aaron.Leavitt@valpo.edu **Office:** 219.464.6953 **Cell:** 219.476.6680 www.valpoathletics.com

Valpo Sports Media Relations Athletics-Recreation Center 1009 Union Street Valparaiso IN 46383

#1 E. Victor Nickerson

G/F * 6'8" * 180 lbs. * Senior/Junior Atlanta, Ga. * Norcross [Charlotte]

2014-15: Debuted for Valpo against ETSU Nov. 14, playing four minutes off the bench ... led Crusaders with 12 points at Missouri Nov. 16, going 4-of-5 from the field (including a 3-pointer) and 3-of-3 from the foul line ... knocked down a 3-pointer and handed out three assists in just nine minutes in win over IU South Bend Nov. 19 ... tallied three points and four rebounds in win versus Arkansas-Pine Bluff Nov. 21 ... handed out



team-high four assists Nov. 23 in victory against Maine ... knocked down 5-of-6 from foul line in 7-point, 3-rebound effort against Murray State Nov. 29 ... went 4-of-5 from the floor for eight points in just 11 minutes of action Nov. 30 in win over Portland ... handed out three assists in Dec. 3 win at Eastern Kentucky ... recorded eight points, including perfect 4-of-4 effort from free throw line, Dec. 6 versus Saint Louis ... did not dress Dec. 10 against Trinity International (rest).

2013-14: Sat out season due to NCAA transfer regulations ... retains two seasons of eligibility.

Charlotte: Appeared in 30 games for the 49ers as a sophomore in 2012-13 ... made 15 starts ... averaged 5.8 points and 2.6 rebounds per game ... scored a career-high 18 points and grabbed a career-best nine rebounds at St. Bonaventure, one of five double-figure scoring efforts on the season ... played in 30 games as a freshman in 2011-12, averaging nearly 17 minutes per game.

Prep: A four-year letterwinner for the Blue Devils ... led Norcross to Georgia 5A state title as a senior ... an Honorable Mention All-State selection, as well as First Team All-Metro and First Team All-County honors ... led team with 15 points in state title game victory ... also helped squad to state championship as a freshman in 2008, as well as quarterfinal appearances as a sophomore and as a junior ... appeared in ESPN's Top 100 ranking of players in his class; was ranked as 17th-best small forward in the nation.

Personal: E. Victor is the son of Stephanie Nickerson ... major is digital media.

2014-15 SEASON HIGHS

 Points
 12, at Missouri (11/16/14)

 Rebounds
 4, vs. Arkansas-Pine Bluff (11/21/14)

 Assists
 4, vs. Maine (11/23/14)

 Steals
 2, vs. Drake (11/28/14)

 Blocks
 1, vs. Maine (11/23/14)

 FG Made
 4, twice (M.R. 11/30/14)

 3PT Made
 1, three times (M.R. 11/23/14)

 FT Made
 5, vs. Murray St. (11/29/14)





Contact: AARON LEAVITT Aaron.Leavitt@valpo.edu Office: 219.464.6953 Cell: 219.476.6680 www.valpoathletics.com

Valpo Sports Media Relations Athletics-Recreation Center 1009 Union Street Valparaiso IN 46383

#2 Tevonn Walker

Guard * 6'1" * 195 lbs. * Freshman Montreal, Quebec * Vanier College

2014-15: Opened Crusader career in Nov. 14 win over ETSU, playing a team-high 32 minutes ... tallied 16 points, including a perfect 8-of-8 effort from the foul line ... also grabbed four rebounds and handed out three assists ... scored six points Nov. 16 at Missouri ... tallied 10 points (4-6 FG) in just 16 minutes of action Nov. 19 in victory over IU South Bend ... recorded season-best four steals in win over Arkansas-Pine Bluff Nov. 21 ... matched season high with 16 points in just 17 minutes of action Nov. 23 in victory against Maine ... went



6-of-10 from the field in the win over the Black Bears and also grabbed four rebounds ... tallied eight points, five rebounds, three assists and three steals in Nov. 29 win over Murray State ... recorded nine points and seven rebounds in win over Portland Nov. 30 ... poured in 15 points in Dec. 3 win at Eastern Kentucky while also grabbing four boards ... tallied 15 points in 19 minutes off the bench - his first appearance as a reserve - in Dec. 10 win over Trinity International ... went 6-of-11 from the floor and registered three steals.

Prep: Most recently played for Vanier College ... one of just ten players named to the CCAA All-Canadian Team in 2013-14 ... ranked eighth in his class by Hoopstars Canada and tenth by North Pole Hoops ... named RSEQ Player of the Year last year and repeated as a member of the RSEQ First Team All-Star squad ... teamed up with fellow Crusader Max Joseph to lead 2013-14 Cheetahs to a 16-2 record in the regular season and the RSEQ league championship ... Vanier went on to win Provincial Championship as well and advanced to bronze medal match at CCAA National Championship ... led the league and ranked 14th nationally, averaging 20.8 points per game ... finished fourth in the league with 2.6 steals/game as well ... averaged 16.4 points/game, fourth-best in the league, in 2012-13 ... helped Vanier to seventh-place finish nationally in 2011-12 ... named team MVP each of his final two seasons ... previously played at Lauren Hill Academy, where he was team MVP and helped to three straight championships ... also played football, where he was an All-League running back ... played AAU for Brookwood Elite (2012-2013) and Red Rush (2009-2011).

Personal: Tevonn is the son of Alicea Walker ... major is marketing with a computer science minor.

2014-15 SEASON HIGHS

Points 16, twice (M.R. 11/23/14) Rebounds 7. vs. Portland (11/30/14) 3, East Tennessee St. (11/14/14) Assists **Steals** 4, vs. Arkansas-Pine Bluff (11/21/14) **Blocks** 1, twice (M.R. 11/29/14) FG Made 6, twice (M.R. 12/10/14) **3PT Made** 2, twice (M.R. 12/3/14) FT Made 8, East Tennessee St. (11/14/14)





Contact: AARON LEAVITT Aaron.Leavitt@valpo.edu Office: 219.464.6953 Cell: 219.476.6680 www.valpoathletics.com

Valpo Sports Media Relations Athletics-Recreation Center 1009 Union Street Valparaiso IN 46383

#3 Max Joseph

Guard * 6'1" * 205 lbs. * Freshman Montreal, Quebec * Vanier College

2014-15: Recorded three points, an assist and a steal off the bench in Crusader debut in Nov. 14 victory over ETSU ... grabbed pair of rebounds at Missouri Nov. 16 ... hit a 3-pointers and added four rebounds and three assists in Nov. 19 win over IU South Bend ... scored two points and pulled down three rebounds in win over Maine Nov. 23 ... connected on lone shot attempt in win over Drake Nov. 28 ... scored seven points in Dec. 10 win over Trinity International ... also grabbed four rebounds and came up with a game-high four steals.



Prep: Joined forces with fellow Crusader Tevonn Walker at Vanier College last year ... helped Cheetahs to a 16-2 record in the regular season and the RSEQ league championship ... Vanier went on to win Provincial Championship as well and advanced to bronze medal match at CCAA National Championship ... earned First Team All-Star honors at the national tournament ... a RSEQ Second Team All-Star ... averaged 10 points, 5.9 rebounds and 3.4 assists per game, the latter mark ranking fifth in the league ... led league in assist/turnover ratio and ranked second in free throw percentage (76.4%) ... won Provincial title as well in 2012 while at Ahuntsic and helped squad to fifth-place finish nationally ... previously played for the Parc Ex Knights ... ranked 22nd in his class nationally by North Pole Hoops ... played AAU basketball for Brookwood Elite.

Personal: Max is the son of Nadege Joseph ... undecided on major.

2014-15 SEASON HIGHS **Points** 7, Trinity International (12/10/14) 4, twice (M.R. 12/10/14) Rebounds 3, IU South Bend (11/19/14) Assists Steals 4, Trinity International (12/10/14) **Blocks** 3, Trinity International (12/10/14) FG Made **3PT Made** 1, IU South Bend (11/19/14) FT Made 3, East Tennessee St. (11/14/14)

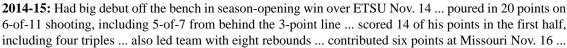




Contact: AARON LEAVITT Aaron.Leavitt@valpo.edu Office: 219.464.6953 Cell: 219.476.6680 www.valpoathletics.com Valpo Sports Media Relations Athletics-Recreation Center 1009 Union Street Valparaiso IN 46383

#5 Darien Walker

Guard * 6'3" * 215 lbs. * Junior Chicago, III. * Simeon [John A. Logan/Arizona Western]





tallied ten points and six rebounds in Nov. 19 victory over IU South Bend ... earned first starting assignment and chipped in six points in win over Arkansas-Pine Bluff Nov. 21 ... scored 11 points on 4-of-8 shooting Nov. 23 in victory against Maine ... led all players with 19 points on 7-of-14 shooting in win over Drake Nov. 28 to open the Challenge in Music City ... scored 18 points the next night (7-10 FG, 4-5 3PT) in victory over Murray State ... added 13 points and five rebounds in tournament finale Nov. 30, a victory over Portland ... named to the All-Tournament Team at the Challenge in Music City ... handed out three assists to go with four points and five rebounds Dec. 3 in win at Eastern Kentucky.

2013-14 (**John A. Logan**): A First Team All-Region 24 and First Team All-Conference selection ... ranked among team leaders, averaging 13.4 points and 5.5 rebounds per game ... shot at a 50% clip from the floor and 77.4% from the foul line ... helped team to 20-win season.

2012-13 (**Arizona Western**): Averaged 11.1 points and 4.4 rebounds per game ... helped AWC to 25 victories and a spot in the nation's top-25.

Prep: A two-year letterwinner for the Wolverines ... helped the Chicago Public League powerhouse to back-to-back Illinois class 4A state titles ... played AAU basketball for Meanstreets (2009-2010), Warriors (2008) and Chicago Hawks (2007).

Personal: Darien is the son of Felton and Ruby Walker ... major is communication.

201	4-15 SEASON HIGHS
Points	20, East Tennessee St. (11/14/14)
Rebounds	8, East Tennessee St. (11/14/14)
Assists	3, twice (M.R. 12/3/14)
Steals	2, twice (M.R. 11/30/14)
Blocks	1, twice (M.R. 12/10/14)
FG Made	7, twice (M.R. 11/29/14)
3PT Made	5, East Tennessee St. (11/14/14)
FT Made	3, East Tennessee St. (11/14/14)





Contact: AARON LEAVITT Aaron.Leavitt@valpo.edu Office: 219.464.6953 Cell: 219.476.6680 www.valpoathletics.com

Valpo Sports Media Relations Athletics-Recreation Center 1009 Union Street Valparaiso IN 46383

#10 David Skara

Forward * 6'8" * 215 lbs. * Freshman Zadar, Croatia * Ekonomska Skola Zadar

2014-15: Made Crusader debut in season opener Nov. 14 against ETSU ... poured in 11 points and five rebounds, four offensive, in 15 minutes of action off the bench ... chipped in five points Nov. 16 at Missouri ... led the Crusaders in Nov. 19 win over IU South Bend with 17 points in 25 minutes off the bench ... went 6-of-9 from the field, including a pair of 3-pointers in the win over the Titans ... also handed out a game-best six assists without committing a turnover and grabbed five rebounds ... scored ten second-half points, including



pair of 3-pointers, grabbed three rebounds and blocked two shots in Nov. 23 win over Maine ... scored 10 points (3-4 FG, 4-4 FT) in victory over Murray State Nov. 29 ... chipped in seven points and three rebounds the next day in win against Portland ... led all players with nine rebounds Dec. 3 in win at Eastern Kentucky, while also handing out three assists ... registered six points and four rebounds against Saint Louis Dec. 6 ... made first career start Dec. 10 against Trinity International, finishing with 11 points (5-8 FG), four rebounds and three assists in the win.

Prep: Attended Ekonomska Skola Zadar in Croatia ... represented Croatia at the 2012 FIBA U17 World Championship, helping team capture bronze medal ... appeared in four games at the U17 World Championship, scoring ten points and grabbing five rebounds in a win over South Korea ... played last season at Midwest Elite Prep Academy in Merrillville, averaging 16 points and eight rebounds per game for the Warriors.

Personal: David is the son of Mladen and Slavica Skara ... major is international business.

2014-15 SEASON HIGHS

Points 17, IU South Bend (11/19/14) Rebounds 9, at Eastern Kentucky (12/3/14) Assists 6, IU South Bend (11/19/14) Steals 1, six times (M.R. 12/10/14) **Blocks** 2, twice (M.R. 12/10/14) FG Made 6, IU South Bend (11/19/14) **3PT Made** 2, twice (M.R. 11/23/14) FT Made 4, twice (M.R. 11/29/14)




Men's Basketball Game Notes

Contact: AARON LEAVITT Aaron.Leavitt@valpo.edu Office: 219.464.6953 Cell: 219.476.6680 www.valpoathletics.com Valpo Sports Media Relations Athletics-Recreation Center 1009 Union Street Valparaiso IN 46383

#14 Vashil Fernandez

Center * 6'10" * 245 lbs. * Senior Kingston, Jamaica * Princeton Day [Md.] Academy

2014-15: Grabbed five rebounds and blocked a pair of shots in Nov. 14 season-opening win over ETSU ... followed with another five-rebound, two-block effort two days later at Missouri ... picked up third career double-double Nov. 19 in win over IU South Bend, tallying 13 points (4-6 FG, 5-6 FT) and 10 rebounds (six offensive) ... tied career high for free throws made and also rejected three shots against the Titans ... registered 11 points, seven rebounds and five blocks in win over Arkansas-Pine Bluff Nov. 21 ... went 3-of-4 from the field and 5-of-6 from the foul line against the Lions ... two days later, finished with six points, six rebounds, six blocked shots, and career highs with four steals and two assists in victory over Maine ... earned



spot on CMU All-Tournament Team ... scored five points and grabbed seven rebounds in Nov. 28 win against Drake ... matched season best with ten rebounds while going against one of the nation's tallest front lines Nov. 30 in victory over Portland, also blocking three shots ... was a perfect 6-of-6 from the floor, setting a new career high for field goals made, for 12 points in Dec. 3 win at Eastern Kentucky ... also grabbed six rebounds against the Colonels ... knocked down all three of his field goal attempts and four free throw attempts for ten points off the bench in Dec. 10 win over Trinity International ... also registered six rebounds and four blocked shots.

Summer of 2014: Member of Jamaican national team for the 2014 FIBA Men's Central American and Caribbean Basketball Championship (Centrobasket) ... appeared in all four games for Jamaica, grabbing eight rebounds.

2013-14: Appeared in all 34 games for the Crusaders as a junior, starting 17 times ... started 15 of Valpo's 16 Horizon League games ... averaged 4.3 points and 5.1 rebounds per game ... led Valpo in rebounding nine times ... tallied 58 blocked shots, fourth-most in a single season in Crusader history ... ranked third in the league with 1.7 blocks/game ... averaged 2.4 blocks/game within league play, second-most among Horizon League players ... shot 57.8% from the floor on the season ... registered at least three blocks on nine occasions, including a program record-tying seven rejections Jan. 25 at UIC ... opened season with career-high 14-point effort in win over Murray State (Nov. 8) ... pulled down eight rebounds Nov. 10 versus North Park ... registered first career double-double Nov. 30 versus Cincinnati Christian, tallying 11 points and 12 rebounds ... registered double-double at East Tennessee State Dec. 29, playing a career-high 31 minutes and finishing with 10 points and a career-best 14 rebounds ... eight of his 14 rebounds at ETSU came on the offensive glass ... blocked five shots and grabbed seven rebounds Jan. 10 against Wright State ... tallied eight rebounds in win over Youngstown State Feb. 22 ... shot perfect 4-for-4 from the floor for 10 points at Wright State Feb. 25 ... tallied nine points and seven rebounds, including six offensive, Mar. 18 in CIT game versus Columbia ... member of Horizon League Academic Honor Roll.

Summer of 2013: Traveled with an Athletes in Action team to New Zealand in August ... played for Jamaica in its first-ever appearance at the FIBA Americas Championship in September ... appeared in four games for Jamaica ... picked up a blocked shot in win over Argentina, the world's third-ranked team ... grabbed two rebounds against eventual champions Mexico.

2012-13: Made 27 appearances off the bench in his first year playing for the Crusaders ... scored 30 points and grabbed 38 rebounds on the season ... averaged one blocked shot per 11 minutes of playing time ... opened Crusader career with five points, including a pair of dunks, and three rebounds in win over Georgia Southern Nov. 9 ... blocked season-high four shots in front of a national TV audience against Northern Illinois Nov. 13 ... blocked two shots in win at Kent State Nov. 18 ... grabbed five rebounds at Saint Louis Dec. 2 ... set season high with six rebounds in victory over Purdue Calumet Dec. 22, a mark he would match in just 10 minutes in BracketBusters win over Eastern Kentucky Feb. 23 ... combined to go 5-of-7 from the floor, including three dunks, in wins over Milwaukee Jan. 12 and Feb. 1 ... blocked two shots apiece in back-to-back league games against Milwaukee and UIC in early February ... named to the NABC Honors Court ... member of Horizon League Academic Honor Roll.

Summer of 2012: Made his senior international debut for Jamaica at the 2012 FIBA Men's Central American and Caribbean Basketball Championship (Centrobasket) ... debuted in win over U.S. Virgin Islands, grabbing a rebound in two minutes of action ... played three minutes and pulled down a board in bronze medal win against Panama, Jamaica's top-ever finish at the tournament.

2011-12: Sat out his first season at Valparaiso.

Prep: Concluded high school career last season at Princeton Day Academy in Maryland ... came on strong later in the season, posting a double-double over the second half of the year while also registering nearly five blocks per game ... helped Princeton Day to National Christian Schools Athletics Association (NCSAA) regional title ... previously played at Calabar H.S. in Jamaica ... averaged nearly a triple-double in points, rebounds and blocked shots ... led conference during

	CAREER HIGHS	
Points	14, Murray St. (11/8/13)	1
Rebounds	14, at East Tennessee St. (12/29/13)	
Assists	2, vs. Maine (11/23/14)	١,
Steals	4, vs. Maine (11/23/14)	
Blocks	7, at UIC (2/1/14)	
FG Made	6, at Eastern Kentucky (12/3/14)	1
3PT Made]
FT Made	5, three times (M.R. 11/21/14)	

2009-2010 season in both rebounds and blocked shots ... one of the founding players of the Jamaica Basketball Academy ... academically, ranked first in class in both 2008-2009 and 2009-2010.

Personal: Vashil is the son of Sophia Green ... graduated with bachelor's degree in international business in May of 2014 ... currently pursuing master's degree in international commerce & policy.

2014	-15 SEASON HIGHS
Points	13, IU South Bend (11/19/14)
Rebounds	10, twice (M.R. 11/30/14)
Assists	2, vs. Maine (11/23/14)
Steals	4, vs. Maine (11/23/14)
Blocks	6, vs. Maine (11/23/14)
FG Made	6, at Eastern Kentucky (12/3/14)
3PT Made	
FT Made	5, twice (M.R. 11/21/14)



Men's Basketball Game Notes

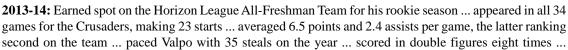
Contact: AARON LEAVITT Aaron.Leavitt@valpo.edu Office: 219.464.6953 Cell: 219.476.6680 www.valpoathletics.com

Valpo Sports Media Relations Athletics-Recreation Center 1009 Union Street Valparaiso IN 46383

#15 Lexus Williams

Guard * 6'0" * 160 lbs. * Sophomore Chicago, III. * Marist

2014-15: Expected to miss entire season due to offseason injury.





debuted with eight points in win over Murray State Nov. 8 ... earned first career start Nov. 23 versus James Madison and scored in double digits for the first time, hitting 5-of-7 from the floor for 12 points to go with season-high four steals ... played 51 minutes in triple-overtime contest against Mercer Nov. 29, scoring 15 points ... earned Horizon League Freshman of the Week honor Dec. 2 for performances against UCF (Nov. 26 - 10 points, four assists), Mercer and Cincinnati Christian (Nov. 30 - 11 points, career-high eight rebounds) ... scored 11 points in back-to-back games to kick off league play Jan. 2 against UIC and Jan. 4 at Oakland ... paced the Crusaders with a season-best 22 points in win at Detroit Jan. 15 ... hit 5-of-7 from the floor and 10-of-12 from the free throw line against the Titans ... followed with 12 points the next game versus Milwaukee Jan. 18 ... earned HL Freshman of the Week accolades for the second time Jan. 20 ... dished out season-high eight assists in win over Green Bay Jan. 29.

Prep: A four-year letterwinner for the Redhawks ... earned All-Conference honors as a senior ... led Marist to regional final during his final season after helping program capture the regional championship as a junior ... set program record for assists as a senior ... named SouthtownStar Boys Basketball Player of the Week in November of 2012 after averaging better than 26 points per game in leading Marist to the District 218 tournament title ... played AAU basketball for the D-Rose All-Stars for two years after previously playing with Ferrari.

Personal: Lexus is the son of Reggie and Annetta Williams ... major is accounting ... born May 23, 1995.

	CAREER HIGHS
Points	22, at Detroit (1/15/14)
Rebounds	8, Cincinnati Christian (11/30/13)
Assists	8, Green Bay (1/29/14)
Steals	4, twice (M.R. 11/23/13)
Blocks	1, three times (M.R. 2/1/14)
FG Made	6, Mercer (11/29/13)
3PT Made	3, twice (M.R. 1/4/14)
FT Made	10, at Detroit (1/15/14)

2014-15 SEASON HIGHS

Points Rebounds Assists Steals Blocks FG Made 3PT Made FT Made



Men's Basketball Game Notes

Contact: AARON LEAVITT Aaron.Leavitt@valpo.edu Office: 219.464.6953 Cell: 219.476.6680 www.valpoathletics.com

Valpo Sports Media Relations Athletics-Recreation Center 1009 Union Street Valparaiso IN 46383

#22 Nick Davidson

Guard * 6'4" * 195 lbs. * Sophomore Merrillville, Ind. * Andrean

2014-15: Saw 11 minutes of action in win over IU South Bend Nov. 19, hitting a 3-pointer and registering two steals ... connected on 3-pointers on back-to-back possessions in Nov. 23 win over Maine, and also added a rebound and a steal in 12 minutes of playing time ... grabbed a pair of rebounds Nov. 28 in victory against Drake ... earned first career start Dec. 10 against Trinity International, playing 19 minutes and finishing with four points, two rebounds and two assists.



2013-14: Appeared in 14 games off the bench during his freshman season ... debuted Nov. 10 against North Park with five points and three rebounds ... scored season-best seven points versus Cincinnati Christian Nov. 30, including a perfect 4-of-4 effort from the foul line ... also tallied five assists against CCU ... knocked down 3-pointer at UCF Dec. 22 ... scored four points at Cleveland State Jan. 25.

Prep: A four-year letterwinner for the 59ers ... named Player of the Year by both the NWI Times and the Post-Tribune as a senior ... helped squad capture regional title in 2013 ... First Team All-Area in each of his final two seasons ... named an Indiana Junior All-Star following his junior season ... a four-time First Team All-Conference honoree ... helped Andrean earn sectional championships in each of his four seasons ... played AAU basketball for Meanstreets Basketball, along with teammate Jubril Adekoya ... Meanstreets won a number of tournaments, including adidas Invitational and Nike Best of the Midwest Tournament.

Personal: Nick is the son of Greg Davidson and Kathy Korwek ... major is nursing.

	CAREER HIGHS
Points	7, Cincinnati Christian (11/30/13)
Rebounds	3, North Park (11/10/13)
Assists	5, Cincinnati Christian (11/30/13)
Steals	2, twice (M.R. 11/19/14)
Blocks	
FG Made	2, three times (M.R. 11/23/14)
3PT Made	2, vs. Maine (11/23/14)
FT Made	4, Cincinnati Christian (11/30/13)

201	4-15 SEASON HIGHS
Points	6, vs. Maine (11/23/14)
Rebounds	2, twice (M.R. 12/10/14)
Assists	2, Trinity International (12/10/14)
Steals	2, IU South Bend (11/19/14)
Blocks	
FG Made	2, vs. Maine (11/23/14)
3PT Made	2, vs. Maine (11/23/14)
FT Made	2, Trinity International (12/10/14)



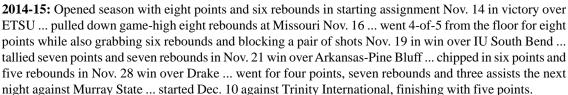



Contact: AARON LEAVITT Aaron.Leavitt@valpo.edu Office: 219.464.6953 Cell: 219.476.6680 www.valpoathletics.com

Valpo Sports Media Relations Athletics-Recreation Center 1009 Union Street Valparaiso IN 46383

#23 Jubril Adekoya

Forward * 6'7" * 230 lbs. * Sophomore Tinley Park, III. * Andrew





2013-14: Saw action in all 34 games for the Crusaders as a freshman, starting 24 times ... averaged 5.8 points and 3.4 rebounds per game ... shot 53.7% from the floor on the season ... led Valpo in rebounding on four occasions ... went a perfect 4-for-4 from the floor for 11 points in second career game, Nov. 10 versus North Park - first of seven double-figure efforts on the year ... played 14 second-half minutes in comeback effort Nov. 20 at Evansville, recording four points, three rebounds and season-high six assists ... tallied seven points and eight rebounds in win over Cincinnati Christian Nov. 30 ... followed with 12-point, eight-rebound effort in Dec. 4 win at Ball State, going 5-of-6 from the floor ... narrowly missed double-double at Detroit Jan. 15, recording 11 points and nine rebounds ... scored season-best 13 points Jan. 23 at Youngstown State ... followed two games later with 5-of-6 effort from the field for 12 points in Jan. 29 win over Green Bay ... scored 11 points in return showdown with the Phoenix in Green Bay Feb. 20.

Prep: A four-year letterwinner for the Thunderbolts ... a Third Team All-State honoree as a senior ... two-time All-Area and three-time All-Conference honoree ... finished career as school's all-time leading scorer and rebounder ... also set program records for single-game and single-season rebound totals, as well as mark for most free throws in a game and most field goals in a career ... three-time First Team All-Tournament honoree at Kankakee Holiday Tournament, earning MVP honors in 2012 ... also earned two letters in track and field, setting freshman and sophomore distance records in the discus and shot put ... played AAU basketball for Meanstreets Basketball, along with teammate Nick Davidson ... Meanstreets won a number of tournaments, including adidas Invitational and Nike Best of the Midwest Tournament.

Personal: Jubril is the son of Ade and Sade Adekoya ... major is sports management with a business minor.

	CAREER HIGHS
Points	13, at Youngstown St. (1/23/14)
Rebounds	9, at Detroit (1/15/14)
Assists	6, at Evansville (11/20/13)
Steals	4, at Oakland (1/4/14)
Blocks	2, IU South Bend (11/19/14)
FG Made	5, twice (M.R. 1/29/14)
3PT Made	1, four times (M.R. 2/20/14)
FT Made	5, twice (M.R. 1/23/14)

2014	-15 SEASON HIGHS
Points	8, twice (M.R. 11/19/14)
Rebounds	8, at Missouri (11/16/14)
Assists	3, vs. Murray St. (11/29/14)
Steals	2, IU South Bend (11/19/14)
Blocks	2, IU South Bend (11/19/14)
FG Made	4, IU South Bend (11/19/14)
3PT Made	
FT Made	2, three times (M.R. 12/6/14)



Men's Basketball Game Notes

Contact: AARON LEAVITT Aaron.Leavitt@valpo.edu

Office: 219.464.6953 Cell: 219.476.6680 www.valpoathletics.com Valpo Sports Media Relations Athletics-Recreation Center 1009 Union Street Valparaiso IN 46383

#25 Alec Peters

Forward * 6'9" * 225 lbs. * Sophomore Washington, III. * Washington

2014-15: Opened season with stellar 27-point effort in win over ETSU Nov. 14 ... went 9-of-15 from the floor, including 4-of-6 from behind the 3-point line, and 5-of-6 from the foul line in the victory ... also grabbed six rebounds and blocked a pair of shots ... scored seven points and grabbed four rebounds in 27 foul-plagued minutes at Missouri Nov. 16 ... needed just 17 minutes to score 14 points in Nov. 19 win over IU South Bend, going 5-of-7 from the floor, including a pair of 3-pointers ... went 9-of-13 from the field and scored team-high 19 points to go with seven rebounds in win over



Arkansas-Pine Bluff Nov. 21 ... was 8-of-9 inside the arc attacking the middle of the Lions' zone ... registered a career-high 31 points in just 21 minutes in morning win over Maine Nov. 23 ... went 9-of-13 from the floor against the Black Bears (4-of-6 3PT) and a career-best 9-of-10 from the foul line ... scored 22 of his points against Maine in the first half, helping stake Valpo to 25-point halftime lead ... became just third player in last two decades at Valpo (Bryce Drew, Brandon Wood) to score 30 or more points three times in a career ... earned spot on CMU All-Tournament Team for performances versus UAPB and Maine ... named Horizon League Player of the Week by the league office and by College Sports Madness on Nov. 24 ... named Most Valuable Player of the Challenge in Music City ... opened tournament with ten points and six rebounds Nov. 28 in win over Drake ... exploded for 26 points in rout of Murray State the next night, going 9-of-14 from the field and 5-of-8 from beyond the 3-point line ... also grabbed game-high eight rebounds against the Racers ... closed tournament by scoring 20 points on 8-of-13 shooting (4-6 3PT) in victory over Portland Nov. 30 ... scored 15 of his points against the Pilots in the first half, helping stake Valpo to a 22-point halftime lead ... repeated as College Sports Madness HL Player of the Week Dec. 1 ... matched career best with seven 3-pointers, going 7-of-8 from downtown for 21 points in Dec. 3 win at Eastern Kentucky ... became just second player all-time at Valpo to post multiple games with at least seven triples in their career (Bryce Drew) ... paced Valpo with nine points (4-14 FG) vs. Saint Louis Dec. 6.

2013-14: Appeared in all 34 of the Crusaders' games as a freshman ... named to Horizon League All-Freshman Team ... four-time league Freshman of the Week ... averaged 12.7 points and 4.8 rebounds per game on the season ... highest-scoring Valpo freshman since Lubos Barton in 1998-99 ... posted most rebounds by a Crusader freshman since Raitis Grafs in 1999-2000 ... led Crusaders in scoring 12 times and in rebounding on nine occasions ... finished season 10th in the league in field goal percentage (.490), 3-point percentage (.383) and 3-pointers/game (1.7) ... also ranked among league's top-15 in scoring and free throw percentage (.773) ... debuted with 12 points and eight rebounds in win over Murray State Nov. 8 ... earned first league Freshman of the Week award Nov. 11 ... registered a double-double at Ohio Nov. 17 with 16 points and a season-high 13 rebounds ... followed by scoring 30 points at Evansville Nov. 20 ... hit 10-of-15 from the floor, including seven 3-pointers, against the Purple Aces ... 30 points matched the most by a Valpo freshman since Grafs in January of 2000 ... followed with a 15-point effort versus James Madison next time out ... picked up HL Freshman of the Week honors Nov. 25 ... narrowly missed double-double with 22 points and nine rebounds in triple-OT outing against Mercer Nov. 29 ... tallied second 30-point effort of the season Dec. 14 in win over Loyola Marymount, going 9-16 from the field (4-7 3PT) and 8-of-9 from the foul line ... became just the fifth Crusader in the past two decades to score 30+ points at least twice in a career ... awarded league Player of the Week honor from College Sports Madness and earned third HL Freshman of the Week accolade Dec. 16 ... closed season strong, scoring in double figures in eight of the Crusaders' last ten games and leading Valpo in scoring eight times ... opened stretch with 16-point effort against Detroit Feb. 7 ... poured in 22 points, including five 3-pointers, in win over Youngstown State Feb. 22 ... received final HL Freshman of the Week accolade Feb. 24 ... stood out in opening round of Horizon League Championship in the Crusaders' win over UIC Mar. 4 ... missed just one shot from the floor, going 10-of-11, while also going 7-of-10 from the foul line for 29 points, just one shy of his season high ... set new HL Championship record for field goal percentage in a game (.909) ... also paced the Crusaders versus the Flames with eight rebounds ... followed with 18 points in second-round action against Milwaukee Mar. 7 ... went a perfect 13-of-13 from inside the 3-point line in the Crusaders' two HL Championship games ... led the Crusaders in their CIT game against Columbia Mar. 18 with 14 points.

Prep: A four-year letterwinner for the Panthers ... finished fifth in Illinois Mr. Basketball voting as a senior ... led Washington to 28 wins and a spot in the

	CAREER HIGHS
Points	31, vs. Maine (11/23/14)
Rebounds	13, at Ohio (11/17/13)
Assists	5, Mercer (11/29/13)
Steals	3, twice (M.R. 2/22/14)
Blocks	2, East Tennessee St. (11/14/14)
FG Made	10, twice (M.R. 3/4/14)
3PT Made	7, twice (M.R. 12/3/14)
FT Made	9, vs. Maine (11/23/14)

regional finals in his final season ... a First Team All-State selection in each of his final two seasons ... also twice earned First Team All-Conference honors ... team led squad to title at State Farm Tournament of Champions as a senior, earning tournament MVP honors ... played AAU basketball for Peoria Irish ... also earned two letters in football.

Personal: Alec is the son of Jeff and Carrie Peters ... major is sports management.

201	14-15 SEASON HIGHS
Points	31, vs. Maine (11/23/14)
Rebounds	8, vs. Murray St. (11/29/14)
Assists	4, Trinity International (12/10/14)
Steals	1, six times (M.R. 12/6/14)
Blocks	2, East Tennessee St. (11/14/14)
FG Made	9, four times (M.R. 11/29/14)
3PT Made	7, at Eastern Kentucky (12/3/14)
FT Made	9. vs. Maine (11/23/14)



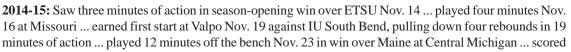



Contact: AARON LEAVITT Aaron.Leavitt@valpo.edu **Office:** 219.464.6953 **Cell:** 219.476.6680 www.valpoathletics.com

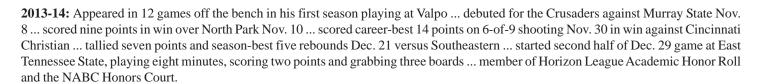
Valpo Sports Media Relations Athletics-Recreation Center 1009 Union Street Valparaiso IN 46383

#32 David Chadwick

Forward * 6'9" * 220 lbs. * 5th/Senior Charlotte, N.C. * Hargrave Military Academy [Rice]







2012-13: Sat out season due to NCAA transfer regulations ... retained two seasons of eligibility ... traveled with Athletes in Action squad on tour of Lithuania in the summer of 2013.

Rice: Appeared in 52 games over his two years with the Owls.

Prep: Spent post-graduate season playing at Hargrave Military Academy (Chatham, Va.) prior to arriving at Rice ... started for a Wildcats squad which reached the #1 ranking nationally, finished their season 24-1 and was semifinalists at the National Prep Championships ... played his high school basketball at Charlotte Latin School ... earned a spot on the North Carolina Independent School Athletic Association All-State Team as a senior ... also earned First Team All-County honors ... averaged 19 points, 12 rebounds and four blocks per game in his final season with the Hawks ... shot 53 percent from the floor.

Personal: David is the son of David and Marilynn Chadwick ... married his wife, Jessie, in June of 2013 ... graduated from Valparaiso with a bachelor's degree in business management ... currently pursuing his MBA at Valpo ... has earned Valpo Presidential academic honors.

CAF	REER HIGHS (at Valpo)
Points	14, Cincinnati Christian (11/30/13)
Rebounds	5, vs. Southeastern (12/21/13)
Assists	2, Cincinnati Christian (11/30/13)
Steals	1, twice (M.R. 12/29/13)
Blocks	1, three times (M.R. 12/10/14)
FG Made	6, Cincinnati Christian (11/30/13)
3PT Made	1, five times (M.R. 11/29/14)
FT Made	2, vs. Murray St. (11/29/14)

_	
2014-15	SEASON HIGHS
Points	7, vs. Murray St. (11/29/14)
Rebounds	4, IU South Bend (11/19/14)
Assists	1, IU South Bend (11/19/14)
Steals	
Blocks	1, twice (M.R. 12/10/14)
FG Made	2, twice (M.R. 12/10/14)
3PT Made	1, vs. Murray St. (11/29/14)
FT Made	2, vs. Murray St. (11/29/14)



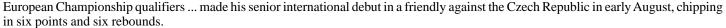


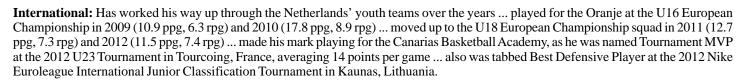
Contact: AARON LEAVITT Aaron.Leavitt@valpo.edu Office: 219.464.6953 Cell: 219.476.6680 www.valpoathletics.com Valpo Sports Media Relations Athletics-Recreation Center 1009 Union Street Valparaiso IN 46383

Shane Hammink

Guard * 6'7" * 210 lbs. * Junior Millingen aan de Rijn, Netherlands Oakley College [LSU]

Summer of 2014: Key component of the Netherlands' team at Division B of the FIBA U20 European Championship ... averaged 10.9 points and a team-best 6.0 rebounds per game as the Dutch went 5-1 in group play at the tournament ... later received his first call-up to the Dutch senior squad as the team prepared for





LSU: Appeared in 47 games over his two seasons with the Tigers, scoring 74 points and grabbing 64 rebounds ... scored in double figures twice.

Personal: Shane is the son of Geert and Rhonda Hammink ... father was drafted in the first round (26th overall) by the Orlando Magic in the 1993 NBA Draft ... father played 11 years of professional basketball, including stints with the Magic and Golden State Warriors.

Chandler Levingston Simon

Forward * 6'7" * 220 lbs. * Sophomore Vernon Hills, III. * Stevenson [UMKC]

2014-15: Must sit out season due to NCAA transfer regulations ... retains three seasons of eligibility.

2013-14 (UMKC): Appeared in eight games in his freshman season with the Kangaroos.



Prep: Spent one season prior to his collegiate career at St. John's [Wis.] Military Academy, serving as team captain ... a two-year letterwinner for the Patriots ... helped Stevenson to a regional title in 2010 ... played AAU for First Class (2011), helping team to Sweet 16 at nationals, and Indiana Dawgs (2012).

Personal: Chandler is the son of Cliff Levingston and Denice Simon ... Cliff played 11 seasons in the NBA and won a pair of NBA championships in the early 1990's with the Chicago Bulls ... older siblings David and Kelsey both played Division I basketball as well ... major is business.



Contact: AARON LEAVITT Aaron.Leavitt@valpo.edu

Office: 219.464.6953 Cell: 219.476.6680 www.valpoathletics.com Valpo Sports Media Relations Athletics-Recreation Center 1009 Union Street Valparaiso IN 46383

Exhibition Game Thursday, Nov. 6, 2014 Valpo 60, Grand Valley St. 52

Official Basketball Box Score -- Game Totals -- Final Statistics Grand Valley State vs Valparaiso 11/06/14 7:05 pm at Valparaiso, Ind. (ARC)

FG % 1st Half: 8-23 34.8% 2nd half: 10-31 32.3% Game: 18-54 33.3% 3FG % 1st Half: 2-10 20.0% 2nd half: 4-10 40.0% Game: 6-20 30.0% FT % 1st Half: 2-4 50.0% 2nd half: 8-14 57.1% Game: 10-18 55.6%

11/06/14 7.00
Grand Valley State 52 • 0-1

Total 3-Ptr

**	Player		FG-FGA	FG-FGA	FT-FTA	Off	Def	Tot	PF	TP	Α	TO	Blk	StI	Min
03	Darren Kapustka	٠	3-7	2-4	5-6	1	2	3	2	13	1	0	0	0	26
20	Ryan Sabin	*	4-13	3-7	0-0	0	10	10	1	11	1	4	0	2	38
23	Luke Ryskamp	*	1-9	1-4	2-2	2	4	6	4	5	1	0	0	0	30
25	Chaz Rollins	*	3-6	0-0	1-6	3	5	8	3	7	0	2	0	2	25
32	Ricardo Carbajal	*	4-10	0-1	2-2	0	3	3	5	10	1	1	0	0	22
00	Darren Washington		0-2	0-0	0-0	0	1	1	1	0	0	0	0	0	17
04	Sam McClendon		1-2	0-1	0-2	1	0	1	4	2	0	3	0	2	10
05	Trevin Alexander		0-2	0-2	0-0	0	0	0	1	0	0	0	0	1	10
12	Myles Miller		0-0	0-0	0-0	0	0	0	1	0	0	0	0	0	0+
14	Ernijs Ansons		1-2	0-1	0-0	0	1	1	3	2	4	1	0	1	20
21	Drake Baar		0-0	0-0	0-0	0	0	0	1	0	0	0	0	0	1
34	Brandon Barkley		1-1	0-0	0-0	0	0	0	0	2	0	1	0	0	1
	Team					1	1	2							
	Totals		18-54	6-20	10-18	8	27	35	26	52	8	12	0	8	200

Valparaiso 60 • 1-0

			Total	3-Ptr		Rel	ooun	ds							
**	Player		FG-FGA	FG-FGA	FT-FTA	Off	Def	Tot	PF	TP	Α	TO	Blk	Stl	Min
00	CARTER, Keith	*	1-8	0-4	2-4	0	0	0	0	4	0	4	0	2	30
02	WALKER, Tevonn		1-6	1-2	1-2	2	4	6	1	4	1	3	0	0	25
14	FERNANDEZ, Vashil	٠	0-0	0-0	0-0	1	4	5	3	0	1	1	1	0	18
23	ADEKOYA, Jubril		2-4	0-0	2-4	2	5	7	3	6	0	2	0	0	25
25	PETERS, Alec	٠	3-7	1-3	10-13	3	2	5	3	17	3	1	0	0	30
01	NICKERSON, E. Victor		1-3	0-2	0-1	1	5	6	3	2	1	5	0	2	12
03	JOSEPH, Max		0-4	0-2	2-4	0	0	0	1	2	1	0	0	0	12
05	WALKER, Darien		6-8	2-3	2-4	2	2	4	2	16	1	3	0	1	22
10	SKARA, David		3-5	0-2	3-3	3	5	8	1	9	0	1	1	0	14
22	DAVIDSON, Nick		0-2	0-2	0-0	0	0	0	0	0	0	0	0	0	5
32	CHADWICK, David		0-1	0-1	0-0	0	1	1	0	0	0	0	0	0	7
	Team					1	3	4							
	Totals		17-48	4-21	22-35	15	31	46	17	60	8	20	2	5	200
3FG	6 % 1st Half: 7-26 26.9% 6 % 1st Half: 1-11 9.1% 7 % 1st Half: 8-12 66.7%	2nc		1-22 45.5 -10 30.0 1-23 60.9	1% Gan		17-48 4-21 22-35	19	.4% .0%						Deadball tebounds 1,2

Officials: Bill Jacobson, Patrick Stegeman, Marcus Gossard Technical fouls: Grand Valley State-None. Valparaiso-None. Attendance: 2087

Score by periods	1st	2nd	Total
Grand Valley State	20	32	52
Valparaiso	23	37	60

Last FG - GVSU 2nd-00:38, VALPO 2nd-02:34. Largest lead - GVSU by 4 1st-05:28, VALPO by 11 2nd-01:54. GVSU led for 13:23. VALPO led for 21:11. Game was tied for 05:26

Points	Paint	T/O	Chance	Break	Bench
GVSU	16	11	11	4	6
VALPO	20	7	9	0	29

Game #3 Wednesday, Nov. 19, 2014 Valpo 91, IU South Bend 55

Official Basketball Box Score -- Game Totals -- Final Statistics IU South Bend vs Valparaiso 11/19/14 7:05 p.m. at Valparaiso, Ind. (ARC)

22	Player		FG-FGA	FG-FGA	FT-FTA	Off	Def	Tot	PF	TP	Α	TO	Blk	Stl	Min
00	Mitchell, Oosha		3-12	3-7	3-6	2	6	8	3	12	1	2	0	0	28
40	Foster, Jacob		3-8	1-3	3-3	1	0	1	1	10	0	3	0	1	31
01	Benner, T.J.	9	3-8	3-8	0-0	0	3	3	3	9	0	3	0	2	23
14	Young, Javonte		0-5	0-3	0-0	0	1	1	0	0	1	2	0	0	28
30	White, Mark	9	2-5	0-3	0-0	0	2	2	2	4	3	2	0	1	21
03	Beam, Brandon		1-3	0-2	0-0	0	0	0	2	2	5	4	0	2	25
04	Jones, Jeremy		1-5	0-4	0-0	0	0	0	5	2	1	1	0	0	11
13	Butler, Dante		2-5	0-1	1-1	2	2	4	0	5	3	1	0	0	12
22	Wilson, Samuel		1-1	0-0	0-0	1	0	1	0	2	0	1	1	0	8
33	Brooks, Taylor		3-4	3-3	0-0	0	1	1	2	9	1	1	1	0	13
	Team					1	0	1							
	Totals		19-56	10-34	7-10	7	15	22	18	55	15	20	2	6	200
3FG	6 % 1st Half: 9-30 6 % 1st Half: 6-19 7 % 1st Half: 5-8	31.6% 2r		1-26 38.5 -15 26.7 1-2 100	% Gan	ne: 1 ne: 1		29	.9% .4% .0%						Deadball ebounds 1

Valparaiso 91 • 2-1

			TOLAI	3°PU		Rei	Juui	ius .							
::	Player		FG-FGA	FG-FGA	FT-FTA	Off	Def	Tot	PF	TP	Α	TO	Blk	Stl	Min
23	ADEKOYA, Jubril	f	4-5	0-0	0-0	3	3	6	0	8	1	2	2	2	18
25	PETERS, Alec	f	5-7	2-4	2-3	2	3	5	2	14	1	1	1	0	17
32	CHADWICK, David	f	0-1	0-0	0-2	0	4	4	3	0	1	2	0	0	19
00	CARTER, Keith	g	4-5	2-3	0-3	0	5	5	1	10	2	3	0	1	24
02	WALKER, Tevonn	g	4-6	1-3	1-2	0	3	3	1	10	2	2	0	1	16
01	NICKERSON, E. Victor		1-2	1-2	0-0	0	0	0	0	3	3	2	0	0	9
03	JOSEPH, Max		1-4	1-2	0-0	1	3	4	1	3	3	2	0	0	22
05	WALKER, Darien		5-13	0-1	0-0	2	4	6	1	10	0	2	0	2	19
10	SKARA, David		6-9	2-3	3-4	2	3	5	2	17	6	0	0	1	25
14	FERNANDEZ, Vashil		4-6	0-0	5-6	6		10	3	13	1	1	3	0	20
22	DAVIDSON, Nick		1-6	1-6	0-0	0	0	0	1	3	1	1	0	2	11
	Team					2	0	2							
	Totals		35-64	10-24	11-20	18	32	50	15	91	21	18	6	9	200
3FG	% 1st Half: 6-13 46.2% 2	2nc		-33 54.5 -11 36.4 -8 50.0	1% Gan	ne: 3 ne: 1 ne: 1	0-24	41	.7%						Deadball ebounds 5

Officials: Jerry Heater, Paul Szelc, Kelly Pfeifer Technical fouls: IU South Bend-None. Valparaiso-None.

Score by periods	1st	2nd	Total
IU South Bend	29	26	55
Valparaiso	47	44	91

| In Off 2nd Fast | Points | Paint T/O Chance Break Bench | IUSB 18 10 3 2 20 | VALPO 40 26 27 10 49 | Score tied - 0 times. Lead changed - 2 times.

Game #1 Friday, Nov. 14, 2014 Valpo 90, East Tennessee St. 76

Official Basketball Box Score -- Game Totals -- Final Statistics East Tennessee State vs Valparaiso 11/14/14 7:30 pm at Valparaiso, Ind. (ARC)

East Tennessee State 76 • 0-1

			Total	3-Ptr		Rel	boun	ds							
	Player		FG-FGA	FG-FGA	FT-FTA	Off	Def	Tot	PF	TP	Α	TO	Blk	Stl	Min
00	Ron Giplaye	٠	3-4	0-0	0-4	1	4	5	3	6	0	2	0	0	13
04	Rashawn Rembert	*	3-11	0-6	1-2	0	2	2	5	7	3	2	1	1	36
05	Jalen Riley	*	6-15	4-6	11-15	0	4	4	5	27	3	4	0	2	33
13	A.J. Merriweather	*	4-10	2-4	2-2	3	3	6	3	12	0	0	0	2	33
15	Lester Wilson	*	4-9	2-6	0-0	0	4	4	3	10	0	1	0	0	34
01	Petey McClain		1-2	0-0	0-0	0	0	0	0	2	0	0	0	1	8
02	Devin Harris		2-3	0-0	0-0	0	2	2	3	4	0	0	0	1	14
10	Isaac Banks		1-1	0-0	0-0	0	1	1	1	2	0	0	1	0	6
11	Desonta Bradford		3-7	0-2	0-0	1	1	2	2	6	1	0	1	2	20
20	Alex Bates		0-1	0-0	0-0	1	0	1	1	0	0	1	0	0	3
21	Tyler Ailshie		0-0	0-0	0-0	0	0	0	0	0	0	0	0	0	0+
	Team					2	3	5							
	Totals		27-63	8-24	14-23	8	24	32	26	76	7	10	3	9	200

FG % 1st Half: 14-31 45.2% 2nd half: 13-32 40.6% Game: 27-63 42.9% 3FG % 1st Half: 4-10 40.0% 2nd half: 4-14 28.6% Game: 8-24 33.3% FT % 1st Half: 2-5 40.0% 2nd half: 12-18 66.7% Game: 14-23 60.9%

Valparaiso 90 ● 1-0

22	Player		FG-FGA	FG-FGA	FT-FTA	Off	Def	Tot	PF	TP	Α	TO	Blk	Stl	Min
00	CARTER, Keith	*	1-3	0-1	1-2	0	2	2	5	3	4	1	1	0	26
02	WALKER, Tevonn	*	4-8	0-3	8-8	2	2	4	0	16	3	0	0	0	32
14	FERNANDEZ, Vashil	*	0-1	0-0	2-6	0	5	5	2	2	0	1	2	0	16
23	ADEKOYA, Jubril	*	3-7	0-0	2-6	1	5	6	3	8	1	1	1	1	28
25	PETERS, Alec	*	9-15	4-6	5-6	0	6	6	1	27	0	2	2	1	32
01	NICKERSON, E. Victor		0-1	0-0	0-0	0	0	0	0	0	1	1	0	0	4
03	JOSEPH, Max		0-1	0-0	3-4	0	0	0	3	3	1	3	0	1	14
05	WALKER, Darien		6-11	5-7	3-7	1	7	8	3	20	1	3		1	30
10	SKARA, David		3-5	1-1	4-4	4	1	5	0	11	1	1	0	1	15
22	DAVIDSON, Nick		0-0	0-0	0-0	0	0	0	0	0	0	0	0	0	0+
32	CHADWICK, David		0-0	0-0	0-0	0	0	0	0	0	0	0	0	0	3
	Team					1	5	6							
	Totals		26-52	10-18	28-43	9	33	42	17	90	12	13	6	5	200
3FG	% 1st Half: 5-11 45.5%	2nd	i half: 11 i half: 5 i half: 21	-7 71.4	1% Gan	ne:	26-52 10-18 28-43	55	.6%						Deadball tebounds 7,1

Officials: Steven Skiles, Greg Lansdorf, Larry Martin Technical fouls: East Tennessee State-None. Valparaiso-None

Score by periods	1st	2nd	Total
East Tennessee State	34	42	76
Valparaiso	42	48	90

Valparaiso	42	48	90	VALPO
Last FG - ETSU 2nd-05:01, VALPO	2nd-02	-21		
Largest lead - ETSU by 3 1st-18:45	, VALP	0 by 1		
FTSU led for 03:07 VALPO led for	33-26	Game	was tied t	for 03-27

| In Off 2nd Fast | Points | Paint T/O | Chance Break | Bench | ETSU | 26 | 16 | 11 | 6 | 14 | VALPO | 24 | 17 | 12 | 0 | 34 | Score tied - 6 times. Lead changed - 14 times.

Game #4 Friday, Nov. 21, 2014 Valpo 59, Arkansas-Pine Bluff 46

Official Basketball Box Score -- Game Totals -- Final Statistics Valparaiso vs Arkansas Pine Bluff 11/21/14 4:30 p.m. at Mount Pleasant, Mich. (McGuirk Arena)

Valparaiso 59 • 3-1

			IULai	3*PU		rei	ooui	ius .							
::	Player		FG-FGA	FG-FGA	FT-FTA	Off	Def	Tot	PF	TP	Α	TO	Blk	Stl	Min
14	FERNANDEZ, Vashil	f	3-4	0-0	5-6	3	4	7	1	11	0	2	5	0	29
25	PETERS, Alec	f	9-13	1-4	0-0	5	2	7	2	19	0	1	0	0	29
00	CARTER, Keith	g	3-5	1-2	0-0	1	0	1	2	7	7	3	0	1	26
02	WALKER, Tevonn	g	2-9	2-7	0-0	2	1	3	3	6	2	3	0	4	30
05	WALKER, Darien	g	2-5	1-3	1-2	0	2	2	2	6	1	3	0	0	26
01	NICKERSON, E. Victor		1-3	0-0	1-3	3	1	4	0	3	0	0	0	0	11
03	JOSEPH, Max		0-1	0-0	0-0	0	0	0	3	0	0	2	0	0	14
10	SKARA, David		0-5	0-3	0-0	0	4	4	1	0	0	1	0	0	16
23	ADEKOYA, Jubril		3-4	0-0	1-3	4	3	7	3	7	1	2	0	0	19
	Team					0	2	2							
	Totals		23-49	5-19	8-14	18	19	37	17	59	11	17	5	5	200
E/	00 1et Half: 12-24 E4 200	200	lbale 10	-25 40 0	194 Gan		2-40	1 46	006						Non-dhall

FG % ist Half: 13-24 54.2% 2nd half: 10-25 40.0% Game: 23-49 46.9% SFG % 1st Half: 4-10 40.0% 2nd half: 1-9 11.1% Game: 5-19 26.3% FT % 1st Half: 5-10 50.0% 2nd half: 3-4 75.0% Game: 8-14 57.1% Arkansas Pine Bluff 46 • 1-3

			Total	3-Ptr		Rel	oour	ıds							
**	Player		FG-FGA	FG-FGA	FT-FTA	Off	Def	Tot	PF	TP	Α	то	Blk	Stl	Min
12	FLOYD, Jaylor	f	0-2	0-0	0-0	1	0	1	3	0	0	2	0	0	17
22	LOVE,JoVaughn	f	2-7	0-2	3-4	1	4	5	0	7	0	2	1	2	30
01	MOSLEY, Marcel	g	4-12	2-6	0-0	1	0	1	1	10	1	7	0	2	31
14	HAMMOND, Tevin	9	2-5	1-3	2-2	0	1	1	4	7	2	5	0	0	30
23	ROBINSON, Ghiavonnie	9	1-4	0-1	0-0	0	0	0	2	2	1	0	0	2	20
03	HANDLEY, Thaddeus		3-3	1-1	0-0	1	2	3	2	7	0	1	0	0	23
10	McINTYRE,DeAndre		0-3	0-1	0-0	0	1	1	0	0	0	0	0	0	15
15	WHITING,Trent		1-2	0-0	0-0	0	0	0	3	2	0	0	0	1	9
25	PARKER, Chauncy		3-5	0-1	3-4	1	2	3	0	9	3	0	0	2	14
34	BERRY, Devin		1-2	0-0	0-0	1	0	1	1	2	0	0	0	0	11
	Team					3	1	4							
	Totals		17-45	4-15	8-10	9	11	20	16	46	7	17	1	9	200
3F	G % 1st Half: 9-24 37.5% G % 1st Half: 2-7 28.6% T % 1st Half: 6-6 100.0	2nd	half: 2	-21 38.1 -8 25.0 -4 50.0	1% Gan	ne:	7-49 4-15 8-10	26	.8% .7% .0%						Deadball ebounds 2

Officials: Jim Schipper, Kevin O'Connell, Rod Mrakovich Technical fouls: Valparaiso-None. Arkansas Pine Bluff-None. Attendance:

Score by periods	1st	2nd	Total
Valparaiso	35	24	59
Arkansas Pine Bluff	26	20	46

Last FG - VALPO 2nd-02:32, UAPB 2nd-00:12. Largest lead - VALPO by 21 2nd-11:28, UAPB None. VALPO led for 39:12. UAPB led for 00:00. Game was tied for 00:48.

| In Off 2nd Fast | Points | Paint T/O | Chance Break | Benc VALPO | 30 | 13 | 16 | 4 | 10 | UAPB | 22 | 13 | 15 | 6 | 20 | Score tied - 0 times. Lead changed - 0 times.

Game #2 Sunday, Nov. 16, 2014 Missouri 56, Valpo 41

Official Basketball Box Score -- Game Totals -- Final Statistics Valparaiso vs Missouri 11/16/14 5:02 p.m. at Mizzou Arena

Valparaiso 41 • 1-1

			Total	3-Ptr		Ret	oun	ıds							
==	Player		FG-FGA	FG-FGA	FT-FTA	Off	Def	Tot	PF	TP	Α	TO	Blk	Stl	Min
14	FERNANDEZ, Vashil	f	1-2	0-0	0-0	1	4	5	3	2	0	1	2	0	18
23	ADEKOYA, Jubril	f	1-8	0-0	1-3	1	7	8	4	3	1	2	0	0	31
25	PETERS, Alec	f	2-5	1-3	2-2	2	2	4	4	7	1	2	0	1	27
00	CARTER, Keith	g	0-5	0-4	0-0	0	3	3	3	0	3	1	0	0	28
02		g	3-9	0-2	0-0	0	1	1	1	6	0	2	0	1	27
01	NICKERSON, E. Victor		4-5	1-1	3-3	1	0	1	0	12	1	1	0	0	17
03	JOSEPH, Max		0-0	0-0	0-2	0	2	2	3	0	0	2	0	1	10
05	WALKER, Darien		2-7	1-5	1-2	0	1	1	0	6	1	0	1	0	20
10	SKARA, David		2-4	1-2	0-0	0	1	1	0	5	1	1	1	0	18
32	CHADWICK, David		0-1	0-1	0-0	0	0	0	0	0	0	1	0	0	4
	Team					1	1	2				1			
	Totals		15-46	4-18	7-12	6	22	28	18	41	8	14	4	3	200
3FG	% 1st Half: 2-8 25.0% 2	no	half: 2	-25 28.0 -10 20.0 -2 100	% Gan		5-46 4-18 7-12	22	.6% .2% .3%						Deadball ebounds 2

1.115	30uii 30 • 1-1													
			Total	3-Ptr		Reb	ounds							
::	Player		FG-FGA	FG-FGA	FT-FTA	Off [Def To	t PF	TP.	Α	TO	Blk	Stl	Min
03	Williams III, Johnat	f	5-11	0-2	0-0	1	5	6 3	10	0	1	0	0	27
44	Rosburg, Ryan	f	1-3	0-0	2-4	3	5	8 2	2 4	1	0	2	0	26
13	Gill-Caesar, Montagu	g	4-13	1-6	0-0	1	4	5 2	2 9	1	1	0	1	28
14	Shamburger, Keith	g	1-2	1-2	2-2	0	1	1 1	. 5	3	4	0	0	37
15	Clark, Wes	g	4-8	2-3	6-6	1	5	6 2		2	4	1	2	32
02	Bello, Deuce		0-0	0-0	0-0	0	0	0 0		0	0	0	0	2
04	Isabell, Tramaine		1-5	0-2	2-2	0	1	1 2	2 4	0	0	0	0	12
05	Allen, D'Angelo		2-3	0-1	0-0	2		3 2		1	0	1	0	13
12	Wright, Namon		0-2	0-1	0-0	0	2	2 (1	0	0	1	12
45	Post, Keanau		2-3	0-0	0-0	1	2	3 2	2 4	0	1	1	0	11
	Team					1	1	2			1			1
	Totals		20-50	4-17	12-14	10	27 3	7 16	5 56	9	12	5	4	200
3FG	% 1st Half: 6-24 25.0% % 1st Half: 2-10 20.0% % 1st Half: 10-12 83.3%	2nd	half: 2	-26 53.8 -7 28.6 -2 100	% Gar		-17	40.09 23.59 85.79	6					Deadball bebounds 0,1

Officials: Anthony Jordan, Michael Stephens, Terry Moore Technical fouls: Valparaiso-None. Missouri-None.

Score by periods	1st	2nd	Total
Valparaiso	23	18	41
Missouri	24	32	56

Last FG - VALPO 2nd-01:39, MIZZOU 2nd-01:06. Largest lead - VALPO by 1 1st-03:30, MIZZOU by 15 2nd-00:35.

Points VALPO MIZZOU	In Paint 18 26	Off T/O 12 17	2nd Chance 2 8	Fast Break 4 0	Bench 23 12
			- 5 times ged - 6 ti		

Game #5 Sunday, Nov. 23, 2014 Valpo 93, Maine 70

Official Basketball Box Score -- Game Totals -- Final Statistics Valparaiso vs Maine 11/23/14 9:30 a.m. at Mount Pleasant, Mich. (McGuirk Arena)

Valparaiso 93 • 4-1

			Total	3-Ptr		Ret	oun	ds .							
**	Player		FG-FGA	FG-FGA	FT-FTA	Off	Def	Tot	PF	TP	Α	TO	Blk	Stl	Min
14	FERNANDEZ, Vashil	f	3-5	0-0	0-2	3	3	6	1	6	2	1	6	4	22
25	PETERS, Alec	f	9-13	4-6	9-10	1	5	6	1	31	0	3	0	1	21
00	CARTER, Keith	g	3-5	0-1	0-0	1	2	3	1	6	4	2	0	3	23
02	WALKER, Tevonn	g	6-10	1-1	3-5	3	1	4	0	16	2	4	0	1	17
05	WALKER, Darien	g	4-8	2-3	1-3	0	2	2	2	11	2	1	0	1	21
01	NICKERSON, E. Victor		1-2	1-2	0-0	0	2	2	4	3	4	1	1	0	18
03	JOSEPH, Max		0-2	0-1	2-2	1	2	3	2	2	1	3	0	1	9
10	SKARA, David		4-6	2-3	0-0	1	2	3	5	10	1	3	2	1	23
22	DAVIDSON, Nick		2-4	2-2	0-0	0	1	1	0	6	0	0	0	1	12
23	ADEKOYA, Jubril		0-3	0-1	2-3	2	0	2	3	2	0	1	0	1	22
32	CHADWICK, David		0-2	0-1	0-1	0	1	1	0	0	0	0	0	0	12
	Team					0	3	3							
	Totals		32-60	12-21	17-26	12	24	36	19	93	16	19	9	14	200
3FC	% 1st Half: 5-9 55.6%	2nd		-29 44.8 12 58.3 10 70.0	% Gan	ne: 3 ne: 1 ne: 1	2-21	57	.3% .1% .4%						Deadball sebound: 4

Maine 70 • 0-4

			IUIdi	3-PU		Ret	Jour	ius .							
22	Player		FG-FGA	FG-FGA	FT-FTA	Off	Def	Tot	PF	TP	Α	TO	Blk	Stl	Min
04	Pirovic, Marko	f	3-6	2-4	2-2	0	4	4	3	10	0	1	0	1	24
33	Mackey, Ethan	f	1-3	0-0	0-0	1	2	3	0	2	2	0	1	0	15
01	Calixte, Aaron	9	4-8	1-2	1-1	0	1	1	3	10	2	4	0	1	29
10	Lawton, Shaun	9	4-6	0-2	8-8	1	2	3	1	16	2	7	0	2	25
31	Reid-Knight, Troy	9	0-2	0-2	0-2	1	1	2	2	0	1	2	0	0	20
02	Little, Kevin		6-13	3-4	0-0	1	3	4	2	15	1	4	0	3	25
03	Ejiga, Christian		0-0	0-0	0-0	1	2	3	1	0	1	1	0	0	5
05	Valjarevic, Zarko		0-6	0-6	0-0	0	0	0	1	0	1	0	0	0	16
11	Nissen, Erik		2-6	0-0	2-2	1	1	2	4	6	0	2	0	0	9
12	Ward, C.J.		0-0	0-0	0-0	0	0	0	0	0	1	0	0	0	1
22	Melmed, Garvey		1-1	0-0	0-2	0	3	3	1	2	1	0	0	1	13
25	Gloger, Till		3-5	0-0	3-6	0	1	1	1	9	1	2	1	1	18
	Team					6	1	7							
	Totals		24-56	6-20	16-23	12	21	33	19	70	13	23	2	9	200
				-27 51.9 -8 37.5		ne: 2	4-56 5-20		.9%						Deadball ebounds
F	% 1st Half: 5-8 62.5% 2	nd	half: 11	-15 73.3	% Gan	ne: 1	6-23	69	.6%						3

Officials: Bart Wegenke, John Floyd, Brad Cavey Technical fouls: Valparaiso-None, Maine-None.

Attendance: Valpo #10 Skara Fouled out at 3:05 (2) Score

Score by periods	1st	2nd	Total		In	Ott	2nd	Fast	
Valparaiso	53	40	93	Points VALPO	Paint 34	T/O 32	Chance 14	Break 12	Bench 23
Maine	28	42	70	MAINE	30	25	4	12	32
Last FG - VALPO 2nd-04:44, MAINE Largest lead - VALPO by 33 2nd-12 VALPO led for 38:48. MAINE led for	:13, M	AINE N					- 0 times ged - 0 ti		



Men's Basketball Game Notes

Contact: AARON LEAVITT Aaron.Leavitt@valpo.edu

Office: 219.464.6953 Cell: 219.476.6680 www.valpoathletics.com Valpo Sports Media Relations Athletics-Recreation Center 1009 Union Street Valparaiso IN 46383

Game #6 Friday, Nov. 28, 2014 Valpo 66, Drake 46

Official Basketball Box Score -- Game Totals -- Final Statistics Valparaiso vs Drake 11/28/14 5 PM at Nashville, Tenn. - Municipal Auditorium

			Total	3-Ptr		Rel	ooun	ds .							
	Player		FG-FGA	FG-FGA	FT-FTA	Off	Def	Tot	PF	TP	Α	TO	Blk	Stl	Min
14	FERNANDEZ, Vashil	f	1-2	0-0	3-4	3	4	7	3	5	0	0	1	0	25
25	PETERS, Alec	f	4-12	1-3	1-2	3	3	6	1	10	1	1	0	0	30
00	CARTER, Keith	g	5-8	3-5	2-4	0	2	2	1	15	3	0	0	2	31
02	WALKER, Tevonn	g	2-6	0-3	0-0	0	3	3	4	4	2	0	1	1	19
05	WALKER, Darien	g	7-14	3-8	2-3	0	3	3	0	19	0	0	0	1	29
01	NICKERSON, E. Victor		1-3	0-1	1-1	0	1	1	3	3	2	1	0	2	16
03	JOSEPH, Max		1-1	0-0	0-1	0	0	0	0	2	0	0	0	0	6
10	SKARA, David		1-2	0-0	0-0	1	0	1	2	2	2	1	0	0	15
22	DAVIDSON, Nick		0-2	0-1	0-0	1	1	2	0	0	0	1	0	0	8
23	ADEKOYA, Jubril		2-3	0-0	2-2	3	2	5	2	6	2	0	0	0	19
32	CHADWICK, David		0-2	0-0	0-0	1	0	1	1	0	0	0	1	0	2
	Team					1	1	2							
	Totals		24-55	7-21	11-17	13	20	33	17	66	12	4	3	6	200

FG % 1st Half: 12-26 46.2% 2nd half: 12-29 41.4% Game: 24-55 43.6% 3FG % 1st Half: 1-11 9.1% 2nd half: 6-10 60.0% Game: 7-21 33.3% FT % 1st Half: 4-6 66.7% 2nd half: 7-11 63.6% Game: 11-17 64.7%

Drake 46

**	Player		FG-FGA	FG-FGA	FT-FTA	Off	Def	Tot	PF	TP	Α	TO	Blk	StI	Min
25	Caird, Chris	f	2-7	2-5	0-0	0	3	3	0	6	0	4	0	0	19
11	Enevold, Jacob	С	0-1	0-0	0-0	2	4	6	1	0	2	2	0	0	26
00	Rivers, C.J.	g	0-2	0-0	2-2	1	2	3	2	2	2	1	0	0	16
02	Ricks, Gary	g	3-7	2-5	0-0	0	3	3	2	8	0	1	0	0	20
12	Timmer, Reed	g	0-4	0-2	0-0	0	2	2	0	0	4	1	0	1	27
01	Madison, Karl		0-2	0-1	0-0	1	2	3	2	0	4	2	0	0	13
03	Daniels, Jordan		6-11	3-6	3-4	0	1	1	3	18	0	0	0	0	29
04	Danielak, Blake		0-0	0-0	0-0	0	0	0	0	0	0	0	0	0	1
10	Berkeley, Trevor		1-2	0-1	2-3	2	1	3	1	4	0	2	1	0	22
23	Arogundade, Ore		2-3	1-2	2-2	0	1	1	2	7	0	0	0	0	15
32	Kuenstling, Kory		0-1	0-0	1-2	0	2	2	2	1	0	1	0	0	12
	Team					2	1	3				1			
	Totals		14-40	8-22	10-13	8	22	30	15	46	12	15	1	1	200
3FG	% 1st Half: 4-11 36.4%	2nd	half: 4-	-20 35.0 -11 36.4 -9 77.8	% Gan	ne:	4-40 8-22 10-13	36	.0% .4% .9%						Deadbal tebound

Officials: Technical fouls: Valparaiso-None. Drake-None.

Score by periods	1st	2nd	Total
Valparaiso	29	37	66
Drake	21	25	46

Last FG - VALPO 2nd-00:52, DRAKE 2nd-02:47. Largest lead - VALPO by 24 2nd-08:10, DRAKE None. VALPO led for 38:39, DRAKE led for 00:00. Game was tied for 01:21.

Points VALPO DRAKE	In Paint 22 8	Off T/O 16 0	2nd Chance 13 7	Fast Break 4 2	Bench 13 30
--------------------------	------------------------	-----------------------	--------------------------	-------------------------	-------------------

Score tied - 0 times. Lead changed - 0 times

Game #9 Wednesday, Dec. 3, 2014 Valpo 72, Eastern Kentucky 66

Official Basketball Box Score -- Game Totals -- Final Statistics Valparaiso vs Eastern Kentucky 12/03/14 7:00 p.m. at Richmond, Ky. (McBrayer Arena)

Valparaiso 72 • 8-1

			IULai	3°PU		Kei	Juuii	us							
==	Player		FG-FGA	FG-FGA	FT-FTA	Off	Def	Tot	PF	TP	Α	то	Blk	Stl	Min
25	PETERS, Alec	f	7-13	7-8	0-0	1	6	7	1	21	1	1	0	0	31
14	FERNANDEZ, Vashil	c	6-6	0-0	0-0	1	5	6	5	12	0	1	2	0	22
00	CARTER, Keith	g	3-5	1-1	2-2	1	2	3	2	9	7	4	0	2	33
02	WALKER, Tevonn	g	5-11	2-4	3-5	3	1	4	1	15	2	1	0	0	33
05	WALKER, Darien	g	1-8	1-5	1-3	1	4	5	0	4	3	2	0	0	27
01	NICKERSON, E. Victor		0-1	0-0	3-3	0	1	1	2	3	3	5	0	0	14
10	SKARA, David		1-4	0-3	2-2	2	7	9	2	4	3	2	0	1	20
23	ADEKOYA, Jubril		2-3	0-0	0-0	0	0	0	2	4	0	0	1	0	20
	Team					1	3	4							
	Totals		25-51	11-21	11-15	10	29	39	15	72	19	16	3	3	200
			half: 15	-25 60.0 i-8 62.5	% Gan	ne: 2 ne: 1									Deadball ebounds

Eastern Kentucky 66 • 4-2 Total 3-Ptr

			Total	3-Ptr		Re	bour	ıds							
::	Player		FG-FGA	FG-FGA	FT-FTA	Off	Def	Tot	PF	TP	Α	TO	Blk	Stl	Min
42	STUTZ, Eric	f	3-8	1-3	4-4	2	0	2	0	11	2	0	1	1	20
02	WALDEN, Corey	g	4-8	2-5	3-6	2	3	5	4	13	2	0	0	1	30
05	McGLONE, Isaac	g	2-6	1-4	0-0	0	2	2	2	5	4	2	0	4	27
22	KNIPP, Timmy	g	5-10	4-8	2-2	1	4	5	3	16	1	1	3	0	31
32	POWELL, Ja'Mill	g	1-5	0-3	1-2	2	1	3	3	3	0	1	0	0	16
00	JACKSON, Paul		0-0	0-0	0-0	0	0	0	1	0	1	0	0	0	1
03	RICHARDSON, Denzel		1-6	0-2	0-0	1	2	3	0	2	1	1	0	0	15
04	MATTHEWS, Tommy		0-0	0-0	0-0	0	2	2	3	0	0	0	0	1	4
11	BABB-HARRISON, Jayle		4-7	2-5	0-0	0	0	0	2	10	1	1	0	0	18
13	NORL, Daniel		0-1	0-1	0-0	0	0	0	1	0	0	1	0	1	8
23	HOOD, Jonathan		2-9	2-6	0-0	0	3	3	0	6	1	0	0	0	16
33	MUFF, Deverin		0-1	0-0	0-0	0	0	0	0	0	0	0	1	1	14
	Team					1	0	1							
	Totals		22-61	12-37	10-14	9	17	26	19	66	13	7	5	9	200
FG	6 % 1st Half: 10-31 32.3%	2no	1 half: 12	-30 40.0	1% Gan	ne: :	22-6	1 36	.1%					E	Deadbal

Officials: Jeb Hartness, Jason Baker, John St. Clair Technical fouls: Valparaiso-None. Eastern Kentucky-None.

3FG % 1st Half: 5-18 27.8% 2nd half: 7-19 36.8% Game: 12-37 32.4% FT % 1st Half: 5-8 62.5% 2nd half: 5-6 83.3% Game: 10-14 71.4%

Score by periods	1st	2nd	Total
Valparaiso	32	40	72
Eastern Kentucky	30	36	66

Last FG - VALPO 2nd-01:54, EKU 2nd-00:10. Largest lead - VALPO by 16 2nd-03:20, EKU by 3 1st-03:18. VALPO led for 29:23. EKU led for 08:01. Game was tied for 02:36.

Game #7 Saturday, Nov. 29, 2014 Valpo 93, Murray State 58

Official Basketball Box Score -- Game Totals -- Final Statistics Murray State vs Valparaiso 11/29/14 7:30 PM at Nashville, Tenn. - Municipal Auditorium

Murray State 58

		Total	3-Ptr		Rel	bour	ıds .							
::	Player	FG-FGA	FG-FGA	FT-FTA	Off	Def	Tot	PF	TP	Α	TO	Blk	Stl	Min
02	FAIRELL, Jonathan f	1-5	0-0	0-0	2	5	7	3	2	0	4	0	0	19
04	WILLIAMS, Jarvis f	2-6	0-0	2-4	2	3	5	4	6	1	2	0	1	25
31	MOSS, Jeffery f	4-10	3-5	2-2	2	3	5	2	13	1	1	0	2	32
01	PAYNE, Cameron g	5-13	2-4	0-0	0	1	1	2	12	3	4	1	3	30
22	SAPP, T.J. g	2-8	2-7	2-2	1	1	2	2	8	3	3	0	2	31
00	LANGSTON, Wayne	1-1	0-0	0-0	0	0	0	2	2	0	0	0	0	12
12	RAMBO, Tyler	0-0	0-0	4-4	0	1	1	2	4	0	1	1	1	12
23	SEYMOUR, Justin	4-8	1-2	0-1	0	1	1	2	9	0	0	0	1	18
24	FLOMO, Kedrick	0-2	0-2	0-0	0	0	0	3	0	0	0	0	0	16
34	GILMORE, Terron	1-2	0-0	0-0	1	0	1	1	2	0	0	0	0	5
	Team				2	1	3				1			
	Totals	20-55	8-20	10-13	10	16	26	23	58	8	16	2	10	200
					٠.									

FG % 1st Half: 13-28 46.4% 2nd half: 7-27 25.9% Game: 20-55 36.4% 3FG % 1st Half: 6-8 75.0% 2nd half: 2-12 16.7% Game: 8-20 40.0% FT % 1st Half: 5-6 83.3% 2nd half: 5-7 71.4% Game: 10-13 76.9%

Valparaiso 93

			Iotai	3-PTF		Ket	ooun	Ias .							
22	Player		FG-FGA	FG-FGA	FT-FTA	Off	Def	Tot	PF	TP	Α	TO	Blk	Stl	Min
14	FERNANDEZ, Vashil	f	1-3	0-0	4-4	3	0	3	2	6	0	1	0	1	24
25	PETERS, Alec	f	9-14	5-8	3-3	3	5	8	0	26	1	2	1	1	23
00	CARTER, Keith	g	3-5	1-1	0-2	0	3	3	3	7	3	3	0	4	30
02	WALKER, Tevonn	g	3-7	0-3	2-5	0	5	5	4	8	3	3	1	3	24
05	WALKER, Darien	g	7-10	4-5	0-0	0	1	1	2	18	3	2	0	1	28
01	NICKERSON, E. Victor		1-2	0-1	5-6	0	3	3	2	7	2	1	0	0	12
03	JOSEPH, Max		0-0	0-0	0-0	0	0	0	0	0	1	1	0	0	7
10	SKARA, David		3-4	0-1	4-4	0	2	2	2	10	0	0	1	0	18
22	DAVIDSON, Nick		0-0	0-0	0-0	0	0	0	0	0	0	0	0	0	6
23	ADEKOYA, Jubril		2-5	0-0	0-0	2	5	7	0	4	3	0	0	0	23
32	CHADWICK, David		2-2	1-1	2-3	1	0	1	0	7	0	0	0	0	5
	Team					0	2	2				1			
	Totals		31-52	11-20	20-27	9	26	35	15	93	16	14	3	10	200
3FC	% 1st Half: 7-12 58.3%	2nd	i half: 17 i half: 4 i half: 12	-8 50.0	1% Gan	ne: 3 ne: 1 ne: 2	1-20	55	.0%						Deadball ebounds 3

Officials: Antinio Petty, John Stigliano, JB DeRosa Technical fouls: Murray State-TEAM. Valparaiso-None.

Score by periods	1st	2nd	Total
Murray State	37	21	58
Valparaiso	43	50	93

Last FG - MUR 2nd-03:24, VALPO 2nd-00:33.
Largest lead - MUR by 2 1st-05:04, VALPO by 35 2nd-00:33.
MUR led for 00:24 VALPO led for 35:43. Game, was tied for 03:53

Points MUR VALPO	In Paint 18 28	Off T/O 16 24	2nd Chance 7 13	Fast Break 0 6	Bench 17 28
			- 3 times ged - 2 ti		

Game #10 Saturday, Dec. 6, 2014 New Mexico 63, Valpo 46

Official Basketball Box Score -- Game Totals -- Final Statistics New Mexico vs Valparaiso 12/06/14 7:05 p.m. at Valparaiso, Ind. (ARC)

New Mexico 63 • 5-3

		Total	3-Ptr		Rel	bour	ıds							
::	Player	FG-FGA	FG-FGA	FT-FTA	Off	Def	Tot	PF	TP	Α	TO	Blk	Stl	Min
12	WILLIAMS, Devon f	4-6	0-0	2-3	3	3	6	2	10	1	3	0	1	32
11	AGET, Obij c	4-5	0-0	2-2	1	3	4	1	10	0	1	0	0	21
03	GREENWOOD, Hugh g	3-11	2-4	2-4	0	5	5	3	10	4	3	2	2	37
21	ADAMS, Xavier g	2-3	1-1	0-0	0	2	2	2	5	0	2	1	0	14
33	DELANEY, Deshawn g	6-8	0-0	5-9	1	5	6	3	17	1	1	1	1	32
20	LOGWOOD, Sam	2-5	0-1	0-0	0	6	6	2	4	0	2	1	0	20
23	FURSTINGER, Joe	0-2	0-2	1-2	0	2	2	3	1	3	1	0	0	17
25	JACOBS, Tim	2-4	0-1	2-2	0	5	5	1	6	2	2	0	0	27
	Team				1	1	2				1			
	Totals	23-44	3-9	14-22	6	32	38	17	63	11	16	5	4	200

			IULAI	3*FU		. rei	Jour	ius ,							
**	Player		FG-FGA	FG-FGA	FT-FTA	Off	Def	Tot	PF	TP	Α	TO	Blk	Stl	Min
25	PETERS, Alec	f	4-14	1-8	0-0	0	4	4	3	9	0	2	0	1	33
14	FERNANDEZ, Vashil	С	2-4	0-0	0-2	1	2	3	2	4	0	0	1	0	19
00	CARTER, Keith	g	3-9	1-5	0-0	1	3	4	1	7	4	3	0	4	38
02	WALKER, Tevonn	g	1-3	0-1	3-6	1	1	2	1	5	2	1	0	1	25
05	WALKER, Darien	g	2-13	1-6	0-0	2	2	4	2	5	0	0	0	0	25
01	NICKERSON, E. Victor		2-4	0-1	4-4	0	2	2	4	8	1	2	0	0	16
10	SKARA, David		2-4	0-1	2-2	1	3	4	5	6	1	2	0	1	26
23	ADEKOYA, Jubril		0-2	0-0	2-2	0	3	3	1	2	0	0	0	0	18
	Team					1	1	2							
	Totals		16-53	3-22	11-16	7	21	28	19	46	8	10	1	7	200
3FC	6 % 1st Half: 8-29 27.6% 6 % 1st Half: 2-11 18.2% 6 % 1st Half: 2-4 50.0%	2nd	half: 1	24 33.3 -11 9.1 -12 75.0	1% Gan	ne: 1 ne: 1	3-22	13	3.6%						Deadball lebounds 3

Officials: Pic Russell, Gene Grimshaw, Tim Fitzgerald Technical fouls: New Mexico-None. Valparaiso-None. Attendance: 4227

1st	2nd	Total
30	33	63
	30	30 33

Last FG - NM 2nd-01:45, VALPO 2nd-02:48. Largest lead - NM by 17 2nd-00:39, VALPO None. NM led for 38:23. VALPO led for 00:00. Game was tied for 01:37.

| In Off 2nd Fast | Points | Paint T/O Chance Break | NM 36 11 9 5 | VALPO 18 16 10 6

Game #8 Sunday, Nov. 30, 2014 Valpo 70, Portland 55

Official Basketball Box Score -- Game Totals -- Final Statistics Valparaiso vs Portland 11/30/14 1 PM at Nashville, Tenn. - Municipal Auditorium

Valparaiso 70 • 7-1

			Total	3-Ptr		Re	boun	ds							
**	Player		FG-FGA	FG-FGA	FT-FTA	Off	Def	Tot	PF	TP	Α	TO	Blk	Stl	Mi
14	FERNANDEZ, Vashil	f	2-5	0-0	0-0	5	5	10	2	4	0	0	3	0	2
25		f	8-13	4-6	0-0	1	2	3	3	20	1	2	0	1	3
00		g	4-10	1-4	0-0	0	2	2	2	9	4	3	0	0	3
02		g	3-8	0-3	3-5	1	6	7	2	9	1	1	0	0	2
05	WALKER, Darien	g	5-11	1-4	2-2	1	4	5	1	13	1	1	0	2	3
01	NICKERSON, E. Victor		4-5	0-1	0-0	0	1	1	1	8	1	2	0	1	1
03	JOSEPH, Max		0-0	0-0	0-0	0	0	0	0	0	0	0	0	0	
10	SKARA, David		3-5	1-1	0-1	2	1	3	3	7	1	3	1	0	2
22	DAVIDSON, Nick		0-0	0-0	0-0	1	0	1	0	0	0	0	0	0	
23	ADEKOYA, Jubril		0-1	0-0	0-0	2	1	3	1	0	0	0	0	1	2
	Team					2	1	3						- 1	
	Totals		29-58	7-19	5-8	15	23	38	15	70	9	12	4	5	20

			Total	3-Ptr		Reb	oun	ds							
	Player		FG-FGA	FG-FGA	FT-FTA	Off	Def	Tot	PF	TP	A	TO	Blk	Stl	Min
52	GERUN, Volodymyr	f	1-6	0-2	2-2	4	1	5	0	4	0	0	2	0	30
12	VAN DER MARS, Thoma	С	4-8	0-0	0-0	0	1	1	1	8	2	1	0	0	2
00	BAILEY, Kevin	g	1-8	0-2	3-3	0	3	3	3	5	2	5	1	2	37
01	PRESSLEY, Bryce	g	2-5	2-2	0-0	1	3	4	1	6	1	1	0	0	24
02	WINTERING, Alec	g	1-5	0-1	0-0	0	1	1	3	2	5	2	0	1	33
05	TYSON, D'Marques		9-11	6-8	1-2	1	0	1	2	25	0	1	0	1	17
10	TODD, Jason		2-2	1-1	0-0	0	1	1	3	5	3	1	0	1	18
11	SHARP, Bobby		0-3	0-2	0-0	0	1	1	1	0	1	0	0	0	8
14	BARKER, Riley		0-0	0-0	0-0	1	1	2	0	0	0	1	0	0	- 6
15	HARTWICH, Philipp		0-0	0-0	0-0	0	0	0	0	0	0	0	0	0	. 1
20	LIVINGSTON, Max		0-1	0-1	0-0	0	0	0	0	0	0	0	0	0	- 1
24	TAYLOR, Gabe		0-0	0-0	0-0	0	2	2	0	0	1	0	0	0	1 3
54	ZUBIZARRETA, Aitor		0-0	0-0	0-0	0	0	0	0	0	0	0	0	0	- 1
	Team					1	1	2							
	Totals		20-49	9-19	6-7	8	15	23	14	55	15	12	3	5	200
3FC	% 1st Half: 2-9 22.2%	2nc	half: 7	-25 52.0 -10 70.0 -2 100	9% Gan	ne:	0-49 9-19 6-7	47	.8% .4%						Deadb ebour 0

Officials: Antinio Petty, Jon Stigliano, Scott Smith Technical fouls: Valparaiso-None. Portland-None.

Score by periods	1st	2nd	Total
Valparaiso	42	28	70
Portland	20	35	55

Iparaiso	42	28	70	Points VALPO	Paint 32	T/O	Chance	Break	Be
rtland	20	35	55	POR	16	14	6	2	3
t FG - VALPO 2nd-01:26, POR 2 gest lead - VALPO by 26 2nd-18	:01, P	OR by					- 2 times ged - 1 ti		

Game #11 Wednesday, Dec. 10, 2014 Valpo 79, Trinity International 54

Official Basketball Box Score -- Game Totals -- Final Statistics Trinity International vs Valparaiso 12/10/14 7:05 p.m. at Valparaiso, Ind. (ARC)

Trinity International 54

			Total	3-Ptr		Rel	oour	nds							
::	Player		FG-FGA	FG-FGA	FT-FTA	Off	Def	Tot	PF	TP	Α	TO	Blk	Stl	Min
15	Chatman, David	f	4-7	0-0	2-2	0	1	1	3	10	1	1	1	0	21
45	Salem, Sam	f	1-7	1-5	0-0	0	4	4	3	3	3	1	0	1	28
34	Ball, Nate	c	1-4	0-0	3-3	0	6	6	3	5	2	1	0	1	23
03	Peeples, Justin	9	3-9	3-6	0-0	2	0	2	1	9	4	6	0	1	30
23	Amrine, Thomas	9	2-9	2-8	0-0	0	1	1	0	6	1	0	0	2	25
05	Smith, Sean	ı	0-2	0-0	0-1	1	1	2	2	0	0	1	0	1	10
10	Wadsack, Dillon		1-6	1-4	0-0	2	1	3	0	3	1	1	0	1	15
21	Ajayi, Joshua	ı	0-4	0-4	4-4	1	1	2	2	4	1	3	0	0	14
22	Glass, James		2-6	0-0	3-3	2	1	3	5	7	0	1	1	0	18
33	Badgley, Paul	ı	3-5	1-2	0-0	2	1	3	2	7	0	1	0	0	16
	Team					3	3	6							
Т	Totals	٦	17-59	8-29	12-13	13	20	33	21	54	13	16	2	7	200

Valparaiso 79 • 9-2

Valparaiso 75 V 5-2															
			Total	3-Ptr		Rel	ooun	ıds .							
::	Player		FG-FGA	FG-FGA	FT-FTA	Off	Def	Tot	PF	TP	Α	TO	Blk	Stl	Min
10	SKARA, David	f	5-8	0-1	1-2	1	3	4	1	11	3	0	2	1	23
23	ADEKOYA, Jubril	f	2-5	0-0	1-2	1	1	2	4	5	1	1	0	0	22
25	PETERS, Alec	f	2-6	0-2	3-4	0	4	4	1	7	4	0	1	0	18
00	CARTER, Keith	g	5-7	2-3	0-0	1	6	7	1	12	0	2	1	1	20
22	DAVIDSON, Nick	g	1-3	0-1	2-2	1	1	2	1	4	2	2	0	0	19
02	WALKER, Tevonn		6-11	0-2	3-4	2	1	3	1	15	2	2	0	3	19
03	JOSEPH, Max		3-7	0-2	1-4	3	1	4	0	7	2	2	0	4	20
05	WALKER, Darien		2-6	0-1	0-0	0	5	5	1	4	2	2	1	0	24
14	FERNANDEZ, Vashil		3-3	0-0	4-4	4	2	6	3	10	0	1	4	2	21
32	CHADWICK, David		2-4	0-1	0-0	0	3	3	0	4	0	0	1	0	14
	Team					1	3	4							
	Totals		31-60	2-13	15-22	14	30	44	13	79	16	12	10	11	200
EC 94 1ct Half: 16-20 EE 294 2nd half: 15-21 49 494 Campa: 21-60 E1 794 Deadhall															

FG % 1st Half: 16-29 55.2% 2nd half: 15-31 48.4% Game: 31-60 51.7% 3FG % 1st Half: 2-5 40.0% 2nd half: 0-8 0.0% Game: 2-13 15.4% FT % 1st Half: 8-13 61.5% 2nd half: 7-9 77.8% Game: 15-22 68.2%

Officials: Paul Szelc, Richard Crawford, JB DeRosa Technical fouls: Trinity International-None. Valparaiso-None.

Score by periods	1st	2nd	Total
Trinity International	24	30	54
Valparaiso	42	37	79

Last FG - TIU 2nd-05:29, VALPO 2nd-01:16. Largest lead - TIU by 6 1st-16:16, VALPO by 25 2nd-02:01. TIU led for 04:32. VALPO led for 34:08. Game was tied for 01:20.



2014-15 Valparaiso Basketball Valparaiso Combined Team Statistics (as of Dec 10, 2014) All games

RECORD:	OVERALL	HOME	AWAY	NEUTRAL
ALL GAMES	9-2	3-1	1-1	5-0
CONFERENCE	0-0	0-0	0-0	0-0
NON-CONFERENCE	9-2	3-1	1-1	5-0

| | | | | Total | | 3-Poi | nt | F-Thro | w

 |
 | Rebounds | | | |
 | | | | |
 | |
|----------------------|--|--|---|--|---|---|---|--
--
--
--
---|---|---|---|--
---|---|---|--
--|--|--|
| Player | gp-gs | min | avg | fg-fga | fg% | 3fg-fga | 3fg% | ft-fta | ft%

 | off
 | def | tot | avg | pf | dq
 | а | to | blk | stl | pts
 | avg |
| PETERS, Alec | 11-11 | 294 | 26.7 | 68-125 | .544 | 30-58 | .517 | 25-30 | .833

 | 18
 | 42 | 60 | 5.5 | 19 | 0
 | 10 | 17 | 5 | 6 | 191
 | 17.4 |
| WALKER, Darien | 11-7 | 279 | 25.4 | 43-106 | .406 | 19-48 | .396 | 11-22 | .500

 | 7
 | 35 | 42 | 3.8 | 14 | 0
 | 14 | 16 | 2 | 8 | 116
 | 10.5 |
| WALKER, Tevonn | 11-10 | 267 | 24.3 | 39-88 | .443 | 6-32 | .188 | 26-40 | .650

 | 14
 | 25 | 39 | 3.5 | 18 | 0
 | 21 | 19 | 2 | 15 | 110
 | 10.0 |
| CARTER, Keith | 11-11 | 310 | 28.2 | 34-67 | .507 | 12-30 | .400 | 5-13 | .385

 | 5
 | 30 | 35 | 3.2 | 22 | 1
 | 41 | 25 | 2 | 18 | 85
 | 7.7 |
| SKARA, David | 11-1 | 219 | 19.9 | 30-56 | .536 | 7-19 | .368 | 16-19 | .842

 | 14
 | 27 | 41 | 3.7 | 23 | 2
 | 19 | 14 | 7 | 6 | 83
 | 7.5 |
| FERNANDEZ, Vashil | 11-9 | 241 | 21.9 | 26-41 | .634 | 0-0 | .000 | 23-34 | .676

 | 30
 | 38 | 68 | 6.2 | 27 | 1
 | 3 | 9 | 29 | 7 | 75
 | 6.8 |
| NICKERSON, E. Victor | 10-0 | 128 | 12.8 | 15-28 | .536 | 3-9 | .333 | 17-20 | .850

 | 4
 | 11 | 15 | 1.5 | 16 | 0
 | 18 | 16 | 1 | 3 | 50
 | 5.0 |
| ADEKOYA, Jubril | 11-4 | 241 | 21.9 | 19-46 | .413 | 0-1 | .000 | 11-21 | .524

 | 19
 | 30 | 49 | 4.5 | 23 | 0
 | 10 | 9 | 4 | 5 | 49
 | 4.5 |
| JOSEPH, Max | 9-0 | 103 | 11.4 | 5-16 | .313 | 1-5 | .200 | 6-13 | .462

 | 5
 | 8 | 13 | 1.4 | 12 | 0
 | 8 | 15 | 0 | 7 | 17
 | 1.9 |
| DAVIDSON, Nick | 7-1 | 59 | 8.4 | 4-15 | .267 | 3-10 | .300 | 2-2 | 1.000

 | 3
 | 3 | 6 | 0.9 | 2 | 0
 | 3 | 4 | 0 | 3 | 13
 | 1.9 |
| CHADWICK, David | 7-1 | 59 | 8.4 | 4-12 | .333 | 1-4 | .250 | 2-6 | .333

 | 2
 | 8 | 10 | 1.4 | 4 | 0
 | 1 | 3 | 2 | 0 | 11
 | 1.6 |
| Team | | | | | | | | |

 | 10
 | 22 | 32 | | |
 | | 2 | | |
 | |
| Total | 11 | 2200 | | 287-600 | .478 | 82-216 | .380 | 144-220 | .655

 | 131
 | 279 | 410 | 37.3 | 180 | 4
 | 148 | 149 | 54 | 78 | 800
 | 72.7 |
| Opponents | 11 | 2200 | | 223-578 | .386 | 80-246 | .325 | 119-162 | .735

 | 100
 | 220 | 320 | 29.1 | 204 | -
 | 123 | 164 | 31 | 73 | 645
 | 58.6 |
| | PETERS, Alec WALKER, Darien WALKER, Tevonn CARTER, Keith SKARA, David FERNANDEZ, Vashil NICKERSON, E. Victor ADEKOYA, Jubril JOSEPH, Max DAVIDSON, Nick CHADWICK, David Team Total | PETERS, Alec 11-11 WALKER, Darien 11-7 WALKER, Tevonn 11-10 CARTER, Keith 11-11 SKARA, David 11-1 FERNANDEZ, Vashil 11-9 NICKERSON, E. Victor 10-0 ADEKOYA, Jubril 11-4 JOSEPH, Max 9-0 DAVIDSON, Nick 7-1 CHADWICK, David 7-1 Team Total 11 | PETERS, Alec 11-11 294 WALKER, Darien 11-7 279 WALKER, Tevonn 11-10 267 CARTER, Keith 11-11 310 SKARA, David 11-1 219 FERNANDEZ, Vashil 11-9 241 NICKERSON, E. Victor 10-0 128 ADEKOYA, Jubril 11-4 241 JOSEPH, Max 9-0 103 DAVIDSON, Nick 7-1 59 CHADWICK, David 7-1 59 Team Total 11 2200 | PETERS, Alec 11-11 294 26.7 WALKER, Darien 11-7 279 25.4 WALKER, Tevonn 11-10 267 24.3 CARTER, Keith 11-11 310 28.2 SKARA, David 11-1 219 19.9 FERNANDEZ, Vashil 11-9 241 21.9 NICKERSON, E. Victor 10-0 128 12.8 ADEKOYA, Jubril 11-4 241 21.9 JOSEPH, Max 9-0 103 11.4 DAVIDSON, Nick 7-1 59 8.4 CHADWICK, David 7-1 59 8.4 Team Total 11 2200 | Player gp-gs min avg fg-fga PETERS, Alec 11-11 294 26.7 68-125 WALKER, Darien 11-7 279 25.4 43-106 WALKER, Tevonn 11-10 267 24.3 39-88 CARTER, Keith 11-11 310 28.2 34-67 SKARA, David 11-1 219 19.9 30-56 FERNANDEZ, Vashil 11-9 241 21.9 26-41 NICKERSON, E. Victor 10-0 128 12.8 15-28 ADEKOYA, Jubril 11-4 241 21.9 19-46 JOSEPH, Max 9-0 103 11.4 5-16 DAVIDSON, Nick 7-1 59 8.4 4-15 CHADWICK, David 7-1 59 8.4 4-12 Team 11 2200 287-600 | Player gp-gs min avg fg-fga fg% PETERS, Alec 11-11 294 26.7 68-125 .544 WALKER, Darien 11-7 279 25.4 43-106 .406 WALKER, Tevonn 11-10 267 24.3 39-88 .443 CARTER, Keith 11-11 310 28.2 34-67 .507 SKARA, David 11-1 219 19.9 30-56 .536 FERNANDEZ, Vashil 11-9 241 21.9 26-41 .634 NICKERSON, E. Victor 10-0 128 12.8 15-28 .536 ADEKOYA, Jubril 11-4 241 21.9 19-46 .413 JOSEPH, Max 9-0 103 11.4 5-16 .313 DAVIDSON, Nick 7-1 59 8.4 4-15 .267 CHADWICK, David 7-1 59 8.4 4-12 .333 Team 7 7 59 8.4 | Player gp-gs min avg fg-fga fg% 3fg-fga PETERS, Alec 11-11 294 26.7 68-125 .544 30-58 WALKER, Darien 11-7 279 25.4 43-106 .406 19-48 WALKER, Tevonn 11-10 267 24.3 39-88 .443 6-32 CARTER, Keith 11-11 310 28.2 34-67 .507 12-30 SKARA, David 11-1 219 19.9 30-56 .536 7-19 FERNANDEZ, Vashil 11-9 241 21.9 26-41 .634 0-0 NICKERSON, E. Victor 10-0 128 12.8 15-28 .536 3-9 ADEKOYA, Jubril 11-4 241 21.9 19-46 .413 0-1 JOSEPH, Max 9-0 103 11.4 5-16 .313 1-5 DAVIDSON, Nick 7-1 59 8.4 4-15 .267 3-10 CHADWICK, David | Player gp-gs min avg fg-fga fg% 3fg-fga 3fg% PETERS, Alec 11-11 294 26.7 68-125 .544 30-58 .517 WALKER, Darien 11-7 279 25.4 43-106 .406 19-48 .396 WALKER, Tevonn 11-10 267 24.3 39-88 .443 6-32 .188 CARTER, Keith 11-11 310 28.2 34-67 .507 12-30 .400 SKARA, David 11-1 219 19.9 30-56 .536 7-19 .368 FERNANDEZ, Vashil 11-9 241 21.9 26-41 .634 0-0 .000 NICKERSON, E. Victor 10-0 128 12.8 15-28 .536 3-9 .333 ADEKOYA, Jubril 11-4 241 21.9 19-46 .413 0-1 .000 JOSEPH, Max 9-0 103 11.4 5-16 .313 1-5 .200 < | Player gp-gs min avg fg-fga fg% 3fg-fga 3fg% ft-fta PETERS, Alec 11-11 294 26.7 68-125 .544 30-58 .517 25-30 WALKER, Darien 11-7 279 25.4 43-106 .406 19-48 .396 11-22 WALKER, Tevonn 11-10 267 24.3 39-88 .443 6-32 .188 26-40 CARTER, Keith 11-11 310 28.2 34-67 .507 12-30 .400 5-13 SKARA, David 11-1 219 19.9 30-56 .536 7-19 .368 16-19 FERNANDEZ, Vashil 11-9 241 21.9 26-41 .634 0-0 .000 23-34 NICKERSON, E. Victor 10-0 128 12.8 15-28 .536 3-9 .333 17-20 ADEKOYA, Jubril 11-4 241 21.9 19-46 .413 0-1 .000 11-21 <td>Player gp-gs min avg fg-fga fg% 3fg-fga 3fg% ft-fta ft% PETERS, Alec 11-11 294 26.7 68-125 .544 30-58 .517 25-30 .833 WALKER, Darien 11-7 279 25.4 43-106 .406 19-48 .396 11-22 .500 WALKER, Tevonn 11-10 267 24.3 39-88 .443 6-32 .188 26-40 .650 CARTER, Keith 11-11 310 28.2 34-67 .507 12-30 .400 5-13 .385 SKARA, David 11-1 219 19.9 30-56 .536 7-19 .368 16-19 .842 FERNANDEZ, Vashil 11-9 241 21.9 26-41 .634 0-0 .000 23-34 .676 NICKERSON, E. Victor 10-0 128 12.8 15-28 .536 3-9 .333 17-20 .850 ADEKOYA, Jubril<td>Player gp-gs min avg fg-fga fg% 3fg-fga 3fg% ft-fta ft% off PETERS, Alec 11-11 294 26.7 68-125 .544 30-58 .517 25-30 .833 18 WALKER, Darien 11-7 279 25.4 43-106 .406 19-48 .396 11-22 .500 7 WALKER, Tevonn 11-10 267 24.3 39-88 .443 6-32 .188 26-40 .650 14 CARTER, Keith 11-11 310 28.2 34-67 .507 12-30 .400 5-13 .385 5 SKARA, David 11-1 219 19.9 30-56 .536 7-19 .368 16-19 .842 14 FERNANDEZ, Vashil 11-9 241 21.9 26-41 .634 0-0 .000 23-34 .676 30 NICKERSON, E. Victor 10-0 128 12.8 15-28 .536</td><td>Player gp-gs min avg fg-fga fg% 3fg-fga 3fg% ft-fta ft% off def PETERS, Alec 11-11 294 26.7 68-125 .544 30-58 .517 25-30 .833 18 42 WALKER, Darien 11-7 279 25.4 43-106 .406 19-48 .396 11-22 .500 7 35 WALKER, Tevonn 11-10 267 24.3 39-88 .443 6-32 .188 26-40 .650 14 25 CARTER, Keith 11-11 310 28.2 34-67 .507 12-30 .400 5-13 .385 5 30 SKARA, David 11-1 219 19.9 30-56 .536 7-19 .368 16-19 .842 14 27 FERNANDEZ, Vashil 11-9 241 21.9 26-41 .634 0-0 .000 23-34 .676 30 38</td><td>Player gp-gs min avg fg-fga fg% 3fg-fga 3fg/sga ft-fta ft% off def tot PETERS, Alec 11-11 294 26.7 68-125 .544 30-58 .517 25-30 .833 18 42 60 WALKER, Darien 11-7 279 25.4 43-106 .406 19-48 .396 11-22 .500 7 35 42 WALKER, Tevonn 11-10 267 24.3 39-88 .443 6-32 .188 26-40 .650 14 25 39 CARTER, Keith 11-11 310 28.2 34-67 .507 12-30 .400 5-13 .385 5 30 35 SKARA, David 11-1 219 19.9 30-56 .536 7-19 .368 16-19 .842 14 27 41 FERNANDEZ, Vashil 11-9 241 21.9 26-41 .634 0-0</td><td>Player gp-gs min avg fg-fga fg% 3fg-fga 3fg% ft-fta ft% off def tot avg PETERS, Alec 11-11 294 26.7 68-125 .544 30-58 .517 25-30 .833 18 42 60 5.5 WALKER, Darien 11-7 279 25.4 43-106 .406 19-48 .396 11-22 .500 7 35 42 3.8 WALKER, Tevonn 11-10 267 24.3 39-88 .443 6-32 .188 26-40 .650 14 25 39 3.5 CARTER, Keith 11-11 310 28.2 34-67 .507 12-30 .400 5-13 .385 5 30 35 3.2 SKARA, David 11-1 219 19.9 30-56 .536 7-19 .368 16-19 .842 14 27 41 3.7 FERNANDEZ, Vashil 11-9</td><td>Player gp-gs min avg fg-fga fg% 3fg-fga 3fg% ft-fta ft% off def tot avg pf PETERS, Alec 11-11 294 26.7 68-125 .544 30-58 .517 25-30 .833 18 42 60 5.5 19 WALKER, Darien 11-7 279 25.4 43-106 .406 19-48 .396 11-22 .500 7 35 42 3.8 14 WALKER, Tevonn 11-10 267 24.3 39-88 .443 6-32 .188 26-40 .650 14 25 39 3.5 18 CARTER, Keith 11-11 310 28.2 34-67 .507 12-30 .400 5-13 .385 5 30 35 3.2 22 SKARA, David 11-1 219 19.9 30-56 .536 7-19 .368 16-19 .842 14 27 <td< td=""><td> Player gp-gs min avg fg-fga fg% 3fg-fga 3fg% ft-fta ft% off def tot avg pf dq </td><td> Player gp-gs min avg fg-fga fg% 3fg-fga 3fg% ft-fta ft% off def tot avg pf dq a avg pf dq avg da avg da</td><td> Player gp-gs min avg fg-fga fg% 3fg-fga 3fg% ft-fta ft% off def tot avg pf dq a to </td><td> Player gp-gs min avg fg-fga fg% 3fg-fga 3fg% ft-fta ft% off def tot avg pf dq a to blk </td><td> Player Player Right Ri</td><td> Player P</td></td<></td></td> | Player gp-gs min avg fg-fga fg% 3fg-fga 3fg% ft-fta ft% PETERS, Alec 11-11 294 26.7 68-125 .544 30-58 .517 25-30 .833 WALKER, Darien 11-7 279 25.4 43-106 .406 19-48 .396 11-22 .500 WALKER, Tevonn 11-10 267 24.3 39-88 .443 6-32 .188 26-40 .650 CARTER, Keith 11-11 310 28.2 34-67 .507 12-30 .400 5-13 .385 SKARA, David 11-1 219 19.9 30-56 .536 7-19 .368 16-19 .842 FERNANDEZ, Vashil 11-9 241 21.9 26-41 .634 0-0 .000 23-34 .676 NICKERSON, E. Victor 10-0 128 12.8 15-28 .536 3-9 .333 17-20 .850 ADEKOYA, Jubril <td>Player gp-gs min avg fg-fga fg% 3fg-fga 3fg% ft-fta ft% off PETERS, Alec 11-11 294 26.7 68-125 .544 30-58 .517 25-30 .833 18 WALKER, Darien 11-7 279 25.4 43-106 .406 19-48 .396 11-22 .500 7 WALKER, Tevonn 11-10 267 24.3 39-88 .443 6-32 .188 26-40 .650 14 CARTER, Keith 11-11 310 28.2 34-67 .507 12-30 .400 5-13 .385 5 SKARA, David 11-1 219 19.9 30-56 .536 7-19 .368 16-19 .842 14 FERNANDEZ, Vashil 11-9 241 21.9 26-41 .634 0-0 .000 23-34 .676 30 NICKERSON, E. Victor 10-0 128 12.8 15-28 .536</td> <td>Player gp-gs min avg fg-fga fg% 3fg-fga 3fg% ft-fta ft% off def PETERS, Alec 11-11 294 26.7 68-125 .544 30-58 .517 25-30 .833 18 42 WALKER, Darien 11-7 279 25.4 43-106 .406 19-48 .396 11-22 .500 7 35 WALKER, Tevonn 11-10 267 24.3 39-88 .443 6-32 .188 26-40 .650 14 25 CARTER, Keith 11-11 310 28.2 34-67 .507 12-30 .400 5-13 .385 5 30 SKARA, David 11-1 219 19.9 30-56 .536 7-19 .368 16-19 .842 14 27 FERNANDEZ, Vashil 11-9 241 21.9 26-41 .634 0-0 .000 23-34 .676 30 38</td> <td>Player gp-gs min avg fg-fga fg% 3fg-fga 3fg/sga ft-fta ft% off def tot PETERS, Alec 11-11 294 26.7 68-125 .544 30-58 .517 25-30 .833 18 42 60 WALKER, Darien 11-7 279 25.4 43-106 .406 19-48 .396 11-22 .500 7 35 42 WALKER, Tevonn 11-10 267 24.3 39-88 .443 6-32 .188 26-40 .650 14 25 39 CARTER, Keith 11-11 310 28.2 34-67 .507 12-30 .400 5-13 .385 5 30 35 SKARA, David 11-1 219 19.9 30-56 .536 7-19 .368 16-19 .842 14 27 41 FERNANDEZ, Vashil 11-9 241 21.9 26-41 .634 0-0</td> <td>Player gp-gs min avg fg-fga fg% 3fg-fga 3fg% ft-fta ft% off def tot avg PETERS, Alec 11-11 294 26.7 68-125 .544 30-58 .517 25-30 .833 18 42 60 5.5 WALKER, Darien 11-7 279 25.4 43-106 .406 19-48 .396 11-22 .500 7 35 42 3.8 WALKER, Tevonn 11-10 267 24.3 39-88 .443 6-32 .188 26-40 .650 14 25 39 3.5 CARTER, Keith 11-11 310 28.2 34-67 .507 12-30 .400 5-13 .385 5 30 35 3.2 SKARA, David 11-1 219 19.9 30-56 .536 7-19 .368 16-19 .842 14 27 41 3.7 FERNANDEZ, Vashil 11-9</td> <td>Player gp-gs min avg fg-fga fg% 3fg-fga 3fg% ft-fta ft% off def tot avg pf PETERS, Alec 11-11 294 26.7 68-125 .544 30-58 .517 25-30 .833 18 42 60 5.5 19 WALKER, Darien 11-7 279 25.4 43-106 .406 19-48 .396 11-22 .500 7 35 42 3.8 14 WALKER, Tevonn 11-10 267 24.3 39-88 .443 6-32 .188 26-40 .650 14 25 39 3.5 18 CARTER, Keith 11-11 310 28.2 34-67 .507 12-30 .400 5-13 .385 5 30 35 3.2 22 SKARA, David 11-1 219 19.9 30-56 .536 7-19 .368 16-19 .842 14 27 <td< td=""><td> Player gp-gs min avg fg-fga fg% 3fg-fga 3fg% ft-fta ft% off def tot avg pf dq </td><td> Player gp-gs min avg fg-fga fg% 3fg-fga 3fg% ft-fta ft% off def tot avg pf dq a avg pf dq avg da avg da</td><td> Player gp-gs min avg fg-fga fg% 3fg-fga 3fg% ft-fta ft% off def tot avg pf dq a to </td><td> Player gp-gs min avg fg-fga fg% 3fg-fga 3fg% ft-fta ft% off def tot avg pf dq a to blk </td><td> Player Player Right Ri</td><td> Player P</td></td<></td> | Player gp-gs min avg fg-fga fg% 3fg-fga 3fg% ft-fta ft% off PETERS, Alec 11-11 294 26.7 68-125 .544 30-58 .517 25-30 .833 18 WALKER, Darien 11-7 279 25.4 43-106 .406 19-48 .396 11-22 .500 7 WALKER, Tevonn 11-10 267 24.3 39-88 .443 6-32 .188 26-40 .650 14 CARTER, Keith 11-11 310 28.2 34-67 .507 12-30 .400 5-13 .385 5 SKARA, David 11-1 219 19.9 30-56 .536 7-19 .368 16-19 .842 14 FERNANDEZ, Vashil 11-9 241 21.9 26-41 .634 0-0 .000 23-34 .676 30 NICKERSON, E. Victor 10-0 128 12.8 15-28 .536 | Player gp-gs min avg fg-fga fg% 3fg-fga 3fg% ft-fta ft% off def PETERS, Alec 11-11 294 26.7 68-125 .544 30-58 .517 25-30 .833 18 42 WALKER, Darien 11-7 279 25.4 43-106 .406 19-48 .396 11-22 .500 7 35 WALKER, Tevonn 11-10 267 24.3 39-88 .443 6-32 .188 26-40 .650 14 25 CARTER, Keith 11-11 310 28.2 34-67 .507 12-30 .400 5-13 .385 5 30 SKARA, David 11-1 219 19.9 30-56 .536 7-19 .368 16-19 .842 14 27 FERNANDEZ, Vashil 11-9 241 21.9 26-41 .634 0-0 .000 23-34 .676 30 38 | Player gp-gs min avg fg-fga fg% 3fg-fga 3fg/sga ft-fta ft% off def tot PETERS, Alec 11-11 294 26.7 68-125 .544 30-58 .517 25-30 .833 18 42 60 WALKER, Darien 11-7 279 25.4 43-106 .406 19-48 .396 11-22 .500 7 35 42 WALKER, Tevonn 11-10 267 24.3 39-88 .443 6-32 .188 26-40 .650 14 25 39 CARTER, Keith 11-11 310 28.2 34-67 .507 12-30 .400 5-13 .385 5 30 35 SKARA, David 11-1 219 19.9 30-56 .536 7-19 .368 16-19 .842 14 27 41 FERNANDEZ, Vashil 11-9 241 21.9 26-41 .634 0-0 | Player gp-gs min avg fg-fga fg% 3fg-fga 3fg% ft-fta ft% off def tot avg PETERS, Alec 11-11 294 26.7 68-125 .544 30-58 .517 25-30 .833 18 42 60 5.5 WALKER, Darien 11-7 279 25.4 43-106 .406 19-48 .396 11-22 .500 7 35 42 3.8 WALKER, Tevonn 11-10 267 24.3 39-88 .443 6-32 .188 26-40 .650 14 25 39 3.5 CARTER, Keith 11-11 310 28.2 34-67 .507 12-30 .400 5-13 .385 5 30 35 3.2 SKARA, David 11-1 219 19.9 30-56 .536 7-19 .368 16-19 .842 14 27 41 3.7 FERNANDEZ, Vashil 11-9 | Player gp-gs min avg fg-fga fg% 3fg-fga 3fg% ft-fta ft% off def tot avg pf PETERS, Alec 11-11 294 26.7 68-125 .544 30-58 .517 25-30 .833 18 42 60 5.5 19 WALKER, Darien 11-7 279 25.4 43-106 .406 19-48 .396 11-22 .500 7 35 42 3.8 14 WALKER, Tevonn 11-10 267 24.3 39-88 .443 6-32 .188 26-40 .650 14 25 39 3.5 18 CARTER, Keith 11-11 310 28.2 34-67 .507 12-30 .400 5-13 .385 5 30 35 3.2 22 SKARA, David 11-1 219 19.9 30-56 .536 7-19 .368 16-19 .842 14 27 <td< td=""><td> Player gp-gs min avg fg-fga fg% 3fg-fga 3fg% ft-fta ft% off def tot avg pf dq </td><td> Player gp-gs min avg fg-fga fg% 3fg-fga 3fg% ft-fta ft% off def tot avg pf dq a avg pf dq avg da avg da</td><td> Player gp-gs min avg fg-fga fg% 3fg-fga 3fg% ft-fta ft% off def tot avg pf dq a to </td><td> Player gp-gs min avg fg-fga fg% 3fg-fga 3fg% ft-fta ft% off def tot avg pf dq a to blk </td><td> Player Player Right Ri</td><td> Player P</td></td<> | Player gp-gs min avg fg-fga fg% 3fg-fga 3fg% ft-fta ft% off def tot avg pf dq | Player gp-gs min avg fg-fga fg% 3fg-fga 3fg% ft-fta ft% off def tot avg pf dq a avg pf dq avg da avg da | Player gp-gs min avg fg-fga fg% 3fg-fga 3fg% ft-fta ft% off def tot avg pf dq a to | Player gp-gs min avg fg-fga fg% 3fg-fga 3fg% ft-fta ft% off def tot avg pf dq a to blk | Player Player Right Ri | Player P |

TEAM STATISTICS	VALPO	OPP
SCORING	800	645
Points per game	72.7	58.6
Scoring margin	+14.1	-
FIELD GOALS-ATT	287-600	223-578
Field goal pct	.478	.386
3 POINT FG-ATT	82-216	80-246
3-point FG pct	.380	.325
3-pt FG made per game	7.5	7.3
FREE THROWS-ATT	144-220	119-162
Free throw pct	.655	.735
F-Throws made per game	13.1	10.8
REBOUNDS	410	320
Rebounds per game	37.3	29.1
Rebounding margin	+8.2	-
ASSISTS	148	123
Assists per game	13.5	11.2
TURNOVERS	149	164
Turnovers per game	13.5	14.9
Turnover margin	+1.4	-
Assist/turnover ratio	1.0	0.8
STEALS	78	73
Steals per game	7.1	6.6
BLOCKS	54	31
Blocks per game	4.9	2.8
ATTENDANCE	10234	8208
Home games-Avg/Game	4-2558	2-3984
Neutral site-Avg/Game	-	5-48

Score by Periods	1st	2nd	Totals
Valparaiso	408	392	800
Opponents	303	342	645

Date	Opponent		Score	Att.
11/14/14	EAST TENNESSEE STATE	W	90-76	2912
11/16/14	at Missouri	L	41-56	5369
11/19/14	IU SOUTH BEND	W	91-55	2051
11/21/14	vs Arkansas Pine Bluff	W	59-46	0
11/23/14	vs Maine	W	93-70	0
11/28/14	vs Drake	W	66-46	0
11/29/14	vs Murray State	W	93-58	0
11/30/14	vs Portland	W	70-55	239
12/03/14	at Eastern Kentucky	W	72-66	2600
12/06/14	NEW MEXICO	L	46-63	4227
12/10/14	TRINITY INTERNATIONAL	W	79-54	1044

^{* -} Conference game

2014-15 Valparaiso Basketball Valparaiso Team Game-by-Game (as of Dec 12, 2014) All games

TEAM STATISTICS

				Total		3-Pointers Free throws		Rebounds												
Opponent	Date	Score		fg-fga	pct	3fg-fga	pct	ft-fta	pct	off	def	tot	avg	pf	а	t/o	blk	stl	pts	avg
EAST TENNESSEE STAT	11/14/14	90-76	W	26-52	.500	10-18	.556	28-43	.651	9	33	42	42.0	17	12	13	6	5	90	90.0
at Missouri	11/16/14	41-56	L	15-46	.326	4-18	.222	7-12	.583	6	22	28	35.0	18	8	14	4	3	41	65.5
IU SOUTH BEND	11/19/14	91-55	W	35-64	.547	10-24	.417	11-20	.550	18	32	50	40.0	15	21	18	6	9	91	74.0
vs Arkansas Pine Bluff	11/21/14	59-46	W	23-49	.469	5-19	.263	8-14	.571	18	19	37	39.2	17	11	17	5	5	59	70.2
vs Maine	11/23/14	93-70	W	32-60	.533	12-21	.571	17-26	.654	12	24	36	38.6	19	16	19	9	14	93	74.8
vs Drake	11/28/14	66-46	W	24-55	.436	7-21	.333	11-17	.647	13	20	33	37.7	17	12	4	3	6	66	73.3
vs Murray State	11/29/14	93-58	W	31-52	.596	11-20	.550	20-27	.741	9	26	35	37.3	15	16	14	3	10	93	76.1
vs Portland	11/30/14	70-55	W	29-58	.500	7-19	.368	5-8	.625	15	23	38	37.4	15	9	12	4	5	70	75.4
at Eastern Kentucky	12/03/14	72-66	W	25-51	.490	11-21	.524	11-15	.733	10	29	39	37.6	15	19	16	3	3	72	75.0
NEW MEXICO	12/06/14	46-63	L	16-53	.302	3-22	.136	11-16	.688	7	21	28	36.6	19	8	10	1	7	46	72.1
TRINITY INTERNATIONAL	12/10/14	79-54	W	31-60	.517	2-13	.154	15-22	.682	14	30	44	37.3	13	16	12	10	11	79	72.7
Valparaiso		800		287-600	.478	82-216	.380	144-220	.655	131	279	410	37.3	180	148	149	54	78	800	72.7
Opponents		645		223-578	.386	80-246	.325	119-162	.735	100	220	320	29.1	204	123	164	31	73	645	58.6

Games played: 11 Points/game: 72.7 FG Pct: 47.8 3FG Pct: 38.0 FT Pct: 65.5 Rebounds/game: 37.3 Assists/game: 13.5 Turnovers/game: 13.5 Assist/turnover ratio: 1.0 Steals/game: 7.1

Steals/game: 7.1 Blocks/game: 4.9

2014-15 Valparaiso Basketball Valparaiso Points-Rebounds-Assists (as of Dec 12, 2014) All games

				00	01	02	03	05	10	14
Opponent	Date	Score		CARTER,KEI	NICKERSON,	WALKER,TEV	JOSEPH,MAX	WALKER,DAR	SKARA,DAVI	FERNANDEZ,
EAST TENNESSEE STATE	11/14/14	90-76	W	3-2-4	0-0-1	16-4-3	3-0-1	20-8-1	11-5-1	2-5-0
at Missouri	11/16/14	41-56	L	0-3-3	12-1-1	6-1-0	0-2-0	6-1-1	5-1-1	2-5-0
IU SOUTH BEND	11/19/14	91-55	W	10-5-2	3-0-3	10-3-2	3-4-3	10-6-0	17-5-6	13-10-1
vs Arkansas Pine Bluff	11/21/14	59-46	W	7-1-7	3-4-0	6-3-2	0-0-0	6-2-1	0-4-0	11-7-0
vs Maine	11/23/14	93-70	W	6-3-4	3-2-4	16-4-2	2-3-1	11-2-2	10-3-1	6-6-2
vs Drake	11/28/14	66-46	W	15-2-3	3-1-2	4-3-2	2-0-0	19-3-0	2-1-2	5-7-0
vs Murray State	11/29/14	93-58	W	7-3-3	7-3-2	8-5-3	0-0-1	18-1-3	10-2-0	6-3-0
vs Portland	11/30/14	70-55	W	9-2-4	8-1-1	9-7-1	0-0-0	13-5-1	7-3-1	4-10-0
at Eastern Kentucky	12/03/14	72-66	W	9-3-7	3-1-3	15-4-2	DNP	4-5-3	4-9-3	12-6-0
NEW MEXICO	12/06/14	46-63	L	7-4-4	8-2-1	5-2-2	DNP	5-4-0	6-4-1	4-3-0
TRINITY INTERNATIONAL	12/10/14	79-54	W	12-7-0	DNP	15-3-2	7-4-2	4-5-2	11-4-3	10-6-0

				22	23	25	32
Opponent	Date	Score		DAVIDSON,N	ADEKOYA,JU	PETERS,ALE	CHADWICK,D
EAST TENNESSEE STATE	11/14/14	90-76	W	0-0-0	8-6-1	27-6-0	0-0-0
at Missouri	11/16/14	41-56	L	DNP	3-8-1	7-4-1	0-0-0
IU SOUTH BEND	11/19/14	91-55	W	3-0-1	8-6-1	14-5-1	0-4-1
vs Arkansas Pine Bluff	11/21/14	59-46	W	DNP	7-7-1	19-7-0	DNP
vs Maine	11/23/14	93-70	W	6-1-0	2-2-0	31-6-0	0-1-0
vs Drake	11/28/14	66-46	W	0-2-0	6-5-2	10-6-1	0-1-0
vs Murray State	11/29/14	93-58	W	0-0-0	4-7-3	26-8-1	7-1-0
vs Portland	11/30/14	70-55	W	0-1-0	0-3-0	20-3-1	DNP
at Eastern Kentucky	12/03/14	72-66	W	DNP	4-0-0	21-7-1	DNP
NEW MEXICO	12/06/14	46-63	L	DNP	2-3-0	9-4-0	DNP
TRINITY INTERNATIONAL	12/10/14	79-54	W	4-2-2	5-2-1	7-4-4	4-3-0

2014-15 Valparaiso Basketball Valparaiso Game-by-Game Highs (as of Dec 12, 2014) All games

Opponent	Date	Score	Points	Rebounds	Assists	Steals	Blocked shots
EAST TENNESSEE STATE	11/14/14	90-76	27-PETERS, Alec	8-WALKER, Darien	4-CARTER, Keith	1-JOSEPH, Max ADEKOYA, Jubril WALKER, Darien PETERS, Alec SKARA, David	2-FERNANDEZ, Vas PETERS, Alec
at Missouri	11/16/14	41-56	12-NICKERSON, E. Vi	8-ADEKOYA, Jubril	3-CARTER, Keith	1-JOSEPH, Max WALKER, Tevonn PETERS, Alec	2-FERNANDEZ, Vas
IU SOUTH BEND	11/19/14	91-55	17-SKARA, David	10-FERNANDEZ, Vas	6-SKARA, David	2-DAVIDSON, Nick WALKER, Darien ADEKOYA, Jubril	3-FERNANDEZ, Vas
vs Arkansas Pine Bluff	11/21/14	59-46	19-PETERS, Alec	7-PETERS, Alec FERNANDEZ, Vashi ADEKOYA, Jubril	7-CARTER, Keith	4-WALKER, Tevonn	5-FERNANDEZ, Vas
vs Maine	11/23/14	93-70	31-PETERS, Alec	6-FERNANDEZ, Vas PETERS, Alec	4-NICKERSON, E. Vi CARTER, Keith	4-FERNANDEZ, Vas	6-FERNANDEZ, Vas
vs Drake	11/28/14	66-46	19-WALKER, Darien	7-FERNANDEZ, Vas	3-CARTER, Keith	2-CARTER, Keith NICKERSON, E. Vic	1-WALKER, Tevonn CHADWICK, David FERNANDEZ, Vashi
vs Murray State	11/29/14	93-58	26-PETERS, Alec	8-PETERS, Alec	3-ADEKOYA, Jubril WALKER, Darien WALKER, Tevonn CARTER, Keith	4-CARTER, Keith	1-WALKER, Tevonn SKARA, David PETERS, Alec
vs Portland	11/30/14	70-55	20-PETERS, Alec	10-FERNANDEZ, Vas	4-CARTER, Keith	2-WALKER, Darien	3-FERNANDEZ, Vas
at Eastern Kentucky	12/03/14	72-66	21-PETERS, Alec	9-SKARA, David	7-CARTER, Keith	2-CARTER, Keith	2-FERNANDEZ, Vas
NEW MEXICO	12/06/14	46-63	9-PETERS, Alec	4-SKARA, David WALKER, Darien CARTER, Keith PETERS, Alec	4-CARTER, Keith	4-CARTER, Keith	1-FERNANDEZ, Vas
TRINITY INTERNATIONAL	12/10/14	79-54	15-WALKER, Tevonn	7-CARTER, Keith	4-PETERS, Alec	4-JOSEPH, Max	4-FERNANDEZ, Vas

					Ind	livid	ual Ca	reei	· Hi	sto	ry									
						ļ	ADEKOYA	, Jubri												
		1	Total		3-Point		F-Throw	s		Rebo	unds							- 1	Scoring	
Season	gp-gs	min/avg	fg-fga	pct	fg-fga	pct	ft-fta	pct	off	def	tot	avg	pf	fo	ast	to	blk	stl	pts av	vg
2013-14	34-24	650/19.1	73-136	.537	5-29	.172	45-73	.616	24	93	117	3.4	73	2	43	43	2	15	196 5	5.8
2014-15	11-4	241/21.9	19-46	.413	0-1	.000	11-21	.524	19	30	49	4.5	23	0	10	9	4	5	-	1.5
TOTAL	45-28	891/19.8	92-182	.505	5-30	.167	56-94	.596	43	123	166	3.7	96	2	53	52	6	20	245 5	5.4
							CARTER,	Keith												
			Total		3-Point	1	F-Throw	s		Rebo	unds							- 1	Scoring	
Season	gp-gs	min/avg	fg-fga	pct	fg-fga	pct	ft-fta	pct	off	def	tot	avg	pf	fo	ast	to	blk	stl	pts av	vg
2012-13*	3-0	39/13.0	3-4	.750		1.000	1-3	.333	0	3	3	1.0	3	0	3	1	0	1		3.0
2013-14	22-4	407/18.5	43-101	.426	18-45	.400	22-33	.667	3	36	39	1.8	47	1	51	37	3	23		5.7
2014-15	11-11	310/28.2	34-67	.507	12-30	.400	5-13	.385	5	30	35	3.2	22	1	41 92	25	2	18		7.7
TOTAL All*	33-15 36-15	717/21.7 756/21.0	77-168 80-172	.458 .465	30-75 32-77	.400 .416	27-46 28-49	.587 .571	8 8	66 69	74 77	2.2 2.1	69 72	2 2	92 95	62 63	5 5	41 42		6.4 6.1
711	30-13	730/21.0	00-172	.+00	0Z-11	.+10	20-43	.57 1	U	03	,,	2.11	12	_	33	00	5	74	220 0	/. I
* Statistics f	rom prior	team/school																		
						С	HADWICK	(, Davi	d											
		I	Total		3-Point	C	HADWICK F-Throw	1	d	Rebo	unds							1	Scoring	
Season	gp-gs	min/avg	Total fg-fga	pct	3-Point fg-fga	pct		s pct	d off	Rebo def	unds tot	avg	pf	fo	ast	to	blk	stl	J	<u>vg</u>
Season 2010-11*	gp-gs 22-0	min/avg 138/6.3	fg-fga 16-27	.593	fg-fga 1-8	pct	F-Throws ft-fta 2-4	s pct	off 6	def 15	tot 21	1.0	pf 11	0	4	4	3	1	pts av 35 1	.6
2010-11* 2011-12*	22-0 30-0	138/6.3 209/7.0	fg-fga 16-27 19-42	.593 .452	fg-fga 1-8 3-10	pct .125 .300	F-Throws ft-fta 2-4 4-4	s pct .500 1.000	off 6 5	def 15 22	tot 21 27	1.0 0.9	11 18	0	4 3	4 11	3 7	1	pts av 35 1 45 1	.6 .5
2010-11* 2011-12* 2013-14	22-0 30-0 12-0	138/6.3 209/7.0 84/7.0	fg-fga 16-27 19-42 15-29	.593 .452 .517	fg-fga 1-8 3-10 4-10	pct .125 .300 .400	F-Throws ft-fta 2-4 4-4 1-4	s pct .500 1.000 .250	off 6 5 5	def 15 22 8	21 27 13	1.0 0.9 1.1	11 18 1	0 0 0	4 3 5	4 11 4	3 7 2	1	pts av 35 1 45 1 35 2	.6 .5 2.9
2010-11* 2011-12* 2013-14 2014-15	22-0 30-0 12-0 7-1	138/6.3 209/7.0 84/7.0 59/8.4	fg-fga 16-27 19-42 15-29 4-12	.593 .452 .517 .333	fg-fga 1-8 3-10 4-10 1-4	pct .125 .300 .400	F-Throw ft-fta 2-4 4-4 1-4 2-6	s pct .500 1.000 .250 .333	off 6 5 5	def 15 22 8 8	tot 21 27 13 10	1.0 0.9 1.1 1.4	11 18 1 4	0 0 0 0	4 3 5 1	4 11 4 3	3 7 2 2	1 6 2 0	9ts av 35 1 45 1 35 2 11 1	1.6 1.5 2.9
2010-11* 2011-12* 2013-14 2014-15 TOTAL	22-0 30-0 12-0 7-1 19-1	138/6.3 209/7.0 84/7.0 59/8.4 143/7.5	16-27 19-42 15-29 4-12 19-41	.593 .452 .517 .333 .463	fg-fga 1-8 3-10 4-10 1-4 5-14	pct .125 .300 .400 .250 .357	F-Throw ft-fta 2-4 4-4 1-4 2-6 3-10	s pct .500 1.000 .250 .333 .300	off 6 5 5 2 7	def 15 22 8 8 16	tot 21 27 13 10 23	1.0 0.9 1.1 1.4 1.2	11 18 1 4 5	0 0 0 0	4 3 5 1 6	4 11 4 3 7	3 7 2 2 4	1 6 2 0 2	9ts av 35 1 45 1 35 2 11 1 46 2	1.6 2.9 1.6 2.4
2010-11* 2011-12* 2013-14 2014-15	22-0 30-0 12-0 7-1	138/6.3 209/7.0 84/7.0 59/8.4	fg-fga 16-27 19-42 15-29 4-12	.593 .452 .517 .333	fg-fga 1-8 3-10 4-10 1-4	pct .125 .300 .400	F-Throw ft-fta 2-4 4-4 1-4 2-6	s pct .500 1.000 .250 .333	off 6 5 5	def 15 22 8 8	tot 21 27 13 10	1.0 0.9 1.1 1.4	11 18 1 4	0 0 0 0	4 3 5 1	4 11 4 3	3 7 2 2	1 6 2 0	9ts av 35 1 45 1 35 2 11 1 46 2	1.6 1.5 2.9
2010-11* 2011-12* 2013-14 2014-15 TOTAL	22-0 30-0 12-0 7-1 19-1 71-1	138/6.3 209/7.0 84/7.0 59/8.4 143/7.5 490/6.9	16-27 19-42 15-29 4-12 19-41	.593 .452 .517 .333 .463	fg-fga 1-8 3-10 4-10 1-4 5-14	pct .125 .300 .400 .250 .357	F-Throw ft-fta 2-4 4-4 1-4 2-6 3-10	s pct .500 1.000 .250 .333 .300	off 6 5 5 2 7	def 15 22 8 8 16	tot 21 27 13 10 23	1.0 0.9 1.1 1.4 1.2	11 18 1 4 5	0 0 0 0	4 3 5 1 6	4 11 4 3 7	3 7 2 2 4	1 6 2 0 2	9ts av 35 1 45 1 35 2 11 1 46 2	1.6 2.9 1.6 2.4
2010-11* 2011-12* 2013-14 2014-15 TOTAL All*	22-0 30-0 12-0 7-1 19-1 71-1	138/6.3 209/7.0 84/7.0 59/8.4 143/7.5 490/6.9	16-27 19-42 15-29 4-12 19-41	.593 .452 .517 .333 .463	fg-fga 1-8 3-10 4-10 1-4 5-14	pct .125 .300 .400 .250 .357 .281	F-Throw ft-fta 2-4 4-4 1-4 2-6 3-10	s pct .500 1.000 .250 .333 .300 .500	off 6 5 5 2 7 18	def 15 22 8 8 16	tot 21 27 13 10 23	1.0 0.9 1.1 1.4 1.2	11 18 1 4 5	0 0 0 0	4 3 5 1 6	4 11 4 3 7	3 7 2 2 4	1 6 2 0 2	9ts av 35 1 45 1 35 2 11 1 46 2	1.6 2.9 1.6 2.4
2010-11* 2011-12* 2013-14 2014-15 TOTAL All*	22-0 30-0 12-0 7-1 19-1 71-1	138/6.3 209/7.0 84/7.0 59/8.4 143/7.5 490/6.9	16-27 19-42 15-29 4-12 19-41	.593 .452 .517 .333 .463	fg-fga 1-8 3-10 4-10 1-4 5-14	pct .125 .300 .400 .250 .357 .281	F-Throw: ft-fta 2-4 4-4 1-4 2-6 3-10 9-18	s pct .500 1.000 .250 .333 .300 .500	off 6 5 5 2 7 18	def 15 22 8 8 16	tot 21 27 13 10 23 71	1.0 0.9 1.1 1.4 1.2	11 18 1 4 5	0 0 0 0	4 3 5 1 6	4 11 4 3 7	3 7 2 2 4	1 6 2 0 2	9ts av 35 1 45 1 35 2 11 1 46 2	1.6 2.9 1.6 2.4
2010-11* 2011-12* 2013-14 2014-15 TOTAL All*	22-0 30-0 12-0 7-1 19-1 71-1	138/6.3 209/7.0 84/7.0 59/8.4 143/7.5 490/6.9	fg-fga 16-27 19-42 15-29 4-12 19-41 54-110	.593 .452 .517 .333 .463	fg-fga 1-8 3-10 4-10 1-4 5-14 9-32	pct .125 .300 .400 .250 .357 .281	F-Throw: ft-fta 2-4 4-4 1-4 2-6 3-10 9-18	s pct .500 1.000 .250 .333 .300 .500	off 6 5 5 2 7 18	def 15 22 8 8 16 53	tot 21 27 13 10 23 71	1.0 0.9 1.1 1.4 1.2	11 18 1 4 5	0 0 0 0	4 3 5 1 6	4 11 4 3 7	3 7 2 2 4	1 6 2 0 2	pts av 35 1 45 1 35 2 11 1 46 2 126 1	1.6 2.9 1.6 2.4
2010-11* 2011-12* 2013-14 2014-15 TOTAL All* * Statistics f	22-0 30-0 12-0 7-1 19-1 71-1	138/6.3 209/7.0 84/7.0 59/8.4 143/7.5 490/6.9 team/school	fg-fga 16-27 19-42 15-29 4-12 19-41 54-110 Total fg-fga 7-15	.593 .452 .517 .333 .463 .491	fg-fga 1-8 3-10 4-10 1-4 5-14 9-32 3-Point fg-fga 2-5	pct .125 .300 .400 .250 .357 .281 pct .400	F-Throw: ft-fta 2-4 4-4 1-4 2-6 3-10 9-18 DAVIDSOI F-Throw: ft-fta 6-6	s pct .500 1.000 .250 .333 .300 .500	off 6 5 5 2 7 18	def 15 22 8 8 16 53 Rebo def	tot 21 27 13 10 23 71 unds tot 8	1.0 0.9 1.1 1.4 1.2 1.0	11 18 1 4 5 34	0 0 0 0 0	4 3 5 1 6 13	4 11 4 3 7 22 to	3 7 2 2 4 14	1 6 2 0 2 9 stl 3	pts av 35 1 45 1 35 2 11 1 46 2 126 1 Scoring pts av 22 1	.6 .5 2.9 .6 2.4 .8
2010-11* 2011-12* 2013-14 2014-15 TOTAL All* * Statistics f	22-0 30-0 12-0 7-1 19-1 71-1 rom prior	138/6.3 209/7.0 84/7.0 59/8.4 143/7.5 490/6.9 team/school	fg-fga 16-27 19-42 15-29 4-12 19-41 54-110 Total fg-fga	.593 .452 .517 .333 .463 .491	fg-fga 1-8 3-10 4-10 1-4 5-14 9-32 3-Point fg-fga	pct .125 .300 .400 .250 .357 .281	F-Throw: ft-fta 2-4 4-4 1-4 2-6 3-10 9-18 DAVIDSOI F-Throw: ft-fta 6-6 2-2	s pct .500 1.000 .250 .333 .300 .500 N, Nick	off 6 5 5 2 7 18	def 15 22 8 8 16 53	tot 21 27 13 10 23 71 unds tot	1.0 0.9 1.1 1.4 1.2 1.0	11 18 1 4 5 34	0 0 0 0 0	4 3 5 1 6 13	4 11 4 3 7 22	3 7 2 2 4 14	1 6 2 0 2 9	pts av 35 1 45 1 35 2 11 1 46 2 126 1 Scoring pts av 22 1 13 1	.6 1.5 2.9 1.6 2.4 1.8

			Total		3-Point	:	F-Throw	vs		Rebo	unds								Scori	ng
Season	gp-gs	min/avg	fg-fga	pct	fg-fga	pct	ft-fta	pct	off	def	tot	avg	pf	fo	ast	to	blk	stl	pts	avg
2013-14	14-0	67/4.8	7-15	.467	2-5	.400	6-6	1.000	2	6	8	0.6	1	0	10	3	0	3	22	1.6
2014-15	7-1	59/8.4	4-15	.267	3-10	.300	2-2	1.000	3	3	6	0.9	2	0	3	4	0	3	13	1.9
	1								_	_			_	_		_	_			

						F	ERNANDE	Z, Vas	hil											
		- 1	Total	ĺ	3-Point		F-Throw	s		Rebo	ounds								Scori	ng
Season	gp-gs	min/avg	fg-fga	pct	fg-fga	pct	ft-fta	pct	off	def	tot	avg	pf	fo	ast	to	blk	stl	pts	avg
2012-13	27-0	197/7.3	13-22	.591	0-0	.000	4-14	.286	10	28	38	1.4	29	0	4	18	14	2	30	1.1
2013-14	34-17	655/19.3	52-90	.578	0-0	.000	41-86	.477	53	120	173	5.1	101	7	6	36	58	13	145	4.3
2014-15	11-9	241/21.9	26-41	.634	0-0	.000	23-34	.676	30	38	68	6.2	27	1	3	9	29	7	75	6.8
TOTAL	72-26	1093/15.2	91-153	.595	0-0	.000	68-134	.507	93	186	279	3.9	157	8	13	63	101	22	250	3.5

							HAMMINK,	, Shar	ie											
			Total		3-Point		F-Throw	s		Rebo	unds								Scori	ng
Season	gp-gs	min/avg	fg-fga	pct	fg-fga	pct	ft-fta	pct	off	def	tot	avg	pf	fo	ast	to	blk	stl	pts	avg
2012-13*	26-2	281/10.8	19-55	.345	5-22	.227	11-19	.579	24	19	43	1.7	29	0	20	20	3	4	54	2.1
2013-14*	21-0	121/5.8	9-16	.563	0-3	.000	2-7	.286	10	11	21	1.0	15	0	4	10	1	2	20	1.0
All*	47-2	402/8.6	28-71	.394	5-25	.200	13-26	.500	34	30	64	1.4	44	0	24	30	4	6	74	1.6

^{*} Statistics from prior team/school

Individual Career History

JOSEPH, Max

Season 2014-15 TOTAL	gp-gs 9-0 9-0	min/avg 103/11.4 103/11.4	Total fg-fga 5-16 5-16	pct .313 .313	3-Point fg-fga 1-5 1-5	.200 .200	F-Throw ft-fta 6-13 6-13	s pct .462 .462	off 5 5	Rebo def 8 8	unds tot 13 13	avg 1.4 1.4	pf 12 12	fo 0 0	8 8	to 15 15	blk 0 0	stl 7 7	Scoring pts avg 17 1.9 17 1.9
						LEV	INGSTON	SIMO	N, C.										
		1	Total	1	3-Point	- 1	F-Throw	s		Rebo	unds	-						- 1	Scoring
Season	gp-gs	min/avg	fg-fga	pct	fg-fga	pct	ft-fta	pct	off	def	tot	avg	pf	fo	ast	to	blk	stl	pts avg
2013-14*	8-0	18/2.3	0-2	.000	0-0	.000	0-0 0-0	.000	0	3	3	0.4 0.4	5 5	0	1 1	0	0	2	0 0.0 0 0.0
All*	8-0	18/2.3	0-2	.000	0-0	.000	0-0	.000	U	3	3	0.4	5	U	ı	U	U	2	0 0.0
* Statistics f	rom prior	team/schoo	l																
						NIC	CKERSON,	E. Vi	ctor										
		1	Total	1	3-Point	- 1	F-Throw	s		Rebo	unds							- 1	Scoring
Season	gp-gs	min/avg	fg-fga	pct	fg-fga	pct	ft-fta	pct	off	def	tot	avg	pf	fo	ast	to	blk	stl	pts avg
2011-12*	30-4	506/16.9	30-93	.323	3-19	.158	29-53	.547	25	37	62	2.1	52	1	24	32	6	23	92 3.1
2012-13* 2014-15	30-15 10-0	674/22.5 128/12.8	54-151 15-28	.358 .536	11-47 3-9	.234	54-80 17-20	.675 .850	22 4	57 11	79 15	2.6 1.5	60 16	1 0	34 18	50 16	4 1	20 3	173 5.8 50 5.0
TOTAL	10-0	128/12.8	15-28	.536	3-9	.333	17-20	.850	4	11	15	1.5	16	0	18	16	1	3	50 5.0
All*	70-19	1308/18.7	99-272	.364	17-75	.227	100-153	.654	51	105	156	2.2	128	2	76	98	11	46	315 4.5
* Statistics f	rom prior	team/schoo	I																
							PETERS,	Alec											
		1		1		1		1				1						1	•
Season	an-ac	min/avg	Total fg-fga	pct	3-Point fg-fga	pct	F-Throw ft-fta	s pct	off	Rebo def	unds tot	avg	nf	fo	ast	to	blk	stl	Scoring
2013-14	gp-gs 34-34	1006/29.6	154-314	.490	57-149	.383	68-88	.773	33	131	164	4.8	<u>pf</u> 75	0	49	65	5	29	pts avg 433 12.7
2014-15	11-11	294/26.7	68-125	.544	30-58	.517	25-30	.833	18	42	60	5.5	19	0	10	17	5	6	191 17.4
TOTAL	45-45	1300/28.9	222-439	.506	87-207	.420	93-118	.788	51	173	224	5.0	94	0	59	82	10	35	624 13.9
							SKARA,	David											
		1	Total	ı	3-Point	1	•	1		Rebo	unds	1						1	Scorina
Season	gp-gs	min/avg	Total fg-fga	pct	3-Point fg-fga	pct	F-Throw ft-fta	1	off	Rebo def	unds tot	avg	pf	fo	ast	to	blk	stl	Scoring pts avg
2014-15	11-1	219/19.9	fg-fga 30-56	.536	fg-fga 7-19	.368	F-Throw ft-fta 16-19	s pct	14	def 27	tot 41	3.7	23	2	19	14	7	6	pts avg 83 7.5
			fg-fga		fg-fga		F-Throw ft-fta	s pct		def	tot								pts avg
2014-15	11-1	219/19.9	fg-fga 30-56	.536	fg-fga 7-19	.368 .368	F-Throw ft-fta 16-19	s pct .842 .842	14 14	def 27	tot 41	3.7	23	2	19	14	7	6	pts avg 83 7.5
2014-15	11-1	219/19.9	fg-fga 30-56	.536	fg-fga 7-19	.368 .368	F-Throw ft-fta 16-19 16-19	s pct .842 .842 Darie	14 14	def 27	41 41	3.7	23	2	19	14	7	6	pts avg 83 7.5
2014-15 TOTAL Season	11-1 11-1 gp-gs	219/19.9 219/19.9 min/avg	fg-fga 30-56 30-56 Total fg-fga	.536 .536	fg-fga 7-19 7-19 3-Point fg-fga	.368 .368	F-Throw ft-fta 16-19 16-19 WALKER, F-Throw ft-fta	s pct .842 .842 Darier	14 14	def 27 27 Rebo	41 41 41 unds	3.7 3.7	23 23 pf	2 2	19 19	14 14	7 7 blk	6 6 stl	pts avg 83 7.5 83 7.5 Scoring pts avg
2014-15 TOTAL	11-1 11-1 gp-gs 11-7	219/19.9 219/19.9 min/avg 279/25.4	fg-fga 30-56 30-56 Total fg-fga 43-106	.536 .536 .pct	fg-fga 7-19 7-19 3-Point fg-fga 19-48	.368 .368 pct	F-Throw	s pct .842 .842 Darier s pct .500	14 14 1 off 7	27 27 Rebo def 35	tot 41 41 unds tot 42	3.7 3.7 avg 3.8	23 23 pf	2 2 fo 0	19 19 ast 14	14 14 to	7 7 blk 2	6 6 stl	pts avg 83 7.5 83 7.5 Scoring pts avg 116 10.5
2014-15 TOTAL Season	11-1 11-1 gp-gs	219/19.9 219/19.9 min/avg	fg-fga 30-56 30-56 Total fg-fga	.536 .536	fg-fga 7-19 7-19 3-Point fg-fga	.368 .368 pct .396	F-Throw ft-fta 16-19 16-19 WALKER, F-Throw ft-fta 11-22 11-22	s pct .842 .842 .842 .500 .500 .500	14 14 1 0ff 7 7	def 27 27 Rebo	41 41 41 unds	3.7 3.7	23 23 pf	2 2	19 19	14 14	7 7 blk	6 6 stl	pts avg 83 7.5 83 7.5 Scoring pts avg
2014-15 TOTAL	11-1 11-1 gp-gs 11-7	219/19.9 219/19.9 min/avg 279/25.4	fg-fga 30-56 30-56 Total fg-fga 43-106	.536 .536 .pct	fg-fga 7-19 7-19 3-Point fg-fga 19-48	.368 .368 pct .396	F-Throw	s pct .842 .842 .842 .500 .500 .500	14 14 1 0ff 7 7	27 27 Rebo def 35	tot 41 41 unds tot 42	3.7 3.7 avg 3.8	23 23 pf	2 2 fo 0	19 19 ast 14	14 14 to	7 7 blk 2	6 6 stl	pts avg 83 7.5 83 7.5 Scoring pts avg 116 10.5
2014-15 TOTAL	11-1 11-1 gp-gs 11-7	219/19.9 219/19.9 min/avg 279/25.4 279/25.4	fg-fga 30-56 30-56 Total fg-fga 43-106 43-106	.536 .536 .pct	fg-fga 7-19 7-19 3-Point fg-fga 19-48	.368 .368 pct .396	F-Throw ft-fta 16-19 16-19 WALKER, F-Throw ft-fta 11-22 11-22 WALKER, F-Throw	s pct .842 .842 Dariel s pct .500 .500	14 14 1 off 7 7	27 27 Rebo def 35	tot 41 41 unds tot 42 42	3.7 3.7 avg 3.8	23 23 pf	2 2 fo 0	19 19 ast 14	14 14 to	7 7 blk 2 2	6 6 stl	pts avg 83 7.5 83 7.5 Scoring pts avg 116 10.5 116 10.5 Scoring Scoring
2014-15 TOTAL Season 2014-15 TOTAL Season	11-1 11-1 gp-gs 11-7 11-7	219/19.9 219/19.9 min/avg 279/25.4 279/25.4 min/avg	fg-fga 30-56 30-56 Total fg-fga 43-106 43-106	.536 .536 .536 pet .406 .406	fg-fga 7-19 7-19 3-Point fg-fga 19-48 19-48 3-Point fg-fga	.368 .368 pct .396 .396	F-Throw ft-fta 16-19 16-19 WALKER, F-Throw ft-fta 11-22 11-22 WALKER, F-Throw ft-fta	s pct .842 Dariel s pct .500 .500 Tevon s pct	14 14 11 off 7 7	def 27 27	unds tot 41 41 41 42 42 42 unds tot	3.7 3.7 avg 3.8 3.8	23 23 pf 14 14	2 2 fo 0 0	19 19 ast 14 14	14 14 16 16 16	7 7 blk 2 2	6 6 8 8 8 8 8 8 8 8 8 8 8 8 8 8 8 8 8 8	pts avg 83 7.5 83 7.5 Scoring avg 116 10.5 116 10.5 Scoring pts avg
2014-15 TOTAL Season 2014-15 TOTAL Season 2014-15 TOTAL	gp-gs 11-7 11-7 11-7	219/19.9 219/19.9 min/avg 279/25.4 279/25.4 min/avg 267/24.3	fg-fga 30-56 30-56 Total fg-fga 43-106 43-106 Total fg-fga 39-88	.536 .536 .536 .406 .406	fg-fga 7-19 7-19 3-Point fg-fga 19-48 19-48 3-Point fg-fga 6-32	.368 .368 .368 .396 .396	F-Throw ft-fta 16-19 16-19 WALKER, F-Throw ft-fta 11-22 11-22 WALKER, F-Throw ft-fta 26-40	s pct .842 .842 .500 .500 .500 .500 .500 .500 .500 .50	14 14 11 0ff 7 7 7 n	def 27 27 Rebo def 35 35 Rebo def 25	tot 41 41 41 unds tot 42 42 42 unds tot 39	3.7 3.7 avg 3.8 3.8 3.8	23 23 23 pf 14 14	2 2 fo 0 0 0 0	19 19 ast 14 14 21	14 14 16 16 16	7 7 blk 2 2 blk 2	6 6 8 stl 8 8 15	pts avg 83 7.5 83 7.5 Scoring pts avg 116 10.5 Scoring pts avg 110 10.0
2014-15 TOTAL Season 2014-15 TOTAL Season	11-1 11-1 gp-gs 11-7 11-7	219/19.9 219/19.9 min/avg 279/25.4 279/25.4 min/avg	fg-fga 30-56 30-56 Total fg-fga 43-106 43-106	.536 .536 .536 pet .406 .406	fg-fga 7-19 7-19 3-Point fg-fga 19-48 19-48 3-Point fg-fga	.368 .368 .396 .396 .396 .188 .188	F-Throw ft-fta 16-19 WALKER, F-Throw ft-fta 11-22 11-22 WALKER, F-Throw ft-fta 26-40 26-40	s pct .842 .842 .842 .500 .500 .500 .500 .500 .500 .650 .650	14 14 11 0ff 7 7 7 n	def 27 27	unds tot 41 41 41 42 42 42 unds tot	3.7 3.7 avg 3.8 3.8	23 23 pf 14 14	2 2 fo 0 0	19 19 ast 14 14	14 14 16 16 16	7 7 blk 2 2	6 6 8 8 8 8 8 8 8 8 8 8 8 8 8 8 8 8 8 8	pts avg 83 7.5 83 7.5 Scoring avg 116 10.5 116 10.5 Scoring pts avg
2014-15 TOTAL Season 2014-15 TOTAL Season 2014-15 TOTAL	gp-gs 11-7 11-7 11-7	219/19.9 219/19.9 min/avg 279/25.4 279/25.4 min/avg 267/24.3	fg-fga 30-56 30-56 Total fg-fga 43-106 43-106 Total fg-fga 39-88	.536 .536 .536 .406 .406	fg-fga 7-19 7-19 3-Point fg-fga 19-48 19-48 3-Point fg-fga 6-32	.368 .368 .396 .396 .396 .188 .188	F-Throw ft-fta 16-19 16-19 WALKER, F-Throw ft-fta 11-22 11-22 WALKER, F-Throw ft-fta 26-40	s pct .842 .842 .842 .500 .500 .500 .500 .500 .500 .650 .650	14 14 11 0ff 7 7 7 n	def 27 27 Rebo def 35 35 Rebo def 25	tot 41 41 41 unds tot 42 42 42 unds tot 39	3.7 3.7 avg 3.8 3.8 3.8	23 23 23 pf 14 14	2 2 fo 0 0 0 0	19 19 ast 14 14 21	14 14 16 16 16	7 7 blk 2 2 blk 2	6 6 8 stl 8 8 15	pts avg 83 7.5 83 7.5 Scoring pts avg 116 10.5 Scoring pts avg 110 10.0
2014-15 TOTAL	gp-gs 11-7 11-7 11-7 gp-gs 11-10 11-10	219/19.9 219/19.9 min/avg 279/25.4 279/25.4 min/avg 267/24.3 267/24.3	fg-fga 30-56 30-56 Total fg-fga 43-106 43-106 Total fg-fga 39-88 39-88	.536 .536 .536 .406 .406 .443 .443	fg-fga 7-19 7-19 3-Point fg-fga 19-48 19-48 3-Point fg-fga 6-32 6-32	.368 .368 .396 .396 .396 .188 .188	F-Throw ft-fta 16-19 WALKER, F-Throw ft-fta 11-22 11-22 WALKER, F-Throw ft-fta 26-40 26-40 WILLIAMS	S	14 14 10 0ff 7 7 7 0ff 14 14 14	Rebo def 35 35 Rebo def 25 25 Rebo	tot 41 41 unds tot 42 42 42 unds tot 39 39 unds	3.7 3.7 3.8 3.8 3.8 3.5 3.5	23 23 pf 14 14 14 18	fo 0 0 0 0 0 0 0 0 0 0 0 0 0 0 0 0 0 0 0	19 19 ast 14 14 21 21	14 14 16 16 16	7 7 8 6 6 6 6 6 6 6 6 6 6 6 6 6 6 6 6 6	stl stl stl 15 15	Scoring pts avg Scoring pts avg 116 10.5 116 10.5 Scoring pts avg 110 10.0 110 10.0 Scoring
2014-15 TOTAL	gp-gs 11-7 11-10 gp-gs 11-10 11-10	219/19.9 219/19.9 min/avg 279/25.4 279/25.4 min/avg 267/24.3 267/24.3	fg-fga 30-56 30-56 Total fg-fga 43-106 43-106 Total fg-fga 39-88 39-88	.536 .536 .536 .406 .406 .443 .443	fg-fga 7-19 7-19 3-Point fg-fga 19-48 19-48 3-Point fg-fga 6-32 6-32 3-Point fg-fga	pct .396 .396 .396 .188 .188	F-Throw ft-fta 16-19 WALKER, F-Throw ft-fta 11-22 11-22 WALKER, F-Throw ft-fta 26-40 26-40 WILLIAMS F-Throw ft-fta	S	14 14 10 0ff 7 7 7 0ff 14 14 14	Rebo def 35 35 Rebo def 25 25 Rebo def	unds tot 41 41 41 unds tot 42 42 42 unds tot 39 39 unds tot	3.7 3.7 3.8 3.8 3.8 3.5 3.5	23 23 pf 14 14 14 18 18	fo 0 0 0 0 fo fo	19 19 ast 14 14 21 21	14 14 to 16 16 19 19	7 7 8 1 1 1 1 1 1 1 1 1 1 1 1 1 1 1 1 1	stl stl stl	Scoring pts avg
2014-15 TOTAL	gp-gs 11-7 11-7 11-7 gp-gs 11-10 11-10	219/19.9 219/19.9 min/avg 279/25.4 279/25.4 min/avg 267/24.3 267/24.3	fg-fga 30-56 30-56 Total fg-fga 43-106 43-106 Total fg-fga 39-88 39-88	.536 .536 .536 .406 .406 .443 .443	fg-fga 7-19 7-19 3-Point fg-fga 19-48 19-48 3-Point fg-fga 6-32 6-32	.368 .368 .396 .396 .396 .188 .188	F-Throw ft-fta 16-19 WALKER, F-Throw ft-fta 11-22 11-22 WALKER, F-Throw ft-fta 26-40 26-40 WILLIAMS	S	14 14 10 0ff 7 7 7 0ff 14 14 14	Rebo def 35 35 Rebo def 25 25 Rebo	tot 41 41 unds tot 42 42 42 unds tot 39 39 unds	3.7 3.7 3.8 3.8 3.8 3.5 3.5	23 23 pf 14 14 14 18	fo 0 0 0 0 0 0 0 0 0 0 0 0 0 0 0 0 0 0 0	19 19 ast 14 14 21 21	14 14 to 16 16 16 19	7 7 8 6 6 6 6 6 6 6 6 6 6 6 6 6 6 6 6 6	stl stl stl 15 15	Scoring pts avg Scoring pts avg 116 10.5 116 10.5 Scoring pts avg 110 10.0 110 10.0 Scoring