

Men's Basketball Game Notes

Contact: AARON LEAVITT Aaron.Leavitt@valpo.edu Office: 219.464.6953 Cell: 219.476.6680 www.valpoathletics.com Valpo Sports Media Relations Athletics-Recreation Center 1009 Union Street Valparaiso IN 46383

2014-15 Schedule and Results

2017		ixcounto
Date		Time/Result
Nov. 6	Grand Valley State (exhibition	on) W 60-52
Nov. 14	East Tennessee State	W 90-76
Nov. 16	at Missouri	L56-41
Nov. 19	IU South Bend!	W 91-55
Nov. 21	vs. Arkansas-Pine Bluff #	W 59-46
Nov. 23	vs. Maine #	W 93-70
Nov. 28	vs. Drake!	W 66-46
Nov. 29	vs. Murray State!	W 93-58
Nov. 30	vs. Portland!	W 70-55
Dec. 3	at Eastern Kentucky	W 72-66
Dec. 6	New Mexico	L 63-46
Dec. 10	Trinity International	W 79-54
Dec. 13	Ball State	W 65-62
Dec. 20	at IPFW	W 75-72
Dec. 21	Goshen	W 82-55
Dec. 29	at James Madison	W 79-52
Jan. 2	at Oakland *	L 89-75 (ot)
Jan. 4	Youngstown State *	W 79-64
Jan. 8	UIC*	W 85-56
Jan. 10	Cleveland State *	W 58-56
Jan. 17	at Wright State *	W 66-56
Jan. 20	at Youngstown State *	W 77-62
Jan. 23	at Green Bay *	L51-50
Jan. 26	Milwaukee *	W 73-48
Jan. 31	at UIC *	W 70-65
Feb. 4	Detroit *	W 78-70
Feb. 8	Oakland *	W 82-76
Feb. 13	Green Bay *	W 63-59
Feb. 15	at Milwaukee *	W 62-55
Feb. 21	Wright State *	W 55-48
Feb. 25	at Detroit *	L63-60
Feb. 27	at Cleveland State *	9 p.m.
Mar. 3-10	Horizon League Championsh	ip

All times Central.

Home games in bold and played at Athletics-Recreation Center.

- !-Challenge in Music City (Campus sites/Nashville, Tenn.)
- #- Central Michigan Tournament (Mt. Pleasant, Mich.)
 - * indicates Horizon League game

#rv/rv Valparaiso (25-5, 12-3 Horizon)

Game #31 - Friday, February 27 - 9 p.m. CT at Cleveland State (17-12, 11-4 Horizon) Wolstein Center (8,500) - Cleveland, Ohio

Next Up in Crusader Basketball: The regular season all comes down to one game for the Valparaiso men's basketball team, as the Crusaders head into Cleveland State Friday night needing a win to secure the outright league regular season title and hosting duties for the 2015 Horizon League Championship.

Last Time Out: The Crusaders saw their first chance to claim the outright Horizon League regular season title slip by the wayside Wednesday evening in Detroit, Mich., as the Titans' Juwan Howard Jr. hit three free throws with 1.3 seconds to play to send Valpo to a 63-60 defeat. Darien Walker scored 21 points to lead Valpo, while Alec Peters added 13 points and 11 rebounds, but the Crusaders shot just 34.8% from the field and scored just 10 points in the paint.

Following the Crusaders: *Audio* - Valpo Sports Network (WVUR, 95.1 FM, Valparaiso; WEFM, 95.9 FM, Michigan City; WJOB, 1230 AM, Hammond) - Todd Ickow (PxP) and Aaron Leavitt (Color)

Television - ESPNU - Chris Cotter (PxP) and Steve Donahue (Color) Links for live coverage will be available at ValpoAthletics.com.

Head Coach Bryce Drew: Bryce Drew (91-41) is in his fourth season at the helm of the Crusader men's basketball program in 2014-15. In his first three years, Drew led Valpo to 66 victories and postseason berths in each of his three seasons. The 2012 HL Coach of the Year, Drew ascended to the head coaching position on May 17, 2011 after spending six seasons as an assistant and associate head coach with the Crusaders.

Series Notes: Cleveland State holds a 30-14 advantage in the all-time series over Valpo, including a 9-7 edge over the Crusaders since they joined the Horizon League. Valpo did win the first meeting earlier this year, edging out the Vikings at the ARC 58-56 behind a 24-point effort from Alec Peters. The Crusaders are just 2-5 at the Wolstein Center since joining the league, but both of those wins have come in the last three years.



@ ValpoBasketball #ValpoGameday #GoValpo



Valpo Men's Basketball



Men's Basketball Game Notes

Contact: AARON LEAVITT Aaron.Leavitt@valpo.edu Office: 219.464.6953 Cell: 219.476.6680 www.valpoathletics.com Valpo Sports Media Relations Athletics-Recreation Center 1009 Union Street Valparaiso IN 46383

@ValpoBasketball...

- ...and the @HorizonLeague
- @ ValpoBasketball was picked to finish in fourth place in the league standings in 2014-15 in preseason polling.
- The Crusaders have not finished worse than their preseason projection in the last four years.
- Sophomore Alec Peters was the lone underclassman on the preseason #HLMBB First Team All-League squad.
- ...looking back at last year
- @ValpoBasketball won 18 games and finished in fourth place in the #HLMBB regular season.
- The Crusaders advanced to the postseason for the fourth straight year, falling in the first round of the CIT to Columbia.
- Lavonte Dority was a First Team All-League selection and also earned All-Region honors.
- Alec Peters and Lexus Williams were both named to the league's All-Freshman Team.

...notes from Detroit

- The Crusaders shot just 34.8% from the field in the loss, their worst performance since hitting 34.5% in a loss at Green Bay.
- Valpo scored a season-worst 10 points in the paint the Crusaders hadn't scored fewer than 20 in the paint since Dec. 6 vs. New Mexico.
- In fact, the $10~{\rm points}$ in the paint was the fewest a Crusader team has scored under Bryce Drew.
- Darien Walker scored 21 points to match a season high, previously done in the home game against Detroit.
- Alec Peters picked up his fourth double-double in the last six games (13 points, 11 rebounds), but shot just 3-of-11 from the floor.
- The Crusaders limited Detroit's top two scorers (Howard, Bass) to 14 points on 5-of-15 shooting.
- But Valpo gave up 14 offensive rebounds to the Titans, the second-most the Crusaders have allowed this season.

...looking ahead

- -The 2015 Horizon League Championship will open for the Crusaders either next Friday or Saturday.
- ...on the road
- @ValpoBasketball is 7-4 in true road games so far this year and 12-4 overall away from home.
- Valpo has flipped its luck away from home this year, after going just 5-9 on the road last season.
- Under Bryce Drew, Valpo owns a 21-11 record on the road in #HLMBB play.

@CSU_Basketball

- Cleveland State enters Friday night's game at 17-12 overall and 11-4 in #HLMBB play, most recently falling at Milwaukee, 66-60, last Sunday.
- The Vikings are 12-2 at home this year, including a perfect 7-0 mark in league play.
- Redshirt junior Trey Lewis paces CSU, averaging 17.1 points per game and hitting at a 43.8% clip from 3-point range.
- Fellow redshirt junior Anton Grady leads the Vikings' post play, averaging 14.0 points and 7.4 rebounds per game.

It Comes Down to This

- @ValpoBasketball enters the final game of the regular season having already clinched a share of the league title.
- The Crusaders have now won three regular season titles in Bryce Drew's four years at the helm.
- A win would give the Crusaders the outright title and hosting duties for the #HLMBB Championship.
- A loss means that Valpo, while still earning a share of the title, would fall to either the 2nd or 3rd seed for the league tournament.

Three in Four Years

- Valpo's stretch of three regular season titles in four years puts the Crusaders among the top spans of results in #HLMBB history.
- Xavier won six regular season championships in an eight-year stretch (1987-88; 89-90; 90-91; 92-93; 93-94; 94-95).
- Butler won four straight regular season titles (1999-2003) and then had another five-year string of championships (2006-2011).
- Milwaukee also won three straight #HLMBB regular season titles, from 2003-04 through 2005-06.

Hitting 25 Wins

- @ValpoBasketball reached 25 wins on the year with the win at over Wright State on Saturday.
- The Crusaders were the sixth team nationally to reach the 25-win mark and were one of nine with 25+ wins as of the end of play Wednesday.
- The Crusaders earned their 20th win at UIC on Jan. 31 they had previously never reached their 20th win before Feb. 12 (2012-13).
- Valpo has now won at least 20 games 14 times in the last 22 years, including three times in four seasons under Bryce Drew.

25-5

- This year's team is one of just three in program history that has won at least 25 games.
- Valpo finished 25-8 in the 2001-02 season and set a school record with a 26-8 mark in 2012-13.
- The "World's Tallest Team" in 1944-45 ended the year 23-3, while the 1930-31 squad finished at 16-2.

Young Guns

- Valpo is in contention for the outright #HLMBB title despite being an underclassman-laden squad.
- The Crusaders have just one senior in their regular rotation and have five underclassmen among their nine players averaging 10+ minutes.
- Valpo ranks 266th nationally in Ken Pomeroy's Experience metric, with only Kentucky and Duke ranking lower among teams with 25+ wins.

Poll Thoughts

- For the fourth straight week, @ValpoBasketball is receiving votes in both national top-25 polls (Associated Press/Coaches).
- The Crusaders are receiving 10 points in the AP poll and 16 points in the coaches poll, a season high in both rankings.
- Valpo sits at fifth in the Mid-Major Top-25 Poll and has been within the top-10 almost the entire year, reaching as high as fourth.

Hitting the Glass

- Valpo has out-rebounded opponents by double figures 13 times on the year, including a +12 edge last time out in the win over WSU.
- The Crusaders outrebounded Wright State by 21 earlier this year best vs. a D-I opponent since a +22 advantage on the glass last year vs. Saint Louis.



Men's Basketball Game Notes

Contact: AARON LEAVITT Aaron.Leavitt@valpo.edu Office: 219.464.6953 Cell: 219.476.6680 www.valpoathletics.com Valpo Sports Media Relations Athletics-Recreation Center 1009 Union Street Valparaiso IN 46383

Horizon League Standings

(through games of Feb. 25)

,	Horizon		Overall	
<u>Team</u>	$\underline{\mathbf{W-L}}$	Pct.	$\underline{\mathbf{W-L}}$	Pct.
Valparaiso	12-3	.800	25-5	.833
Cleveland State	11-4	.733	17-12	.586
Oakland	11-4	.733	16-14	.533
Green Bay	10-4	.714	21-7	.750
Milwaukee	7-7	.500	12-16	.429
Detroit	7-9	.438	14-17	.452
Wright State	3-11	.214	11-17	.393
UIC	3-11	.214	7-22	.241
Youngstown State	2-13	.133	11-19	.367

Around the Horizon League

Thursday, Feb. 26

- *Milwaukee at Wright State, 6 p.m.
- *Green Bay at UIC, 7 p.m.

Friday, Feb. 27

*Valparaiso at Cleveland State, 9 p.m.

Saturday, Feb. 28

- *Oakland at Green Bay, 1 p.m.
- *Wright State at UIC, 1 p.m.
- *Milwaukee at Youngstown State, 6 p.m.

END OF REGULAR SEASON

- Valpo has only been outrebounded on two occasions this year losses to New Mexico and Missouri.
- The Crusaders' league-leading rebounding margin sits at +8.1, good for 13th in the nation.
- Valpo leads the league in rebounding margin by more than five boards, and also paces the circuit in both offensive and defensive rebounding pct.

Defensive Prowess

- The Crusaders have held 12 of 15 opponents to 65 or fewer points in #HLMBB play.
- Earlier this year, Valpo held three straight foes to 56 points, the first time it won 3 straight games and gave up 56 or fewer points in all three since Dec. 7-17, 1983.
- Valpo ranks 33rd nationally in scoring defense and 16th in field goal percentage defense.
- Valpo boasts a defensive efficiency of 94.3, 42nd-best nationally the Crusaders haven't ranked in the top-100 since 2006-07.
- Crusader opponents are shooting just 42.2% from 2-point range (14th nationally) and are pulling down just 26.9% of available offensive boards (28th nationally).

What's Back and Who's New

- @ ValpoBasketball returns just seven letterwinners from its 2013-14 team, returning 48.3% of scoring and 56.8% of rebounding.
- Nearly half of the Crusader roster (6 of 14 players) is new to the program this season.
- Five players are eligible for the first time this season, including Charlotte transfer E. Victor Nickerson, who sat out at Valpo last year.
- Darien Walker came to Valpo from junior college, while Max Joseph, David Skara and Tevonn Walker are all true freshmen.
- Shane Hammink (LSU) and Chandler Levingston Simon (UMKC) both transferred to Valpo last off-season and have to sit out this year.

The International Flavor

- This year's squad continues the international pipeline that @ ValpoBasketball has cultivated over the past two decades.
- The Crusaders boast five international players on this year's roster from four different countries.
- Represented are Canada (Joseph, T. Walker), Croatia (Skara), Jamaica (Fernandez) and Netherlands (Hammink).
- The duo from Canada mark the first Canadian players in program history.
- Over the past two decades, @ValpoBasketball has welcomed 31 international players from 18 different countries.
- Crusader signee Daniel Relvao is from Portugal and will become the first Portugese player in program history when he joins in 2015-16.

Media Relations Information

Requests to cover home men's basketball games should be made through Aaron Leavitt, Assistant Director of Athletics for Media Relations, by contacting 219.464.6953 or Aaron.Leavitt@valpo.edu . Press row seating is available at the ARC for working media only. Updated statistics and notes from both schools will be available in the media room.

During the week, all player and coach interview requests should be directed to Aaron Leavitt. Media planning to attend practice should call ahead to confirm practice time. Game-day interviews prior to the contest are not permitted. Coach Drew and requested players will be available following the game in the media room.



Men's Basketball Game Notes

Contact: AARON LEAVITT Aaron.Leavitt@valpo.edu Office: 219.464.6953 Cell: 219.476.6680 www.valpoathletics.com Valpo Sports Media Relations Athletics-Recreation Center 1009 Union Street Valparaiso IN 46383

In the Crusaders' Future

- Daniel Relvao and Derrik Smits have both signed NLIs to join @ValpoBasketball as freshmen for the 2015-16 campaign.
- Relvao (6'9", 235 lbs.) hails from Coimbra, Portugal and currently plays prep ball at Mountain Mission [Va.] School.
- Relvao averaged 8.2 ppg, 5.2 rpg and 3.3 bpg for Portugal last summer in Division B of the FIBA U18 World Championship.
- Smits (7'0", 230 lbs.) will join Valpo from Zionsville [Ind.] H.S., where he averaged in double figures last season & also posted 3.6 rpg and 1.8 bpg.
- Smits is the son of former Indiana Pacers star center Rik Smits.

Bryce Drew

- Bryce Drew is in his fourth season as head coach of @ValpoBasketball and is in his tenth season overall on the coaching staff.
- Last season, Drew led the Crusaders to 18 wins and their fourth straight postseason berth.
- In 2012-13, Drew guided Valpo to its second straight regular season title, its first tournament title and a school record 26 wins.
- Drew was named #HLMBB Coach of the Year in 2011-12 in his first season as head coach 22 wins and #HLMBB regular season title.
- Drew was the first Crusader men's basketball Coach of the Year since 2001-02, when dad Homer won the honor in the Mid-Con.
- Prior to coaching, Drew spent seven seasons playing professionally, including six seasons in the NBA.
- Drew was a two-time Mid-Con MVP in his playing days with Valparaiso, helping the team to three NCAA tournament appearances.
- Drew hit "The Shot", a buzzer-beating 3-pointer in the first round of the 1998 NCAA tournament, to lift the Crusaders over Ole Miss.
- -"The Shot" was named one of the top-35 All-Time Madness Moments by the NCAA as part of the celebration of 75 Years of March Madness.

#DrewFamilyDynasty

- Bryce is the third member of the Drew family to serve as head coach of @ValpoBasketball.
- Father Homer was head coach from 1988-2002, and then returned to lead Valpo from 2003-11.
- Brother Ścott (current head coach of @BaylorMBB) led the Crusaders during the 2002-03 season after nine seasons as an assistant under Homer.
- A Drew has been at the helm of the Crusaders for the last 27 years. #DrewFamilyDynasty
- The Drew family has combined to lead @ValpoBasketball to 482 victories and 12 postseason appearances. #DrewFamilyDynasty
- Overall, the trio of Drews owns 978 collegiate victories over a combined 45+ seasons of head coaching. #DrewFamilyDynasty

#CoachesWhoCanPlay

- @ValpoBasketball boasts one of the nation's highest-scoring staffs, as a trio of coaches combined for 4,211 points during their D-I careers.
- Head coach Bryce Drew scored 2,142 points during his four-year career with the Crusaders.
- Assistant coach Roger Powell Jr. tallied 1,178 points during his four-year career with Illinois.
- Assistant coach Matt Lottich poured in 891 points over his fouryear career at Stanford.
- Assistant coach Luke Gore also played collegiately at NAIA Bethel [Tenn.] College.

Alec Peters

- Peters made it four double-doubles in the last six games last time out, tallying 13 points and 11 rebounds in the loss at Detroit.
- Peters picked up his fourth double-double of the season in the second half of the home win over Green Bay (12 points, 10 rebounds).
- Peters matched his career high with 10 field goals, going 10-of-14 from the floor for a game-high 24 points in the win over Milwaukee.
- Peters led all players with 24 points against CSU, hitting 5-of-7 from 3-point range and 7-of-7 from the foul line.
- Peters earned his second #HLMBB Player of the Week award Dec. 22 after scoring 52 points in the Crusaders' last three halves of play.
- Peters scored 23 points in the second half at IPFW in the comefrom-behind win and then posted 29 points against Goshen.
- Peters registered his second career double-double with 23 points and 10 rebounds in the win over Ball State.
- Peters matched his career high with seven 3-pointers, leading all scorers with 21 points and grabbing seven rebounds at EKU.
- Peters was named MVP of the Challenge in Music City and named #HLMBB Player of the Week by College Sports Madness.
- Peters was named to the All-Tournament Team at CMU and was named #HLMBB Player of the Week Nov. 24.
- Peters set a new career high with 31 points (9-13 FG, 4-6 3PT, 9-10 FT) in the win over Maine.
- Peters is one of just three Crusaders with three 30+ point games in their careers in the last two decades.
- Peters was a preseason First Team All-League selection after earning All-Freshman team honors last year as a rookie.
- -Afour-time #HLMBB Freshman of the Week, he averaged 12.7 ppg and 4.8 rpg last year, becoming the highest-scoring Valpo freshman since 1998-99.

Vashil Fernandez

- Fernandez now has 88 blocks this season, breaking Valpo's single-season record in the win at UIC.
- Fernandez was a perfect 5-of-5 from the floor against Oakland, posting 11 points and seven rebounds.
- Fernandez led all players in both scoring (14) and rebounding (9) in the win at Wright State.
- Fernandez set a new career high with 15 points (6-6 FG) while also tallying eight rebounds and four blocks vs. UIC.
- Fernandez moved into second position on Valpo's all-time blocks chart with his fourth block vs. UIC and now has 150 career blocks.
- Fernandez grabbed a season-high 13 rebounds and also tallied eight points and three blocks versus YSU.
- Fernandez blocked a Crusader single-game record eight shots against Goshen.
- Fernandez was a perfect 6-of-6 from the field for 12 points and six rebounds in the win at EKU.
- Fernandez was named to the All-Tournament Team at CMU.
- Fernandez averaged 4.3 points and 5.1 rebounds per game as a junior, and blocked 58 shots fourth-most in a season in Valpo history.
- Fernandez spent the summer of 2014 playing for the Jamaican national team at FIBA Centrobasket.

Keith Carter

- Carter scored nine points in 19 minutes off the bench in the win over Wright State.
- Carter picked up his first career double-double, registering 15 points and 10 rebounds in the win over Youngstown State.



Men's Basketball Game Notes

Contact: AARON LEAVITT Aaron.Leavitt@valpo.edu Office: 219.464.6953 Cell: 219.476.6680 www.valpoathletics.com Valpo Sports Media Relations Athletics-Recreation Center 1009 Union Street Valparaiso IN 46383

- Carter matched a season best with 18 points at Oakland, including a game-tying triple with 9.9 seconds left to force overtime.
- Carter scored 13 points, grabbed five rebounds and handed out four assists in the win at JMU.
- Carter scored a season-best 18 points (7-11 FG, 4-4 3PT) and tallied four assists and four steals in the win at IPFW.
- Carter matched his career high with seven assists and scored nine second-half points in the win at EKU.
- Carter scored 15 points on 5-of-8 shooting in the victory over Drake and recorded a career-high four steals the next night versus Murray State.
- Carter appeared in each of the final 22 games of the 2013-14 season after becoming eligible, averaging 5.7 ppg and 2.3 apg.
- Carter connected at a 40% clip from 3-point range in his first year as a Crusader.
- Carter, a former Illinois Mr. Basketball runner-up, came to Valpo after spending the first half of his freshman year at Saint Louis.

Jubril Adekoya

- Adekoya is averaging 5.8 points and 4.6 rebounds in league play while shooting at a 61.5% clip from the field.
- Adekoya set a new career high at YSU with 14 points on 7-of-8 shooting.
- Adekoya scored 10 points (4-5 FG) and matched his career best with nine rebounds in the win over UIC.
- Adekoya was a perfect 3-3 from the field for seven points, nine rebounds and four assists at Oakland.
- Adekoya scored six points and grabbed five rebounds versus Drake, and pulled down seven boards the next day against Murray State.
- Adekoya appeared in all 34 games as a rookie for Valpo in 2013-14, starting 24 times and averaging 5.8 points and 3.4 rebounds per game.
- Adekoya shot at a 63.6% clip from inside the 3-point line last year.
- Adekoya scored a season-high 13 points at Youngstown State and pulled down a season-best nine rebounds at Detroit.

David Chadwick

- Chadwick set a new personal best against a D-I team, scoring eight points in the win at JMU in 11 minutes.
- Čhadwick scored nine points and grabbed a pair of rebounds in 19 minutes of action in the win over Goshen.
- Chadwick made both his field goal attempts, including a 3-pointer, en route to seven points in five minutes in the win over Murray State.
- Chadwick made his first career start as a Crusader in the win over IUSB, playing 19 minutes and grabbing four rebounds.
- Chadwick appeared in 12 games last season in his first season playing for the Crusaders, scoring career-best 14 points vs. Cincinnati Christian.
- Chadwick appeared in 52 games over his first two collegiate seasons at Rice.

Nick Davidson

- Davidson scored four points and handed out an assist in 11 minutes against UIC.
- Davidson set a new career high with eight points in the win at JMU, connecting on a pair of 3-pointers.
- JMU, connecting on a pair of 3-pointers.
 Davidson knocked down a triple and handed out two assists in the win over Goshen.
- Davidson made his first career start against TIU, scoring four points.
- Davidson hit a pair of second-half 3-pointers in the win over Maine.
- Davidson saw 11 minutes off the bench versus IUSB, scoring three points and tallying a pair of steals.

- Davidson appeared in 14 games off the bench as a freshman, going for seven points and five assists in a win over Cincinnati Christian.
- Davidson was the area Player of the Year following his senior year at Andrean [Ind.] H.S.

E. Victor Nickerson

- Nickerson scored a season-best 16 points on 7-of-11 shooting in the win over Oakland.
- Nickerson scored 10 points in the games at Green Bay and at UIC.
- Nickerson scored nine points in the wins over James Madison and Youngstown State.
- Nickerson scored nine points in 17 minutes off the bench in the win over Ball State.
- Nickerson scored seven points in the win over Murray State and went 4-of-5 for eight points in the victory against Portland.
- Nickerson paced Valpo with 12 points (4-5 FG, 3-3 FT) off the bench at Missouri.
- Nickerson sat out last season after transferring to Valpo from Charlotte.
- Nickerson appeared in 60 games for Charlotte over his first two years, starting 15 times as a sophomore.
- Nickerson was an Honorable Mention All-State selection as a senior in HS, helping lead Norcross to Georgia 5A state title.

Max Joseph

- Joseph played a career-high 26 minutes in the win over UIC, scoring nine points (3-3 FG) and handing out three assists.
- Joseph scored seven points, grabbed four rebounds and came up with four steals against Trinity International.
- Joseph tallied three points, four rebounds and three assists in the victory over IUSB.
- Joseph was a RSEQ Second Team All-Star in his senior season at Vanier College.
- Joseph earned First Team All-Star honors at the national tournament, helping lead Vanier to a berth in the bronze medal match.

David Skara

- Skara played a season-high 29 minutes in the win over Oakland, scoring 14 points and handing out three assists.
- Skara tallied 14 points (4-5 FG, 5-5 FT) in the win over Milwaukee.
- Skara was a perfect 4-4 from the field, going for nine points, seven rebounds and four assists in the win over Goshen.
- Skara made his first career start against Trinity International, tallying 11 points and four boards.
- Skara scored 10 points in 18 minutes in the win vs. Murray State.
- Skara scored 10 second-half points off the bench in the win over Maine.
- Skara led all players with 17 points (6-9 FG) and also handed out six assists without committing a turnover in the win over IUSB.
- Skara scored 11 points and grabbed five rebounds off the bench in the season opener vs. ETSU.
- Skara spent last season at Midwest Elite Prep (Ind.) Academy, averaging 16 points and eight rebounds per game for the Warriors.
- Skara represented Croatia at the 2012 FIBÂ U17 World Championship, helping team to the bronze medal he appeared in four games, recording ten points and five rebounds in a win over South Korea.

Darien Walker

- Walker matched his season high with 21 points last time out at Detroit, scoring in double figures for the sixth time in seven games.



Men's Basketball Game Notes

Contact: AARON LEAVITT Aaron.Leavitt@valpo.edu Office: 219.464.6953 Cell: 219.476.6680 www.valpoathletics.com

Valpo Sports Media Relations Athletics-Recreation Center 1009 Union Street Valparaiso IN 46383

- Walker led the Crusaders at Milwaukee, scoring 18 points (6-9 FG; 3-4 3PT).
- Walker set a Valpo career high with 21 points in the win over Detroit, 14 of which came in the second half.
- Walker returned to his hometown of Chicago with his first double-double as a Crusader, tallying 11 points and 12 rebounds at UIC.
- Walker registered a game-high and new career-best seven assists in the win at JMU.
- Walker was named to the All-Tournament Team at the Challenge in Music City.
- Walker scored a game-high 19 points (7-14 FG) against Drake.
- Walker added 18 points (7-10 FG, 4-5 3PT) in the win over Murray State and scored 13 points in the clinching win over Portland.
- Walker scored 20 points in the season-opening win over ETSU, including 5-of-7 from 3-point range.
- Walker spent last season at John A. Logan College, where he averaged 13.4 ppg and was a First Team All-Region 24 selection.
- Walker played as a freshman at Arizona Western College, registering 11.1 ppg and 4.4 rpg.
- Walker helped Chicago powerhouse Simeon H.S. to back-to-back Illiois 4A state titles.

Tevonn Walker

- Walker has scored at least seven points in 21 of Valpo's last 24 games, and has scored in double figures in eight of the last 11 contests.
- Walker scored 12 points in the win at Milwaukee, including a highlight-reel dunk that earned the #9 spot on SportsCenter's Top 10.
- Walker led all players with 20 points (7-12 FG) in the win over Green Bay.
- Walker finished with 19 points in the win over Detroit, including 12 in the second half.
- Walker scored seven points and led all players with a career-best 13 rebounds at Green Bay.
- Walker hit all three of his 3-point attempts en route to 13 points and five rebounds at YSU.
- Walker was named #HLMBB Freshman of the Week on Jan. 5.
- Walker set a new career high at Oakland, scoring 22 points on 8-of-13 shooting.
- Walker reached double figures at JMU, finishing with 12 points in just 22 minutes.
- Walker led the Crusaders with 15 points off the bench in the victory over Trinity International.
- Walker registered 15 points and four rebounds in the win at Eastern Kentucky.

Valpo	When
Playing at home 13-1	Outrebounding opponents 25-3
Playing on the road 7-4	
Playing at a neutral site 5-0	
, ,	Better FG% than opponents 22-1
Playing at night (5 p.m. or later local) 17-5	Worse FG% than opponents 3-4
Playing during the day (noon-4:59 p.m.) 7-0	
Playing during the morning (before noon) 1-0	Better FT% than opponents 9-3
	Worse FT% than opponents 16-2
Leading at halftime 21-2	
Tied at halftime 0-0	Fewer turnovers than opponents 11-2
Trailing at halftime 4-3	More turnovers than opponents 11-3
Playing overtime 0-1	••
	Scoring 80 or more points 7-0
Playing in November 7-1	Scoring 70-79 points 10-1
Playing in December 6-1	Scotting of the points
Playing in January 7-2	Scotting tess tiltuin oo politics
Playing in February 5-1	
Playing in March 0-0	Opponents score 80 or more points 0-1
	Opponents score 70-79 points 5-0
Playing on Sunday 6-1	opponents score of of points
Playing on Monday 2-0	opponents score ress than oo points
Playing on Tuesday 1-0	
Playing on Wednesday 4-1	Guine decided by 5 points of less 5 2
Playing on Thursday 1-0	Same decided by a rapaints
Playing on Friday 4-2	Guine decided by 11 15 points 5 2
Playing on Saturday 7-1	Game decided by more than 15 points 9-1

Superlatives

Double-Digit Scoring:

Valpo - 88. (Peters - 25; D. Walker - 19; T. Walker - 17; Carter - 8; Fernandez - 7; Skara - 7; Nickerson - 4; Adekoya - 2) Opponents - 77.

Double-Digit Rebounding:

Valpo - 13. (Peters - 7; Fernandez - 3; Carter - 1; D. Walker - 1; T. Walker - 1) Opponents - 2.

Double Doubles:

Valpo - 9. (Peters - 6; Carter - 1; Fernandez - 1; D. Walker - 1) Opponents - 1.

Dunks:

Valpo - 55. (Fernandez - 37; Nickerson - 4; T. Walker - 4; Skara - 3; D. Walker - 3; Adekoya - 1; Chadwick - 1; Joseph - 1; Peters - 1) Opponents - 21.

- Walker tallied 16 points versus Maine, hitting 6-of-10 from the field.
- Walker made his Crusader debut in the season opener against East Tennessee State, starting and playing a team-high 32 minutes.
- Walker finished with 16 points, including a perfect 8-8 from the foul line, and also handed out three assists without a turnover.
- Walker was an All-Canadian selection as a senior and ranked as high as eighth in his class nationally.
- Walker was league Player of the Year as a senior at Vanier College, leading the league and ranking 14th nationally with 20.8 ppg.

Lexus Williams

- Williams is expected to miss the entire season after suffering an offseason knee injury.
- Williams was a Horizon League All-Freshman Team selection as a rookie last year.
- Williams appeared in all 34 games for the Crusaders as a freshman, averaging 6.5 ppg and 2.4 apg.
- Williams led the team as a freshman with 35 steals.
- Williams scored in double figures eight times, including a career-best 22 points in a win at Detroit.



Men's Basketball Game Notes

Contact: AARON LEAVITT Aaron.Leavitt@valpo.edu Office: 219.464.6953 Cell: 219.476.6680 www.valpoathletics.com

Valpo Sports Media Relations Athletics-Recreation Center 1009 Union Street Valparaiso IN 46383

2014-15 Valparaiso Men's Basketball Roster

#	Name	Pos.	Ht.	Wt.	Yr.	Hometown/High School [Prev. School]
0	Keith Carter	G	6-1	185	Jr.	Maywood, Ill./Proviso East [Saint Louis]
1	E. Victor Nickerson	G/F	6-8	180	R-Jr.	Atlanta, Ga./Norcross [Charlotte]
2	Tevonn Walker	G	6-1	195	Fr.	Montreal, Quebec/Vanier College
3	Max Joseph	G	6-1	205	Fr.	Montreal, Quebec/Vanier College
5	Darien Walker	G	6-3	215	Jr.	Chicago, Ill./Simeon [John A. Logan/Arizona Western]
10	David Skara	F	6-8	215	Fr.	Zadar, Croatia/Ekonomska Skola Zadar
14	Vashil Fernandez	F	6-10	245	Sr.	Kingston, Jamaica/Princeton Day [Md.] Academy
15	Lexus Williams	G	6-0	160	So.	Chicago, Ill./Marist
22	Nick Davidson	G	6-4	195	So.	Munster, Ind./Andrean
23	Jubril Adekoya	F	6-7	230	So.	Tinley Park, Ill./Andrew
25	Alec Peters	F	6-9	225	So.	Washington, Ill./Washington
32	David Chadwick	F	6-9	220	R-Sr.	Charlotte, N.C./Hargrave Military Academy [Rice]
	Shane Hammink	G	6-7	210	Jr.*	Millingen aan de Rijn, Netherlands/Oakley College [LSU]
	Chandler Levingston Simon	F	6-7	220	So.*	Vernon Hills, Ill./Stevenson [UMKC]

^{* -} must sit out entire 2014-15 season due to NCAA transfer regulations

Coaching Staff

Head Coach: **Bryce Drew** (Valparaiso, 1998) – 4th season Assistant Coaches: **Roger Powell Jr.** – 4th season; **Luke Gore** – 13th season; **Matt Lottich** – 2nd season Director of Basketball Operations: **Will Phipps** – 4th season Strength and Conditioning Coach: **Derek Bol** – 3rd season

Pronunciation Guide

Jubril Adekoya: juh-BRILL add-uh-KOY-uh Vashil Fernandez: va-SHEEL David Skara: SCAR-uh

Tevonn Walker: tuh-VONN (first syllable sounds like the Le in LeBron)

Valpo All-Time Versus Cleveland State

Date	Site	W/L	Score
Jan. 19, 2008	Cleveland, Ohio	L	69-63
Feb. 14, 2008	Valparaiso, Ind.	L	71-58
Mar. 8, 2008	Indianapolis, Ind.	L	78-73
Dec. 2, 2008	Cleveland, Ohio	L	66-42
Feb. 26, 2009	Valparaiso, Ind.	L	71-64
Jan. 16, 2010	Valparaiso, Ind.	W	78-71
Feb. 11, 2010	Cleveland, Ohio	L	80-71
Jan. 9, 2011	Valparaiso, Ind.	W	64-58
Feb. 3, 2011	Cleveland, Ohio	L	76-65
Jan. 15, 2012	Valparaiso, Ind.	W	72-66
Feb. 9, 2012	Cleveland, Ohio	W	59-41
Jan. 4, 2013	Valparaiso, Ind.	W	74-50
Feb. 9, 2013	Cleveland, Ohio	W	80-72
Jan. 25, 2014	Cleveland, Ohio	L	69-50
Mar. 1, 2014	Valparaiso, Ind.	L	63-52
Jan. 10, 2015	Valparaiso, Ind.	W	58-56
(only games sin	ce Valpo joined Horize	on Leagt	ue listed)

All-time series: CSU leads 30-14 At Valparaiso: CSU leads 13-9 At CSU: CSU leads 16-5 At neutral site: CSU leads 1-0

Among the Horizon League Leaders

Indi	vidual Leaders (wit	hin top 5)	
Vashil Fernando	ezBlocked Shots	1st	2.9
Alec Peters	3-Point Pct.	2nd	.465
Alec Peters	3-Pointers/Game	3rd	2.4
Alec Peters	Scoring	5th	16.9
Alec Peters	Free Throw Pct.	5th	.822
To	eam Leaders (within	n top 3)	
Scoring Defense	e	1st	60.1
Scoring Margin		1st	+11.0
Field Goal Pct. Defense		1st	.382
Rebounding Offense		1st	38.3
Rebounding Defense		1st	30.2
Rebounding Margin		1st	+8.1
Field Goal Pct.		2nd	.464
3-Point Pct.		2nd	.380
3-Point Pct. Defense		2nd	.335
Blocked Shots		2nd	4.7
Scoring Offense		3rd	71.1



Men's Basketball Game Notes

Contact: AARON LEAVITT Aaron.Leavitt@valpo.edu Office: 219.464.6953 Cell: 219.476.6680 www.valpoathletics.com

Valpo Sports Media Relations Athletics-Recreation Center 1009 Union Street Valparaiso IN 46383



Bryce Drew Head Coach 4th Season 91-41 overall and at Valpo Valparaiso, 1998

Bryce Drew was named head coach of the Valparaiso men's basketball program in May of 2011 and enters his fourth season at the helm of the program in 2014-2015.

Drew reloaded the Valpo program entering the 2013-2014 campaign, as despite returning less than 25% of the scoring from the previous year's squad, the Crusaders won 18 games and earned their fourth consecutive postseason berth - the program's 13th in the last 19 years.

Drew coached a First Team All-League and an All-District selection in Lavonte Dority, while a pair of members of the Crusaders' talented freshman class earned Horizon League All-Freshman Team accolades.

Drew guided the Crusaders to their second straight Horizon League regular season title during the 2012-2013 season and also led Valpo to its first Horizon League Championship crown, returning the Crusaders to the NCAA Tournament for the first time since 2004. Along the way, Valpo won a school-record 26 games, including a record 16 victories at the ARC and a Division I-best 10 true road victories. Drew guided four players who earned postseason honors from the Horizon League, including a pair of All-District honorees in Ryan Broekhoff and Kevin Van Wijk.

Drew led Valpo to 22 victories in his rookie season at the helm of the program, including a 14-4 mark in Horizon League play to capture the league regular season title by two games. He also guided the Crusaders to the Postseason NIT. Drew was honored as the Horizon League Coach of the Year for his efforts on the bench, while he coached two First Team All-League selections in Van Wijk and Broekhoff, the latter of whom was named the league Player of the Year and an Honorable Mention All-American.

Drew, the most decorated player in Crusader men's basketball history, spent the six seasons prior to his hiring as head coach as a member of the Valparaiso coaching staff, including the previous five years as associate head coach. Drew, who helped guide Valpo through their transition into a top-ten league in the Horizon League, became just the fourth new head coach of the Crusader men's basketball program in the last 31 years.

Drew joined the Valparaiso coaching staff prior to the 2005-2006 season, and over his six seasons on the bench as an assistant/associate helped lead the Crusaders to 102 victories. With Drew on the staff, Valpo moved into the Horizon League in 2007-2008 and returned to the postseason with a trip to the College Basketball Invitational, where it won its first-round game at Washington. In his final season as associate head coach, he helped guide the Crusaders to 23 wins and a postseason berth in the College Insider.com Tournament while receiving votes in the ESPN/USA Today Top 25 Coaches Poll for four consecutive weeks.

As a student-athlete, Drew cemented himself as the best player in Valparaiso men's basketball history. Drew, who arrived at Valpo after earning Indiana Mr. Basketball honors and being named Indiana Gatorade Player of the Year in 1994, began his career by garnering Mid-Continent Conference Newcomer of the Year and Mid-Con Tournament MVP honors as a freshman. Drew, a four time All-Conference honoree, shined during the conference tournaments, earning All-Tournament Team honors each of his four seasons and picking up three Mid-Continent Conference Tournament MVP awards. He was also twice decorated as Mid-Con Most Valuable Player, one of only four players to be so honored twice in their career. Drew's career culminated as a senior by being named a Third Team All-American by the Basketball Times.

Drew led the Crusaders to four Mid-Continent Conference regular season championships, four tournament titles and three trips to the NCAA Tournament. Drew, the career leader in points (2,142), three-point field goals (364) and assists (626) at Valpo, etched his name into the American consciousness in 1998 when he hit "The Shot" in the first round of the NCAA Tournament to beat Ole Miss. The play, in which Drew caught a tip pass from teammate Bill Jenkins off a full-court feed from Jamie Sykes, won Drew an ESPY award and gave Valpo its first NCAA Tournament win in school history, propelling the Crusaders to the Sweet Sixteen.

Drew also excelled internationally during his time on the court with the Crusaders, playing for the gold-medal winning Team USA at the World University Games in 1997. Following his collegiate career, Drew again made school history when the Houston Rockets drafted him with the 16th pick in the 1998 NBA Draft, the first time a Crusader had been chosen in the first round. Drew's NBA career lasted six seasons with the Rockets, Chicago Bulls, and Charlotte and New Orleans Hornets, with his best season coming in 2000-2001 when he started 41 games for the Bulls, averaging 6.3 points and 3.9 assists per game. A prolific shooter, Drew set a Hornet record when he connected on nine consecutive three-point attempts. He competed in the postseason twice as a pro, with Houston in 1999 and with Charlotte in 2002.

Over the course of his NBA career, Drew scored over 1,000 points and made 37% of his three-point attempts. In 1999, he was honored by the NBA with the Henry P. Iba Citizen Athlete Award for sportsmanship. Drew played alongside 12 NBA All-Stars during his time in the NBA, including three players who were named among the Top 50 NBA Players of All Time. He also played under a quintet of head coaches who have combined for five NBA Championship rings. Following his six seasons in the NBA, Drew played professionally overseas for a season, playing for Reggio Calabria (Italian Serie A) and Pamesa Valencia (Spanish Liga ACB) before returning to the States to join the Crusader coaching staff.

Drew is twice a member of the Valparaiso University Hall of Fame, as he was inducted as an individual in 2003 and as part of the 1997-1998 Sweet Sixteen team in 2009. He also has been honored as one of the 150 most influential people in Valparaiso University's 150 years.

Drew graduated from Valparaiso in 1998 with a bachelor's degree in sports management and a minor in business. He and his wife Tara reside in Valparaiso with their son, Bryson.



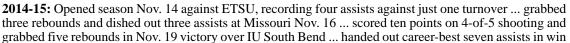
Men's Basketball Game Notes

Contact: AARON LEAVITT Aaron.Leavitt@valpo.edu

Office: 219.464.6953 **Cell:** 219.476.6680 www.valpoathletics.com Valpo Sports Media Relations Athletics-Recreation Center 1009 Union Street Valparaiso IN 46383

#0 Keith Carter

Guard * 6'1" * 185 lbs. * Junior Maywood, III. * Proviso East [Saint Louis]





over Arkansas-Pine Bluff Nov. 21 ... posted six points, three rebounds, four assists and matched career high with three steals in victory against Maine Nov. 23 ... scored season-high 15 points in win over Drake Nov. 28, hitting 5-of-8 from the floor, including career-best three 3-pointers ... tallied seven points, three assists and career-high four steals in victory against Murray State Nov. 29 ... handed out four assists and scored nine points in win over Portland Nov. 30. ... matched career high with seven assists in win at Eastern Kentucky Dec. 3 ... also scored nine second-half points in the winning effort against the Colonels ... tallied seven points, four rebounds, four assists and career-high tying four steals Dec. 6 against Saint Louis ... scored 12 points in just 20 minutes of action (5-7 FG) and grabbed career-best seven rebounds Dec. 10 in win over Trinity International ... set a new career high in rebounds again the next time out against Ball State Dec. 13, grabbing eight rebounds to go with six points and five assists ... scored season-best 18 points on 7-of-11 shooting, hitting 4-of-4 from 3-point range, in Dec. 20 win at IPFW ... set new career best for 3-point makes and matched career high for field goal makes in the win over the Mastodons, while also tying career high for steals (4) ... registered ten points, four rebounds and four assists in Dec. 21 win over Goshen ... scored 13 points and also totaled five rebounds and four assists in win at James Madison Dec. 29 ... matched season best with 18 points Jan. 2 at Oakland ... scored 13 of his points against the Golden Grizzlies in the second half, including game-tying 3-pointer with 9.9 seconds to play to force overtime ... posted first career double-double Jan. 4 in win over Youngstown State, finishing with 15 points (6-12 FG, 3-5 3PT) and 10 rebounds, along with four assists and no turnovers ... missed stretch of 10 games due to injury ... returned to action Feb. 15 at Milwaukee, playing 12 minutes off the bench and handing out three assists ... scored nine points in 19 minutes off the bench Feb. 21 against Wright State.

2013-14: Sat out first semester due to NCAA transfer regulations ... debuted for the Crusaders Dec. 21 against Southeastern, scoring eight points and handing out five assists ... appeared in each of the season's final 22 games, averaging 5.7 points and 2.3 assists per game ... connected at a 40% rate from 3-point range on the season ... scored career-high and team-best 19 points Jan. 2 in come-from-behind win over UIC, going 7-of-8 from the field ... scored in double figures three times on the year, also posting 10 points apiece at Oakland (Jan. 4) and against Milwaukee (Jan. 18) ... also grabbed season-best five rebounds at Oakland ... tallied at least four assists on six occasions, including a season-high six helpers versus Youngstown State (Feb. 22) ... registered seven points and five assists without committing a turnover in CIT game against Columbia Mar. 18.

2012-13 (Saint Louis): Appeared in three games for the Billikens as a freshman while dealing with an injury ... scored six points in 21 minutes against Eastern Illinois and three points in 14 minutes versus USC Upstate ... also saw action against Santa Clara ... transferred to Valpo prior to the start of the spring semester.

Prep: A four-year letterwinner for the Pirates ... runner-up for Illinois Mr. Basketball 2012 ... a first-team All-State honoree from both the Associated Press and Chicago Tribune as a senior ... helped lead Proviso East to a runner-up finish in the 4A state championship and a 32-1 record during his final season ... averaged more than 20 points and five assists per game as a senior ... earned All-Conference honors his

CAREER HIGHS	(at	Val	po))
		10 I	IIC	١,

Points 19, UIC (1/2/14) Rebounds 10, Youngstown St. (1/4/15) Assists 7, twice (M.R. 12/3/14) 4, three times (M.R. 12/20/14) Steals 1, six times (M.R. 12/21/14) **Blocks** 7, three times (M.R. 1/2/15) FG Made 4, twice (M.R. 1/2/15) **3PT Made** FT Made 4, Green Bay (1/29/14) junior and sophomore seasons ... named MVP of the Proviso West Tournament his senior year after averaging more than 17 ppg during the four-game tourney ... played AAU basketball for Next Level Performance.

Personal: Keith is the son of Keith Carter Sr. and Rosalyn Martin ... major is sports management.

	2014-15	SEASO	NHIG	IH2
ts		18.	twice	(M.F

Points	18, twice (M.R. 1/2/15)
Rebounds	10, Youngstown St. (1/4/15)
Assists	7, twice (M.R. 12/3/14)
Steals	4, three times (M.R. 12/20/14)
Blocks	1, twice (M.R. 12/21/14)
FG Made	7, twice (M.R. 1/2/15)
3PT Made	4, twice (M.R. 1/2/15)
FT Made	2, six times (M.R. 2/21/15)



Men's Basketball Game Notes

Contact: AARON LEAVITT Aaron.Leavitt@valpo.edu Office: 219.464.6953 Cell: 219.476.6680 www.valpoathletics.com

Valpo Sports Media Relations Athletics-Recreation Center 1009 Union Street Valparaiso IN 46383

#1 E. Victor Nickerson

G/F * 6'8" * 180 lbs. * Senior/Junior Atlanta, Ga. * Norcross [Charlotte]

2014-15: Debuted for Valpo against ETSU Nov. 14, playing four minutes off the bench ... led Crusaders with 12 points at Missouri Nov. 16, going 4-of-5 from the field (including a 3-pointer) and 3-of-3 from the foul line ... knocked down a 3-pointer and handed out three assists in just nine minutes in win over IU South Bend Nov. 19 ... tallied three points and four rebounds in win versus Arkansas-Pine Bluff Nov. 21 ... handed out



team-high four assists Nov. 23 in victory against Maine ... knocked down 5-of-6 from foul line in 7-point, 3-rebound effort against Murray State Nov. 29 ... went 4-of-5 from the floor for eight points in just 11 minutes of action Nov. 30 in win over Portland ... handed out three assists in Dec. 3 win at Eastern Kentucky ... recorded eight points, including perfect 4-of-4 effort from free throw line, Dec. 6 versus Saint Louis ... did not dress Dec. 10 against Trinity International (rest) ... tallied nine points, two assists and a pair of steals in Dec. 13 victory over Ball State ... scored five points and grabbed six rebounds in win at IPFW Dec. 20 ... grabbed six rebounds and doled out four assists Dec. 21 in win over Goshen ... recorded nine points and pulled down four boards in Dec. 29 win at James Madison ... scored nine points and blocked a pair of shots in victory over Youngstown State Jan. 4 ... made first career start in a Crusader uniform in Jan. 8 win over UIC, posting seven points, three rebounds and two assists ... registered four rebounds and three assists Jan. 10 against Cleveland State ... scored five key points late in second half to help Crusaders take lead for good in Jan. 17 win at Wright State ... finished with eight points, three rebounds and three assists against the Raiders ... chipped in five points, five rebounds and three assists in win at Youngstown State Jan. 20 ... led Crusaders with 10 points and grabbed five rebounds Jan. 23 at Green Bay ... tallied six points, three assists and two steals in win over Milwaukee Jan. 26 ... registered 10 points and three assists in Jan. 31 win at UIC ... scored six points and had an assist in a fourpossession span late in the second half against Detroit Feb. 4, extending a five-point lead to nine points in the Crusaders' win ... ended with seven points and three assists against the Titans ... scored a season-high 16 points to lead the Crusaders in Feb. 8 win over Oakland, going 7-of-11 from the field ... tallied nine points and five rebounds in Feb. 13 win against Green Bay ... finished with seven points and three assists in win over Wright State Feb. 21.

2013-14: Sat out season due to NCAA transfer regulations ... retains two seasons of eligibility.

Charlotte: Appeared in 30 games for the 49ers as a sophomore in 2012-13 ... made 15 starts ... averaged 5.8 points and 2.6 rebounds per game ... scored a career-high 18 points and grabbed a career-best nine rebounds at St. Bonaventure, one of five double-figure scoring efforts on the season ... played in 30 games as a freshman in 2011-12, averaging nearly 17 minutes per game.

Prep: A four-year letterwinner for the Blue Devils ... led Norcross to Georgia 5A state title as a senior ... an Honorable Mention All-State selection, as well as First Team All-Metro and First Team All-County honors ... led team with 15 points in state title game victory ... also helped squad to state championship as a freshman in 2008, as well as quarterfinal appearances as a sophomore and as a junior ... appeared in ESPN's Top 100 ranking of players in his class; was ranked as 17th-best small forward in the nation.

Personal: E. Victor is the son of Stephanie Nickerson ... major is digital media.

0044	AT CEACONUMOUS
2014-	15 SEASON HIGHS
Points	16, Oakland (2/8/15)
Rebounds	6, twice (M.R. 12/21/14)
Assists	4, twice (M.R. 12/21/14)
Steals	2, five times (M.R. 2/15/15)
Blocks	2, Youngstown St. (1/4/15)
FG Made	7, Oakland (2/8/15)
3PT Made	1, nine times (M.R. 2/21/15)
FT Made	5, vs. Murray St. (11/29/14)



Men's Basketball Game Notes

Contact: AARON LEAVITT Aaron.Leavitt@valpo.edu Office: 219.464.6953 Cell: 219.476.6680 www.valpoathletics.com Valpo Sports Media Relations Athletics-Recreation Center 1009 Union Street Valparaiso IN 46383

#2 Tevonn Walker

Guard * 6'1" * 195 lbs. * Freshman Montreal, Quebec * Vanier College

2014-15: Opened Crusader career in Nov. 14 win over ETSU, playing a team-high 32 minutes ... tallied 16 points, including a perfect 8-of-8 effort from the foul line ... also grabbed four rebounds and handed out three assists ... scored six points Nov. 16 at Missouri ... tallied 10 points (4-6 FG) in just 16 minutes of action Nov. 19 in victory over IU South Bend ... recorded season-best four steals in win over Arkansas-Pine Bluff Nov. 21 ... matched season high with 16 points in just 17 minutes of action Nov. 23 in victory against Maine ... went



6-of-10 from the field in the win over the Black Bears and also grabbed four rebounds ... tallied eight points, five rebounds, three assists and three steals in Nov. 29 win over Murray State ... recorded nine points and seven rebounds in win over Portland Nov. 30 ... poured in 15 points in Dec. 3 win at Eastern Kentucky while also grabbing four boards ... tallied 15 points in 19 minutes off the bench - his first appearance as a reserve - in Dec. 10 win over Trinity International ... went 6-of-11 from the floor and registered three steals ... scored nine second-half points after playing just four first-half minutes due to foul trouble in Dec. 13 win over Ball State ... scored eight points and handed out four assists without committing a turnover in 35 minutes in Dec. 20 win at IPFW ... registered ten points and four assists the next day in victory over Goshen ... scored 12 points in Dec. 29 win at James Madison ... set new career best with 22 points Jan. 2 at Oakland, going 8-of-13 from the field ... scored eight points in Jan. 4 win over Youngstown State ... posted 11 points on 4-of-7 shooting Jan. 8 in victory over UIC ... finished with nine points, three rebounds and three assists in Jan. 10 win over Cleveland State ... tallied 11 points, including a pair of key baskets on back-to-back possessions inside the final six minutes, and five rebounds in Jan. 17 win at Wright State ... went 3-for-3 from 3-point range in 13-point, five-rebound effort in win at Youngstown State Jan. 20 ... led all players with a career-high 13 rebounds to go with seven points at Green Bay Jan. 23 ...finished with 10 points, three rebounds and three steals in Jan. 26 win over Milwaukee ... posted 14 points, including 7-of-9 from the foul line, four rebounds and three steals in Jan. 31 win at UIC ... came up with huge tip dunk and steal in a five-second span within final 1:40 of the game, extending three-point lead to seven points ... went 7-of-13 from the field and 5-of-6 from the foul line for 19 points in win over Detroit Feb. 4 ... recorded 12 points, including a 4-of-4 mark from the foul line, and three assists in Feb. 8 victory against Oakland ... led all players with 20 points, going 7-of-12 from the floor and 4-of-4 from the line, in Feb. 13 win over Green Bay ... scored 12 points, including highlight-reel dunk that earned #9 spot on SportsCenter's Top 10, grabbed six rebounds, handed out three assists and matched season best with four steals in Feb. 15 win at Milwaukee ... named Horizon League Freshman of the Week and Lou Henson Award National Player of the Week by CollegeInsider.com on Feb. 16 ... tallied five points, four rebounds and three assists at Detroit Feb. 25.

Prep: Most recently played for Vanier College ... one of just ten players named to the CCAA All-Canadian Team in 2013-14 ... ranked eighth in his class by Hoopstars Canada and tenth by North Pole Hoops ... named RSEQ Player of the Year last year and repeated as a member of the RSEQ First Team All-Star squad ... teamed up with fellow Crusader Max Joseph to lead 2013-14 Cheetahs to a 16-2 record in the regular season and the RSEQ league championship ... Vanier went on to win Provincial Championship as well and advanced to bronze medal match at CCAA National Championship ... led the league and ranked 14th nationally, averaging 20.8 points per game ... finished fourth in the league with 2.6 steals/game as well ... averaged 16.4 points/game, fourth-best in the league, in 2012-13 ... helped Vanier to seventh-place finish nationally in 2011-12 ... named team MVP each of his final two seasons ... previously played at Lauren Hill Academy, where he was

team MVP and helped to three straight championships ... also played football, where he was an All-League running back ... played AAU for Brookwood Elite (2012-2013) and Red Rush (2009-2011).

Personal: Tevonn is the son of Alicea Walker ... major is marketing with a computer science minor.

2014	-15 SEASON HIGHS
Points	22, at Oakland (1/2/15)
Rebounds	13, at Green Bay (1/23/15)
Assists	4, twice (M.R. 12/21/14)
Steals	4, twice (M.R. 2/15/15)
Blocks	1, three times (M.R. 12/13/14)
FG Made	8, at Oakland (1/2/15)
3PT Made	3, at Youngstown St. (1/20/15)
FT Made	8, East Tennessee St. (11/14/14)





Contact: AARON LEAVITT Aaron.Leavitt@valpo.edu Office: 219.464.6953 Cell: 219.476.6680 www.valpoathletics.com Valpo Sports Media Relations Athletics-Recreation Center 1009 Union Street Valparaiso IN 46383

#3 Max Joseph

Guard * 6'1" * 205 lbs. * Freshman Montreal, Quebec * Vanier College

2014-15: Recorded three points, an assist and a steal off the bench in Crusader debut in Nov. 14 victory over ETSU ... grabbed pair of rebounds at Missouri Nov. 16 ... hit a 3-pointers and added four rebounds and three assists in Nov. 19 win over IU South Bend ... scored two points and pulled down three rebounds in win over Maine Nov. 23 ... connected on lone shot attempt in win over Drake Nov. 28 ... scored seven points in Dec. 10 win over Trinity International ... also grabbed four rebounds and came up with a game-high four steals ...



pulled down a pair of rebounds and registered an assist Dec. 29 in win at James Madison ... took advantage of season-high 26 minutes of action Jan. 8 in win over UIC, finishing with season-best nine points on 3-of-3 shooting, including two 3-pointers ... also grabbed three rebounds and paced the Crusaders with three assists ... tallied three rebounds and three assists in 20 minutes off the bench Jan. 10 in victory over Cleveland State ... registered three rebounds and two assists in win at Wright State Jan. 17 ... scored five points and handed out three assists in Jan. 20 win at Youngstown State ... knocked down a pair of shots for four points at Green Bay Jan. 23 ... finished with four points and an assist in Jan. 26 win over Milwaukee ... scored two points and handed out three assists in Jan. 31 win at UIC ... scored four points and grabbed two rebounds Feb. 4 in win over Detroit.

Prep: Joined forces with fellow Crusader Tevonn Walker at Vanier College last year ... helped Cheetahs to a 16-2 record in the regular season and the RSEQ league championship ... Vanier went on to win Provincial Championship as well and advanced to bronze medal match at CCAA National Championship ... earned First Team All-Star honors at the national tournament ... a RSEQ Second Team All-Star ... averaged 10 points, 5.9 rebounds and 3.4 assists per game, the latter mark ranking fifth in the league ... led league in assist/turnover ratio and ranked second in free throw percentage (76.4%) ... won Provincial title as well in 2012 while at Ahuntsic and helped squad to fifth-place finish nationally ... previously played for the Parc Ex Knights ... ranked 22nd in his class nationally by North Pole Hoops ... played AAU basketball for Brookwood Elite.

Personal: Max is the son of Nadege Joseph ... undecided on major.

2014-15 SEASON HIGHS

Points 9, UIC (1/8/15) 4, twice (M.R. 12/10/14) Rebounds Assists 3, five times (M.R. 1/31/15) 4, Trinity International (12/10/14) **Steals Blocks** 1, three times (M.R. 1/31/15) FG Made 3, twice (M.R. 1/8/15) **3PT Made** 2, UIC (1/8/15) FT Made 3, East Tennessee St. (11/14/14)

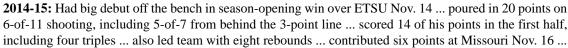


Men's Basketball Game Notes

Contact: AARON LEAVITT Aaron.Leavitt@valpo.edu Office: 219.464.6953 Cell: 219.476.6680 www.valpoathletics.com Valpo Sports Media Relations Athletics-Recreation Center 1009 Union Street Valparaiso IN 46383

#5 Darien Walker

Guard * 6'3" * 215 lbs. * Junior Chicago, III. * Simeon [John A. Logan/Arizona Western]





tallied ten points and six rebounds in Nov. 19 victory over IU South Bend ... earned first starting assignment and chipped in six points in win over Arkansas-Pine Bluff Nov. 21 ... scored 11 points on 4-of-8 shooting Nov. 23 in victory against Maine ... led all players with 19 points on 7-of-14 shooting in win over Drake Nov. 28 to open the Challenge in Music City ... scored 18 points the next night (7-10 FG, 4-5 3PT) in victory over Murray State ... added 13 points and five rebounds in tournament finale Nov. 30, a victory over Portland ... named to the All-Tournament Team at the Challenge in Music City ... handed out three assists to go with four points and five rebounds Dec. 3 in win at Eastern Kentucky ... connected on four 3-pointers, going for 14 points and four rebounds in win over Ball State Dec. 13 ... scored eight firsthalf points in Dec. 20 win at IPFW ... set a new career high, pacing the Crusaders with nine rebounds in win over Goshen Dec. 21 ... handed out a game-high and career-best seven assists in win at James Madison Dec. 29, also pulling down five boards and coming up with a pair of steals ... went 5-of-8 inside the arc in 10-point, four-assist effort Jan. 2 at Oakland ... hit 7-of-8 from the foul line in the final minutes in a 12-point, eight-rebound, three-assist performance Jan. 4 in win over Youngstown State ... went 5-of-9 from the floor for 13 points and added four rebounds in win over UIC Jan. 8 ... scored seven of his 10 points in the second half in win over Cleveland State Jan. 10 ... went 6-of-11 from the field, scoring 11 of his 13 points in the first half, in Jan. 17 win at Wright State ... scored 12 points on just five field goal attempts, going 3-of-5 from the floor and 4-of-4 from the foul line, and added three assists in Jan. 20 win at Youngstown State ... registered six points and seven rebounds at Green Bay Jan. 23 ... tallied five points, five rebounds and four assists in win over Milwaukee Jan. 26 ... picked up first double-double as a Crusader, recording 11 points and a season-high 12 rebounds Jan. 31 at UIC ... set new season high with 21 points in Feb. 4 win over Detroit, going 7-of-13 from the floor, including three 3-pointers ... scored 14 of his points in the win over the Titans in the second half ... contributed 13 points and five rebounds in win over Oakland Feb. 8 ... led the Crusaders with 18 points on 6-of-9 shooting (3-4 3PT) and grabbed four rebounds Feb. 15 in win at Milwaukee ... named Horizon League Player of the Week by College Sports Madness Feb. 16 ... scored 14 points off the bench and added three rebounds and three assists in win over Wright State Feb. 21 ... matched season high with 21 points at Detroit Feb. 25, including three 3-pointers and a perfect 6-of-6 effort at the foul line.

2013-14 (John A. Logan): A First Team All-Region 24 and First Team All-Conference selection ... ranked among team leaders, averaging 13.4 points and 5.5 rebounds per game ... shot at a 50% clip from the floor and 77.4% from the foul line ... helped team to 20-win season.

2012-13 (**Arizona Western**): Averaged 11.1 points and 4.4 rebounds per game ... helped AWC to 25 victories and a spot in the nation's top-25.

Prep: A two-year letterwinner for the Wolverines ... helped the Chicago Public League powerhouse to back-to-back Illinois class 4A state titles ... played AAU basketball for Meanstreets (2009-2010), Warriors (2008) and Chicago Hawks (2007).

Personal: Darien is the son of Felton and Ruby Walker ... major is communication.

2014	-15 SEASON HIGHS
Points	21, twice (M.R. 2/25/15)
Rebounds	12, at UIC (1/31/15)
Assists	7, at James Madison (12/29/14)
Steals	2, six times (M.R. 2/21/15)
Blocks	2, Youngstown St. (1/4/15)
FG Made	7, three times (M.R. 2/4/15)
3PT Made	5, East Tennessee St. (11/14/14)
FT Made	7, Youngstown St. (1/4/15)





Contact: AARON LEAVITT Aaron.Leavitt@valpo.edu Office: 219.464.6953 Cell: 219.476.6680 www.valpoathletics.com

Valpo Sports Media Relations Athletics-Recreation Center 1009 Union Street Valparaiso IN 46383

#10 David Skara

Forward * 6'8" * 215 lbs. * Freshman Zadar, Croatia * Ekonomska Skola Zadar

2014-15: Made Crusader debut in season opener Nov. 14 against ETSU ... poured in 11 points and five rebounds, four offensive, in 15 minutes of action off the bench ... chipped in five points Nov. 16 at Missouri ... led the Crusaders in Nov. 19 win over IU South Bend with 17 points in 25 minutes off the bench ... went 6-of-9 from the field, including a pair of 3-pointers in the win over the Titans ... also handed out a game-best six assists without committing a turnover and grabbed five rebounds ... scored ten second-half points, including



pair of 3-pointers, grabbed three rebounds and blocked two shots in Nov. 23 win over Maine ... scored 10 points (3-4 FG, 4-4 FT) in victory over Murray State Nov. 29 ... chipped in seven points and three rebounds the next day in win against Portland ... led all players with nine rebounds Dec. 3 in win at Eastern Kentucky, while also handing out three assists ... registered six points and four rebounds against Saint Louis Dec. 6 ... made first career start Dec. 10 against Trinity International, finishing with 11 points (5-8 FG), four rebounds and three assists in the win ... recorded five points and four rebounds in Dec. 20 win over IPFW ... went a perfect 4-4 from the field, scoring nine points, grabbing seven rebounds and handing out four assists Dec. 21 in victory over Goshen ... finished with five points and a pair of rebounds in win over Youngstown State Jan. 4 ... posted five points, two rebounds and two assists Jan. 8 in win over UIC ...grabbed seven rebounds in win at Wright State Jan. 17 ... tied for team-high honors with six rebounds in win at Youngstown State Jan. 20 ... posted best effort of the year against a Division I opponent Jan. 26, scoring 14 points (4-5 FG; 5-5 FT) and grabbing three rebounds in win over Milwaukee ... handed out four assists while committing just one turnover, also blocking a pair of shots Jan. 31 in win at UIC ... tallied four assists and three steals in win versus Detroit Feb. 4 ... scored 14 points in 29 minutes off the bench in Feb. 8 win over Oakland, hitting a pair of 3-pointers and going 4-of-4 from the foul line ... finished with four points, three rebounds and three assists in Feb. 13 win against Green Bay ... pulled down six rebounds in Feb. 21 win over Wright State ... chipped in five points and three rebounds Feb. 25 at Detroit.

Prep: Attended Ekonomska Skola Zadar in Croatia ... represented Croatia at the 2012 FIBA U17 World Championship, helping team capture bronze medal ... appeared in four games at the U17 World Championship, scoring ten points and grabbing five rebounds in a win over South Korea ... played last season at Midwest Elite Prep Academy in Merrillville, averaging 16 points and eight rebounds per game for the Warriors.

Personal: David is the son of Mladen and Slavica Skara ... major is international business.

2014-15 SEASON HIGHS

Points 17, IU South Bend (11/19/14) Rebounds 9, at Eastern Kentucky (12/3/14) Assists 6, IU South Bend (11/19/14) **Steals** 3, Detroit (2/4/15) **Blocks** 2, three times (M.R. 1/31/15) FG Made 6, IU South Bend (11/19/14) **3PT Made** 2, three times (M.R. 2/8/15) FT Made 5, Milwaukee (1/26/15)




Men's Basketball Game Notes

Contact: AARON LEAVITT Aaron.Leavitt@valpo.edu Office: 219.464.6953 Cell: 219.476.6680 www.valpoathletics.com Valpo Sports Media Relations Athletics-Recreation Center 1009 Union Street Valparaiso IN 46383

#14 Vashil Fernandez

Center * 6'10" * 245 lbs. * Senior Kingston, Jamaica * Princeton Day [Md.] Academy

2014-15: Grabbed five rebounds and blocked a pair of shots in Nov. 14 season-opening win over ETSU ... followed with another five-rebound, two-block effort two days later at Missouri ... picked up third career double-double Nov. 19 in win over IU South Bend, tallying 13 points (4-6 FG, 5-6 FT) and 10 rebounds (six offensive) ... tied career high for free throws made and also rejected three shots against the Titans ... registered 11 points, seven rebounds and five blocks in win over Arkansas-Pine Bluff Nov. 21 ... went 3-of-4 from the field and 5-of-6 from the foul line against the Lions ... two days later, finished with six points, six rebounds, six blocked shots, and career highs with four steals and two assists in victory over Maine ... earned spot on CMU All-Tournament Team ... scored five points and grabbed seven rebounds in Nov. 28 win against Drake ... matched season best with ten rebounds while going against one of the nation's tallest



front lines Nov. 30 in victory over Portland, also blocking three shots ... was a perfect 6-of-6 from the floor, setting a new career high for field goals made, for 12 points in Dec. 3 win at Eastern Kentucky ... also grabbed six rebounds against the Colonels ... knocked down all three of his field goal attempts and four free throw attempts for ten points off the bench in Dec. 10 win over Trinity International ... also registered six rebounds and four blocked shots ... scored eight points, grabbed five rebounds and blocked six shots Dec. 20 in win at IPFW ... set a new career high and broke Valpo's single-game blocked shots record Dec. 21 against Goshen, tallying eight rejections ... also scored six points and pulled down eight rebounds in the win over the Maple Leafs ... tallied six points, seven rebounds and four blocks Dec. 29 at James Madison in winning effort ... tallied seven points and six rebounds Jan. 2 at Oakland ... grabbed season-best 13 rebounds, eight of which came on the offensive glass, to go with eight points and three blocks Jan. 4 in win over Youngstown State ... set a new career best with 15 points on 6-of-6 shooting in Jan. 8 win over UIC ... also tallied eight rebounds and four blocked shots in the win over the Flames ... hit all three of his field goal attempts for seven points in Jan. 10 win over Cleveland State ... led Crusaders with 14 points (6-8 FG) and nine rebounds Jan. 17 in win at Wright State ... scored 10 of his points against the Raiders in the second half, including eight in the final 3:30 ... tallied eight points and three blocked shots in Jan. 20 win at Youngstown State ... scored eight points and blocked four shots Jan. 23 at Green Bay ... registered six points and two blocks Jan. 26 against Milwaukee ... broke Valpo's single-season blocks record (previously 71) with third rejection goal attempts in 11-point, seven-rebound effort versus Oakland Feb. 8 ... grabbed eight rebounds and blocked three shots in win over Green Bay Feb. 13 ... blocked four shots at Detroit Feb. 25.

Summer of 2014: Member of Jamaican national team for 2014 Centrobasket ... appeared in all four games for Jamaica, grabbing eight rebounds.

2013-14: Appeared in all 34 games for the Crusaders as a junior, starting 17 times ... started 15 of Valpo's 16 Horizon League games ... averaged 4.3 points and 5.1 rebounds per game ... led Valpo in rebounding nine times ... tallied 58 blocked shots, fourth-most in a single season in Crusader history ... ranked third in the league with 1.7 blocks/game ... averaged 2.4 blocks/game within league play, second-most among Horizon League players ... shot 57.8% from the floor on the season ... registered at least three blocks on nine occasions, including a then-program record-tying seven rejections Jan. 25 at UIC ... opened season with career-high 14-point effort in win over Murray State (Nov. 8) ... pulled down eight rebounds Nov. 10 versus North Park ... registered first career double-double Nov. 30 versus Cincinnati Christian, tallying 11 points and 12 rebounds ... registered double-double at East Tennessee State Dec. 29, playing a career-high 31 minutes and finishing with 10 points and a career-best 14 rebounds ... eight of his 14 rebounds at ETSU came on the offensive glass ... blocked five shots and grabbed seven rebounds Jan. 10 against Wright State ... tallied eight rebounds in win over Youngstown State Feb. 22 ... shot perfect 4-for-4 from the floor for 10 points at Wright State Feb. 25 ... tallied nine points and seven rebounds, including six offensive, Mar. 18 in CIT game versus Columbia ... member of Horizon League Academic Honor Roll.

Summer of 2013: Traveled with an Athletes in Action team to New Zealand in August ... played for Jamaica in its first-ever appearance at the FIBA Americas Championship in September ... appeared in four games for Jamaica ... picked up a blocked shot in win over Argentina, the world's third-ranked team ... grabbed two rebounds against eventual champions Mexico.

2012-13: Made 27 appearances off the bench in his first year playing for the Crusaders ... scored 30 points and grabbed 38 rebounds on the season ... averaged one blocked shot per 11 minutes of playing time ... opened Crusader career with five points, including a pair of dunks, and three rebounds in win over Georgia Southern Nov. 9 ... blocked season-high four shots in front of a national TV audience against Northern Illinois Nov. 13 ... blocked two shots in win at Kent State Nov. 18 ... grabbed five rebounds at Saint Louis Dec. 2 ... set season high with six rebounds in victory over Purdue Calumet Dec. 22, a mark he would match in just 10 minutes in BracketBusters win over Eastern Kentucky Feb. 23 ... combined to go 5-of-7 from the floor, including three dunks, in wins over Milwaukee Jan. 12 and Feb. 1 ... blocked two shots apiece in back-to-back league games against Milwaukee and UIC in early February ... named to the NABC Honors Court ... member of Horizon League Academic Honor Roll.

Summer of 2012: Made his senior international debut for Jamaica at the 2012 FIBA Men's Central American and Caribbean Basketball Championship (Centrobasket) ... debuted in win over U.S. Virgin Islands, grabbing a rebound in two minutes of action ... played three minutes and pulled down a board in bronze medal win against Panama, Jamaica's top-ever finish at the tournament.

2011-12: Sat out his first season at Valparaiso.

Prep: Concluded high school career with one season at Princeton Day Academy in Maryland ... posted a double-double over the second half of the year while also registering nearly five blocks per game

	CAREER HIGHS							
Points	15, UIC (1/8/15)							
Rebounds	14, at East Tennessee St. (12/29/13)							
Assists	2, three times (M.R. 2/13/15)							
Steals	4, vs. Maine (11/23/14)							
Blocks	8, Goshen (12/21/14)							
FG Made	6, three times (M.R. 1/17/15)							
3PT Made								
FT Made	5, three times (M.R. 11/21/14)							

... helped Princeton Day to National Christian Schools Athletics Association (NCSAA) regional title ... previously played at Calabar H.S. in Jamaica ... averaged nearly a triple-double in points, rebounds and blocked shots ... led conference during 2009-2010 season in both rebounds and blocked shots ... one of the founding players of the Jamaica Basketball Academy ... academically, ranked first in class in both 2008-2009 and 2009-2010

Personal: Vashil is the son of Sophia Green ... graduated with bachelor's degree in international business in May of 2014 ... currently pursuing master's degree in international commerce & policy.

2014-15 SEASON HIGHS										
Points	15, UIC (1/8/15)									
Rebounds	13, Youngstown St. (1/4/15)									
Assists	2, three times (M.R. 2/13/15)									
Steals	4, vs. Maine (11/23/14)									
Blocks	8, Goshen (12/21/14)									
FG Made	6, three times (M.R. 1/17/15)									
3PT Made										
FT Made	5. twice (M.R. 11/21/14)									



Men's Basketball Game Notes

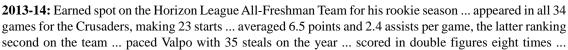
Contact: AARON LEAVITT Aaron.Leavitt@valpo.edu Office: 219.464.6953 Cell: 219.476.6680 www.valpoathletics.com

Valpo Sports Media Relations Athletics-Recreation Center 1009 Union Street Valparaiso IN 46383

#15 Lexus Williams

Guard * 6'0" * 160 lbs. * Sophomore Chicago, III. * Marist

2014-15: Expected to miss entire season due to offseason injury.





debuted with eight points in win over Murray State Nov. 8 ... earned first career start Nov. 23 versus James Madison and scored in double digits for the first time, hitting 5-of-7 from the floor for 12 points to go with season-high four steals ... played 51 minutes in triple-overtime contest against Mercer Nov. 29, scoring 15 points ... earned Horizon League Freshman of the Week honor Dec. 2 for performances against UCF (Nov. 26 - 10 points, four assists), Mercer and Cincinnati Christian (Nov. 30 - 11 points, career-high eight rebounds) ... scored 11 points in back-to-back games to kick off league play Jan. 2 against UIC and Jan. 4 at Oakland ... paced the Crusaders with a season-best 22 points in win at Detroit Jan. 15 ... hit 5-of-7 from the floor and 10-of-12 from the free throw line against the Titans ... followed with 12 points the next game versus Milwaukee Jan. 18 ... earned HL Freshman of the Week accolades for the second time Jan. 20 ... dished out season-high eight assists in win over Green Bay Jan. 29.

Prep: A four-year letterwinner for the Redhawks ... earned All-Conference honors as a senior ... led Marist to regional final during his final season after helping program capture the regional championship as a junior ... set program record for assists as a senior ... named SouthtownStar Boys Basketball Player of the Week in November of 2012 after averaging better than 26 points per game in leading Marist to the District 218 tournament title ... played AAU basketball for the D-Rose All-Stars for two years after previously playing with Ferrari.

Personal: Lexus is the son of Reggie and Annetta Williams ... major is accounting ... born May 23, 1995.

	CAREER HIGHS
Points	22, at Detroit (1/15/14)
Rebounds	8, Cincinnati Christian (11/30/13)
Assists	8, Green Bay (1/29/14)
Steals	4, twice (M.R. 11/23/13)
Blocks	1, three times (M.R. 2/1/14)
FG Made	6, Mercer (11/29/13)
3PT Made	3, twice (M.R. 1/4/14)
FT Made	10, at Detroit (1/15/14)

2014-15 SEASON HIGHS

Points Rebounds Assists Steals Blocks FG Made 3PT Made FT Made





Contact: AARON LEAVITT Aaron.Leavitt@valpo.edu Office: 219.464.6953 Cell: 219.476.6680 www.valpoathletics.com Valpo Sports Media Relations Athletics-Recreation Center 1009 Union Street Valparaiso IN 46383

#22 Nick Davidson

Guard * 6'4" * 195 lbs. * Sophomore Merrillville, Ind. * Andrean

2014-15: Saw 11 minutes of action in win over IU South Bend Nov. 19, hitting a 3-pointer and registering two steals ... connected on 3-pointers on back-to-back possessions in Nov. 23 win over Maine, and also added a rebound and a steal in 12 minutes of playing time ... grabbed a pair of rebounds Nov. 28 in victory against Drake ... earned first career start Dec. 10 against Trinity International, playing 19 minutes and finishing with four points, two rebounds and two assists ... played eight minutes off the bench in Dec. 21 win over Goshen,



handing out two assists and draining his sole 3-point attempt ... scored career-best eight points in win at James Madison Dec. 29, knocking down both of his 3-point attempts and going a perfect 2-of-2 from the free throw line ... scored four points and tallied an assist in 11 minutes of action in Jan. 8 win over UIC.

2013-14: Appeared in 14 games off the bench during his freshman season ... debuted Nov. 10 against North Park with five points and three rebounds ... scored season-best seven points versus Cincinnati Christian Nov. 30, including a perfect 4-of-4 effort from the foul line ... also tallied five assists against CCU ... knocked down 3-pointer at UCF Dec. 22 ... scored four points at Cleveland State Jan. 25.

Prep: A four-year letterwinner for the 59ers ... named Player of the Year by both the NWI Times and the Post-Tribune as a senior ... helped squad capture regional title in 2013 ... First Team All-Area in each of his final two seasons ... named an Indiana Junior All-Star following his junior season ... a four-time First Team All-Conference honoree ... helped Andrean earn sectional championships in each of his four seasons ... played AAU basketball for Meanstreets Basketball, along with teammate Jubril Adekoya ... Meanstreets won a number of tournaments, including adidas Invitational and Nike Best of the Midwest Tournament.

Personal: Nick is the son of Greg Davidson and Kathy Korwek ... major is nursing.

	CAREER HIGHS
Points	8, at James Madison (12/29/14)
Rebounds	3, North Park (11/10/13)
Assists	5, Cincinnati Christian (11/30/13)
Steals	2, twice (M.R. 11/19/14)
Blocks	
FG Made	2, four times (M.R. 12/29/14)
3PT Made	2, twice (M.R. 12/29/14)
FT Made	4, Cincinnati Christian (11/30/13)

2014	I-15 SEASON HIGHS
Points	8, at James Madison (12/29/14)
Rebounds	2, three times (M.R. 12/29/14)
Assists	2, twice (M.R. 12/21/14)
Steals	2, IU South Bend (11/19/14)
Blocks	
FG Made	2, twice (M.R. 12/29/14)
3PT Made	2, twice (M.R. 12/29/14)
FT Made	2, three times (M.R. 1/8/15)

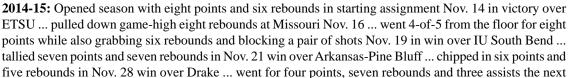


Men's Basketball Game Notes

Contact: AARON LEAVITT Aaron.Leavitt@valpo.edu Office: 219.464.6953 Cell: 219.476.6680 www.valpoathletics.com Valpo Sports Media Relations Athletics-Recreation Center 1009 Union Street Valparaiso IN 46383

#23 Jubril Adekoya

Forward * 6'7" * 230 lbs. * Sophomore Tinley Park, III. * Andrew





night against Murray State ... started Dec. 10 against Trinity International, finishing with five points ... sat out Dec. 20 (IPFW) and Dec. 21 (Goshen) games due to suspension [violation of athletic department rules] ... returned to lineup Dec. 29 at James Madison, playing 19 minutes off the bench ... put together best game of the season Jan. 2 at Oakland, hitting all three of his field goal attempts, scoring seven points and matching career high with nine rebounds ... also came up with four assists and two steals against the Golden Grizzlies ... totaled four points and four rebounds in win over Youngstown State Jan. 4 ... went 4-of-5 from the field, scoring a season-high 10 points Jan. 8 in win over UIC ... also matched career high with nine rebounds against the Flames ... picked up six points and four assists in win over Cleveland State Jan. 10 ... finished with seven points and four rebounds in Jan. 17 win at Wright State ... set a new career high with 14 points, going 7-of-8 from the field, in win at Youngstown State Jan. 20 ... tallied four points and four rebounds in Jan. 26 win versus Milwaukee ... scored four points and grabbed six rebounds Jan. 31 in win at UIC ... scored six points, including a perfect 4-of-4 from the foul line, in win over Detroit Feb. 4 ... grabbed seven rebounds in just 14 minutes of action Feb. 8 in win over Oakland ... chipped in eight points and four rebounds in Feb. 13 win over Green Bay ... grabbed seven rebounds in Feb. 21 win over Wright State ... totaled six points and six rebounds Feb. 25 at Detroit.

2013-14: Saw action in all 34 games for the Crusaders as a freshman, starting 24 times ... averaged 5.8 points and 3.4 rebounds per game ... shot 53.7% from the floor on the season ... led Valpo in rebounding on four occasions ... went a perfect 4-for-4 from the floor for 11 points in second career game, Nov. 10 versus North Park - first of seven double-figure efforts on the year ... played 14 second-half minutes in comeback effort Nov. 20 at Evansville, recording four points, three rebounds and season-high six assists ... tallied seven points and eight rebounds in win over Cincinnati Christian Nov. 30 ... followed with 12-point, eight-rebound effort in Dec. 4 win at Ball State, going 5-of-6 from the floor ... narrowly missed double-double at Detroit Jan. 15, recording 11 points and nine rebounds ... scored season-best 13 points Jan. 23 at Youngstown State ... followed two games later with 5-of-6 effort from the field for 12 points in Jan. 29 win over Green Bay ... scored 11 points in return showdown with the Phoenix in Green Bay Feb. 20.

Prep: A four-year letterwinner for the Thunderbolts ... a Third Team All-State honoree as a senior ... two-time All-Area and three-time All-Conference honoree ... finished career as school's all-time leading scorer and rebounder ... also set program records for single-game and single-season rebound totals, as well as mark for most free throws in a game and most field goals in a career ... three-time First Team All-Tournament honoree at Kankakee Holiday Tournament, earning MVP honors in 2012 ... also earned two letters in track and field, setting freshman and sophomore distance records in the discus and shot put ... played AAU basketball for Meanstreets Basketball, along with

CAREER HIGHS

Points 14, at Youngstown St. (1/20/15) 9, three times (M.R. 1/8/15) Rebounds **Assists** 6, at Evansville (11/20/13) **Steals** 4, at Oakland (1/4/14) 2, IU South Bend (11/19/14) **Blocks** FG Made 7, at Youngstown St. (1/20/15) **3PT Made** 1, five times (M.R. 1/8/15) FT Made 5, twice (M.R. 1/23/14)

teammate Nick Davidson ... Meanstreets won a number of tournaments, including adidas Invitational and Nike Best of the Midwest Tournament.

Personal: Jubril is the son of Ade and Sade Adekoya ... major is sports management with a business minor.

2014-15 SEASON HIGHS

Points	14, at Youngstown St. (1/20/15)
Rebounds	9, twice (M.R. 1/8/15)
Assists	4, at Oakland (1/2/15)
Steals	2, three times (1/8/15)
Blocks	2, IU South Bend (11/19/14)
FG Made	7, at Youngstown St. (1/20/15)
3PT Made	1, UIC (1/8/15)
FT Made	4, twice (M.R. 2/25/15)



Men's Basketball Game Notes

Contact: AARON LEAVITT Aaron.Leavitt@valpo.edu

Office: 219.464.6953 Cell: 219.476.6680 www.valpoathletics.com Valpo Sports Media Relations Athletics-Recreation Center 1009 Union Street Valparaiso IN 46383

#25 Alec Peters

Forward * 6'9" * 225 lbs. * Sophomore Washington, III. * Washington



2014-15: Opened season with stellar 27-point effort in win over ETSU Nov. 14 ... went 9-of-15 from the floor, including 4-of-6 from behind the 3-point line, and 5-of-6 from the foul line in the victory ... also grabbed six rebounds and blocked a pair of shots ... scored seven points and grabbed four rebounds in 27 foul-plagued minutes at Missouri Nov. 16 ... needed just 17 minutes to score 14 points in Nov. 19 win over IU South Bend, going 5-of-7 from the floor, including a pair of 3-pointers ... when york 15 from the field and scored team-high 20 points to go one. See graph of 15 from the floor and the floor, including a pair of 3-pointers ... when york 15 from the field and scored team-high 20 points to go one. See graph 15 from the floor against the floor, including a pair of 3-pointers ... when york 16 from the foul line ... scored 22 of his points against Maine in the first half, helping stake Valpo to 22-point halftime leaf ... scored 25 spoint halftime leaf ... scored 25 points against stand in the first half, helping stake Valpo to 12-points against Maine in the first half, helping stake Valpo to 12-point halftime leaf and 5-of-8 from beyond the 3-point line ... also grabbed game-high eight rebounds against the Racers ... closed tournament by scoring 20 points on 8-of-13 shooting (4-6 SPT) in victory over Portland Nov. 30 ... scored 15 of his points against the Racers ... closed tournament by scoring 20 points on 8-of-13 shooting (4-6 SPT) in victory over Portland Nov. 30 ... scored 15 of his points against the Racers ... closed tournament by scoring 20 points on 8-of-13 shooting (4-6 SPT) in victory over Portland Nov. 30 ... scored 15 of his points against the Racers ... closed tournament by scoring 23 points on 8-of-13 shooting (4-6 SPT) in victory over Portland Nov. 30 ... scored 15 of his points against the Racers ... closed tournament by scoring 23 points on 8-of-13 shooting (4-6 SPT) in victory over Portland Nov. 30 ... scored 15 of his points against the Racers ... closed tournament by scoring 23

2013-14: Appeared in all 34 of the Crusaders' games as a freshman ... named to Horizon League All-Freshman Team ... four-time league Freshman of the Week ... averaged 12.7 points and 4.8 rebounds per game on the season ... highest-scoring Valpo freshman since Lubos Barton in 1998-99 ... posted most rebounds by a Crusader freshman since Raitis Grafs in 1999-2000 ... led Crusaders in scoring 12 times and in rebounding on nine occasions ... finished season 10th in the league in field goal percentage (.490), 3-point percentage (.383) and 3-pointers/game (1.7) ... also ranked among league's top-15 in scoring and free throw percentage (.773) ... debuted with 12 points and eight rebounds in win over Murray State Nov. 8 ... earned first league Freshman of the Week award Nov. 11 ... registered a double-double at Ohio Nov. 17 with 16 points and a season-high 13 rebounds ... followed by scoring 30 points at Evansville Nov. 20 ... hit 10-of-15 from the floor, including seven 3-pointers, against the Purple Aces ... 30 points matched the most by a Valpo freshman since Grafs in January of 2000 ... followed with a 15-point effort versus James Madison next time out ... picked up HL Freshman of the Week honors Nov. 25 ... narrowly missed double-double with 22 points and nine rebounds in triple-OT outing against Mercer Nov. 29 ... tallied second 30-point effort of the season Dec. 14 in win over Loyola Marymount, going 9-16 from the field (4-7 3PT) and 8-of-9 from the foul line ... became just the fifth Crusader in the past two decades to score 30+ points at least twice in a career ... awarded league Player of the Week honor from College Sports Madness and earned third HL Freshman of the Week accolade Dec. 16 ... closed season strong, scoring in double figures in eight of the Crusaders' last ten games and leading Valpo in scoring eight times ... opened stretch with 16-point effort against Detroit Feb. 7 ... poured in 22 points, including five 3-pointers, in win over Youngstown State Feb. 22 ... received final HL Freshman of the We

	CAREER HIGHS
Points	31, vs. Maine (11/23/14)
Rebounds	13, at Ohio (11/17/13)
Assists	5, Mercer (11/29/13)
Steals	4, Ball St. (12/13/14)
Blocks	2, East Tennessee St. (11/14/14)
FG Made	10, four times (M.R. 1/26/15)
3PT Made	7, twice (M.R. 12/3/14)
FT Made	9, vs. Maine (11/23/14)

Prep: A four-year letterwinner for the Panthers ... finished fifth in Illinois Mr. Basketball voting as a senior ... led Washington to 28 wins and a spot in the regional finals in his final season ... a First Team All-State selection in each of his final two seasons ... also twice earned First Team All-Conference honors ... led squad to title at State Farm Tournament of Champions as a senior, earning tournament MVP honors ... played AAU basketball for Peoria Irish ... also earned two letters in football.

Personal: Alec is the son of Jeff and Carrie Peters ... major is sports management.

2014-	15 SEASON HIGHS
Points	31, vs. Maine (11/23/14)
Rebounds	11, at Detroit (2/25/15)
Assists	4, twice (M.R. 2/4/15)
Steals	4, Ball St. (12/13/14)
Blocks	2, East Tennessee St. (11/14/14)
FG Made	10, twice (M.R. 1/26/15)
3PT Made	7, at Eastern Kentucky (12/3/14
FT Made	9, vs. Maine (11/23/14)



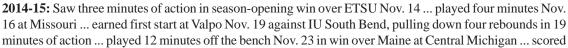
Men's Basketball Game Notes

Contact: AARON LEAVITT Aaron.Leavitt@valpo.edu **Office:** 219.464.6953 **Cell:** 219.476.6680 www.valpoathletics.com

Valpo Sports Media Relations Athletics-Recreation Center 1009 Union Street Valparaiso IN 46383

#32 David Chadwick

Forward * 6'9" * 220 lbs. * 5th/Senior Charlotte, N.C. * Hargrave Military Academy [Rice]





seven points in just five minutes of play Nov. 29 in win over Murray State, hitting both his field goal attempts, including a 3-pointer ... played 14 minutes off the bench in win versus Trinity International Dec. 10, scoring four points and grabbing three rebounds ... saw 13 minutes of action Dec. 20 in win at IPFW, blocking a shot ... played 19 minutes the next day in victory over Goshen, scoring a season-high nine points (4-6 FG), grabbing two rebounds and handing out an assist ... knocked down back-to-back 3-pointers late in first half in eightpoint, three-rebound effort in win at James Madison Dec. 29 ... did not dress for 10-game stretch due to injury - dressed in three most recent games, but did not play ... started on Senior Night against Wright State on Feb. 21, playing three minutes.

2013-14: Appeared in 12 games off the bench in his first season playing at Valpo ... debuted for the Crusaders against Murray State Nov. 8 ... scored nine points in win over North Park Nov. 10 ... scored career-best 14 points on 6-of-9 shooting Nov. 30 in win against Cincinnati Christian ... tallied seven points and season-best five rebounds Dec. 21 versus Southeastern ... started second half of Dec. 29 game at East Tennessee State, playing eight minutes, scoring two points and grabbing three boards ... member of Horizon League Academic Honor Roll and the NABC Honors Court.

2012-13: Sat out season due to NCAA transfer regulations ... retained two seasons of eligibility ... traveled with Athletes in Action squad on tour of Lithuania in the summer of 2013.

Rice: Appeared in 52 games over his two years with the Owls.

Prep: Spent post-graduate season playing at Hargrave Military Academy (Chatham, Va.) prior to arriving at Rice ... started for a Wildcats squad which reached the #1 ranking nationally, finished their season 24-1 and was semifinalists at the National Prep Championships ... played his high school basketball at Charlotte Latin School ... earned a spot on the North Carolina Independent School Athletic Association All-State Team as a senior ... also earned First Team All-County honors ... averaged 19 points, 12 rebounds and four blocks per game in his final season with the Hawks ... shot 53 percent from the floor.

Personal: David is the son of David and Marilynn Chadwick ... married his wife, Jessie, in June of 2013 ... graduated from Valparaiso with a bachelor's degree in business management ... currently pursuing his MBA at Valpo ... has earned Valpo Presidential academic honors.

CAF	REER HIGHS (at Valpo)
Points	14, Cincinnati Christian (11/30/13)
Rebounds	5, vs. Southeastern (12/21/13)
Assists	2, Cincinnati Christian (11/30/13)
Steals	1, twice (M.R. 12/29/13)
Blocks	1, five times (M.R. 12/29/14)
FG Made	6, Cincinnati Christian (11/30/13)
3PT Made	2, at James Madison (12/29/14)
FT Made	2, vs. Murray St. (11/29/14)

2014-15 SEASON HIGHS										
Points	9, Goshen (12/21/14)									
Rebounds	4, IU South Bend (11/19/14)									
Assists	1, twice (M.R. 12/21/14)									
Steals										
Blocks	1, four times (M.R. 12/29/14)									
FG Made	4, Goshen (12/21/14)									
3PT Made	2, at James Madison (12/29/14)									
FT Made	2, vs. Murray St. (11/29/14)									



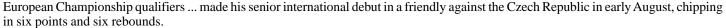


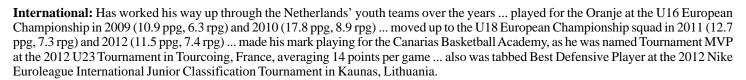
Contact: AARON LEAVITT Aaron.Leavitt@valpo.edu Office: 219.464.6953 Cell: 219.476.6680 www.valpoathletics.com Valpo Sports Media Relations Athletics-Recreation Center 1009 Union Street Valparaiso IN 46383

Shane Hammink

Guard * 6'7" * 210 lbs. * Junior Millingen aan de Rijn, Netherlands Oakley College [LSU]

Summer of 2014: Key component of the Netherlands' team at Division B of the FIBA U20 European Championship ... averaged 10.9 points and a team-best 6.0 rebounds per game as the Dutch went 5-1 in group play at the tournament ... later received his first call-up to the Dutch senior squad as the team prepared for





LSU: Appeared in 47 games over his two seasons with the Tigers, scoring 74 points and grabbing 64 rebounds ... scored in double figures twice.

Personal: Shane is the son of Geert and Rhonda Hammink ... father was drafted in the first round (26th overall) by the Orlando Magic in the 1993 NBA Draft ... father played 11 years of professional basketball, including stints with the Magic and Golden State Warriors.

Chandler Levingston Simon

Forward * 6'7" * 220 lbs. * Sophomore Vernon Hills, III. * Stevenson [UMKC]

2014-15: Must sit out season due to NCAA transfer regulations ... retains three seasons of eligibility.

2013-14 (UMKC): Appeared in eight games in his freshman season with the Kangaroos.



Prep: Spent one season prior to his collegiate career at St. John's [Wis.] Military Academy, serving as team captain ... a two-year letterwinner for the Patriots ... helped Stevenson to a regional title in 2010 ... played AAU for First Class (2011), helping team to Sweet 16 at nationals, and Indiana Dawgs (2012).

Personal: Chandler is the son of Cliff Levingston and Denice Simon ... Cliff played 11 seasons in the NBA and won a pair of NBA championships in the early 1990's with the Chicago Bulls ... older siblings David and Kelsey both played Division I basketball as well ... major is business.



Contact: AARON LEAVITT Aaron.Leavitt@valpo.edu

Office: 219.464.6953 Cell: 219.476.6680 www.valpoathletics.com Valpo Sports Media Relations Athletics-Recreation Center 1009 Union Street Valparaiso IN 46383

Exhibition Game Thursday, Nov. 6, 2014 Valpo 60, Grand Valley St. 52

Official Basketball Box Score -- Game Totals -- Final Statistics Grand Valley State vs Valparaiso 11/06/14 7:05 pm at Valparaiso, Ind. (ARC)

FG % 1st Half: 8-23 34.8% 2nd half: 10-31 32.3% Game: 18-54 33.3% 3FG % 1st Half: 2-10 20.0% 2nd half: 4-10 40.0% Game: 6-20 30.0% FT % 1st Half: 2-4 50.0% 2nd half: 8-14 57.1% Game: 10-18 55.6%

11/06/14 7.00
Grand Valley State 52 • 0-1

Total 3-Ptr

**	Player		FG-FGA	FG-FGA	FT-FTA	Off	Def	Tot	PF	TP	Α	TO	Blk	StI	Min
03	Darren Kapustka	٠	3-7	2-4	5-6	1	2	3	2	13	1	0	0	0	26
20	Ryan Sabin	*	4-13	3-7	0-0	0	10	10	1	11	1	4	0	2	38
23	Luke Ryskamp	*	1-9	1-4	2-2	2	4	6	4	5	1	0	0	0	30
25	Chaz Rollins	*	3-6	0-0	1-6	3	5	8	3	7	0	2	0	2	25
32	Ricardo Carbajal	*	4-10	0-1	2-2	0	3	3	5	10	1	1	0	0	22
00	Darren Washington		0-2	0-0	0-0	0	1	1	1	0	0	0	0	0	17
04	Sam McClendon		1-2	0-1	0-2	1	0	1	4	2	0	3	0	2	10
05	Trevin Alexander		0-2	0-2	0-0	0	0	0	1	0	0	0	0	1	10
12	Myles Miller		0-0	0-0	0-0	0	0	0	1	0	0	0	0	0	0+
14	Ernijs Ansons		1-2	0-1	0-0	0	1	1	3	2	4	1	0	1	20
21	Drake Baar		0-0	0-0	0-0	0	0	0	1	0	0	0	0	0	1
34	Brandon Barkley		1-1	0-0	0-0	0	0	0	0	2	0	1	0	0	1
	Team					1	1	2							
	Totals		18-54	6-20	10-18	8	27	35	26	52	8	12	0	8	200

Valparaiso 60 • 1-0

			Total	3-Ptr		Rel	ooun	ds							
**	Player		FG-FGA	FG-FGA	FT-FTA	Off	Def	Tot	PF	TP	Α	TO	Blk	Stl	Min
00	CARTER, Keith	*	1-8	0-4	2-4	0	0	0	0	4	0	4	0	2	30
02	WALKER, Tevonn		1-6	1-2	1-2	2	4	6	1	4	1	3	0	0	25
14	FERNANDEZ, Vashil	٠	0-0	0-0	0-0	1	4	5	3	0	1	1	1	0	18
23	ADEKOYA, Jubril		2-4	0-0	2-4	2	5	7	3	6	0	2	0	0	25
25	PETERS, Alec	٠	3-7	1-3	10-13	3	2	5	3	17	3	1	0	0	30
01	NICKERSON, E. Victor		1-3	0-2	0-1	1	5	6	3	2	1	5	0	2	12
03	JOSEPH, Max		0-4	0-2	2-4	0	0	0	1	2	1	0	0	0	12
05	WALKER, Darien		6-8	2-3	2-4	2	2	4	2	16	1	3	0	1	22
10	SKARA, David		3-5	0-2	3-3	3	5	8	1	9	0	1	1	0	14
22	DAVIDSON, Nick		0-2	0-2	0-0	0	0	0	0	0	0	0	0	0	5
32	CHADWICK, David		0-1	0-1	0-0	0	1	1	0	0	0	0	0	0	7
	Team					1	3	4							
	Totals		17-48	4-21	22-35	15	31	46	17	60	8	20	2	5	200
3FG	6 % 1st Half: 7-26 26.9% 6 % 1st Half: 1-11 9.1% 7 % 1st Half: 8-12 66.7%	2nc		1-22 45.5 -10 30.0 1-23 60.9	1% Gan		17-48 4-21 22-35	19	.4% .0%						Deadball tebounds 1,2

Officials: Bill Jacobson, Patrick Stegeman, Marcus Gossard Technical fouls: Grand Valley State-None. Valparaiso-None. Attendance: 2087

Score by periods	1st	2nd	Total
Grand Valley State	20	32	52
Valparaiso	23	37	60

Last FG - GVSU 2nd-00:38, VALPO 2nd-02:34. Largest lead - GVSU by 4 1st-05:28, VALPO by 11 2nd-01:54. GVSU led for 13:23. VALPO led for 21:11. Game was tied for 05:26

Points	Paint	T/O	Chance	Break	Bench
GVSU	16	11	11	4	6
VALPO	20	7	9	0	29

Game #3 Wednesday, Nov. 19, 2014 Valpo 91, IU South Bend 55

Official Basketball Box Score -- Game Totals -- Final Statistics IU South Bend vs Valparaiso 11/19/14 7:05 p.m. at Valparaiso, Ind. (ARC)

22	Player		FG-FGA	FG-FGA	FT-FTA	Off	Def	Tot	PF	TP	Α	TO	Blk	Stl	Min
00	Mitchell, Oosha		3-12	3-7	3-6	2	6	8	3	12	1	2	0	0	28
40	Foster, Jacob		3-8	1-3	3-3	1	0	1	1	10	0	3	0	1	31
01	Benner, T.J.	9	3-8	3-8	0-0	0	3	3	3	9	0	3	0	2	23
14	Young, Javonte		0-5	0-3	0-0	0	1	1	0	0	1	2	0	0	28
30	White, Mark	9	2-5	0-3	0-0	0	2	2	2	4	3	2	0	1	21
03	Beam, Brandon		1-3	0-2	0-0	0	0	0	2	2	5	4	0	2	25
04	Jones, Jeremy		1-5	0-4	0-0	0	0	0	5	2	1	1	0	0	11
13	Butler, Dante		2-5	0-1	1-1	2	2	4	0	5	3	1	0	0	12
22	Wilson, Samuel		1-1	0-0	0-0	1	0	1	0	2	0	1	1	0	8
33	Brooks, Taylor		3-4	3-3	0-0	0	1	1	2	9	1	1	1	0	13
	Team					1	0	1							
	Totals		19-56	10-34	7-10	7	15	22	18	55	15	20	2	6	200
3FG	6 % 1st Half: 9-30 6 % 1st Half: 6-19 7 % 1st Half: 5-8	31.6% 2r		1-26 38.5 -15 26.7 1-2 100	% Gan	ne: 1 ne: 1		29	.9% .4% .0%						Deadball ebounds 1

Valparaiso 91 • 2-1

			TOLAI	3°PU		Rei	Juui	ius .							
::	Player		FG-FGA	FG-FGA	FT-FTA	Off	Def	Tot	PF	TP	Α	TO	Blk	Stl	Min
23	ADEKOYA, Jubril	f	4-5	0-0	0-0	3	3	6	0	8	1	2	2	2	18
25	PETERS, Alec	f	5-7	2-4	2-3	2	3	5	2	14	1	1	1	0	17
32	CHADWICK, David	f	0-1	0-0	0-2	0	4	4	3	0	1	2	0	0	19
00	CARTER, Keith	g	4-5	2-3	0-3	0	5	5	1	10	2	3	0	1	24
02	WALKER, Tevonn	g	4-6	1-3	1-2	0	3	3	1	10	2	2	0	1	16
01	NICKERSON, E. Victor		1-2	1-2	0-0	0	0	0	0	3	3	2	0	0	9
03	JOSEPH, Max		1-4	1-2	0-0	1	3	4	1	3	3	2	0	0	22
05	WALKER, Darien		5-13	0-1	0-0	2	4	6	1	10	0	2	0	2	19
10	SKARA, David		6-9	2-3	3-4	2	3	5	2	17	6	0	0	1	25
14	FERNANDEZ, Vashil		4-6	0-0	5-6	6		10	3	13	1	1	3	0	20
22	DAVIDSON, Nick		1-6	1-6	0-0	0	0	0	1	3	1	1	0	2	11
	Team					2	0	2							
	Totals		35-64	10-24	11-20	18	32	50	15	91	21	18	6	9	200
										Deadball ebounds 5					

Officials: Jerry Heater, Paul Szelc, Kelly Pfeifer Technical fouls: IU South Bend-None. Valparaiso-None.

Score by periods	1st	2nd	Total
IU South Bend	29	26	55
Valparaiso	47	44	91

| In Off 2nd Fast | Points | Paint T/O Chance Break Bench | IUSB 18 10 3 2 20 | VALPO 40 26 27 10 49 | Score tied - 0 times. Lead changed - 2 times

Game #1 Friday, Nov. 14, 2014 Valpo 90, East Tennessee St. 76

Official Basketball Box Score -- Game Totals -- Final Statistics East Tennessee State vs Valparaiso 11/14/14 7:30 pm at Valparaiso, Ind. (ARC)

East Tennessee State 76 • 0-1 Total 3-Ptr Rehounds															
			Total	3-Ptr		Ret	ooun	ds							
	Player		FG-FGA	FG-FGA	FT-FTA	Off	Def	Tot	PF	TP	Α	TO	Blk	Stl	Min
00	Ron Giplaye		3-4	0-0	0-4	1	4	5	3	6	0	2	0	0	13
04	Rashawn Rembert		3-11	0-6	1-2	0	2	2	5	7	3	2	1	1	36
05	Jalen Riley		6-15	4-6	11-15	0	4	4	5	27	3	4	0	2	33
13	A.J. Merriweather		4-10	2-4	2-2	3	3	6	3	12	0	0	0	2	33
15	Lester Wilson		4-9	2-6	0-0	0	4	4	3	10	0	1	0	0	34
01	Petey McClain		1-2	0-0	0-0	0	0	0	0	2	0	0	0	1	8
02	Devin Harris		2-3	0-0	0-0	0	2	2	3	4	0	0	0	1	14
10	Isaac Banks		1-1	0-0	0-0	0	1	1	1	2	0	0	1	0	6
11	Desonta Bradford		3-7	0-2	0-0	1	1	2	2	6	1	0	1	2	20
20	Alex Bates		0-1	0-0	0-0	1	0	1	1	0	0	1	0	0	3
21	Tyler Ailshie		0-0	0-0	0-0	0	0	0	0	0	0	0	0	0	0+
	Team					2	3	5							
	Totals		27-63	8-24	14-23	8	24	32	26	76	7	10	3	9	200

FG % 1st Half: 14-31 45.2% 2nd half: 13-32 40.6% Game: 27-63 42.9% 3FG % 1st Half: 4-10 40.0% 2nd half: 4-14 28.6% Game: 8-24 33.3% FT % 1st Half: 2-5 40.0% 2nd half: 12-18 65.7% Game: 14-23 60.9%

Valparaiso 90 ● 1-0

						Reboullus									
22	Player		FG-FGA	FG-FGA	FT-FTA	Off	Def	Tot	PF	TP	Α	TO	Blk	Stl	Min
00	CARTER, Keith	*	1-3	0-1	1-2	0	2	2	5	3	4	1	1	0	26
02	WALKER, Tevonn	*	4-8	0-3	8-8	2	2	4	0	16	3	0	0	0	32
14	FERNANDEZ, Vashil	*	0-1	0-0	2-6	0	5	5	2	2	0	1	2	0	16
23	ADEKOYA, Jubril	*	3-7	0-0	2-6	1	5	6	3	8	1	1	1	1	28
25	PETERS, Alec	*	9-15	4-6	5-6	0	6	6	1	27	0	2	2	1	32
01	NICKERSON, E. Victor		0-1	0-0	0-0	0	0	0	0	0	1	1	0	0	4
03	JOSEPH, Max		0-1	0-0	3-4	0	0	0	3	3	1	3	0	1	14
05	WALKER, Darien		6-11	5-7	3-7	1	7	8	3	20	1	3		1	30
10	SKARA, David		3-5	1-1	4-4	4	1	5	0	11	1	1	0	1	15
22	DAVIDSON, Nick		0-0	0-0	0-0	0	0	0	0	0	0	0	0	0	0+
32	CHADWICK, David		0-0	0-0	0-0	0	0	0	0	0	0	0	0	0	3
	Team					1	5	6							
	Totals		26-52	10-18	28-43	9	33	42	17	90	12	13	6	5	200
3FG % 1st Half: 5-11 45.5% 2nd half: 5-7 71.4% Game: 10-18 55.6% Rebou										Deadball tebounds 7,1					

Officials: Steven Skiles, Greg Lansdorf, Larry Martin Technical fouls: East Tennessee State-None. Valparaiso-None

Score by periods	1st	2nd	Total
East Tennessee State	34	42	76
Valparaiso	42	48	90

| In Off 2nd Fast | Points | Paint T/O | Chance Break | Bench | ETSU | 26 | 16 | 11 | 6 | 14 | VALPO | 24 | 17 | 12 | 0 | 34 | Last FG - ETSU 2nd-05:01, VALPO 2nd-02:21. Largest lead - ETSU by 3 1st-18:45, VALPO by 14 2nd-00:19. FTSU led for 03:07, VALPO led for 33:26. Game was tied for 03:27. Score tied - 6 times. Lead changed - 14 times.

Game #4 Friday, Nov. 21, 2014 Valpo 59, Arkansas-Pine Bluff 46

Official Basketball Box Score -- Game Totals -- Final Statistics Valparaiso vs Arkansas Pine Bluff 11/21/14 4:30 p.m. at Mount Pleasant, Mich. (McGuirk Arena)

Valparaiso 59 • 3-1

			Total	3-10	i Neboullus										
::	Player		FG-FGA	FG-FGA	FT-FTA	Off	Def	Tot	PF	TP	Α	TO	Blk	Stl	Min
14	FERNANDEZ, Vashil	f	3-4	0-0	5-6	3	4	7	1	11	0	2	5	0	29
25	PETERS, Alec	f	9-13	1-4	0-0	5	2	7	2	19	0	1	0	0	29
00	CARTER, Keith	g	3-5	1-2	0-0	1	0	1	2	7	7	3	0	1	26
02	WALKER, Tevonn	g	2-9	2-7	0-0	2	1	3	3	6	2	3	0	4	30
05	WALKER, Darien	g	2-5	1-3	1-2	0	2	2	2	6	1	3	0	0	26
01	NICKERSON, E. Victor		1-3	0-0	1-3	3	1	4	0	3	0	0	0	0	11
03	JOSEPH, Max		0-1	0-0	0-0	0	0	0	3	0	0	2	0	0	14
10	SKARA, David		0-5	0-3	0-0	0	4	4	1	0	0	1	0	0	16
23	ADEKOYA, Jubril		3-4	0-0	1-3	4	3	7	3	7	1	2	0	0	19
	Team					0	2	2							
	Totals		23-49	5-19	8-14	18	19	37	17	59	11	17	5	5	200
FC 0/ 1-11-15 12 24 F4 20/ 2-4 b-15 10 25 40 00/ C 22 40 46 00/															

FG % ist Half: 13-24 54.2% 2nd half: 10-25 40.0% Game: 23-49 46.9% SFG % 1st Half: 4-10 40.0% 2nd half: 1-9 11.1% Game: 5-19 26.3% FT % 1st Half: 5-10 50.0% 2nd half: 3-4 75.0% Game: 8-14 57.1%

Total 3-Ptr

Arkansas Pine Bluff 46 • 1-3

**	Player		FG-FGA	FG-FGA	FT-FTA	Off	Def	Tot	PF	TP	Α	TO	Blk	Stl	Min
12	FLOYD, Jaylor	f	0-2	0-0	0-0	1	0	1	3	0	0	2	0	0	17
22	LOVE,JoVaughn	f	2-7	0-2	3-4	1	4	5	0	7	0	2	1	2	30
01	MOSLEY, Marcel	g	4-12	2-6	0-0	1	0	1	1	10	1	7	0	2	31
14	HAMMOND, Tevin	g	2-5	1-3	2-2	0	1	1	4	7	2	5	0	0	30
23	ROBINSON, Ghiavonnie	g	1-4	0-1	0-0	0	0	0	2	2	1	0	0	2	20
03	HANDLEY, Thaddeus		3-3	1-1	0-0	1	2	3	2	7	0	1	0	0	23
10	McINTYRE,DeAndre		0-3	0-1	0-0	0	1	1	0	0	0	0	0	0	15
15	WHITING,Trent		1-2	0-0	0-0	0	0	0	3	2	0	0	0	1	9
25	PARKER, Chauncy		3-5	0-1	3-4	1	2	3	0	9	3	0	0	2	14
34	BERRY, Devin		1-2	0-0	0-0	1	0	1	1	2	0	0	0	0	11
	Team					3	1	4							
	Totals		17-45	4-15	8-10	9	11	20	16	46	7	17	1	9	200
										Deadball ebounds 2					

Officials: Jim Schipper, Kevin O'Connell, Rod Mrakovich Technical fouls: Valparaiso-None, Arkansas Pine Bliff-None.

Score by periods

Last FG - VALPO 2nd-02:32, UAPB 2nd-00:12. Largest lead - VALPO by 21 2nd-11:28, UAPB None. VALPO led for 39:12. UAPB led for 00:00. Game was tied for 00:48.

Off T/O 13 13 2nd Fast Chance Break Be 16 4 15 6 Score tied - 0 times. Lead changed - 0 times.

Game #2 Sunday, Nov. 16, 2014 Missouri 56, Valpo 41

Official Basketball Box Score -- Game Totals -- Final Statistics

Valparaiso vs Missouri 11/16/14 5:02 p.m. at Mizzou Arena

Valparaiso 41 • 1-1

		Total	Total 3-Ptr Rebounds											
::	Player	FG-FGA	FG-FGA	FT-FTA	Off	Def	Tot	PF	TP	Α	TO	Blk	Stl	Min
14	FERNANDEZ, Vashil	1-2	0-0	0-0	1	4	5	3	2	0	1	2	0	18
23	ADEKOYA, Jubril	1-8	0-0	1-3	1	7	8	4	3	1	2	0	0	31
25	PETERS, Alec	2-5	1-3	2-2	2	2	4	4	7	1	2	0	1	27
00	CARTER, Keith	0-5	0-4	0-0	0	3	3	3	0	3	1	0	0	28
02	WALKER, Tevonn		0-2	0-0	0	1	1	1	6	0	2	0	1	27
01	NICKERSON, E. Victor	4-5	1-1	3-3	1	0	1	0	12	1	1	0	0	17
03	JOSEPH, Max	0-0	0-0	0-2	0	2	2	3	0	0	2	0	1	10
05	WALKER, Darien	2-7	1-5	1-2	0	1	1	0	6	1	0	1	0	20
10	SKARA, David	2-4	1-2	0-0	0	1	1	0	5	1	1	1	0	18
32	CHADWICK, David	0-1	0-1	0-0	0	0	0	0	0	0	1	0	0	4
	Team				1	1	2				1			
	Totals	15-46	4-18	7-12	6	22	28	18	41	8	14	4	3	200
EG % 1ct Half: 8-21 38 1% 2nd half: 7-25 28 0% Game: 15-46 32 6% Deadha														Seadball

FG % 1st Half: 8-21 38.1% 2nd half: 7-25 28.0% Game: 15-46 32.6% 3FG % 1st Half: 2-8 25.0% 2nd half: 2-10 20.0% Game: 4-18 22.2% FT % 1st Half: 5-10 50.0% 2nd half: 2-2 100.0 Game: 7-12 58.3%

Missouri 56 • 1-1

			Total	3-Ptr		Rel	ooun	ds							
==	Player		FG-FGA	FG-FGA	FT-FTA	Off	Def	Tot	PF	TP	Α	TO	Blk	StI	Min
03	Williams III, Johnat	f	5-11	0-2	0-0	1	5	6	3	10	0	1	0	0	27
44	Rosburg, Ryan	f	1-3	0-0	2-4	3	5	8	2	4	1	0	2	0	26
13	Gill-Caesar, Montagu	g	4-13	1-6	0-0	1	4	5	2	9	1	1	0	1	28
14	Shamburger, Keith	g	1-2	1-2	2-2	0	1	1	1	5	3	4	0	0	37
15	Clark, Wes	9	4-8	2-3	6-6	1	5	6	2	16	2	4	1	2	32
02	Bello, Deuce		0-0	0-0	0-0	0	0	0	0	0	0	0	0	0	2
04	Isabell, Tramaine		1-5	0-2	2-2	0	1	1	2	4	0	0	0	0	12
05	Allen, D'Angelo		2-3	0-1	0-0	2	1	3	2	4	1	0	1	0	13
12	Wright, Namon		0-2	0-1	0-0	0	2	2	0	0	1	0	0	1	12
45	Post, Keanau		2-3	0-0	0-0	1	2	3	2	4	0	1	1	0	11
	Team					1	1	2				1			
	Totals		20-50	4-17	12-14	10	27	37	16	56	9	12	5	4	200
3FI	G % 1st Half: 6-24 25.0% G % 1st Half: 2-10 20.0% T % 1st Half: 10-12 83.3%	2nd	half: 2	-26 53.8 -7 28.6 -2 100	% Gan		20-50 4-17 12-14	23	1.0% 1.5% i.7%						Deadbal tebound 0,1

Officials: Anthony Jordan, Michael Stephens, Terry Moore Technical fouls: Valparaiso-None. Missouri-None.

Score by periods	1st	2nd	Total
Valparaiso	23	18	41
Missouri	24	32	56

Last FG - VALPO 2nd-01:39, MIZZOU 2nd-01:06. Largest lead - VALPO by 1 1st-03:30, MIZZOU by 15 2nd-00:35.

Score tied - 5 times. Lead changed - 6 times

Game #5 Sunday, Nov. 23, 2014 Valpo 93, Maine 70

Official Basketball Box Score -- Game Totals -- Final Statistics Valparaiso vs Maine 11/23/14 9:30 a.m. at Mount Pleasant, Mich. (McGuirk Arena)

Valparaiso 93 • 4-1

			Total	3-Ptr		Rel	ooun	ids .							
**	Player		FG-FGA	FG-FGA	FT-FTA	Off	Def	Tot	PF	TP	Α	TO	Blk	Stl	Min
14	FERNANDEZ, Vashil	f	3-5	0-0	0-2	3	3	6	1	6	2	1	6	4	22
25	PETERS, Alec	f	9-13	4-6	9-10	1	5	6	1	31	0	3	0	1	21
00	CARTER, Keith	g	3-5	0-1	0-0	1	2	3	1	6	4	2	0	3	23
02	WALKER, Tevonn	g	6-10	1-1	3-5	3	1	4	0	16	2	4	0	1	17
05	WALKER, Darien	g	4-8	2-3	1-3	0	2	2	2	11	2	1	0	1	21
01	NICKERSON, E. Victor		1-2	1-2	0-0	0	2	2	4	3	4	1	1	0	18
03	JOSEPH, Max		0-2	0-1	2-2	1	2	3	2	2	1	3	0	1	9
10	SKARA, David		4-6	2-3	0-0	1	2	3	5	10	1	3	2	1	23
22	DAVIDSON, Nick		2-4	2-2	0-0	0	1	1	0	6	0	0	0	1	12
23	ADEKOYA, Jubril		0-3	0-1	2-3	2	0	2	3	2	0	1	0	1	22
32	CHADWICK, David		0-2	0-1	0-1	0	1	1	0	0	0	0	0	0	12
	Team					0	3	3							
	Totals		32-60	12-21	17-26	12	24	36	19	93	16	19	9	14	200

FG % 1st Half: 19-31 61.3% 2nd half: 13-29 44.8% Game: 32-60 53.3% SFG % 1st Half: 5-9 55.6% 2nd half: 7-12 58.3% Game: 12-21 57.1% FT % 1st Half: 10-16 62.5% 2nd half: 7-10 70.0% Game: 17-26 65.4% Maine 70 • 0-4

92 Player 94 Pirovic, Marko 93 Mackey, Ethan 91 Callixte, Aaron 10 Lawton, Shaun 91 Reid-Knight, Troy 102 Little, Kevin FG-FGA FG-FGA 3-6 2-4 1-3 0-0 4-8 1-2 4-6 0-2 0-2 0-2 6-13 3-4 02 Little, Kevin 03 Ejiga, Christian 05 Valjarevic, Zarko 11 Nissen, Erik 12 Ward, C.J. 22 Melmed, Garvey 25 Gloger, Till Team Totals

FG % 1st Half: 10-29 34.5% 2nd half: 14-27 51.9% Game: 24-56 42.9% 3FG % 1st Half: 3-12 25.0% 2nd half: 3-8 37.5% Game: 6-20 30.0% FT % 1st Half: 5-8 62.5% 2nd half: 11-15 73.3% Game: 16-23 69.6%

Officials: Bart Wegenke, John Floyd, Brad Cavey Attendance: Valpo #10 Skara Fouled out at 3:05 (2)

Score by periods

| In Off 2nd Fast | Points | Paint T/O | Chance Break | Benci VALPO | 34 | 32 | 14 | 12 | 23 | MAINE | 30 | 25 | 4 | 12 | 32 |

Last FG - VALPO 2nd-04:44, MAINE 2nd-00:34. Largest lead - VALPO by 33 2nd-12:13, MAINE None. VALPO led for 38:48. MAINE led for 00:00. Game was tied for 01:12.



Men's Basketball Game Notes

Contact: AARON LEAVITT Aaron.Leavitt@valpo.edu

Office: 219.464.6953 Cell: 219.476.6680 www.valpoathletics.com Valpo Sports Media Relations Athletics-Recreation Center 1009 Union Street Valparaiso IN 46383

Game #6 Friday, Nov. 28, 2014 Valpo 66, Drake 46

Official Basketball Box Score -- Game Totals -- Final Statistics Valparaiso vs Drake 11/28/14 5 PM at Nashville, Tenn. - Municipal Auditorium

			Total	3-Ptr		Rel	ooun	ds .							
	Player		FG-FGA	FG-FGA	FT-FTA	Off	Def	Tot	PF	TP	Α	TO	Blk	Stl	Min
14	FERNANDEZ, Vashil	f	1-2	0-0	3-4	3	4	7	3	5	0	0	1	0	25
25	PETERS, Alec	f	4-12	1-3	1-2	3	3	6	1	10	1	1	0	0	30
00	CARTER, Keith	g	5-8	3-5	2-4	0	2	2	1	15	3	0	0	2	31
02	WALKER, Tevonn	g	2-6	0-3	0-0	0	3	3	4	4	2	0	1	1	19
05	WALKER, Darien	g	7-14	3-8	2-3	0	3	3	0	19	0	0	0	1	29
01	NICKERSON, E. Victor		1-3	0-1	1-1	0	1	1	3	3	2	1	0	2	16
03	JOSEPH, Max		1-1	0-0	0-1	0	0	0	0	2	0	0	0	0	6
10	SKARA, David		1-2	0-0	0-0	1	0	1	2	2	2	1	0	0	15
22	DAVIDSON, Nick		0-2	0-1	0-0	1	1	2	0	0	0	1	0	0	8
23	ADEKOYA, Jubril		2-3	0-0	2-2	3	2	5	2	6	2	0	0	0	19
32	CHADWICK, David		0-2	0-0	0-0	1	0	1	1	0	0	0	1	0	2
	Team					1	1	2							
	Totals		24-55	7-21	11-17	13	20	33	17	66	12	4	3	6	200

FG % 1st Half: 12-26 46.2% 2nd half: 12-29 41.4% Game: 24-55 43.6% 3FG % 1st Half: 1-11 9.1% 2nd half: 6-10 60.0% Game: 7-21 33.3% FT % 1st Half: 4-6 66.7% 2nd half: 7-11 63.6% Game: 11-17 64.7%

Drake 46

**	Player		FG-FGA	FG-FGA	FT-FTA	Off	Def	Tot	PF	TP	Α	TO	Blk	StI	Min
25	Caird, Chris	f	2-7	2-5	0-0	0	3	3	0	6	0	4	0	0	19
11	Enevold, Jacob	С	0-1	0-0	0-0	2	4	6	1	0	2	2	0	0	26
00	Rivers, C.J.	g	0-2	0-0	2-2	1	2	3	2	2	2	1	0	0	16
02	Ricks, Gary	g	3-7	2-5	0-0	0	3	3	2	8	0	1	0	0	20
12	Timmer, Reed	g	0-4	0-2	0-0	0	2	2	0	0	4	1	0	1	27
01	Madison, Karl		0-2	0-1	0-0	1	2	3	2	0	4	2	0	0	13
03	Daniels, Jordan		6-11	3-6	3-4	0	1	1	3	18	0	0	0	0	29
04	Danielak, Blake		0-0	0-0	0-0	0	0	0	0	0	0	0	0	0	1
10	Berkeley, Trevor		1-2	0-1	2-3	2	1	3	1	4	0	2	1	0	22
23	Arogundade, Ore		2-3	1-2	2-2	0	1	1	2	7	0	0	0	0	15
32	Kuenstling, Kory		0-1	0-0	1-2	0	2	2	2	1	0	1	0	0	12
	Team					2	1	3				1			
	Totals		14-40	8-22	10-13	8	22	30	15	46	12	15	1	1	200
3FG	% 1st Half: 4-11 36.4%	2nd	half: 4-	-20 35.0 -11 36.4 -9 77.8	% Gan	ne:	4-40 8-22 10-13	36	.0% .4% .9%						Deadbal tebound 1

Officials: Technical fouls: Valparaiso-None. Drake-None.

Score by periods	1st	2nd	Total
Valparaiso	29	37	66
Drake	21	25	46

Last FG - VALPO 2nd-00:52, DRAKE 2nd-02:47. Largest lead - VALPO by 24 2nd-08:10, DRAKE None. VALPO led for 38:39, DRAKE led for 00:00. Game was tied for 01:21.

Points VALPO DRAKE	In Paint 22 8	Off T/O 16 0	2nd Chance 13 7	Fast Break 4 2	Bench 13 30
--------------------------	------------------------	-----------------------	--------------------------	-------------------------	-------------------

Score tied - 0 times.

Game #9 Wednesday, Dec. 3, 2014 Valpo 72, Eastern Kentucky 66

Official Basketball Box Score -- Game Totals -- Final Statistics Valparaiso vs Eastern Kentucky 12/03/14 7:00 p.m. at Richmond, Ky. (McBrayer Arena)

Valparaiso 72 • 8-1

## Player FG-FGA FG-FGA FT-FTA Off Def Tot PF	TP A TO BIK Sti M	'n
	21 1 1 0 0 3	
25 PETERS, Alec r 7-13 7-8 0-0 1 6 7 1		1
14 FERNANDEZ, Vashil c 6-6 0-0 0-0 1 5 6 5	12 0 1 2 0 2	2
oo CARTER, Keith g 3-5 1-1 2-2 1 2 3 2	974023	3
02 WALKER, Tevonn g 5-11 2-4 3-5 3 1 4 1	. 15 2 1 0 0 3	3
os WALKER, Darien g 1-8 1-5 1-3 1 4 5 0	4 3 2 0 0 2	7
01 NICKERSON, E. Victor		4
10 SKARA, David 1-4 0-3 2-2 2 7 9 2	4 3 2 0 1 2	0
23 ADEKOYA, Jubril 2-3 0-0 0-0 0 0 2	4 0 0 1 0 2	0
Team 1 3 4		Ξ
Totals 25-51 11-21 11-15 10 29 39 15	72 19 16 3 3 20	0
FG % 1st Half: 10-26	Rebou	inds

Eastern Kentucky 66 • 4-2 Total 3-Ptr

			Total	3-Ptr		Re	bour	ıds							
::	Player		FG-FGA	FG-FGA	FT-FTA	Off	Def	Tot	PF	TP	Α	TO	Blk	Stl	Min
42	STUTZ, Eric	f	3-8	1-3	4-4	2	0	2	0	11	2	0	1	1	20
02	WALDEN, Corey	g	4-8	2-5	3-6	2	3	5	4	13	2	0	0	1	30
05	McGLONE, Isaac	g	2-6	1-4	0-0	0	2	2	2	5	4	2	0	4	27
22	KNIPP, Timmy	g	5-10	4-8	2-2	1	4	5	3	16	1	1	3	0	31
32	POWELL, Ja'Mill	g	1-5	0-3	1-2	2	1	3	3	3	0	1	0	0	16
00	JACKSON, Paul		0-0	0-0	0-0	0	0	0	1	0	1	0	0	0	1
03	RICHARDSON, Denzel		1-6	0-2	0-0	1	2	3	0	2	1	1	0	0	15
04	MATTHEWS, Tommy		0-0	0-0	0-0	0	2	2	3	0	0	0	0	1	4
11	BABB-HARRISON, Jayle		4-7	2-5	0-0	0	0	0	2	10	1	1	0	0	18
13	NORL, Daniel		0-1	0-1	0-0	0	0	0	1	0	0	1	0	1	8
23	HOOD, Jonathan		2-9	2-6	0-0	0	3	3	0	6	1	0	0	0	16
33	MUFF, Deverin		0-1	0-0	0-0	0	0	0	0	0	0	0	1	1	14
	Team					1	0	1							
	Totals		22-61	12-37	10-14	9	17	26	19	66	13	7	5	9	200
FG	6 % 1st Half: 10-31 32.3%	2no	1 half: 12	-30 40.0	1% Gan	ne: :	22-6	1 36	.1%					E	Deadbal

Officials: Jeb Hartness, Jason Baker, John St. Clair Technical fouls: Valparaiso-None. Eastern Kentucky-None.

3FG % 1st Half: 5-18 27.8% 2nd half: 7-19 36.8% Game: 12-37 32.4% FT % 1st Half: 5-8 62.5% 2nd half: 5-6 83.3% Game: 10-14 71.4%

Score by periods	1st	2nd	Tota
Valparaiso	32	40	72
Eastern Kentucky	30	36	66

Last FG - VALPO 2nd-01:54, EKU 2nd-00:10. Largest lead - VALPO by 16 2nd-03:20, EKU by 3 1st-03:18. VALPO led for 29:23. EKU led for 08:01. Game was tied for 02:36.

Game #7 Saturday, Nov. 29, 2014 Valpo 93, Murray State 58

Official Basketball Box Score -- Game Totals -- Final Statistics Murray State vs Valparaiso 11/29/14 7:30 PM at Nashville, Tenn. - Municipal Auditorium

Murray State 58

		Total	3-Ptr		Rel	bour	ıds							
22	Player	FG-FGA	FG-FGA	FT-FTA	Off	Def	Tot	PF	TP	Α	TO	Blk	Stl	Min
02	FAIRELL, Jonathan f	1-5	0-0	0-0	2	5	7	3	2	0	4	0	0	19
04	WILLIAMS, Jarvis f	2-6	0-0	2-4	2	3	5	4	6	1	2	0	1	25
31	MOSS, Jeffery f	4-10	3-5	2-2	2	3	5	2	13	1	1	0	2	32
01	PAYNE, Cameron g	5-13	2-4	0-0	0	1	1	2	12	3	4	1	3	30
22	SAPP, T.J. g	2-8	2-7	2-2	1	1	2	2	8	3	3	0	2	31
00	LANGSTON, Wayne	1-1	0-0	0-0	0	0	0	2	2	0	0	0	0	12
12	RAMBO, Tyler	0-0	0-0	4-4	0	1	1	2	4	0	1	1	1	12
23	SEYMOUR, Justin	4-8	1-2	0-1	0	1	1	2	9	0	0	0	1	18
24	FLOMO, Kedrick	0-2	0-2	0-0	0	0	0	3	0	0	0	0	0	16
34	GILMORE, Terron	1-2	0-0	0-0	1	0	1	1	2	0	0	0	0	5
	Team				2	1	3				1			
	Totals	20-55	8-20	10-13	10	16	26	23	58	8	16	2	10	200

FG % 1st Half: 13-28 46.4% 2nd half: 7-27 25.9% Game: 20-55 36.4% 3FG % 1st Half: 6-8 75.0% 2nd half: 2-12 16.7% Game: 8-20 40.0% FT % 1st Half: 5-6 83.3% 2nd half: 5-7 14.4% Game: 10-13 76.9%

Valparaiso 93

			Iotai	3-PTF		Ket	poun	Ias .							
==	Player		FG-FGA	FG-FGA	FT-FTA	Off	Def	Tot	PF	TP	A	TO	Blk	Stl	Min
14	FERNANDEZ, Vashil	f	1-3	0-0	4-4	3	0	3	2	6	0	1	0	1	24
25	PETERS, Alec	f	9-14	5-8	3-3	3	5	8	0	26		2	1	1	23
00	CARTER, Keith	g	3-5	1-1	0-2	0	3	3	3	7	3	3	0	4	30
02	WALKER, Tevonn	g	3-7	0-3	2-5	0	5	5	4	8	3	3	1	3	24
05	WALKER, Darien	9	7-10	4-5	0-0	0	1	1	2	18	3	2	0	1	28
01	NICKERSON, E. Victor		1-2	0-1	5-6	0	3	3	2	7	2	1	0	0	12
03	JOSEPH, Max		0-0	0-0	0-0	0	0	0	0	0	1	1	0	0	7
10	SKARA, David		3-4	0-1	4-4	0	2	2	2	10	0	0	1	0	18
22	DAVIDSON, Nick		0-0	0-0	0-0	0	0	0	0	0	0	0	0	0	6
23	ADEKOYA, Jubril		2-5	0-0	0-0	2	5	7	0	4	3	0	0	0	23
32	CHADWICK, David		2-2	1-1	2-3	1	0	1	0	7	0	0	0	0	5
	Team					0	2	2				1			
	Totals		31-52	11-20	20-27	9	26	35	15	93	16	14	3	10	200
3F0	G % 1st Half: 14-28 50.0% G % 1st Half: 7-12 58.3% T % 1st Half: 8-11 72.7%	2nd	i half: 17 i half: 4 i half: 12	-8 50.0	1% Gan	ne: 3 ne: 1 ne: 2	11-20	55	.0%						Deadbal ebound 3

Officials: Antinio Petty, John Stigliano, JB DeRosa Technical fouls: Murray State-TEAM. Valparaiso-None.

Score by periods	1st	2nd	Total
Murray State	37	21	58
Valparaiso	43	50	93

Last FG - MUR 2nd-03:24, VALPO 2nd-00:33.
Largest lead - MUR by 2 1st-05:04, VALPO by 35 2nd-00:33.
MUR led for 00:24, VALPO led for 35:43. Game was tied for 03:53.

MUR	18	16	Chance 7	0	17
VALPO	28	24	13	6	28
			- 3 times ged - 2 ti		

Game #10 Saturday, Dec. 6, 2014 New Mexico 63, Valpo 46

Official Basketball Box Score -- Game Totals -- Final Statistics New Mexico vs Valparaiso 12/06/14 7:05 p.m. at Valparaiso, Ind. (ARC)

New Mexico 63 • 5-3

		lotai	3-Ptr		Kei	oour	Ias .							
**	Player	FG-FGA	FG-FGA	FT-FTA	Off	Def	Tot	PF	TP	Α	TO	Blk	Stl	Min
12	WILLIAMS, Devon f	4-6	0-0	2-3	3	3	6	2	10	1	3	0	1	32
11	AGET, Obij c	4-5	0-0	2-2	1	3	4	1	10	0	1	0	0	21
03	GREENWOOD, Hugh g	3-11	2-4	2-4	0	5	5	3	10	4	3	2	2	37
21	ADAMS, Xavier g	2-3	1-1	0-0	0	2	2	2	5	0	2	1	0	14
33	DELANEY, Deshawn g	6-8	0-0	5-9	1	5	6	3	17	1	1	1	1	32
20	LOGWOOD, Sam	2-5	0-1	0-0	0	6	6	2	4	0	2	1	0	20
23	FURSTINGER, Joe	0-2	0-2	1-2	0	2	2	3	1	3	1	0	0	17
25	JACOBS, Tim	2-4	0-1	2-2	0	5	5	1	6	2	2	0	0	27
	Team				1	1	2				1			
	Totals	23-44	3-9	14-22	6	32	38	17	63	11	16	5	4	200

Total 3-Ptr

Valparaiso 46 • 8-2

**	Player		FG-FGA	FG-FGA	FT-FTA	Off	Def	Tot	PF	TP	Α	TO	Blk	Stl	Min
25	PETERS, Alec	f	4-14	1-8	0-0	0	4	4	3	9	0	2	0	1	33
14	FERNANDEZ, Vashil	c	2-4	0-0	0-2	1	2	3	2	4	0	0	1	0	19
00	CARTER, Keith	g	3-9	1-5	0-0	1	3	4	1	7	4	3	0	4	38
02	WALKER, Tevonn	g	1-3	0-1	3-6	1	1	2	1	5	2	1	0	1	25
05	WALKER, Darien	g	2-13	1-6	0-0	2	2	4	2	5	0	0	0	0	25
01	NICKERSON, E. Victor		2-4	0-1	4-4	0	2	2	4	8	1	2	0	0	16
10	SKARA, David		2-4	0-1	2-2	1	3	4	5	6	1	2	0	1	26
23	ADEKOYA, Jubril		0-2	0-0	2-2	0	3	3	1	2	0	0	0	0	18
	Team					1	1	2							
	Totals		16-53	3-22	11-16	7	21	28	19	46	8	10	1	7	200
-	0 1 to Unit 0 20 27 60		l halfa O	24 22 2	o Com			20	201						

FG % 1st Half: 8-29 27.6% 2nd half: 8-24 33.3% Game: 16-53 30.2% 3FG % 1st Half: 2-11 18.2% 2nd half: 1-11 9.1% Game: 3-22 13.6% FT % 1st Half: 2-4 50.0% 2nd half: 9-12 75.0% Game: 11-16 68.8%

1st 2nd Total 30 33 63 20 26 46

Game #8 Sunday, Nov. 30, 2014 Valpo 70, Portland 55

Official Basketball Box Score -- Game Totals -- Final Statistics Valparaiso vs Portland 11/30/14 1 PM at Nashville, Tenn. - Municipal Auditorium

٧a	iparaiso /u • /-1														
			Total	3-Ptr			ooun								
**	Player		FG-FGA	FG-FGA	FT-FTA	Off	Def	Tot	PF	TP	A	TO	Blk	Stl	Min
14	FERNANDEZ, Vashil	f	2-5	0-0	0-0	5	5	10	2	4	0	0	3	0	25
25	PETERS, Alec	f	8-13	4-6	0-0	1	2	3	3	20	1	2	0	1	33
00		9 l	4-10	1-4	0-0	0	2	2	2	9	4	3	0	0	31
02	WALKER, Tevonn	9	3-8	0-3	3-5	1	6	7	2	9	1	1	0	0	25
05	WALKER, Darien	9	5-11	1-4	2-2	1	4	5	1	13	1	1	0	2	30
01	NICKERSON, E. Victor	- 1	4-5	0-1	0-0	0	1	1	1	8	1	2	0	1	11
03	JOSEPH, Max	1	0-0	0-0	0-0	0	0	0	0	0	0	0	0	0	1
10	SKARA, David	- 1	3-5	1-1	0-1	2	1	3	3	7	1	3	1	0	20
22	DAVIDSON, Nick	1	0-0	0-0	0-0	1	0	1	0	0	0	0	0	0	3
23	ADEKOYA, Jubril	- 1	0-1	0-0	0-0	2	1	3	1	0	0	0	0	1	21
	Team	1				2	1	3							
	Totals	П	29-58	7-19	5-8	15	23	38	15	70	9	12	4	5	200

FG % 1st Half: 18-34 52.9% 2nd half: 11-24 45.8% Game: 29-58 50.0% 3FG % 1st Half: 6-11 54.5% 2nd half: 1-8 12.5% Game: 7-19 36.8% Game: 7-19 36.8%

FG % 1st Half: 7-24 29.2% 2nd half: 13-25 52.0% Game: 20-49 40.8% 3FG % 1st Half: 2-9 22.2% 2nd half: 7-10 70.0% Game: 9-19 47.4% FT % 1st Half: 4-5 80.0% 2nd half: 2-2 100.0 Game: 6-7 85.7%

Po	rtland 55 • 5-1														
			Total	3-Ptr			ooun								
22	Player		FG-FGA	FG-FGA	FT-FTA	Off	Def	Tot	PF	TP	Α	TO	Blk	Stl	Min
52	GERUN, Volodymyr	f	1-6	0-2	2-2	4	1	5	0	4	0	0	2	0	30
12	VAN DER MARS, Thoma	с	4-8	0-0	0-0	0	1	1	1	8	2	1	0	0	21
00	BAILEY, Kevin	g	1-8	0-2	3-3	0	3	3	3	5	2	5	1	2	37
01	PRESSLEY, Bryce	g	2-5	2-2	0-0	1	3	4	1	6	1	1	0	0	24
02	WINTERING, Alec	g	1-5	0-1	0-0	0	1	1	3	2	5	2	0	1	33
05	TYSON, D'Marques		9-11	6-8	1-2	1	0	1	2	25	0	1	0	1	17
10	TODD, Jason		2-2	1-1	0-0	0	1	1	3	5	3	1	0	1	18
11	SHARP, Bobby		0-3	0-2	0-0	0	1	1	1	0	1	0	0	0	8
14	BARKER, Riley		0-0	0-0	0-0	1	1	2	0	0	0	1	0	0	6
15	HARTWICH, Philipp		0-0	0-0	0-0	0	0	0	0	0	0	0	0	0	1
20	LIVINGSTON, Max		0-1	0-1	0-0	0	0	0	0	0	0	0	0	0	1
24	TAYLOR, Gabe		0-0	0-0	0-0	0	2	2	0	0	1	0	0	0	3
54	ZUBIZARRETA, Aitor		0-0	0-0	0-0	0	0	0	0	0	0	0	0	0	1
	Team					1	1	2							
	Totals		20-49	9-19	6-7	8	15	23	14	55	15	12	3	5	200

Officials: Antinio Petty, Jon Stigliano, Scott Smith Technical fouls: Valparaiso-None. Portland-None.

Score by periods	1st	2nd	Total
Valparaiso	42	28	70
Portland	20	35	55

Last FG - VALPO 2nd-01:26, POR 2nd-00:14. Largest lead - VALPO by 26 2nd-18:01, POR by 2 1st-18:59. VALPO led for 36:12. POR led for 00:21. Game was tied for 02:53.

Points VALPO	In Paint 32	Off T/O 21	2nd Chance 12	Fast Break 8	Bench 15
POR	16	14	6	2	30

Wednesday, Dec. 10, 2014 Valpo 79, Trinity International 54

Game #11

Official Basketball Box Score -- Game Totals -- Final Statistics Trinity International vs Valparaiso 12/10/14 7:05 p.m. at Valparaiso, Ind. (ARC)

Trinity International 54

		IULAI	J*PU		. re	DUUI	ius							
::	Player	FG-FGA	FG-FGA	FT-FTA	Off	Def	Tot	PF	TP	A	TO	Blk	Stl	Min
15	Chatman, David r	4-7	0-0	2-2	0	1	1	3	10	1	1	1	0	21
45	Salem, Sam r	1-7	1-5	0-0	0	4	4	3	3	3	1	0	1	28
34	Ball, Nate c	1-4	0-0	3-3	0	6	6	3	5	2	1	0	1	23
03	Peeples, Justin g	3-9	3-6	0-0	2	0	2	1	9	4	6	0	1	30
23	Amrine, Thomas g	2-9	2-8	0-0	0	1	1	0	6	1	0	0	2	25
05	Smith, Sean	0-2	0-0	0-1	1	1	2	2	0	0	1	0	1	10
10	Wadsack, Dillon	1-6	1-4	0-0	2	1	3	0	3	1	1	0	1	15
21	Ajayi, Joshua	0-4	0-4	4-4	1	1	2	2	4	1	3	0	0	14
22	Glass, James	2-6	0-0	3-3	2	1	3	5	7	0	1	1	0	18
33	Badgley, Paul	3-5	1-2	0-0	2	1	3	2	7	0	1	0	0	16
	Team				3	3	6							
	Totals	17-59	8-29	12-13	13	20	33	21	54	13	16	2	7	200

Valparaiso 79 • 9-2

			Total	3-Ptr		Rel	oour	nds							
==	Player		FG-FGA	FG-FGA	FT-FTA	Off	Def	Tot	PF	TP	Α	TO	Blk	Stl	Min
10	SKARA, David	f	5-8	0-1	1-2	1	3	4	1	11	3	0	2	1	23
23	ADEKOYA, Jubril	f	2-5	0-0	1-2	1	1	2	4	5	1	1	0	0	22
25	PETERS, Alec	f	2-6	0-2	3-4	0	4	4	1	7	4	0	1	0	18
00	CARTER, Keith	g	5-7	2-3	0-0	1	6	7	1	12	0	2	1	1	20
22	DAVIDSON, Nick	g	1-3	0-1	2-2	1	1	2	1	4	2	2	0	0	19
02	WALKER, Tevonn		6-11	0-2	3-4	2	1	3	1	15	2	2	0	3	19
03	JOSEPH, Max		3-7	0-2	1-4	3	1	4	0	7	2	2	0	4	20
05	WALKER, Darien		2-6	0-1	0-0	0	5	5	1	4	2	2	1	0	24
14	FERNANDEZ, Vashil		3-3	0-0	4-4	4	2	6	3	10	0	1	4	2	21
32	CHADWICK, David		2-4	0-1	0-0	0	3	3	0	4	0	0	1	0	14
	Team					1	3	4							
	Totals		31-60	2-13	15-22	14	30	44	13	79	16	12	10	11	200

FG % 1st Half: 16-29 55.2% 2nd half: 15-31 48.4% Game: 31-60 51.7% 3F6 % 1st Half: 2-5 40.0% 2nd half: 0-8 0.0% Game: 2-13 15.4% FT% 1st Half: 8-13 61.5% 2nd half: 7-9 77.8% Game: 15-22 68.25

Officials: Paul Szelc, Richard Crawford, JB DeRosa Technical fouls: Trinity International-None. Valparaiso-None

Score by periods	1st	2nd	Total
Trinity International	24	30	54
Valparaiso	42	37	79

Last FG - TIU 2nd-05:29, VALPO 2nd-01:16. Largest lead - TIU by 6 1st-16:16, VALPO by 25 2nd-02:01. TIU led for 04:32. VALPO led for 34:08. Game was tied for 01:20.







Contact: AARON LEAVITT Aaron.Leavitt@valpo.edu

Office: 219.464.6953 Cell: 219.476.6680 www.valpoathletics.com Valpo Sports Media Relations Athletics-Recreation Center 1009 Union Street Valparaiso IN 46383

Game #12 Saturday, Dec. 13, 2014 Valpo 65, Ball State 62

Official Basketball Box Score -- Game Totals -- Final Statistics Ball State vs Valparaiso 12/13/14 7:05 p.m. at Valparaiso, Ind. (ARC)

Ball State 62 • 3-4

			Total	3-Ptr		ds									
::	Player		FG-FGA	FG-FGA	FT-FTA	Off	Def	Tot	PF	TP	Α	TO	Blk	Stl	Min
15	HOUSE, Franko	f	2-5	0-0	1-2	1	5	6	4	5	0	2	0	0	26
34	SELLERS, Sean	f	5-10	2-3	2-2	1	0	1	2	14	2	1	1	0	30
02	KAMIENIECKI, Matt	С	4-10	0-0	1-1	1	5	6	5	9	0	0	1	1	25
01	TURNER, Zavier	9	4-13	2-7	3-4	0	4	4	3	13	5	6	0	0	35
22	TYLER, Jeremie	9	2-6	1-3	0-0	1	7	8	2	5	1	0	0	1	22
00	KIAPWAY, Francis		3-5	2-3	0-0	0	1	1	2	8	2	1	0	1	23
05	BELCASTER, Rocco		2-4	2-3	0-0	1	0	1	1	6	0	1	0	1	20
12	CALHOUN, Bo		1-4	0-0	0-0	0	4	4	2	2	1	0	0	0	19
	Team					3	4	7							
	Totals		23-57	9-19	7-9	8	30	38	21	62	11	11	2	4	200

FG % 1st Half: 14-29 48.3% 2nd half: 9-28 32.1% Game: 23-57 40.4% 3FG % 1st Half: 8-14 57.1% 2nd half: 1-5 20.0% Game: 9-19 47.4% FT % 1st Half: 3-3 100.0 2nd half: 4-6 66.7% Game: 7-9 77.8%

Valparaiso 65 • 10-2

			IULai	3*PU		Rei	Juuii	us .							
**	Player		FG-FGA	FG-FGA	FT-FTA	Off	Def	Tot	PF	TP	Α	TO	Blk	Stl	Min
25	PETERS, Alec	f	7-16	3-8	6-6	2	8	10	1	23	1	0	0	4	34
14	FERNANDEZ, Vashil	с	0-2	0-0	1-2	2	2	4	1	1	0	1	2	0	26
00	CARTER, Keith	g	2-7	0-4	2-2	0	8	8	3	6	5	1	0	0	32
02	WALKER, Tevonn	9	2-6	0-1	5-7	1	1	2	3	9	1	1	1	0	21
05	WALKER, Darien	g	5-13	4-9	0-1	0	4	4	1	14	0	2	0	0	31
01	NICKERSON, E. Victor		4-9	0-1	1-2	0	0	0	2	9	2	0	0	2	17
03	JOSEPH, Max		0-0	0-0	0-0	0	0	0	0	0	0	0	0	0	2
10	SKARA, David		0-2	0-1	0-0	2	2	4	1	0	2	0	0	0	21
23	ADEKOYA, Jubril		1-3	0-0	1-6	0	1	1	3	3	0	0	0	1	16
	Team					4	2								
	Totals		21-58	7-24	16-26	11	28	39	15	65	11	5	3	7	200
FG % 1st Half: 12-27 44.4% 2nd half: 9-31 29.0% Game: 21-58 36.2% Deadbal 3FG % 1st Half: 4-10 40.0% 2nd half: 3-14 21.4% Game: 7-24 29.2% Rebound FF % 1st Half: 5-7 71.4% 2nd half: 11-19 57.9% Game: 16-26 61.5% 6															

Game #15

Monday, Dec. 29, 2014

Valpo 79, James Madison 52

29-66 10-22 11-14 12

| 7 2 9 | 13-55 7-26 19-24 11 27 38 17 52

FG % 1st Half: 14-27 51.9% 2nd half: 15-39 38.5% Game: 29-66 43.9% 3FG % 1st Half: 5-10 50.0% 2nd half: 5-12 41.7% Game: 10-22 45.7% FT % 1st Half: 7-8 87.5% 2nd half: 4-6 66.7% Game: 11-14 78.6%

FG % 1st Half: 5-28 17.9% 2nd half: 8-27 29.6% Game: 13-55 25.9% FT % 1st Half: 3-12 25.0% 2nd half: 4-14 28.6% Game: 7-26 26.9% FT % 1st Half: 3-4 75.0% 2nd half: 16-20 80.0% Game: 19-24 79.2%

Total 3-Ptr Rebounds | Total 2-Ptr | Total 2-Ptr | Rebounds | Total 2-Ptr | Rebounds | Total 2-Ptr | Total 2-Ptr | Rebounds | Total 2-Ptr | Rebounds | Total 2-Ptr | Total 2-Ptr | Rebounds | Total 2-Ptr | Rebounds | Total 2-Ptr | Total 2-Ptr | Rebounds | Total 2-Ptr | Rebounds | Total 2-Ptr | Total 2-Ptr | Rebounds | Total 2-Ptr | Rebounds | Total 2-Ptr | Total 2-Ptr | Rebounds | Total 2-Ptr | Rebounds | Total 2-Ptr | Total 2-Ptr | Rebounds | Total 2-Ptr | Rebounds | Total 2-Ptr | Total 2-Ptr | Rebounds | Total 2-Ptr | Rebounds | Total 2-Ptr | Total 2-Ptr | Rebounds | Total 2-Ptr | Rebounds | Total 2-Ptr | Total 2-Ptr | Rebounds | Total 2-Ptr | Rebounds | Total 2-Ptr | Total 2-Ptr | Rebounds | Total 2-Ptr | Rebounds | Total 2-Ptr | Total 2-Ptr | Rebounds | Total 2-Ptr | Rebounds | Total 2-Ptr | Total 2-Ptr | Rebounds | Total 2-Ptr | Rebounds | Total 2-Ptr | Total 2-Ptr | Rebounds | Total 2-Ptr | Rebounds | Total 2-Ptr | Total 2-Ptr | Rebounds | Total 2-Ptr | Rebounds | Total 2-Ptr | Total 2-Ptr | Rebounds | Total 2-Ptr | Rebounds | Total 2-Ptr | Total 2-Ptr | Rebounds | Total 2-Ptr | Total 2-Pt

Official Basketball Box Score -- Game Totals -- Final Statistics Valparaiso vs James Madison 12/29/14 7:00 p.m. at Harrisonburg, Va. (Convocation Center)

Officials: Steven Skiles, Peter Juzenas, Larry Martin Technical fouls: Ball State-None. Valparaiso-None. Attendance: 3188

Score by periods	1st	2nd	Total
Ball State	39	23	62
Valparaiso	33	32	65

Valparaiso 79 • 13-2

 ##
 Player

 14
 FERNANDEZ, Vashil

 25
 PETERS, Alec

 00
 CARTER, Keith

 02
 WALKER, Tevonn

WALKER, Tevonn
WALKER, Darien
NICKERSON, E. Victor
JOSEPH, Max
SKARA, David
DAVIDSON, Nick
ADEKOYA, Jubril
CHADWICK, David
Team
Totals

James Madison 52 • 7-6

Vodanovich, Tom
Dalembert, Yohanny
Curry, Ron
Kent, Jackson
Nation, Andre
Wilborne, Shawn
Grays, Winston
McLean, Joey
Satkus, Paulius
Cabarkapa, Dimitrije
Hall. Hari

Officials: Karl Hess, Mike Eades, Matt Potter Technical fouls: Valparaiso-None. James Mad Attendance: 2757

Score by periods

Last FG - BSU 2nd-00:15, VALPO 2nd-00:21. Largest lead - BSU by 12 1st-14:01, VALPO by 9 2nd-01:27. BSU led for 26:13. VALPO led for 11:54. Game was tied for 01:49.

Points	In Paint	Off T/O	2nd Chance	Fast Break	Bench
BSU	24	7	10	7	16
VALPO	24	15	7	18	12

Score tied - 3 times. Lead changed - 3 times.

Game #13 Saturday, Dec. 20, 2014 Valpo 75, IPFW 72

Official Basketball Box Score -- Game Totals -- Final Statistics Valparaiso vs IPFW 12/20/14 7 p.m. at Fort Wayne, Ind. | Gates Sports Center

			Total	3-Ptr		Re	boun	ds							
::	Player		FG-FGA	FG-FGA	FT-FTA	Off	Def	Tot	PF	TP	Α	TO	Blk	Stl	Min
00	CARTER, Keith	*	7-11	4-4	0-0	1	2	3	2	18	4	3	0	4	35
02	WALKER, Tevonn	*	3-8	2-4	0-0	0	2	2	1	8	4	0	0	0	35
05	WALKER, Darien	*	3-8	2-6	0-0	0	1	1	2	8	2	1	0	0	28
14	FERNANDEZ, Vashil	*	4-7	0-0	0-0	4	1	5	3	8	0	3	6	1	26
25	PETERS, Alec	*	8-14	4-8	3-4	0	5	5	4	23	3	1	0	0	27
01	NICKERSON, E. Victor		1-6	0-1	3-3	3	3	6	0	5	1	3	0	0	16
10	SKARA, David		2-5	1-1	0-0	1	3	4	1	5	0	2	0	0	20
32	CHADWICK, David		0-1	0-1	0-0	0	0	0	1	0	0	0	1	0	13
	Team					2	1	3							
	Totals		28-60	13-25	6-7	11	18	29	14	75	14	13	7	5	200
3FG	% 1st Half: 6-12 50.0%	2nd	half: 16		1% Gan	ne:	28-60 13-25	52							Deadball ebounds 2

				. I Utai	. J-Ft1		IVE	ooui	ius .							
**	Player			FG-FGA	FG-FGA	FT-FTA	Off	Def	Tot	PF	TP	Α	TO	Blk	Stl	Min
00	Mo Evans		*	5-8	2-4	0-0	0	7	7	2	12	5	3	0	1	38
10	Max Landis		*	2-7	2-6	6-6	0	1	1	1	12	2	1	0	1	34
11	Isaiah McCray		*	5-11	4-6	3-5	1	2	3	0	17	2	0	1	3	36
44	Joe Reed		*	6-12	1-1	0-0	1	5	6	1	13	1	4	1	2	36
53	Joe Edwards		*	6-8	1-2	1-2	2	1	3	2	14	5	2	1	2	34
12	Michael Calder			0-1	0-1	0-0	1	1	2	1	0	1	2	0	1	10
32	Jure Gunjina			0-0	0-0	0-0	0	0	0	1	0	0	1	0	0	3
50	Brent Calhoun			1-3	0-0	2-2	0	2	2	2	4	0	2	1	0	9
	Team						3	1	4				1			
	Totals			25-50	10-20	12-15	8	20	28	10	72	16	16	4	10	200
32 Jure Gunjina 0-0 0-0 0-0 0 0 0 0 1 0 0 1 0 0 3 3 50 Brent Calhoun 1-3 0-0 2-2 0 2 2 2 4 0 2 1 0 9 Team																

Officials: Jeff Albright, Rob Kruger, Bobby Daw Technical fouls: Valparaiso-None. IPFW-None. Attendance: 1249

Score by periods	1st	2nd	Total
Valparaiso	33	42	75
IPFW	42	30	72

Last FG - VALPO 2nd-02:24, IPFW 2nd-00:56. Largest lead - VALPO by 6 2nd-02:24, IPFW by 9 1st-14:22. VALPO led for 05:51. IPFW led for 31:08. Game was tied for 02:34

Points VALPO IPFW	In Paint 26 26	Off T/O 22 21	2nd Chance 10 10	Fast Break 2 10	Bench 10 4
			- 2 times ged - 7 ti		

Game #16 Friday, Jan. 2, 2015 Oakland 89, Valpo 75 (ot)

Official Basketball Box Score -- Game Totals -- Final Statistics Valparaiso vs Oakland 01/02/15 7:02 pm at Rochester, Mich. (Ath. Ctr. O'rena)

Valparaiso 75 • 13-3, 0-1 HL

			Total	3-Ptr		Reb	oun	ıds							
22	Player		FG-FGA	FG-FGA	FT-FTA	Off	Def	Tot	PF	TP	Α	TO	Blk	Stl	Min
25	PETERS, Alec	f	3-11	1-3	0-0	2	8	10	4	7	0	3	0	2	35
14	FERNANDEZ, Vashil	c	3-5	0-0	1-2	2	4	6	5	7	0	2	0	1	30
00	CARTER, Keith	g	7-17	4-12	0-0	2	2	4	5	18	3	3	0	0	37
02	WALKER, Tevonn	9	8-13	2-3	4-7	1	1	2	2	22	2	1	0	1	35
05	WALKER, Darien	g	5-15	0-7	0-0	0	2	2	2	10	4	1	0	1	26
01	NICKERSON, E. Victor		0-4	0-1	0-2	0	0	0	2	0	3	1	0	0	16
03	JOSEPH, Max		0-0	0-0	0-0	0	0	0	0	0	0	0	0	0	1
10	SKARA, David		2-3	0-1	0-0	1	2	3	4	4	0	4	0	0	17
22	DAVIDSON, Nick		0-0	0-0	0-0	0	0	0	0	0	0	0	0	0	1
23	ADEKOYA, Jubril		3-3	0-0	1-1	2	7	9	4	7	4	0	1	2	27
	Team					6	2	8							
	Totals		31-71	7-27	6-12	16	28	44	28	75	16	15	1	7	225
FC	% 1st Half: 12-28 42.9%	2nd		-32 53.1		2-1		8.29		Same:			43.79		Deadball
	6 % 1st Half: 3-14 21.4%			-9 44.4		0-4		0.09		Same:	7-2		25.99		tebounds
F	F % 1st Half: 4-8 50.0%	2nd	i half: 2	-4 50.0	1% OT:	0-0		0.09	6 (Same:	6-1	2 !	50.09	6	3

Oakland 89 • 5-10, 1-0 HL

8 200

5 200

			Total	3-Ptr		Ret	our	ıds							
22	Player		FG-FGA	FG-FGA	FT-FTA	Off	Def	Tot	PF	TP	Α	TO	Blk	Stl	Min
04	HAYES, Jalen	f	5-10	0-1	6-7	3	5	8	3	16	2	1	0	1	30
23	MCCUNE, Tommie	f	0-1	0-1	0-0	1	5	6	0	0	1	3	0	1	14
42	PETROS, Corey	с	3-11	0-0	2-5	3	9	12	2	8	4	2	2	1	44
02	WILLIAMS, Dante	g	4-9	3-7	0-0	0	0	0	2	11	0	0	1	1	41
20	FELDER, Kahlil	g	6-14	1-5	19-24	1	5	6	3	32	5	2	0	2	45
00	HILL, Ralph		1-2	1-2	0-0	0	1	1	0	3	1	0	0	0	10
10	HOOPER, Max		0-1	0-0	0-0	0	0	0	0	0	0	0	0	0	3
11	DANIELS, Nick		5-9	3-5	1-3	1	1	2	1	14	2	1	0	3	30
22	FRASCONE, Alek		0-0	0-0	0-0	0	0	0	0	0	0	0	0	0	0+
25	OLUJOBI, Femi		0-0	0-0	0-0	0	0	0	0	0	0	0	0	0	2
33	WEAVER, Collin		1-1	1-1	2-2	1	1	2	1	5	0	0	0	0	6
	Team					1	0	1							
	Totals		25-58	9-22	30-41	11	27	38	12	89	15	9	3	9	225
	6 % 1st Half: 13-28 46.4% 6 % 1st Half: 5-12 41.7%			-24 33.3 I-9 44.4		4-6 0-1		6.79		Same:	25-		43.19 40.99		Deadball ebounds
	7 % 1st Half: 5-8 62.5%			-19 78.9		10-1		1.49		Same:			73.29		5

Officials: Terry Wymer, Toby Martinez, Mike Brya Technical fouls: Valparaiso-TEAM. Oakland-None. Technical fouls: Valparaiso-TEAM. Oakland-None.
Attendance: 2873
Oakland has won 9 consecutive home league openers
Valpo #14 Fernandez fouled out at 3:15 (OT); Valpo #0 K. Carter fouled out at 0:50.2 (OT); Technical foul Valpo coach at 0:45.3 (OT)

1st 2nd OT Total Score by periods

Game #14 Sunday, Dec. 21, 2014 Valpo 82, Goshen 55

Official Basketball Box Score -- Game Totals -- Final Statistics Goshen vs Valparaiso 12/21/14 1:35 p.m. at Valparaiso, Ind. (ARC)

Goshen 55

		Total	3-Ptr		Rel	ooun	ıds							
Player		FG-FGA	FG-FGA	FT-FTA	Off	Def	Tot	PF	TP	Α	TO	Blk	Stl	Min
GRIDER, Christian	f	2-9	0-3	0-1	2	1	3	4	4	1	0	0	2	24
COMMISSARIS, Trevor	с	2-8	0-0	1-2	1	5	6	2	5	1	0	2	1	21
LUCKEY, Stefon	g	2-3	2-2	2-2	0	1	1	0	8	1	2	0	1	17
DEMMINGS, Brandon	g	0-2	0-1	1-2	0	2	2	1	1	0	3	0	0	10
CARTIER, Dominique	g	2-4	0-1	0-0	0	0	0	1	4	0	1	0	2	24
GESCHKE, Billy		2-5	2-2	4-6	0	0	0	3	10	1	1	0	1	22
FUNKHOUSER, Conner		2-10	0-3	4-4	3	4	7	3	8	1	3	1	3	25
HEATH-GRANGER, Devi		1-4	0-0	0-0	0	2	2	2	2	1	0	0	2	21
BOLDEN, Dominique		2-5	1-2	0-0	0	2	2	1		1	1	0	0	13
							3	4	4	0	0			15
							0	0	1	1	1		0	4
SHAULL, Dalane		1-3	1-2	0-0		0	0	1	3	0	1	0	0	4
Team					2	1	3							
Totals		17-56	7-17	14-21	8	21	29	22	55	8	13	3	12	200
	GRIDER, Christian COMMISSARIS, Trevor LUCKEY, Stefon DEMMINGS, Brandon CARTIER, Dominique GESCHKE, Billy FUNKHOUSER, Conner HEATH-GRANGER, Devi BOLDEN, Dominique AUSTELL, Zack SEGO, Camden SHAULL, Dalane Team	GRIDER, Christian r COMMISSARIS, Trevor c LUCKEY, Stefon DEMMINGS, Brandon g CARTIER, Dominique g GESCHKE, Billy FINKHOUSER, Conner HEATH-GRANGER, Devi BOLDEN, Dominique AUSTELL, Zack SEGO, Camden SHAULL, Dalane Team	GRIDER, Christian r 2-9 COMMISSARIS, Trevor c 2-9 LUCKEY, Stefon 9 2-3 DEMMINGS, Brandon 9 2-3 DEMMINGS, Brandon 9 2-3 CARTIER, Dominique 9 2-4 FEATH-GRANGER, Devi 2-5 AUSTELL, Zarden 1-3 SEGO, Camden 1-3 Team 1-3	GRIDER, Christian f 2-9 0-3 COMMISSARIS, Trevor c 2-8 0-0 LUCKEY, Stefon 9 2-3 2-0 EDMMINGS, Brandon 0 0-2 0-1 CARTIER, Dominique g 2-4 0-1 ESCHKE, Billor 2-1 FUNNHOUSER, Conner 2-10 0-3 REATH-GRANGIque 2-5 AUSTELL, Zark 2-1 SEGO, Camden 0-0 0-0 SHAULL, Dalane 1-3 1-2 Team	GRIDER, Christian (2-9 0-3 0-1 COMMISSARIS, Trevor c 2-8 0-0 1-2 CULKEKY, Stefon 9 2-3 2-2 2-2 DEMMINGS, Brandon 9 2-3 2-2 2-2 DEMMINGS, Brandon 9 2-4 0-1 1-2 CARTIER, Dominique 9 2-4 0-1 0-0 GESCHKE, Billy 1-2 2-2 4-6 1 0-0 GESCHKE, Billy 1-2 2-2 4-6 1 0-0 GESCHKE, Billy 1-2 2-2 1-2 1-2 1-2 1-2 1-2 1-2 1-2 1-2	GRIDER, Christian r 2-9 0-3 0-1 2 COMMISSARIS, Trevor c 2-8 0-0 1-2 LUCKEY, Stefon 9 2-3 2-2 2-2 0 DEMMINGS, Brandon 9 2-3 2-2 2-2 0 CARTIER, Dominique 9 2-4 1-2 1-2 FUNKHOUSER, Comner 2-5 2-2 4-6 0 FUNKHOUSER, Comner 2-10 0-3 4-4 3 HEATH-GRANGER, Devl 1-4 0-0 0-0 1 RATH-GRANGER, Devl 1-5 1-1 1-2 0 SEGO, Camede 0-0 0-0 1-2 0 SHAULL, Dalane 1-3 1-2 0-0 0 SHAULL, Dalane 1-3 1-2 0-0 0 Zeam	GRIDER, Christian r 2-9 0-3 0-1 2 1 5 COMISSARIS, Fravor c 2-8 0-0 1-2 1 5 LUCKEY, Stefon 9 2-3 2-2 2-2 0 1 1 5 COMISSARIS, Fravor c 2-8 2-2 2-2 0 1 1 2-2 0 2 CARTIER, Dominique g 2-4 0-1 0-0 0 0 0 CESCHER, Billy 2-5 2-2 4-6 0 0 0 FUNKHOUSEK, Conner 2-10 0-3 4-4 3 4 3 4 5 COMISSARIS, COMISSARI	GRIDER, Christian (2-9 0-3 0-1 2 1 3 0-1 CM) CMMISSARIS, Trevor c 2-8 0-0 1-2 1 5 6 CM CMMISSARIS, Trevor c 2-8 0-0 1-2 1 5 6 CM	GRIDER, Christian 2-9 0-3 0-1 2 1 3 4 COMMISSARIS, Trevor 2 8 0-0 1-2 1 5 6 2 ULCKEY, Stefon 9 2-3 2-2 2-2 0 1 1 0 DEMMINGS, Brandon 9 2-4 0-1 1 0-0 0 0 0 1 GESCHÉE, BIJIS 1-2 0-1 1-2 0 0 1 GESCHÉE, BIJIS 1-2 0-1 0-3 0-1 0	GRIDER, Christian r 2-9 0-3 0-1 2 1 3 4 4 5 5 5 5 5 5 5 5	GRIDER, Christian 2-9 0-3 0-1 2 1 3 4 4 5 1 1 1 5 6 2 5 1 1 1 5 6 2 5 1 1 1 5 6 2 5 1 5 6 2 5 1 1 1 1 1 1 1 1 1	GRIDER, Christian 2-9 0-3 0-1 2 1 3 4 4 1 0 0 0 0 0 0 0 0 0	GRIDER, Christian r 2-9 0-3 0-1 2 1 3 4 4 1 0 0 0 COMINISARIS, Trevor c 2-8 0-0 1-2 1 3 5 6 2 5 1 0 2 LUCKEY, Stefon 9 2-3 2-2 2-2 0 1 1 1 0 8 1 2 0 3 0 CARTIER, Dominique 9 2-4 0-1 1-2 0 2 2 1 3 1 0 3 0 CARTIER, Dominique 9 2-4 0-1 0-0 0 0 0 2 2 1 1 1 1 0 0 3 0 CARTIER, Dominique 9 2-4 0-1 0-0 0 0 0 0 1 1 4 0 1 1 0 0 CARTIER, Dominique 9 2-4 0-1 0-0 0 0 0 0 0 1 1 4 0 1 1 0 0 0 0 0 0 0 0	GRIDER, Christian 2-9 0-3 0-1 2 1 3 4 4 1 0 0 2 COMMISSARIS, Trever 2 8 0-0 1-2 1 5 6 2 5 1 0 2 1 1 1 1 1 1 1 1 1

FG % 1st Half: 8-27 29.6% 2nd half: 9-29 31.0% Game: 17-56 30.4% 3FG % 1st Half: 4-8 50.0% 2nd half: 3-9 33.3% Game: 7-17 41.2% FT % 1st Half: 5-8 62.5% 2nd half: 9-13 69.2% Game: 14-21 66.7%

Total 3-Ptr Rehounds															
			Total	3-Ptr											
	Player		FG-FGA	FG-FGA	FT-FTA	Off	Def	Tot	PF	TP	Α	TO	Blk	Stl	Min
14	FERNANDEZ, Vashil	f	2-3	0-0	2-5	2	6	80	1	6	0	2	8	1	21
25	PETERS, Alec	f	10-17	4-7	5-7	1	3	4	2	29	0	3	0	2	21
00	CARTER, Keith	g	3-7	2-5	2-2	0	4	4	3	10	4	2	1	1	24
02	WALKER, Tevonn	g	2-7	0-3	6-8	1	2	3	2	10	4	3	0	2	32
05	WALKER, Darien	g	2-5	0-1	0-0	3	6	9	1	4	3	3	1	1	23
01	NICKERSON, E. Victor		1-4	0-2	0-0	3	3	6	2	2	4	2	0	0	16
03	JOSEPH, Max		0-0	0-0	0-1	0	0	0	0	0	1	0	0	1	11
10	SKARA, David		4-4	1-1	0-1	1	6	7	4	9	4	2	0	1	25
22	DAVIDSON, Nick		1-1	1-1	0-0	0	0	0	0	3	2	1	0	0	8
32	CHADWICK, David		4-6	0-1	1-4	1	1	2	2	9	1	1	0	0	19
	Team					2	3	5							
	Totals		29-54	8-21	16-28	14	34	48	17	82	23	19	10	9	200
FG	% 1st Half: 14-27 51.9%	2nc	half: 15	-27 55.6	% Gan	ne: 2	9-54	53	.7%						Deadbal

FG % 18t Half: 5-12 41.7% 2nd half: 3-9 33.3% Game: 8-21 38.1% FT % 1st Half: 5-8 62.5% 2nd half: 11-20 55.0% Game: 16-28 57.1%

Officials: Mike Sanzere, Bobby Daw, Bill Neketis Technical fouls: Goshen-None. Valparaiso-None. Attendance: 1014 Vashil Fernandez sets new Valpo single-game record

1st 2nd Total 25 30 55 38 44 82 In Off 2nd Fast
Points Paint T/O Chance Break Bench
GOSHEN 14 13 12 0 33
VALPO 38 18 9 6 23

Last FG - GOSHEN 2nd-01:00, VALPO 2nd-00:45. Largest lead - GOSHEN None, VALPO by 27 2nd-04:44.

Score tied - 0 times. Lead changed - 0 times

Sunday, Jan. 4, 2015 Valpo 79, Youngstown State 64

Game #17

Official Basketball Box Score -- Game Totals -- Final Statistics Youngstown State vs Valparaiso 01/04/15 1:35 p.m. at Valparaiso, Ind. (ARC)

Youngstown State 64 • 9-8 (0-2)

		Total	3-Ptr		Rel	ooun	ıds							
::	Player	FG-FGA	FG-FGA	FT-FTA	Off	Def	Tot	PF	TP	Α	TO	Blk	Stl	Min
20	HAIN, Bobby f	6-13	1-2	0-2	1	4	5	4	13	2	0	2	0	35
04	AMIKER, Shawn g	2-9	0-0	2-2	1	3	4	4	6	2	2	2	0	30
10	KEENE, Marcus g	3-11	3-7	2-6	1	4	5	2	11	1	1	0	0	33
11	COLE, DJ g	3-6	2-4	5-6	1	3	4	4	13	3	2	0	0	36
23	VAUGHN, Osandai g	4-10	1-2	1-1	2	5	7	5	10	1	1	0	0	28
00	STEWART, Shaun	2-6	1-3	2-3	0	5	5	3	7	2	0	1	0	23
02	JOHNSON, Larry	2-4	0-0	0-1	2	1	3	0	4	0	1	0	0	10
25	LARSON, Fletcher	0-0	0-0	0-0	0	0	0	1	0	0	1	1	0	5
	Team				3	2	5				1			
	Totals	22-59	8-18	12-21	11	27	38	23	64	11	9	6	0	200

FG % 1st Half: 12-28 42.9% 2nd half: 10-31 32.3% Game: 22-59 37.3% 3FG % 1st Half: 6-9 66.7% 2nd half: 2-9 22.2% Game: 8-18 44.4% FT % 1st Half: 5-5 100.0 2nd half: 7-16 43.8% Game: 12-21 57.1%

Valparaiso 79 • 14-3 (1-1)

			Total	3-Ptr		Rel	ooun	ıds							
::	Player		FG-FGA	FG-FGA	FT-FTA	Off	Def	Tot	PF	TP	Α	TO	Blk	Stl	Min
25	PETERS, Alec	f	6-18	1-9	5-6	5	4	9	3	18	3	1	0	0	32
14	FERNANDEZ, Vashil	С	3-7	0-0	2-4	8	5	13	3	8	1	0	3	1	30
00	CARTER, Keith	9	6-12	3-5	0-0	2	8	10	2	15	4	0	0	0	31
02	WALKER, Tevonn	9	3-12	0-3	2-2	1	1	2	3	8	0	2	0	1	30
05	WALKER, Darien	9	2-14	1-5	7-8	2	6	8	2	12	3	0	2	0	29
01	NICKERSON, E. Victor		3-7	0-0	3-4	1	0	1	3	9	0	1	2	0	20
03	JOSEPH, Max		0-0	0-0	0-0	0	0	0	0	0	0	0	0	0	1
10	SKARA, David		2-5	0-2	1-1	0	2	2	0	5	1	0	0	1	15
22	DAVIDSON, Nick		0-0	0-0	0-0	0	0	0	0	0	0	0	0	0	1
23	ADEKOYA, Jubril		2-2	0-0	0-1	3	1	4	1	4	0	1	0	0	11
	Team					5	4	9							
	Totals		27-77	5-24	20-26	27	31	58	17	79	12	5	7	3	200

FG % 1st Half: 16-43 37.2% 2nd half: 11-34 32.4% Game: 27-77 35.1% 3FG % 1st Half: 4-13 30.8% 2nd half: 1-11 9.1% Game: 5-24 20.8% FT % 1st Half: 4-5 80.0% 2nd half: 16-21 76.2% Game: 20-26 76.9%

Officials: Mike Sanzere, Glenn Mayborg, Jason Baker Technical fouls: Youngstown State-None. Valparaiso-None. Attendance: 1988

Score by periods	1st	2nd	Total
Youngstown State	35	29	64
Valparaiso	40	39	79

Last FG - VALPO 2nd-02:02, JMU 2nd-01:47. Largest lead - VALPO by 33 2nd-02:02, JMU None. VALPO led for 38:47. JMU led for 00:00. Game was tied for 01:13.

In Off 2nd Fast
Points Paint T/O Chance Break Benci
VALPO 36 16 8 18 25
VALPO 36 16 8 18 25

NOTION TO THE PROTECT OF THE ATO BILL SAIL MAN.

0 3 3 1 1 1 0 0 1 1 5 0 0 1 5

Last FG - VALPO OT-00:26, OAKLAND OT-01:01. Largest lead - VALPO by 7 2nd-03:54, OAKLAND by 16 1st-11:24. VALPO led for 04:50, OAKLAND led for 38:35, Game was tied for 01:35





Contact: AARON LEAVITT Aaron.Leavitt@valpo.edu

Office: 219.464.6953 Cell: 219.476.6680 www.valpoathletics.com

Valpo Sports Media Relations Athletics-Recreation Center 1009 Union Street Valparaiso IN 46383

Game #18 Thursday, Jan. 8, 2015 **Valpo 85, UIC 56**

Official Basketball Box Score -- Game Totals -- Final Statistics UIC vs Valparaiso 01/08/15 7:05 p.m. at Valparaiso, Ind. (ARC)

UIC 56 • 5-13 (1-2)

Player		FG-FGA	FG-FGA	FT-FTA	Off	Def	Tot	PF	TP	Α	TO	Blk	Stl	Min
FELLS, Ahman	f	5-9	3-6	0-1	2	1	3	2	13	1	1	0	0	34
WIEGAND, Jake	f	2-4	0-0	0-0	1	2	3	4	4	0	1	0	0	12
MILLER, D'Juan	g	2-6	1-2	0-0	0	0	0	2	5	4	1	0	1	21
BROWN, Marc	g	1-7	0-4	2-3	3	4	7	1	4	1	0	0	0	19
HARRIS, Jay	g	3-9	1-5	1-2	0	2	2	2	8	1	2	0	0	22
		1-1	1-1			1	1		3	0	0	0	1	8
				0-0		1	1		0	1	1		0	16
		2-8		3-4		1	1		7	4	0	0	0	20
LAUER, Hans Christian		1-4	0-2	2-4	0	5	5	3	4	0	1	0	0	23
McGUIRE, Markese		2-8	2-5	2-2	1	3	4	0	8	1	1	1	1	25
Team					4	1	5							
Totals		19-58	8-28	10-18	11	21	32	21	56	13	8	1	3	200
	FELLS, Ahman WIEGAND, Jake MILLER, D'Juan BROWN, Marc HARRIS, Jay WHITE, Marcus WHITAKER, Lance BURNS, Paris LAUER, HansChristian McGUIRE, Markese	FELLS, Ahman r WIEGAND, Jake r MILLER, D'Juan 9 BROWN, Marc 9 HARRIS, Jay 9 WHITE, Marcus WHITAKER, Lance BURNS, Paris LAUER, HansChristian McGUIRE, Markese Team	Figure For-FGA For-F	Player FG-FGA FG-FGA	Player FG-FGA FG-	Player RG-FEGA FG-FEGA FT-FEGA Off FEGLS, Ahman r 5-9 3-6 0-1 2 WIEGAND, Jake r 2-4 0-0 0-0 1 WILLER, D'Juan 9 2-6 1-2 0-0 0 BROWN, Marc 9 1-7 0-4 2-3 3 ABRRIS, Jay 9 3-9 1-5 1-2 0 WHITE, Marcus 1-1 1-1 0-2 0 WHITAKER, Lance 0-2 0-1 0-0 0 BURNS, Paris 2-8 0-2 3-4 0 LAUER, HansChristian McGUIRE, Markese 2-8 2-5 2-2 1 Team WILLER Team WILLER	Player FG-FGA FG-FGA FG-FTA off Def	Player G-FSA G-FGA F-FTA Off Def TeX	Player GR-FGA FG-FGA FT-FTA OFF De FF FFELLS, Ahman f 5-9 3-6 0-1 2 1 3 2 WIEGAND, Jake f 2-4 0-0 0-0 1 2 3 4 MILLER, D'Juan 0 2-6 1-2 0-0 0 0 0 2 3 4 MILLER, D'Juan 0 1-7 0-4 2-3 3 4 7 1 HARNIS, Jay 0 1-5 1-2 0 1 1 0 2 0 1 1 0 WITTAKER, Lance 0-1 0-1 0-1 0 1 1 4 BURNIS, Paris LaUER, Hanschristian 1-4 0-2 2-4 0-5 5 3 MGGUIRE, Markese 2-8 2-5 2-2 1 3 4 0 Team 1 1 1 1 1 1 1 1 1	Player FG-FGA FG-FGA FT-FTA OT Def To Pr TP FELLS, Ahman f 5-9 3-6 0-1 2 1 3 2 14 14 15 14 15 15 15 15	Player FG-FGA FG-FGA FF-FTA Off Def Tot PF TP A FELLS, Ahman 7 5-9 3-6 0-1 2 1 3 2 1 3 2 1 3 WIEGAND, Jake 2-4 0-0 0-0 1 2 3 4 4 5 WIEGAND, Jake 1-2 0-0 0-0 0 1 2 3 4 4 5 WIEGAND, Jake 1-2 0-0 0-0 0 0 0 2 2 5 WIEGAND, Warc 1-7 0-4 2-3 3 4 7 1 4 5 WIEGAND, Warc 1-7 0-4 2-3 3 4 7 1 4 5 WIEGAND, Warc 1-7 0-4 2-3 0 2 2 2 8 1 WHITE, Marcus 1-1 1-1 0-2 0 1 1 1 0 3 0 WIHTE, Lance 1-1 0-2 0 1 1 1 0 3 0 0 WIHTE, Lance 1-1 0-2 0 1 1 1 3 7 4 0 WIHTE, WARTS, Paris 1-3 0-2 0-1 0-0 5 5 3 4 0 WIEGAND, WARTS, Paris 1-3 0-2 0-2 0 1 1 3 4 0 WIEGAND, WARTS, Paris 1-3 0-2 0-2 0 1 1 3 4 0 WIEGAND, WARTS, Paris 1-3 0-2 0-2 0 1 1 3 4 0 WIEGAND, WARTS, Paris 1-3 0-2 0-2 0 1 1 3 4 0 WIEGAND, WARTS, Paris 1-3 0-2 0-2 0 1 1 3 4 0 WIEGAND, WARTS, Paris 1-3 0-2 0-2 0 1 1 3 4 0 WIEGAND, WARTS, Paris 1-3 0-2 0-2 0 1 1 3 4 0 WIEGAND, WARTS, Paris 1-3 0-2 0-2 0 1 1 3 4 0 WIEGAND, WARTS, Paris 1-3 0-2 0-2 0 1 1 3 4 0 WIEGAND, WARTS, Paris 1-3 0-2 0-2 0 1 1 3 4 0 WIEGAND, WARTS, Paris 1-3 0-2 0-2 0 1 1 3 4 0 WIEGAND, WARTS, Paris 1-3 0-2 0-2 0 1 1 3 4 0 WIEGAND, WARTS, Paris 1-3 0-2 0-2 0 1 1 3 4 0 WIEGAND, WARTS, Paris 1-3 0-2 0-2 0 1 1 3 4 0 WIEGAND, WARTS, Paris 1-3 0-2 0-2 0 1 1 3 4 0 WIEGAND, WARTS, Paris 1-3 0-2 0-2 0 1 1 3 4 0 WIEGAND, WARTS, Paris 1-3 0-2 0-2 0 1 1 3 4 0 WIEGAND, WARTS, Paris 1-3 0-2 0-2 0 1 1 1 3 4 0 WIEGAND, WARTS, Paris 1-3 0-2 0-2 0 1 1 1 3 4 0 WIEGAND, WARTS, Paris 1-3 0-2 0-2 0 1 1 1 3 4 0 WIEGAND, WARTS, Paris 1-3 0-2 0-2 0 1 1 1 3 4 0 WIEGAND, WARTS, Paris 1-3 0-2 0-2 0 1 1 1 3 4 0 WIEGAND, WARTS, PARIS 1-3 0-2 0-2 0 1 1 1 3 4 0 WIEGAND, WARTS, PARIS 1-3 0-2 0-2 0 1 1 1 3 4 0 WIEGAND, WARTS, PARIS 1-3 0-2 0-2 0 1 1 1 1 1 1 1 1 1 1 1 1 1 1 1 1 1 1	Player G-FSA G-FSA F-FTA Off Def Tol. PF PA TO FELLS, Ahman r 5-9 3-6 0-1 2 1 3 2 3 1 1 1 1 2 1 3 2 3 1 1 1 1 1 2 3 3 4 4 0 1 1 1 1 3 3 1 1 1 1	Player	Player FGLES, Ahman FG-FGA FG-FGA FF-FTA Off Def Tot PF TP A TO Bilk Still FELLS, Ahman FGLES, Ah

Valparaiso 85 • 15-3 (2-1)

			IULAI	3°PU		Rei	Juuii	ius .							
22	Player		FG-FGA	FG-FGA	FT-FTA	Off	Def	Tot	PF	TP	Α	TO	Blk	Stl	Min
25	PETERS, Alec	f	5-9	0-2	1-2	2	4	6	2	11	0	0	0	0	25
14	FERNANDEZ, Vashil	c	6-6	0-0	3-4	3	5	8	1	15	1	0	4	0	24
01	NICKERSON, E. Victor	g	3-8	0-2	1-2	0	3	3	2	7	2	1	0	0	18
02	WALKER, Tevonn	g	4-7	0-0	3-5	0	2	2	3	11	2	1	0	1	26
05	WALKER, Darien	g	5-9	1-3	2-2	0	4	4	1	13	2	2	0	0	29
03	JOSEPH, Max		3-3	2-2	1-2	0	3	3	4	9	3	1	1	0	26
10	SKARA, David		1-4	0-2	3-3	0	2	2	5	5	2	0	0	1	15
22	DAVIDSON, Nick		1-2	0-1	2-2	0	0	0	1	4	1	1	0	0	11
23	ADEKOYA, Jubril		4-5	1-1	1-2	0	9	9	1	10	1	1	0	2	26
	Team					1	2	3				1			
	Totals		32-53	4-13	17-24	6	34	40	20	85	14	8	5	4	200
FC	% 1st Half: 18-29 62.1%	2no	half: 14	-24 58.3	1% Gan	ne: 3	2-53	3 60	.4%						Deadball
	6 % 1st Half: 2-7 28.6%			-6 33.3			4-13		.8%					В	ebounds
F	' % 1st Half: 9-16 56.3%	2no	i half: 8	-8 100).0 Gan	ne: 1	17-24	1 70	.8%						2

Game #21

Tuesday, Jan. 20, 2015

Valpo 77, Youngstown State 62

Total 3-Ptr Rebounds | Rebounds | Rehalf Ref-GA | FI-FITA | Off Def Tot | PF TP | A TO Bik Stl | Min | FI 1-4 | 1-2 | 2-2 | 1 4 5 | 2 5 3 4 0 1 1 | 19 | FI 1-4 | 1-2 | 2-2 | 1 4 5 | 2 5 3 4 0 1 1 | 19 | FI 1-4 | 1-2 | 2-2 | 1 4 5 | 2 5 3 4 0 0 1 | 19 | FI 1-4 | 1-2 | 2-2 | 1 4 5 | 2 5 3 4 0 0 1 | 19 | FI 1-4 | 1-2 | 1-2 | 1-2 | 1-2 | 1-2 | 1-2 | 1-2 | 1-2 | 1-2 | 1-2 | 1-2 | 1-2 | 1-2 | 1-2 | 1-2 | 1-2 | 1-2 | 1-2 | 1-2 | 1-2 | 1-2 | 1-2 | 1-2 | 1-2 | 1-2 | 1-2 | 1-2 | 1-2 | 1-2 | 1-2 | 1-2 | 1-2 | 1-2 | 1-2 | 1-2 | 1-2 | 1-2 | 1-2 | 1-2 | 1-2 | 1-2 | 1-2 | 1-2 | 1-2 | 1-2 | 1-2 | 1-2 | 1-2 | 1-2 | 1-2 | 1-2 | 1-2 | 1-2 | 1-2 | 1-2 | 1-2 | 1-2 | 1-2 | 1-2 | 1-2 | 1-2 | 1-2 | 1-2 | 1-2 | 1-2 | 1-2 | 1-2 | 1-2 | 1-2 | 1-2 | 1-2 | 1-2 | 1-2 | 1-2 | 1-2 | 1-2 | 1-2 | 1-2 | 1-2 | 1-2 | 1-2 | 1-2 | 1-2 | 1-2 | 1-2 | 1-2 | 1-2 | 1-2 | 1-2 | 1-2 | 1-2 | 1-2 | 1-2 | 1-2 | 1-2 | 1-2 | 1-2 | 1-2 | 1-2 | 1-2 | 1-2 | 1-2 | 1-2 | 1-2 | 1-2 | 1-2 | 1-2 | 1-2 | 1-2 | 1-2 | 1-2 | 1-2 | 1-2 | 1-2 | 1-2 | 1-2 | 1-2 | 1-2 | 1-2 | 1-2 | 1-2 | 1-2 | 1-2 | 1-2 | 1-2 | 1-2 | 1-2 | 1-2 | 1-2 | 1-2 | 1-2 | 1-2 | 1-2 | 1-2 | 1-2 | 1-2 | 1-2 | 1-2 | 1-2 | 1-2 | 1-2 | 1-2 | 1-2 | 1-2 | 1-2 | 1-2 | 1-2 | 1-2 | 1-2 | 1-2 | 1-2 | 1-2 | 1-2 | 1-2 | 1-2 | 1-2 | 1-2 | 1-2 | 1-2 | 1-2 | 1-2 | 1-2 | 1-2 | 1-2 | 1-2 | 1-2 | 1-2 | 1-2 | 1-2 | 1-2 | 1-2 | 1-2 | 1-2 | 1-2 | 1-2 | 1-2 | 1-2 | 1-2 | 1-2 | 1-2 | 1-2 | 1-2 | 1-2 | 1-2 | 1-2 | 1-2 | 1-2 | 1-2 | 1-2 | 1-2 | 1-2 | 1-2 | 1-2 | 1-2 | 1-2 | 1-2 | 1-2 | 1-2 | 1-2 | 1-2 | 1-2 | 1-2 | 1-2 | 1-2 | 1-2 | 1-2 | 1-2 | 1-2 | 1-2 | 1-2 | 1-2 | 1-2 | 1-2 | 1-2 | 1-2 | 1-2 | 1-2 | 1-2 | 1-2 | 1-2 | 1-2 | 1-2 | 1-2 | 1-2 | 1-2 | 1-2 | 1-2 | 1-2 | 1-2 | 1-2 | 1-2 | 1-2 | 1-2 | 1-2 | 1-2 | 1-2 | 1-2 | 1-2 | 1-2 | 1-2 | 1-2 | 1-2 | 1-2 | 1-2 | 1-2 | 1-2 | 1-2 | 1-2 | 1-2 | 1-2 | 1-2 | 1-2 | 1-2 | 1-2 | 1-2 | 1-2 | 1-2 | 1-2 | 1-2 | 1-2 | 1-2 | 1-2 | 1-2 | 1-2 | 1-2 | 1-2 | 1-2 | 1-2 | 1-2 | 1-2 | 1-2 | 1-2 | 1-2 | 1-2 | 1-2 | 1-2 | 1-2 | 1-2 | 1-2 | 1-2 | 1-2 | 1-2 | 1-2 | 1-2 | 1-2 | 1-2 | 1-2 | 1-2 | 1-2 |

Total 3-Ptr Rebounds | Rebounds | Report | Repor

20-56 6-20 16-19 10 18 28 11 62 11 5

Official Basketball Box Score -- Game Totals -- Final Statistics Valparaiso vs Youngstown State 1/20/15 7:05 p.m. at Youngstown, Ohio | Beeghly Center

FG % 1st Half: 13-27 48.1% 2nd half: 15-24 62.5% Game: 28-51 54.9% 3FG % 1st Half: 6-9 66.7% 2nd half: 4-7 57.1% Game: 10-16 62.5% FT % 1st Half: 2-2 100.0 2nd half: 9-11 81.8% Game: 11-13 84.6%

FG % 1st Half: 8-28 28.6% 2nd half: 12-28 42.9% Game: 20-56 35.7% 3FG % 1st Half: 3-10 30.0% 2nd half: 3-10 30.0% Game: 6-20 30.0% FT % 1st Half: 6-8 75.0% 2nd half: 10-11 90.9% Game: 16-19 84.2%

3-Ptr

Officials: John Higgins, Don Daily, John St. Clair Technical fouls: UIC-None. Valparaiso-None.

Score by periods	1st	2nd	Total
UIC	32	24	56
Valparaiso	47	38	85

Valparaiso 77 • 18-3, 5-1 HL

Player NICKERSON, E. Victor PETERS, Alec FERNANDEZ, Vashil WALKER, Tevonn
WALKER, Darien
JOSEPH, Max
SKARA, David
DAVIDSON, Nick
ADEKOYA, Jubril

Youngstown State 62 • 9-13, 0-7 HL

Player

AMIKER, Shawn
HAIN, Bobby
KEENE, Marcus
COLE, DJ
VAUGHN, Osandai
STEWART, Shaun
PLUMMER, Jalon
JOHNSON, Larry
MORSE, Cameron

Score by periods

Last FG - UIC 2nd-00:29, VALPO 2nd-04:06. Largest lead - UIC by 4 1st-15:47, VALPO by 34 2nd-04:06. UIC led for 02:23, VALPO led for 35:18. Game, was field for 02:19.

Points	In Paint	Off T/O	2nd Chance	Fast Break	Bench
UIC	14	7	6	2	22
VALPO	50	7	10	12	28
	_				

Score tied - 4 times. Lead changed - 2 times

Saturday, Jan. 10, 2015 Valpo 58, Cleveland State 56 Official Basketball Box Score -- Game Totals -- Final Statistics Cleveland State vs Valparaiso 01/10/15 7:05 p.m. at Valparaiso, Ind. (ARC)

Game #19

Cleveland State 56 • 9-9 (3-1)

			Total	3-Ptr		Rel	bour	ıds							
==	Player		FG-FGA	FG-FGA	FT-FTA	Off	Def	Tot	PF	TP	Α	TO	Blk	Stl	Min
15	GRADY, Anton	f	8-12	0-0	3-6	2	3	5	2	19	0	1	0	2	24
42	MASON, Marlin	f	1-4	0-0	0-0	0	3	3	4	2	0	2	1	0	10
01	YATES, Andre	g	3-9	1-4	1-3	2	1	3	4	8	0	1	0	4	31
03	LEWIS, Trey	g	1-9	0-5	3-5	0	1	1	2	5	3	3	0	1	32
31	LEE, Charlie	g	3-8	3-3	5-6	2	6	8	2	14	6	1	0	0	38
00	SLOAN, Derek		0-0	0-0	0-0	0	0	0	1	0	0	0	0	0	1
11	HALES, Terrell		0-0	0-0	0-0	0	0	0	0	0	0	0	0	0	17
20	KEANE, Kaza		0-0	0-0	0-0	0	0	0	0	0	0	0	0	1	7
32	SCALES, Aaron		0-0	0-0	0-0	0	1	1	2	0	0	1	0	2	3
33	FLANNIGAN, Demonte		1-2	0-0	2-2	1	2	3	2	4	0	0	0	0	13
41	ZOLLO, Vinny		1-6	1-6	1-2	0	2	2	0	4	2	1	0	0	24
	Team					1	2	3							
	Totals		18-50	5-18	15-24	8	21	29	19	56	11	10	1	10	200

FG % 1st Half: 8-24 33.3% 2nd half: 10-26 38.5% Game: 18-50 36.0% 3FG % 1st Half: 2-10 20.0% 2nd half: 3-8 37.5% Game: 5-18 27.8% FT % 1st Half: 7-9 77.8% 2nd half: 8-15 53.3% Game: 15-24 62.5%

Valparaiso 58 • 16-3 (3-1)

			IULAI	J*PU		Rei	ooui	ius ,							
**	Player		FG-FGA	FG-FGA	FT-FTA	Off	Def	Tot	PF	TP	Α	TO	Blk	Stl	Min
25	PETERS, Alec	f	6-10	5-7	7-7	1	4	5	1	24	1	2	0	0	37
14	FERNANDEZ, Vashil	с	3-3	0-0	1-1	0	2	2	4	7	0	1	2	0	19
01	NICKERSON, E. Victor	g	1-5	0-1	0-3	0	4	4	1	2	3	6	0	2	26
02	WALKER, Tevonn	g	4-8	0-2	1-3	2	1	3	2	9	3	2	0	1	34
05	WALKER, Darien	9	3-9	2-6	2-3	0	3	3	1	10	1	2	0	1	29
03	JOSEPH, Max		0-1	0-1	0-0	0	3	3	4	0	3	2	0	0	20
10	SKARA, David		0-1	0-0	0-0	0	1	1	0	0	1	2	0	0	13
23	ADEKOYA, Jubril		3-4	0-0	0-1	0	4	4	3	6	1	2	0	0	22
	Team					2	4	6							
	Totals		20-41	7-17	11-18	5	26	31	16	58	13	19	2	4	200
3F0	G % 1st Half: 9-20 45.0% G % 1st Half: 2-9 22.2% T % 1st Half: 6-10 60.0%	2nd		-21 52.4 -8 62.5 -8 62.5	% Gan	ne: 1 ne: ne: 1	7-17	41	.2%						Deadball tebounds 2,1

Officials: Paul Szelc, Peter Juzenas, William Jacobson Technical fouls: Cleveland State-None. Valparaiso-None.

Score by periods	1st	2nd	Total
Cleveland State	25	31	56
Valparaiso	26	32	58

Last FG - CSU 2nd-02:27, VALPO 2nd-00:15. Largest lead - CSU by 3 2nd-02:27, VALPO by 7 1st-05:30. CSU led for 02:01. VALPO led for 32:56. Game was tied for 05:03.

Points CSU VALPO	In Paint 18 20	Off T/O 11 7	2nd Chance 7 5	Fast Break 4 8	Bench 8 6
			- 6 times ged - 6 ti		

Game #22 Friday, Jan. 23, 2015 Green Bay 51, Valpo 50

Official Basketball Box Score -- Game Totals -- Final Statistics Valparaiso vs Green Bay 1/23/15 8:05 PM at Green Bay, Wis. (Resch Center)

FT % 1st Half: 2-9 22.2% 2nd half: 6-9 66.7% Game: 8-12 66.7%

Valparaiso 50 • 18-4, 5-2 HL

			Total	3.10			ooui								
::	Player		FG-FGA	FG-FGA	FT-FTA	Off	Def	Tot	PF	TP	Α	TO	Blk	Stl	Min
01	NICKERSON, E. Victor f	1	4-11	0-1	2-2	1	4	5	2	10	0	1	0	1	29
25	PETERS, Alec f	۱	4-11	1-4	0-0	0	3	3	1	9	2	2	0	0	33
14	FERNANDEZ, Vashil	:	3-6	0-0	2-6	3	1	4	3	8	1	0	4	0	27
02	WALKER, Tevonn g	١	2-12	1-2	2-2	3	10	13	0	7	0	1	0	0	35
05	WALKER, Darien g	ı	3-8	0-3	0-0	2	5	7	1	6	0	1	0	0	24
03	JOSEPH, Max	ı	2-3	0-0	0-0	0	0	0	0	4	1	0	1	0	14
10	SKARA, David	I	1-2	0-0	0-0	0	2	2	3	2	1	4	0	0	22
23	ADEKOYA, Jubril	ı	1-5	0-0	2-2	1	0	1	4	4	0	1	0	1	16
	Team					4	0	4				2			
	Totals	T	20-58	2-10	8-12	14	25	39	14	50	5	12	5	2	200
		į.													

Green Bay 51 • 17-4, 6-1 HL Total 3-Ptr

::	Player		FG-FGA	FG-FGA	FT-FTA	Off	Def	Tot	PF	TP	Α	TO	Blk	Stl	Min
04	FOUSE, Jordan	f	3-9	0-3	1-2	3	3	6	1	7	2	1	1	1	32
34	MCKINNIE, Alfonzo	r	5-12	0-3	1-4	3	5	8	3	11	0	1	3	1	28
15	MAYS, Greg	:	4-4	0-0	1-2	1	3	4	4	9	0	0	3	0	20
12	LOVE, Carrington	او	3-8	1-4	0-1	1	3	4	3	7	2	3	1	1	38
24	SYKES, Keifer	9	4-17	1-3	2-2	1	1	2	1	11	6	2	0	1	36
01	KANTER, Kerem	ı	0-0	0-0	0-0	0	0	0	0	0	0	0	0	0	3
02	BOTZ, Turner	ı	0-0	0-0	0-0	0	0	0	0	0	0	0	0	0	7
23	FRANCIS, Daeshon	ı	0-0	0-0	0-0	1	1	2	1	0	0	1	0	0	12
45	LOWE, Kenneth	ı	3-4	0-0	0-0	0	1	1	1	6	1	3	0	0	24
	Team					1	7	8							
	Totals	П	22-54	2-13	5-11	11	24	35	14	51	11	11	8	4	200
3FG	% 1st Half: 1-7 14.3% 2r	nd	half: 1	26 34.6 -6 16.7 -3 0.0	% Gan	ne: 2 ne: ne:		15	.7% .4% .5%						Deadball ebounds 2,1

Officials: Kipp Kissinger, Glenn Mayborg, Kyle Ingram Technical fouls: Valparaiso-None. Green Bay-None. Attendance: 4916

Score by periods

Points VALPO YSU	In Paint 28 14	Off T/O 6 16	2nd Chance 4 15	Fast Break 6 4	Bench 21 13
			- 1 time. ged - 2 ti	nes.	

Officials: Brian O'Connell, Brent Hampton, Chris Beaver Technical fouls: Valparaiso-None. Youngstown State-None. Attendance: 1719

34 16 **50** 32 19 **51** Last FG - VALPO 2nd-01:56, GB 2nd-01:41. Largest lead - VALPO by 10 1st-11:22, GB by 4 2nd-14:05. VALPO led for 24:47. GB led for 14:11. Game was tied for 01:02

In Off 2nd Fast Paint T/O Chance Break Bench 32 12 6 4 10 32 8 4 10 6

Game #20 Saturday, Jan. 17, 2015 Valpo 66, Wright State 56

Official Basketball Box Score -- Game Totals -- Final Statistics Valparaiso vs Wright State 1/17/15 7:00 PM EST at Wright State Nutter Center

Va	lparaiso 66 • 17-3, 4-:	L H	L												
			Total	3-Ptr		Rel	oun	ds .							
::	Player		FG-FGA	FG-FGA	FT-FTA	Off	Def	Tot	PF	TP	Α	TO	Blk	Stl	Min
25	PETERS, Alec	f	2-8	1-3	6-8	2	5	7	0	11	1	0	1	0	34
14	FERNANDEZ, Vashil	С	6-8	0-0	2-4	1	8	9	4	14	0	0	2	0	34
01	NICKERSON, E. Victor	g	2-10	1-4	3-4	1	2	3	1	8	3	4	1	0	26
02	WALKER, Tevonn	g	3-7	0-1	5-7	2	3	5	3	11	1	5	0	2	32
05	WALKER, Darien	g	6-11	1-3	0-0	1	3	4	3	13	2	5	0	2	28
03	JOSEPH, Max		0-3	0-1	0-0	3	0	3	0	0	2	1	0	0	12
10	SKARA, David		1-3	0-0	0-0	1	6	7	0	2	1	2	0	0	23
23	ADEKOYA, Jubril		2-4	0-0	3-4	4	0	4	0	7	1	0	0	0	11
	Team					2	2	4				1			
	Totals		22-54	3-12	19-27	17	29	46	11	66	11	18	4	4	200
3FC	6 % 1st Half: 11-28 39.3% 6 % 1st Half: 1-6 16.7%	2nd		-6 33.3	% Gan		3-12	25	.7%						Deadball ebounds
F	「% 1st Half: 6-6 100.0	2nd	I half: 13	-21 61.9	9% Gan	ne: 1	9-27	70	.4%						3,1

Wright State 56 • 10-9, 2-3 HL

			Total	3-Ptr		Ret	oun	ds							
==	Player		FG-FGA	FG-FGA	FT-FTA	Off	Def	Tot	PF	TP	Α	TO	Blk	Stl	Min
15	GRIFFIN, Kendall	f	1-4	0-2	4-4	0	5	5	3	6	6	3	3	3	33
32	THOMASSON, Joe	f	2-10	1-6	0-0	1	6	7	4	5	3	3	1	3	32
14	KARENA, Michael	с	4-11	0-0	1-4	0	1	1	5	9	1	2	1	1	34
03	ARCENEAUX, Reggie	g	4-10	2-5	0-0	0	3	3	0	10	1	0	0	1	26
20	HOPKINS, Chrishawn	g	3-8	1-2	2-4	0	3	3	2	9	2	2	0	0	29
02	COLLIE, Daniel		0-0	0-0	0-0	0	0	0	0	0	0	0	0	0	1
05	MITCHELL, Justin		3-3	0-0	2-2	0	1	1	2	8	1	0	0	0	15
10	HOWELL, Mark		0-0	0-0	0-0	0	0	0	0	0	0	0	0	0	1
12	EVANS, Grant		2-4	2-4	0-0	0	0	0	2	6	0	0	0	0	2
13	BENZINGER, Grant		1-3	1-3	0-0	2	0	2	2	3	0	1	0	0	24
35	DAVIS, Roderick		0-0	0-0	0-0	0	0	0	1	0	0	0	0	0	3
	Team					2	1	3							
	Totals		20-53	7-22	9-14	5	20	25	21	56	14	11	5	8	200
3FC	6 % 1st Half: 3-9 33.3%	2nc		-29 37.9 13 30.8 -8 37.5	% Gan		0-53 7-22 9-14	31	.7% .8% .3%						Deadball bebounds 3

Officials: Jeff Spedoske, Larry Martin and James Hicks Technical fouls: Valparaiso-None. Wright State-None.

core by periods	1st	2nd	Total		In	Off	2nd	Fast
alparaiso	29	37	66	Points	Paint	T/0		Break
Wright State	27	29	56	VALPO WSU	32 18	15 12	18	4

Last FG - VALPO 2nd-01:29, WSU 2nd-00:23. Largest lead - VALPO by 11 1st-07:36, WSU by 4 2nd-13:27. VALPO led for 28:22. WSU led for 05:33. Game, was tied for 06:03.

Score tied - 5 times. Lead changed - 4 times

Game #23 Monday, Jan. 26, 2015 Valpo 73, Milwaukee 48

fficial Basketball Box Score -- Game Totals -- Final Statistics Milwaukee vs Valparaiso 01/26/15 7:05 p.m. at Valparaiso, Ind. (ARC)

Milwaukee 48 • 7-14 (2-5)

			Total	3-Ptr		Rel	boun	ıds													
::	Player		FG-FGA	FG-FGA	FT-FTA	Off	Def	Tot	PF	TP	Α	TO	Blk	Stl	Min						
23	PANOSKE, J.J.	f	2-9	0-3	0-0	1	5	6	2	4	0	2	0	1	27						
31	TIBY, Matt	f	5-11	0-4	5-5	1	4	5	4	15	0	1	0	1	31						
02	SPRINGS, Akeem	9	0-4	0-2	0-2	1	1	2	3	0	0	3	0	0	30						
13	JORDAN, Justin	9	4-8	1-2	2-3	0	0	0	1	11	0	1	0	0	30						
25	McWHORTER, Steve	g	5-8	0-1	2-4	0	3	3	3	12	5	3	0	2	36						
05	WICHMANN, Cody		0-3	0-3	2-2	0	0	0	0	2	0	1	0	0	14						
22	RICHARD, Evan		2-2	0-0	0-0	1	2	3	1	4	0	0	0	0	15						
30	LYLE, J.R.		0-1	0-1	0-0	2	0	2	0	0	1	1	0	1	6						
50	PRAHL, Brett		0-1	0-1	0-0	0	0	0	2	0	1	0	0	0	8						
52	PRAHL, Alex		0-0	0-0	0-0	0	0	0	0	0	0	0	0	0	3						
	Team					1	1	2													
	Totals		18-47	1-17	11-16	7	16	23	16	48	7	12	0	5	200						
									1 1 1 1 1 1 1 1 1 1 1 1 1 1 1 1 1 1 1 1												

FG % 1st Half: 6-21 28.6% 2nd half: 12-26 46.2% Game: 18-47 38.3% 3FG % 1st Half: 0-9 0.0% 2nd half: 1-8 12.5% Game: 1-17 5.9% FT % 1st Half: 4-7 57.1% 2nd half: 7-9 77.8% Game: 11-16 68.8%

Valparaiso 73 • 19-4 (6-2)

Va	lparaiso 73 • 19-4 (6-2	2)													
			Total	3-Ptr		Reb	oun	ds							
::	Player		FG-FGA	FG-FGA	FT-FTA	Off	Def	Tot	PF	TP	Α	TO	Blk	StI	Min
25	PETERS, Alec	f	10-14	2-4	2-2	2	4	6	1	24	2	1	0	0	24
14	FERNANDEZ, Vashil	с	3-9	0-0	0-1	1	2	3	4	6	0	2	2	1	28
01	NICKERSON, E. Victor	g	3-4	0-1	0-1	0	0	0	1	6	3	1	0	2	24
02	WALKER, Tevonn	g	3-5	2-2	2-2	2	1	3	1	10	1	1	0	3	26
05	WALKER, Darien	g	2-6	1-2	0-0	0	5	5	2	5	4	1	0	2	33
03	JOSEPH, Max		1-2	0-0	2-2	0	0	0	0	4	1	1	0	0	16
10	SKARA, David		4-5	1-1	5-5	0	3	3	5	14	1	1	0	0	20
22	DAVIDSON, Nick		0-1	0-0	0-0	0	0	0	0	0	0	0	0	0	6
23	ADEKOYA, Jubril		1-2	0-0	2-2	0	4	4	4	4	0	1	0	0	23
	Team					1	4	5							
	Totals		27-48	6-10	13-15	6	23	29	18	73	12	9	2	8	200
											Deadball bebound: 0				

Score by periods



Contact: AARON LEAVITT Aaron.Leavitt@valpo.edu

Office: 219.464.6953 Cell: 219.476.6680 www.valpoathletics.com Valpo Sports Media Relations Athletics-Recreation Center 1009 Union Street Valparaiso IN 46383

Game #24 Saturday, Jan. 31, 2015 **Valpo 70, UIC 65**

Official Basketball Box Score -- Game Totals -- Final Statistics Valparaiso vs UIC 1-31-15 2 p.m. CT at UIC Pavilion (Chicago)

Valparaiso 70 • 20-4, 7-2 HL

			rotai	3-Ptr		Rei	oour	as .							
22	Player	F	FG-FGA	FG-FGA	FT-FTA	Off	Def	Tot	PF	TP	Α	TO	Blk	Stl	Min
1	NICKERSON, E. Victor	f	4-6	0-0	2-2	0	2	2	4	10	3	2	0	0	26
25	PETERS, Alec	f	8-15	3-7	0-0	3	4	7	3	19	1	3	0	0	34
14	FERNANDEZ, Vashil	2	3-9	0-0	1-3	4	5	9	4	7	1	2	4	1	27
2	WALKER, Tevonn	9	3-7	1-1	7-9	1	3	4	3	14	1	1	0	3	30
5	WALKER, Darien	9	4-11	1-4	2-5	3	9	12	1	11	2	3	0	1	31
10	SKARA, David		1-3	0-2	1-2	1	1	2	2	3	4	1	2	1	20
23	ADEKOYA, Jubril		2-3	0-0	0-0	2	4	6	1	4	0	2	0	1	18
3	JOSEPH, Max		1-2	0-1	0-0	0	1	1	3	2	3	1	1	0	14
	Team					2	0	2							
	Totals	Τ:	26-56	5-15	13-21	16	29	45	21	70	15	15	7	7	200

FG % 1st Half: 16-29 55.2% 2nd half: 10-27 37.0% Game: 26-56 46.4% 3FG % 1st Half: 3-7 42.9% 2nd half: 2-8 25.0% Game: 5-15 33.3% FT % 1st Half: 4-4 10.0.0 2nd half: 9-17 52.9% Game: 13-21 61.9%

UIC 65 • 5-18, 1-7 HL

			IULai	3°PU		Re	DUUI	ius .							
==	Player		FG-FGA	FG-FGA	FT-FTA	Off	Def	Tot	PF	TP	Α	то	Blk	Stl	Min
20	McCLELLAN, Jason	f	2-9	0-6	2-4	1	5	6	3	6	1	0	3	1	27
33	FELLS, Ahman	f	11-13	6-7	0-0	0	4	4	3	28	3	0	0	2	38
11	BURNS, Paris	q	5-13	2-5	2-2	1	2	3	4	14	4	3	0	1	28
22	HARRIS, Jay	9	0-8	0-3	11-12	1	2	3	4	11	4	4	0	3	38
34	McGUIRE, Markese	g	0-3	0-0	2-2	1	1	2	3	2	2	1	0	0	29
1	WHITE, Marcus		0-0	0-0	0-0	0	0	0	0	0	0	0	0	0	5
10	BROWN, Marc		0-0	0-0	0-0	0	0	0	0	0	0	1	0	0	3
2	SNIDER, Gabe		1-2	0-1	0-0	1	0	1	1	2	0	0	0	0	13
21	ODIASE, Tai		1-1	0-0	0-3	0	1	1	1	2	0	0	2	0	10
4	WHITAKER, Lance		0-0	0-0	0-0	0	0	0	0	0	0	0	0	0	4
40	WIEGAND, Jake		0-3	0-0	0-0	0	1	1	0	0	0	0	0	0	5
	Team					2	3	5							
	Totals		20-52	8-22	17-23	7	19	26	19	65	14	9	5	7	200
3F0	G % 1st Half: 8-26 30.8% G % 1st Half: 4-11 36.4% F % 1st Half: 5-10 50.0%	2no	i half: 12 i half: 4 i half: 12	-11 36.4	1% Gan	ne: i ne:	8-22	36	.5% .4% .9%						Deadball tebounds 2

Officials: Steve Skiles, Larry Martin, Greg Langsdorf Technical fouls: Valparaiso-None. UIC-None. Attendance: 5731

Score by periods	1st	2nd	Total
Valparaiso	39	31	70
LITC	25	40	65

Last FG - VALPO 2nd-01:35, UIC 2nd-01:23. Largest lead - VALPO by 18 2nd-18:14, UIC by 3 1st-18:32. VALPO led for 37:21. UIC led for 00:59. Game was tied for 01:40

Points VALPO UIC	In Paint 38 18	Off T/O 12 17	2nd Chance 14 8	Fast Break 6 6	Bench 9 4
------------------------	-------------------------	------------------------	--------------------------	-------------------------	-----------------

Score tied - 1 time. Lead changed - 1 time.

Game #27 Friday, Feb. 13, 2015 Valpo 63, Green Bay 59

fficial Basketball Box Score -- Game Totals -- Final Statistics Green Bay vs Valparaiso 02/13/15 6:00 p.m. at Valparaiso, Ind. (ARC)

Green Bay 59 • 20-6 (9-3)

			Total	3-Ptr		Reb	oun	ds							
::	Player		FG-FGA	FG-FGA	FT-FTA	Off	Def	Tot	PF	TP	Α	TO	Blk	Stl	Min
04	FOUSE, Jordan	f	3-8	0-1	5-6	2	6	8	5	11	1	3	1	2	34
15	MAYS, Greg	f	3-9	0-2	4-5	0	2	2	3	10	4	0	5	2	35
34	MCKINNIE, Alfonzo	f	4-8	1-2	1-2	4	2	6	5	10	0	2	2	1	31
12	LOVE, Carrington	g	4-10	2-6	5-7	1	3	4	1	15	3	2	1	3	38
24	SYKES, Keifer	9	2-13	1-2	2-5	2	1	3	2	7	2	3	1	1	30
01	KANTER, Kerem		0-0	0-0	0-0	0	0	0	0	0	0	0	0	0	0+
02	BOTZ, Turner		0-1	0-1	0-0	0	0	0	1	0	0	1	0	0	4
03	SMALL, Khalil		0-0	0-0	0-0	1	0	1	0	0	0	0	0	0	0+
23	FRANCIS, Daeshon		1-3	1-1	3-4	0	2	2	5	6	2	0	0	0	18
45	LOWE, Kenneth		0-0	0-0	0-0	0	0	0	1	0	0	1	1	0	10
	Team					1	3	4							
	Totals		17-52	5-15	20-29	11	19	30	23	59	12	12	11	9	200
3FC	6 % 1st Half: 2-4 50.0%	2nc		28 32.1 11 27.3 -22 68.2	1% Gan	ne: 1 ne: ! ne: 2	5-15	33	.7% .3% .0%						Deadba eboun: 4

Valparaiso 63 • 23-4 (10-2)

			Total	3-Ptr		Rel	oour	ıds							
**	Player		FG-FGA	FG-FGA	FT-FTA	Off	Def	Tot	PF	TP	Α	TO	Blk	Stl	Min
25	PETERS, Alec	f	3-12	0-3	6-8	3	7	10	2	12	2	2	1	0	36
14	FERNANDEZ, Vashil	С	1-4	0-0	1-2	2	6	8	4	3	2	1	3	0	16
01	NICKERSON, E. Victor	g	2-5	1-1	4-7	1	4	5	2	9	0	5	0	1	22
02	WALKER, Tevonn	g	7-12	2-2	4-4	1	4	5	4	20	1	4	0	1	31
05	WALKER, Darien	g	1-7	1-1	2-2	2	1	3	3	5	0	4	1	0	26
03	JOSEPH, Max		1-3	0-0	0-0	0	0	0	5	2	1	0	0	0	14
10	SKARA, David		2-6	0-0	0-0	1	2	3	1	4	3	0	0	2	27
23	ADEKOYA, Jubril		2-2	0-0	4-8	1	3	4	1	8	1	1	1	0	28
	Team					5	2	7				1			
	Totals		19-51	4-7	21-31	16	29	45	22	63	10	18	6	4	200
	Totals		110 01	7 /	121 31	10	2,	73		05	10	10		7	200

Officials: Pat Adams, Chris Beaver, Paul Szelc Technical fouls: Green Bay-None. Valparaiso-None. Attendance: 4920

Green Bay 23 36 59
Valparaiso 29 34 63

FG % 1st Half: 10-21 47.6% 2nd half: 9-30 30.0% Game: 19-51 37.3% 3FG % 1st Half: 3-4 75.0% 2nd half: 1-3 33.3% Game: 4-7 57.1% FT % 1st Half: 6-8 75.0% 2nd half: 15-23 65.2% Game: 21-31 67.7%

Valpo 78, Detroit 70 Official Basketball Box Score -- Game Totals -- Final Statistics Detroit vs Valparaiso 02/04/15 7:05 p.m. at Valparaiso, Ind. (ARC) Detroit 70 • 11-14 (4-6)

Game #25

Wednesday, Feb. 4, 2015

			Total	3-Ptr		Rel	ooun	ıds							
==	Player		FG-FGA	FG-FGA	FT-FTA	Off	Def	Tot	PF	TP	Α	TO	Blk	Stl	Min
02	HOWARD JR., Juwan	f	6-11	4-5	3-4	3	1	4	0	19	3	3	0	1	36
14	KANE, Youssoupha	f	1-3	0-0	0-0	1	0	1	1	2	1	1	0	0	17
35	BASS, Paris	f	5-12	3-5	1-2	1	4	5	5	14	2	5	1	1	25
01	WILSON, Anton	g	3-9	2-8	0-0	1	4	5	3	8	4	1	0	2	33
05	GRANT, Matthew	g	0-1	0-0	2-2	0	4	4	3	2	0	1	0	2	13
00	JENKINS, Chris		4-7	0-1	5-6	1	2	3	4	13	1	1	0	2	20
11	WILLIAMS, Jarod		0-1	0-0	0-0	0	0	0	0	0	0	0	0	1	6
12	KEARNEY, Brandan		2-9	1-4	1-2	2	1	3	3	6	3	2	0	2	29
21	HOGAN, Jaleel		1-1	0-0	4-6	1	1	2	4	6	0	3	0	0	10
23	BRUNDIDGE, Carlton		0-3	0-0	0-0	0	1	1	0	0	1	0	0	2	6
32	ACKERMAN, Patrick		0-1	0-0	0-0	0	1	1	1	0	0	0	0	0	5
	Team					2	1	3							
	Totals		22-58	10-23	16-22	12	20	32	24	70	15	17	1	13	200

FG % 1st Half: 9-32 28.1% 2nd half: 13-26 50.0% Game: 22-58 37.9% 3FG % 1st Half: 7-13 53.8% 2nd half: 3-10 30.0% Game: 10-23 43.5% FT % 1st Half: 0-0 0.0% 2nd half: 16-22 72.7% Game: 16-22 72.7%

Valparaiso 78 • 21-4 (8-2)

			. Iotai	J-F (I		IVE:	ooui	ius ,							
**	Player		FG-FGA	FG-FGA	FT-FTA	Off	Def	Tot	PF	TP	Α	TO	Blk	Stl	Min
25	PETERS, Alec	f	4-7	2-4	2-2	2	8	10	1	12	4	4	0	2	34
14	FERNANDEZ, Vashil	с	2-3	0-0	1-6	0	6	6	4	5	0	0	3	0	33
01	NICKERSON, E. Victor	g	2-5	1-2	2-3	0	2	2	4	7	3	6	1	1	24
02	WALKER, Tevonn	g	7-13	0-2	5-6	1	3	4	2	19	2	0	0	0	32
05	WALKER, Darien	g	7-13	3-7	4-7	0	3	3	4	21	1	5	1	0	32
03	JOSEPH, Max		1-1	0-0	2-3	1	1	2	0	4	1	1	0	0	16
10	SKARA, David		2-3	0-0	0-0	2	0	2	0	4	4	2	0	3	17
23	ADEKOYA, Jubril		1-1	0-0	4-4	1	1	2	4	6	0	2	0	1	12
	Team					0	2	2							
	Totals		26-46	6-15	20-31	7	26	33	19	78	15	20	5	7	200
3FC	3 % 1st Half: 3-9 33.3%	2nd	i half: 15 i half: 3 i half: 14	-6 50.0	1% Gan	ne: 2 ne: ne: 2	6-15	40	.0%						Deadball tebounds 4,1

Officials: Peter Juzenas, Archibald Whaley, William Jacobson Technical fouls: Detroit-None. Valparaiso-None.

Score by periods	1st	2nd	Total
Detroit	25	45	70
	21	47	70

Last FG - DETROIT 2nd-00:05, VALPO 2nd-00:32. Largest lead - DETROIT by 4 2nd-14:27, VALPO by 10 2nd-00:41. DETROIT led for 05:41. VALPO led for 31:46. Game was tied for 02:33

Game #28 Sunday, Feb. 15, 2015 Valpo 62, Milwaukee 55

Official Basketball Box Score -- Game Totals -- Final Statistics Valparaiso vs Milwaukee 02/15/15 1:00 p.m. at UWM Panther Arena - Milwaukee, Wis.

Valparaiso 62 • 23-4 (10-2)

			Total	3-Ptr		Rel	bour	ıds ˌ							
**	Player		FG-FGA	FG-FGA	FT-FTA	Off	Def	Tot	PF	TP	Α	TO	Blk	Stl	Min
25	PETERS, Alec	f	5-9	4-6	1-2	0	8	8	1	15	3	0	1	1	35
14	FERNANDEZ, Vashil		1-6	0-0	0-0	2	4	6	2	2	0	1	2	0	27
01	NICKERSON, E. Victor	9	2-3	0-0	1-2	0	2	2	1	5	1	1	0	2	21
02	WALKER, Tevonn	9	6-16	0-4	0-0	5	1	6	2	12	3	1	0	4	35
05	WALKER, Darien	9	6-9	3-4	3-4	1	3	4	2	18	1	2	0	1	29
00	CARTER, Keith		1-3	0-2	0-0	0	1	1	0	2	3	0	0	0	12
03	JOSEPH, Max		0-0	0-0	2-3	0	0	0	0	2	0	2	0	0	8
10	SKARA, David		1-3	0-1	2-2	0	1	1	0	4	2	1	0	1	16
23	ADEKOYA, Jubril		1-3	0-0	0-0	0	1	1	3	2	0	1	0	0	17
	Team					0	2	2				1			
	Totals	1	23-52	7-17	9-13	8	23	31	11	62	13	10	3	9	200
3FG	% 1st Half: 4-10 40.0% 2	nd		-23 65.2 -7 42.9 -8 75.0	1% Gan	ne: I		41	.2% .2% .2%						Deadball Sebounds 3

Milwaukee 55 • 10-16 (5-7)

			Total	3-Ptr		Rel	bour	nds .							
**	Player		FG-FGA	FG-FGA	FT-FTA	Off	Def	Tot	PF	TP	Α	TO	Blk	Stl	Min
23	PANOSKE, J.J.	f	4-7	2-5	0-0	0	0	0	0	10	1	2	2	1	19
31	TIBY, Matt	r	3-11	1-2	7-8	0	8	8	1	14	3	3	2	0	40
02	SPRINGS, Akeem	او	4-12	1-7	0-0	2	4	6	2	9	2	1	1	1	40
13	JORDAN, Justin	,	0-3	0-2	0-0	0	4	4	0	0	1	2	0	0	27
25	McWHORTER, Steve	او	6-10	2-3	0-0	1	2	3	4	14	4	2	0	3	36
05	WICHMANN, Cody	ı	2-2	2-2	0-0	1	0	1	3	6	0	2	1	0	18
21	STUDER, Dan	1	0-0	0-0	0-0	1	0	1	1	0	0	2	0	0	3
30	LYLE, J.R.	ı	0-2	0-1	2-3	0	1	1	2	2	0	1	0	1	17
	Team					1	3	4							
	Totals	П	19-47	8-22	9-11	6	22	28	13	55	11	15	6	6	200
	07 1-6 Helfs 10 20 E0 007 3		halfe O	סיים מיים	o Com		0 4								

FG % 1st Half: 10-20 50.0% 2nd half: 9-27 33.3% Game: 19-47 40.4% 3FG % 1st Half: 2-7 28.6% 2nd half: 6-15 40.0% Game: 8-22 36.4% FT % 1st Half: 6-6 100.0 2nd half: 3-5 60.0% Game: 9-11 81.8% Officials: Jeff Spedoske, Matthew Potter, Mike Brya Technical fouls: Valparaiso-WALKER, Tevonn. Milwaukee-None. Attendance: 3375

Score by periods	1st	2nd	Total
Valparaiso	23	39	62
Milwaukee	28	27	55

Last FG - VALPO 2nd-00:18, UWM 2nd-00:12. Largest lead - VALPO by 9 2nd-00:18, UWM by 8 1st-05:44. VALPO led for 09:29, UWM led for 26:18. Game was tied for 04:13.

Score tied - 2 times. Lead changed - 2 times.

Game #26 Sunday, Feb. 8, 2015 Valpo 82, Oakland 76

Official Basketball Box Score -- Game Totals -- Final Statistics Oakland vs Valparaiso 02/08/15 2:00 p.m. at Valparaiso, Ind. (ARC)

Oakland 76 • 12-13 (7-3)

		Total	3-Ptr		Ret	oun	ıds							
**	Player	FG-FGA	FG-FGA	FT-FTA	Off	Def	Tot	PF	TP	Α	TO	Blk	Stl	Min
02	WILLIAMS, Dante f	2-8	1-6	0-0	0	2	2	4	5	3	0	0	0	40
04	HAYES, Jalen f	6-14	3-4	6-9	1	5	6	3	21	1	2	0	4	39
23	MCCUNE, Tommie f	0-2	0-0	0-0	0	0	0	2	0	0	0	0	0	7
42	PETROS, Corey c	7-13	0-0	2-4	8	3	11	4	16	3	2	0	1	35
20	FELDER, Kahlil g	8-18	1-6	3-4	2	2	4	3	20	7	3	0	4	40
00	HILL, Ralph	0-0	0-0	0-0	0	0	0	0	0	0	0	0	0	4
10	HOOPER, Max	0-0	0-0	0-0	0	0	0	0	0	0	0	0	0	2
11	DANIELS, Nick	4-6	4-6	2-2	1	1	2	3	14	1	1	0	1	33
	Team				4	2	6							
	Totals	27-61	9-22	13-19	16	15	31	19	76	15	8	0	10	200

Valparaiso 82 • 22-4 (9-2)

			Total	3-Ptr		Rel	ooun	ds							
**	Player		FG-FGA	FG-FGA	FT-FTA	Off	Def	Tot	PF	TP	Α	TO	Blk	Stl	Min
25	PETERS, Alec	f	3-4	1-1	4-4	3	6	9	2	11	1	2	1	2	34
14	FERNANDEZ, Vashil	С	5-5	0-0	1-2	2	5	7	3	11	0	1	2	0	34
01	NICKERSON, E. Victor	g	7-11	1-3	1-4	0	0	0	1	16	3	1	0	1	28
02	WALKER, Tevonn	g	4-7	0-1	4-4	0	0	0	2	12	3	2	0	2	26
05	WALKER, Darien	9	5-13	2-5	1-1	1	4	5	2	13	1	1	0	1	24
03	JOSEPH, Max		1-1	0-0	0-0	0	0	0	0	2	2	1	0	0	11
10	SKARA, David		4-8	2-4	4-4	0	1	1	2	14	3	3	0	1	29
23	ADEKOYA, Jubril		1-3	0-1	1-2	1	6	7	2	3	1	1	1	0	14
	Team					3	1	4							
	Totals		30-52	6-15	16-21	10	23	33	14	82	14	12	4	7	200

FG % 1st Half: 16-27 59.3% 2nd half: 14-25 56.0% Game: 30-52 57.7% 3FG % 1st Half: 4-8 50.0% 2nd half: 2-7 28.6% Game: 6-15 40.0% FT% 1st Half: 5-7 71.4% 2nd half: 11-14 78.6% Game: 16-21 76.2%

Score by periods	1st	2nd	Total
Oakland	35	41	76
Valnaraiso	41	41	82

Game #29

Saturday, Feb. 21, 2015 Valpo 55, Wright State 48

fficial Basketball Box Score -- Game Totals -- Final Statistics Wright State vs Valparaiso 02/21/15 7:05 p.m. at Valparaiso, Ind. (ARC)

Wright State 48 • 11-17 (3-11)

			Total	3-Ptr		Rel	oun	ds .							
**	Player		FG-FGA	FG-FGA	FT-FTA	Off	Def	Tot	PF	TP	Α	TO	Blk	Stl	Min
14	KARENA, Michael	С	5-9	0-0	0-0	5	2	7	1	10	1	3	0	2	35
03	ARCENEAUX, Reggie	g	2-6	0-2	0-0	0	1	1	5	4	0	0	0	0	32
05	MITCHELL, Justin	g	0-1	0-0	0-0	1	1	2	2	0	1	1	0	0	9
13	BENZINGER, Grant	g	4-9	0-3	3-5	0	2	2	2	11	0	1	2	2	39
20	HOPKINS, Chrishawn	g	4-11	1-4	2-2	0	2	2	1	11	1	2	0	0	31
10	HOWELL, Mark		2-5	0-2	2-2	0	1	1	2	6	3	1	0	1	17
32	THOMASSON, Joe		3-9	0-3	0-1	2	5	7	2	6	3	2	2	0	31
35	DAVIS, Roderick		0-1	0-0	0-0	0	1	1	1	0	0	1	0	0	6
	Team					0	2	2							
	Totals		20-51	1-14	7-10	8	17	25	16	48	9	11	4	5	200

FG % 1st Half: 11-25 44.0% 2nd half: 9-26 34.6% Game: 20-51 39.2% 3FG % 1st Half: 1-6 16.7% 2nd half: 0-8 0.0% Game: 1-14 7.1% FT % 1st Half: 1-2 50.0% 2nd half: 6-8 75.0% Game: 7-10 70.0%

Valparaiso 55 • 25-4 (12-2) Total 3-Ptr

Min
36
3
21
22
29
19
29
17
24
1 200
4

FG % 1st Half: 10-22 45.5% 2nd half: 11-27 40.7% Game: 21-49 42.9% Ist Half: 3-8 37.5% 2nd half: 3-8 37.5% Game: 6-16 37.5% FT % 1st Half: 0-0 0.0% 2nd half: 7-12 58.3% Game: 7-12 58.3%



Men's Basketball Game Notes

Contact: AARON LEAVITT Aaron.Leavitt@valpo.edu

Office: 219.464.6953 Cell: 219.476.6680 www.valpoathletics.com

Valpo Sports Media Relations Athletics-Recreation Center 1009 Union Street Valparaiso IN 46383

Game #30 Wednesday, Feb. 25, 2015 Detroit 63, Valpo 60

Official Basketball Box Score -- Game Totals -- Final Statistics Valparaiso vs Detroit 02/25/15 7:00 PM at Detroit, Mich. (Calihan Hall)

			Total	3-Ptr		Rel	bour	ıds							
::	Player		FG-FGA	FG-FGA	FT-FTA	Off	Def	Tot	PF	TP	Α	то	Blk	Stl	Min
1	NICKERSON, E. Victor	f	0-2	0-1	2-2	0	0	0	2	2	2	0	0	1	18
15	PETERS, Alec	f	3-11	3-7	4-6	3	8	11	2	13	1	3	0	1	37
4	FERNANDEZ, Vashil	с	1-3	0-0	0-0	2	0	2	4	2	0	3	4	0	22
12	WALKER, Tevonn	g	1-5	1-3	2-2	0	4	4	3	5	3	0	0	0	32
15	WALKER, Darien	g	6-15	3-5	6-6	2	3	5	1	21	2	0	0	0	34
00	CARTER, Keith		2-5	1-3	1-2	0	0	0	1	6	2	1	0	1	19
13	JOSEPH, Max		0-0	0-0	0-0	0	0	0	0	0	0	0	0	0	3
10	SKARA, David		2-4	0-1	1-2	1	2	3	1	5	1	2	0	0	15
13	ADEKOYA, Jubril		1-1	0-0	4-4	4	2	6	4	6	0	1	1	0	20
	Team					1	1	2							
_	Totals		16-46	8-20	20-24	13	20	33	18	60	11	10	5	3	200

FG % 1st Half: 9-24 37.5% 2nd half: 7-22 31.8% Game: 16-46 34.8% 3FG % 1st Half: 5-12 41.7% 2nd half: 3-8 37.5% Game: 8-20 40.0% FT % 1st Half: 10-12 83.3% 2nd half: 10-12 83.3% Game: 20-24 83.3%

Dotroit 62	14.17	7 0 HI	

			Total	3-Ptr		Re	oour	ıds							
**	Player		FG-FGA	FG-FGA	FT-FTA	Off	Def	Tot	PF	TP	Α	TO	Blk	Stl	Min
02	HOWARD JR., Juwan	f	2-10	1-3	3-3	0	2	2	3	8	3	2	1	0	32
14	KANE, Youssoupha	f	0-1	0-0	0-0	2	1	3	1	0	0	3	0	1	9
11	WILLIAMS, Jarod	g	3-6	0-1	2-6	4	1	5	2	8	2	0	0	0	21
12	KEARNEY, Brandan	g	5-8	2-2	2-2	0	0	0	3	14	0	0	0	1	24
35	BASS, Paris	g	3-5	0-0	0-0	1	3	4	2	6	3	2	2	3	28
00	JENKINS, Chris		3-7	1-2	0-1	1	1	2	2	7	1	0	1	0	15
01	WILSON, Anton		3-4	2-2	0-0	2	3	5	2	8	3	2	0	0	16
05	GRANT, Matthew		0-1	0-0	0-0	0	0	0	1	0	2	0	0	0	14
21	HOGAN, Jaleel		4-9	0-0	2-3	4	5	9	2	10	2	1	0	0	25
23	BRUNDIDGE, Carlton		0-2	0-1	0-0	0	0	0	0	0	0	0	0	0	10
32	ACKERMAN, Patrick		1-2	0-0	0-0	0	1	1	0	2	0	0	1	0	6
	Team					0	1	1				1			
	Totals		24-55	6-11	9-15	14	18	32	18	63	16	11	5	5	200

FG % 1st Half: 13-30 43.3% 2nd half: 11-25 44.0% Game: 24-55 43.6% 3FG % 1st Half: 4-8 50.0% 2nd half: 2-3 66.7% Game: 6-11 54.5% FT % 1st Half: 2-4 60.0% 2nd half: 7-11 63.6% Game: 9-15 60.0% Code half: 7-10 63.6% Code ha

Score by periods	1st	2nd	Total
Valparaiso	33	27	60
Detroit	32	31	63

Last FG - VALPO 2nd-01:25, DETROIT 2nd-01:51. Largest lead - VALPO by 7 1st-02:56, DETROIT by 3 1st-10:50. VALPO led for 26:29. DETROIT led for 08:15. Game was tied for 05:16.

Score tied - 8 times. Lead changed - 15 times.

2014-15 Valparaiso Basketball Valparaiso Combined Team Statistics (as of Feb 25, 2015) All games

RECORD:	OVERALL	HOME	AWAY	NEUTRAL
ALL GAMES	25-5	13-1	7-4	5-0
CONFERENCE	12-3	8-0	4-3	0-0
NON-CONFERENCE	13-2	5-1	3-1	5-0

					Total		3-Poir	nt	F-Thro	w		Rebounds		Rebounds									
##	Player	gp-gs	min	avg	fg-fga	fg%	3fg-fga	3fg%	ft-fta	ft%	off	def	tot	avg	pf	dq	а	to	blk	stl	pts	avg	
25	PETERS, Alec	30-30	889	29.6	175-355	.493	73-157	.465	83-101	.822	56	150	206	6.9	56	0	39	44	9	22	506	16.9	
05	WALKER, Darien	30-25	818	27.3	118-295	.400	48-128	.375	46-72	.639	26	106	132	4.4	47	0	55	52	9	23	330	11.0	
02	WALKER, Tevonn	30-29	840	28.0	110-253	.435	22-73	.301	80-110	.727	36	72	108	3.6	60	0	56	47	3	37	322	10.7	
00	CARTER, Keith	20-17	544	27.2	70-142	.493	28-71	.394	14-23	.609	11	59	70	3.5	38	2	72	36	4	26	182	9.1	
14	FERNANDEZ, Vashil	30-28	738	24.6	82-141	.582	0-0	.000	41-78	.526	71	107	178	5.9	83	2	11	30	88	14	205	6.8	
01	NICKERSON, E. Victor	29-13	530	18.3	60-142	.423	9-33	.273	49-71	.690	17	47	64	2.2	50	0	57	60	5	18	178	6.1	
10	SKARA, David	30-1	601	20.0	60-126	.476	12-41	.293	33-39	.846	28	74	102	3.4	58	4	54	45	9	17	165	5.5	
23	ADEKOYA, Jubril	28-4	564	20.1	52-106	.491	1-3	.333	34-59	.576	43	79	122	4.4	67	0	21	25	8	15	139	5.0	
32	CHADWICK, David	11-2	105	9.5	11-24	.458	3-10	.300	3-10	.300	4	11	15	1.4	8	0	2	5	4	0	28	2.5	
22	DAVIDSON, Nick	14-1	94	6.7	8-22	.364	6-14	.429	6-6	1.000	3	5	8	0.6	3	0	6	6	0	3	28	2.0	
03	JOSEPH, Max	26-0	302	11.6	16-37	.432	4-12	.333	15-26	.577	9	19	28	1.1	30	1	30	27	3	8	51	2.0	
	Team										55	61	116		1			9					
	Total	30	6025		762-1643	.464	206-542	.380	404-595	.679	359	790	1149	38.3	501	9	403	386	142	183	2134	71.1	
	Opponents	30	6025		614-1607	.382	206-615	.335	370-524	.706	283	622	905	30.2	543	-	351	374	99	203	1804	60.1	

TEAM STATISTICS	VALPO	OPP		Date	Opponent		Score	Att.
SCORING	2134	1804	_	11/14/14	EAST TENNESSEE STATE	W	90-76	2912
Points per game	71.1	60.1		11/16/14	at Missouri	L	41-56	5369
Scoring margin	+11.0	-		11/19/14	IU SOUTH BEND	W	91-55	2051
FIELD GOALS-ATT	762-1643	614-1607		11/21/14	vs Arkansas Pine Bluff	W	59-46	0
Field goal pct	.464	.382		11/23/14	vs Maine	W	93-70	0
3 POINT FG-ATT	206-542	206-615		11/28/14	vs Drake	W	66-46	0
3-point FG pct	.380	.335		11/29/14	vs Murray State	W	93-58	0
3-pt FG made per game	6.9	6.9		11/30/14	vs Portland	W	70-55	239
FREE THROWS-ATT	404-595	370-524		12/03/14	at Eastern Kentucky	W	72-66	2600
Free throw pct	.679	.706		12/06/14	NEW MEXICO	L	46-63	4227
F-Throws made per game	13.5	12.3		12/10/14	TRINITY INTERNATIONAL	W	79-54	1044
REBOUNDS	1149	905		12/13/14	BALL STATE	W	65-62	3188
Rebounds per game	38.3	30.2		12/20/14	at IPFW	W	75-72	1249
Rebounding margin	+8.1	-		12/21/14	GOSHEN	W	82-55	1014
ASSISTS	403	351		12/29/14	at James Madison	W	79-52	2757
Assists per game	13.4	11.7	*	01/02/15	at Oakland	Lot	75-89	2873
TURNOVERS	386	374	*	01/04/15	YOUNGSTOWN STATE	W	79-64	1988
Turnovers per game	12.9	12.5	*	01/08/15	UIC	W	85-56	1863
Turnover margin	-0.4	-	*	01/10/15	CLEVELAND STATE	W	58-56	4155
Assist/turnover ratio	1.0	0.9	*	1/17/15	at Wright State	W	66-56	7664
STEALS	183	203	*	1/20/15	at Youngstown State	W	77-62	1719
Steals per game	6.1	6.8	*	1/23/15	at Green Bay	L	50-51	4916
BLOCKS	142	99	*	01/26/15	MILWAUKEÉ	W	73-48	2137
Blocks per game	4.7	3.3	*	1-31-15	at UIC	W	70-65	5731
ATTENDANCE	40721	40347	*	02/04/15	DETROIT	W	78-70	1905
Home games-Avg/Game	14-2909	11-3646	*	02/08/15	OAKLAND	W	82-76	4267
Neutral site-Avg/Game	-	5-48	*	02/13/15	GREEN BAY	W	63-59	4920
			*	02/15/15	at Milwaukee	W	62-55	3375
		<u>Γotals</u>	*	02/21/15	WRIGHT STATE	W	55-48	5050
Valparaiso 105		2134	*	02/25/15	at Detroit	L	60-63	1855
Opponents 84	15 941 18	1804						
				04				

^{* -} Conference game

2014-15 Valparaiso Basketball Valparaiso Combined Team Statistics (as of Feb 25, 2015) Conference games

RECORD:	OVERALL	HOME	AWAY	NEUTRAL
ALL GAMES	12-3	8-0	4-3	0-0
CONFERENCE	12-3	8-0	4-3	0-0
NON-CONFERENCE	0-0	0-0	0-0	0-0

					Total		3-Poi	nt	F-Thro	w		Rebounds										
##	Player	gp-gs	min	avg	fg-fga	fg%	3fg-fga	3fg%	ft-fta	ft%	off	def	tot	avg	pf	dq	а	to	blk	stl	pts	avg
25	PETERS, Alec	15-15	493	32.9	75-168	.446	29-70	.414	42-52	.808	33	84	117	7.8	27	0	25	23	4	10	221	14.7
05	WALKER, Darien	15-14	432	28.8	63-155	.406	23-62	.371	35-47	.745	15	56	71	4.7	28	0	29	29	5	12	184	12.3
02	WALKER, Tevonn	15-15	463	30.9	60-134	.448	12-30	.400	41-53	.774	20	40	60	4.0	35	0	25	23	0	19	173	11.5
00	CARTER, Keith	5-2	118	23.6	19-43	.442	9-26	.346	3-4	.750	4	11	15	3.0	8	1	14	5	0	1	50	10.0
14	FERNANDEZ, Vashil	15-15	403	26.9	47-84	.560	0-0	.000	15-37	.405	30	56	86	5.7	48	1	8	14	39	4	109	7.3
01	NICKERSON, E. Victor	15-13	339	22.6	36-90	.400	6-20	.300	25-42	.595	5	28	33	2.2	29	0	32	37	4	12	103	6.9
23	ADEKOYA, Jubril	15-0	288	19.2	32-52	.615	1-2	.500	22-32	.688	23	46	69	4.6	37	0	10	16	4	8	87	5.8
10	SKARA, David	15-0	289	19.3	24-55	.436	3-16	.188	17-19	.895	10	34	44	2.9	27	2	27	27	2	10	68	4.5
03	JOSEPH, Max	14-0	177	12.6	11-20	.550	3-6	.500	9-12	.750	4	9	13	0.9	16	1	20	11	3	0	34	2.4
22	DAVIDSON, Nick	5-0	20	4.0	1-3	.333	0-1	.000	2-2	1.000	0	0	0	0.0	1	0	1	1	0	0	4	0.8
32	CHADWICK, David	1-1	3	3.0	0-1	.000	0-1	.000	0-0	.000	0	0	0	0.0	0	0	0	1	0	0	0	0.0
	Team										36	31	67		1			7				
	Total	15	3025		368-805	.457	86-234	.368	211-300	.703	180	395	575	38.3	257	5	191	194	61	76	1033	68.9
	Opponents	15	3025		313-811	.386	93-287	.324	199-293	.679	148	304	452	30.1	269	-	185	158	59	99	918	61.2
	Орропена	10	3023		010-011	.000	30-201	.027	100-200	.073	170	JU T	TJL	50.1	200		100	100	00	99	310	01.2

TEAM STATISTICS	VALPO	OPP
SCORING	1033	918
Points per game	68.9	61.2
Scoring margin	+7.7	-
FIELD GOALS-ATT	368-805	313-811
Field goal pct	.457	.386
3 POINT FG-ATT	86-234	93-287
3-point FG pct	.368	.324
3-pt FG made per game	5.7	6.2
FREE THROWS-ATT	211-300	199-293
Free throw pct	.703	.679
F-Throws made per game	14.1	13.3
REBOUNDS	575	452
Rebounds per game	38.3	30.1
Rebounding margin	+8.2	-
ASSISTS	191	185
Assists per game	12.7	12.3
TURNOVERS	194	158
Turnovers per game	12.9	10.5
Turnover margin	-2.4	-
Assist/turnover ratio	1.0	1.2
STEALS	76	99
Steals per game	5.1	6.6
BLOCKS	61	59
Blocks per game	4.1	3.9
ATTENDANČE	26285	28133
Home games-Avg/Game	8-3286	7-4019
Neutral site-Avg/Game	-	0-0

Score by Periods	1st	2nd	OT	Totals
Valparaiso	499	530	4	1033
Opponents	420	480	18	918

	Date	Opponent		Score	Att.
*	01/02/15	at Oakland	Lot	75-89	2873
*	01/04/15	YOUNGSTOWN STATE	W	79-64	1988
*	01/08/15	UIC	W	85-56	1863
*	01/10/15	CLEVELAND STATE	W	58-56	4155
*	1/17/15	at Wright State	W	66-56	7664
*	1/20/15	at Youngstown State	W	77-62	1719
*	1/23/15	at Green Bay	L	50-51	4916
*	01/26/15	MILWAUKEE	W	73-48	2137
*	1-31-15	at UIC	W	70-65	5731
*	02/04/15	DETROIT	W	78-70	1905
*	02/08/15	OAKLAND	W	82-76	4267
*	02/13/15	GREEN BAY	W	63-59	4920
*	02/15/15	at Milwaukee	W	62-55	3375
*	02/21/15	WRIGHT STATE	W	55-48	5050
*	02/25/15	at Detroit	L	60-63	1855

^{* -} Conference game

2014-15 Valparaiso Basketball Valparaiso Team Game-by-Game (as of Feb 26, 2015) All games

TEAM STATISTICS

				Total	- 1	3-Point	ers	Free thre	ows		Rebou	ınds	- 1							
Opponent	Date	Score		fg-fga	pct	3fg-fga	pct	ft-fta	pct	off	def	tot	avg	pf	а	t/o	blk	stl	pts	avg
EAST TENNESSEE STAT	11/14/14	90-76	W	26-52	.500	10-18	.556	28-43	.651	9	33	42	42.0	17	12	13	6	5	90	90.0
at Missouri	11/16/14	41-56	L	15-46	.326	4-18	.222	7-12	.583	6	22	28	35.0	18	8	14	4	3	41	65.5
IU SOUTH BEND	11/19/14	91-55	W	35-64	.547	10-24	.417	11-20	.550	18	32	50	40.0	15	21	18	6	9	91	74.0
vs Arkansas Pine Bluff	11/21/14	59-46	W	23-49	.469	5-19	.263	8-14	.571	18	19	37	39.2	17	11	17	5	5	59	70.2
vs Maine	11/23/14	93-70	W	32-60	.533	12-21	.571	17-26	.654	12	24	36	38.6	19	16	19	9	14	93	74.8
vs Drake	11/28/14	66-46	W	24-55	.436	7-21	.333	11-17	.647	13	20	33	37.7	17	12	4	3	6	66	73.3
vs Murray State	11/29/14	93-58	W	31-52	.596	11-20	.550	20-27	.741	9	26	35	37.3	15	16	14	3	10	93	76.1
vs Portland	11/30/14	70-55	W	29-58	.500	7-19	.368	5-8	.625	15	23	38	37.4	15	9	12	4	5	70	75.4
at Eastern Kentucky	12/03/14	72-66	W	25-51	.490	11-21	.524	11-15	.733	10	29	39	37.6	15	19	16	3	3	72	75.0
NEW MEXICO	12/06/14	46-63	L	16-53	.302	3-22	.136	11-16	.688	7	21	28	36.6	19	8	10	1	7	46	72.1
TRINITY INTERNATIONAL	. 12/10/14	79-54	W	31-60	.517	2-13	.154	15-22	.682	14	30	44	37.3	13	16	12	10	11	79	72.7
BALL STATE	12/13/14	65-62	W	21-58	.362	7-24	.292	16-26	.615	11	28	39	37.4	15	11	5	3	7	65	72.1
at IPFW	12/20/14	75-72	W	28-60	.467	13-25	.520	6-7	.857	11	18	29	36.8	14	14	13	7	5	75	72.3
GOSHEN	12/21/14	82-55	W	29-54	.537	8-21	.381	16-28	.571	14	34	48	37.6	17	23	19	10	9	82	73.0
at James Madison	12/29/14	79-52	W	29-66	.439	10-22	.455	11-14	.786	12	36	48	38.3	18	16	6	7	8	79	73.4
at Oakland	01/02/15	75-89	Lot	31-71	.437	7-27	.259	6-12	.500	16	28	44	38.6	28	16	15	1	7	75	73.5
YOUNGSTOWN STATE	01/04/15	79-64	W	27-77	.351	5-24	.208	20-26	.769	27	31	58	39.8	17	12	5	7	3	79	73.8
UIC	01/08/15	85-56	W	32-53	.604	4-13	.308	17-24	.708	6	34	40	39.8	20	14	8	5	4	85	74.4
CLEVELAND STATE	01/10/15	58-56	W	20-41	.488	7-17	.412	11-18	.611	5	26	31	39.3	16	13	19	2	4	58	73.6
at Wright State	1/17/15	66-56	W	22-54	.407	3-12	.250	19-27	.704	17	29	46	39.7	11	11	18	4	4	66	73.2
at Youngstown State	1/20/15	77-62	W	28-51	.549	10-16	.625	11-13	.846	6	25	31	39.2	15	17	11	4	3	77	73.4
at Green Bay	1/23/15	50-51	L	20-58	.345	2-10	.200	8-12	.667	14	25	39	39.2	14	5	12	5	2	50	72.3
MILWAUKEE	01/26/15	73-48	W	27-48	.563	6-10	.600	13-15	.867	6	23	29	38.8	18	12	9	2	8	73	72.3
at UIC	1-31-15	70-65	W	26-56	.464	5-15	.333	13-21	.619	16	29	45	39.0	21	15	15	7	7	70	72.2
DETROIT	02/04/15	78-70	W	26-46	.565	6-15	.400	20-31	.645	7	26	33	38.8	19	15	20	5	7	78	72.5
OAKLAND	02/08/15	82-76	W	30-52	.577	6-15	.400	16-21	.762	10	23	33	38.6	14	14	12	4	7	82	72.8
GREEN BAY	02/13/15	63-59	W	19-51	.373	4-7	.571	21-31	.677	16	29	45	38.8	22	10	18	6	4	63	72.5
at Milwaukee	02/15/15	62-55	W	23-52	.442	7-17	.412	9-13	.692	8	23	31	38.5	11	13	10	3	9	62	72.1
WRIGHT STATE	02/21/15	55-48	W	21-49	.429	6-16	.375	7-12	.583	13	24	37	38.5	13	13	12	1	4	55	71.5
at Detroit	02/25/15	60-63	L	16-46	.348	8-20	.400	20-24	.833	13	20	33	38.3	18	11	10	5	3	60	71.1
Valparaiso		2134		762-1643	.464	206-542	.380	404-595	.679	359	790	1149	38.3	501	403	386	142	183	2134	71.1
Opponents		1804		614-1607	.382	206-615	.335	370-524	.706	283	622	905	30.2	543	351	374	99	203	1804	60.1

Games played: 30 Points/game: 71.1 FG Pct: 46.4 3FG Pct: 38.0 FT Pct: 67.9 Rebounds/game: 38.3 Assists/game: 13.4 Turnovers/game: 12.9 Assist/turnover ratio: 1.0 Steals/game: 6.1 Blocks/game: 4.7

2014-15 Valparaiso Basketball Valparaiso Points-Rebounds-Assists (as of Feb 26, 2015) All games

				00	01	02	03	05	10	14
Opponent	Date	Score		CARTER,KEI	NICKERSON,	WALKER,TEV	JOSEPH,MAX	WALKER,DAR	SKARA,DAVI	FERNANDEZ,
EAST TENNESSEE STATE	11/14/14	90-76	W	3-2-4	0-0-1	16-4-3	3-0-1	20-8-1	11-5-1	2-5-0
at Missouri	11/16/14	41-56	L	0-3-3	12-1-1	6-1-0	0-2-0	6-1-1	5-1-1	2-5-0
IU SOUTH BEND	11/19/14	91-55	W	10-5-2	3-0-3	10-3-2	3-4-3	10-6-0	17-5-6	13-10-1
vs Arkansas Pine Bluff	11/21/14	59-46	W	7-1-7	3-4-0	6-3-2	0-0-0	6-2-1	0-4-0	11-7-0
vs Maine	11/23/14	93-70	W	6-3-4	3-2-4	16-4-2	2-3-1	11-2-2	10-3-1	6-6-2
vs Drake	11/28/14	66-46	W	15-2-3	3-1-2	4-3-2	2-0-0	19-3-0	2-1-2	5-7-0
vs Murray State	11/29/14	93-58	W	7-3-3	7-3-2	8-5-3	0-0-1	18-1-3	10-2-0	6-3-0
vs Portland	11/30/14	70-55	W	9-2-4	8-1-1	9-7-1	0-0-0	13-5-1	7-3-1	4-10-0
at Eastern Kentucky	12/03/14	72-66	W	9-3-7	3-1-3	15-4-2	DNP	4-5-3	4-9-3	12-6-0
NEW MEXICO	12/06/14	46-63	L	7-4-4	8-2-1	5-2-2	DNP	5-4-0	6-4-1	4-3-0
TRINITY INTERNATIONAL	12/10/14	79-54	W	12-7-0	DNP	15-3-2	7-4-2	4-5-2	11-4-3	10-6-0
BALL STATE	12/13/14	65-62	W	6-8-5	9-0-2	9-2-1	0-0-0	14-4-0	0-4-2	1-4-0
at IPFW	12/20/14	75-72	W	18-3-4	5-6-1	8-2-4	DNP	8-1-2	5-4-0	8-5-0
GOSHEN	12/21/14	82-55	W	10-4-4	2-6-4	10-3-4	0-0-1	4-9-3	9-7-4	6-8-0
at James Madison	12/29/14	79-52	W	13-5-4	9-4-0	12-2-1	0-2-1	4-5-7	0-2-2	6-7-0
at Oakland	01/02/15	75-89	L	18-4-3	0-0-3	22-2-2	0-0-0	10-2-4	4-3-0	7-6-0
YOUNGSTOWN STATE	01/04/15	79-64	W	15-10-4	9-1-0	8-2-0	0-0-0	12-8-3	5-2-1	8-13-1
UIC	01/08/15	85-56	W	DNP	7-3-2	11-2-2	9-3-3	13-4-2	5-2-2	15-8-1
CLEVELAND STATE	01/10/15	58-56	W	DNP	2-4-3	9-3-3	0-3-3	10-3-1	0-1-1	7-2-0
at Wright State	1/17/15	66-56	W	DNP	8-3-3	11-5-1	0-3-2	13-4-2	2-7-1	14-9-0
at Youngstown State	1/20/15	77-62	W	DNP	5-5-3	13-5-2	5-1-3	12-3-3	2-6-1	8-1-2
at Green Bay	1/23/15	50-51	L	DNP	10-5-0	7-13-0	4-0-1	6-7-0	2-2-1	8-4-1
MILWAUKEE	01/26/15	73-48	W	DNP	6-0-3	10-3-1	4-0-1	5-5-4	14-3-1	6-3-0
at UIC	1-31-15	70-65	W	DNP	10-2-3	14-4-1	2-1-3	11-12-2	3-2-4	7-9-1
DETROIT	02/04/15	78-70	W	DNP	7-2-3	19-4-2	4-2-1	21-3-1	4-2-4	5-6-0
OAKLAND	02/08/15	82-76	W	DNP	16-0-3	12-0-3	2-0-2	13-5-1	14-1-3	11-7-0
GREEN BAY	02/13/15	63-59	W	DNP	9-5-0	20-5-1	2-0-1	5-3-0	4-3-3	3-8-2
at Milwaukee	02/15/15	62-55	W	2-1-3	5-2-1	12-6-3	2-0-0	18-4-1	4-1-2	2-6-0
WRIGHT STATE	02/21/15	55-48	W	9-0-2	7-1-3	0-2-1	DNP	14-3-3	0-6-2	6-2-0
at Detroit	02/25/15	60-63	L	6-0-2	2-0-2	5-4-3	0-0-0	21-5-2	5-3-1	2-2-0

				22	23	25	32
Opponent	Date	Score		DAVIDSON,N	ADEKOYA,JU	PETERS,ALE	CHADWICK,D
EAST TENNESSEE STATE	11/14/14	90-76	W	0-0-0	8-6-1	27-6-0	0-0-0
at Missouri	11/16/14	41-56	L	DNP	3-8-1	7-4-1	0-0-0
IU SOUTH BEND	11/19/14	91-55	W	3-0-1	8-6-1	14-5-1	0-4-1
vs Arkansas Pine Bluff	11/21/14	59-46	W	DNP	7-7-1	19-7-0	DNP
vs Maine	11/23/14	93-70	W	6-1-0	2-2-0	31-6-0	0-1-0
vs Drake	11/28/14	66-46	W	0-2-0	6-5-2	10-6-1	0-1-0
vs Murray State	11/29/14	93-58	W	0-0-0	4-7-3	26-8-1	7-1-0
vs Portland	11/30/14	70-55	W	0-1-0	0-3-0	20-3-1	DNP
at Eastern Kentucky	12/03/14	72-66	W	DNP	4-0-0	21-7-1	DNP
NEW MEXICO	12/06/14	46-63	L	DNP	2-3-0	9-4-0	DNP
TRINITY INTERNATIONAL	12/10/14	79-54	W	4-2-2	5-2-1	7-4-4	4-3-0
BALL STATE	12/13/14	65-62	W	DNP	3-1-0	23-10-1	DNP
at IPFW	12/20/14	75-72	W	DNP	DNP	23-5-3	0-0-0
GOSHEN	12/21/14	82-55	W	3-0-2	DNP	29-4-0	9-2-1
at James Madison	12/29/14	79-52	W	8-2-0	0-3-1	19-10-0	8-3-0
at Oakland	01/02/15	75-89	L	0-0-0	7-9-4	7-10-0	DNP
YOUNGSTOWN STATE	01/04/15	79-64	W	0-0-0	4-4-0	18-9-3	DNP
UIC	01/08/15	85-56	W	4-0-1	10-9-1	11-6-0	DNP
CLEVELAND STATE	01/10/15	58-56	W	DNP	6-4-1	24-5-1	DNP
at Wright State	1/17/15	66-56	W	DNP	7-4-1	11-7-1	DNP
at Youngstown State	1/20/15	77-62	W	0-0-0	14-1-0	18-6-3	DNP
at Green Bay	1/23/15	50-51	L	DNP	4-1-0	9-3-2	DNP
MILWAUKEÉ	01/26/15	73-48	W	0-0-0	4-4-0	24-6-2	DNP
at UIC	1-31-15	70-65	W	DNP	4-6-0	19-7-1	DNP
DETROIT	02/04/15	78-70	W	DNP	6-2-0	12-10-4	DNP
OAKLAND	02/08/15	82-76	W	DNP	3-7-1	11-9-1	DNP
GREEN BAY	02/13/15	63-59	W	DNP	8-4-1	12-10-2	DNP
at Milwaukee	02/15/15	62-55	W	DNP	2-1-0	15-8-3	DNP
WRIGHT STATE	02/21/15	55-48	W	DNP	2-7-1	17-10-1	0-0-0
at Detroit	02/25/15	60-63	L	DNP	6-6-0	13-11-1	DNP

2014-15 Valparaiso Basketball Valparaiso Game-by-Game Highs (as of Feb 26, 2015) All games

Opponent	Date	Score	Points	Rebounds	Assists	Steals	Blocked shots
EAST TENNESSEE STATE	11/14/14	90-76	27-PETERS, Alec	8-WALKER, Darien	4-CARTER, Keith	1-JOSEPH, Max ADEKOYA, Jubril WALKER, Darien PETERS, Alec SKARA, David	2-FERNANDEZ, Vas PETERS, Alec
at Missouri	11/16/14	41-56	12-NICKERSON, E. Vi	8-ADEKOYA, Jubril	3-CARTER, Keith	1-JOSEPH, Max WALKER, Tevonn PETERS, Alec	2-FERNANDEZ, Vas
IU SOUTH BEND	11/19/14	91-55	17-SKARA, David	10-FERNANDEZ, Vas	6-SKARA, David	2-DAVIDSON, Nick WALKER, Darien ADEKOYA, Jubril	3-FERNANDEZ, Vas
vs Arkansas Pine Bluff	11/21/14	59-46	19-PETERS, Alec	7-PETERS, Alec FERNANDEZ, Vashi ADEKOYA, Jubril	7-CARTER, Keith	4-WALKER, Tevonn	5-FERNANDEZ, Vas
vs Maine	11/23/14	93-70	31-PETERS, Alec	6-FERNANDEZ, Vas PETERS, Alec	4-NICKERSON, E. Vi CARTER, Keith	4-FERNANDEZ, Vas	6-FERNANDEZ, Vas
vs Drake	11/28/14	66-46	19-WALKER, Darien	7-FERNANDEZ, Vas	3-CARTER, Keith	2-CARTER, Keith NICKERSON, E. Vic	1-WALKER, Tevonn CHADWICK, David FERNANDEZ, Vashi
vs Murray State	11/29/14	93-58	26-PETERS, Alec	8-PETERS, Alec	3-ADEKOYA, Jubril WALKER, Darien WALKER, Tevonn CARTER, Keith	4-CARTER, Keith	1-WALKER, Tevonn SKARA, David PETERS, Alec
vs Portland	11/30/14	70-55	20-PETERS, Alec	10-FERNANDEZ, Vas	4-CARTER, Keith	2-WALKER, Darien	3-FERNANDEZ, Vas
at Eastern Kentucky	12/03/14		21-PETERS, Alec	9-SKARA, David	7-CARTER, Keith	2-CARTER, Keith	2-FERNANDEZ, Vas
NEW MEXICO	12/06/14	46-63	9-PETERS, Alec	4-SKARA, David WALKER, Darien CARTER, Keith PETERS, Alec	4-CARTER, Keith	4-CARTER, Keith	1-FERNANDEZ, Vas
TRINITY INTERNATIONAL	12/10/14	79-54	15-WALKER, Tevonn	7-CARTER, Keith	4-PETERS, Alec	4-JOSEPH, Max	4-FERNANDEZ, Vas
BALL STATE	12/13/14		23-PETERS, Alec	10-PETERS, Alec	5-CARTER, Keith	4-PETERS, Alec	2-FERNANDEZ, Vas
at IPFW	12/20/14	75-72	23-PETERS, Alec	6-NICKERSON, E. Vi	4-CARTER, Keith WALKER, Tevonn	4-CARTER, Keith	6-FERNANDEZ, Vas
GOSHEN	12/21/14	82-55	29-PETERS, Alec	9-WALKER, Darien	4-NICKERSON, E. Vi WALKER, Tevonn CARTER, Keith SKARA, David	2-WALKER, Tevonn PETERS, Alec	8-FERNANDEZ, Vas
at James Madison	12/29/14	79-52	19-PETERS, Alec	10-PETERS, Alec	7-WALKER, Darien	2-CARTER, Keith WALKER, Darien	4-FERNANDEZ, Vas
at Oakland	01/02/15	75-89	22-WALKER, Tevonn	10-PETERS, Alec	4-WALKER, Darien ADEKOYA, Jubril	2-PETERS, Alec ADEKOYA, Jubril	1-ADEKOYA, Jubril
YOUNGSTOWN STATE	01/04/15	79-64	18-PETERS, Alec	13-FERNANDEZ, Vas	4-CARTER, Keith	1-WALKER, Tevonn SKARA, David FERNANDEZ, Vashi	3-FERNANDEZ, Vas
UIC CLEVELAND STATE	01/08/15 01/10/15		15-FERNANDEZ, Vas 24-PETERS, Alec	9-ADEKOYA, Jubril 5-PETERS, Alec	3-JOSEPH, Max 3-WALKER, Tevonn JOSEPH, Max NICKERSON, E. Vic	2-ADEKOYA, Jubril 2-NICKERSON, E. Vi	4-FERNANDEZ, Vas 2-FERNANDEZ, Vas
at Wright State	1/17/15	66-56	14-FERNANDEZ, Vas	9-FERNANDEZ, Vas	3-NICKERSON, E. Vi	2-WALKER, Tevonn WALKER, Darien	2-FERNANDEZ, Vas
at Youngstown State	1/20/15	77-62	18-PETERS, Alec	6-PETERS, Alec SKARA, David	3-JOSEPH, Max NICKERSON, E. Vic PETERS, Alec	1-WALKER, Darien NICKERSON, E. Vic ADEKOYA, Jubril	3-FERNANDEZ, Vas

2014-15 Valparaiso Basketball Valparaiso Game-by-Game Highs (as of Feb 26, 2015) All games

Opponent	Date	Score	Points	Rebounds	Assists	Steals	Blocked shots
					WALKER, Darien		
at Green Bay	1/23/15	50-51	10-NICKERSON, E. Vi	13-WALKER, Tevonn	2-PETERS, Alec	1-ADEKOYA, Jubril	4-FERNANDEZ, Vas
						NICKERSON, E. Vic	
MILWAUKEE	01/26/15	73-48	24-PETERS, Alec	6-PETERS, Alec	4-WALKER, Darien	3-WALKER, Tevonn	2-FERNANDEZ, Vas
at UIC	1-31-15	70-65	19-PETERS, Alec	12-WALKER, Darien	4-SKARA, David	3-WALKER, Tevonn	4-FERNANDEZ, Vas
DETROIT	02/04/15	78-70	21-WALKER, Darien	10-PETERS, Alec	4-SKARA, David PETERS, Alec	3-SKARA, David	3-FERNANDEZ, Vas
OAKLAND	02/08/15	82-76	16-NICKERSON, E. Vi	9-PETERS, Alec	3-SKARA, David WALKER, Tevonn NICKERSON, E. Vic	2-WALKER, Tevonn PETERS, Alec	2-FERNANDEZ, Vas
GREEN BAY	02/13/15	63-59	20-WALKER, Tevonn	10-PETERS, Alec	3-SKARA, David	2-SKARA, David	3-FERNANDEZ, Vas
at Milwaukee	02/15/15	62-55	18-WALKER, Darien	8-PETERS, Alec	3-PETERS, Alec WALKER, Tevonn CARTER, Keith	4-WALKER, Tevonn	2-FERNANDEZ, Vas
WRIGHT STATE	02/21/15	55-48	17-PETERS, Alec	10-PETERS, Alec	3-WALKER, Darien NICKERSON, E. Vic	2-WALKER, Darien PETERS, Alec	1-FERNANDEZ, Vas
at Detroit	02/25/15	60-63	21-WALKER, Darien	11-PETERS, Alec	3-WALKER, Tevonn	1-CARTER, Keith PETERS, Alec NICKERSON, E. Vic	4-FERNANDEZ, Vas

					Ind	livid	ual Ca	reei	r Hi	isto	ry									
						ļ	DEKOYA	, Jubri												
Season	gp-gs	min/avg	Total fg-fga	pct	3-Point fg-fga	pct	F-Throw ft-fta	s pct	off	Rebo	ounds tot	avq	pf	fo	ast	to	blk	stl	Scori pts	ng avg
2013-14 2014-15 TOTAL	34-24 28-4 62-28	650/19.1 564/20.1 1214/19.6	73-136 52-106 125-242	.537 .491 .517	5-29 1-3 6-32	.172 .333 .188	45-73 34-59 79-132	.616 .576 .598	24 43	93 79 172	117 122 239	3.4 4.4 3.9	73 67 140	2 0 2	43 21 64	43 25 68	2 8 10	15 15 30	196 139 335	5.8 5.0 5.4
							CARTER,	Keith												
0			Total		3-Point		F-Throw		."		ounds		,- 4				Lu.		Scori	•
Season 2012-13* 2013-14 2014-15 TOTAL All*	3-0 22-4 20-17 42-21 45-21	39/13.0 407/18.5 544/27.2 951/22.6 990/22.0	fg-fga 3-4 43-101 70-142 113-243 116-247	.750 .426 .493 .465 .470	18-45 28-71 46-116 48-118	9ct 1.000 .400 .394 .397 .407	1-3 22-33 14-23 36-56 37-59	.333 .667 .609 .643	0 3 11 14 14	36 59 95 98	3 39 70 109 112	1.0 1.8 3.5 2.6 2.5	9f 3 47 38 85 88	0 1 2 3 3	3 51 72 123 126	1 37 36 73 74	0 3 4 7 7	1 23 26 49 50	9 126 182 308 317	3.0 5.7 9.1 7.3 7.0
* Statistics	from prior	team/school																		
						С	HADWICH	(, Davi	d											
			Total		3-Point	1	F-Throw	s		Rebo	ounds							1	Scori	ng
Season 2010-11* 2011-12* 2013-14 2014-15 TOTAL All*	gp-gs 22-0 30-0 12-0 11-2 23-2 75-2	min/avg 138/6.3 209/7.0 84/7.0 105/9.5 189/8.2 536/7.1	fg-fga 16-27 19-42 15-29 11-24 26-53 61-122	.593 .452 .517 .458 .491 .500	fg-fga 1-8 3-10 4-10 3-10 7-20 11-38	pct .125 .300 .400 .300 .350 .289	2-4 4-4 1-4 3-10 4-14 10-22	.500 1.000 .250 .300 .286 .455	6 5 4 9 20	15 22 8 11 19 56	21 27 13 15 28 76	1.0 0.9 1.1 1.4 1.2 1.0	pf 11 18 1 8 9 38	0 0 0 0 0 0	4 3 5 2 7 14	4 11 4 5 9 24	3 7 2 4 6 16	stl 1 6 2 0 2 9	95 45 35 28 63 143	1.6 1.5 2.9 2.5 2.7 1.9
* Statistics	from prior	team/school																		
							DAVIDSOI	N, Nick	(
Season 2013-14	gp-gs 14-0	min/avg 67/4.8	Total fg-fga 7-15	pct	3-Point fg-fga 2-5	pct	F-Throw ft-fta 6-6	s pct	off 2	Rebo def	ounds tot 8	avg	pf 1	fo 0	<u>ast</u> 10	<u>to</u>	blk	stl 3	Scori pts 22	ng <u>avg</u> 1.6
2014-15	14-1	94/6.7	8-22	.364	6-14	.429		1.000	3	5	8	0.6	3	0	6	6	0	3	28	2.0

			Total	1	3-Point		F-Throws		Rebo	unds	- 1							Scori	ng
Season	gp-gs	min/avg	fg-fga	pct	fg-fga	pct	ft-fta pct	off	def	tot	avg	pf	fo	ast	to	blk	stl	pts	avg
2013-14	14-0	67/4.8	7-15	.467	2-5	.400	6-6 1.000	2	6	8	0.6	1	0	10	3	0	3	22	1.6
2014-15	14-1	94/6.7	8-22	.364	6-14	.429	6-6 1.000	3	5	8	0.6	3	0	6	6	0	3	28	2.0
TOTAL	28-1	161/5.8	15-37	.405	8-19	.421	12-12 1.000	5	11	16	0.6	4	0	16	9	0	6	50	1.8

						F	ERNANDE	Z, Vas	shil											
		1	Total		3-Point		F-Throw	s		Rebo	ounds								Scori	ng
Season	gp-gs	min/avg	fg-fga	pct	fg-fga	pct	ft-fta	pct	off	def	tot	avg	pf	fo	ast	to	blk	stl	pts	avg
2012-13	27-0	197/7.3	13-22	.591	0-0	.000	4-14	.286	10	28	38	1.4	29	0	4	18	14	2	30	1.1
2013-14	34-17	655/19.3	52-90	.578	0-0	.000	41-86	.477	53	120	173	5.1	101	7	6	36	58	13	145	4.3
2014-15	30-28	738/24.6	82-141	.582	0-0	.000	41-78	.526	71	107	178	5.9	83	2	11	30	88	14	205	6.8
TOTAL	91-45	1590/17.5	147-253	.581	0-0	.000	86-178	.483	134	255	389	4.3	213	9	21	84	160	29	380	4.2

							HAMMINK	, Shan	е											
			Total		3-Point		F-Throw	s		Rebo	unds								Scori	ng
Season	gp-gs	min/avg	fg-fga	pct	fg-fga	pct	ft-fta	pct	off	def	tot	avg	pf	fo	ast	to	blk	stl	pts	avg
2012-13*	26-2	281/10.8	19-55	.345	5-22	.227	11-19	.579	24	19	43	1.7	29	0	20	20	3	4	54	2.1
2013-14*	21-0	121/5.8	9-16	.563	0-3	.000	2-7	.286	10	11	21	1.0	15	0	4	10	1	2	20	1.0
All*	47-2	402/8.6	28-71	.394	5-25	.200	13-26	.500	34	30	64	1.4	44	0	24	30	4	6	74	1.6

^{*} Statistics from prior team/school

Individual Career History

JOSEPH, Max

Season 2014-15 TOTAL	gp-gs 26-0 26-0	min/avg 302/11.6 302/11.6	Total fg-fga 16-37 16-37	.432 .432	3-Point fg-fga 4-12 4-12	pct .333 .333	F-Throw ft-fta 15-26 15-26	s pct .577 .577	off 9 9	Rebo def 19 19	tot 28 28	avg 1.1 1.1	pf 30 30	fo 1 1	30 30	to 27 27	blk 3 3	stl 8	Scoring pts avg 51 2.0 51 2.0
						LEV	INGSTON	SIMO	N, C.										
		1	Total	1	3-Point	1	F-Throw	s		Rebo	unds	1						1	Scoring
Season	gp-gs	min/avg	fg-fga	pct	fg-fga	pct	ft-fta	pct	off	def	tot	avg	pf	fo	ast	to	blk	stl	pts avg
2013-14*	8-0	18/2.3	0-2	.000	0-0	.000	0-0	.000	0	3	3	0.4	5	0	1	0	0	2	0 0.0
All*	8-0	18/2.3	0-2	.000	0-0	.000	0-0	.000	0	3	3	0.4	5	0	1	0	0	2	0 0.0
* Statistics f	from prior	team/schoo	ol																
						NIC	CKERSON	, E. Vi	ctor										
		ı	Total	1	3-Point	1	F-Throw	.		Reho	unds	1						1	Scoring
Season	gp-gs	min/avg	fg-fga	pct	fg-fga	pct	ft-fta	pct	off	def	tot	avg	pf	fo	ast	to	blk	stl	pts avg
2011-12*	30-4	506/16.9	30-93	.323	3-19	.158	29-53	.547	25	37	62	2.1	52	1	24	32	6	23	92 3.1
2012-13*	30-15	674/22.5	54-151	.358	11-47	.234	54-80	.675	22	57 47	79	2.6	60	1	34	50	4	20	173 5.8
2014-15 TOTAL	29-13 29-13	530/18.3 530/18.3	60-142 60-142	.423 .423	9-33 9-33	.273	49-71 49-71	.690 .690	17 17	47 47	64 64	2.2	50 50	0	57 57	60 60	5 5	18 18	178 6.1 178 6.1
All*		1710/19.2	144-386	.373	23-99	.232	132-204	.647	64	141	205	2.3	162	2	115	142	15	61	443 5.0
* Statistics f	from prior	team/schoo	ol																
							PETERS	, Alec											
		1	Total	1	3-Point	1	F-Throw	.		Doho	unds	1						1	Scoring
Season	gp-gs	min/avg	fg-fga	pct	fg-fga	pct	ft-fta	pct	off	def	tot	avg	pf	fo	ast	to	blk	stl	pts avg
2013-14	34-34	1006/29.6	154-314	.490	57-149	.383	68-88	.773	33	131	164	4.8	75	0	49	65	5	29	433 12.7
2014-15	30-30	889/29.6	175-355	.493	73-157	.465	83-101	.822	56	150	206	6.9	56	0	39	44	9	22	506 16.9
TOTAL	64-64	1895/29.6	329-669	.492	130-306	.425	151-189	.799	89	281	370	5.8	131	0	88	109	14	51	939 14.7
							SKARA,	David											
			Total		3-Point		F-Throw	s		Rebo	unds								Scoring
Season	gp-gs	min/avg	fg-fga	pct	fg-fga	pct	ft-fta	pct	off	def	tot	avg	pf	fo	ast	to	blk	stl	pts avg
2014-15 TOTAL	30-1 30-1	601/20.0 601/20.0	60-126 60-126	.476 .476	12-41 12-41	.293	33-39 33-39	.846 .846	28 28	74 74	102 102	3.4 3.4	58 58	4 4	54 54	45 45	9	17 17	165 5.5 165 5.5
1017/12	00 1	001/20.0	00 120	. 17 0		•						0. 1	00	•	0.	10	Ü	.,,	100 0.0
							WALKER,	Darie	n										
			Total		3-Point		F-Throw	s		Rebo	unds								Scoring
Season	gp-gs	min/avg	fg-fga	pct	fg-fga	pct	ft-fta	pct	off	def	tot	avg	pf	fo	ast	to	blk	stl	pts avg
2014-15 TOTAL	30-25 30-25	818/27.3 818/27.3	118-295 118-295	.400 .400	48-128 48-128	.375	46-72 46-72	.639 .639	26 26	106 106	132 132	4.4 4.4	47 47	0	55 55	52 52	9 9	23 23	330 11.0 330 11.0
	00 20	0.0/27.0	110 200	00	10 120	•	WALKER,	•					••	ŭ	00	0_	Ū	-01	000 1110
		1		1		1	•	1				1						1	
Casas	AU P	males forces	Total		3-Point		F-Throw		e tt	Rebo			, £	4-			ы п.		Scoring
Season 2014-15	gp-gs 30-29	min/avg 840/28.0	fg-fga 110-253	.435	fg-fga 22-73	.301	ft-fta 80-110	.727	off 36	def 72	tot 108	avg 3.6	pf 60	fo 0	ast 56	47	blk 3	37	pts avg 322 10.7
TOTAL	30-29	840/28.0	110-253	.435	22-73	.301	80-110	.727	36	72	108	3.6	60	0	56	47	3	37	322 10.7
	30-29																		
	30-29	·				1	WILLIAMS	, Lexu	S										
	30-23	ı	Total	l	3-Daint	1		1	S	Doho	unde	ı						1	Scoring
Season		min/ava	Total fg-fga	pct	3-Point		F-Throw	s			ounds tot	avg	pf	fo	ast	to	blk	stl	Scoring
<u>Season</u> 2013-14	gp-gs 34-23	min/avg 796/23.4	Total fg-fga 71-187	pct	3-Point fg-fga 28-83	1		1	off 12 12	Rebo def 58	ounds tot 70	avg 2.1 2.1	pf 70	fo 2	ast 81	to 59	blk 3	stl 35	Scoring pts avg 222 6.5