## 2017-18



## Valparaiso University Men's Basketball

Contact: AARON LEAVITT Aaron.Leavitt@valpo.edu Office: 219.464.6953 Cell: 219.476.6680 www.valpoathletics.com

Valpo Sports Media Relations Athletics-Recreation Center 1009 Union Street Valparaiso IN 46383

## 2017-18 Schedule and Results

Date	Opponent 7	Time/Result
Nov. 2	Robert Morris [exhibition]	
Nov. 4	at Chicago State [exhibition]	
Nov. 10	North Park	W 88-46
Nov. 13	Trinity Christian	W 83-46
Nov. 15	at SIUE	W 94-69
Nov. 19	Southeastern Louisiana!	W 83-50
Nov. 21	Samford!	W 88-67
Nov. 24	vs. Kent State!	W 77-67
Nov. 25	vs. UNCW!	W 79-70
Nov. 28	<b>Utah State #</b>	W 72-65
Dec. 7	at #21/21 Purdue	L 80-50
Dec. 9	at Ball State	L 71-70
Dec. 14	at Northwestern \$	L 84-50
Dec. 18	at Santa Clara	W 76-68
Dec. 20	at UC Riverside	L 73-60
Dec. 28	at Indiana State *	6 p.m.
Dec. 31	Missouri State *	3 p.m.
Jan. 3	at Bradley *	7 p.m.
Jan. 6	Southern Illinois *	3 p.m.
Jan. 10	Drake *	7 p.m.
Jan. 13	at UNI *	7 p.m.
Jan. 17	at Missouri State *	7 p.m.
Jan. 21	Loyola *	3 p.m.
<b>Jan. 24</b>	Evansville *	7 p.m.
Jan. 27	at Illinois State *	9 p.m.
Jan. 31	Indiana State *	7 p.m.
Feb. 3	at Southern Illinois *	7 p.m.
Feb. 7	at Evansville *	7 p.m.
Feb. 11	Illinois State *	3 p.m.
Feb. 14	at Loyola *	7 p.m.
Feb. 17	Bradley *	8 p.m.
Feb. 20	UNI *	8 p.m.
Feb. 24	at Drake *	TBD

## All times Central.

Mar. 1-4 State Farm MVC Tournament (St. Louis, Mo.)

Home games in bold and played at Athletics-Recreation Center.

- ! Savannah Invitational (Campus sites/Savannah, Ga.) # - Mountain West/Missouri Valley Challenge
- \$ Game played at Allstate Arena (Rosemont, Ill.)
- \* indicates Missouri Valley Conference game

## Valparaiso (9-4, 0-0 MVC)

Game #14 - Thursday, December 28 - 6 p.m. CT at Indiana State (5-7, 0-0 MVC)
Hulman Center (10,200) - Terre Haute, Ind.

**Next Up in Crusader Basketball:** The Valparaiso University men's basketball team returns to action and kicks off a new era on Thursday evening, as the Crusaders compete in their first-ever Missouri Valley Conference game. Indiana State plays the foil Thursday night in Terre Haute, as Valpo faces off against one of the most common opponents in program history and concludes a stretch of six straight true road games.

**Last Time Out:** Valpo struggled shooting the ball last Wednesday evening at UC Riverside, falling behind early and never recovering in a 73-60 loss to close out the non-conference slate. The Crusaders were just 1-for-16 from 3-point range in the first half and trailed by 18 at the half. Max Joseph led the way for Valpo, matching his career-best output with 15 points.

Following the Crusaders: *TV* - MVC TV Network (Valpo viewing area - NBC Sports Chicago; other networks - FOX Sports Midwest, FOX Sports Indiana, FOX Sports Kansas City) - John Rooney (PxP) and David Kaplan (Analyst) *Video Streaming* - Within FOX Sports Midwest distribution area - FOX Sports GO; outside regional footprint [IL, IN, IA, KS, MO, NE] - ESPN3 *Radio*—WVUR (95.1 FM, Valparaiso)-Todd Ickow (PxP) and Aaron Leavitt (Analyst) Links for the live coverage will be available at ValpoAthletics.com.

**Head Coach Matt Lottich:** Matt Lottich (33-13) continued the Valparaiso University men's basketball program's run of success in his first season as head coach of the Crusaders, and is poised to keep the program at a high level as he enters his second season in charge in 2017-2018. In his first season at the helm, Lottich guided Valpo to its fifth Horizon League regular season championship in the last six years as he led the Crusaders to 24 wins and an at-large berth into the NIT.

**Series Notes:** The fourth-most common opponent in Valpo men's basketball history, Indiana State holds a 50-31 advantage in the all-time series. In six meetings this century, however, the Crusaders own a 5-1 record, including wins in each of the last two seasons. Last year saw Valpo take down the Sycamores in non-conference action at the ARC, 89-71, behind 29 points and 15 rebounds from Alec Peters.



@ValpoBasketball



Valpo Men's Basketball

#ValpoInTheValley #GoValpo





Contact: AARON LEAVITT Aaron.Leavitt@valpo.edu Office: 219.464.6953 Cell: 219.476.6680 www.valpoathletics.com

Valpo Sports Media Relations Athletics-Recreation Center 1009 Union Street Valparaiso IN 46383

## @ValpoBasketball...

- ...and @ValleyHoops
- Valpo was selected to finish in sixth place in the MVC preseason poll, finishing just 12 points behind Southern Illinois for fifth place.
- The Crusaders have defeated MVC preseason favorite Missouri State in each of the last two seasons.
- Valpo has not finished worse in the final standings than its preseason projection in the last seven years.
- Senior Tevonn Walker represented the Crusaders among the preseason All-Conference honorees, earning Second Team accolades.

#### ...looking back at last year

- The Crusaders are coming off of their third consecutive Horizon League regular season title and their fifth in the last six years, posting a 14-4 mark within league play and a 24-9 record overall.
- The regular season was highlighted by a win over #21 Rhode Island at the ARC the program's first win over a ranked opponent since 1998 and wins in Las Vegas over Alabama and BYU to earn the MGM Grand Main Event title.
- Valpo earned an at-large bid into the Postseason NIT for the second time in program history, falling at Illinois in a first-round matchup. The NIT berth extended the Crusaders' string of postseason appearances to seven straight seasons.
- Alec Peters was named an NABC Third Team All-American and an AP Honorable Mention All-American and claimed the Horizon League Player of the Year award.
- Peters closed out his career as the Crusaders' all-time leading scorer and rebounder.
- Shane Hammink was a Second Team All-League selection, while Tevonn Walker was named to the league's All-Defensive Team.

### ...notes from UC Riverside

- With both Tevonn Walker and Joe Burton not in uniform, Valpo was down nearly 30% of its scoring from the season's first 12 games against the Highlanders.
- The Crusaders finished the game just 4-for-32 from the 3-point line, after going just 1-of-16 in the first half, and shot just 33.3% from the field overall.
- Valpo trailed by as many as 21 points in the first half and was down 18 at halftime. The Crusaders pulled to within 11 points late in the second half.
- Max Joseph tied his career high with 15 points to lead the Crusaders, while Bakari Evelyn finished with 13 points.
- Derrik Smits paced Valpo on the boards with seven rebounds as the Crusaders out-rebounded the Highlanders, 39-31.
- Valpo tallied 13 steals as a team on Wednesday, the second time this year it has reached double figures in steals in back-to-back contests.

## ...notes from Santa Clara

- Santa Clara would get no closer than eight points over the final four minutes.
- The win snapped the Crusaders' three-game losing streak the program's first in regular season play since November of 2013.
- The Crusaders finished the game shooting 56.3% from the floor and were 9-of-18 from 3-point range the second time this year Valpo has hit at 50% from downtown while making at least nine triples.
- Valpo also matched a season high with 21 assists after averaging just 8.2 assists per game over the last five contests.
- Valpo, which entered the game holding a +7.7 advantage on the glass for the year, reached that mark on Monday with a 33-25 edge on the boards.

#### ...looking ahead

- The Crusaders finally return home for the first time since Nov. 28 when they host Missouri State on New Year's Eve.

#### ...on the road

- Valpo has finished above .500 in true road games in four of the last five seasons, including a 7-6 mark in such games last year.
- Prior to this stretch, the Crusaders had not finished above .500 on the road in the previous 10 years.
- Valpo currently sits at 2-4 in true road games following last Wednesday's loss at UC Riverside.
- The Crusaders will be looking to turn their record in road games around against a group of MVC teams which combined to go 48-7 (excluding Valpo) in home games in non-conference play.

#### @IndStMBB

- The Sycamores enter MVC play with a 5-7 overall record and have dropped their last two games.
- Indiana State does own a 4-2 record at home this year, with its lone win away from the Hulman Center coming on opening night in a 21-point win at Indiana.
- Three ISU players average in double figures, led by 17.1 ppg from Jordan Barnes, who is connecting at a 49% clip from 3-point range.

## The Best and the Worst Of It

- Valpo's numbers in wins versus its performance in losses showcase striking differences.
- Most notably, in wins, the Crusaders are outscoring opponents, 82.2-60.9, while in losses, they have been outscored, 77.0-57.5.
- Valpo hits at a .496 clip from the floor and averages 14.7 assists/game in wins, versus a .372 field goal percentage and 9.5 apg in losses.
- The Crusaders win the turnover battle by +2.9 turnovers/game in wins and lose it by -7.2 turnovers/game in losses.
- In its wins, Valpo has made 180 total free throws against just 198 total free throw attempts for its opponents, while in losses, Valpo's opponents have made 74 free throws against just 72 total attempts for the Crusaders.

#### Valpo in the Valley

- A new era begins this year for Valpo men's basketball and the athletics department and University as a whole, as the 2017-18 year is Valpo's first as a member of the Missouri Valley Conference.
- The Valley is renowned for its men's basketball success on the national stage. Since the year 2000, The Valley has earned 33 bids to the NCAA Tournament -18 automatic bids and 15 at-large berths and has posted 27 tournament victories.
- Since 2010, 12 MVC programs in the NCAA Tournament have combined for 16 victories.
- The Crusaders are looking to carry over the success they've had in the past two-plus decades into The Valley.
- Over its last 13 years as a member of the Mid-Continent Conference (1994-2007), Valpo claimed nine regular season and eight tournament championships.
- Then, in a decade as a Horizon League member (2007-2017), the Crusaders won five regular season and two tournament titles.

#### Among the Nation's Best

- The Crusaders currently rank among the top-30 nationally in a number of statistical categories.





Contact: AARON LEAVITT Aaron.Leavitt@valpo.edu Office: 219.464.6953 Cell: 219.476.6680 www.valpoathletics.com Valpo Sports Media Relations Athletics-Recreation Center 1009 Union Street Valparaiso IN 46383

## **MVC Standings**

(As of December 26)

( <i>I</i>	13 OI DCC	CHIDEI 20	<b>J</b> )	
	MVC		Overall	
<b>Team</b>	W-L	Pct.	W-L	Pct.
Missouri State	1-0	1.000	11-3	.786
Illinois State	1-0	1.000	7-6	.538
Bradley	0-0	.000	10-3	.769
Valparaiso	0-0	.000	9-4	.692
UNI	0-0	.000	8-4	.667
Southern Illinois	0-0	.000	8-5	.615
Drake	0-0	.000	6-7	.462
Indiana State	0-0	.000	5-7	.417
Loyola	0-1	.000	10-3	.769
Evansville	0-1	.000	10-4	.714

## **MVC Schedule**

## Thursday, December 28

- \*Valparaiso at Indiana State, 6 p.m.
- \*Bradley at Drake, 7 p.m.
- \*Southern Illinois at UNI, 7 p.m.

## Saturday, December 30

\*Evansville at Loyola, 3 p.m.

### Sunday, December 31

- \*UNI at Bradley, 1 p.m.
- \*Drake at Southern Illinois, 3 p.m.
- \*Missouri State at Valparaiso, 3 p.m.
- \*Indiana State at Illinois State, 3 p.m.

#### Wednesday, January 3

- \*Evansville at Southern Illinois, 7 p.m.
- \*Illinois State at Drake, 7 p.m.
- \*Indiana State at Loyola, 7 p.m.
- \*Valparaiso at Bradley, 7 p.m.

### Thursday, January 4

\*UNI at Missouri State, 8 p.m.

## Saturday, January 6

- \*Drake at Indiana State, 1 p.m.
- \*Bradley at Evansville, 3 p.m.
- \*Southern Illinois at Valparaiso, 3 p.m.

## Sunday, January 7

- \*Missouri State at Illinois State, 1 p.m.
- \*Loyola at UNI, 3 p.m.

- Valpo has found success drawing fouls this year, as it ranks 16th in free throw attempts (325) and 21st in free throws made (227).
- The defense has been stout for the most part, ranking 22nd in field goal pct. defense (38.2%) and 27th in 3-point pct. defense (.296).
- The Crusaders have been strong on the boards as well, owning a rebounding margin of +7.8, good for 30th in the nation.
- Perhaps most notable about Valpo's success on the boards is that it's a total team effort on the glass, as no player is even averaging five rebounds per game.

### We Are Young

- The Crusaders feature nine underclassmen on their roster.
- The active squad boasts two seniors, one junior, six sophomores and three freshmen.
- In its last game at UC Riverside, Valpo resembled a power-conference roster built on one-and-dones, as the Crusaders suited up just one upper-classman senior Max Joseph among their 10 active players.
- Valpo ranks 273rd nationally in Ken Pomeroy's experience metric, which weights the experience of each player based on minutes played the Crusaders' ranking is the lowest in The Valley.

#### The Long, Winding Road

- Valpo's game at Purdue on December 7 kicked off a stretch of six consecutive road games which concludes Thursday at Indiana State.
- It marked Valpo's first stretch of six consecutive true road games since the 1963-64 season, where the Crusaders took on Notre Dame, Indiana State, Washington (Mo.), Buffalo, Syracuse and Butler in succession from Dec. 12-Jan. 4.

## **Non-Conference Success**

- Last Wednessday closed the non-conference campaign for Valpo, which has enjoyed continued success prior to the start of league play.
- The Crusaders ended non-conference play with nine wins, missing out on double-figure victories in non-conference action for just the second time in the last six years.
- Valpo owns a 60-23 (.723) record in pre-league action over the last six seasons.

#### **Third-Best Start**

- The loss to Purdue capped the Crusaders' open to the 2017-18 season as the third best in program history.
- Valpo ended up 8-0 to start this season the only two starts in program history better than 8-0 both came from teams which boast renowned monikers.
- The World's Tallest Team (1944-45) won 11 straight contests to open that season en route to a 21-3 record.
- The best start all-time by a Crusader squad came from the Victory Five (1923-24), which won its first 22 games of the year and finished the season 24-4.

## Media Relations Information

Requests to cover home men's basketball games should be made through Aaron Leavitt, Assistant Director of Athletics for Media Relations, by contacting 219.464.6953 or Aaron.Leavitt@valpo.edu . Credentials and media seating are available at the ARC for working media only. Updated statistics and notes from both schools will be available in the media room.

During the week, all player and coach interview requests should be directed to Aaron Leavitt. Media planning to attend practice should call ahead to confirm practice time. Game-day interviews prior to the contest are not permitted. Coach Lottich and requested players will be available following the game in the media room.





Contact: AARON LEAVITT Aaron.Leavitt@valpo.edu Office: 219.464.6953 Cell: 219.476.6680 www.valpoathletics.com

Valpo Sports Media Relations Athletics-Recreation Center 1009 Union Street Valparaiso IN 46383

#### WINNINGEST DIVISION I PROGRAMS SINCE START OF 2014-15 SEASON 1. Villanova 112 2. 110 Gonzaga 3. Kentucky 106 4. North Carolina 103 5. Arizona 101 101 Kansas 7. Duke 100 Oregon 100 9. Wichita State 97 10. Virginia 93 11. Notre Dame 92 **SMU** 92

#### **Perfect Month**

*13*.

- With its win over Utah State, Valpo secured a perfect record in the month of November, finishing the month 8-0.

**Valparaiso** 

91

- It marked just the second perfect month for the Crusaders over the last 70 years (minimum three games played).
- The only other month where Valpo posted an undefeated mark came in February of 1998, as the Crusaders went 7-0 a streak which eventually extended to a total of 13 straight wins as Valpo advanced to the Sweet 16.

## Winning Big

- Valpo's nine-point win over UNCW on Nov. 25 was the team's first victory of the season which did not come by double figures.
- The first five of the Crusaders' wins this season all came by at least 20 points, the first time in program history that Valpo has won five straight by 20+ points.
- The Crusaders' first four wins of the year all came by at least 25 points, the first four-game winning streak in program history where all four wins came by 25+ points.
- The 25-point win at SIUE marked Valpo's largest known margin of victory in a road opener (dating back to the mid-1940s when sites are denoted within the all-time results).

### **Multitude of Wins**

- Since the start of the 2014-15 season, Valpo has been one of the nation's standard bearers in terms of victories on the court.
- The Crusaders have amassed 91 wins since the beginning of the 2014-15 campaign, one win behind Notre Dame for top honors in the state of Indiana among D-I programs.
- As of the end of play Tuesday, Valpo was tied for 13th nationally over the same time span in terms of victories.
- See page 4 of the game notes for charts detailing the nation's leaders in wins since the start of the 2014-15 season and the breakdown of Indiana schools over the same span.

## What's Back

- Six letterwinners return from last year's 24-win squad, including one full-time starter in Tevonn Walker and a trio of part-time starters in Derrik

SION I PR	OGRAMS	BY WINS
RT OF 20	14-15 SEA	SON
tre Dame	92	
lparaiso	91	
rdue	86	
tler	80	
ansville	75	
liana	72	
rt Wayne	69	
ll State	57	
liana State	46	
PUI	40	
	tre Dame paraiso rdue tler ansville liana rt Wayne ll State liana State	Iparaiso         91           rdue         86           tler         80           ansville         75           liana         72           rt Wayne         69           ll State         57           liana State         46

Smits, Micah Bradford and Jaume Sorolla.

- In all, the Crusaders return 50.2% of minutes played, 46.3% of rebounding and 40.7% of scoring from last year's team.

#### What's New

- Six players have taken the floor for the first time for the Crusaders this year.
- A pair of high-major transfers are eligible after sitting out last season due to NCAA transfer regulations. Joe Burton (Oklahoma State) has two seasons of eligibility remaining, while Bakari Evelyn (Nebraska) is entering his sophomore season of eligibility.
- A third transfer joins the Crusaders with three years remaining as well, as Markus Golder comes to Valpo from North Idaho College.
- The three transfers are joined by three true freshmen Indiana H.S. products Mileek McMillan and Parker Hazen, and German import Marten Linssen.

#### The International Flavor

- This year's squad continues the international pipeline that Valpo has cultivated over the past two decades.
- The Crusaders boast four international players on this year's roster from three different countries.
- Represented are Canada (Joseph and Walker), Spain (Sorolla) and Germany (Linssen).
- Over the past 21 years, the Crusaders have welcomed 33 international players from 19 different countries.

### Crusaders Sign Javon Freeman-Liberty

- One of the top prospects in the Class of 2018 in the state of Illinois, Javon Freeman-Liberty signed a National Letter of Intent during the early signing period and will join Valpo as a freshman for the 2018-19 season.
- Freeman-Liberty helped lead Whitney Young H.S. to the Illinois Class 4A state title last year as a junior, averaging 13.6 points, 5.2 rebounds and 2.1 assists per game.
- The 6'4" Chicago native is a consensus top-10 prospect in his class in Illinois and is ranked fifth overall in the state and 37th nationally among shooting guards by ESPN. He played his AAU basketball last summer for Meanstreets.

#### **Tevonn Walker**

- Walker has missed the last four games due to illness.
- Walker narrowly missed a double-double, leading the Crusaders with 25 points and nine rebounds in the win over Utah State.
- Walker was named to the All-Tournament Team at the Savannah Invitational.
- Walker led Valpo with 17 points in the win over Kent State and followed with 16





Contact: AARON LEAVITT Aaron.Leavitt@valpo.edu Office: 219.464.6953 Cell: 219.476.6680 www.valpoathletics.com Valpo Sports Media Relations Athletics-Recreation Center 1009 Union Street Valparaiso IN 46383

points and six rebounds in the victory against UNCW.

- Walker set a new career high with 26 points in the win over Samford, adding nine rebounds, a career-best five assists and three steals.
- Walker scored 18 of his game-high 22 points in the first half in the win at SIUE while also picking up four steals.
- Walker tallied a game-high 18 points and four steals in the win over Trinity Christian, surpassing the 1,000-point milestone for his career with his first basket.
- Walker is the Crusaders' leading returning scorer, as he averaged 11.9 points and 5.6 rebounds last season as a junior.
- Walker was named to the Horizon League All-Defensive Team last year.
- Walker scored in double figures 19 times in 2016-17, including five 20+ point games.
- Walker declared for the 2017 NBA Draft on April 13 and later withdrew his name from consideration on May 3.

#### Max Joseph

- Joseph tied his career best with 15 points (5-9 FG) last time out at UC Riverside.
- Joseph matched his career high with four steals to go with eight points and four assists in the win over Santa Clara.
- Joseph pulled down a career-best 11 rebounds and added eight points at Ball State.
- Joseph finished with six points, five rebounds and a career-high six assists in the win over Samford.
- Joseph needed just four field goal attempts (3-4 FG; 4-5 FT) to score 10 points in the season-opening win over North Park.
- Joseph played in 32 games for the Crusaders last year as a junior, starting three times.
- Joseph averaged 5.7 points and 2.9 rebounds per game while playing an average of 22 minutes per contest.
- Joseph recorded 1.1 steals/game within Horizon League play, good for 12th in the league.

### Joe Burton

- Burton posted 14 points to lead Valpo in the win at Santa Clara.
- Burton knocked down a trio of 3-pointers in pacing Valpo for the third straight contest with 16 points at Northwestern.
- Burton paced the Crusaders for a second straight game with 17 points 11 of which came in the first nine minutes at Ball State.
- Burton led all players at #21/21 Purdue with 19 points, his highest output to date in a Crusader uniform.
- Burton hit all five of his two-point attempts and 7-of-8 overall for 16 points against Samford.
- Burton scored a game-high 18 points in the win over SE LA, hitting 8-of-11 from the floor including all six of his two-point attempts.
- Burton is eligible for the first time for the Crusaders this year after sitting out last year following his transfer from Oklahoma State.
- Burton appeared in 30 games in his sophomore year at OSU in 2015-16, averaging nearly five points per game and hitting nearly 40% of his 3-point attempts.
- Burton was an All-State Class 5A selection as a high school senior at Atascocita [Texas] H.S.

## Micah Bradford

- Bradford finished with eight points in the win at Santa Clara.
- Bradford tallied nine points, four rebounds and three assists without comitting a turnover at Northwestern.
- Bradford scored eight points apiece in three consecutive games against SIUE, Southeastern Louisiana and Samford.
- Bradford led all players and set a new career high with 20 points (8-12 FG) in the season-opening victory over North Park.
- Bradford appeared in all 33 games for the Crusaders as a freshman, averaging 4.0 points in 14 minutes per game.
- Bradford started 11 consecutive Horizon League contests for Valpo Jan. 12-Feb. 17, a stretch during which the Crusaders went 9-2.

#### John Kise

- Kiser scored six points and grabbed a team-best six rebounds in the win at Santa Clara.
- Kiser made his first start of the season at Northwestern and tied for team-high honors with six points.
- Kiser tallied five points and six rebounds in the win over Samford.
- Kiser narrowly missed a double-double against Trinity Christian, setting new career highs with nine points and nine rebounds.

- Kiser matched his then-career best in the season opener against North Park, scoring eight points off the bench while adding four rebounds.
- Kiser, a walk-on last year as a freshman, received a scholarship prior to this season.
- Kiser saw action in 25 games in his first season with the Crusaders, finishing the year with 45 points and 53 rebounds.
- Kiser played an average of 9.8 minutes/game, a mark which increased to 15.4 minutes/game over the season's final 10 games.

#### **Derrik Smits**

- Smits led all players with seven rebounds and scored seven points last time out at UC Riverside.
- Smits set a new career best with six made free throws and finished with 12 points and six rebounds at Ball State.
- Smits went 6-for-6 from the floor, setting a new career high with six made field goals, and finished with 12 points and six rebounds versus SE LA.
- Smits was a perfect 5-of-5 from the field for 10 points and set a new career high with eight rebounds in the win over Trinity Christian.
- Smits set a new career best in the win over North Park in the season opener with 14 points.
- Smits appeared in all 33 games for the Crusaders during his first season of action, starting 15 consecutive games Dec. 28-Feb. 17.
- Smits averaged 3.4 points and 2.2 rebounds per game in 12.8 minutes per game of play.

#### Jaume Sorolla

- Sorolla set a season high, leading all players with 10 rebounds at #21/21 Purdue.
- Sorolla set a new career high with 16 points (5-6 FG; 6-7 FT) and also grabbed eight boards in the win over Utah State.
- Sorolla tallied eight points and tied for team-high honors with eight rebounds in the win over UNCW.
- Sorolla made his season debut at SIUE with eight points on 4-of-6 shooting.
- Sorolla played in 32 games for the Crusaders during his freshman season, starting on nine occasions.
- Sorolla scored in double figures five times and grabbed at least  $10\ \mathrm{rebounds}$  twice.
- Sorolla stepped up his game within Horizon League play, averaging 6.9 points and 4.9 rebounds per game on 54.8% shooting.

#### Bakari Evelyn

- Evelyn finished with 11 points and four assists in the win at Santa Clara.
- Evelyn posted 14 points, five rebounds and six assists at Ball State.
- Evelyn was named co-MVP of the Savannah Invitational.
- Evelyn recorded 13 points and six assists in the victory over Kent State, and then smashed his career high with 30 points (8-11 FG; 3-4 3PT; 11-12 FT) in the win over UNCW, while also grabbing eight rebounds.
- Evelyn finished with 14 points for the second straight game versus SE LA.
- Evelyn tallied 14 points and seven assists in the win at SIUE the first Crusader to reach those marks in the same game since 2010.
- Evelyn is eligible for the first time for the Crusaders this year after sitting out last year following his transfer from Nebraska.
- Evelyn appeared in 18 games as a freshman for the Cornhuskers.
- Evelyn played as a high school senior for Hillcrest (Ariz.) Academy, averaging 25.4 points, 5.3 rebounds and 4.3 assists per game.

#### Markus Golder

- Golder registered 12 points, five rebounds and four assists in the win at Santa Clara.
- Golder finished with 10 points and six rebounds at Northwestern.
- Golder finished with eight points and seven rebounds in his first career start at Ball State.
- Golder hit 5-of-7 from the field in a 15-point effort in the victory over Kent State.
- Golder finished with 11 points and six rebounds in the win over Samford.
- Golder posted 10 points and five rebounds in the win at SIUE, becoming the first Crusader since 2009 to open his Valpo career with three straight double-figure games.
- Golder scored 17 points on 6-of-9 shooting and added four rebounds, three assists and three blocks in the victory over Trinity Christian.
- Golder debuted for the Crusaders with a 12-point, 10-rebound double-double in the win over North Park.
- Golder comes to Valpo with three seasons of eligibility after playing last season at North Idaho College.
- Golder averaged 18.9 points per game on 55%/39%/81% shooting last season for NIC and also recorded 6.6 rebounds per game.



Contact: AARON LEAVITT Aaron.Leavitt@valpo.edu **Office:** 219.464.6953 **Cell:** 219.476.6680 www.valpoathletics.com

Valpo Sports Media Relations Athletics-Recreation Center 1009 Union Street Valparaiso IN 46383

#### Parker Hazen

- Hazen knocked down both of his field goal attempts in the win over Kent State.
- Hazen scored eight points in the victory over Trinity Christian.
- Hazen was ranked seventh in his class in the state of Indiana by ESPN.
- Hazen was named an Indiana Junior All-Star following his stellar 2015-16 season for Columbia City.

#### Marten Linssen

- Linssen pulled down five rebounds in just 11 minutes of action at Northwestern.
- After playing just nine minutes combined over the previous three games, Linssen played a key 21 minutes off the bench in the win over Kent State, going 5-of-5 from the floor for 12 points and seven rebounds.
- Linssen pulled down 14 rebounds over his first three games as a Crusader.
- Linssen most recently played for Bayer Giants Leverkusen, splitting time between their Pro B squad and their NBBL youth team.
- Linssen was a member of the 2017 NBBL All-Star Team, averaging 12.8 points and 8.9 rebounds per game.
- Linssen was a member of the fourth-place u18 German national team at the 2016 u18 European Championships.

#### Mileek McMillan

- McMillan tallied six points last time out at UC Riverside.
- McMillan scored all seven of his points in the second half and came up with a key block versus Samford.
- McMillan posted five points and three rebounds in the win over Trinity Christian.
- McMillan was a key contributor to Merrillville's success as a junior, averaging nearly seven rebounds per game for the Pirates as they finished the year with a 22-2 record.
- McMillan stood out at the Indiana Top 80 camp last October, being named the camp's Mr. Defender.

#### Ryan Fazekas

- Fazekas is a transfer from Providence who will sit out this season and have two years of eligibility remaining.
- Fazekas appeared in 58 games in his two years with the Friars, making 19 starts.
- Fazekas was named an Indiana All-Star following his senior year at Marquette Catholic H.S., as well as a Indiana Junior All-Star after junior campaign.

### Steven Helm

- Helm is a transfer from Carroll College who will sit out this season and have three years of eligibility remaining.
- Helm averaged 6.3 points per game in 17.8 minutes per game as a freshman for Carroll in 2016-17.
- Helm led the state in free throw shooting as a senior at Valparaiso H.S. and averaged a team-high 16.1 ppg.

## **Superlatives**

#### **Double-Digit Scoring:**

Valpo - 37.

(Evelyn-8; Golder-7; Walker-7; Burton-6; Smits-4; Joseph-2; Bradford-1; Linssen-1; Sorolla-1) Opponents - 32.

## **Double-Digit Rebounding:**

Valpo - 3. (Golder-1; Joseph-1; Sorolla-1) Opponents - 3.

#### **Double Doubles:**

Valpo - 1. (Golder-1) Opponents - 2.

#### **Dunks:**

Valpo - 30. (Golder-10; Smits-4; Burton-3; Hazen-3; Sorolla-3; Walker-3; Kiser-2;

McMillan-2) Opponents - 11.

		Valpo \	When		
20	)17-18	Under Lottich		2017-18	<b>Under Lottich</b>
Playing at home	5-0	20-2	Outrebounding opponents	8-2	30-4
Playing on the road	2-4	9-10	Outrebounded by opponents	1-2	3-8
Playing at a neutral site	2-0	4-1			
			Outscoring opponents	9-0	33-0
Playing at night (5 p.m. or later local)	8-3	25-10	Outscored by opponents	0-4	0-13
Playing during the day (noon-4:59 p.m.)	1-1	8-3	Better FG% than opponents	9-1	29-4
Playing during the morning (before noon)	0-0	0-0	Worse FG% than opponents	0-3	4-9
, , ,			Worse I G/o than opponents	0.5	7,7
Leading at halftime	8-1	27-1	Better FT% than opponents	6-1	23-5
Tied at halftime	1-0	1-0	Worse FT% than opponents	2-4	9-9
Trailing at halftime	0-3	5-12			
Playing overtime	0-0	0-1	Fewer turnovers than opponents	5-1	16-5
			More turnovers than opponents	3-3	16-8
Playing in November	8-0	15-1	Scoring 80 or more points	5-0	16-1
Playing in December	1-4	5-6	Scoring 80 or more points Scoring 70-79 points	4-1	13-3
Playing in January	0-0	7-1	Scoring 60-69 points	0-1	4-4
Playing in February	0-0	6-3	Scoring less than 60 points	0-2	0-5
Playing in March	0-0	0-2			
			Opponents score 80 or more points	0-2	2-8
Playing on Sunday	1-0	6-1	Opponents score 70-79 points	1-2	7-4
Playing on Monday	2-0	5-0	Opponents score 60-69 points	5-0 3-0	14-0 10-1
Playing on Tuesday	2-0	4-1	Opponents score less than 60 points	3-0	10-1
Playing on Wednesday	1-1	3-2	Game decided by 5 points or less	0-1	3-3
Playing on Thursday	0-2	3-4	Game decided by 6-10 points	4-0	11-1
Playing on Friday	2-0	6-2	Game decided by 11-15 points	0-1	5-3
Playing on Saturday	1-1	6-3	Game decided by more than 15 points	5-2	14-6
, ,					





Contact: AARON LEAVITT Aaron.Leavitt@valpo.edu **Office:** 219.464.6953 **Cell:** 219.476.6680 www.valpoathletics.com

Valpo Sports Media Relations Athletics-Recreation Center 1009 Union Street Valparaiso IN 46383

## 2017-18 Valparaiso Men's Basketball Roster

#	Name	Pos.	Ht.	Wt.	Yr.	Hometown/High School [Prev. School]
0	Parker Hazen	F	6-7	210	Fr.	Columbia City, Ind./Columbia City
1	Micah Bradford	G	6-2	155	So.	Bourbonnais, Ill./Bradley-Bourbonnais
2	<b>Tevonn Walker</b>	G	6-2	210	Sr.	Montreal, Quebec/Vanier College
3	Max Joseph	G	6-2	210	Sr.	Montreal, Quebec/Vanier College
4	Bakari Evelyn	G	6-2	180	R-So.	Detroit, Mich./Hillcrest [Ariz.] Academy/Southfield Christian [Nebraska]
5	Markus Golder	G/F	6-6	195	R-So.	Portland, Ore./Clackamas [North Idaho]
10	Joe Burton	G/F	6-6	210	R-Jr.	Porter, Texas/Atascocita [Oklahoma State]
12	<b>Marten Linssen</b>	F	6-8	240	Fr.	Dusseldorf, Germany/Schloss-Gymnasium Benrath
14	Jaume Sorolla	C	7-0	245	So.	Tortosa, Spain/Sunrise Christian [Kan.] Academy
15	Steven Helm	G	6-2	180	So.*	Valparaiso, Ind./Valparaiso [Carroll]
21	Derrik Smits	C	7-2	240	R-So.	Zionsville, Ind./Zionsville
23	Mileek McMillan	F	6-8	220	Fr.	Merrillville, Ind./Merrillville
33	John Kiser	G/F	6-5	205	So.	Noblesville, Ind./Noblesville
35	Ryan Fazekas	G/F	6-8	215	Jr.*	Chesterton, Ind./Marquette Catholic [Providence]

<sup>\* -</sup> indicates player must sit out the 2017-18 season due to NCAA transfer regulations

## **Coaching Staff**

Head Coach: **Matt Lottich** (Stanford, 2004) – 2<sup>nd</sup> season Associate Head Coach: **Luke Gore** – 16<sup>th</sup> season Assistant Coaches: **David Ragland** – 2<sup>nd</sup> season; **Emanuel Dildy** – 1<sup>st</sup> season

Director of Basketball Operations: **Joel Zimba** – 2<sup>nd</sup> season Strength and Conditioning Coach: **Derek Bol** - 6<sup>th</sup> season

# Among the Missouri Valley Conference Leaders

Individual Leaders (among top 5)

IIIui	riduai Leaders (anno	ng top $S_j$	
Bakari Evelyn	Free Throw Pct.	4th	.837
Max Joseph	Steals	t-4th	1.4
Te	am Leaders (among	g top 3)	
Steals		1st	7.8
3-Point Pct. Def	2nd	.296	
Rebounding Offense 2nd			40.0
Rebounding Ma	2nd	+7.8	
Scoring Margin		3rd	+8.8
Rebounding Det	3rd	32.2	

## **Pronunciation Guide**

Bakari Evelyn - buh-KAR- ee EE-vuh- lynn

**John Kiser -** KY-zer **Marten Linssen** – LYNN-sen

Matt Lottich - lot-ICK

Mileek McMillan - muh-LEEK

**Jaume Sorolla -** HAO-may [or goes by Jay] suh-ROY- uh **Tevonn Walker -** tuh-VONN (First syllable sounds like the Le in LeBron)

## Valpo Versus Indiana State

All-time series: Indiana State leads 50-31 At Valpo: Indiana State leads 23-17 At Indiana State: Indiana State leads 27-14 Current streak: Valpo W2 Current streak at Valpo: Valpo W3 Current streak at Indiana State: Valpo W1 Last 10: Valpo leads 6-4

## **Last 10 Meetings**

Last 10 Meetings						
Date	Site	W/L	Score			
Dec. 17, 2016	Valparaiso, Ind.	W	89-71			
Dec. 9, 2015	Terre Haute, Ind.	W	69-63			
Dec. 9, 2004	Terre Haute, Ind.	L(ot)	70-68			
Dec. 8, 2003	Valparaiso, Ind.	W	59-53			
Nov. 26, 2002	Valparaiso, Ind.	W	81-56			
Nov. 21, 2001	Terre Haute, Ind.	W	71-54			
Mar. 5, 1977	Valparaiso, Ind.	L	77-70			
Jan. 19, 1976	Terre Haute, Ind.	L	75-70			
Dec. 14, 1974	Valparaiso, Ind.	W	86-77			
Jan. 4, 1974	Terre Haute, Ind.	L	83-79			



## 2017-18

# Valparaiso University Men's Basketball

Contact: AARON LEAVITT Aaron.Leavitt@valpo.edu Office: 219.464.6953 Cell: 219.476.6680 www.valpoathletics.com Valpo Sports Media Relations Athletics-Recreation Center 1009 Union Street Valparaiso IN 46383



## **Matt Lottich**

Head Coach 2nd Season \* Stanford, 2004 33-13 Overall and at Valpo

Matt Lottich continued the Valparaiso University men's basketball program's run of success in his first season as head coach of the Crusaders, and is poised to keep the program at a high level as he enters his second season in charge in 2017-2018.

In his first season at the helm of the Crusader men's basketball program, Lottich guided Valpo to its fifth Horizon League regular season championship in the last six years as he led the Crusaders to 24 wins and

an at-large berth into the NIT. Lottich's inaugural season as head coach was highlighted by a home win over a nationally-ranked Rhode Island squad, as well as neutral-site wins over Alabama and BYU to capture the MGM Grand Main Event.

Lottich coached the Horizon League Player of the Year and an NABC Third Team All-American in Alec Peters, guiding the senior as he closed out one of the top careers in program history. Peters enjoyed his finest season as a senior, ranking among the top-20 in the nation in both scoring and rebounding and breaking five of Valpo's career records.

Lottich was hired as the 22nd head coach in the history of the Valpo men's basketball program in April of 2016. Lottich, who had served the previous three seasons as an assistant coach on the Crusaders' staff, became just the program's fifth head coach in the last 36 years.

Lottich arrived at Valparaiso University in summer 2013 and helped guide the Crusaders to 78 victories over his three seasons as an assistant. Valpo won two Horizon League regular season championships and one league tournament title over those three years.

The Crusaders recorded the top two victory totals in program history over Lottich's final two years as an assistant. Valpo broke the previous school record for wins in a season during the 2014-2015 campaign, winning 28 games and earning a berth in the NCAA Tournament. Then, the 2015-2016 season saw Valpo win a program-record 30 games and advance to the NIT championship game at Madison Square Garden.

Lottich brings nearly a decade of professional playing experience to the head coaching position at Valparaiso University. Lottich spent eight years playing professionally in Japan for the Oita Heat Devils and the Osaka Evessa, earning All-Star recognition four times. He also played one season in Germany in the Bundesliga for the Dusseldorf Giants, played one season in New Zealand in the NBL for the Harbor Heat and was a member of the New Jersey Nets' summer league team in 2004.

Lottich played collegiately at Stanford University from 2000 through 2004. As a senior in 2003-2004, he helped lead the Cardinal to the Pac-10 title while earning NABC All-Star plaudits, awarded to the top-15 seniors in college basketball. He was also a member of the Wooden Award midseason watch list and was an Honorable Mention All Pac-10 selection as a senior. Lottich was also a member of the program's conference championship squad as a freshman in 2000-2001 and still ranks among Stanford's single-season and career leaders in 3-pointers made.

Off the court, Lottich came to Valpo from the National Collegiate Scouting Association, where he started in January 2013. Lottich ascended to the position of head scout during his time with the NCSA, which helps high school athletes navigate the world of college recruiting. Lottich also co-founded the TEAM Life Skills basketball camp in 2004 and spent nine years managing and developing the camp.

Lottich played his prep basketball at New Trier [Ill.] H.S., where he was named the Chicago Tribune Athlete of the Year in 2000 and holds the distinction of being the program's all-time leading scorer. Lottich graduated from Stanford University in 2004 and currently resides in Valparaiso with his wife, Kylan, and their four children: Grace, Matthan, Christian and Landon.

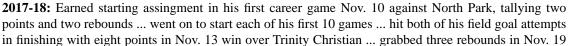


Contact: AARON LEAVITT Aaron.Leavitt@valpo.edu Office: 219.464.6953 Cell: 219.476.6680 www.valpoathletics.com

Valpo Sports Media Relations Athletics-Recreation Center 1009 Union Street Valparaiso IN 46383

# **#0 Parker Hazen**

# Forward \* 6'7" \* 210 lbs. \* Freshman Columbia City, Ind. Columbia City H.S.





win over Southeastern Louisiana ... knocked down both of his field goal attempts to finish with four points Nov. 24 in win against Kent State ... pulled down four rebounds in Nov. 28 win over Utah State ... tallied three points and four rebounds off the bench in Dec. 18 win over Santa Clara.

**Prep:** Ranked seventh in his class in the state of Indiana by ESPN ... named an Indiana Junior All-Star following his stellar 2015-16 season for Columbia City ... averaged 15.8 points and 6.6 rebounds per game as a junior, helping to lead Columbia City to its second consecutive sectional title ... played Spiece Indy Heat program in the Nike EYBL.

**Personal:** Son of Dave and Kathleen Hazen ... major is exercise science.

### **2017-18 SEASON HIGHS**

 Points
 8, Trinity Christian (11/13/17)

 Rebounds
 4, twice (M.R. 12/18/17)

 Assists
 1, four times (M.R. 11/28/17)

 Steals
 1, at Santa Clara (12/18/17)

 Blocks
 1, at #21/21 Purdue (12/7/17)

 FG Made
 2, twice (M.R. 11/24/17)

 3PT Made
 4, Trinity Christian (11/13/17)



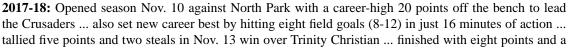


Contact: AARON LEAVITT Aaron.Leavitt@valpo.edu **Office:** 219.464.6953 **Cell:** 219.476.6680 www.valpoathletics.com

Valpo Sports Media Relations Athletics-Recreation Center 1009 Union Street Valparaiso IN 46383

# **#1 Micah Bradford**

# Guard \* 6'2" \* 155 lbs. \* Sophomore Bourbonnais, III. Bradley-Bourbonnais H.S.





pair of assists in win at SIUE Nov. 15 ... scored eight points - including two 3-pointers - in Nov. 19 victory over Southeastern Louisiana ... tallied eight points and four rebounds in win over Samford Nov. 21 ... scored five key points late in the first half of Nov. 25 win over UNCW ... finished with nine points, four rebounds and three assists without committing a turnover Dec. 14 at Northwestern ... knocked down pair of 3-pointers in eight-point effort in win at Santa Clara Dec. 18.

2016-17: Appeared in all 33 games for the Crusaders as a freshman, starting on 11 occasions ... averaged 4.0 points in 14 minutes per game ... scored in double figures three times ... started 11 consecutive Horizon League contests for Valpo Jan. 12-Feb. 17, a stretch during which the Crusaders went 9-2 ... opened career with seven points in 14 minutes of run Nov. 11 versus Southern Utah ... tallied 12 points in Nov. 14 win over Coppin State, including a 4-for-4 effort from the foul line ... also grabbed a season-high five rebounds in the win over the Eagles, a mark he would match Feb. 2 at Milwaukee ... scored eight points apiece in wins over Indiana State (Dec. 17) and Chicago State (Dec. 28) ... made first career start at Youngstown State Jan. 12 ... poured in 11 points in Jan. 16 victory over Green Bay ... knocked down a trio of 3-pointers in win against Northern Kentucky Jan. 29 ... scored season-high 14 points in Feb. 2 victory at Milwaukee, going 5-of-8 from the field - including 3-for-4 from 3-point range - in a season-high 32 minutes of action ... handed out season-best four assists and tallied a pair of steals in Feb. 19 win at Detroit Mercy, as well as recording his first career dunk ... came up with highlight reel play against the Titans as well, hitting a 65-footer that didn't count at halftime buzzer as it ricocheted off of the shot clock before falling through the basket.

**Prep:** A four-year letterwinner for the Boilermakers ... All-Area choice as a senior, averaged 19.2 points, 5.2 rebounds, 3.9 assists and 3 steals per game ... two-time All-Conference selection ... averaged 21 points per game as a junior ... ranked among the top-20 prospects in the Illinois Class of 2016 ... finished career as Bradley-Bourbonnais' all-time leading scorer.

**Personal:** Son of Barry and Aisha Bradford ... undecided upon major.

	CAREER HIGHS
Points	20, North Park (11/10/17)
Rebounds	5, twice (M.R. 2/2/17)
Assists	4, at Detroit Mercy (2/19/17)
Steals	2, three times (M.R. 12/20/17)
Blocks	1, at UC Riverside (12/20/17)
FG Made	8, North Park (11/10/17)
3PT Made	3, twice (M.R. 2/2/17)
FT Made	4, Coppin St. (11/14/16)

2017-18 SEASON HIGHS			
Points	20, North Park (11/10/17)		
Rebounds	4, three times (M.R. 12/20/17)		
Assists	3, at Northwestern (12/14/17)		
Steals	2, twice (M.R. 12/20/17)		
Blocks	1, at UC Riverside (12/20/17)		
FG Made	8, North Park (11/10/17)		
3PT Made	2, five times (M.R. 12/18/17)		
FT Made	3, at SIUE (11/15/17)		

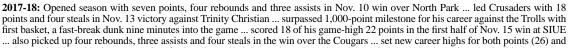


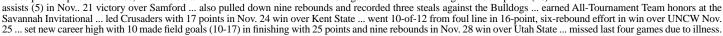


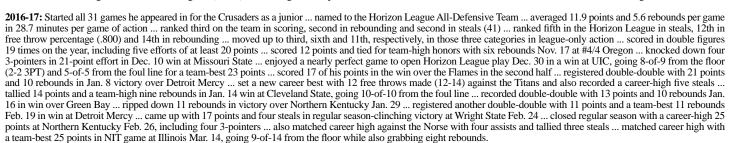
Contact: AARON LEAVITT Aaron.Leavitt@valpo.edu Office: 219.464.6953 Cell: 219.476.6680 www.valpoathletics.com Valpo Sports Media Relations Athletics-Recreation Center 1009 Union Street Valparaiso IN 46383

# #2 Tevonn Walker

# Guard \* 6'2" \* 210 lbs. \* Senior Montreal, Quebec, Canada Vanier College







2015-16: Played in 31 games during his sophomore campaign, starting on 26 occasions ... averaged 8.8 points and 3.4 rebounds per game ... tallied 50 assists on the season, third-most on the team ... scored in double figures on 13 occasions ... led Valpo in scoring four times ... paced Crusaders with 17 points in rout of Iona Nov. 15, going 5-of-8 from the field and a perfect 6-of-6 from the foul line ... knocked down 6-of-11 from the floor in 12-point, five-rebound effort in nationally-televised win at Rhode Island Nov. 17 ... led Valpo with 14 points at #25 Oregon Nov. 22 ... tied for team-high honors two nights later in win at Oregon State, finishing with 15 points ... after missing nearly a month due to injury, returned to lineup Dec. 19 in win over Missouri State with 18 points on 7-of-13 shooting and six rebounds ... set new career best with five assists and also pulled down six rebounds in Horizon League opener Jan. 2 versus UIC ... poured in a career-high 24 points to lead the Crusaders to win at Oakland Jan. 8 ... knocked down career-best six 3-pointers (6-of-8) against the Golden Grizzlies and also grabbed seven rebounds ... followed two days later with 21-point effort at Detroit, including an 8-of-10 mark from the foul line ... grabbed season-high nine rebounds in just 18 minutes of play in Jan. 18 win at Youngstown State ... scored 13 points at Quicken Loans Arena in win over Cleveland State Feb. 16 ... missed Horizon League Championship semifinal and opening round of NIT due to injury suffered in regular season finale ... returned to lineup in second-round NIT matchup with Florida State.

2014-15: Appeared in all 34 games in his freshman season at Valpo, making 33 starts ... named to the Horizon League All-Freshman Team ... averaged 10.3 points and 3.4 rebounds per game ... ranked third on the team in scoring and led the Crusaders with 37 steals ... finished the season 14th in the league in steals, 15th in free throw percentage and 20th in scoring ... scored in double figures 19 times ... led Valpo in scoring three times and in assists on seven occasions ... opened career with 16-point effort in win over East Tennessee State Nov. 14, going 8-of-8 from the free throw line ... posted season-high four steals Nov. 21 against Arkansas-Pine Bluff, a mark he matched Feb. 15 at Milwaukee ... scored 16 points in just 17 minutes of action in win over Maine Nov. 23 ... recorded season-best four assists in back-to-back games Dec. 20 at IPFW and Dec. 21 versus Goshen ... poured in season-high 22 points at Oakland in Horizon League opener Jan. 2, going 8-of-13 from the field ... named Horizon League Freshman of the Week Jan. 5 ... pulled down a Valpo season-best 13 rebounds at Oakland in Horizon League opener Jan. 23 ... scored in double figures in six consecutive games Jan. 26-Feb. 15 ... scored 19 points in league win over Detroit Feb. 4 ... led Valpo with 20 points in home win over Green Bay Feb. 13 ... capped streak of six straight games in double figures Feb. 15 at Milwaukee with 12 points and six rebounds ... two of his points against the Panthers came on a fast-break dunk over Milwaukee's 6'10" JJ Panoske, a play which ranked #9 on SportsCenter's Top 10 Plays of the Day ... named league Freshman of the Week for a second time Feb. 16, as well as the Lou Henson Award National Player of the Week ... closed the regular season by scoring 11 points, hitting all four of his field goal attempts in regular season title-clinching win at Cleveland State Feb. 27 ... matched season high with three 3-pointers in the NCAA Tournament against Maryland Mar. 20, finishing with 14 points.

**Prep:** Most recently played for Vanier College ... one of just ten players named to the CCAA All-Canadian Team in 2013-14 ... ranked eighth in his class by Hoopstars Canada and tenth by North Pole Hoops ... named RSEQ Player of the Year as a senior and repeated as a member of the RSEQ First Team All-Star squad ... teamed up with fellow Crusader Max Joseph to lead 2013-14 Cheetahs to a 16-2 record in the regular season and the RSEQ league championship ... Vanier went on to win Provincial Cham-

	CAREER HIGHS
Points	26, Samford (11/21/17)
Rebounds	13, at Green Bay (1/23/15)
Assists	5, Samford (11/21/17)
Steals	5, Detroit Mercy (1/8/17)
Blocks	1, seven times (M.R. 1/27/17)
FG Made	10, Utah St. (11/28/17)
3PT Made	6, at Oakland (1/8/16)
FT Made	12, Detroit Mercy (1/8/17)

pionship as well and advanced to bronze medal match at CCAA National Championship ... led the league and ranked 14th nationally, averaging 20.8 points per game ... also played football, where he was an All-League running back ... played AAU for Brookwood Elite (2012-2013) and Red Rush (2009-2011).

**Personal:** Tevonn is the son of Alicea Walker ... major is marketing with a computer science minor.

2017-18	SEASON HIGHS
Points	26, Samford (11/21/17)
Rebounds	9, twice (M.R. 11/28/17)
Assists	5, Samford (11/21/17)
Steals	4, twice (M.R. 11/15/17)
Blocks	
FG Made	10, Utah St. (11/28/17)
3PT Made	3, twice (M.R. 11/21/17)
FT Made	10, vs. UNCW (11/25/17)





Contact: AARON LEAVITT Aaron.Leavitt@valpo.edu Office: 219.464.6953 Cell: 219.476.6680 www.valpoathletics.com

Valpo Sports Media Relations Athletics-Recreation Center 1009 Union Street Valparaiso IN 46383

# #3 Max Joseph

# Guard \* 6'2" \* 210 lbs. \* Senior Montreal, Quebec, Canada Vanier College

2017-18: Went 3-of-4 from the field in scoring 10 points in season-opening win over North Park Nov. 10 ... tallied four points and five rebounds in win over Trinity Christian Nov. 13 ... scored five points and grabbed a team-best six rebounds Nov. 15 in win at SIUE ... pulled down four rebounds and handed out two assists Nov. 19 in win over Southeastern Louisiana ... filled stat sheet with six points, five rebounds and a career-best six assists while committing just one turnover in win over Samford Nov. 21 ... scored four points,



grabbed three boards and handed out two assists in Nov. 24 win over Kent State ... finished with four points, four rebounds and two steals the next night as Crusaders beat UNCW ... posted six points and six rebounds off the bench in Nov. 28 win against Utah State ... tallied six points Dec. 7 at #21/21 Purdue ... set new career high with game-high 11 rebounds Dec. 9 at Ball State ... also contributed eight points and three assists in 32 minutes off the bench against the Cardinals ... posted eight points and four assists while matching his career best with four steals in win at Santa Clara Dec. 18 ... matched career high with 15 points on 5-of-9 shooting from the floor Dec. 20 at UC Riverside, adding three rebounds, three assists and three steals.

2016-17: Played in 32 games for the Crusaders as a junior, starting three times ... averaged 5.7 points and 2.9 rebounds per game while playing an average of 22 minutes per contest ... averaged 1.1 steals/game within Horizon League play, good for 12th in the league ... opened season Nov. 11 in win over Southern Utah with 13 points and six rebounds, including a career-best 6-for-6 effort from the foul line ... set a new career high with 15 points on Nov. 14 in victory over Coppin State, going 6-for-7 from the floor ... filled up the stat sheet in Nov. 23 victory over BYU to win the MGM Grand Main Event, finishing with six points, eight rebounds and five assists ... set then-career best in the rebounding column and matched career high for assists against the Cougars ... registered eight points, four assists and three steals in Jan. 14 win at Cleveland State ... again matched career high with five assists and knocked down a pair of 3-pointers Jan. 16 in victory over Green Bay ... connected on all three of his field goal attempts, including two triples, in a 10-point effort in win over UIC Jan. 22 ... averaged 8.7 points per game over the season's final seven games, scoring at least seven points in all seven contests ... registered nine points and six rebounds in win over Milwaukee Feb. 21 ... closed regular season with 12-point effort at Northern Kentucky Feb. 26 ... set new career high with nine rebounds while also scoring seven points against Milwaukee at the Horizon League Championship Mar. 4 ... earned start in NIT game at Illinois Mar. 14, finishing with nine points and five rebounds.

2015-16: Saw action in 24 games in his sophomore year at Valpo, averaging 7.4 minutes/game ... made first career start Nov. 18 agianst IU Kokomo ... set new career bests with five rebounds and five assists while also recording three steals in Nov. 15 rout of Iona ... surpassed career high for rebounds with seven versus IU Kokomo, while matching career best with five assists and scoring six points ... tied career high by scoring nine points in Nov. 19 win over Trinity Christian ... hit all four of his free throw attempts in the victory over the Trolls to set new career best ... scored two points and handed out two assists in Jan. 18 victory at Youngstown State ... grabbed two rebounds Jan. 28 against Cleveland State ... matched career high with four free throws in six-point effort against Youngstown State Jan. 30.

2014-15: Appeared in 28 games in his first season as a Crusader ... averaged 10.9 minutes per game off the bench ... debuted Nov. 14 against East Tennessee State with three points in 14 minutes ... played 22 minutes against IU South Bend Nov. 19, grabbing four rebounds and handing out three assists ... scored seven points, grabbed four rebounds and tallied four steals - the latter two season highs - in win over Trinity International Dec. 10 ... stepped up as the backup point guard following Keith Carter's injury, averaging 16.4 minutes per game in the 10 games Carter missed, nine of which were Valpo wins ... had assist-to-turnover ratio of better than 2-to-1, committing just nine turnovers in 164 minutes, during that stretch ... had season-best nine points in season-high 26 minutes of playing time in win over UIC Jan. 8, going a perfect 3-of-3 from the field, including two 3-pointers ... also grabbed three rebounds and dished out three assists against the Flames ... also had three assists Jan. 10 versus Cleveland State, Jan. 20 at Youngstown State and Jan. 31 at UIC ... went on Athletes in Action trip to Poland during summer of 2015.

Prep: Joined forces with fellow Crusader Tevonn Walker at Vanier College last year ... helped Cheetahs to a 16-2 record in the regular season and the RSEQ league championship ... Vanier went on to win Provincial Championship as well and advanced to bronze medal match at CCAA National Championship ... earned First Team All-Star honors at the national tournament ... a RSEQ Second Team All-Star ... averaged 10 points, 5.9 rebounds and 3.4 assists per game, the latter mark ranking fifth in the league ... led league in assist/turnover ratio and ranked second in free throw percentage (76.4%) ... won Provincial title as well in 2012 while at Ahuntsic and helped squad to fifth-place

	CAREER HIGHS
Points	15, twice (M.R. 12/20/17)
Rebounds	11, at Ball St. (12/9/17)
Assists	6, Samford (11/21/17)
Steals	4, twice (M.R. 12/18/17)
Blocks	2, twice (M.R. 12/28/16)
FG Made	6, Coppin St. (11/14/16)
<b>3PT Made</b>	2, six times (M.R. 12/20/17)
FT Made	6. Southern Utah (11/11/16)

finish nationally ... previously played for the Parc Ex Knights ... ranked 22nd in his class nationally by North Pole Hoops ... played AAU basketball for Brookwood Elite.

**Personal:** Max is the son of Nadege Joseph ... major is international business.

2017-18 SEASON HIGHS					
Points	15, at UC Riverside (12/20/17)				
Rebounds	11, at Ball St. (12/9/17)				
Assists	6, Samford (11/21/17)				
Steals	4, at Santa Clara (12/18/17)				
Blocks					
FG Made	5, at UC Riverside (12/20/17)				
3PT Made	2, at UC Riverside (12/20/17)				
FT Made	4, North Park (11/10/17)				



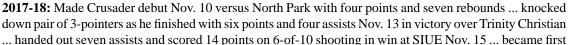


Contact: AARON LEAVITT Aaron.Leavitt@valpo.edu Office: 219.464.6953 Cell: 219.476.6680 www.valpoathletics.com

Valpo Sports Media Relations Athletics-Recreation Center 1009 Union Street Valparaiso IN 46383

# #4 Bakari Evelyn

# Guard \* 6'2" \* 180 lbs. \* R-Sophomore Detroit, Mich./Hillcrest Academy/ Southfield Christian H.S. [Nebraska]





Crusader since November of 2010 to score at least 14 points and dish out at least seven assists in the same game ... followed with another 14-point effort in win over Southeastern Louisiana Nov. 19, dishing out four assists as well ... named co-MVP of Savannah Invitational following pair of standout efforts in Georgia ... finished with 13 points and six assists in Nov. 24 win over Kent State ... exploded for career-best game in tournament finale against UNCW the next night, hitting 8-of-11 from the floor - including three 3-pointers - and 11-of-12 from the foul line for a career-high 30 points ... also set a new career best with eight rebounds against the Seahawks ... tallied 10 points and four assists in win over Utah State Nov. 28 ... filled up the stat sheet Dec. 9 at Ball State, finishing with 14 points, five rebounds, six assists and two steals ... went 6-of-7 from the foul line as he totaled 11 points to go with four assists and two steals in Dec. 18 win at Santa Clara ... registered 13 points, three assists and three steals at UC Riverside Dec. 20.

2016-17: Sat out season due to NCAA transfer regulations ... retained three seasons of eligibility.

**2015-16** (**Nebraska**): Appeared in 18 games as a freshman for the Cornhuskers ... scored 24 points and grabbed nine rebounds ... knocked down all eight of his free throw attempts ... scored season-best seven points in win over Mississippi Valley State ... scored four points and grabbed two rebounds in Big Ten victory over Rutgers.

**Prep:** Played as a senior for Hillcrest (Ariz.) Academy, averaging 25.4 points, 5.3 rebounds and 4.3 assists per game ... scored 30 or more points on three occasions ... spent first three seasons at Southfield (Mich.) Christian, helping team to 73-7 record and three consecutive Class D state titles ... averaged 17.4 points and 4.4 assists per game as a junior ... First Team All-State as a sophomore.

Personal: Son of Gerald Evelyn and Sandee Stone ... major is sports management, with a business minor.

2017-18	8 SEASON HIGHS
Points	30, vs. UNCW (11/25/17)
Rebounds	8, vs. UNCW (11/25/17)
Assists	7, at SIUE (11/15/17)
Steals	3, at UC Riverside (12/20/17)
Blocks	1. SE Louisiana (11/19/17)
FG Made	8, vs. UNCW (11/25/17)
<b>3PT Made</b>	3, vs. UNCW (11/25/17)
FT Made	11, vs. UNCW (11/25/17)

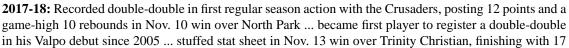





Contact: AARON LEAVITT Aaron.Leavitt@valpo.edu Office: 219.464.6953 Cell: 219.476.6680 www.valpoathletics.com Valpo Sports Media Relations Athletics-Recreation Center 1009 Union Street Valparaiso IN 46383

# **#5 Markus Golder**

# Guard/Forward \* 6'6" \* 195 lbs. \* R-Sophomore Portland, Ore. Clackamas H.S. [North Idaho]





points - 15 of which came in the second half - four rebounds, three assists, three blocked shots and two steals ... chipped in 10 points and five rebounds in 18 minutes of action Nov. 15 in win at SIUE ... capped victory against the Cougars with emphatic two-handed slam on a fast-break alley oop in the final minute ... is the first Valpo player to debut for the Crusaders with double-figure scoring efforts in his first three games since 2009 ... scored eight points Nov. 19 in win over Southeastern Louisiana ... finished with 10 points and six rebounds - including five offensive - in Nov. 21 win over Samford ... went 5-of-7 from the field, including pair of 3-pointers, in 15-point effort in win versus Kent State Nov. 24 ... earned first career start Dec. 9 at Ball State, finishing with eight points and seven rebounds ... tallied 10 points and six rebounds Dec. 14 at Northwestern ... registered 12 points, five rebounds and four assists in win at Santa Clara Dec. 18 ... recorded six rebounds and a season-best three steals Dec. 20 at UC Riverside.

**North Idaho College:** Led the team as he averaged 18.9 points per game on 55% shooting from the floor as a redshirt freshman in 2016-17 ... also hit at a 39% clip from 3-point range and 81% from the foul line ... registered 6.6 rebounds per game ... helped lead the way as North Idaho finished the season with a 25-5 record, including a 13-3 mark in Northwest Athletic Conference play, and earned the NWAC East Region title ... redshirted as a freshman in 2015-16.

**Prep:** A three-year letterwinner for the Cavaliers ... earned First Team All-State and All-League accolades as a senior, leading Clackamas in scoring and rebounding ... helped the Cavaliers to back-to-back appearances in the state playoffs.

**Personal:** Son of Jessicah Golder ... major is communication.

2017-18 SEASON HIGH	HS
---------------------	----

**Points** 17, Trinity Christian (11/13/17) Rebounds 10, North Park (11/10/17) **Assists** 4, at Santa Clara (12/18/17) **Steals** 3, at UC Riverside (12/20/17) **Blocks** 3, Trinity Christian (11/13/17) **FG Made** 6, Trinity Christian (11/13/17) **3PT Made** 2, four times (M.R. 12/18/17) FT Made 4, twice (M.R. 11/13/17)

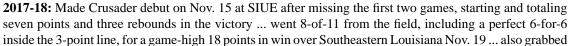




Contact: AARON LEAVITT Aaron.Leavitt@valpo.edu Office: 219.464.6953 Cell: 219.476.6680 www.valpoathletics.com Valpo Sports Media Relations Athletics-Recreation Center 1009 Union Street Valparaiso IN 46383

# **#10 Joe Burton**

# Guard/Forward \* 6'6" \* 210 lbs. \* R-Junior Porter, Texas Atascocita H.S. [Oklahoma State]





four rebounds and handed out three assists against the Lions ... again made all his two-point attempts, going 5-of-5 inside the arc and 7-of-8 overall, in 16-point, five-rebound effort in win over Samford Nov. 21 ... connected on 3-pointer with less than 30 seconds to go to help secure Nov. 24 win over Kent State ... also pulled down five rebounds against the Golden Flashes ... set a new Valpo best, leading all players with 19 points Dec. 7 at #21/21 Purdue ... went 6-of-7 from the foul line against the Boilermakers ... paced Crusaders with 17 points in Dec. 9 defeat at Ball State, hitting 6-of-11 from the floor - including 4-of-8 from 3-point range ... led Valpo with 16 points, including three 3-pointers, Dec. 14 at Northwestern ... scored a team-best 14 points, including three triples, in Dec. 18 win at Santa Clara ... currently suspended from program due to failure to meet University academic standards.

2016-17: Sat out season due to NCAA transfer regulations ... retained two seasons of eligibility.

**2015-16** (**Oklahoma State**): Saw action in 30 games off the bench as a sophomore for the Cowboys ... averaged 4.7 points and 1.4 rebounds per game ... shot 39.7% from 3-point range, fifth-best by a sophomore in program history ... scored in double figures four times, including a career-best 16 points versus West Virginia ... scored 13 points against Kansas State at the Big 12 Championship.

**2014-15** (**Oklahoma State**): Appeared in nine games as a freshman ... averaged 1.7 points and 0.6 rebounds per game ... scored season-best six points in win over Northwestern Oklahoma ... finished with five points in win over North Texas.

**Prep:** Played for the Atascocita Eagles ... finalist for Guy V. Lewis Award as a senior, presented annually to the top player in the Houston area ... an All-State Class 5A selection as a senior ... appeared in the "Battle for the Gulf" All-Star Game for Team Texas and was a member of the Blue team for the 2014 TABC All-Star Game ... an All-Greater Houston First Team choice as a senior ... named district MVP after leading squad to a district championship ... helped team to regional final ... averaged 22.5 points and 7.8 rebounds per game senior year.

Personal: Son of Patrick and Denise Burton ... major is communication.

### 2017-18 SEASON HIGHS

**Points** 19, at #21/21 Purdue (12/7/17) Rebounds 5, twice (M.R. 11/24/17) **Assists** 3, SE Louisiana (11/19/17) **Steals** 1, vs. UNCW (11/25/17) **Blocks** 2, twice (M.R. 12/9/17) FG Made 8, SE Louisiana (11/19/17) **3PT Made** 4, at Ball St. (12/9/17) FT Made 7, at Northwestern (12/14/17)



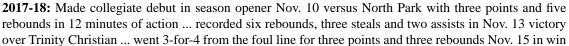


Contact: AARON LEAVITT Aaron.Leavitt@valpo.edu **Office:** 219.464.6953 **Cell:** 219.476.6680 www.valpoathletics.com

Valpo Sports Media Relations Athletics-Recreation Center 1009 Union Street Valparaiso IN 46383

# **#12 Marten Linssen**

# Forward \* 6'8" \* 240 lbs. \* Freshman Dusseldorf, Germany Schloss-Gymnasium Benrath





at SIUE ... enjoyed breakout game in Nov. 24 win over Kent State, when called upon due to foul trouble ... played 21 minutes and went a perfect 5-of-5 from the field to finish with 12 points and seven rebounds against the Golden Flashes ... grabbed five rebounds in 11 minutes Dec. 14 at Northwestern ... scored four points in five minutes of action in Dec. 18 win at Santa Clara ... notched four points and three rebounds Dec. 20 at UC Riverside.

**Germany:** Most recently played for Bayer Giants Leverkusen, splitting time between their Pro B league squad and their youth team in the NBBL ... member of the 2017 NBBL All-Star Team, averaging 12.8 points and 8.9 rebounds per game ... posted 4.4 points and 3.5 rebounds per game in action with the Pro B team ... played for head coach Achim Kuczmann, who coached Valpo head coach Matt Lottich when he played in Germany for Giants Dusseldorf ... member of the u18 German national team at the 2016 u18 European Championships, joining a talented frontcourt to help Germany place fourth.

**Personal:** Son of Odilo and Helga Linssen ... major is international business.

2017-18	SEASON HIGHS
Points	12, vs. Kent St. (11/24/17)
Rebounds	7, vs. Kent St. (11/24/17)
Assists	2, Trinity Christian (11/13/17)
Steals	3, Trinity Christian (11/13/17)
Blocks	1, five times (M.R. 12/14/17)
FG Made	5, vs. Kent St. (11/24/17)
3PT Made	
FT Made	3, twice (M.R. 11/15/17)

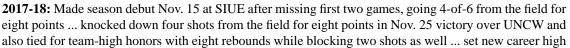




Contact: AARON LEAVITT Aaron.Leavitt@valpo.edu Office: 219.464.6953 Cell: 219.476.6680 www.valpoathletics.com Valpo Sports Media Relations Athletics-Recreation Center 1009 Union Street Valparaiso IN 46383

# #14 Jaume Sorolla

# Center \* 7'0" \* 245 lbs. \* Sophomore Tortosa, Spain Sunrise Christian [Kan.] Academy





in Nov. 28 win over Utah State with 16 points, going 5-of-6 from the floor and a career-best 6-of-7 from the foul line ... also grabbed eight rebounds in the win over the Aggies ... led all players with 10 rebounds - his first double-digit effort of the year in the category - in just 21 minutes of action Dec. 7 at #21/21 Purdue ... recorded four points and four rebounds in win at Santa Clara Dec. 18 ... finished with six points and four rebounds at UC Riverside Dec. 20.

2016-17: Played in 32 games for the Crusaders during his freshman season, starting on nine occasions ... averaged 5.2 points and 4.4 rebounds per game while playing an average of 19.1 minutes per contest ... scored in double figures five times and grabbed at least 10 rebounds twice ... stepped up game within Horizon League play, averaging 6.9 points and 4.9 rebounds per game on 54.8% shooting (2.9 points and 3.6 rebounds per game on 32.6% shooting in non-league play) ... led Crusaders with 30 blocked shots ... finished year tied for sixth in the Horizon League overall and tied for fifth within league play in blocked shots/game ... debuted against Southern Utah Nov. 11 with two points and three rebounds in eight minutes of action ... enjoyed best game of season to that point Dec. 7 at #6/7 Kentucky, coming off the bench to approach a double-double with eight points and nine rebounds ... stodd out in post Dec. 17 in win over Indiana State with eight points and season-high 12 rebounds ... picked up double-double versus Oakland on Jan. 6, finishing with 11 points and 10 rebounds to go with three blocked shots ... scored 12 points on three occasions within league play - Jan. 12 at Youngstown State (6-11 FG), Jan. 22 versus UIC (5-8 FG) and Feb. 9 versus Cleveland State (5-7 FG), all three of which were Valpo wins ... blocked three shots to match season best Jan. 27 against Wright State and Feb. 11 versus Youngstown State ... set new career best at Oakland on Feb. 17 with 14 points on 5-of-6 shooting from the field and 4-of-4 from the foul line ... also tallied nine rebounds against the Golden Grizzlies.

**Prep:** Spent 2015-16 season in the United States, playing at Sunrise Christian Academy in Wichita, Kansas ... has represented his native Spain in a number of FIBA competitions, including U16 and U18 European Championships ... most recently, was a member of Spain's gold-medal winning U20 European Championship gold medalist squad in July of 2016, averaging 4.7 points and 2.1 rebounds per game ... was a member of Spain's team at the 2014 U17 World Championships, averaging 7.3 points and 4.6 rebounds per game as the team came in fourth place ... started playing basketball for CB Cantaires ... spent six years playing in the FC Barcelona program.

**Personal:** Son of Paco Sorolla and Ada Menasanch ... major is international business.

	CAREER HIGHS
Points	16, Utah St. (11/28/17)
Rebounds	12, Indiana St. (12/17/16)
Assists	3, Cleveland St. (2/9/17)
Steals	2, Youngstown St. (2/11/17)
Blocks	3, three times (M.R. 2/11/17)
FG Made	6, at Youngstown St. (1/12/17)
3PT Made	
FT Made	6, Utah St. (11/28/17)

2017-18 SEASON HIGHS						
Points	16, Utah St. (11/28/17)					
Rebounds	10, at #21/21 Purdue (12/7/17)					
Assists	1, four times (M.R. 12/20/17)					
Steals	1, three times (M.R. 12/7/17)					
Blocks	2, twice (M.R. 11/28/17)					
FG Made	5, Utah St. (11/28/17)					
3PT Made						
FT Made	6, Utah St. (11/28/17)					



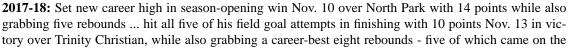


Contact: AARON LEAVITT Aaron.Leavitt@valpo.edu **Office:** 219.464.6953 **Cell:** 219.476.6680 www.valpoathletics.com

Valpo Sports Media Relations Athletics-Recreation Center 1009 Union Street Valparaiso IN 46383

# **#21 Derrik Smits**

# Center \* 7'2" \* 240 lbs. \* R-Sophomore Zionsville, Ind. Zionsville H.S.





offensive end ... tallied seven points and four rebounds in Nov. 15 victory at SIUE, hitting a career-best five free throws (5-6) ... went a perfect 6-for-6 from the floor to set a new career best for field goals made, finishing with 12 points, six rebounds and three assists in Nov. 19 win over Southeastern Louisiana ... pulled down six rebounds Nov. 21 in victory over Samford ... chipped in five points apiece in the Crusaders' two victories in Savannah - Nov. 24 over Kent State and Nov. 25 versus UNCW ... tallied four points, three rebounds and two blocked shots at #21/21 Purdue Dec. 7 ... finished two points off his career high Dec. 9 at Ball State, registering 12 points (3-4 FG; 6-8 FT) and six rebounds ... set new career high with his six made free throws against the Cardinals ... connected on all three of his shots from the floor for six points and handed out four assists Dec. 18 in win at Santa Clara ... recorded seven points and a team-high seven rebounds at UC Riverside Dec. 20.

**2016-17:** Appeared in all 33 games for the Crusaders during his first season of action, starting 15 consecutive games Dec. 28-Feb. 17 ... averaged 3.4 points and 2.2 rebounds per game in 12.8 minutes per game of play ... finished second on the team with 17 blocked shots on the year ... scored first career points in nine-point effort in win over Ball State Nov. 27 ... posted strong game to open Horizon League play at UIC Dec. 30, finishing with 11 points on 5-of-8 shooting and six rebounds - both of which were season highs ... would go on to grab six rebounds in a game four more times over the last two-plus months of the season ... hit all three of his field goal attempts to finish with eight points in Jan. 8 win over Detroit Mercy ... tallied nine points in win at Cleveland State Jan. 14 ... blocked season-high three shots in victory over UIC Jan. 22 ... went 5-of-7 from the floor for 10 points and recorded a season-best five assists in Feb. 9 win against Cleveland State ... went 4-for-5 from the field to finish with eight points at Detroit Mercy Feb. 19.

2015-16: Sat out season due to injury ... awarded medical redshirt and maintained four seasons of eligibility.

**Prep:** Named an Indiana All-Star following his senior year at Zionsville H.S. ... had eight points, five rebounds and three blocks in Indiana's win over Kentucky to clinch two-game series sweep ... averaged 14.9 points, 5.8 rebounds and 2.6 blocks per game as a senior, helping lead Zionsville to 19 wins ... scored 10.6 points per game as a junior ... a two-time All-Conference honoree ... played AAU for Spiece Indy Heat.

**Personal:** Son of Rik and Candice Smits ... father played 12 seasons in the NBA for the Indiana Pacers and was an NBA All-Star in 1998 ... major is communication, with a minor in business administration.

	CAREER HIGHS
Points	14, North Park (11/10/17)
Rebounds	8, Trinity Christian (11/13/17)
Assists	5, Cleveland St. (2/9/17)
Steals	1, seven times (M.R. 12/18/17)
Blocks	3, UIC (1/22/17)
FG Made	6, SE Louisiana (11/19/17)
3PT Made	
FT Made	6, at Ball St. (12/9/17)

2017-18 SEASON HIGHS						
Points	14, North Park (11/10/17)					
Rebounds	8, Trinity Christian (11/13/17)					
Assists	4, at Santa Clara (12/18/17)					
Steals	1, three times (M.R. 12/18/17)					
Blocks	2, at #21/21 Purdue (12/7/17)					
FG Made	6, SE Louisiana (11/19/17)					
3PT Made						
FT Made	6, at Ball St. (12/9/17)					



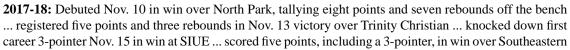


Contact: AARON LEAVITT Aaron.Leavitt@valpo.edu Office: 219.464.6953 Cell: 219.476.6680 www.valpoathletics.com

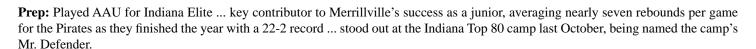
Valpo Sports Media Relations Athletics-Recreation Center 1009 Union Street Valparaiso IN 46383

# #23 Mileek McMillan

Forward \* 6'8" \* 220 lbs. \* Freshman Merrillville, Ind. Merrillville H.S.



Louisiana Nov. 19 ... scored seven second-half points in Crusader win over Samford Nov. 21 ... tallied six points in 15 minutes off the bench Dec. 20 at UC Riverside.



**Personal:** Son of Greg Lewis and Latina Cross ... major is sports management.



2017-10	OLAGON INGING
Points	8, North Park (11/10/17)
Rebounds	7, North Park (11/10/17)
Assists	2, Trinity Christian (11/13/17)
Steals	1, twice (M.R. 12/20/17)
Blocks	1, four times (M.R. 11/21/17)
FG Made	3, Samford (11/21/17)
3PT Made	1, five times (M.R. 12/20/17)
FT Made	4, North Park (11/10/17)

2017-18 SEASON HIGHS



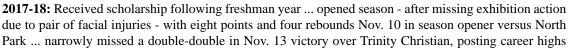


Contact: AARON LEAVITT Aaron.Leavitt@valpo.edu **Office:** 219.464.6953 **Cell:** 219.476.6680 www.valpoathletics.com

Valpo Sports Media Relations Athletics-Recreation Center 1009 Union Street Valparaiso IN 46383

# #33 John Kiser

# Guard/Forward \* 6'5" \* 205 lbs. \* Sophomore Noblesville, Ind. Noblesville H.S.





with nine points and nine rebounds ... totaled seven points and handed out two assists Nov. 15 in win at SIUE ... knocked down pair of 3-pointers and finished with six points, three rebounds and two assists in Nov. 19 victory against Southeastern Louisiana ... tallied five points, six rebounds and a career-best three assists in Nov. 21 win over Samford ... finished with three points and four rebounds in 19 minutes of action in Nov. 25 win over UNCW ... tied for team-high honors with six rebounds while making his first start of the year Dec. 14 at Northwestern ... posted six points and six rebounds in start in victory at Santa Clara Dec. 18.

2016-17: Walk-on saw action in 25 games in his first season with the Crusaders, earning a start Mar. 4 against Milwaukee at the Horizon League Championship ... played an average of 9.8 minutes/game, a mark which increased to 15.4 minutes/game over the season's final 10 games ... finished freshman year with 45 points scored and 53 rebounds, shooting 56.3% from the field ... debuted for Valpo with an assist Nov. 12 in win over Trinity Christian ... not only scored first career basket, but went 4-for-4 from the floor for eight points in Dec. 28 victory over Chicago State ... would match season high with eight points in the Horizon League Championship against Milwaukee Mar. 4 - leading the Crusaders in scoring - and in NIT action at Illinois on Mar. 14, where he went 4-for-6 from the field ... scored four points and grabbed five rebounds in Jan. 12 win at Youngstown State ... pulled down five boards and recorded a pair of steals at Green Bay Feb. 4 ... registered six rebounds in season-high 26 minutes of play in regular season finale at Northern Kentucky Feb. 26 ... totaled a season-best seven rebounds to go with his team-high eight points in league tournament play versus Milwaukee.

**Prep:** Averaged 21.2 points per game as a senior for the Millers, helping lead the team to a 14-9 record ... also averaged 6.9 rebounds and 3.3 assists per game ... played in the Hoosier Reunion Classic All-Star Game ... named an Indiana Junior All-Star following his junior season.

**Personal:** Son of Brian and Christina Kiser ... major is mechanical engineering.

	CAREER HIGHS
Points	9, Trinity Christian (11/13/17)
Rebounds	9, Trinity Christian (11/13/17)
Assists	3, Samford (11/21/17)
Steals	2, twice (M.R. 11/13/17)
Blocks	1, eight times (M.R. 12/18/17)
FG Made	4, twice (M.R. 3/14/17)
<b>3PT Made</b>	2, SE Louisiana (11/19/17)
FT Made	4, twice (M.R. 11/13/17)

2017-18	SEASON HIGHS
Points	9, Trinity Christian (11/13/17)
Rebounds	9, Trinity Christian (11/13/17)
Assists	3, Samford (11/21/17)
Steals	2, Trinity Christian (11/13/17)
Blocks	1, twice (M.R. 12/18/17)
FG Made	2, five times (M.R. 12/18/17)
3PT Made	2, SE Louisiana (11/19/17)
FT Made	4, twice (M.R. 11/13/17)



## 2017-18 Crusader

# Men's Basketball Game Notes

**Contact: AARON LEAVITT** Aaron.Leavitt@valpo.edu

Office: 219.464.6953 Cell: 219.476.6680 www.valpoathletics.com Valpo Sports Media Relations Athletics-Recreation Center 1009 Union Street Valparaiso IN 46383

Game #1

Friday, Nov. 10, 2017

Valpo 88, North Park 46

## **Exhibition Game #1** Thursday, Nov. 2, 2017 Valpo 117, Robert Morris [III.] 69

			Total	3-Ptr		Re	boun	ds							
**	Player		FG-FGA	FG-FGA	FT-FTA	Off	Def	Tot	PF	TP	A	TO	Blk	Stl	Min
01	Frazier, Chelby	s	3-12	2-6	2-2	- 1	0	1	4	10	4	3	0	1	24
05	Tate, Jarvae	8	3-6	0-1	2-4	0	2	2	- 4	8	2	1	0	1	17
10	Cadzow, Luke	8	4-9	3-8	0.0	2	0	2	- 4	11	2	2	0	- 0	25
12	Katumbusi, Rahaman	П	5-12	2-4	0.0	2	2	4	3	12	2	4	0	1	21
15	Williams, Caleb	8	0-3	0-2	1-2	- 0	1	1	- 4	- 1	0	1	1	- 0	15
20	Hardville, Drew		0-0	0.0	0.0	0	0	0	1	0	0	0	0	- 0	3
22	Biggins, Jacqui		2-5	1-4	0.0	1	2	3	1	5	0	2	0	- 0	19
23	Murphy, Marquel	£	5-14	1-5	1-3	- 1	4	5	3	12	- 1	5	1	1	27
24	Holiday, Aaron		0-1	0.0	1-2	1	1	2	2	- 1	- 1	2	0	1	15
33	McCraney, Dorian		1-4	1-3	0.0	0	0	0	1	3	0	0	0	1	7
34	Leddy, Matthew		2-5	2-5	0.0	0	5	5	- 4	6	0	3	1	0	12
42	Longfield, Kyle		0-4	0.2	0.0	1	2	3	1	0	3	0	0	1	15
	Team					- 4	1	5							
	Totals	T	25-75	12-40	7-13	13	20	33	32	69	15	23	3	- 7	200
	FG % by Half: 13-33 39.4%	200	I half: 12-	42 28.69	i Gar		5-75	33	.3%						Desdoll
			half: 6-2				2-40		.0%					1	Rebounds
			half: 3-				7-13		.8%						1
¥7.															

Valparaiso 117	
----------------	--

			Total	3-Ptr		Re	boun	ds							
**	Player		FG-FGA	FG-FGA	FT-FTA	Off	Def	Tot	PF	TP	A	TO	Blk	Stl	Min
00	Hazen, Parker	f	0-4	0-1	3-4	- 4	6	10	1	3	2	- 4	0	1	23
01	Bradford, Micah		7-14	2-4	1-2	- 0	5	5	2	17	2	2	1	2	21
02	Walker, Tevonn	g	4-7	3-4	5-6	- 0	7	7	1	16	- 3	2	0	- 4	17
03	Joseph, Max		2-5	0.0	7-7	1	3	- 4	1	11	6	1	0	1	22
04	Evelyn, Bakari	8	3-5	0-2	1-1	- 0	- 4	- 4	0	- 7	5	4	0	0	20
05	Golder, Markus		8-11	1-1	0-1	- 0	4	- 4	4	17	2	2	0	2	20
10	Burton, Joe	f	3-3	2-2	3-3	1	1	2	0	11	- 1	2	0	0	16
12	Linssen, Marten		1-3	0.0	3-4	2	3	5	3	5	- 1	2	1	0	18
14	Sorolla, Jaume	c	5-7	0.0	1-2	3	2	5	1	11	- 0	1	0	0	16
21	Smits, Derrik		3-5	0.0	1-4	2	2	- 4	0	7	- 0	1	2	0	10
23	McMillan, Mileek		4-5	1-2	3-4	2	2	- 4	3	12	- 1	1	0	0	17
	Team					2	3	5							
	Totals		40-69	9-16	28-38	17	42	59	16	117	23	22	4	10	200
	PG % 1st Half: 18-31 58.1% PG % 1st Half: 5-9 55.6%		d half: 22- d half: 4				00-69 9-16		0% 3%						Deadhall Rebounds

Score by periods	1st	2nd	Total
Robert Morris	36	33	69
Valmanian	54	63	117

Points	In Paint	Off T/O	Chance	Break	Bench
RMU	18	12	10	11	27
VALPO	54	28	15	34	69

## Game #2 Monday, Nov. 13, 2017 Valpo 83, Trinity Christian 46

Official Basketball Box Score -- Game Totals -- Final Statistics Trinity Christian vs Valparaiso 11-13-17 7:00 p.m. at Valparaiso, Ind. (ARC)

#### Trinity Christian 46

**	Player		FG-FGA	FG-FGA	FT-FTA	Off	Def	Tot	PF	TP	A	ТО	Blk	Stl	Min
03	Balciunas, Juozas	ſ	3-12	2-6	1-2	0	1	1	2	9	3	4	0	1	31
32	Brinks, Ben	f	0-3	0-0	1-2	1	2	3	5	- 1	0	1	1	1	30
50	Garrett, Nari	с	4-9	0-0	0-0	3	1	4	4	8	0	7	0	1	27
15	Hurt, Nate	g	1-3	1-3	1-2	0	1	1	1	4	-1	4	0	0	24
22	Jonkman, Caleb	g	4-13	3-11	2-2	1	1	2	0	13	3	2	0	1	31
10	Lacey, Terrance		1-3	0-1	0-0	- 0	1	1	1	2	- 1	4	0	0	18
24	Clark, Jalyn		1-2	1-1	2-2	0	0	0	5	5	0	1	0	0	12
34	Dolishniy, Oleksandr		1-2	1-2	0-0	- 0	1	1	2	3	- 1	1	0	0	10
40	Jonkman, Jared		0-1	0-0	1-2	- 0	3	3	3	- 1	0	1	0	0	17
	Team					3	4	7							
	Totals		15-48	8-24	8-12	- 8	15	23	23	46	9	25	1	4	200
	FG % 1st Half: 8-27 29.6%		d half: 7-2				5-48		3%						Deadball
	SFG % 1st Half: 4-14 28.6%		d half: 4-1				8-24		3%						Rebounds 0
	FT % 1st Half: 1-1 100.0%	20	d half: 7-1	11 63.69	6 Ga	mc:	8-12	66	.7%						0

## Valparaiso 83 • 2-0

			Lotal	5-Ptr		Ke	bouni	ds							
200	Player		FG-FGA	FG-FGA	FT-FTA	Off	Def	Tot	PF	TP	A	TO	Blk	Stl	Min
00	Hazen, Parker	ſ	2-2	0-0	4-6	0	1	1	1	8	0	0	0	0	18
21	Smits, Derrik	c	5-5	0-0	0-0	5	3	8	1	10	0	2	1	0	19
02	Walker, Tevonn	8	7-15	2-5	2-2	2	1	3	1	18	- 1	1	0	4	24
03	Joseph, Max	8	1-5	0-3	2-4	2	3	5	2	4	- 1	2	0	1	22
04	Evelyn, Bakari	8	2-3	2-3	0-0	1	2	3	1	6	4	3	0	1	26
01	Bradford, Micah		1-6	1-4	2-4	- 0	0	0	3	5	- 1	1	0	2	18
05	Golder, Markus		6-9	1-2	4-4	2	2	4	2	17	3	1	3	2	23
12	Linssen, Marten		0-1	0-0	1-2	2	4	6	1	- 1	2	1	1	3	21
23	McMillan, Mileek		1-6	0-1	3-3	- 0	3	3	3	5	2	3	1	1	14
33	Kiser, John		2-3	1-2	4-5	2	7	9	2	9	0	1	0	2	15
	Team					0	3	3				1			
_	Totals		27-55	7-20	22-30	16	29	45	17	83	14	16	6	16	200
	FG % 1st Half: 13-23 56.5%		nd half: 14-				7-55		.1%						Deadhal
	3FG % 1st Half: 2-7 28.6%	24	nd half: 5-1	13 38.5%	6 Ga	mc:	7-20	35	.0%					1	lebound
	FT % 1st Half: 12-16 75.0%	24	nd half: 10-	14 71.43	6 Ga	me: 2	2-30	73	3%						6

Score by periods	1st	2nd	Total
Trinity Christian	21	25	46
Valnaraiso	40	43	83



## **Exhibition Game #2** Saturday, Nov. 4, 2017 Valpo 77, Chicago State 42

Official Basketball Box Score — Game Totals — Final Statistics Valparaiso vs Chicago State 11/4/17 3 p.m. at Jones Convocation Center - Chicago, IL

Val	paraiso //															
				Total	3-Ptr		Ro	boun	ds							
66	Player		- la	FG-FGA	FG-FGA	FT-FTA	Off	Def	Tot	PF	TP	A	TO	Blk	Stl	Min
00	Hazen, Parker			2-5	1-1	2-2	1	- 4	5	1	7	0	2	- 0	2	18
(2	Walker, Tevonn		٠.	6-16	2-5	1-1	- 4	6	10	1	15	3	4	0	- 0	30
04	Evelyn, Bakari		-	4-9	0-2	4-5	- 0	4	- 4	1	12	5	- 4	- 1	1	33
10	Burton, Joe		٠.	4-8	1-4	1-2	3	- 1	- 4	1	10	0	2	0	- 1	30
14	Sorolla, Jaume		-	3-3	0.0	0.0	3	3	- 6	2	6	1	0	- 1	- 0	11
63	Joseph, Max		П	0-3	0-1	0-2	2	3	5	1	0	4	5	0	- 0	21
(6	Golder, Markus			3-4	1-1	1-3	- 1	2	3	2	8	0	- 1	- 1	1	13
12	Linssen, Marten		ш	1-1	0.0	2-2	- 1	1	2	1	- 4	0	0	1	- 0	- 4
21	Smits, Derrik			3-5	0.0	1-5	- 1	4	5	2	7	0	- 1	- 1	- 0	24
23	McMillan, Mileek		ш	3-4	0.0	2-3	3	3	6	2	8	0	0	0	- 0	16
	Team						- 1	3	- 4							
	Totals		Т	29-58	5-14	14-25	20	34	54	14	77	13	19	5	5	200
	FG % 1st Half: 15-29			half: 14-				9-58		60%						Deadbal
	FG % 1st Half: 1-5			half: 4-				5-14		756						Rebound
	FT % 1st Half: 8-17	47.1%	2nd	half: 6-	8 75.05	6 Gar	mc:	14-25	56	.0%						4

Chi	cago State 42												
		Total	3-Ptr			boun							
σσ	Player	FG-FGA	FG-FGA	FT-FTA	Off	Def	Tot	PF	TP	A	TO	Blk	
00	Burns, Glen .	1-4	0-1	2-2	1	3	- 4	2	4	1	2	0	
(2	Pruitt, Jelani .	1-6	0-1	0-0	- 1	0	1	1	2	0	2	0	
63	Simmons, Deionte .	1-3	0-0	4-5	- 0	5	5	1	6	0	0	0	
10	Harris, Anthony .	1-6	1-5	0-0	- 0	0	0	3	3	0	2	0	
14	Sims, Jr., Fred .	3-15	1-7	4-4	- 0	- 0	- 0	3	11	3	0	0	
(6	Dubovitskiy, Alex	0.0	0-0	0-0	- 0	0	0	0	0	0	0	0	
15	Henton, Simeon	0.0	0-0	0-0	- 0	- 0	- 0	0	0	1	0	0	
21	Bowles, Cameron	0-6	0-1	0-0	2	1	3	2	0	0	0	1	

Score by periods	1st	2nd	Total
Valparaiso	39	38	77
Chicago State	27	15	42

## Game #3 Wednesday, Nov. 15, 2017 Valpo 94, SIUE 69

Official Basketball Box Score — Game Totals -- Final Statistics Valparaiso vs SIUE 11/15/177 pm at Edwardsville, Ill./Vadalabene Center

			1 Ocar	3-14		PCC	DOGES	us.							
пπ	Player		FG-FGA	FG-FGA	FT-FTA	Off	Def	Tot	PF	TP	A	TO	Blk	Stl	Min
00	Hazen, Parker		0.0	0-0	0-0	- 0	- 1	1	1	0	- 0	2	0	- 0	12
(2	Walker, Tevonn		6-11	3-4	7-10	- 0	4	4	1	22	3	0	0	4	26
04	Evelyn, Bakari		6-10	1-2	1-2	- 0	3	3	3	14	7	2	0	2	22
10	Burton, Joe		2-4	1-3	2-2	0	3	3	1	7	0	1	0	0	21
14	Sorolla, Jaume	٠	4-6	0-0	0-0	- 0	- 1	1	-0	8	0	- 1	- 0	1	15
01	Bradford, Micah		2-3	1-1	3-5	- 0	0	0	3	8	2	1	0	- 0	13
03	Joseph, Max		2-4	0-0	1-2	2	4	6	2	5	1	2	0	2	19
(6	Golder, Markus		3-6	1-2	3-4	- 0	5	5	2	10	2	1	1	0	18
12	Linssen, Marten		0-3	0-0	3-4	2	- 1	3	2	3	0	- 0	0	- 0	5
21	Smits, Derrik		1-2	0-0	5-6	- 0	4	4	2	7	2	3	0	0	20
23	McMillan, Mileek		1-3	1-2	0-0	- 0	0	0	5	3	1	- 0	1	- 0	11
33	Kiser, John		2-3	1-2	2-2	- 0	1	1	2	7	2	0	0	- 1	18
	Team					2	3	5							
	Totals		29-55	9-16	27-37	6	30	36	24	94	20	13	2	10	200
	FG % 1st Half: 14-28 50.0% FG % 1st Half: 4-9 44.4%	2	nd half: 15- nd half: 5-	7 71.45	% Gar	mc:	9-55	56	.7% .3%						Deadbal Schound

## SIUE 69 • 0-2

mm	Player		PG-PGA	PG-PGA	PI-PIA	Off	Det	100	PF	112	- //	10	DIE	Sti	Min
03	KINCHEN, Daniel	*	5-13	2-7	9-10	- 1	2	3	3	21	3	3	1	- 0	32
13	ELLIS, Christian		0.0	0-0	0-0	- 0	0	0	- 4	0	1	1	0	- 1	7
15	MCFARLAND, David	*	1-8	0-3	4-4	- 1	3	- 4	5	6	- 4	5	0	- 0	29
34	TORRES, Julian	*	0-5	0-3	0-0	- 1	3	- 4	2	0	1	2	1	- 0	20
45	SIMMONS, Keenan	*	2-4	1-2	2-2	- 1	4	5	- 4	7	- 0	3	0	- 0	14
01	JACKSON, D.J.		0.0	0-0	0-0	- 0	0	0	0	0	- 0	1	0	- 0	6
(6	STEWART, Kevion		0-2	0-0	0-0	- 0	- 1	- 1	1	0	- 0	2	0	1	12
22	BENTON, Justin		4-10	0-1	0-2	- 1	3	- 4	-4	8	5	2	0	- 0	31
24	HENRY, Jalen		8-13	0-2	5-7	- 1	8	9	2	21	- 0	2	2	- 0	24
25	MCCOY, Jaylen		0.0	0-0	0-0	- 0	0	0	0	0	- 0	0	0	- 0	2
32	JACKSON, Brandon		2-5	0-0	2-4	- 4	- 1	5	- 4	6	- 0	0	0	- 0	23
	Team					3	2	5							
	Totals		22-60	3-18	22-29	13	27	40	29	69	14	21	4	2	200
	FG % 1st Half: 11-32 34.4% FG % 1st Half: 2-9 22.2%		nd half: 11- nd half: 1-				22-60 3-18		.7% .7%						Deadball Rebounds

Total 3-Ptr Rebounds

# 

## Game #4 Sunday, Nov. 19, 2017 Valpo 83, SE Louisiana 50

Official Basketball Box Score — Game Totals — Final Statistics SE Louisiana vs Valparaiso 11-19-17 3:00 pm at Valparaiso, Ind. (ARC)

Player		FG-FGA	FG-FGA	FT-FTA	Off	Def	Tot	PF	TP	Α	TO	Blk	Stl	Min
Greenwood, Moses	f	5-13	0-2	1-3	4	3	- 7	3	11	0	3	0	- 0	29
Currington, James	f	3-8	0-1	1-4	- 1	3	4	1	7	0	1	0	2	22
Veal, Marlain	8	2-6	0-0	4-5	2	0	2	0	8	2	4	0	2	31
Singleton, Jabbar	E	2-7	0-4	2-2	- 1	0	- 1	2	6	1	4	0	0	33
Charleston, Keith	g	1-2	0-1	2-2	2	0	2	- 1	- 4	4	3	0	0	27
Thomas, Quinton		0-1	0-1	0-0	- 0	2	2	1	0	0	0	0	0	6
West, D'Angelo		0-1	0-1	0-0	- 0	0	0	0	0	0	0	0	0	4
Polanco, Eddy		3-8	1-4	3-5	2	3	5	2	10	0	1	0	1	21
Gonzalez, Brandon		1-1	0-0	0-0	1	1	2	1	2	0	1	0	0	6
Capps, Jordan		0-5	0-1	2-2	- 1	3	4	2	2	0	3	0	0	21
Team					1	2	3				1			
Totals		17-52	1-15	15-23	15	17	32	13	50	7	21	0	5	200
FG % 1st Half: 0-5 0.0%	21	d half: 1-1	0 10.05	i Ga	ne:	1-15	6	7%						Deadball Rebounds 4
	Currington, James Veal, Marlam Singleton, Jabbar Clarleston, Keith Thomas, Quinton West, D. Angelo Polance, Erandon Capps, Jordan Team Totals Röw Is Ital 8 22 86.8% Keit Mel 6 5 00%	Currington, James   Currington, James   Cveal, Martain   g   Singleton, Jabbar   g   Singleton, Jabbar   Gurleton, Keith   g   Thomas, Quanton   West, D'Angelo   Polanco, Eddy   Gornzlez, Brandon   Capps, Jordin   Team   Totals   Growth   Growt	Section   Section   Committee   Section   Se	Garrington, James   r   3-8   0-1	Gurington, James         f         3.8         0.1         1-4           Veral, Marlian         g         2.6         0.0         4.5           Seageton, Jabbar         g         2.7         0.4         2.2           Churleston, Kerih         g         2.7         0.4         2.2           Thorass, Quanton         0.1         0.1         0.0         0.0           West, D'Angelo         0.4         0.1         0.0         0.0           Polarios, Edaly         3.8         1.4         3.5           Gornzaloz, Brandon         0.1         0.2         0.0         0.0           Grappa, Jordan         0.5         0.1         2.2         Tom           Totals         17.52         11.5         15.23           RGVs traffile         8.2         5.6%         Saabalé         5.0%         <	Gurington, James         c         3.8         0.1         1.4         1         2.4         0.1         1.4         1         2.7         0.0         4.5         1         2.7         0.0         0.0         4.5         1.2         2.7         0.0         0.2         2.2         1.2         2.0         0.2         2.2         1.2         1.0         0.	Sample   S	Garrington, James         f. 3-8         0-1         1-4         1         3         2         0         0         4-5         2         0         2         0         0         4-5         2         0         0         2         0         0         2         0         0         2         0         0         2         0 <th< td=""><td>Gurington, James         f         3.8         0.1         1.4         1         3.4         1           Veal, Marlian         r         2.6         0.0         4.5         2.0         2.0         1.0         1           Singéton, Jabbar         r         2.7         0.4         2.2         1         0.1         2         0.0         1         1         0.0         0.2         2.0         0.1         1         7         1         0.0         0</td><td>Currington, James         f         3-8         0.1         1-4         1         3         4         1         2         1         0         2         0         2         0         2         0         2         0         0         0         0         2         0</td><td>  Garrington, James   1</td><td>Garrington, James         f. 3-8         0-1         14+         1         3         4         1         7         0         1         8         2         1         0         1         4         1         7         0         1         2         0         2         0         0         8         2         0         0         0         2         0         2         0         0         2         0         1         2         0         1         2         0         1         4         4         4         3         3         0<!--</td--><td>Gurington, James         f         5.88         0.1         1.4         1         7.3         4         1.7         7.0         1.0           Veal, Marlian         r         2.6         0.0         4.5         2.0         2.0         2.0         8.2         4.4         0.3         8.2         4.4         0.8         2.4         0.2         1.0         1.2         6.1         4.4         3.0         0.2         2.7         1.4         4.0         4.0         0.2         2.0         2.1         1.0         0.0</td><td>  Garrington, James                                      </td></td></th<>	Gurington, James         f         3.8         0.1         1.4         1         3.4         1           Veal, Marlian         r         2.6         0.0         4.5         2.0         2.0         1.0         1           Singéton, Jabbar         r         2.7         0.4         2.2         1         0.1         2         0.0         1         1         0.0         0.2         2.0         0.1         1         7         1         0.0         0	Currington, James         f         3-8         0.1         1-4         1         3         4         1         2         1         0         2         0         2         0         2         0         2         0         0         0         0         2         0	Garrington, James   1	Garrington, James         f. 3-8         0-1         14+         1         3         4         1         7         0         1         8         2         1         0         1         4         1         7         0         1         2         0         2         0         0         8         2         0         0         0         2         0         2         0         0         2         0         1         2         0         1         2         0         1         4         4         4         3         3         0 </td <td>Gurington, James         f         5.88         0.1         1.4         1         7.3         4         1.7         7.0         1.0           Veal, Marlian         r         2.6         0.0         4.5         2.0         2.0         2.0         8.2         4.4         0.3         8.2         4.4         0.8         2.4         0.2         1.0         1.2         6.1         4.4         3.0         0.2         2.7         1.4         4.0         4.0         0.2         2.0         2.1         1.0         0.0</td> <td>  Garrington, James                                      </td>	Gurington, James         f         5.88         0.1         1.4         1         7.3         4         1.7         7.0         1.0           Veal, Marlian         r         2.6         0.0         4.5         2.0         2.0         2.0         8.2         4.4         0.3         8.2         4.4         0.8         2.4         0.2         1.0         1.2         6.1         4.4         3.0         0.2         2.7         1.4         4.0         4.0         0.2         2.0         2.1         1.0         0.0	Garrington, James

22.2	Player		FG-FGA	FG-FGA	FT-FTA	Off	Def	Tot	PF	TP	A	TO	Blk	Stl	Min
00	Hazen, Parker	f	0-1	0-1	0-0	- 0	3	3	- 1	- 0	1	1	- 0	0	13
10	Burton, Joe	f	8-11	2-5	0-0	- 1	3	4	- 1	18	3	1	0	0	24
14	Sorolla, Jaume	с	1-3	0-0	0-0	1	1	2	4	2	0	2	1	0	14
02	Walker, Tevonn	E	3.9	1-5	0-0	0	2	2	0	7	1	3	0	2	23
04	Evelyn, Bakari	g	4-8	2-5	4-4	- 0	2	2	2	14	- 4	2	1	2	25
00	Bradford, Micah		2-5	2-5	2-2	0	2	2	4	8	1	1	0	1	13
03	Joseph, Max		1-5	0-2	0-0	1	3	4	1	2	2	1	0	- 1	20
05	Golder, Markus		3-5	0-2	2-2	0	1	- 1	1	8	1	1	0	0	16
12	Linssen, Marten		0-0	0-0	1-2	0	0	0	2	1	1	1	0	- 1	4
21	Smits, Derrik		6-6	0-0	0-0	3	3	6	3	12	3	2	0	1	22
23	McMillan, Mileek		2-3	1-1	0-0	- 0	0	0	- 1	5	0	0	0	0	5
33	Kiser, John		2-2	2-2	0-0	1	2	3	0	6	2	0	0	1	21
	Team					2	2	4							
_	Totals		32-58	10-28	9-10	9	24	33	20	83	19	15	2	9	200
	FG % 1st Half: 14-30 46.7% 3FG % 1st Half: 4-14 28.6% FT % 1st Half: 0-0 0.0%	21	nd half: 18- nd half: 6- nd half: 9-	14 42.99	i Ga	ne: 1	12-58 10-28 9-10	35	2% 7% 0%						Deadball Rebounds 1

Score by periods	1st	2nd	Total
SE Louisiana	22	28	50
Valparaiso	32	51	83





# Men's Basketball Game Notes

**Contact: AARON LEAVITT** Aaron.Leavitt@valpo.edu

Office: 219.464.6953 Cell: 219.476.6680 www.valpoathletics.com Valpo Sports Media Relations Athletics-Recreation Center 1009 Union Street Valparaiso IN 46383

## Game #5 Tuesday, Nov. 21, 2017 Valpo 88, Samford 67

Official Basketball Box Score — Game Totals — Final Statistics Samford vs Valparaiso 11-21-17 7:00 p.m. at Valparaiso, Ind. (ARC)

Samford 67 • 1-4

		Total	3-Ptr		Re	boun	ds							
NN.	Player	FG-FGA	FG-FGA	FT-FTA	Off	Def	Tot	PF	TP	A	TO	Blk	Stl	Min
13	Eric Adams	3-6	0-0	1-1	3	1	4	4	7	- 0	3	0	0	21
20	Alex Thompson	3-8	2-6	2-2	- 0	1	1	3	10	2	0	0	0	25
00	Christen Cunningham	2-4	0-1	1-2	- 0	0	0	1	5	- 1	2	0	0	27
02	Justin Coleman	7-13	4-7	0-0	1	0	- 1	0	18	2	0	0	2	37
22	D. Denzel-Dyson	3-13	0-5	3-6	2	3	5	1	9	- 0	1	0	3	33
03	Josh Sharkey	1-4	0-0	2-2	- 0	0	0	1	4	4	0	0	0	15
04	Triston Chambers	1-3	1-3	0-0	- 0	1	1	4	3	- 1	1	0	0	15
15	Stefan Lakic	5-8	1-3	0-0	1	1	2	2	11	0	1	0	0	27
	Team				1	3	4							
	Totals	25-59	8-25	9-13	- 8	10	18	16	67	10	8	- 0	5	200

FG % 1st Half: 13-28 46.4% 2nd half: 12-31 38.7% Game: 25-59 42.4% 3FG % 1st Half: 5-13 38.5% 2nd half: 3-12 25.9% Game: 8-25 32.0% GFW 1st Half: 5-7 74.6% 2nd half: 3-12 25.9% Game: 8-25 32.0% GFW 1st Half: 5-7 74.6% 2nd half: 4-6 66.2% Grove 9.13 66.2%

Valparaiso 88 • 5-0	

			Total	3-Ptr		Re	boun	ds							
22	Player		FG-FGA	FG-FGA	FT-FTA	Off	Def	Tot	PF	TP	A	TO	Blk	Stl	Min
00	Hazen, Parker	£	1-2	0-0	0-0	0	0	0	2	2	1	2	0	0	10
10	Burton, Joe	£	7-8	2-3	0-0	3	2	5	0	16	- 1	1	1	0	26
14	Sorolla, Jaume	с	1-2	0-0	0-0	2	1	3	1	2	- 1	1	1	0	12
02	Walker, Tevonn	E	9-18	3-8	5-6	3	6	9	1	26	5	1	0	3	32
04	Evelyn, Bakari	E	0-4	0-4	1-2	- 0	1	1	1	- 1	3	3	0	0	22
01	Bradford, Micah		3-10	2-8	0-0	- 0	- 4	4	1	8	- 1	1	0	0	10
03	Joseph, Max		2-4	0-1	2-2	- 0	5	5	3	6	6	1	0	0	26
05	Golder, Markus		5-10	0-2	1-2	5	1	6	3	11	0	1	1	1	14
21	Smits, Derrik		2-2	0-0	0-0	2	- 4	6	0	4	0	2	0	0	19
23	McMillan, Mileek		3-3	1-1	0-0	0	0	0	0	7	0	0	1	0	13
33	Kiser, John		1-2	0-0	3-4	3	3	6	3	5	3	0	0	0	16
	Team					2	3	5							
	Totals	ī	34-65	8-27	12-16	20	30	50	15	88	21	13	4	4	200
	FG % 1st Half: 17-31 54.8% FG % 1st Half: 3-11 27.3%		d half: 17- d half: 5-1				4-65 8-27		.3%						Deadhal Rebound

Score by periods	İst	2nd	Total
Samford	36	31	67
Valparaiso	39	49	88

Points	In Paint	Off T/O	2nd Chance	Fast Becak	Bench
SAM	32	17	8	4	18
VALPO	46	9	22	22	41

## Game #8 Tuesday, Nov. 28, 2017 Valpo 72, Utah State 65

Official Basketball Box Score -- Game Totals -- Final Statistics Utah State vs Valparaiso 11-28-17 7:00 pm at Valparaiso, Ind. (ARC)

Utah	State	65	• 4-4

NN.	Player		FG-FGA	FG-FGA	FT-FTA	Off	Def	Tot	PF	TP	A	ТО	Blk	Stl	Min
11	DARGENTON, Alex	f	3-8	0.0	1-3	3	1	4	5	7	0	3	1	1	24
25	BROWN JR., Dwayne	f	1-4	0-1	1-2	2	3	5	3	3	1	1	0	0	17
03	MERRILL, Sam	5	6-16	3-11	4-4	1	3	4	3	19	4	0	0	1	39
24	BRITO, Diogo	8	3-6	1-3	1-2	- 0	2	2	- 4	8	2	1	0	2	22
30	PORTER, Abel	5	0-1	0-1	2-2	- 0	0	0	0	2	2	0	0	0	14
00	ISBY, DeAngelo		2-16	1-10	2-2	- 4	3	7	3	7	0	3	0	1	28
02	STALL, Klay		1-2	0.0	4-8	2	- 4	6	2	6	0	2	1	0	11
04	AINGE, Crew		0-1	0-1	0-1	- 0	1	1	3	0	- 1	1	0	3	17
10	TAYLOR, Quinn		1-3	1-1	0-0	0	0	0	2	3	1	1	1	0	10
23	HENSON, Daron		3-5	3-5	1-3	1	3	4	1	10	- 1	1	1	0	18
	Team					- 4	3	7							
	Totals		20-62	9-33	16-27	17	23	40	26	65	12	13	- 4	8	200
3	FG % 1st Half: 10-26 38.5% FG % 1st Half: 5-13 38.5%		d half: 10- d half: 4-	20.09	6 Ga	mc:	9-33		.3% .3%						Deadhal Rebound

## Valparaiso 72 • 8-0

	•		Total	3-Ptr		Re	bouni	ds							
MA	Player		FG-FGA	FG-FGA	FT-FTA	Off	Def	Tot	PF	TP	A	TO	Blk	Stl	Min
00	Hazen, Parker	f	0-4	0-1	0-0	3	1	4	2	0	- 1	1	- 0	0	15
10	Burton, Joe	f	1-4	0-2	0-0	- 0	2	2	1	2	1	2	0	0	19
14	Sorolla, Jaume	c	5-6	0.0	6-7	- 4	4	- 8	2	16	0	0	2	1	25
02	Walker, Tevonn	5	10-17	2-5	3-3	2	7	9	1	25	0	0	0	2	30
04	Evelyn, Bakari	5	3-8	0-1	4-6	- 0	2	2	3	10	4	- 4	0	1	26
01	Bradford, Micah		0-1	0-0	1-2	- 0	0	0	2	- 1	1	2	0	0	6
03	Joseph, Max		2-6	0-1	2-3	- 0	6	6	2	6	- 1	1	0	1	22
05	Golder, Markus		2-8	0-3	1-2	- 1	0	1	- 4	5	2	0	0	0	16
12	Linssen, Marten		1-1	0-0	1-2	1	1	2	0	3	0	- 0	0	1	4
21	Smits, Derrik		1-3	0-0	0-0	- 0	2	2	2	2	0	0	0	1	12
23	McMillan, Mileek		0-0	0-0	0-0	- 0	2	2	2	- 0	0	1	0	0	7
33	Kiser, John		1-3	0-0	0-0	3	1	4	1	2	0	3	0	1	18
	Team					2	5	7							
	Totals		26-61	2-13	18-25	16	33	49	22	72	10	14	2	8	200
	FG % 1st Half: 12-32 37.5% 3FG % 1st Half: 1-8 12.5%		d half: 14- d half: 1-				%-61 2-13		.6% .4%						Deadball Rebound
	FT % 1st Half: 9-12 75.0%		d half: 9-1				8-25		.0%						3

Score by periods	İst	2nd	Total
Utah State	31	34	65
Valparaiso	34	38	72

## Game #6 Friday, Nov. 24, 2017 Valpo 77, Kent State 67

Kent State vs Valparaiso 11/24/17 7:30 p.m. at Savannah, Ga. - Savannah Civic Center

re	nt State 6/ • 3-2														
			Total	3-Ptr		Re	boun	ds							
$\sigma\sigma$	Player		FG-FGA	FG-FGA	FT-FTA	Off	Def	Tot	PF	TP	A	TO	Blk	Stl	Min
((2	DULING, BJ	f	2-6	1-2	2-2	1	- 0	1	- 4	7	1	2	- 0	- 0	13
13	PETERSON, Mitch	£	3-5	3-4	1-2	2	6	8	1	10	0	2	0	- 0	33
01	DE LA ROSA, Adonis	c	3-3	0-0	4-4	2	5	- 7	- 4	10	0	6	- 0	2	22
00	AVERY, Jalen	g	2-5	1-3	1-2	- 0	0	0	- 0	6	2	1	0	- 0	27
23	WALKER, Jaylin	g	5-17	2-10	3-3	- 0	2	2	1	15	3	3	- 0	1	37
03	FREDERICK, Akiean		3-6	0-1	3-5	2	1	3	2	9	1	0	0	- 0	20
04	JOHNSON, Taishaun		0-2	0-1	0-2	- 0	- 1	1	1	- 0	0	- 0	- 0	- 0	9
(6	PIPPEN, Danny		2-5	1-3	2-2	- 1	4	5	- 4	7	1	4	1	- 0	23
32	RIDENOUR, Desmond		0-1	0-0	0-0	- 1	- 0	1	- 0	- 0	1	- 0	- 0	- 0	2
55	ZABO, Kevin		1-4	1-2	0-0	- 0	0	0	3	3	2	1	0	- 0	14
	Team					- 1	- 0	1				- 1			
	Totals		21-54	9-26	16-22	10	19	29	20	67	11	20	1	3	200
	FG % 1st Half: 9-27 33.3%		nd half: 12-				21-54		.9%						Deadbal
- 3	FG % 1st Half: 4-12 33.3%		nd half: 5-				9-26		.6%						Rebound

$\sigma\sigma$	Player		FG-FGA	FG-FGA	FT-FTA	Off	Def	Tot	PF	TP	A	TO	Blk	Stl	Min
00	Hazen, Parker	f	2-2	0-0	0-0	2	- 0	2	1	- 4	- 0	2	- 0	- 0	10
10	Burton, Joe	£	1-7	1-5	2-2	- 0	5	5	2	5	- 0	2	2	- 0	25
14	Sorolla, Jaume	c	0.0	0-0	0.0	- 0	0	- 0	2	- 0	- 0	- 0	0	- 0	9
((2	Walker, Tevonn	g	5-12	0-4	7-8	- 1	3	- 4	2	17	1	3	0	- 1	28
04	Evelyn, Bakari	g	3-10	0-1	7-8	- 1	0	1	1	13	- 6	2	0	2	30
01	Bradford, Micah		0.0	0-0	0-0	- 0	0	0	1	0	1	0	0	0	6
63	Joseph, Max		2-4	0-1	0.0	- 1	2	3	0	4	2	- 1	0	- 0	22
(6	Golder, Markus		5-7	2-3	3-3	- 0	3	3	0	15	1	2	0	- 1	19
12	Linssen, Marten		5-5	0-0	2-5	- 1	6	7	3	12	- 0	- 0	1	2	21
21	Smits, Derrik		2-3	0-0	1-2	2	1	3	5	5	1	1	0	- 0	8
23	McMillan, Mileek		1-2	0-1	0.0	- 0	2	2	4	2	- 0	2	0	- 0	12
33	Kiser, John		0-1	0-0	0-0	0	0	0	0	0	0	0	0	0	10
	Team					- 0	3	3				- 1			
	Totals		26-53	3-15	22-28	8	25	33	21	77	12	16	3	6	200
	FG % 1st Half: 14-25 56.0% FG % 1st Half: 1-9 11.1%		nd half: 12- nd half: 2-				6-53 3-15	49. 20.	1%						Deadball Rebounds
	FT% for Helf 5.7 71.4%		ul half: 17.				2.28		6%						5,1

icore by periods	1st	2nd	Total		In	Off	2nd	Fast	
Kent State	27	40	67	Points	Paint 25	T/O	Chance	Break	
Valroraiso	34	43	77	KENTST VALPO	38	10 25	2		

## Game #9 Thursday, Dec. 7, 2017 #21/21 Purdue 80, Valpo 50

Official Basketball Box Score — Game Totals — Final Statistics Valparaiso vs #21/21 Purdue 12/07/17 6:30 PM ET at West Lafayette, Ind. / Mackey Arena

σσ	Player		FG-FGA	FG-FGA	FT-FTA	Off	Def	Tot	PF	TP	A	TO	Blk	Stl	Min
00	Hazen, Parker	£	0-3	0-2	0-0	- 0	3	3	2	0	- 0	2	1	- 0	15
14	Sorolla, Jaume	c	2-6	0-0	0-0	4	6	10	2	4	0	0	0	1	21
((2	Walker, Tevonn	g	4-12	1-3	1-2	- 0	2	2	1	10	- 0	- 1	- 0	2	23
04	Evelyn, Bakari	g	1-5	1-3	0-0	- 0	5	5	2	3	1	4	0	0	27
10	Burton, Joe	g	6-16	1-6	6-7	2	1	3	0	19	- 0	2	0	- 0	31
01	Bradford, Micah		0-2	0-1	0-0	0	2	2	2	0	2	1	0	0	10
63	Joseph, Max		3-5	0-1	0-3	- 0	2	2	3	6	1	- 1	- 0	1	22
(6	Golder, Markus		0-2	0-0	0.0	- 0	0	- 0	2	0	0	0	0	- 0	12
12	Linssen, Marten		1-3	0-0	0.0	- 0	0	- 0	1	2	- 0	2	0	- 0	5
21	Smits, Derrik		2-5	0-0	0.0	2	1	3	1	4	0	3	2	- 0	14
23	McMillan, Mileek		1-1	0-0	0-0	- 0	2	2	5	2	- 0	1	0	- 0	10
33	Kiser, John		0.0	0-0	0-0	- 0	2	2	2	0	0	0	0	0	10
	Team					2	2	- 4				- 1			
	Totals		20-60	3-16	7-12	10	28	38	23	50	4	18	3	4	200
	FG % 1st Half: 8-26 30.8%		nd half: 12-				10-60	33.							Deadball
	FG % 1st Half: 0-7 0.0% FT % 1st Half: 0-7 0.0%		nd half: 3- nd half: 7.				3-16 7-12		8% 3%					1	tchounds 2.2

$\sigma\sigma$	Player		FG-FGA	FG-FGA	FT-FTA	Off	Def	Tot	PF	TP	A	TO	Blk	Stl	Min
12	Edwards, Vincent	f	6-12	1-4	2-2	1	8	9	0	15	3	2	- 0	2	28
44	Haas, Isaac	c	2-6	0-0	6-6	- 1	3	- 4	0	10	2	0	2	- 0	21
63	Edwards, Carsen	g	5-11	0-3	4-6	- 0	4	- 4	2	14	1	3	0	- 0	28
11	Thompson, P.J.	g	3-5	2-4	0.0	- 0	1	1	1	8	0	1	0	- 1	24
31	Mathias, Dakota	g	3-8	2-6	0-0	- 0	1	1	2	8	3	1	0	1	25
(6	Ewing, Eden		2-3	0-0	0.0	- 0	0	- 0	0	4	0	0	0	- 0	- 4
14	Cline, Ryan		2-4	2-3	0.0	- 0	4	- 4	1	6	2	1	0	- 0	18
15	Luce, Tommy		0.0	0-0	1-2	- 0	0	- 0	0	1	1	0	0	- 0	3
20	Eastern, Nojel		1-4	0-0	1-3	2	2	- 4	2	3	3	1	1	2	20
23	Taylor, Jacquil		1-3	0-1	1-2	- 0	2	2	0	3	0	0	2	- 1	7
24	Eifert, Grady		0-0	0-0	0-0	- 1	0	1	0	0	0	0	0	- 0	- 4
32	Haarms, Matt		3-6	0-0	2-3	2	4	6	1	8	1	0	2	- 0	18
	Team					- 1	3	- 4							
	Totals		28-62	7-21	17-24	8	32	40	9	80	16	9	7	7	200
	FG % Ist Half: 14-30 46.7% FG % Ist Half: 4-11 36.4%		nd half: 14- nd half: 3-1				8-62 7-21	45.	2% 3%						Deadball Rebounds
	ET 9. La 15.66 4.6 66.79.		adhabi 12				7.24		98/						3.1

Score by periods	1st	2nd	Total
Valparaiso	16	34	50
#21/21 Purdue	36	44	80

| In Off 2nd Fast | Points | Points | Points | T/O | Chance | Break | Bench | VALPO | 32 | 10 | 11 | 2 | 14 | PURDUE | 34 | 18 | 13 | 8 | 25 |

## Game #7 Saturday, Nov. 25, 2017 **Valpo 79, UNCW 70**

Official Basketball Box Score — Game Totals — Final Statistics UNCW vs Valparaiso 11/25/177:30 p.m. at Savannah, Ga. - Savannah Civic Center

## UNCW 70 • 2-3

			Total	3-Ptr		Re	bouni	İs							
#4	Player		FG-FGA	FG-FGA	FT-FTA	Off	Def	Tot	PF	TP	A	то	Blk	Stl	Min
15	Cacok, Devontae	f	2-6	0-0	8-12	3	7	10	5	12	1	3	2	- 0	24
30	Bryan, Marcus	f	4.9	0-0	0-2	2	8	10	5	8	2	3	0	0	26
- 01	Fornes, Jaylen		2-6	1-4	4-7	1	1	2	3	9	2	0	0	- 0	27
04	Talley, Jordon		4-18	1-7	4-4	1	1	2	3	13	5	5	0	1	30
21	Taylor, Ty		4-9	2-4	3-5	3	- 0	3	2	13	1	- 1	0	1	21
03	Richmond, Jaquel		2-6	0-2	0.0	- 0	1	1	- 4	- 4	2	2	0	1	25
05	Gary, Jeffrey		0.0	0-0	0.0	- 0	2	2	- 1	0	1	- 0	0	- 0	11
12	Estime, Jay		4-6	1-3	2-2	- 0	3	3	3	11	0	1	0	1	23
14	Powell, Nick		0-1	0-1	0.0	- 0	0	0	- 0	0	- 0	- 1	0	- 0	- 8
33	Kalina, Trey		0-4	0-0	0.0	1	1	2	0	0	0	0	1	0	5
	Team					2	- 4	- 6							
	Totals		22-65	5-21	21-32	13	28	41	26	70	14	16	3	4	200
			d half: 12-				2-65		8%						Deadba
			d half: 2-				5-21		8%					1	Reboun

Val	lparaiso 79 • 7-0														
			Total	3-Ptr		Rei	bouni	ls							
**	Player		FG-FGA	FG-FGA	FT-FTA	Off	Def	Tot	PF	TP	A	TO	Blk	Stl	Mir
00	Hazen, Parker	f	0.3	0-1	0.0	1	1	2	3	0	0	1	- 0	0	13
10	Burton, Joe	f	0.5	0-2	1-2	1	3	4	- 4	1	0	2	0	1	21
14	Sorolla, Jaume	c	4-8	0-0	0.0	2	6	8	3	8	1	- 1	2	- 0	27
02	Walker, Tevonn	8	3-11	0-2	10-12	2	- 4	6	3	16	0	2	0	1	24
04	Evelyn, Bakari	8	8-11	3-4	11-12	- 0	- 8	8	- 1	30	1	1	0	- 0	32
00	Bradford, Micah		2-4	1-2	0-0	- 0	0	0	0	5	0	1	0	0	10
03	Joseph, Max		2-3	0-0	0-1	- 0	- 4	4	- 1	- 4	0	1	0	2	16
05	Golder, Markus		1-5	1-1	2-2	1	2	3	1	5	1	1	1	0	21
12	Linssen, Marten		0.0	0-0	0-2	- 0	1	1	- 1	0	0	- 0	0	- 0	- 3
21	Smits, Derrik		2-3	0-0	1-2	- 0	1	1	- 4	5	0	2	1	0	10
23	McMillan, Mileek		1-2	0-0	0.0	2	0	2	- 1	2	0	2	0	0	- 4
33	Kiser, John		0.0	0-0	3-4	- 0	- 4	4	2	3	0	1	0	0	15
	Team					1	2	3				1			
	Totals		23-55	5-12	28-37	10	36	46	24	79	3	16	4	4	200
	FG % 1st Half: 14-34 41.2	% 2s	nd half: 9-2	21 42.95	i Ga	mc: 2	3-55	41.	8%						Deadbo
	FG % 1st Half: 4-8 50.0		nd half: 1-				-12		7%					- 1	leboun
	FT % 1st Half: 3-6 50.0	% 2s	nd half: 25-	31 80.65	i Ga	mc: 2	8-37	75.	7%						4

Score by periods	İst	2nd	Total
UNCW	35	35	70
Valenzaiso	35	44	79

Points	In Paint	Off T/O	2nd Chance	Fast Break	Bench
UNCW	24	11	5	14	15
VALPO	26	15	6	0	24

**Game #10** Saturday, Dec. 9, 2017 Ball State 71, Valpo 70

Official Basketball Box Score — Game Totals — Final Statistics Valparaiso vs Ball State 12/9/17 2 p.m. at Muncie, Ind. (Worthen Arena)

#### Valparaiso 70 • 8-2

22	Player		FG-FGA	FG-FGA	FT-FTA	Off	Def	Tot	PF	TP	A	TO	Blk	Stl	Min
00	Hazen, Parker	f	0-0	0-0	0-0	1	1	2	2	0	0	2	0	0	12
14	Sorolla, Jaume	c	2-3	0-1	0-0	1	1	2	2	4	1	0	- 1	0	9
04	Evelyn, Bakari	8	5-10	2-5	2-2	1	- 4	5	2	14	6	4	0	2	36
05	Golder, Markus	8	3-8	1-1	1-2	- 0	7	7	2	8	1	2	- 1	0	26
10	Burton, Joe	8	6-11	4-8	1-1	- 0	3	3	2	17	0	2	2	0	26
00	Bradford, Micah		1-4	1-3	0-0	0	- 1	- 1	-1	3	2	0	0	- 1	12
03	Joseph, Max		3-6	0-0	2-3	4	7	11	2	8	3	3	0	2	32
12	Linssen, Marten		0-1	0-0	0-0	- 0	0	0	-1	0	1	0	- 1	0	3
21	Smits, Derrik		3-4	0-0	6-8	1	5	6	2	12	1	4	0	0	22
23	McMillan, Mileek		1-3	1-2	0-0	- 0	1	1	2	3	0	1	0	0	9
33	Kiser, John		0-3	0-2	1-2	1	0	- 1	0	1	1	0	0	0	13
	Team					- 0	0	0							
	Totals		24-53	9-22	13-18	9	30	39	18	70	16	18	5	5	200
	FG % 1st Half: 11-27 40:7		nd half: 13				4-53		3%						Deadbal
	SFG % 1st Half: 5-13 38.5		nd half: 4				3.19		.9%					-	Rebound 0

### Ball State 71 • 6-4

			Total	3-Ptr Rebounds											
22	Player		FG-FGA	FG-FGA	FT-FTA	Off	Def	Tot	PF	TP	A	ТО	Blk	Stl	Min
14	MALLERS, Kyle	f	3-8	0-3	4-5	4	2	6	- 1	10	2	0	-1	1	31
25	TEAGUE, Tahjai	f	2-5	0-1	0-0	- 0	2	2	4	4	0	2	- 1	1	14
00	WALKER, Jontrell	g	2-5	2-5	2-2	- 0	0	0	- 1	8	0	- 0	0	0	24
02	PERSONS, Tayler	g	9-17	3-4	2-2	1	4	5	3	23	5	4	0	1	30
34	SELLERS, Sean	8	2-7	0-3	2-4	- 0	5	5	3	6	1	- 0	0	1	27
05	EL-AMIN, Ishmael		0-1	0-1	0-0	0	0	0	-1	0	3	- 1	0	0	14
15	GUNN, Zach		0-1	0-1	0-0	1	2	3	- 1	0	0	2	0	0	9
22	TYLER, Jeremie		4-6	2-4	0-1	- 0	3	3	-1	10	1	1	- 1	3	25
24	MOSES, Trey		5-10	0-0	0-4	2	5	7	3	10	6	1	2	0	26
	Team					- 0	2	2							
	Totals		27-60	7-22	10-18	8	25	33	18	71	18	11	5	7	200
	FG % 1st Half: 9-27 33.3% 3FG % 1st Half: 2-9 22.2% FT % 1st Half: 9-13 69.2%	2	nd half: 18- nd half: 5- nd half: 1-	13 38.59	6 Gar	me:	7-60 7-22 0-18	31.	0% 8% 6%						Deadball Rebounds 3

Score by periods	İst	2nd	Total
Valparaiso	31	39	70
Ball State	29	42	71





## 2017-18 Crusader

## Men's Basketball Game Notes

**Contact: AARON LEAVITT** Aaron.Leavitt@valpo.edu

Office: 219.464.6953 Cell: 219.476.6680 www.valpoathletics.com Valpo Sports Media Relations Athletics-Recreation Center 1009 Union Street Valparaiso IN 46383

## **Game #11** Thursday, Dec. 14, 2017 Northwestern 84, Valpo 50

Official Basketball Box Score — Game Totals — Final Statistics Valparaiso vs Northwestern 12/14/177:00 p.m. at Rosemont, Ill. (Allstate Arena)

					Total	3-Ptr		Re	boun	ds .							
**	Player				FG-FGA	FG-FGA	FT-FTA	Off	Def	Tot	PF	TP	A	TO	Blk	Stl	Mir
05	Golder, Marl	kus		- 6	3-6	2-2	2-2	1	5	6	5	10	- 1	3	0	1	27
10	Burton, Joe			- 6	3-6	3-5	7-10	- 0	1	1	2	16	2	2	1	0	30
14	Sorolla, Jaum	ic		c	2-4	0.0	0-0	1	1	2	2	- 4	-0	3	1	- 0	11
04	Evelyn, Baka	ri		8	1-5	0.2	0.0	- 0	1	1	2	2	2	4	0	1	20
33	Kiser, John			8	1-2	0-1	0-0	1	5	6	3	2	-0	0	0	- 0	2
00	Hazen, Parke	er.			0-1	0.0	0.0	- 0	0	- 0	0	0	0	1	0	- 0	
)1	Bradford, Mi	cah			3-6	2-4	1-5	0	- 4	- 4	0	9	3	0	0	1	2
13	Joseph, Max				0-2	0-1	2-2	0	2	2	0	2	0	0	0	0	1
12	Linssen, Mar	ten			0-2	0.0	0.2	1	- 4	5	4	0	- 0	1	1	1	1
21	Smits, Derrik				1-2	0.0	1-2	1	1	2	2	3	0	3	1	0	1
23	McMillan, Mi	ileek			1-3	0-2	0-0	0	0	- 0	3	2	-0	- 4	0	- 0	
	Team							0	0	0							
	Totals				15-39	7-17	13-23	5	24	29	23	50	8	21	- 4	- 4	200
	BG % for Half	9.21	42.9%	2.	villadif 6.1	18 33.31	6 Ge		5.39	20	5%						Desda
		4-10	40.0%		ad half: 3-				7-17	41.							Rebour
	FT% 1st Half	4-6	66.7%	21	ad half: 9-1	7 52.99	6 Ga	me: 1	3-23	56	5%						4

			Total	3-Ptr		Re	bouni	ls							
**	Player		FG-FGA	FG-FGA	FT-FTA	Off	Def	Tot	PF	TP	A	то	Blk	Stl	Min
04	Vic Law	- 1	5-9	5-7	3-3	-0	- 4	- 4	3	18	3	- 0	0	1	25
05	Dererk Pardon	c	2-7	0.0	5-6	2	4	6	3	9	3	1	0	0	20
20	Scottie Lindsey		5-10	2-5	1-2	- 0	1	1	0	13	3	0	0	1	29
30	Bryant McIntosh		4-7	0-2	0-0	- 0	2	2	1	8	5	1	0	2	25
35	Aaron Falzon		2-4	2-2	0-0	- 0	1	1	0	6	2	0	2	0	15
10	Charlie Hall		0-0	0.0	0-0	- 0	0	0	0	0	0	0	1	0	4
11	Anthony Gaines		2-4	0.0	2-2	- 0	2	2	2	6	2	1	1	2	22
12	Isiah Brown		1-1	0.0	2-2	- 0	0	0	2	- 4	0	0	0	0	11
23	Jordan Ash		2-5	1-2	0-0	1	0	1	1	5	0	- 0	0	0	11
25	Barret Benson		1-3	0.0	1-2	1	1	2	5	3	0	1	0	1	11
33	Tino Malnati		0.0	0-0	0-0	- 0	2	2	- 0	- 0	0	1	0	0	3
44	Gavin Skelly		4-11	2-4	2-4	5	5	10	0	12	- 1	2	1	2	24
	Team					1	2	3							
	Totals		28-61	12-22	16-21	10	24	34	17	84	19	7	5	9	200
	FG % 1st Half: 16-35 45.7% FG % 1st Half: 7-14 50.0% FT % 1st Half: 4-5 80.0%	21	d half: 12- d half: 5- d half: 12-	8 62.59	6 Ga	me: 1	8-61 2-22 6-21	54	9% 5% 2%						Deadhal Rebound 4,1

Officials: Gene Steratore, D.J. Carstensen, Rob Riley Technical fouls: Valparaiso-None. Northwestern-None.

Score by periods	İst	2nd	Total
Valparaiso	26	24	50
Northwestern	43	41	84

Points VALPO	In Paint 10	Off T/O	Chance 1	Break	Benel 16
NU	28	30	17	15	30

## **Game #12** Monday, Dec. 18, 2017 Valpo 76, Santa Clara 68

Valparaiso vs Santa Clara 12/18/17 7 p.m. at Leavey Center (Santa Clara, Calif.)

			Total	3-Ptr		Re	boun	ls .							
ŧπ	Player		FG-FGA	FG-FGA	FT-FTA	Off	Def	Tot	$_{\mathrm{PF}}$	TP	A	TO	Blk	Stl	Min
16	Golder, Markus	f	4-7	2-3	2-2	- 0	5	5	3	12	- 4	2	1	1	25
10	Burton, Joe	£	5-9	3-6	1-2	- 1	3	- 4	1	14	1	1	0	- 0	28
4	Sorolla, Jaume	c	2-7	0-0	0-1	3	1	- 4	3	4	- 0	- 0	- 1	- 0	18
14	Evelyn, Bakari	g	2-5	1-3	6-7	- 0	2	2	3	11	4	5	0	2	34
33	Kiser, John	g	2-3	1-2	1-3	- 0	6	6	2	6	2	- 1	- 1	1	16
00	Hazen, Parker		1-1	0-0	1-2	1	3	4	1	3	0	0	0	1	15
01	Bradford, Micah		3-6	2-4	0-0	- 0	0	- 0	3	8	1	- 1	0	- 0	12
13	Joseph, Max		4-6	0-0	0-4	1	1	2	4	8	-4	1	0	4	26
12	Linssen, Marten		1-1	0-0	2-2	- 0	0	0	2	4	- 0	2	0	1	5
21	Smits, Derrik		3-3	0-0	0-1	2	0	2	4	6	- 4	0	0	- 1	14
23	McMillan, Mileek		0-0	0-0	0-0	- 0	2	2	1	0	1	- 1	0	- 0	7
	Team					- 0	2	2							
	Totals		27-48	9-18	13-24	8	25	33	27	76	21	14	3	11	200
	PG % 1st Half: 13-24 54.2% PG % 1st Half: 5-9 55.6%		nd half: 14 nd half: 4				7-48 9-18	56. 50.							Deadball Rebounds

Sar	nta Clara 68 • 3-8														
			Total	3-Ptr		Re	boun	ds							
$\alpha \alpha$	Player		FG-FGA	FG-FGA	FT-FTA	Off	Def	Tot	PF	TP	A	то	Blk	Stl	Min
04	PUGH, Jarvis	f	1-3	0-1	0-0	1	2	3	- 0	2	1	2	1	- 0	23
13	VRANKIC, Josip	f	3-8	1-4	2-5	- 1	1	2	- 4	9	2	4	0	2	23
21	CARUSO, Henry	f	6-8	1-1	9-10	- 1	6	7	1	22	0	2	0	1	38
10	FEAGIN, KJ	g	8-15	4-7	4-5	- 0	1	1	3	24	1	4	0	- 1	33
12	HAUSER, Matt	g	1-4	1-4	1-2	- 0	1	1	1	- 4	8	1	0	- 0	36
01	TURNER, Matt		1-3	1-2	0-0	- 0	0	0	3	3	0	0	0	0	10
03	JADERSTEN, Henrik		0-2	0-2	2-4	2	5	7	- 4	2	0	- 0	1	- 0	8
22	WALTERS, Shaquille		0-1	0-0	0-0	0	0	0	3	0	2	0	0	0	19
25	HEALY, Kai		0-1	0-0	0-0	- 0	- 0	- 0	- 0	- 0	0	- 0	- 0	- 0	1
50	NDUMANYA, Emmanuel		0-0	0-0	2-4	0	1	1	- 4	2	0	0	0	0	9
	Team					- 1	2	3							
	Totals		20-45	8-21	20-30	6	19	25	23	68	14	13	2	- 4	200
	FG % 1st Half: 9-20 45.0% NFG % 1st Half: 2-6 33.3%		nd half: 11- nd half: 6-				8-21		4% 1%						Deadbal Rebound

Score by periods	1st	2nd	Total
Valparaiso	39	37	76
Santa Clara	26	42	68

Points	In Paint	Off T/O	2nd Chance	Fast Break	Benel
VALPO	34	20	12	6	29
SCU	24	14	6	4	7

## **Game #13** Wednesday, Dec. 20, 2017 UC Riverside 73, Valpo 60

Official Basketball Box Score — Game Totals — Final Statistics Valparaiso vs UC Riverside 12/20/17 7:00 pm at Riverside, CA (SRC Arena)

			Total	3-Ptr		Ro	boun	ds .							
NA.	Player		FG-FGA	FG-FGA	FT-FTA	Off	Def	Tot	PF	TP	A	TO	$\operatorname{Bl\!k}$	Stl	Min
05	Golder, Markus	f	1-9	0-4	3-4	2	- 4	6	5	5	0	1	- 0	3	26
33	Kiser, John	f	0-3	0-0	0-0	2	2	4	3	- 0	0	2	0	0	15
14	Sorolla, Jaume	с	2-3	0-0	2-2	3	1	4	2	6	- 1	2	0	- 0	17
03	Joseph, Max	g	5-9	2-6	3-4	- 1	2	3	3	15	3	3	0	3	35
04	Evelyn, Bakari	g	6-17	1-10	0-0	1	1	2	4	13	3	3	0	3	32
00	Hazen, Parker		0-0	0-0	1-2	- 0	0	0	0	1	0	0	0	0	3
00	Bradford, Micah		1-11	0-10	1-2	1	3	4	5	3	- 1	1	- 1	2	26
12	Linssen, Marten		1-1	0-0	2-2	2	1	3	5	4	0	2	0	1	8
21	Smits, Derrik		3-5	0-0	1-1	2	5	7	4	7	2	4	0	- 0	23
23	McMillan, Mileek		2-5	1-2	1-2	- 1	1	2	0	6	0	0	0	1	15
	Team					3	1	4							
	Totals		21-63	4-32	14-19	18	21	39	31	60	10	18	- 1	13	200
	FG % 1st Half: 6-28 21.4%						21-63		3.3%						Deadball
	3FG % 1st Half: 1-16 6.3%			-16 18.		inte	4-32		2.5%					- 1	lcbounds 4

U	C Riverside 73 • 4-7														
			Total	3-Ptr		Ro	bound	ls							
ana	Player		FG-FGA	FG-FGA	FT-FTA	Off	Def	Tot	PF	TP	A	TO	$\operatorname{Bl\!k}$	Stl	Min
14	Rosser, Brandon	f	1-3	0-1	3-3	2	0	2	2	5	1	- 1	2	0	29
21	Larsson, Alex	f	1-5	0-0	3-4	- 0	1	1	3	5	0	4	0	- 1	14
32	Dijkstra, Menno	c	2-2	0-0	2-2	1	3	4	- 1	6	1	2	0	- 1	27
03	Murray, Chance	8	5-12	2-4	4-5	2	3	5	0	16	3	1	0	3	39
15	Martin, Dikymbe	8	7-12	2-4	14-16	- 0	6	6	3	30	4	4	0	- 4	40
00	Sylvester, DJ		2-7	0-3	3-8	- 1	1	2	4	7	0	2	0	- 1	22
12	Diallo, Idy		0-1	0-0	2-2	1	3	4	4	2	0	3	- 1	- 1	16
25	Jackson, James		1-2	0-0	0-2	- 1	3	4	0	2	0	2	0	0	13
	Team					- 0	3	3							
	Totals		19-44	4-12	31-42	8	23	31	17	73	9	19	3	11	200
	FG % 1st Half: 13-25	52.0%	2nd half: 6	-19 31.	6% G:	inc	19-44	4	43.2%						Deadball
	3FG % 1st Half: 3-7	42.9%	2nd half:	1-5 20.	6% G:	enc:	4-12		33.3%					- 1	Rebound
	FT % 1st Half: 8-14	57.1%	2nd half: 2	3-28 82	1% G:	enc	31-42		73.8%						7,2

Score by periods	İst	2nd	Total
Valparaiso	19	41	60
UC Riverside	37	36	73

## 2017-2018 Valparaiso Men's Basketball Valparaiso Combined Team Statistics (as of Dec 26, 2017) All games

RECORD:	OVERALL	HOME	AWAY	NEUTRAL
ALL GAMES	9-4	5-0	2-4	2-0
CONFERENCE	0-0	0-0	0-0	0-0
NON-CONFERENCE	9-4	5-0	2-4	2-0

					Total		3-Point		F-Throw			Rebounds										
##	Player	gp-gs	min	avg	fg-fga	fg%	3fg-fga	3fg%	ft-fta	ft%	off	def	tot	avg	pf	dq	a	to	blk	stl	pts	avg
02	Walker, Tevonn	9-9	236	26.2	49-113	.434	13-40	.325	37-46	.804	11	32	43	4.8	12	0	14	12	0	20	148	16.4
10	Burton, Joe	10-10	251	25.1	39-81	.481	17-45	.378	20-26	.769	8	26	34	3.4	14	0	8	16	6	1	115	11.5
04	Evelyn, Bakari	13-13	359	27.6	43-103	.417	13-46	.283	36-43	.837	4	38	42	3.2	25	0	46	37	1	17	135	10.4
05	Golder, Markus	13-4	271	20.8	39-88	.443	12-27	.444	28-35	.800	13	44	57	4.4	31	2	16	16	8	11	118	9.1
21	Smits, Derrik	13-2	215	16.5	36-52	.692	0-0	.000	19-30	.633	22	33	55	4.2	32	1	13	29	5	3	91	7.0
03	Joseph, Max	13-3	298	22.9	30-63	.476	2-16	.125	18-33	.545	12	42	54	4.2	23	0	26	18	0	18	80	6.2
01	Bradford, Micah	13-0	178	13.7	26-70	.371	14-48	.292	12-24	.500	1	17	18	1.4	26	1	18	11	1	8	78	6.0
14	Sorolla, Jaume	11-11	185	16.8	25-48	.521	0-1	.000	8-10	.800	21	23	44	4.0	23	0	4	10	9	3	58	5.3
33	Kiser, John	13-3	218	16.8	13-28	.464	5-11	.455	18-26	.692	16	34	50	3.8	21	0	12	8	2	7	49	3.8
23	McMillan, Mileek	13-0	132	10.2	16-36	.444	5-12	.417	8-11	.727	6	17	23	1.8	31	2	5	17	4	2	45	3.5
12	Linssen, Marten	12-0	102	8.5	9-20	.450	0-0	.000	15-27	.556	11	21	32	2.7	27	2	4	10	5	10	33	2.8
00	Hazen, Parker	13-10	155	11.9	6-19	.316	0-5	.000	8-14	.571	8	16	24	1.8	18	0	4	15	1	1	20	1.5
	Team										15	29	44					4				
	Total	13	2600		331-721	.459	81-251	.323	227-325	.698	148	372	520	40.0	283	8	170	203	42	101	970	74.6
	Opponents	13	2600		280-733	.382	87-294	.296	209-303	.690	132	287	419	32.2	271	8	164	200	35	70	856	65.8

TEAM STATISTICS	VALPO	OPP
SCORING	970	856
Points per game	74.6	65.8
Scoring margin	+8.8	-
FIELD ĞOALS-ATT	331-721	280-733
Field goal pct	.459	.382
3 POINT FG-ATT	81-251	87-294
3-point FG pct	.323	.296
3-pt FG made per game	6.2	6.7
FREE THROWS-ATT	227-325	209-303
Free throw pct	.698	.690
F-Throws made per game	17.5	16.1
REBOUNDS	520	419
Rebounds per game	40.0	32.2
Rebounding margin	+7.8	-
ASSISTS	170	164
Assists per game	13.1	12.6
TURNOVERS	203	200
Turnovers per game	15.6	15.4
Turnover margin	-0.2	-
Assist/turnover ratio	0.8	0.8
STEALS	101	70
Steals per game	7.8	5.4
BLOCKS	42	35
Blocks per game	3.2	2.7
ATTENDANCE	13086	28684
Home games-Avg/Game	5-2617	6-4609
Neutral site-Avg/Game	-	2-516

Score by Periods	1st	2nd	Totals
Valparaiso	427	543	970
Opponents	391	465	856

	Date	Opponent		Score	Att.
	11-10-17	NORTH PARK	W	88-46	2682
	11-13-17	TRINITY CHRISTIAN	W	83-46	2545
	11/15/17	at SIUE	W	94-69	1353
į	11-19-17	SE LOUISIANA	W	83-50	2651
Ţ	11-21-17	SAMFORD	W	88-67	2259
į	11/24/17	vs Kent State	W	77-67	485
į	11/25/17	vs UNCW	W	79-70	547
	11-28-17	UTAH STATE	W	72-65	2949
	12/07/17	at #21/21 Purdue	L	50-80	14232
	12/9/17	at Ball State	L	70-71	5009
	12/14/17	at Northwestern	L	50-84	5299
	12/18/17	at Santa Clara	W	76-68	1305
	12/20/17	at UC Riverside	L	60-73	454

<sup>! =</sup> Savannah Invitational (Campus sites/Savannah, Ga.)
\* = Conference game

## 2017-2018 Valparaiso Men's Basketball Valparaiso Team Game-by-Game (as of Dec 26, 2017) All games

## **TEAM STATISTICS**

				Total		3-Point	ers	Free thre	ows		Rebou	nds								
Opponent	Date	Score		fg-fga	pct	3fg-fga	pct	ft-fta	pct	off	def	tot	avg	pf	a	t/o	blk	stl	pts	avg
NORTH PARK	11-10-17	88-46	W	27-56	.482	5-15	.333	29-46	.630	13	37	50	50.0	18	12	11	3	7	88	0.88
TRINITY CHRISTIAN	11-13-17	83-46	W	27-55	.491	7-20	.350	22-30	.733	16	29	45	47.5	17	14	16	6	16	83	85.5
at SIUE	11/15/17	94-69	W	29-55	.527	9-16	.563	27-37	.730	6	30	36	43.7	24	20	13	2	10	94	88.3
SE LOUISIANA	11-19-17	83-50	W	32-58	.552	10-28	.357	9-10	.900	9	24	33	41.0	20	19	15	2	9	83	87.0
SAMFORD	11-21-17	88-67	W	34-65	.523	8-27	.296	12-16	.750	20	30	50	42.8	15	21	13	4	4	88	87.2
vs Kent State	11/24/17	77-67	W	26-53	.491	3-15	.200	22-28	.786	8	25	33	41.2	21	12	16	3	6	77	85.5
vs UNCW	11/25/17	79-70	W	23-55	.418	5-12	.417	28-37	.757	10	36	46	41.9	24	3	16	4	4	79	84.6
UTAH STATE	11-28-17	72-65	W	26-61	.426	2-13	.154	18-25	.720	16	33	49	42.8	22	10	14	2	8	72	83.0
at #21/21 Purdue	12/07/17	50-80	L	20-60	.333	3-16	.188	7-12	.583	10	28	38	42.2	23	4	18	3	4	50	79.3
at Ball State	12/9/17	70-71	L	24-53	.453	9-22	.409	13-18	.722	9	30	39	41.9	18	16	18	5	5	70	78.4
at Northwestern	12/14/17	50-84	L	15-39	.385	7-17	.412	13-23	.565	5	24	29	40.7	23	8	21	4	4	50	75.8
at Santa Clara	12/18/17	76-68	W	27-48	.563	9-18	.500	13-24	.542	8	25	33	40.1	27	21	14	3	11	76	75.8
at UC Riverside	12/20/17	60-73	L	21-63	.333	4-32	.125	14-19	.737	18	21	39	40.0	31	10	18	1	13	60	74.6
Valparaiso		970		331-721	.459	81-251	.323	227-325	.698	148	372	520	40.0	283	170	203	42	101	970	74.6
Opponents		856		280-733	.382	87-294	.296	209-303	.690	132	287	419	32.2	271	164	200	35	70	856	65.8

Games played: 13 Points/game: 74.6 FG Pct: 45.9 3FG Pct: 32.3 FT Pct: 69.8 Rebounds/game: 40.0 Assists/game: 13.1 Turnovers/game: 15.6 Assist/turnover ratio: 0.8 Steals/game: 7.8 Blocks/game: 3.2

## 2017-2018 Valparaiso Men's Basketball Valparaiso Points-Rebounds-Assists (as of Dec 26, 2017) All games

				00	01	02	03	04	05	10
Opponent	Date	Score		HAZEN,PARK	BRADFORD,M	WALKER,TEV	JOSEPH,MAX	EVELYN,BAK	GOLDER,MAR	BURTON,JOE
NORTH PARK	11-10-17	88-46	W	2-2-1	20-1-2	7-4-3	10-1-2	4-7-1	12-10-0	DNP
TRINITY CHRISTIAN	11-13-17	83-46	W	8-1-0	5-0-1	18-3-1	4-5-1	6-3-4	17-4-3	DNP
at SIUE	11/15/17	94-69	W	0-1-0	8-0-2	22-4-3	5-6-1	14-3-7	10-5-2	7-3-0
SE LOUISIANA	11-19-17	83-50	W	0-3-1	8-2-1	7-2-1	2-4-2	14-2-4	8-1-1	18-4-3
SAMFORD	11-21-17	88-67	W	2-0-1	8-4-1	26-9-5	6-5-6	1-1-3	11-6-0	16-5-1
vs Kent State	11/24/17	77-67	W	4-2-0	0-0-1	17-4-1	4-3-2	13-1-6	15-3-1	5-5-0
vs UNCW	11/25/17	79-70	W	0-2-0	5-0-0	16-6-0	4-4-0	30-8-1	5-3-1	1-4-0
UTAH STATE	11-28-17	72-65	W	0-4-1	1-0-1	25-9-0	6-6-1	10-2-4	5-1-2	2-2-1
at #21/21 Purdue	12/07/17	50-80	L	0-3-0	0-2-2	10-2-0	6-2-1	3-5-1	0-0-0	19-3-0
at Ball State	12/9/17	70-71	L	0-2-0	3-1-2	DNP	8-11-3	14-5-6	8-7-1	17-3-0
at Northwestern	12/14/17	50-84	L	0-0-0	9-4-3	DNP	2-2-0	2-1-2	10-6-1	16-1-2
at Santa Clara	12/18/17	76-68	W	3-4-0	8-0-1	DNP	8-2-4	11-2-4	12-5-4	14-4-1
at UC Riverside	12/20/17	60-73	L	1-0-0	3-4-1	DNP	15-3-3	13-2-3	5-6-0	DNP
				12	14	21	23	33		
Opponent	Date	Score		12 LINSSEN,MA	14 SOROLLA,JA	21 SMITS,DERR	23 MCMILLAN,M	33 KISER,JOHN	_	
Opponent NORTH PARK	Date 11-10-17	Score 88-46	W						-	
			W W	LINSSEN,MA	SOROLLA,JA	SMITS,DERR	MCMILLAN,M	KISER,JOHN		
NORTH PARK	11-10-17	88-46		LINSSEN,MA 3-5-0	SOROLLA,JA DNP	SMITS,DERR 14-5-0	MCMILLAN,M 8-7-1	KISER,JOHN 8-4-2	-	
NORTH PARK TRINITY CHRISTIAN	11-10-17 11-13-17	88-46 83-46	W	3-5-0 1-6-2	SOROLLA,JA DNP DNP	SMITS,DERR 14-5-0 10-8-0	8-7-1 5-3-2	8-4-2 9-9-0		
NORTH PARK TRINITY CHRISTIAN at SIUE	11-10-17 11-13-17 11/15/17	88-46 83-46 94-69	W	3-5-0 1-6-2 3-3-0	SOROLLA,JA DNP DNP 8-1-0	SMITS,DERR 14-5-0 10-8-0 7-4-2	MCMILLAN,M 8-7-1 5-3-2 3-0-1	8-4-2 9-9-0 7-1-2	-	
NORTH PARK TRINITY CHRISTIAN at SIUE SE LOUISIANA	11-10-17 11-13-17 11/15/17 11-19-17	88-46 83-46 94-69 83-50	W W	3-5-0 1-6-2 3-3-0 1-0-1	DNP DNP 8-1-0 2-2-0	SMITS,DERR 14-5-0 10-8-0 7-4-2 12-6-3	8-7-1 5-3-2 3-0-1 5-0-0	8-4-2 9-9-0 7-1-2 6-3-2	-   	
NORTH PARK TRINITY CHRISTIAN at SIUE SE LOUISIANA SAMFORD	11-10-17 11-13-17 11/15/17 11-19-17 11-21-17	88-46 83-46 94-69 83-50 88-67	W W W	3-5-0 1-6-2 3-3-0 1-0-1 DNP	DNP DNP 8-1-0 2-2-0 2-3-1	SMITS,DERR 14-5-0 10-8-0 7-4-2 12-6-3 4-6-0	8-7-1 5-3-2 3-0-1 5-0-0 7-0-0	8-4-2 9-9-0 7-1-2 6-3-2 5-6-3		
NORTH PARK TRINITY CHRISTIAN at SIUE SE LOUISIANA SAMFORD vs Kent State	11-10-17 11-13-17 11/15/17 11-19-17 11-21-17 11/24/17	88-46 83-46 94-69 83-50 88-67 77-67	W W W W	3-5-0 1-6-2 3-3-0 1-0-1 DNP 12-7-0	DNP DNP 8-1-0 2-2-0 2-3-1 0-0-0	SMITS,DERR 14-5-0 10-8-0 7-4-2 12-6-3 4-6-0 5-3-1	8-7-1 5-3-2 3-0-1 5-0-0 7-0-0 2-2-0	8-4-2 9-9-0 7-1-2 6-3-2 5-6-3 0-0-0	-   	
NORTH PARK TRINITY CHRISTIAN at SIUE SE LOUISIANA SAMFORD vs Kent State vs UNCW	11-10-17 11-13-17 11/15/17 11-19-17 11-21-17 11/24/17 11/25/17	88-46 83-46 94-69 83-50 88-67 77-67	W W W W	3-5-0 1-6-2 3-3-0 1-0-1 DNP 12-7-0 0-1-0	DNP DNP 8-1-0 2-2-0 2-3-1 0-0-0 8-8-1	SMITS,DERR 14-5-0 10-8-0 7-4-2 12-6-3 4-6-0 5-3-1 5-1-0	8-7-1 5-3-2 3-0-1 5-0-0 7-0-0 2-2-0 2-2-0	8-4-2 9-9-0 7-1-2 6-3-2 5-6-3 0-0-0 3-4-0		
NORTH PARK TRINITY CHRISTIAN at SIUE SE LOUISIANA SAMFORD vs Kent State vs UNCW UTAH STATE	11-10-17 11-13-17 11/15/17 11-19-17 11-21-17 11/24/17 11/25/17 11-28-17	88-46 83-46 94-69 83-50 88-67 77-67 79-70 72-65	W W W W W	3-5-0 1-6-2 3-3-0 1-0-1 DNP 12-7-0 0-1-0 3-2-0	DNP DNP 8-1-0 2-2-0 2-3-1 0-0-0 8-8-1 16-8-0	SMITS,DERR  14-5-0 10-8-0 7-4-2 12-6-3 4-6-0 5-3-1 5-1-0 2-2-0	8-7-1 5-3-2 3-0-1 5-0-0 7-0-0 2-2-0 2-2-0 0-2-0	8-4-2 9-9-0 7-1-2 6-3-2 5-6-3 0-0-0 3-4-0 2-4-0		
NORTH PARK TRINITY CHRISTIAN at SIUE SE LOUISIANA SAMFORD vs Kent State vs UNCW UTAH STATE at #21/21 Purdue	11-10-17 11-13-17 11/15/17 11-19-17 11-21-17 11/24/17 11/25/17 11-28-17 12/07/17	88-46 83-46 94-69 83-50 88-67 77-67 79-70 72-65 50-80	W W W W W W	3-5-0 1-6-2 3-3-0 1-0-1 DNP 12-7-0 0-1-0 3-2-0 2-0-0	DNP DNP 8-1-0 2-2-0 2-3-1 0-0-0 8-8-1 16-8-0 4-10-0	SMITS,DERR  14-5-0 10-8-0 7-4-2 12-6-3 4-6-0 5-3-1 5-1-0 2-2-0 4-3-0	8-7-1 5-3-2 3-0-1 5-0-0 7-0-0 2-2-0 2-2-0 0-2-0 2-2-0	8-4-2 9-9-0 7-1-2 6-3-2 5-6-3 0-0-0 3-4-0 2-4-0 0-2-0		
NORTH PARK TRINITY CHRISTIAN at SIUE SE LOUISIANA SAMFORD vs Kent State vs UNCW UTAH STATE at #21/21 Purdue at Ball State	11-10-17 11-13-17 11/15/17 11-19-17 11-21-17 11/24/17 11/25/17 11-28-17 12/07/17	88-46 83-46 94-69 83-50 88-67 77-67 79-70 72-65 50-80 70-71	W W W W W L L	3-5-0 1-6-2 3-3-0 1-0-1 DNP 12-7-0 0-1-0 3-2-0 2-0-0	DNP DNP 8-1-0 2-2-0 2-3-1 0-0-0 8-8-1 16-8-0 4-10-0 4-2-1	SMITS,DERR  14-5-0  10-8-0  7-4-2  12-6-3  4-6-0  5-3-1  5-1-0  2-2-0  4-3-0  12-6-1	8-7-1 5-3-2 3-0-1 5-0-0 7-0-0 2-2-0 2-2-0 0-2-0 2-2-0 3-1-0	8-4-2 9-9-0 7-1-2 6-3-2 5-6-3 0-0-0 3-4-0 2-4-0 0-2-0 1-1-1		

## 2017-2018 Valparaiso Men's Basketball Valparaiso Game-by-Game Highs (as of Dec 26, 2017) All games

Opponent	Date	Score	Points	Rebounds	Assists	Steals	Blocked shots
NORTH PARK	11-10-17	88-46	20-Bradford, Micah	10-Golder, Markus	3-Walker, Tevonn	2-Golder, Markus	1-McMillan, Mileek Kiser, John Linssen, Marten
TRINITY CHRISTIAN	11-13-17	83-46	18-Walker, Tevonn	9-Kiser, John	4-Evelyn, Bakari	4-Walker, Tevonn	3-Golder, Markus
at SIUE	11/15/17	94-69	22-Walker, Tevonn	6-Joseph, Max	7-Evelyn, Bakari	4-Walker, Tevonn	1-Golder, Markus McMillan, Mileek
SE LOUISIANA	11-19-17	83-50	18-Burton, Joe	6-Smits, Derrik	4-Evelyn, Bakari	2-Evelyn, Bakari Walker, Tevonn	1-Evelyn, Bakari Sorolla, Jaume
SAMFORD	11-21-17	88-67	26-Walker, Tevonn	9-Walker, Tevonn	6-Joseph, Max	3-Walker, Tevonn	1-Burton, Joe McMillan, Mileek Golder, Markus Sorolla, Jaume
vs Kent State	11/24/17	77-67	17-Walker, Tevonn	7-Linssen, Marten	6-Evelyn, Bakari	2-Linssen, Marten Evelyn, Bakari	2-Burton, Joe
vs UNCW	11/25/17	79-70	30-Evelyn, Bakari	8-Sorolla, Jaume Evelyn, Bakari	1-Evelyn, Bakari Golder, Markus Sorolla, Jaume	2-Joseph, Max	2-Sorolla, Jaume
UTAH STATE	11-28-17	72-65	25-Walker, Tevonn	9-Walker, Tevonn	4-Evelyn, Bakari	2-Walker, Tevonn	2-Sorolla, Jaume
at #21/21 Purdue	12/07/17	50-80	19-Burton, Joe	10-Sorolla, Jaume	2-Bradford, Micah	2-Walker, Tevonn	2-Smits, Derrik
at Ball State	12/9/17	70-71	17-Burton, Joe	11-Joseph, Max	6-Evelyn, Bakari	2-Evelyn, Bakari Joseph, Max	2-Burton, Joe
at Northwestern	12/14/17	50-84	16-Burton, Joe	6-Kiser, John Golder, Markus	3-Bradford, Micah	1-Evelyn, Bakari Linssen, Marten Bradford, Micah Golder, Markus	1-Linssen, Marten Smits, Derrik Burton, Joe Sorolla, Jaume
at Santa Clara	12/18/17	76-68	14-Burton, Joe	6-Kiser, John	4-Joseph, Max Evelyn, Bakari Golder, Markus Smits, Derrik	4-Joseph, Max	1-Sorolla, Jaume Kiser, John Golder, Markus
at UC Riverside	12/20/17	60-73	15-Joseph, Max	7-Smits, Derrik	3-Joseph, Max Evelyn, Bakari	3-Evelyn, Bakari Golder, Markus Joseph, Max	1-Bradford, Micah

## **Individual Career History**

Bradford, Micah

Season 2016-17 2017-18	gp-gs 33-11 13-0	min/avg 461/14.0 178/13.7	Total fg-fga 46-149 26-70	pct .309 .371	3-Point fg-fga 25-85 14-48	pct .294 .292	F-Throws ft-fta 14-25 12-24	.560 .500	<b>off</b> 5 1	Rebou def 42 17	unds tot 47 18	avg 1.4 1.4	pf 48 26	<b>fo</b> 0 1	ast 26 18	to 38 11	<b>blk</b> 0 1	stl 12 8	pts         avg           131         4.0           78         6.0
TOTAL	46-11	639/13.9	72-219	.329	39-133	.293	26-49	.531	6	59	65	1.4	74	1	44	49	1	20	209 4.5
							Burton,	Joe											
Season	gp-gs	min/avg	Total fg-fga	pct	3-Point fg-fga	pct	F-Throws ft-fta	pct	off	Rebou def	unds tot	avg	pf	fo	ast	to	blk	stl	Scoring pts avg
2014-15* 2015-16*	9-0 30-0	32/3.6 377/12.6	5-15 47-106	.333 .443	1-7 25-63	.143 .397	4-7 23-39	.571 .590	4 8	1 35	5 43	0.6 1.4	3 39	0 1	0 19	2 19	0 2	0 7	15 1.7 142 4.7
2017-18 TOTAL	10-10 10-10	251/25.1 251/25.1	39-81 39-81	.481 .481	17-45 17-45	.378 .378	20-26 20-26	.769 .769	8 8	26 26	34 34	3.4 3.4	14 14	0	8 8	16 16	6 6	1	115 11.5 115 11.5
All*	49-10	660/13.5	91-202	.450	43-115	.374	47-72	.653	20	62	82	1.7	56	1	27	37	8	8	272 5.6
* Statistics	from prior	team/school																	
							Evelyn, B	akari											
			Total		3-Point		F-Throws	s		Rebou	unds								Scoring
Season 2015-16*	gp-gs 18-0	min/avg 88/4.9	fg-fga 7-23	.304	<b>fg-fga</b> 2-15	.133	ft-fta 8-8 1	pct 1.000	off	def 7	tot 9	<b>avg</b> 0.5	pf 14	<b>fo</b> 0	ast 4	<u>to</u> 8	blk 0	stl 0	pts avg 24 1.3
2015-16	13-13	359/27.6	43-103	.417	13-46	.283	36-43	.837	2 4	38	42	3.2	25	0	46	o 37	1	17	135 10.4
TOTAL All*	13-13 31-13	359/27.6 447/14.4	43-103 50-126	.417 .397	13-46 15-61	.283	36-43 44-51	.837 .863	4 6	38 45	42 51	3.2 1.6	25 39	0	46 50	37 45	1 1	17 17	135 10.4 159 5.1
'		team/school	30 120	.577	10 01	.2 10	1101	.000[	Ü	10	01	1.0	37	Ü	50	10		''1	107 0.1
							Golder, Ma	arkus											
			Total		3-Point		F-Throws	,		Rebou	unds	1						- 1	Scoring
Season	gp-gs	min/avg	Total fg-fga	pct	fg-fga	pct	ft-fta	pct	off	Rebou	tot	avg	pf	fo	ast	to	blk	stl	Scoring pts avg
Season 2017-18   TOTAL	gp-gs 13-4 13-4	min/avg 271/20.8 271/20.8		pct .443 .443		pct .444 .444			off 13 13			avg 4.4 4.4	pf 31 31	fo 2 2	ast 16 16	to 16 16	<b>blk</b> 8 8	stl 11 11	J
2017-18	13-4	271/20.8	fg-fga 39-88	.443	fg-fga 12-27	.444	ft-fta 28-35	.800 .800	13	def 44	<b>tot</b> 57	4.4	31	2	16	16	8	11	pts avg 118 9.1
2017-18	13-4	271/20.8	fg-fga 39-88	.443	fg-fga 12-27	.444	ft-fta 28-35 28-35	.800 .800 arker	13	def 44	57 57	4.4	31	2	16	16	8	11	pts avg 118 9.1
2017-18 TOTAL Season	13-4 13-4 gp-gs	271/20.8 271/20.8 min/avg	fg-fga 39-88 39-88 Total fg-fga	.443 .443	fg-fga 12-27 12-27 3-Point fg-fga	.444 .444	ft-fta 28-35 28-35  Hazen, Pa F-Throws ft-fta	pct .800 .800 arker pct	13 13	def 44 44 Reboo	57 57 57 unds	4.4 4.4	31 31	2 2	16 16	16 16	8 8 blk	11 11 stl	pts         avg           118         9.1           118         9.1           Scoring         svg
2017-18   TOTAL	13-4 13-4	271/20.8 271/20.8	fg-fga 39-88 39-88 Total	.443 .443	fg-fga 12-27 12-27 3-Point fg-fga 0-5	.444	ft-fta 28-35 28-35 Hazen, Pa F-Throws ft-fta 8-14	800 .800 .800	13 13	def 44 44 Rebou	57 57 57 unds	4.4	31 31	2 2	16 16	16 16	8 8	11 11	pts avg 118 9.1 118 9.1 Scoring
2017-18   TOTAL   Season 2017-18	13-4 13-4 gp-gs 13-10	271/20.8 271/20.8 min/avg 155/11.9	fg-fga 39-88 39-88 Total fg-fga 6-19	.443 .443 pct	fg-fga 12-27 12-27 3-Point fg-fga 0-5	.444 .444 pct	ft-fta 28-35 28-35 Hazen, Pa F-Throws ft-fta 8-14	pct .800 .800 arker .571 .571	13 13 off 8	def 44 44 Rebou def 16	57 57 57 unds tot 24	4.4 4.4 avg	31 31 31	2 2 <b>fo</b> 0	16 16 ast	16 16 to	8 8 <b>blk</b>	11 11 stl	pts avg 118 9.1 118 9.1 Scoring pts avg 20 1.5
2017-18   TOTAL   Season 2017-18	13-4 13-4 gp-gs 13-10	271/20.8 271/20.8 min/avg 155/11.9	fg-fga 39-88 39-88 Total fg-fga 6-19	.443 .443 pct	fg-fga 12-27 12-27 3-Point fg-fga 0-5	.444 .444 pct	ft-fta 28-35 28-35 Hazen, Pa F-Throws ft-fta 8-14 8-14	9ct   .800   .800   .800   .800   .571   .571   .571   .571	13 13 off 8	def 44 44 Rebou def 16	tot 57 57 57 unds tot 24 24	4.4 4.4 avg	31 31 31	2 2 <b>fo</b> 0	16 16 ast	16 16 to	8 8 <b>blk</b>	11 11 stl	pts avg 118 9.1 118 9.1 Scoring pts avg 20 1.5
Season  Season  Season	13-4 13-4 gp-gs 13-10 13-10	min/avg 155/11.9 min/avg	fg-fga 39-88 39-88 Total fg-fga 6-19 6-19	.443 .443 .pct .316 .316	fg-fga 12-27 12-27 3-Point fg-fga 0-5 0-5 3-Point fg-fga	.444 .444 .000 .000 .000	ft-fta 28-35 28-35  Hazen, Pa F-Throws ft-fta 8-14 8-14  Joseph, F-Throws ft-fta	pct .800 .800 .800	13 13 off 8 8	Rebou def 16 16 Rebou def	tot 57 57 unds tot 24 24 unds tot	4.4 4.4 4.4 avg 1.8 1.8	31 31 31 pf 18 18	2 2 <b>fo</b> 0 0	16 16 ast 4 4	16 16 to 15 15	8 8 blk 1 1	11   11   stl   stl	pts         avg           118         9.1           118         9.1           Scoring           pts         avg           20         1.5           20         1.5
2017-18   TOTAL    Season   2017-18   TOTAL    Season   2014-15	gp-gs 13-10 13-10 gp-gs 28-0	min/avg 155/11.9 155/11.9 min/avg 306/10.9	fg-fga 39-88 39-88 Total fg-fga 6-19 6-19 Total fg-fga 16-37	pct .316 .316 .316	fg-fga 12-27 12-27 3-Point fg-fga 0-5 0-5 3-Point fg-fga 4-12	pct .000 .000 pct .333	ft-fta 28-35 28-35  Hazen, Pa F-Throws ft-fta 8-14 8-14  Joseph, F-Throws ft-fta 15-28	pct .800 .800 arker .571 .571 Max .536	13 13 off 8 8 0ff 9	Rebounder Rebounder Rebounder 16 16 16 17	tot 57 57 unds tot 24 24 unds tot 28	avg 1.8 1.8 2 avg	9f 18 18 pf 31	2 2 fo 0 0	16 16 ast 4 4 ast 31	16 16 to 15 15 27	8 8 blk 1 1 1 blk 3	11   stl   stl   8	pts   avg   118   9.1   118   9.1
Season 2014-15 2015-16 2016-17	gp-gs 13-10 13-10 13-10 gp-gs 28-0 24-1 32-3	min/avg 155/11.9 155/11.9 155/11.9 306/10.9 178/7.4 705/22.0	fg-fga 39-88 39-88 Total fg-fga 6-19 6-19 Total fg-fga 16-37 9-34 60-145	pct .316 .316 .316 .432 .265 .414	fg-fga 12-27 12-27 3-Point fg-fga 0-5 0-5 3-Point fg-fga 4-12 2-14 21-63	pct .000 .000 pct .333 .143 .333	ft-fta 28-35 28-35  Hazen, Pa F-Throws ft-fta 8-14 8-14  Joseph, F-Throws ft-fta 15-28 15-23 41-57	pct .800 .800 .800 .571 .571 .571 .536 .652 .719	13 13 off 8 8 8	Rebou def 16 16 16 17 19 15 15	tot 57 57 unds tot 24 24 24 24 24 28 23 93	4.4 4.4 4.4 1.8 1.8 1.0 1.0 2.9	pf 18 18 18 77	fo 0 0 1 0 2	16 16 ast 4 4 4 31 18 57	16 16 to 15 15 15	8 8 8 blk 1 1 1 5 blk 3 0 10	stl stl 8 12 27	pts avg 118 9.1 118 9.1  Scoring pts avg 20 1.5 20 1.5  Scoring pts avg 1.5 1.5 1.8 35 1.5 182 5.7
Season 2017-18 TOTAL Season 2017-18 TOTAL Season 2014-15 2015-16 2016-17 2017-18	gp-gs 13-10 13-10 13-10	min/avg 155/11.9 155/11.9 306/10.9 178/7.4 705/22.0 298/22.9	fg-fga 39-88 39-88 Total fg-fga 6-19 6-19 Total fg-fga 16-37 9-34 60-145 30-63	pct .316 .316 .316 .442 .265 .414 .476	fg-fga 12-27 12-27 3-Point fg-fga 0-5 0-5 3-Point fg-fga 4-12 2-14 21-63 2-16	pct .000 .000 pct .333 .143 .333 .125	ft-fta 28-35 28-35  Hazen, Pa F-Throws ft-fta 8-14 8-14  Joseph, F-Throws ft-fta 15-28 15-23 41-57 18-33	pct .800 .800 .800 .800 .571 .571 .571 .536 .652 .719 .545	13 13 off 8 8 0ff 9 8	Rebou def 16 16 16 19 15 65 42	tot 57 57 unds tot 24 24 24 24 28 23 93 54	4.4 4.4 4.4 1.8 1.8 1.0 1.0 2.9 4.2	pf 18 18 18 77 23	2 2 fo 0 0	ast 4 4 4 ast 57 26	16 16 to 15 15 15	blk 1 1 1 blk 3 0 10 0	11   11   stl   stl   8   12	pts   avg   9.1   118   9.1     9.1
Season 2014-15 2015-16 2016-17	gp-gs 13-10 13-10 13-10 28-0 24-1 32-3 13-3	min/avg 155/11.9 155/11.9 155/11.9 306/10.9 178/7.4 705/22.0	fg-fga 39-88 39-88 Total fg-fga 6-19 6-19 Total fg-fga 16-37 9-34 60-145	pct .316 .316 .316 .432 .265 .414	fg-fga 12-27 12-27 3-Point fg-fga 0-5 0-5 3-Point fg-fga 4-12 2-14 21-63	pct .000 .000 pct .333 .143 .333	ft-fta 28-35 28-35  Hazen, Pa F-Throws ft-fta 8-14 8-14  Joseph, F-Throws ft-fta 15-28 15-23 41-57 18-33 89-141	pct .800 .800 .800 .800 .571 .571 .571 .536 .652 .719 .545 .631	13 13 off 8 8 0 off 9 8 28 12	Rebou def 16 16 16 17 19 15 15	tot 57 57 unds tot 24 24 24 24 24 28 23 93	4.4 4.4 4.4 1.8 1.8 1.0 1.0 2.9 4.2	pf 18 18 18 77	fo 0 0 0 1 0 2 0	16 16 ast 4 4 4 31 18 57	16 16 to 15 15 15 27 11 32 18	8 8 8 blk 1 1 1 5 blk 3 0 10	stl stl stl 227 18	pts   avg   118   9.1   118   9.1
Season 2017-18 TOTAL Season 2017-18 TOTAL Season 2014-15 2015-16 2016-17 2017-18	gp-gs 13-10 13-10 13-10 28-0 24-1 32-3 13-3	min/avg 155/11.9 155/11.9 306/10.9 178/7.4 705/22.0 298/22.9	fg-fga 39-88 39-88 39-88 Total fg-fga 6-19 6-19 Total fg-fga 16-37 9-34 60-145 30-63 115-279	pct .316 .316 .316 .442 .265 .414 .476	fg-fga 12-27 12-27 3-Point fg-fga 0-5 0-5 3-Point fg-fga 4-12 2-14 21-63 2-16 29-105	pct .000 .000 pct .333 .143 .333 .125	ft-fta 28-35 28-35  Hazen, Pa F-Throws ft-fta 8-14 8-14  Joseph, F-Throws ft-fta 15-28 15-23 41-57 18-33 89-141  Kiser, Jo	pct .800 .800 .800 .800 .571 .571 .571 .536 .652 .719 .545 .631 .545	13 13 off 8 8 0 off 9 8 28 12	Rebou def 16 16 16 19 15 65 42 141	tot 57 57 unds tot 24 24 24  unds tot 198	4.4 4.4 4.4 1.8 1.8 1.0 1.0 2.9 4.2	pf 18 18 18 77 23	fo 0 0 0 1 0 2 0	ast 4 4 4 ast 57 26	16 16 to 15 15 15 27 11 32 18	blk 1 1 1 blk 3 0 10 0	stl stl stl 227 18	pts   avg   118   9.1   118   9.1
Season 2017-18 TOTAL Season 2017-18 TOTAL Season 2014-15 2015-16 2016-17 2017-18	gp-gs 13-10 13-10 13-10 28-0 24-1 32-3 13-3 97-7	min/avg 155/11.9 155/11.9 306/10.9 178/7.4 705/22.0 298/22.9	fg-fga 39-88 39-88 39-88 Total fg-fga 6-19 6-19 Total fg-fga 16-37 9-34 60-145 30-63 115-279	pct .316 .316 .316 .442 .265 .414 .476	fg-fga 12-27 12-27 3-Point fg-fga 0-5 0-5 3-Point fg-fga 4-12 2-14 21-63 2-16 29-105	pct .000 .000 pct .333 .143 .333 .125	ft-fta 28-35 28-35  Hazen, Pa F-Throws ft-fta 8-14 8-14  Joseph, F-Throws ft-fta 15-28 15-23 41-57 18-33 89-141  Kiser, Jo	pct .800 .800 .800 .800 .571 .571 .571 .536 .652 .719 .545 .631 .545	13 13 off 8 8 0 off 9 8 28 12	Rebou def 16 16 16 17 18 19 15 65 42 141	tot 57 57 unds tot 24 24 24  unds tot 198	4.4 4.4 4.4 1.8 1.8 1.0 1.0 2.9 4.2	pf 18 18 18 77 23	fo 0 0 0 1 0 2 0	ast 4 4 4 ast 57 26	16 16 to 15 15 15 27 11 32 18	blk 1 1 1 blk 3 0 10 0	stl stl stl 227 18	pts avg 118 9.1 118 9.1  Scoring pts avg 20 1.5 20 1.5  Scoring pts avg 51 1.8 35 1.5 182 5.7 80 6.2 348 3.6  Scoring Scoring
Season 2017-18   TOTAL    Season 2017-18   TOTAL    Season 2014-15   2015-16   2016-17   2017-18   TOTAL	gp-gs 13-10 13-10 13-10 28-0 24-1 32-3 13-3	min/avg 155/11.9 155/11.9 306/10.9 178/7.4 705/22.0 298/22.9 1487/15.3	fg-fga 39-88 39-88 39-88 Total fg-fga 6-19 6-19 Total fg-fga 16-37 9-34 60-145 30-63 115-279	pct .316 .316 .316 .442 .265 .414 .476 .412	fg-fga 12-27 12-27 3-Point fg-fga 0-5 0-5 3-Point fg-fga 4-12 2-14 21-63 2-16 29-105	pct .000 .000 .000 .000 .000 .000 .000 .0	ft-fta 28-35 28-35  Hazen, Pa F-Throws ft-fta 8-14 8-14  Joseph, F-Throws ft-fta 15-28 15-23 41-57 18-33 89-141  Kiser, Jo	pct   .800   .800   .800   .800   .571   .571   .571   .536   .652   .719   .545   .631   .60hn	off 8 8 8 off 9 8 28 12 57	Rebou def 16 16 16 19 15 65 42 141	tot 57 57 unds tot 24 24 24 24 28 23 93 54 198	avg 1.8 1.8 1.0 1.0 2.9 4.2 2.0	pf 18 18 18 31 18 77 23 149	fo 0 0 0 1 0 2 0 3 3	ast 4 4 4 31 18 57 26 132	to to to 27 11 32 18 88	blk 1 1 1 blk 3 0 10 0 13	stl stl stl 227 18 65	pts   avg   9.1   118   9.1     9.1

## Individual Career History

					Linssen, Marten															
Sacan	an ac	min/ova	Total	not			off		ounds	0.49	nf	fo	aat	to	blk	ctil	Scori	J		
Season 2017-18	<b>gp-gs</b> 12-0	min/avg 102/8.5	fg-fga 9-20	.450	1 <b>y-1ya</b> 0-0	.000	15-27	.556	11	<u>def</u> 21	tot	2.7	<b>pf</b> 27	2	ast 4	<u>to</u> 10	5	stl 10	pts 33	<u>avg</u> 2.8
TOTAL	12-0	102/8.5	9-20	.450	0-0	.000	15-27	.556	11	21	32	2.7	27	2	4	10	5	10	33	2.8
'		•						· ·												
							McMillan,	Mileel	(											
			Total		3-Point	-	F-Throw	s		Rebo	ounds								Scori	ng
Season	gp-gs	min/avg	fg-fga	pct	fg-fga	pct	ft-fta	pct	off	def	tot	avg	pf	fo	ast	to	blk	stl	pts	avg
2017-18	13-0	132/10.2	16-36	.444	5-12	.417	8-11	.727	6	17	23	1.8	31	2	5	17	4	2	45	3.5
TOTAL	13-0	132/10.2	16-36	.444	5-12	.417	8-11	.727	6	17	23	1.8	31	2	5	17	4	2	45	3.5
							Smits, D	errik												
		1		ı		1		1				1						1		
C			Total		3-Point		F-Throw		- 66		ounds		¢	<b>6</b> -			6.00		Scori	•
Season	gp-gs	min/avg	fg-fga	pct	fg-fga	pct	ft-fta	pct .421	off	def	tot	2.2	<b>pf</b> 75	<u>fo</u> 2	<u>ast</u> 25	<u>to</u> 36	<u>blk</u> 17	stl_	pts	avg
2016-17 2017-18	33-15 13-2	424/12.8 215/16.5	48-100 36-52	.480 .692	0-3 0-0	.000	16-38 19-30	.633	24 22	47 33	71 55	4.2	75 32	1	25 13	36 29	5	4	112 91	3.4 7.0
TOTAL	46-17	639/13.9	84-152	.553	0-3	.000	35-68	.515	46	80	126	2.7	107	3	38	65	22	7	203	4.4
•		•				<u>'</u>		<u>'</u>												
							Sorolla, J	laume												
			Total		3-Point		F-Throw	s		Rebo	ounds								Scori	ng
Season	gp-gs	min/avg	fg-fga	pct	fg-fga	pct	ft-fta	pct	off	def	tot	avg	pf	fo	ast	to	blk	stl	pts	avg
2016-17	32-9	611/19.1	65-136	.478	0-1	.000	35-50	.700	51	89	140	4.4	63	1	21	26	30	5	165	5.2
2017-18	11-11	185/16.8	25-48	.521	0-1	.000	8-10	.800	21	23	44	4.0	23	0	4	10	9	3	58	5.3
TOTAL	43-20	796/18.5	90-184	.489	0-2	.000	43-60	.717	72	112	184	4.3	86	1	25	36	39	8	223	5.2
							Walker, T	evonn												
		1	Total		3-Point	1	F-Throw	s		Rebo	ounds							- 1	Scori	ng
Season	gp-gs	min/avg	fg-fga	pct	fg-fga	pct	ft-fta	pct	off	def	tot	avg	pf	fo	ast	to	blk	stl		avg
2014-15	34-33	920/27.1	119-268	.444	27-79	.342	84-117	.718	37	78	115	3.4	62	0	57	52	3	37		10.3
2015-16	31-26	698/22.5	97-245	.396	28-92	.304	52-80	.650	28	76	104	3.4	75	2	50	41	3	24	274	8.8
2016-17	31-31	889/28.7	120-282	.426	29-100	.290	100-125	.800	45	130	175	5.6	91	2	40	41	1	41		11.9
2017-18	9-9 105.00	236/26.2	49-113 385-908	.434 .424	13-40	.325	37-46 273-368	.804 .742	11 121	32 316	43 437	4.8 4.2	12 240	0 4	14 161	12 146	0 7	20	148 1140	16.4
TOTAL	100-79	2743/26.1	303-700	.424	97-311	.312	213-300	.142	121	310	437	4.2	240	4	101	140	1	122	1140	10.7