2017-18



Valparaiso University Men's Basketball

Contact: AARON LEAVITT Aaron.Leavitt@valpo.edu Office: 219.464.6953 Cell: 219.476.6680 www.valpoathletics.com

Valpo Sports Media Relations Athletics-Recreation Center 1009 Union Street Valparaiso IN 46383

2017-18 Schedule and Results

Date	Opponent T	ime/Result
Nov. 2	Robert Morris [exhibition]	W 117-69
Nov. 4	at Chicago State [exhibition]	W 77-42
Nov. 10	North Park	W 88-46
Nov. 13	Trinity Christian	W 83-46
Nov. 15	at SIUE	W 94-69
Nov. 19	Southeastern Louisiana!	W 83-50
Nov. 21	Samford!	W 88-67
Nov. 24	vs. Kent State!	W 77-67
Nov. 25	vs. UNCW!	W 79-70
Nov. 28	Utah State #	W 72-65
Dec. 7	at #21/21 Purdue	L 80-50
Dec. 9	at Ball State	L 71-70
Dec. 14	at Northwestern \$	L 84-50
Dec. 18	at Santa Clara	9 p.m.
Dec. 20	at UC Riverside	9 p.m.
Dec. 28	at Indiana State *	6 p.m.
Dec. 31	Missouri State *	3 p.m.
Jan. 3	at Bradley *	7 p.m.
Jan. 6	Southern Illinois *	3 p.m.
Jan. 10	Drake *	7 p.m.
Jan. 13	at UNI *	7 p.m.
Jan. 17	at Missouri State *	7 p.m.
Jan. 21	Loyola *	3 p.m.
Jan. 24	Evansville *	7 p.m.
Jan. 27	at Illinois State *	9 p.m.
Jan. 31	Indiana State *	7 p.m.
Feb. 3	at Southern Illinois *	7 p.m.
Feb. 7	at Evansville *	7 p.m.
Feb. 11	Illinois State *	3 p.m.
Feb. 14	at Loyola *	7 p.m.
Feb. 17	Bradley *	8 p.m.
Feb. 20	UNI *	8 p.m.
Feb. 24	at Drake *	TBD
Mar. 1-4	State Farm MVC Tournament (S	St. Louis, Mo.)

All times Central.

Home games in bold and played at Athletics-Recreation Center.

- ! Savannah Invitational (Campus sites/Savannah, Ga.) # - Mountain West/Missouri Valley Challenge
- \$ Game played at Allstate Arena (Rosemont, Ill.)
- * indicates Missouri Valley Conference game

Valparaiso (8-3, 0-0 MVC) Game #12 - Monday, December 18 - 9 p.m. CT at Santa Clara (3-7, 0-0 WCC)

Leavey Center (4,700) - Rosemont, III.

Next Up in Crusader Basketball: The Valparaiso University basketball team makes a two-game swing through the state of California to close out non-conference action, starting Monday evening with a matchup against Santa Clara. Valpo needs wins in both games on the trip to conclude non-conference play with at least 10 wins for the fifth time in the last six years.

Last Time Out: Northwestern hit its first six 3-pointers on Thursday evening at Allstate Arena in Rosemont, Ill., as the Crusaders found themselves in an early hole en route to a 84-50 defeat. Valpo trailed 27-10 just over seven minutes into the game and could never get the deficit back to single digits. Joe Burton led the Crusaders for a third straight game with 16 points.

Following the Crusaders: Video - TheW.tv

Radio – WVUR (95.1 FM, Valparaiso) - Todd Ickow (PxP) and Aaron Leavitt (Analyst)

Links for the live coverage will be available at ValpoAthletics.com.

Head Coach Matt Lottich: Matt Lottich (32-12) continued the Valparaiso University men's basketball program's run of success in his first season as head coach of the Crusaders, and is poised to keep the program at a high level as he enters his second season in charge in 2017-2018. In his first season at the helm, Lottich guided Valpo to its fifth Horizon League regular season championship in the last six years as he led the Crusaders to 24 wins and an at-large berth into the NIT.

Series Notes: This marks the second meeting in as many years between Valpo and Santa Clara, as the Broncos claimed an 87-80 win in double overtime last season at the ARC. Jared Brownridge led Santa Clara with 30 points in that game, while Alec Peters scored a game-high 35 points for the Crusaders. Monday's game will be Valpo's fifth over the last three years against WCC teams, as the Crusaders have defeated St. Mary's once and BYU twice.



@ValpoBasketball



Valpo Men's Basketball

#ValpoInTheValley #GoValpo





Contact: AARON LEAVITT Aaron.Leavitt@valpo.edu Office: 219.464.6953 Cell: 219.476.6680 www.valpoathletics.com Valpo Sports Media Relations Athletics-Recreation Center 1009 Union Street Valparaiso IN 46383

@ValpoBasketball...

- ...and @ValleyHoops
- Valpo was selected to finish in sixth place in the MVC preseason poll, finishing just 12 points behind Southern Illinois for fifth place.
- The Crusaders have defeated MVC preseason favorite Missouri State in each of the last two seasons.
- Valpo has not finished worse in the final standings than its preseason projection in the last seven years.
- Senior Tevonn Walker represented the Crusaders among the preseason All-Conference honorees, earning Second Team accolades.

...looking back at last year

- The Crusaders are coming off of their third consecutive Horizon League regular season title and their fifth in the last six years, posting a 14-4 mark within league play and a 24-9 record overall.
- The regular season was highlighted by a win over #21 Rhode Island at the ARC the program's first win over a ranked opponent since 1998 and wins in Las Vegas over Alabama and BYU to earn the MGM Grand Main Event title.
- Valpo earned an at-large bid into the Postseason NIT for the second time in program history, falling at Illinois in a first-round matchup. The NIT berth extended the Crusaders' string of postseason appearances to seven straight seasons.
- -Alec Peters was named an NABC Third Team All-American and an APHonorable Mention All-American and claimed the Horizon League Player of the Year award.
- Peters closed out his career as the Crusaders' all-time leading scorer and rebounder.
- Shane Hammink was a Second Team All-League selection, while Tevonn Walker was named to the league's All-Defensive Team.

...notes from Northwestern

- Thursday's defeat marks the first time Valpo has lost three straight regular season games since November of 2013.
- Valpo hit 7-of-17 3-pointers (41.2%) on the offensive end, but was just 8-for-22 inside the arc and 13-of-23 from the foul line.
- The Crusaders also committed 21 turnovers which Northwestern turned into 30 points.
- Northwestern finished the night hitting 12-for-22 from behind the 3-point line against a Valpo team which entered the game among the top-10 teams nationally in defensive 3-point percentage.

...notes from Ball State

- Valpo was playing without its leader in scoring, rebounding and steals in senior Tevonn Walker, who missed the game due to illness.
- Joe Burton led the Crusaders with 17 points on 6-of-11 shooting, including four 3-pointers, to pace the team for the second straight game.
- Derrik Smits came up just two points shy of his career high with 12 points and set a new career best with six free throws made.
- Valpo connected on nine 3-pointers (9-for-22), its highest total since hitting 10 triples in the win over Southeastern Louisiana.
- Led by the effort of Max Joseph (11 boards) on the glass, the Crusaders out-rebounded Ball State which owned a +14 edge on the boards in its win at Notre Dame earlier in the week by a 39-33 margin.

...looking ahead

- The Crusaders' stretch of six consecutive road games continues with a Wednesday night meeting with UC Riverside.

- Following Christmas, Valpo will open its first season of MVC play next Wednesday, Dec. 28 at Indiana State.

...on the road

- Valpo has finished above .500 in true road games in four of the last five seasons, including a 7-6 mark in such games last year.
- Prior to this stretch, the Crusaders had not finished above .500 on the road in the previous 10 years.
- Valpo currently sits at 1-3 in true road games following Thursday's loss.

@SantaClaraHoops

- The Broncos enter Monday's game at 3-7 on the year and have dropped their last two games, including an 82-59 loss at USC last time out.
- Four Santa Clara players are averaging in double figures, led by 18.0 points per game from KJ Feagin who the Crusaders limited to just five points at the ARC last season.
- Henry Caruso adds 12.6 points and a team-best 7.0 rebounds per game.

Rebounding From Ls

- The Crusaders are looking to snap a three-game losing streak on Monday, a rarity in recent years for Valpo.
- The program last lost three straight games in the regular season Nov. 13-20, 2013 (at Illinois, at Ohio, at Evansville).
- That was the only time the Crusaders had lost three straight regular season games since the start of the 2010-11 season until this recent stretch.
- Prior to last week, you had to go back to the final two games of the 2013-14 regular season (2/25 at Wright State, 3/1 vs. Cleveland State) to find the last time the Crusaders even lost two straight games in regular season action.
- Valpo last lost four straight regular season games Jan. 24-Feb. 7, 2009 (Green Bay, at Butler, at Wright State, at Detroit).

Going Going, Back Back, to Cali Cali

- This pair of games for the Crusaders are the program's first appearances in California since the 2011-12 season.
- That year, as a road team in the Bracketbusters series, Valpo drew Loyola Marymount the Crusaders fell 61-53 in that game on Feb. 17, playing without the services of All-League post player Kevin Van Wijk.
- This will mark the third straight year Valpo has played at least two games in the Pacific time zone. The Crusaders played at Oregon and at Oregon State in November of 2015, and last year, played at Oregon before meeting Alabama and BYU in Las Vegas.

Third-Best Start

- The loss to Purdue capped the Crusaders' open to the 2017-18 season as the third best in program history.
- Valpo ended up 8-0 to start this season the only two starts in program history better than 8-0 both came from teams which boast renowned monikers.
- The World's Tallest Team (1944-45) won 11 straight contests to open that season en route to a 21-3 record.
- The best start all-time by a Crusader squad came from the Victory Five (1923-24), which won its first 22 games of the year and finished the season 24-4.

Perfect Month

- With its win over Utah State, Valpo secured a perfect record in the month of November, finishing the month 8-0.





Contact: AARON LEAVITT Aaron.Leavitt@valpo.edu Office: 219.464.6953 Cell: 219.476.6680 www.valpoathletics.com Valpo Sports Media Relations Athletics-Recreation Center 1009 Union Street Valparaiso IN 46383

MVC Standings

(As of December 16)

(1	as of Dece	TIDOLI I	U)	
	MVC		Overall	
Team	W-L	Pct.	W-L	Pct.
Loyola	0-0	.000	10-2	.833
Evansville	0-0	.000	9-2	.818
Bradley	0-0	.000	9-2	.818
Missouri State	0-0	.000	9-3	.750
Valparaiso	0-0	.000	8-3	.727
UNI	0-0	.000	8-3	.727
Southern Illinois	0-0	.000	5-4	.556
Drake	0-0	.000	5-6	.455
Indiana State	0-0	.000	5-6	.455
Illinois State	0-0	.000	5-6	.455

MVC Schedule

Sunday, December 17

Lamar at Southern Illinois, 3 p.m. Midway at Evansville, 3 p.m.

Monday, December 18

Valparaiso at Santa Clara, 9 p.m.

Tuesday, December 19

Drake at South Dakota State, 7 p.m. UIC at Illinois State, 7 p.m. North Carolina A&T at Southern Illinois, 7 p.m. Wright State at Missouri State, 7 p.m.

Wednesday, December 20

Bradley at SE Missouri State, 1 p.m. Evansville at Duke, 6 p.m. *Valparaiso at UC Riverside*, 9 p.m.

Friday, December 22

Bradley at Ole Miss, 6 p.m. UMES at Drake, 7 p.m. Xavier at UNI, 8 p.m. *Loyola at Missouri State, 8 p.m. Southern Illinois vs. Nevada, 10 p.m.

Saturday, December 23

*Illinois State at Evansville, 1 p.m. Southern Illinois vs. Duquesne, 7:30 p.m.

Thursday, December 28

- *Valparaiso at Indiana State, 6 p.m.
- *Bradley at Drake, 7 p.m.
- *Southern Illinois at UNI, 7 p.m.

- It marked just the second perfect month for the Crusaders over the last 70 years (minimum three games played).
- The only other month where Valpo posted an undefeated mark came in February of 1998, as the Crusaders went 7-0 a streak which eventually extended to a total of 13 straight wins as Valpo advanced to the Sweet 16.

The Long, Winding Road

- Valpo's game at Purdue on December 7 kicked off a stretch of six consecutive road games.
- The Crusaders also have already faced Ball State and Northwestern, and will play at Santa Clara, UC Riverside and Indiana State before returning home to the ARC.
- It marks Valpo's first stretch of six consecutive true road games since the 1963-64 season, where the Crusaders took on Notre Dame, Indiana State, Washington (Mo.), Buffalo, Syracuse and Butler in succession from Dec. 12-Jan. 4.

Winning Big

- Valpo's nine-point win over UNCW on Nov. 25 was the team's first victory of the season which did not come by double figures.
- The Crusaders put together a six-game winning streak of 10+ points for the third time in the last four years.
- The 2014-15 squad posted a similar stretch in non-conference action, while the 2015-16 team won six straight league games by at least 10 points.
- The first five of the Crusaders' wins this season all came by at least 20 points, the first time in program history that Valpo has won five straight by 20+ points.
- The Crusaders' first four wins of the year all came by at least 25 points, the first four-game winning streak in program history where all four wins came by 25+ points.
- The 25-point win at SIUE marked Valpo's largest known margin of victory in a road opener (dating back to the mid-1940s when sites are denoted within the all-time results).

Leading Indiana and Among the Nation's Best

- Since the start of the 2014-15 season, Valpo has been one of the nation's standard bearers in terms of victories on the court.
- The Crusaders have amassed 90 wins since the beginning of the 2014-15 campaign, tied with Notre Dame for top honors in the state of Indiana among D-I programs.
- As of the end of play Saturday, Valpo was tied for 11th nationally over the same time span in terms of victories.
- See page 4 of the game notes for charts detailing the nation's leaders in wins since the start of the 2014-15 season and the breakdown of Indiana schools over the same span.

Media Relations Information

Requests to cover home men's basketball games should be made through Aaron Leavitt, Assistant Director of Athletics for Media Relations, by contacting 219.464.6953 or Aaron.Leavitt@valpo.edu . Credentials and media seating are available at the ARC for working media only. Updated statistics and notes from both schools will be available in the media room.

During the week, all player and coach interview requests should be directed to Aaron Leavitt. Media planning to attend practice should call ahead to confirm practice time. Game-day interviews prior to the contest are not permitted. Coach Lottich and requested players will be available following the game in the media room.





Contact: AARON LEAVITT Aaron.Leavitt@valpo.edu Office: 219.464.6953 Cell: 219.476.6680 www.valpoathletics.com

Valpo Sports Media Relations Athletics-Recreation Center 1009 Union Street Valparaiso IN 46383

WINNINGEST DIVISION I PROGRAMS SINCE **START OF 2014-15 SEASON** 1. Villanova 111 2. 109 Gonzaga 3. Kentucky 106 4. North Carolina 101 5. Duke 99 99 Arizona Kansas 99

99

95

91

90

Oregon

Virginia

Valparaiso

Wichita State

Valpo in the Valley

9.

10.

10.

- A new era begins this year for Valpo men's basketball and the athletics department and University as a whole, as the 2017-18 year is Valpo's first as a member of the Missouri Valley Conference.
- The Valley is renowned for its men's basketball success on the national stage. Since the year 2000, The Valley has earned 33 bids to the NCAA Tournament 18 automatic bids and 15 at-large berths and has posted 27 tournament victories.
- Since 2010, 12 MVC programs in the NCAA Tournament have combined for 16 victories.
- The Crusaders are looking to carry over the success they've had in the past two-plus decades into The Valley.
- Over its last 13 years as a member of the Mid-Continent Conference (1994-2007), Valpo claimed nine regular season and eight tournament championships.
- Then, in a decade as a Horizon League member, the Crusaders won five regular season and two tournament titles.

What's Back

- Six letterwinners return from last year's 24-win squad, including one full-time starter in Tevonn Walker and a trio of part-time starters in Derrik Smits, Micah Bradford and Jaume Sorolla.
- In all, the Crusaders return 50.2% of minutes played, 46.3% of rebounding and 40.7% of scoring from last year's team.

What's New

- Six players have taken the floor for the first time for the Crusaders this year.
- A pair of high-major transfers are eligible after sitting out last season due to NCAA transfer regulations. Joe Burton (Oklahoma State) has two seasons of eligibility remaining, while Bakari Evelyn (Nebraska) is entering his sophomore season of eligibility.
- A third transfer joins the Crusaders with three years remaining as well, as Markus Golder comes to Valpo from North Idaho College.
- The three transfers are joined by three true freshmen Indiana H.S. products Mileek McMillan and Parker Hazen, and German import Marten Linssen.

The International Flavor

- This year's squad continues the international pipeline that Valpo has cultivated over the past two decades.
- The Crusaders boast four international players on this year's roster from three different countries.

INDIANA DIVISION I PR	ROGRAMS BY WINS
SINCE START OF 20	014-15 SEASON
Valparaiso	90
Notre Dame	90
Purdue	85
Butler	78
Evansville	74
Indiana	71
Fort Wayne	67
Ball State	55
Indiana State	46
IUPUI	39

- Represented are Canada (Joseph and Walker), Spain (Sorolla) and Germany (Linssen).
- Over the past 21 years, the Crusaders have welcomed 33 international players from 19 different countries.

Crusaders Sign Javon Freeman-Liberty

- One of the top prospects in the Class of 2018 in the state of Illinois, Javon Freeman-Liberty signed a National Letter of Intent during the early signing period and will join Valpo as a freshman for the 2018-19 season.
- Freeman-Liberty helped lead Whitney Young H.S. to the Illinois Class 4A state title last year as a junior, averaging 13.6 points, 5.2 rebounds and 2.1 assists per game.
- The 6'4" Chicago native is a consensus top-10 prospect in his class in Illinois and is ranked fifth overall in the state and 37th nationally among shooting guards by ESPN. He played his AAU basketball last summer for Meanstreets.

Non-Conference Success

- Valpo is looking to continue its recent string of successful non-conference campaigns.
- The Crusaders have entered conference play with at least 10 victories under their belt in four of the last five years.
- Valpo owns a 59-22 (.728) record in pre-league action over the last five seasons.

Tevonn Walker

- Walker narrowly missed a double-double, leading the Crusaders with 25 points and nine rebounds in the win over Utah State.
- Walker was named to the All-Tournament Team at the Savannah Invitational.
- Walker led Valpo with 17 points in the win over Kent State and followed with 16 points and six rebounds in the victory against UNCW.
- Walker set a new career high with 26 points in the win over Samford, adding nine rebounds, a career-best five assists and three steals.
- Walker scored 18 of his game-high 22 points in the first half in the win at SIUE while also picking up four steals.
- Walker tallied a game-high 18 points and four steals in the win over Trinity Christian, surpassing the 1,000-point milestone for his career with his first basket.
- Walker is the Crusaders' leading returning scorer, as he averaged 11.9 points and 5.6 rebounds last season as a junior.
- Walker was named to the Horizon League All-Defensive Team last year.
- Walker scored in double figures 19 times in 2016-17, including five 20+ point games.



Contact: AARON LEAVITT Aaron.Leavitt@valpo.edu Office: 219.464.6953 Cell: 219.476.6680 www.valpoathletics.com Valpo Sports Media Relations Athletics-Recreation Center 1009 Union Street Valparaiso IN 46383

- Walker declared for the 2017 NBA Draft on April 13 and later withdrew his name from consideration on May 3.

Max Joseph

- Joseph pulled down a career-best 11 rebounds and added eight points at Ball State.
- Joseph picked up six points and six rebounds in the win over Utah State.
- Joseph finished with six points, five rebounds and a career-high six assists in the win over Samford.
- Joseph needed just four field goal attempts (3-4 FG; 4-5 FT) to score 10 points in the season-opening win over North Park.
- Joseph played in 32 games for the Crusaders last year as a junior, starting three times.
- Joseph averaged 5.7 points and 2.9 rebounds per game while playing an average of 22 minutes per contest.
- Joseph recorded 1.1 steals/game within Horizon League play, good for 12th in the league.

Joe Burton

- Burton knocked down a trio of 3-pointers in pacing Valpo for the third straight contest with 16 points last time out at Northwestern.
- Burton paced the Crusaders for a second straight game with 17 points 11 of which came in the first nine minutes at Ball State.
- Burton led all players at #21/21 Purdue with 19 points, his highest output to date in a Crusader uniform.
- Burton knocked down a key 3-pointer in the final 30 seconds in Valpo's win over Kent State, finishing with five points and five rebounds.
- Burton hit all five of his two-point attempts and 7-of-8 overall for 16 points against Samford
- Burton scored a game-high 18 points in the win over SE LA, hitting 8-of-11 from the floor including all six of his two-point attempts.
- Burton is eligible for the first time for the Crusaders this year after sitting out last year following his transfer from Oklahoma State.
- Burton appeared in 30 games in his sophomore year at OSU in 2015-16, averaging nearly five points per game and hitting nearly 40% of his 3-point attempts.
- Burton was an All-State Class 5A selection as a high school senior at Atascocita [Texas] H.S.

Micah Bradford

- Bradford tallied nine points, four rebounds and three assists without comitting a turnover last time out at Northwestern.
- Bradford scored eight points apiece in three consecutive games against SIUE, Southeastern Louisiana and Samford.
- Bradford led all players and set a new career high with 20 points (8-12 FG) in the season-opening victory over North Park.
- Bradford appeared in all 33 games for the Crusaders as a freshman, averaging 4.0 points in 14 minutes per game.
- Bradford started 11 consecutive Horizon League contests for Valpo Jan. 12-Feb. 17, a stretch during which the Crusaders went 9-2.

John Kiser

- Kiser made his first start of the season last time out at Northwestern and tied for team-high honors with six points.
- Kiser finished with three points and four rebounds in the victory over UNCW.
- Kiser tallied five points and six rebounds in the win over Samford.
- Kiser narrowly missed a double-double against Trinity Christian, setting new career highs with nine points and nine rebounds.
- Kiser matched his then-career best in the season opener against North Park, scoring eight points off the bench while adding four rebounds.
- Kiser, a walk-on last year as a freshman, received a scholarship prior to this season.
- Kiser saw action in 25 games in his first season with the Crusaders, finishing the year with 45 points and 53 rebounds.
- Kiser played an average of 9.8 minutes/game, a mark which increased to 15.4 minutes/game over the season's final 10 games.

Derrik Smits

- Smits set a new career best with six made free throws and finished with 12 points and six rebounds at Ball State.
- Smits went 6-for-6 from the floor, setting a new career high with six made field goals, and finished with 12 points and six rebounds versus SE LA.
- Smits was a perfect 5-of-5 from the field for 10 points and set a new career high with eight rebounds in the win over Trinity Christian.
- Smits set a new career best in the win over North Park in the season opener with 14 points.
- Smits appeared in all 33 games for the Crusaders during his first season of action, starting 15 consecutive games Dec. 28-Feb. 17.
- Smits averaged 3.4 points and 2.2 rebounds per game in 12.8 minutes per game of play.

Jaume Sorolla

- Sorolla set a season high, leading all players with 10 rebounds at #21/21 Purdue.
- Sorolla set a new career high with 16 points (5-6 FG; 6-7 FT) and also grabbed eight boards in the win over Utah State.
- Sorolla tallied eight points and tied for team-high honors with eight rebounds in the win over UNCW.
- Sorolla made his season debut at SIUE with eight points on 4-of-6 shooting.
- Sorolla played in 32 games for the Crusaders during his freshman season, starting on nine occasions.
- Sorolla scored in double figures five times and grabbed at least 10 rebounds twice.
- Sorolla stepped up his game within Horizon League play, averaging 6.9 points and 4.9 rebounds per game on 54.8% shooting.

Bakari Evelyn

- Evelyn posted 14 points, five rebounds and six assists at Ball State.
- Evelyn tallied 10 points and four assists in the win over Utah State.
- Evelyn was named co-MVP of the Savannah Invitational.
- Evelyn recorded 13 points and six assists in the victory over Kent State, and then smashed his career high with 30 points (8-11 FG; 3-4 3PT; 11-12 FT) in the win over UNCW, while also grabbing eight rebounds.
- Evelyn finished with 14 points for the second straight game versus SE LA.
- Evelyn tallied 14 points and seven assists in the win at SIUE the first Crusader to reach those marks in the same game since 2010.
- Evelyn is eligible for the first time for the Crusaders this year after sitting out last year following his transfer from Nebraska.
- Evelyn appeared in 18 games as a freshman for the Cornhuskers.
- Evelyn played as a high school senior for Hillcrest (Ariz.) Academy, averaging 25.4 points, 5.3 rebounds and 4.3 assists per game.

Markus Golder

- Golder finished with 10 points and six rebounds last time out at Northwestern.
- Golder finished with eight points and seven rebounds in his first career start at Ball State
- Golder hit 5-of-7 from the field in a 15-point effort in the victory over Kent State.
- Golder finished with 11 points and six rebounds in the win over Samford.
- Golder posted 10 points and five rebounds in the win at SIUE, becoming the first
 Crusader since 2009 to open his Valpo career with three straight double-figure games.
 Golder scored 17 points on 6-of-9 shooting and added four rebounds, three assists and three blocks in the victory over Trinity Christian.
- Golder debuted for the Crusaders with a 12-point, 10-rebound double-double in the win over North Park.
- Golder comes to Valpo with three seasons of eligibility after playing last season at North Idaho College.
- Golder averaged 18.9 points per game on 55%/39%/81% shooting last season for NIC and also recorded 6.6 rebounds per game.
- Golder helped lead NIC to a 25-5 record, including a 13-3 mark in Northwest Athletic Conference play, and a regional title.



Contact: AARON LEAVITT Aaron.Leavitt@valpo.edu **Office:** 219.464.6953 **Cell:** 219.476.6680 www.valpoathletics.com

Valpo Sports Media Relations Athletics-Recreation Center 1009 Union Street Valparaiso IN 46383

Parker Hazen

- Hazen knocked down both of his field goal attempts in the win over Kent State.
- Hazen scored eight points in the victory over Trinity Christian.
- Hazen was ranked seventh in his class in the state of Indiana by ESPN.
- Hazen was named an Indiana Junior All-Star following his stellar 2015-16 season for Columbia City.

Marten Linssen

- Linssen pulled down five rebounds in just 11 minutes of action last time out at Northwestern.
- After playing just nine minutes combined over the previous three games, Linssen played a key 21 minutes off the bench in the win over Kent State, going 5-of-5 from the floor for 12 points and seven rebounds.
- Linssen pulled down 14 rebounds over his first three games as a Crusader.
- $-Linssen\,most\,recently\,played\,for\,Bayer\,Giants\,Leverkusen, splitting\,time\,between\,their\,Pro\,B\,squad\,and\,their\,NBBL\,youth\,team.$
- Linssen was a member of the 2017 NBBL All-Star Team, averaging 12.8 points and 8.9 rebounds per game.
- Linssen was a member of the fourth-place u18 German national team at the 2016 u18 European Championships.

Mileek McMillan

- McMillan scored all seven of his points in the second half and came up with a key block versus Samford.
- McMillan posted five points and three rebounds in the win over Trinity Christian.
- McMillan was a key contributor to Merrillville's success as a junior, averaging nearly seven rebounds per game for the Pirates as they finished the year with a 22-2 record.
- McMillan stood out at the Indiana Top 80 camp last October, being named the camp's Mr. Defender.

Ryan Fazekas

- Fazekas is a transfer from Providence who will sit out this season and have two years of eligibility remaining.
- Fazekas appeared in 58 games in his two years with the Friars, making 19 starts.
- Fazekas was named an Indiana All-Star following his senior year at Marquette Catholic H.S., as well as a Indiana Junior All-Star after junior campaign.

Steven Helm

- Helm is a transfer from Carroll College who will sit out this season and have three years of eligibility remaining.
- Helm averaged 6.3 points per game in 17.8 minutes per game as a freshman for Carroll in 2016-17.
- Helm led the state in free throw shooting as a senior at Valparaiso H.S. and averaged a team-high 16.1 ppg.

Superlatives

Double-Digit Scoring:

Valpo - 32.

(Walker-7; Evelyn-6; Golder-6; Burton-5; Smits-4; Bradford-1; Joseph-1; Linssen-1; Sorolla-1)

Opponents - 28.

Double-Digit Rebounding:

Valpo - 3. (Golder-1; Joseph-1; Sorolla-1) Opponents - 3.

Double Doubles:

Valpo - 1. (Golder-1) Opponents - 2.

Dunks:

Valpo - 29.

(Golder-9; Smits-4; Burton-3; Hazen-3; Sorolla-3; Walker-3; Kiser-2;

McMillan-2) Opponents - 11.

		Valpo V	When		
20	17-18	Under Lottich		2017-18	Under Lottich
Playing at home	5-0	20-2	Outrebounding opponents	7-1	29-3
Playing on the road	1-3	8-9	Outrebounded by opponents	1-2	3-8
Playing at a neutral site	2-0	4-1			
, ,			Outscoring opponents	8-0	32-0
Playing at night (5 p.m. or later local)	7-2	24-9	Outscored by opponents	0-3	0-12
Playing during the day (noon-4:59 p.m.)	1-1	8-3	Better FG% than opponents	8-1	28-4
Playing during the morning (before noon)	0-0	0-0	Worse FG% than opponents	0-2	4-8
, ,			voise i 3/0 than opponents	0.2	
Leading at halftime	7-1	26-1	Better FT% than opponents	6-1	23-5
Tied at halftime	1-0	1-0	Worse FT% than opponents	2-2	9-7
Trailing at halftime	0-2	5-11		7 0	16.4
Playing overtime	0-0	0-1	Fewer turnovers than opponents	5-0 2-3	16-4
			More turnovers than opponents	2-3	15-8
Playing in November	8-0	15-1	Scoring 80 or more points	5-0	16-1
Playing in December	0-3	4-5	Scoring 80 or more points Scoring 70-79 points	3-1	12-3
Playing in January	0-0	7-1	Scoring 60-69 points	0-0	4-3
Playing in February	0-0	6-3	Scoring less than 60 points	0-2	0-5
Playing in March	0-0	0-2		0.0	2.0
			Opponents score 80 or more points	0-2 1-1	2-8
Playing on Sunday	1-0	6-1	Opponents score 70-79 points Opponents score 60-69 points	1-1 4-0	7-3 13-0
Playing on Monday	1-0	4-0	Opponents score less than 60 points	3-0	10-1
Playing on Tuesday	2-0	4-1	opponents score less than 00 points	3 0	10 1
Playing on Wednesday	1-0	3-1	Game decided by 5 points or less	0-1	3-3
Playing on Thursday	0-2	3-4	Game decided by 6-10 points	3-0	10-1
Playing on Friday	2-0	6-2	Game decided by 11-15 points	0-0	5-2
Playing on Saturday	1-1	6-3	Game decided by more than 15 points	5-2	14-6





Contact: AARON LEAVITT Aaron.Leavitt@valpo.edu **Office:** 219.464.6953 **Cell:** 219.476.6680 www.valpoathletics.com

Valpo Sports Media Relations Athletics-Recreation Center 1009 Union Street Valparaiso IN 46383

2017-18 Valparaiso Men's Basketball Roster

#	Name	Pos.	Ht.	Wt.	Yr.	Hometown/High School [Prev. School]
0	Parker Hazen	F	6-7	210	Fr.	Columbia City, Ind./Columbia City
1	Micah Bradford	G	6-2	155	So.	Bourbonnais, Ill./Bradley-Bourbonnais
2	Tevonn Walker	G	6-2	210	Sr.	Montreal, Quebec/Vanier College
3	Max Joseph	G	6-2	210	Sr.	Montreal, Quebec/Vanier College
4	Bakari Evelyn	G	6-2	180	R-So.	Detroit, Mich./Hillcrest [Ariz.] Academy/Southfield Christian [Nebraska]
5	Markus Golder	G/F	6-6	195	R-So.	Portland, Ore./Clackamas [North Idaho]
10	Joe Burton	G/F	6-6	210	R-Jr.	Porter, Texas/Atascocita [Oklahoma State]
12	Marten Linssen	F	6-8	240	Fr.	Dusseldorf, Germany/Schloss-Gymnasium Benrath
14	Jaume Sorolla	C	7-0	245	So.	Tortosa, Spain/Sunrise Christian [Kan.] Academy
15	Steven Helm	G	6-2	180	So.*	Valparaiso, Ind./Valparaiso [Carroll]
21	Derrik Smits	C	7-2	240	R-So.	Zionsville, Ind./Zionsville
23	Mileek McMillan	F	6-8	220	Fr.	Merrillville, Ind./Merrillville
33	John Kiser	G/F	6-5	205	So.	Noblesville, Ind./Noblesville
35	Ryan Fazekas	G/F	6-8	215	Jr.*	Chesterton, Ind./Marquette Catholic [Providence]

^{* -} indicates player must sit out the 2017-18 season due to NCAA transfer regulations

Coaching Staff

Head Coach: **Matt Lottich** (Stanford, 2004) – 2nd season Associate Head Coach: **Luke Gore** – 16th season Assistant Coaches: **David Ragland** – 2nd season; **Emanuel Dildy** – 1st season

Director of Basketball Operations: **Joel Zimba** – 2nd season Strength and Conditioning Coach: **Derek Bol** - 6th season

Among the Missouri Valley Conference Leaders

Individual Leaders (among top 5)

Bakari Evelyn	Free Throw Pct.	t-4th	.833
Tevonn Walker	Steals	1st	2.2
Tevonn Walker	Scoring	5th	16.4
Te	am Leaders (amoi	ng top 3)	
Scoring Margin		2nd	+10.8
3-Point Pct. Defe	2nd	.287	
Rebounding Offe	2nd	40.7	
Rebounding Mar	2nd	+7.7	
Scoring Offense	3rd	75.8	
Field Goal Pct.	3rd	.464	
Field Goal Pct. I	3rd	.374	
Steals		3rd	7.0

Pronunciation Guide

Bakari Evelyn - buh-KAR- ee EE-vuh- lynn

John Kiser - KY-zer **Marten Linssen** – LYNN-sen

Matt Lottich - lot-ICK

Mileek McMillan - muh-LEEK

Jaume Sorolla - HAO-may [or goes by Jay] suh-ROY- uh **Tevonn Walker -** tuh-VONN (First syllable sounds like the Le in LeBron)

Valpo Versus Santa Clara

All-time series: Santa Clara leads 1-0 At Valpo: Santa Clara leads 1-0 Current streak: Santa Clara W1

Date	Site	W/L	Score
Dec. 22, 2016	Valparaiso, Ind.	L(2ot)	87-80



2017-18

Valparaiso University Men's Basketball

Contact: AARON LEAVITT Aaron.Leavitt@valpo.edu Office: 219.464.6953 Cell: 219.476.6680 www.valpoathletics.com Valpo Sports Media Relations Athletics-Recreation Center 1009 Union Street Valparaiso IN 46383



Matt Lottich

Head Coach 2nd Season * Stanford, 2004 32-12 Overall and at Valpo

Matt Lottich continued the Valparaiso University men's basketball program's run of success in his first season as head coach of the Crusaders, and is poised to keep the program at a high level as he enters his second season in charge in 2017-2018.

In his first season at the helm of the Crusader men's basketball program, Lottich guided Valpo to its fifth Horizon League regular season championship in the last six years as he led the Crusaders to 24 wins and an at-large berth into the NIT. Lottich's inaugural season as head coach was highlighted by a home win over a nationally-ranked Rhode

Island squad, as well as neutral-site wins over Alabama and BYU to capture the MGM Grand Main Event.

Lottich coached the Horizon League Player of the Year and an NABC Third Team All-American in Alec Peters, guiding the senior as he closed out one of the top careers in program history. Peters enjoyed his finest season as a senior, ranking among the top-20 in the nation in both scoring and rebounding and breaking five of Valpo's career records.

Lottich was hired as the 22nd head coach in the history of the Valpo men's basketball program in April of 2016. Lottich, who had served the previous three seasons as an assistant coach on the Crusaders' staff, became just the program's fifth head coach in the last 36 years.

Lottich arrived at Valparaiso University in summer 2013 and helped guide the Crusaders to 78 victories over his three seasons as an assistant. Valpo won two Horizon League regular season championships and one league tournament title over those three years.

The Crusaders recorded the top two victory totals in program history over Lottich's final two years as an assistant. Valpo broke the previous school record for wins in a season during the 2014-2015 campaign, winning 28 games and earning a berth in the NCAA Tournament. Then, the 2015-2016 season saw Valpo win a program-record 30 games and advance to the NIT championship game at Madison Square Garden.

Lottich brings nearly a decade of professional playing experience to the head coaching position at Valparaiso University. Lottich spent eight years playing professionally in Japan for the Oita Heat Devils and the Osaka Evessa, earning All-Star recognition four times. He also played one season in Germany in the Bundesliga for the Dusseldorf Giants, played one season in New Zealand in the NBL for the Harbor Heat and was a member of the New Jersey Nets' summer league team in 2004.

Lottich played collegiately at Stanford University from 2000 through 2004. As a senior in 2003-2004, he helped lead the Cardinal to the Pac-10 title while earning NABC All-Star plaudits, awarded to the top-15 seniors in college basketball. He was also a member of the Wooden Award midseason watch list and was an Honorable Mention All Pac-10 selection as a senior. Lottich was also a member of the program's conference championship squad as a freshman in 2000-2001 and still ranks among Stanford's single-season and career leaders in 3-pointers made.

Off the court, Lottich came to Valpo from the National Collegiate Scouting Association, where he started in January 2013. Lottich ascended to the position of head scout during his time with the NCSA, which helps high school athletes navigate the world of college recruiting. Lottich also co-founded the TEAM Life Skills basketball camp in 2004 and spent nine years managing and developing the camp.

Lottich played his prep basketball at New Trier [Ill.] H.S., where he was named the Chicago Tribune Athlete of the Year in 2000 and holds the distinction of being the program's all-time leading scorer. Lottich graduated from Stanford University in 2004 and currently resides in Valparaiso with his wife, Kylan, and their four children: Grace, Matthan, Christian and Landon.

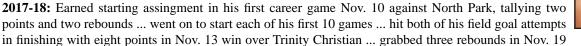


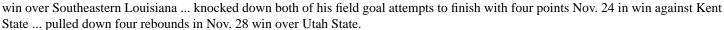


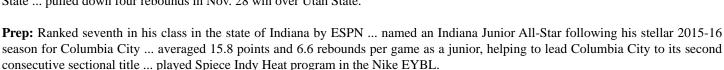
Contact: AARON LEAVITT Aaron.Leavitt@valpo.edu Office: 219.464.6953 Cell: 219.476.6680 www.valpoathletics.com Valpo Sports Media Relations Athletics-Recreation Center 1009 Union Street Valparaiso IN 46383

#0 Parker Hazen

Forward * 6'7" * 210 lbs. * Freshman Columbia City, Ind. Columbia City H.S.







Personal: Son of Dave and Kathleen Hazen ... major is exercise science.

		Ka			ä
	7	0	6		
H	1	G			
	1				1
		1	7	FA	

SEASON HIGHS
8, Trinity Christian (11/13/17)
4, Utah St. (11/28/17)
1, four times (M.R. 11/28/17)
1, at #21/21 Purdue (12/7/17)
2, twice (M.R. 11/24/17)
4, Trinity Christian (11/13/17)

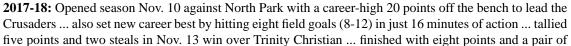


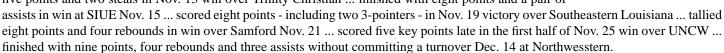


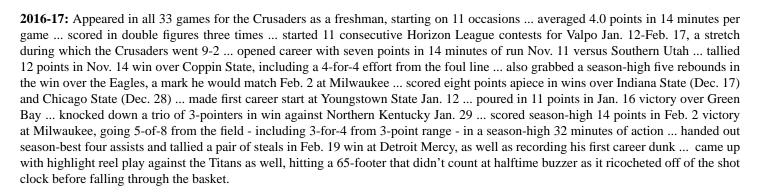
Contact: AARON LEAVITT Aaron.Leavitt@valpo.edu Office: 219.464.6953 Cell: 219.476.6680 www.valpoathletics.com Valpo Sports Media Relations Athletics-Recreation Center 1009 Union Street Valparaiso IN 46383

#1 Micah Bradford

Guard * 6'2" * 155 lbs. * Sophomore Bourbonnais, III. Bradley-Bourbonnais H.S.







Prep: A four-year letterwinner for the Boilermakers ... All-Area choice as a senior, averaged 19.2 points, 5.2 rebounds, 3.9 assists and 3 steals per game ... two-time All-Conference selection ... averaged 21 points per game as a junior ... ranked among the top-20 prospects in the Illinois Class of 2016 ... finished career as Bradley-Bourbonnais' all-time leading scorer.

Personal: Son of Barry and Aisha Bradford ... undecided upon major.

	CAREER HIGHS
Points	20, North Park (11/10/17)
Rebounds	5, twice (M.R. 2/2/17)
Assists	4, at Detroit Mercy (2/19/17)
Steals	2, twice (M.R. 11/13/17)
Blocks	
FG Made	8, North Park (11/10/17)
3PT Made	3, twice (M.R. 2/2/17)
FT Made	4, Coppin St. (11/14/16)

2017-18	SEASON HIGHS
Points	20, North Park (11/10/17)
Rebounds	4, twice (M.R. 12/14/17)
Assists	3, at Northwestern (12/14/17)
Steals	2, Trinity Christian (11/13/17)
Blocks	
FG Made	8, North Park (11/10/17)
3PT Made	2, four times (M.R. 12/14/17)
FT Made	3, at SIUE (11/15/17)



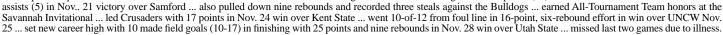


Contact: AARON LEAVITT Aaron.Leavitt@valpo.edu Office: 219.464.6953 Cell: 219.476.6680 www.valpoathletics.com Valpo Sports Media Relations Athletics-Recreation Center 1009 Union Street Valparaiso IN 46383

#2 Tevonn Walker

Guard * 6'2" * 210 lbs. * Senior Montreal, Quebec, Canada Vanier College

2017-18: Opened season with seven points, four rebounds and three assists in Nov. 10 win over North Park ... led Crusaders with 18 points and four steals in Nov. 13 victory against Trinity Christian ... surpassed 1,000-point milestone for his career against the Trolls with first basket, a fast-break dunk nine minutes into the game ... scored 18 of his game-high 22 points in the first half of Nov. 15 win at SIUE ... also picked up four rebounds, three assists and four steals in the win over the Cougars ... set new career highs for both points (26) and





2016-17: Started all 31 games he appeared in for the Crusaders as a junior ... named to the Horizon League All-Defensive Team ... averaged 11.9 points and 5.6 rebounds per game in 28.7 minutes per game of action ... ranked third on the team in scoring, second in rebounding and second in steals (41) ... ranked fifth in the Horizon League in steals, 12th in free throw percentage (.800) and 14th in rebounding ... moved up to third, sixth and 11th, respectively, in those three categories in league-only action ... scored in double figures 19 times on the year, including five efforts of at least 20 points ... scored 12 points and tied for team-high honors with six rebounds Nov. 17 at #4/4 Oregon ... knocked down four 3-pointers in 21-point effort in Dec. 10 win at Missouri State ... enjoyed a nearly perfect game to open Horizon League play Dec. 30 in a win at UIC, going 8-of-9 from the floor (2-2 3PT) and 5-of-5 from the foul line for a team-best 23 points ... scored 17 of his points in the win over the Flames in the second half ... registered double-double with 21 points and 10 rebounds in Jan. 8 victory over Detroit Mercy ... set a new career best with 12 free throws made (12-14) against the Titans and also recorded a career-high five steals ... tallied 14 points and a team-high nine rebounds in Jan. 14 win at Cleveland State, going 10-of-10 from the foul line ... recorded double-double with 13 points and 10 rebounds Jan. 16 in win over Green Bay ... ripped down 11 rebounds in victory over Northern Kentucky Jan. 29 ... registered another double-double with 11 points and a team-best 11 rebounds Feb. 19 in win at Detroit Mercy ... came up with 17 points and four steals in regular season-clinching victory at Wright State Feb. 24 ... closed regular season with a career-high 25 points at Northern Kentucky Feb. 26, including four 3-pointers ... also matched career high against the Norse with four assists and tallied three steals ... matched career high with a team-best 25 points in NIT game at Illinois Mar. 14, going 9-o

2015-16: Played in 31 games during his sophomore campaign, starting on 26 occasions ... averaged 8.8 points and 3.4 rebounds per game ... tallied 50 assists on the season, third-most on the team ... scored in double figures on 13 occasions ... led Valpo in scoring four times ... paced Crusaders with 17 points in rout of Iona Nov. 15, going 5-of-8 from the field and a perfect 6-of-6 from the foul line ... knocked down 6-of-11 from the floor in 12-point, five-rebound effort in nationally-televised win at Rhode Island Nov. 17 ... led Valpo with 14 points at #25 Oregon Nov. 22 ... tied for team-high honors two nights later in win at Oregon State, finishing with 15 points ... after missing nearly a month due to injury, returned to lineup Dec. 19 in win over Missouri State with 18 points on 7-of-13 shooting and six rebounds ... set new career best with five assists and also pulled down six rebounds in Horizon League opener Jan. 2 versus UIC ... poured in a career-high 24 points to lead the Crusaders to win at Oakland Jan. 8 ... knocked down career-best six 3-pointers (6-of-8) against the Golden Grizzlies and also grabbed seven rebounds ... followed two days later with 21-point effort at Detroit, including an 8-of-10 mark from the foul line ... grabbed season-high nine rebounds in just 18 minutes of play in Jan. 18 win at Youngstown State ... scored 13 points at Quicken Loans Arena in win over Cleveland State Feb. 16 ... missed Horizon League Championship semifinal and opening round of NIT due to injury suffered in regular season finale ... returned to lineup in second-round NIT matchup with Florida State.

2014-15: Appeared in all 34 games in his freshman season at Valpo, making 33 starts ... named to the Horizon League All-Freshman Team ... averaged 10.3 points and 3.4 rebounds per game ... ranked third on the team in scoring and led the Crusaders with 37 steals ... finished the season 14th in the league in steals, 15th in free throw percentage and 20th in scoring ... scored in double figures 19 times ... led Valpo in scoring three times and in assists on seven occasions ... opened career with 16-point effort in win over East Tennessee State Nov. 14, going 8-of-8 from the free throw line ... posted season-high four steals Nov. 21 against Arkansas-Pine Bluff, a mark he matched Feb. 15 at Milwaukee ... scored 16 points in just 17 minutes of action in win over Maine Nov. 23 ... recorded season-best four assists in back-to-back games Dec. 20 at IPFW and Dec. 21 versus Goshen ... poured in season-high 22 points at Oakland in Horizon League opener Jan. 2, going 8-of-13 from the field ... named Horizon League Freshman of the Week Jan. 5 ... pulled down a Valpo season-best 13 rebounds at Oakland in Horizon League opener Jan. 23 ... scored in double figures in six consecutive games Jan. 26-Feb. 15 ... scored 19 points in league win over Detroit Feb. 4 ... led Valpo with 20 points in home win over Green Bay Feb. 13 ... capped streak of six straight games in double figures Feb. 15 at Milwaukee with 12 points and six rebounds ... two of his points against the Panthers came on a fast-break dunk over Milwaukee's 6'10" JJ Panoske, a play which ranked #9 on SportsCenter's Top 10 Plays of the Day ... named league Freshman of the Week for a second time Feb. 16, as well as the Lou Henson Award National Player of the Week ... closed the regular season by scoring 11 points, hitting all four of his field goal attempts in regular season title-clinching win at Cleveland State Feb. 27 ... matched season high with three 3-pointers in the NCAA Tournament against Maryland Mar. 20, finishing with 14 points.

Prep: Most recently played for Vanier College ... one of just ten players named to the CCAA All-Canadian Team in 2013-14 ... ranked eighth in his class by Hoopstars Canada and tenth by North Pole Hoops ... named RSEQ Player of the Year as a senior and repeated as a member of the RSEQ First Team All-Star squad ... teamed up with fellow Crusader Max Joseph to lead 2013-14 Cheetahs to a 16-2 record in the regular season and the RSEQ league championship ... Vanier went on to win Provincial Cham-

	CAREER HIGHS
Points	26, Samford (11/21/17)
Rebounds	13, at Green Bay (1/23/15)
Assists	5, Samford (11/21/17)
Steals	5, Detroit Mercy (1/8/17)
Blocks	1, seven times (M.R. 1/27/17)
FG Made	10, Utah St. (11/28/17)
3PT Made	6, at Oakland (1/8/16)
FT Made	12, Detroit Mercy (1/8/17)

pionship as well and advanced to bronze medal match at CCAA National Championship ... led the league and ranked 14th nationally, averaging 20.8 points per game ... also played football, where he was an All-League running back ... played AAU for Brookwood Elite (2012-2013) and Red Rush (2009-2011).

Personal: Tevonn is the son of Alicea Walker ... major is marketing with a computer science minor.

2017-18 SEASON HIGHS					
Points	26, Samford (11/21/17)				
Rebounds	9, twice (M.R. 11/28/17)				
Assists	5, Samford (11/21/17)				
Steals	4, twice (M.R. 11/15/17)				
Blocks					
FG Made	10, Utah St. (11/28/17)				
3PT Made	3, twice (M.R. 11/21/17)				
FT Made	10, vs. UNCW (11/25/17)				



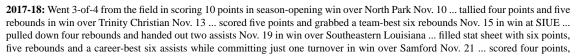


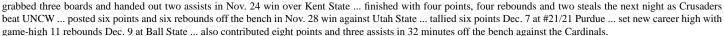
Contact: AARON LEAVITT Aaron.Leavitt@valpo.edu Office: 219.464.6953 Cell: 219.476.6680 www.valpoathletics.com

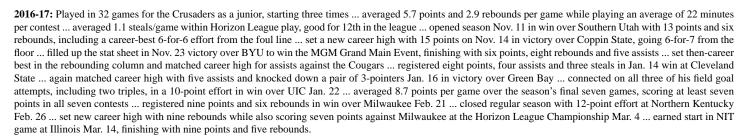
Valpo Sports Media Relations Athletics-Recreation Center 1009 Union Street Valparaiso IN 46383

#3 Max Joseph

Guard * 6'2" * 210 lbs. * Senior Montreal, Quebec, Canada Vanier College







2015-16: Saw action in 24 games in his sophomore year at Valpo, averaging 7.4 minutes/game ... made first career start Nov. 18 agianst IU Kokomo ... set new career bests with five rebounds and five assists while also recording three steals in Nov. 15 rout of Iona ... surpassed career high for rebounds with seven versus IU Kokomo, while matching career best with five assists and scoring six points ... tied career high by scoring nine points in Nov. 19 win over Trinity Christian ... hit all four of his free throw attempts in the victory over the Trolls to set new career best ... scored two points and handed out two assists in Jan. 18 victory at Youngstown State ... grabbed two rebounds Jan. 28 against Cleveland State ... matched career high with four free throws in six-point effort against Youngstown State Jan. 30.

2014-15: Appeared in 28 games in his first season as a Crusader ... averaged 10.9 minutes per game off the bench ... debuted Nov. 14 against East Tennessee State with three points in 14 minutes ... played 22 minutes against IU South Bend Nov. 19, grabbing four rebounds and handing out three assists ... scored seven points, grabbed four rebounds and tallied four steals - the latter two season highs - in win over Trinity International Dec. 10 ... stepped up as the backup point guard following Keith Carter's injury, averaging 16.4 minutes per game in the 10 games Carter missed, nine of which were Valpo wins ... had assist-to-turnover ratio of better than 2-to-1, committing just nine turnovers in 164 minutes, during that stretch ... had season-best nine points in season-high 26 minutes of playing time in win over UIC Jan. 8, going a perfect 3-of-3 from the field, including two 3-pointers ... also grabbed three rebounds and dished out three assists against the Flames ... also had three assists Jan. 10 versus Cleveland State, Jan. 20 at Youngstown State and Jan. 31 at UIC ... went on Athletes in Action trip to Poland during summer of 2015.

Prep: Joined forces with fellow Crusader Tevonn Walker at Vanier College last year ... helped Cheetahs to a 16-2 record in the regular season and the RSEQ league championship ... Vanier went on to win Provincial Championship as well and advanced to bronze medal match at CCAA National Championship ... earned First Team All-Star honors at the national tournament ... a RSEQ Second Team All-Star ... averaged 10 points, 5.9 rebounds and 3.4 assists per game, the latter mark ranking fifth in the league ... led league in assist/turnover ratio and ranked second in free throw percentage (76.4%) ... won Provincial title as well in 2012 while at Ahuntsic and helped squad to fifth-place finish nationally ... previously played for the Parc Ex Knights ... ranked 22nd in his class nationally by North Pole Hoops ... played AAU basketball for Brookwood Elite.

CAREER HIGHS					
Points	15, Coppin St. (11/14/16)				
Rebounds	11, at Ball St. (12/9/17)				
Assists	6, Samford (11/21/17)				
Steals	4, Trinity International (12/10/14)				
Blocks	2, twice (M.R. 12/28/16)				
FG Made	6, Coppin St. (11/14/16)				
3PT Made	2, five times (M.R. 2/26/17)				
FT Made	6, Southern Utah (11/11/16)				

Personal: Max is the son of Nadege Joseph ... major is international business.

2247							
2017-18 SEASON HIGHS							
Points	10, North Park (11/10/17)						
Rebounds	11, at Ball St. (12/9/17)						
Assists	6, Samford (11/21/17)						
Steals	2, three times (M.R. 12/9/17)						
Blocks							
FG Made	3, three times (M.R. 12/9/17)						
3PT Made							
FT Made	4, North Park (11/10/17)						

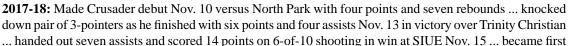




Contact: AARON LEAVITT Aaron.Leavitt@valpo.edu Office: 219.464.6953 Cell: 219.476.6680 www.valpoathletics.com Valpo Sports Media Relations Athletics-Recreation Center 1009 Union Street Valparaiso IN 46383

#4 Bakari Evelyn

Guard * 6'2" * 180 lbs. * R-Sophomore Detroit, Mich./Hillcrest Academy/ Southfield Christian H.S. [Nebraska]





Crusader since November of 2010 to score at least 14 points and dish out at least seven assists in the same game ... followed with another 14-point effort in win over Southeastern Louisiana Nov. 19, dishing out four assists as well ... named co-MVP of Savannah Invitational following pair of standout efforts in Georgia ... finished with 13 points and six assists in Nov. 24 win over Kent State ... exploded for career-best game in tournament finale against UNCW the next night, hitting 8-of-11 from the floor - including three 3-pointers - and 11-of-12 from the foul line for a career-high 30 points ... also set a new career best with eight rebounds against the Seahawks ... tallied 10 points and four assists in win over Utah State Nov. 28 ... filled up the stat sheet Dec. 9 at Ball State, finished with 14 points, five rebounds, six assists and two steals.

2016-17: Sat out season due to NCAA transfer regulations ... retained three seasons of eligibility.

2015-16 (**Nebraska**): Appeared in 18 games as a freshman for the Cornhuskers ... scored 24 points and grabbed nine rebounds ... knocked down all eight of his free throw attempts ... scored season-best seven points in win over Mississippi Valley State ... scored four points and grabbed two rebounds in Big Ten victory over Rutgers.

Prep: Played as a senior for Hillcrest (Ariz.) Academy, averaging 25.4 points, 5.3 rebounds and 4.3 assists per game ... scored 30 or more points on three occasions ... spent first three seasons at Southfield (Mich.) Christian, helping team to 73-7 record and three consecutive Class D state titles ... averaged 17.4 points and 4.4 assists per game as a junior ... First Team All-State as a sophomore.

Personal: Son of Gerald Evelyn and Sandee Stone ... major is sports management, with a business minor.

2017-18 SEASON HIGHS					
Points	30, vs. UNCW (11/25/17)				
Rebounds	8, vs. UNCW (11/25/17)				
Assists	7, at SIUE (11/15/17)				
Steals	2, four times (M.R. 12/9/17)				
Blocks	1. SE Louisiana (11/19/17)				
FG Made	8, vs. UNCW (11/25/17)				
3PT Made	3, vs. UNCW (11/25/17)				
FT Made	11, vs. UNCW (11/25/17)				

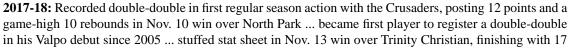





Contact: AARON LEAVITT Aaron.Leavitt@valpo.edu Office: 219.464.6953 Cell: 219.476.6680 www.valpoathletics.com Valpo Sports Media Relations Athletics-Recreation Center 1009 Union Street Valparaiso IN 46383

#5 Markus Golder

Guard/Forward * 6'6" * 195 lbs. * R-Sophomore Portland, Ore. Clackamas H.S. [North Idaho]





points - 15 of which came in the second half - four rebounds, three assists, three blocked shots and two steals ... chipped in 10 points and five rebounds in 18 minutes of action Nov. 15 in win at SIUE ... capped victory against the Cougars with emphatic two-handed slam on a fast-break alley oop in the final minute ... is the first Valpo player to debut for the Crusaders with double-figure scoring efforts in his first three games since 2009 ... scored eight points Nov. 19 in win over Southeastern Louisiana ... finished with 10 points and six rebounds - including five offensive - in Nov. 21 win over Samford ... went 5-of-7 from the field, including pair of 3-pointers, in 15-point effort in win versus Kent State Nov. 24 ... earned first career start Dec. 9 at Ball State, finishing with eight points and seven rebounds ... tallied 10 points and six rebounds Dec. 14 at Northwestern.

North Idaho College: Led the team as he averaged 18.9 points per game on 55% shooting from the floor as a redshirt freshman in 2016-17 ... also hit at a 39% clip from 3-point range and 81% from the foul line ... registered 6.6 rebounds per game ... helped lead the way as North Idaho finished the season with a 25-5 record, including a 13-3 mark in Northwest Athletic Conference play, and earned the NWAC East Region title ... redshirted as a freshman in 2015-16.

Prep: A three-year letterwinner for the Cavaliers ... earned First Team All-State and All-League accolades as a senior, leading Clackamas in scoring and rebounding ... helped the Cavaliers to back-to-back appearances in the state playoffs.

Personal: Son of Jessicah Golder ... major is communication.

2017-18 SEASON HIGHS

Points 17, Trinity Christian (11/13/17) Rebounds 10, North Park (11/10/17) **Assists** 3, Trinity Christian (11/13/17) **Steals** 2, twice (M.R. 11/13/17) **Blocks** 3, Trinity Christian (11/13/17) FG Made 6, Trinity Christian (11/13/17) **3PT Made** 2, three times (M.R. 12/14/17) FT Made 4, twice (M.R. 11/13/17)

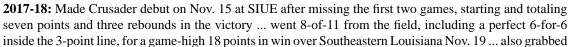




Contact: AARON LEAVITT Aaron.Leavitt@valpo.edu Office: 219.464.6953 Cell: 219.476.6680 www.valpoathletics.com Valpo Sports Media Relations Athletics-Recreation Center 1009 Union Street Valparaiso IN 46383

#10 Joe Burton

Guard/Forward * 6'6" * 210 lbs. * R-Junior Porter, Texas Atascocita H.S. [Oklahoma State]





four rebounds and handed out three assists against the Lions ... again made all his two-point attempts, going 5-of-5 inside the arc and 7-of-8 overall, in 16-point, five-rebound effort in win over Samford Nov. 21 ... connected on 3-pointer with less than 30 seconds to go to help secure Nov. 24 win over Kent State ... also pulled down five rebounds against the Golden Flashes ... set a new Valpo best, leading all players with 19 points Dec. 7 at #21/21 Purdue ... went 6-of-7 from the foul line against the Boilermakers ... paced Crusaders with 17 points in Dec. 9 defeat at Ball State, hitting 6-of-11 from the floor - including 4-of-8 from 3-point range ... led Valpo with 16 points, including three 3-pointers, Dec. 14 at Northwestern.

2016-17: Sat out season due to NCAA transfer regulations ... retained two seasons of eligibility.

2015-16 (**Oklahoma State**): Saw action in 30 games off the bench as a sophomore for the Cowboys ... averaged 4.7 points and 1.4 rebounds per game ... shot 39.7% from 3-point range, fifth-best by a sophomore in program history ... scored in double figures four times, including a career-best 16 points versus West Virginia ... scored 13 points against Kansas State at the Big 12 Championship.

2014-15 (Oklahoma State): Appeared in nine games as a freshman ... averaged 1.7 points and 0.6 rebounds per game ... scored season-best six points in win over Northwestern Oklahoma ... finished with five points in win over North Texas.

Prep: Played for the Atascocita Eagles ... finalist for Guy V. Lewis Award as a senior, presented annually to the top player in the Houston area ... an All-State Class 5A selection as a senior ... appeared in the "Battle for the Gulf" All-Star Game for Team Texas and was a member of the Blue team for the 2014 TABC All-Star Game ... an All-Greater Houston First Team choice as a senior ... named district MVP after leading squad to a district championship ... helped team to regional final ... averaged 22.5 points and 7.8 rebounds per game senior year.

Personal: Son of Patrick and Denise Burton ... major is communication.

2017-18 SEASON HIGHS

Points 19, at #21/21 Purdue (12/7/17) Rebounds 5, twice (M.R. 11/24/17) **Assists** 3, SE Louisiana (11/19/17) **Steals** 1, vs. UNCW (11/25/17) **Blocks** 2, twice (M.R. 12/9/17) FG Made 8, SE Louisiana (11/19/17) **3PT Made** 4, at Ball St. (12/9/17) FT Made 7, at Northwestern (12/14/17)



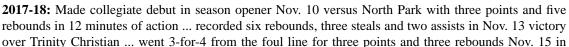


Contact: AARON LEAVITT Aaron.Leavitt@valpo.edu **Office:** 219.464.6953 **Cell:** 219.476.6680 www.valpoathletics.com

Valpo Sports Media Relations Athletics-Recreation Center 1009 Union Street Valparaiso IN 46383

#12 Marten Linssen

Forward * 6'8" * 240 lbs. * Freshman Dusseldorf, Germany Schloss-Gymnasium Benrath





win at SIUE ... enjoyed breakout game in Nov. 24 win over Kent State, when called upon due to foul trouble ... played 21 minutes and went a perfect 5-of-5 from the field to finish with 12 points and seven rebounds against the Golden Flashes ... grabbed five rebounds in 11 minutes Dec. 14 at Northwestern.

Germany: Most recently played for Bayer Giants Leverkusen, splitting time between their Pro B league squad and their youth team in the NBBL ... member of the 2017 NBBL All-Star Team, averaging 12.8 points and 8.9 rebounds per game ... posted 4.4 points and 3.5 rebounds per game in action with the Pro B team ... played for head coach Achim Kuczmann, who coached Valpo head coach Matt Lottich when he played in Germany for Giants Dusseldorf ... member of the u18 German national team at the 2016 u18 European Championships, joining a talented frontcourt to help Germany place fourth.

Personal: Son of Odilo and Helga Linssen ... major is international business.

2017-18 SEASON HIGHS					
Points	12, vs. Kent St. (11/24/17)				
Rebounds	7, vs. Kent St. (11/24/17)				
Assists	2, Trinity Christian (11/13/17)				
Steals	3, Trinity Christian (11/13/17)				
Blocks	1, five times (M.R. 12/14/17)				
FG Made	5, vs. Kent St. (11/24/17)				
3PT Made					
FT Made	3, twice (M.R. 11/15/17)				



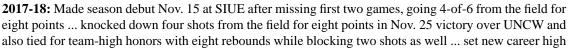


Contact: AARON LEAVITT Aaron.Leavitt@valpo.edu **Office:** 219.464.6953 **Cell:** 219.476.6680 www.valpoathletics.com

Valpo Sports Media Relations Athletics-Recreation Center 1009 Union Street Valparaiso IN 46383

#14 Jaume Sorolla

Center * 7'0" * 245 lbs. * Sophomore Tortosa, Spain Sunrise Christian [Kan.] Academy





in Nov. 28 win over Utah State with 16 points, going 5-of-6 from the floor and a career-best 6-of-7 from the foul line ... also grabbed eight rebounds in the win over the Aggies ... led all players with 10 rebounds - his first double-digit effort of the year in the category - in just 21 minutes of action Dec. 7 at #21/21 Purdue.

2016-17: Played in 32 games for the Crusaders during his freshman season, starting on nine occasions ... averaged 5.2 points and 4.4 rebounds per game while playing an average of 19.1 minutes per contest ... scored in double figures five times and grabbed at least 10 rebounds twice ... stepped up game within Horizon League play, averaging 6.9 points and 4.9 rebounds per game on 54.8% shooting (2.9 points and 3.6 rebounds per game on 32.6% shooting in non-league play) ... led Crusaders with 30 blocked shots ... finished year tied for sixth in the Horizon League overall and tied for fifth within league play in blocked shots/game ... debuted against Southern Utah Nov. 11 with two points and three rebounds in eight minutes of action ... enjoyed best game of season to that point Dec. 7 at #6/7 Kentucky, coming off the bench to approach a double-double with eight points and nine rebounds ... stodd out in post Dec. 17 in win over Indiana State with eight points and season-high 12 rebounds ... picked up double-double versus Oakland on Jan. 6, finishing with 11 points and 10 rebounds to go with three blocked shots ... scored 12 points on three occasions within league play - Jan. 12 at Youngstown State (6-11 FG), Jan. 22 versus UIC (5-8 FG) and Feb. 9 versus Cleveland State (5-7 FG), all three of which were Valpo wins ... blocked three shots to match season best Jan. 27 against Wright State and Feb. 11 versus Youngstown State ... set new career best at Oakland on Feb. 17 with 14 points on 5-of-6 shooting from the field and 4-of-4 from the foul line ... also tallied nine rebounds against the Golden Grizzlies.

Prep: Spent 2015-16 season in the United States, playing at Sunrise Christian Academy in Wichita, Kansas ... has represented his native Spain in a number of FIBA competitions, including U16 and U18 European Championships ... most recently, was a member of Spain's gold-medal winning U20 European Championship gold medalist squad in July of 2016, averaging 4.7 points and 2.1 rebounds per game ... was a member of Spain's team at the 2014 U17 World Championships, averaging 7.3 points and 4.6 rebounds per game as the team came in fourth place ... started playing basketball for CB Cantaires ... spent six years playing in the FC Barcelona program.

Personal: Son of Paco Sorolla and Ada Menasanch ... major is international business.

	CAREER HIGHS
Points	16, Utah St. (11/28/17)
Rebounds	12, Indiana St. (12/17/16)
Assists	3, Cleveland St. (2/9/17)
Steals	2, Youngstown St. (2/11/17)
Blocks	3, three times (M.R. 2/11/17)
FG Made	6, at Youngstown St. (1/12/17)
3PT Made	
FT Made	6, Utah St. (11/28/17)

2017-18 SEASON HIGHS					
Points	16, Utah St. (11/28/17)				
Rebounds	10, at #21/21 Purdue (12/7/17)				
Assists	1, three times (M.R. 12/9/17)				
Steals	1, three times (M.R. 12/7/17)				
Blocks	2, twice (M.R. 11/28/17)				
FG Made	5, Utah St. (11/28/17)				
3PT Made					
FT Made	6, Utah St. (11/28/17)				



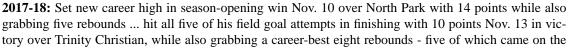


Contact: AARON LEAVITT Aaron.Leavitt@valpo.edu Office: 219.464.6953 Cell: 219.476.6680 www.valpoathletics.com

Valpo Sports Media Relations Athletics-Recreation Center 1009 Union Street Valparaiso IN 46383

#21 Derrik Smits

Center * 7'2" * 240 lbs. * R-Sophomore Zionsville, Ind. Zionsville H.S.





offensive end ... tallied seven points and four rebounds in Nov. 15 victory at SIUE, hitting a career-best five free throws (5-6) ... went a perfect 6-for-6 from the floor to set a new career best for field goals made, finishing with 12 points, six rebounds and three assists in Nov. 19 win over Southeastern Louisiana ... pulled down six rebounds Nov. 21 in victory over Samford ... chipped in five points apiece in the Crusaders' two victories in Savannah - Nov. 24 over Kent State and Nov. 25 versus UNCW ... tallied four points, three rebounds and two blocked shots at #21/21 Purdue Dec. 7 ... finished two points off his career high Dec. 9 at Ball State, registering 12 points (3-4 FG; 6-8 FT) and six rebounds ... set new career high with his six made free throws against the Cardinals.

2016-17: Appeared in all 33 games for the Crusaders during his first season of action, starting 15 consecutive games Dec. 28-Feb. 17 ... averaged 3.4 points and 2.2 rebounds per game in 12.8 minutes per game of play ... finished second on the team with 17 blocked shots on the year ... scored first career points in nine-point effort in win over Ball State Nov. 27 ... posted strong game to open Horizon League play at UIC Dec. 30, finishing with 11 points on 5-of-8 shooting and six rebounds - both of which were season highs ... would go on to grab six rebounds in a game four more times over the last two-plus months of the season ... hit all three of his field goal attempts to finish with eight points in Jan. 8 win over Detroit Mercy ... tallied nine points in win at Cleveland State Jan. 14 ... blocked season-high three shots in victory over UIC Jan. 22 ... went 5-of-7 from the floor for 10 points and recorded a season-best five assists in Feb. 9 win against Cleveland State ... went 4-for-5 from the field to finish with eight points at Detroit Mercy Feb. 19.

2015-16: Sat out season due to injury ... awarded medical redshirt and maintained four seasons of eligibility.

Prep: Named an Indiana All-Star following his senior year at Zionsville H.S. ... had eight points, five rebounds and three blocks in Indiana's win over Kentucky to clinch two-game series sweep ... averaged 14.9 points, 5.8 rebounds and 2.6 blocks per game as a senior, helping lead Zionsville to 19 wins ... scored 10.6 points per game as a junior ... a two-time All-Conference honoree ... played AAU for Spiece Indy Heat.

Personal: Son of Rik and Candice Smits ... father played 12 seasons in the NBA for the Indiana Pacers and was an NBA All-Star in 1998 ... major is communication, with a minor in business administration.

CAREER HIGHS				
Points	14, North Park (11/10/17)			
Rebounds	8, Trinity Christian (11/13/17)			
Assists	5, Cleveland St. (2/9/17)			
Steals	1, six times (M.R. 11/28/17)			
Blocks	3, UIC (1/22/17)			
FG Made	6, SE Louisiana (11/19/17)			
3PT Made				
FT Made	6, at Ball St. (12/9/17)			

2017-18 SEASON HIGHS						
Points	14, North Park (11/10/17)					
Rebounds	8, Trinity Christian (11/13/17)					
Assists	3, SE Louisiana (11/19/17)					
Steals	1, twice (M.R. 11/28/17)					
Blocks	2, at #21/21 Purdue (12/7/17)					
FG Made	6, SE Louisiana (11/19/17)					
3PT Made						
FT Made	6, at Ball St. (12/9/17)					

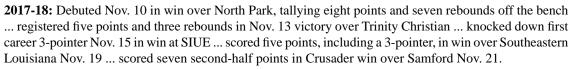




Contact: AARON LEAVITT Aaron.Leavitt@valpo.edu Office: 219.464.6953 Cell: 219.476.6680 www.valpoathletics.com Valpo Sports Media Relations Athletics-Recreation Center 1009 Union Street Valparaiso IN 46383

#23 Mileek McMillan

Forward * 6'8" * 220 lbs. * Freshman Merrillville, Ind. Merrillville H.S.





Prep: Played AAU for Indiana Elite ... key contributor to Merrillville's success as a junior, averaging nearly seven rebounds per game for the Pirates as they finished the year with a 22-2 record ... stood out at the Indiana Top 80 camp last October, being named the camp's Mr. Defender.

Personal: Son of Greg Lewis and Latina Cross ... major is sports management.

2017-18 SEASON HIGHS

Points 8, North Park (11/10/17) Rebounds 7, North Park (11/10/17) 2, Trinity Christian (11/13/17) **Assists** 1, Trinity Christian (11/13/17) Steals **Blocks** 1, four times (M.R. 11/21/17) FG Made 3, Samford (11/21/17) **3PT Made** 1, four times (M.R. 12/9/17) FT Made 4, North Park (11/10/17)



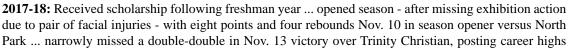


Contact: AARON LEAVITT Aaron.Leavitt@valpo.edu **Office:** 219.464.6953 **Cell:** 219.476.6680 www.valpoathletics.com

Valpo Sports Media Relations Athletics-Recreation Center 1009 Union Street Valparaiso IN 46383

#33 John Kiser

Guard/Forward * 6'5" * 205 lbs. * Sophomore Noblesville, Ind. Noblesville H.S.





with nine points and nine rebounds ... totaled seven points and handed out two assists Nov. 15 in win at SIUE ... knocked down pair of 3-pointers and finished with six points, three rebounds and two assists in Nov. 19 victory against Southeastern Louisiana ... tallied five points, six rebounds and a career-best three assists in Nov. 21 win over Samford ... finished with three points and four rebounds in 19 minutes of action in Nov. 25 win over UNCW ... tied for team-high honors with six rebounds while making his first start of the year Dec. 14 at Northwestern.

2016-17: Walk-on saw action in 25 games in his first season with the Crusaders, earning a start Mar. 4 against Milwaukee at the Horizon League Championship ... played an average of 9.8 minutes/game, a mark which increased to 15.4 minutes/game over the season's final 10 games ... finished freshman year with 45 points scored and 53 rebounds, shooting 56.3% from the field ... debuted for Valpo with an assist Nov. 12 in win over Trinity Christian ... not only scored first career basket, but went 4-for-4 from the floor for eight points in Dec. 28 victory over Chicago State ... would match season high with eight points in the Horizon League Championship against Milwaukee Mar. 4 - leading the Crusaders in scoring - and in NIT action at Illinois on Mar. 14, where he went 4-for-6 from the field ... scored four points and grabbed five rebounds in Jan. 12 win at Youngstown State ... pulled down five boards and recorded a pair of steals at Green Bay Feb. 4 ... registered six rebounds in season-high 26 minutes of play in regular season finale at Northern Kentucky Feb. 26 ... totaled a season-best seven rebounds to go with his team-high eight points in league tournament play versus Milwaukee.

Prep: Averaged 21.2 points per game as a senior for the Millers, helping lead the team to a 14-9 record ... also averaged 6.9 rebounds and 3.3 assists per game ... played in the Hoosier Reunion Classic All-Star Game ... named an Indiana Junior All-Star following his junior season.

Personal: Son of Brian and Christina Kiser ... major is mechanical engineering.

	CAREER HIGHS
Points	9, Trinity Christian (11/13/17)
Rebounds	9, Trinity Christian (11/13/17)
Assists	3, Samford (11/21/17)
Steals	2, twice (M.R. 11/13/17)
Blocks	1, seven times (M.R. 11/10/17)
FG Made	4, twice (M.R. 3/14/17)
3PT Made	2, SE Louisiana (11/19/17)
FT Made	4, twice (M.R. 11/13/17)

2017-18	SEASON HIGHS
Points	9, Trinity Christian (11/13/17)
Rebounds	9, Trinity Christian (11/13/17)
Assists	3, Samford (11/21/17)
Steals	2, Trinity Christian (11/13/17)
Blocks	1, North Park (11/10/17)
FG Made	2, four times (M.R. 11/19/17)
3PT Made	2, SE Louisiana (11/19/17)
FT Made	4, twice (M.R. 11/13/17)



2017-18 Crusader

Men's Basketball Game Notes

Contact: AARON LEAVITT Aaron.Leavitt@valpo.edu

Office: 219.464.6953 Cell: 219.476.6680 www.valpoathletics.com Valpo Sports Media Relations Athletics-Recreation Center 1009 Union Street Valparaiso IN 46383

Exhibition Game #1 Thursday, Nov. 2, 2017 Valpo 117, Robert Morris [III.] 69

		Total	3-Ptr		Re	:boun	ds							
**	Player	FG-FGA	FG-FGA	FT-FTA	Off	Def	Tot	PF	TP	A	TO	Blk	Stl	Min
01	Frazier, Chelby g	3-12	2-6	2-2	1	0	1	- 4	10	4	3	0	1	24
05	Tate, Jarvae g	3-6	0-1	2-4	- 0	2	2	- 4	8	2	1	0	1	17
10	Cadzow, Luke	4-9	3-8	0.0	2	0	2	- 4	11	2	2	0	- 0	25
12	Katumbusi, Rahaman	5-12	2-4	0-0	2	2	4	3	12	2	4	0	1	21
15	Williams, Caleb g	0-3	0.2	1-2	- 0	1	1	- 4	- 1	0	1	1	0	15
20	Hardville, Drew	0-0	0.0	0-0	- 0	0	0	1	0	0	0	0	- 0	3
22	Biggins, Jacqui	2-5	1-4	0.0	1	2	3	1	5	0	2	0	- 0	19
23	Murphy, Marquel	5-14	1-5	1-3	1	4	5	3	12	- 1	5	1	1	27
24	Holiday, Aaron	0-1	0.0	1-2	1	1	2	2	- 1	- 1	2	0	1	15
33	McCraney, Dorian	1-4	1-3	0-0	0	0	0	1	3	0	0	0	1	7
34	Leddy, Matthew	2-5	2-5	0.0	- 0	5	5	- 4	6	0	3	1	0	12
42	Longfield, Kyle	0-4	0-2	0-0	1	2	3	1	0	3	0	0	1	15
	Team				- 4	1	5							
	Totals	25-75	12-40	7-13	13	20	33	32	69	15	23	3	- 7	200
	FG % Ise Half: 13-33 39.4%	nd half: 12	42 28.61	6 Ga	mer :	25-75	33	.3%						Desdoll
			22 27.35			12-40		.0%					1	Rebounds
			7 42.99			7-13		.8%						1
¥7.														

Valparaiso 117

			Total	3-Ptr		Re	:boun	ds							
**	Player		FG-FGA	FG-FGA	FT-FTA	Off	Def	Tot	PF	TP	A	TO	Blk	Stl	Min
00	Hazen, Parker	f	0-4	0-1	3-4	- 4	6	10	1	3	2	- 4	0	1	23
01	Bradford, Micah		7-14	2-4	1-2	- 0	5	5	2	17	2	2	1	2	21
02	Walker, Tevonn	g	4-7	3-4	5-6	- 0	7	7	1	16	3	2	0	- 4	17
03	Joseph, Max		2-5	0.0	7-7	1	3	- 4	1	11	6	1	0	1	22
04	Evelyn, Bakari	8	3-5	0-2	1-1	- 0	4	- 4	0	- 7	5	- 4	0	0	20
05	Golder, Markus		8-11	1-1	0-1	- 0	4	- 4	4	17	2	2	0	2	20
10	Burton, Joe	f	3-3	2-2	3-3	1	1	2	0	11	- 1	2	0	0	16
12	Linssen, Marten		1-3	0.0	3-4	2	3	5	3	5	- 1	2	1	0	18
14	Sorolla, Jaume	c	5-7	0.0	1-2	3	2	5	1	11	-0	1	0	0	16
21	Smits, Derrik		3-5	0.0	1-4	2	2	- 4	0	7	-0	1	2	0	10
23	McMillan, Mileek		4-5	1-2	3-4	2	2	- 4	3	12	- 1	1	0	0	17
	Team					2	3	5							
	Totals		40-69	9-16	28-38	17	42	59	16	117	23	22	4	10	200
	PG % 1st Half: 18-31 58.1% PG % 1st Half: 5-9 55.6%		d half: 22- d half: 4-				90-69 9-16		0% 3%						Deadhall Rebounds

Score by periods	1st	2nd	Total
Robert Morris	36	33	69
Valmanian	54	63	117

Points	In Paint	Off T/O	Chance	Break	Bench
RMU	18	12	10	11	27
VALPO	54	28	15	34	69

Game #2 Monday, Nov. 13, 2017 Valpo 83, Trinity Christian 46

Official Basketball Box Score -- Game Totals -- Final Statistics Trinity Christian vs Valparaiso 11-13-17 7:00 p.m. at Valparaiso, Ind. (ARC)

Trinity Christian 46

**	Player		FG-FGA	FG-FGA	FT-FTA	Off	Def	Tot	PF	TP	A	ТО	Blk	Stl	Min
03	Balciunas, Juozas	ſ	3-12	2-6	1-2	-0	1	1	2	9	3	4	0	1	31
32	Brinks, Ben	ſ	0-3	0-0	1-2	- 1	2	3	5	- 1	0	1	1	1	30
50	Garrett, Nari	c	4-9	0-0	0-0	3	1	4	4	8	0	7	0	1	27
15	Hurt, Nate	g	1-3	1-3	1-2	- 0	1	1	1	4	- 1	4	0	0	24
22	Jonkman, Caleb	g	4-13	3-11	2-2	- 1	1	2	0	13	3	2	0	1	31
10	Lacey, Terrance		1-3	0-1	0-0	- 0	1	1	1	2	- 1	4	0	0	18
24	Clark, Jalyn		1-2	1-1	2-2	0	0	0	5	5	0	1	0	0	12
34	Dolishniy, Oleksandr		1-2	1-2	0-0	- 0	1	1	2	3	-1	1	0	0	10
40	Jonkman, Jared		0-1	0-0	1-2	- 0	3	3	3	- 1	0	1	0	0	17
	Team					3	4	7							
	Totals		15-48	8-24	8-12	8	15	23	23	46	9	25	1	4	200
			d half: 7-2				5-48		3%						Deadball
			d half: 4-1				8-24		.3%						Rebounds
	FT % 1st Half: 1-1 100.0%	20	d half: 7-1	11 63.69	6 Gas	nc:	8-12	66	.7%						0

Valparaiso 83 • 2-0

			Lotal	5-Ptr		Ke	boun	ds							
200	Player		FG-FGA	FG-FGA	FT-FTA	Off	Def	Tot	PF	TP	A	TO	Blk	Stl	Min
00	Hazen, Parker	ſ	2-2	0-0	4-6	0	1	1	- 1	8	0	0	0	0	18
21	Smits, Derrik	c	5-5	0-0	0-0	5	3	8	1	10	0	2	1	0	19
02	Walker, Tevonn	£	7-15	2-5	2-2	2	1	3	1	18	- 1	- 1	0	4	24
03	Joseph, Max	g	1-5	0-3	2-4	2	3	5	2	4	- 1	2	0	1	22
04	Evelyn, Bakari	g	2-3	2-3	0-0	1	2	3	1	6	4	3	0	1	26
01	Bradford, Micah		1-6	1-4	2-4	- 0	0	0	3	5	- 1	- 1	0	2	18
05	Golder, Markus		6-9	1-2	4-4	2	2	4	2	17	3	- 1	3	2	23
12	Linssen, Marten		0-1	0-0	1-2	2	4	6	1	- 1	2	1	1	3	21
23	McMillan, Mileek		1-6	0-1	3-3	- 0	3	3	3	5	2	3	1	1	14
33	Kiser, John		2-3	1-2	4-5	2	7	9	2	9	0	- 1	0	2	15
	Team					0	3	3				1			
_	Totals		27-55	7-20	22-30	16	29	45	17	83	14	16	6	16	200
	FG % 1st Half: 13-23 56.5%		nd half: 14-				27-55		.1%						Deadhal
	3FG % 1st Half: 2-7 28.6%	24	ad half: 5-1	13 38.5%	6 Ga	mc:	7-20	35	.0%					1	lebound
	FT % 1st Half: 12-16 75.0%	24	nd half: 10-	14 71.43	6 Ga	me: 2	22-30	73	3%						6

Score by periods	1st	2nd	Total
Trinity Christian	21	25	46
Valnaraiso	40	43	83



Exhibition Game #2 Saturday, Nov. 4, 2017 Valpo 77, Chicago State 42

Official Basketball Box Score — Game Totals — Final Statistics Valparaiso vs Chicago State 11/4/17 3 p.m. at Jones Convocation Center - Chicago, IL

Val	paraiso //															
				Total	3-Ptr		Ro	boun	ds							
66	Player			FG-FGA	FG-FGA	FT-FTA	Off	Def	Tot	PF	TP	A	TO	Blk	Stl	Min
00	Hazen, Parker			2-5	1-1	2-2	1	- 4	5	1	7	0	2	- 0	2	18
(2	Walker, Tevonn			6-16	2-5	1-1	- 4	6	10	1	15	3	4	0	- 0	30
04	Evelyn, Bakari			4-9	0-2	4-5	- 0	4	- 4	1	12	5	4	- 1	1	33
10	Burton, Joe			4-8	1-4	1-2	3	- 1	- 4	1	10	0	2	0	- 1	30
14	Sorolla, Jaume			3-3	0-0	0.0	3	3	- 6	2	6	1	0	- 1	- 0	11
63	Joseph, Max			0-3	0-1	0-2	2	3	5	1	0	4	5	0	- 0	21
(6	Golder, Markus			3-4	1-1	1-3	- 1	2	3	2	8	0	- 1	- 1	1	13
12	Linssen, Marten			1-1	0-0	2-2	- 1	1	2	1	- 4	0	0	1	- 0	4
21	Smits, Derrik			3-5	0-0	1-5	- 1	4	5	2	7	0	- 1	- 1	- 0	24
23	McMillan, Mileek			3-4	0-0	2-3	3	3	6	2	8	0	0	0	- 0	16
	Team						- 1	3	- 4							
	Totals			29-58	5-14	14-25	20	34	54	14	77	13	19	5	5	200
	FG % 1st Half: 15-29	51.7%		nd half: 14				9-58		60%						Deadbal
	FG % 1st Half: 1-5	20.0%		nd half: 4				5-14		756						Rebound
	FT % 1st Half: 8-17	47.1%	2:	nd half: 6-	8 75.05	6 Gar	me:	4-25	56	10%						4

Chi	cago State 42												
		Total	3-Ptr			boun							
σσ	Player	FG-FGA	FG-FGA	FT-FTA	Off	Def	Tot	PF	TP	A	TO	Blk	
00	Burns, Glen .	1-4	0-1	2-2	1	3	4	2	4	1	2	- 0	
(2	Pruitt, Jelani .	1-6	0-1	0-0	- 1	0	1	1	2	- 0	2	0	
63	Simmons, Deionte .	1-3	0-0	4-5	- 0	5	5	1	6	- 0	- 0	0	
10	Harris, Anthony .	1-6	1-5	0-0	- 0	0	0	3	3	- 0	2	0	
14	Sims, Jr., Fred .	3-15	1-7	4-4	- 0	0	- 0	3	11	3	- 0	- 0	
(6	Dubovitskiy, Alex	0.0	0-0	0-0	- 0	0	0	0	0	0	0	0	
15	Henton, Simeon	0.0	0-0	0-0	- 0	0	- 0	0	0	- 1	- 0	0	
21	Bowles, Cameron	0-6	0-1	0-0	2	- 1	3	2	0	- 0	0	1	

Score by periods	1st	2nd	Total	
Valparaiso	39	38	77	Pe V.
Chicago State	27	15	42	v.

Largest lead - VALPO by 39 2nd-02:27, CSU by 2 1st-18:31. VALPO led for 38:00. CSU led for 00:12. Game was ned for 01:48



Game #3 Wednesday, Nov. 15, 2017 Valpo 94, SIUE 69

Official Basketball Box Score — Game Totals -- Final Statistics Valparaiso vs SIUE 11/15/177 pm at Edwardsville, Ill./Vadalabene Center

		1 0031	3-1-11		RC	DOGES	us.							
пπ	Player	FG-FGA	FG-FGA	FT-FTA	Off	Def	Tot	PF	TP	A	то	Blk	Stl	Min
00	Hazen, Parker	0-0	0-0	0-0	- 0	1	1	1	0	- 0	2	- 0	- 0	12
02	Walker, Tevonn	6-11	3-4	7-10	- 0	4	- 4	1	22	3	0	0	4	26
04	Evelyn, Bakari	6-10	1-2	1-2	- 0	3	3	3	14	7	2	0	2	22
10	Burton, Joe	2-4	1-3	2-2	- 0	3	3	1	7	- 0	1	0	- 0	21
14	Sorolla, Jaume	4-6	0.0	0-0	- 0	- 1	1	0	8	- 0	- 1	0	1	15
01	Bradford, Micah	2-3	1-1	3-5	- 0	0	0	3	8	2	1	0	- 0	13
03	Joseph, Max	2-4	0-0	1-2	2	4	6	2	5	1	2	0	2	19
05	Golder, Markus	3-6	1-2	3-4	- 0	5	5	2	10	2	1	1	- 0	18
12	Linssen, Marten	0-3	0-0	3-4	2	1	3	2	3	- 0	0	0	- 0	5
21	Smits, Derrik	1-2	0.0	5-6	- 0	4	- 4	2	7	2	3	0	- 0	20
23	McMillan, Mileek	1-3	1-2	0-0	- 0	0	- 0	5	3	1	0	1	- 0	11
33	Kiser, John	2-3	1-2	2-2	- 0	1	1	2	7	2	0	0	1	18
	Team				2	3	5							
	Totals	29-55	9-16	27-37	6	30	36	24	94	20	13	2	10	200

SIUE 69 • 0-2

$\sigma\sigma$	Player		FG-FGA	FG-FGA	FT-FTA	Off	Def	Tot	PF	TP	A	TO	Blk	Stl	Min
03	KINCHEN, Daniel	٠	5-13	2-7	9-10	- 1	2	3	3	21	3	3	1	- 0	32
13	ELLIS, Christian		0-0	0-0	0-0	0	0	0	4	- 0	1	1	0	- 1	7
15	MCFARLAND, David		1-8	0-3	4-4	- 1	3	- 4	5	6	- 4	5	0	- 0	29
34	TORRES, Julian		0-5	0-3	0-0	- 1	3	- 4	2	- 0	- 1	2	- 1	0	20
45	SIMMONS, Keenan		2-4	1-2	2-2	- 1	4	5	4	7	- 0	3	0	- 0	14
01	JACKSON, D.J.		0.0	0-0	0-0	- 0	0	0	0	0	- 0	1	0	0	6
(6	STEWART, Kevion		0-2	0-0	0-0	- 0	- 1	- 1	1	- 0	- 0	2	0	- 1	12
22	BENTON, Justin		4-10	0-1	0-2	- 1	3	- 4	4	8	5	2	0	0	31
24	HENRY, Jalen		8-13	0-2	5-7	- 1	8	9	2	21	- 0	2	2	- 0	24
25	MCCOY, Jaylen		0.0	0-0	0-0	- 0	0	0	0	- 0	- 0	0	0	0	2
32	JACKSON, Brandon		2-5	0-0	2-4	- 4	- 1	5	4	6	- 0	- 0	0	- 0	23
	Team					3	2	5							
	Totals		22-60	3-18	22-29	13	27	40	29	69	14	21	4	2	200
	FG % 1st Half: 11-32 34.4% 3FG % 1st Half: 2-9 22.2% FT % 1st Half: 7-11 63.6%	2	nd half: 11- nd half: 1- nd half: 15-	9 11.15	i Ga	mc:	22-60 3-18 22-29	16	7% 7% 9%						Dendbull Rebounds 2

Game #1 Friday, Nov. 10, 2017 Valpo 88, North Park 46

2nd half: 9-36 25.0% Game: 16-61 26.2% 2nd half: 3-17 17.6% Game: 6-34 17.6% 2nd half: 8-10 80.0% Game: 8-10 80.0%

rker rik evonn ax dkari Micah	f c g g	0-0 5-9 2-8 3-4 2-7	9-0 0-0 0-0 1-4 0-0 0-3	2-4 4-8 2-3 4-5 0-0	Off 0 2 1 0	Def 2 3 3	Tot 2 5 4	2 2 2 2	TP 2 14 7 10	A 1 0 3 2	1 3 1	Blk 0 0 0	0 0 1	26
mik evonn ax akari	g g	5-9 2-8 3-4 2-7	0-0 1-4 0-0	4-8 2-3 4-5	1 0	3		2	7	3	1 3 1	0		22
evonn ax akari	g g	2-8 3-4 2-7	1-4 0-0	2-3 4-5	1 0		5 4 1	2	7	3	3	0	0	
ax ıkari	g	3-4 2-7	0-0	4-5		3	4		7 10	3	1		-1	26
ıkari		2-7				1	- 1	0	10	2				
	g		0-3	0-0								0	- 1	20
Micah						- 7	- 7	0	- 4	1	0	0	- 1	21
		8-12	2-6	2-4	0	1	- 1	1	20	2	1	0	1	16
arkus		3-6	2-2	4-6	- 1	9	10	1	12	0	1	0	2	28
Iarten		0-2	0.0	3-4	2	3	5	5	3	0	1	1	0	12
Milcek		2-5	0.0	4-6	3	4	- 7	4	8	1	2	1	- 0	17
n		2-3	0-0	4-6	3	1	- 4	1	8	2	0	1	1	23
					1	3	- 4							
		27-56	5-15	29-46	13	37	50	18	88	12	11	3	- 7	200
	n		27-56	27-56 5-15	27-56 5-15 29-46	27-56 5-15 29-46 13	1 3	27-56 5-15 29-46 13 37 50	27-56 5-15 29-46 13 37 50 18	27-56 5-15 29-46 13 37 50 18 88	27-56 5-15 29-46 13 37 50 18 88 12	27-56 5-15 29-46 13 37 50 18 88 12 11	27-56 5-15 29-46 13 37 50 18 88 12 11 3	27-56 5-15 29-46 13 37 50 18 88 12 11 3 7

Score by periods	1st	2nd	Total
North Park	17	29	46
Valparaiso	40	48	88

Last PG - NPU 2nd-0091, VALPO 2nd-0014. Largest lead - NPU None, VALPO by 44 2nd-0014.

Game #4 Sunday, Nov. 19, 2017 Valpo 83, SE Louisiana 50

Official Basketball Box Score — Game Totals — Final Statistics SE Louisiana vs Valparaiso 11-19-17 3:00 pm at Valparaiso, Ind. (ARC)

			Total	3-Ptr		Re	boun	ds							
D.D	Player		FG-FGA	FG-FGA	FT-FTA	Off	Def	Tot	PF	TP	A	TO	Blk	Stl	Min
13	Greenwood, Moses	f	5-13	0-2	1-3	- 4	3	7	3	11	0	3	0	0	29
23	Currington, James	f	3-8	0-1	1-4	- 1	3	4	- 1	7	0	1	0	2	22
00	Veal, Marlain	g	2-6	0-0	4-5	2	0	2	0	8	2	4	0	2	31
05	Singleton, Jabbar	g	2-7	0-4	2-2	- 1	0	- 1	2	6	1	4	0	0	33
24	Charleston, Keith	g	1-2	0-1	2-2	2	0	2	1	- 4	- 4	3	0	0	27
00	Thomas, Quinton		0-1	0-1	0-0	- 0	2	2	1	0	0	0	0	0	6
04	West, D'Angelo		0-1	0-1	0-0	- 0	0	- 0	- 0	- 0	0	0	0	- 0	4
10	Polanco, Eddy		3-8	1-4	3-5	2	3	5	2	10	0	1	0	1	21
20	Gonzalez, Brandon		1-1	0-0	0-0	1	1	2	- 1	2	0	1	0	- 0	6
21	Capps, Jordan		0-5	0-1	2-2	1	3	4	2	2	0	3	0	0	21
	Team					1	2	3				1			
Π	Totals		17-52	1-15	15-23	15	17	32	13	50	7	21	- 0	5	200
	FG % 1st Half: 8-22 36.4%	21	ad half: 9-	90 30.05	i Ga	me:	17-52	32	7%						Deadball
	3FG % 1st Half: 0-5 0.0%	21	nd half: 1-1	10.09	6 Ga	me:	1-15	6	.7%					- 1	Rebounds
	FT % 1st Half: 6-8 75.0%	2:	nd half: 9-1	15 60.05	6 Ga	me:	15-23	65	2%						4

		Total	3-Ptr		Re	boun	ds							
22.0	Player	FG-FGA	FG-FGA	FT-FTA	Off	Def	Tot	PF	TP	A	TO	Blk	Stl	Min
00	Hazen, Parker	f 0-1	0-1	0-0	- 0	3	3	1	0	1	1	- 0	- 0	13
10	Burton, Joe	f 8-11	2-5	0-0	1	3	4	1	18	3	1	0	0	24
14	Sorolla, Jaume	1-3	0-0	0-0	1	1	2	4	2	0	2	1	- 0	14
02	Walker, Tevonn	3.9	1-5	0-0	- 0	2	2	- 0	7	1	3	0	2	23
04	Evelyn, Bakari	g 4-8	2-5	4-4	- 0	2	2	2	14	4	2	1	2	25
00	Bradford, Micah	2-5	2-5	2-2	- 0	2	2	4	8	1	1	0	1	13
03	Joseph, Max	1-5	0-2	0-0	- 1	3	4	- 1	2	2	1	0	- 1	20
05	Golder, Markus	3-5	0-2	2-2	- 0	1	- 1	1	8	1	1	0	0	16
12	Linssen, Marten	0.0	0-0	1-2	- 0	0	0	2	1	1	1	0	- 1	4
21	Smits, Derrik	6-6	0-0	0-0	3	3	6	3	12	3	2	0	1	22
23	McMillan, Mileek	2-3	1-1	0-0	- 0	0	0	1	5	0	0	0	- 0	5
33	Kiser, John	2-2	2-2	0-0	- 1	2	3	- 0	6	2	0	0	1	21
	Team				2	2	4							
	Totals	32-58	10-28	9-10	9	24	33	20	83	19	15	2	9	200
			-28 64.35			2.58		.2%						Deadbal
			14 42.95			0-28		.7%						Rebound
	FT % 1st Half: 0-0 0.0%	2nd half: 9-	10 90.05	6 Ga	me: !	9-10	50	10%						

Score by periods	1st	2nd	Total
SE Louisiana	22	28	50
Valparaiso	32	51	83





Men's Basketball Game Notes

Contact: AARON LEAVITT Aaron.Leavitt@valpo.edu

Office: 219.464.6953 Cell: 219.476.6680 www.valpoathletics.com Valpo Sports Media Relations Athletics-Recreation Center 1009 Union Street Valparaiso IN 46383

Game #5 Tuesday, Nov. 21, 2017 Valpo 88, Samford 67

Official Basketball Box Score — Game Totals — Final Statistics Samford vs Valparaiso 11-21-17 7:00 p.m. at Valparaiso, Ind. (ARC)

Samford 67 • 1-4

		Total	3-Ptr		Re	bouni	ls							
NN.	Player	FG-FGA	FG-FGA	FT-FTA	Off	Def	Tot	PF	TP	A	TO	Blk	Stl	Min
13	Eric Adams 6	3-6	0-0	1-1	3	1	4	4	7	- 0	3	0	0	21
20	Alex Thompson f	3-8	2-6	2-2	- 0	1	1	3	10	2	0	0	- 0	25
00	Christen Cunningham g	2-4	0-1	1-2	- 0	0	0	1	5	- 1	2	0	0	27
02	Justin Coleman g	7-13	4-7	0-0	1	0	1	0	18	2	0	0	2	37
22	D. Denzel-Dyson g	3-13	0-5	3-6	2	3	5	1	9	- 0	1	0	3	33
03	Josh Sharkey	1-4	0-0	2-2	- 0	0	0	1	4	4	0	0	0	15
04	Triston Chambers	1-3	1-3	0-0	- 0	1	1	4	3	- 1	1	0	0	15
15	Stefan Lakic	5-8	1-3	0-0	1	1	2	2	11	0	1	0	0	27
	Team				1	3	4							
	Totals	25-59	8-25	9-13	- 8	10	18	16	67	10	8	- 0	5	200

FG % 1st Half: 13-28 46.4% 2nd half: 12-31 38.7% Game: 25-59 42.4% 3FG % 1st Half: 5-13 38.5% 2nd half: 3-12 25.0% Game: 8-25 32.0% GTW LIGHT 8-7 74.6% 2nd half: 4-6 66.7% Game: 8-13 40.7% Game

Valparaiso 88 • 5-0	

			Total	3-Ptr		Re	boun	ds							
22	Player		FG-FGA	FG-FGA	FT-FTA	Off	Def	Tot	PF	TP	A	TO	Blk	Stl	Min
00	Hazen, Parker	£	1-2	0-0	0-0	0	0	0	2	2	- 1	2	0	0	10
10	Burton, Joe	£	7-8	2-3	0-0	3	2	5	0	16	- 1	1	1	0	26
14	Sorolla, Jaume	с	1-2	0-0	0-0	2	1	3	1	2	- 1	1	1	0	12
02	Walker, Tevonn	E	9-18	3-8	5-6	3	6	9	1	26	5	1	0	3	32
04	Evelyn, Bakari	E	0-4	0-4	1-2	- 0	1	1	1	- 1	3	3	0	0	22
01	Bradford, Micah		3-10	2-8	0-0	- 0	- 4	4	1	8	- 1	1	0	0	10
03	Joseph, Max		2-4	0-1	2-2	- 0	5	5	3	6	6	1	0	0	26
05	Golder, Markus		5-10	0-2	1-2	5	1	6	3	11	0	1	1	1	14
21	Smits, Derrik		2-2	0-0	0-0	2	- 4	6	0	4	0	2	0	0	19
23	McMillan, Mileek		3-3	1-1	0-0	0	0	0	0	7	0	0	1	0	13
33	Kiser, John		1-2	0-0	3-4	3	3	6	3	5	3	0	0	0	16
	Team					2	3	5							
	Totals	ī	34-65	8-27	12-16	20	30	50	15	88	21	13	- 4	4	200
	FG % 1st Half: 17-31 54.8% 8FG % 1st Half: 3-11 27.3%		d half: 17- d half: 5-1				4-65 8-27		.3%						Deadhal Rebound

Score by periods	İst	2nd	Total
Samford	36	31	67
Valparaiso	39	49	88

Points	In Paint	Off T/O	2nd Chance	Fast Becak	Bench
SAM	32	17	8	4	18
VALPO	46	9	22	22	41

Game #8 Tuesday, Nov. 28, 2017 Valpo 72, Utah State 65

Official Basketball Box Score -- Game Totals -- Final Statistics Utah State vs Valparaiso 11-28-17 7:00 pm at Valparaiso, Ind. (ARC)

Utah	State	65	• 4-4

NN.	Player		FG-FGA	FG-FGA	FT-FTA	Off	Def	Tot	PF	TP	A	ТО	Blk	Stl	Min
11	DARGENTON, Alex	f	3-8	0.0	1-3	3	1	4	5	7	0	3	1	1	24
25	BROWN JR., Dwayne	f	1-4	0-1	1-2	2	3	5	3	3	1	1	0	0	17
03	MERRILL, Sam	5	6-16	3-11	4-4	- 1	3	4	3	19	4	0	0	1	39
24	BRITO, Diogo	8	3-6	1-3	1-2	- 0	2	2	- 4	8	2	1	0	2	22
30	PORTER, Abel	5	0-1	0-1	2-2	- 0	0	0	0	2	2	0	0	0	14
00	ISBY, DeAngelo		2-16	1-10	2-2	- 4	3	7	3	7	0	3	0	1	28
02	STALL, Klay		1-2	0.0	4-8	2	- 4	6	2	6	0	2	1	0	11
04	AINGE, Crew		0-1	0-1	0-1	- 0	1	1	3	0	- 1	1	0	3	17
10	TAYLOR, Quinn		1-3	1-1	0-0	0	0	0	2	3	1	1	1	0	10
23	HENSON, Daron		3-5	3-5	1-3	1	3	4	1	10	- 1	1	1	0	18
	Team					- 4	3	7							
	Totals		20-62	9-33	16-27	17	23	40	26	65	12	13	- 4	8	200
3	FG % 1st Half: 10-26 38.5% FG % 1st Half: 5-13 38.5%		d half: 10- d half: 4-	20.09	6 Ga	nc: 5	0-62		.3% .3%						Deadhal Rebound

Valparaiso 72 • 8-0

	•		Total	3-Ptr		Re	bouni	ds							
MA	Player		FG-FGA	FG-FGA	FT-FTA	Off	Def	Tot	PF	TP	A	TO	Blk	Stl	Min
00	Hazen, Parker	f	0-4	0-1	0-0	3	1	4	2	0	- 1	1	- 0	0	15
10	Burton, Joe	f	1-4	0-2	0-0	- 0	2	2	1	2	1	2	0	0	19
14	Sorolla, Jaume	c	5-6	0.0	6-7	- 4	4	- 8	2	16	0	0	2	1	25
02	Walker, Tevonn	8	10-17	2-5	3-3	2	7	9	1	25	0	0	0	2	30
04	Evelyn, Bakari	8	3-8	0-1	4-6	- 0	2	2	3	10	4	- 4	0	1	26
01	Bradford, Micah		0-1	0-0	1-2	- 0	0	0	2	- 1	1	2	0	0	6
03	Joseph, Max		2-6	0-1	2-3	-0	6	6	2	6	- 1	1	0	1	22
05	Golder, Markus		2-8	0-3	1-2	1	0	1	- 4	5	2	0	0	0	16
12	Linssen, Marten		1-1	0-0	1-2	1	1	2	0	3	0	- 0	0	1	4
21	Smits, Derrik		1-3	0-0	0-0	- 0	2	2	2	2	0	0	0	1	12
23	McMillan, Mileek		0-0	0-0	0-0	-0	2	2	2	- 0	0	1	0	0	7
33	Kiser, John		1-3	0-0	0-0	3	1	4	1	2	0	3	0	1	18
	Team					2	5	7							
	Totals		26-61	2-13	18-25	16	33	49	22	72	10	14	2	8	200
	FG % 1st Half: 12-32 37.5% 3FG % 1st Half: 1-8 12.5%		d half: 14- d half: 1-				%-61 2-13		.6% .4%						Deadball Rebound
	FT % 1st Half: 9-12 75.0%		d half: 9-1				8-25		.0%						3

	Ist		Total
Utah State	31	34	65
Valparsiso	34	38	72

Game #6 Friday, Nov. 24, 2017 Valpo 77, Kent State 67

Kent State vs Valparaiso 11/24/17 7:30 p.m. at Savannah, Ga. - Savannah Civic Center

		Total	3-Ptr		Re	boun	ds							
66	Player	FG-FC	GA FG-FGA	FT-FTA	Off	Def	Tot	PF	TP	A	TO	Blk	Stl	Min
((2	DULING, BJ	2-6	1-2	2-2	1	- 0	1	- 4	7	1	2	- 0	0	13
13	PETERSON, Mitch	3-5	3-4	1-2	2	6	8	1	10	0	2	0	0	33
01	DE LA ROSA, Adonis	3-3	0-0	4-4	2	5	7	4	10	- 0	6	0	2	22
00	AVERY, Jalen	2-5	1-3	1-2	0	0	0	0	6	2	1	0	0	27
23	WALKER, Jaylin	5-17	2-10	3-3	- 0	2	2	1	15	3	3	0	1	37
03	FREDERICK, Akiean	3-6	0-1	3-5	2	1	3	2	9	1	0	0	0	20
04	JOHNSON, Taishaun	0-2	0-1	0-2	- 0	- 1	1	1	0	- 0	0	0	0	9
(6	PIPPEN, Danny	2-5	1-3	2-2	1	4	5	-4	7	1	4	1	0	23
32	RIDENOUR, Desmond	0-1	0-0	0-0	1	0	1	0	0	1	0	0	0	2
55	ZABO, Kevin	1-4	1-2	0-0	0	0	0	3	3	2	1	0	0	14
	Team				1	0	1				- 1			
_	Totals	21-5	4 9-26	16-22	10	19	29	20	67	11	20	- 1	3	200
	FG % 1st Half: 9-27 33.3%	2nd half:	12-27 44.49	i Ga	me 2	21-54	38	19%						Deadbal
	3FG % 1st Half: 4-12 33.3%	2nd half:	5-14 35.75			9-26		16%						Rebound
	FT % 1st Half: 5-8 62.5%	2nd half:	11-14 78.65	% Ga	mc: 1	6-22	72	756						3,1

Kent State 67 • 3-2

			Total	3-Ptr		Re	:boun	ds							
$\sigma\sigma$	Player		FG-FGA	FG-FGA	FT-FTA	Off	Def	Tot	PF	TP	A	то	Blk	Stl	Min
00	Hazen, Parker	f	2-2	0-0	0-0	2	- 0	2	1	- 4	- 0	2	- 0	- 0	10
10	Burton, Joe	£	1-7	1-5	2-2	- 0	5	5	2	5	- 0	2	2	- 0	25
14	Sorolla, Jaume	c	0.0	0-0	0.0	- 0	- 0	- 0	2	0	- 0	0	0	- 0	9
((2	Walker, Tevonn	g	5-12	0-4	7-8	- 1	3	- 4	2	17	1	3	0	- 1	28
04	Evelyn, Bakari	g	3-10	0-1	7-8	- 1	- 0	1	1	13	- 6	2	0	2	30
01	Bradford, Micah		0.0	0-0	0-0	- 0	0	0	1	0	1	0	0	0	6
63	Joseph, Max		2-4	0-1	0-0	- 1	2	3	0	- 4	2	- 1	0	- 0	22
(6	Golder, Markus		5-7	2-3	3-3	- 0	3	3	0	15	1	2	0	- 1	19
12	Linssen, Marten		5-5	0-0	2-5	- 1	6	7	3	12	- 0	0	- 1	2	21
21	Smits, Derrik		2-3	0-0	1-2	2	1	3	5	5	1	1	0	- 0	8
23	McMillan, Mileek		1-2	0-1	0.0	- 0	2	2	- 4	2	- 0	2	0	- 0	12
33	Kiser, John		0-1	0-0	0-0	0	0	0	0	0	0	0	0	0	10
	Team					- 0	3	3				- 1			
_	Totals		26-53	3-15	22-28	8	25	33	21	77	12	16	3	6	200
	FG % 1st Half: 14-25 56.0% FG % 1st Half: 1-9 11.1%		nd half: 12- nd half: 2-				3-15		1%						Deadbal
															5.1

Officials: Blake Harris, Kevin Driver, Nick Meyer Technical fouls: Kent State-TEAM. Valparaiso-Burton, Joe.

icore by periods	1st	2nd	Total		In	Off	2nd	Fast
Kent State	27	40	67	Points	Paint	T/O	Chance	Break
Valroraiso	3.4	43	77	KENTST VALPO	25 38	10 25	11	

Game #9 Thursday, Dec. 7, 2017 #21/21 Purdue 80, Valpo 50

Official Basketball Box Score — Game Totals — Final Statistics Valparaiso vs #21/21 Purdue 12/07/17 6:30 PM ET at West Lafayette, Ind. / Mackey Arena

$\sigma\sigma$	Player		FG-FGA	FG-FGA	FT-FTA	Off	Def	Tot	PF	TP	A	TO	Blk	Stl	Min
00	Hazen, Parker	£	0-3	0-2	0-0	- 0	3	3	2	0	- 0	2	1	- 0	15
14	Sorolla, Jaume	c	2-6	0-0	0-0	4	6	10	2	4	0	0	0	1	21
((2	Walker, Tevonn	g	4-12	1-3	1-2	- 0	2	2	1	10	- 0	- 1	- 0	2	23
04	Evelyn, Bakari	g	1-5	1-3	0-0	- 0	5	5	2	3	1	4	0	0	27
10	Burton, Joe	g	6-16	1-6	6-7	2	1	3	0	19	- 0	2	0	- 0	31
01	Bradford, Micah		0-2	0-1	0-0	0	2	2	2	0	2	1	0	0	10
63	Joseph, Max		3-5	0-1	0-3	- 0	2	2	3	6	1	- 1	- 0	1	22
(6	Golder, Markus		0-2	0-0	0-0	- 0	0	- 0	2	0	0	0	0	- 0	12
12	Linssen, Marten		1-3	0-0	0.0	- 0	0	- 0	1	2	- 0	2	0	- 0	5
21	Smits, Derrik		2-5	0-0	0-0	2	1	3	1	4	0	3	2	- 0	14
23	McMillan, Mileek		1-1	0-0	0-0	- 0	2	2	5	2	- 0	1	0	- 0	10
33	Kiser, John		0-0	0-0	0-0	- 0	2	2	2	0	0	0	0	0	10
	Team					2	2	- 4				- 1			
	Totals		20-60	3-16	7-12	10	28	38	23	50	4	18	3	4	200
	FG % 1st Half: 8-26 30.8%		nd half: 12-				10-60	33.							Deadball
	FG % 1st Half: 0-7 0.0% FT % 1st Half: 0-7 0.0%		nd half: 3- nd half: 7.				3-16 7-12		8% 3%					1	tchounds 2.2

пπ	Player		FG-FGA	FG-FGA	FT-FTA	Off	Def	Tot	PF	TP	A	TO	Blk	Stl	Min
12	Edwards, Vincent	f	6-12	1-4	2-2	1	8	9	- 0	15	3	2	- 0	2	28
44	Haas, Isaac	c	2-6	0.0	6-6	- 1	3	- 4	0	10	2	0	2	0	21
63	Edwards, Carsen	g	5-11	0-3	4-6	- 0	4	- 4	2	14	1	3	0	- 0	28
11	Thompson, P.J.	g	3-5	2-4	0-0	- 0	1	1	1	8	0	1	0	-1	24
31	Mathias, Dakota	g	3-8	2-6	0-0	- 0	1	1	2	8	3	1	0	1	25
(6	Ewing, Eden		2-3	0.0	0-0	- 0	0	0	0	4	0	0	0	0	- 4
14	Cline, Ryan		2-4	2-3	0.0	- 0	4	- 4	1	6	2	- 1	0	- 0	18
15	Luce, Tommy		0.0	0.0	1-2	- 0	0	0	0	1	1	0	0	0	3
20	Eastern, Nojel		1-4	0.0	1-3	2	2	- 4	2	3	3	- 1	1	2	20
23	Taylor, Jacquil		1-3	0-1	1-2	- 0	2	2	0	3	0	0	2	-1	7
24	Eifert, Grady		0.0	0-0	0-0	- 1	0	1	-0	- 0	0	- 0	0	- 0	- 4
32	Haarms, Matt		3-6	0.0	2-3	2	4	6	1	8	1	0	2	0	18
	Team					- 1	3	- 4							
	Totals		28-62	7-21	17-24	8	32	40	9	80	16	9	- 7	- 7	200
3	FG % 1st Half: 14-30 46.7% FG % 1st Half: 4-11 36.4%	2:	nd half: 14- nd half: 3-1	0 30.05	i Ga	nc:	8-62 7-21	33	.2% .3%						Deadball Rebounds 3.1

Score by periods	1st	2nd	Total
Valparaiso	16	34	50
#21/21 Purdue	36	44	80

| In Off 2nd Fast | Points | Points | T/O | Chance | Break | Rench | VALPO | 32 | 10 | 11 | 2 | 14 | PURDUE | 34 | 18 | 13 | 8 | 25 |

Game #7 Saturday, Nov. 25, 2017 **Valpo 79, UNCW 70**

Official Basketball Box Score — Game Totals — Final Statistics UNCW vs Valparaiso 11/25/177:30 p.m. at Savannah, Ga. - Savannah Civic Center

UNCW 70 • 2-3

**	Player		FG-FGA	FG-FGA	FT-FTA	Off	Def	Tot	PF	TP	A	TO	Blk	Stl	Min
15	Cacok, Devontae	f	2-6	0-0	8-12	3	7	10	5	12	1	3	2	0	24
30	Bryan, Marcus	f	4-9	0-0	0-2	2	8	10	5	8	2	3	0	0	26
01	Fornes, Jaylen		2-6	1-4	4-7	1	1	2	3	9	2	0	0	- 0	27
04	Talley, Jordon	8	4-18	1-7	4-4	1	1	2	3	13	5	5	0	1	30
21	Taylor, Ty		4-9	2-4	3-5	3	0	3	2	13	1	- 1	0	1	21
03	Richmond, Jaquel		2-6	0-2	0.0	- 0	1	1	- 4	- 4	2	2	0	1	25
05	Gary, Jeffrey		0.0	0-0	0.0	- 0	2	2	1	0	1	0	0	- 0	11
12	Estime, Jay		4-6	1-3	2-2	- 0	3	3	3	11	0	1	0	1	23
14	Powell, Nick		0-1	0-1	0.0	- 0	0	0	-0	0	0	- 1	0	- 0	8
33	Kalina, Trey		0-4	0-0	0.0	1	1	2	0	0	0	0	1	0	5
	Team					2	-4	- 6							
Π	Totals		22-65	5-21	21-32	13	28	41	26	70	14	16	3	- 4	200
	FG % 1st Half: 10-28 35.7%	21	nd half: 12-	37 32.49	6 Ga	mc: 2	2-65	33	.8%						Deadbal
	3FG % 1st Half: 3-9 33.3%		nd half: 2-				-21		.8%					- 1	Rebound
	FT % 1st Half: 12-18 66.7%	21	nd half: 9-1	14 64.35	6 Ga	mc: 2	1-32	65	.6%						4

			Total	3-Ptr		Rel	oouni	ls							
141	Player		FG-FGA	FG-FGA	FT-FTA	Off	Def	Tot	PF	TP	Α	то	Blk	Stl	Min
00	Hazen, Parker	f	0-3	0-1	0-0	1	1	2	3	0	0	1	- 0	0	13
10	Burton, Joe	f	0.5	0-2	1-2	1	3	4	4	1	0	2	0	1	21
4	Sorolla, Jaume	c	4-8	0-0	0.0	2	6	8	3	8	1	- 1	2	- 0	27
12	Walker, Tevonn		3-11	0-2	10-12	2	4	6	3	16	0	2	0	1	24
14	Evelyn, Bakari		8-11	3-4	11-12	- 0	8	8	1	30	1	1	0	- 0	32
10	Bradford, Micah		2-4	1-2	0-0	0	0	0	0	5	0	1	0	0	10
13	Joseph, Max		2-3	0-0	0-1	- 0	- 4	4	1	- 4	0	1	0	2	16
15	Golder, Markus		1-5	1-1	2-2	1	2	3	1	5	1	1	1	0	21
2	Linssen, Marten		0.0	0-0	0-2	- 0	1	1	1	- 0	0	- 0	0	- 0	3
H	Smits, Derrik		2-3	0-0	1-2	- 0	1	1	4	5	0	2	1	0	10
13	McMillan, Mileek		1-2	0-0	0.0	2	0	2	1	2	0	2	0	- 0	- 4
13	Kiser, John		0.0	0-0	3-4	- 0	4	4	2	3	0	1	0	0	19
	Team					1	2	3				1			
	Totals		23-55	5-12	28-37	10	36	46	24	79	3	16	4	- 4	200
	FG % 1st Half: 14-34 41.2%	2r	d half: 9-3	21 42.95	6 Ga	mc: 2	3-55	41.	8%						Deadba
	FG % 1st Half: 4-8 50.0%	2.0	d half: 1-	4 25.05	6 Ga		-12		7%						Rebessine

Score by periods	1st	2nd	Total
UNCW	35	35	70
Valgaraiso	35	44	79

Points	In Paint	Off T/O	2nd Chance	Fast Break	Bench
UNCW	24	11	5	14	15
VALPO	26	15	6	0	24

Game #10 Saturday, Dec. 9, 2017 Ball State 71, Valpo 70

Official Basketball Box Score — Game Totals — Final Statistics Valparaiso vs Ball State 12/9/17 2 p.m. at Muncie, Ind. (Worthen Arena)

Valparaiso 70 • 8-2

HERCR PRÉSET 0.0 0.0 0.0 1 1 2 2 0 0 2 0 0 0 0 1 1 2 2 0 0 2 0 0 0 0 0																
18. SORIGA, James	22	Player		FG-FGA	FG-FGA	FT-FTA	Off	Def	Tot	PF	TP	A	ТО	Blk	Stl	Min
10 10 10 10 10 10 10 10	00	Hazen, Parker	f	0-0	0-0	0-0	1	1	2	2	0	0	2	0	0	12
15 15 15 15 15 15 15 15	14	Sorolla, Jaume	c	2-3	0-1	0-0	1	1	2	2	4	1	0	- 1	0	9
10 10 10 10 10 10 10 10	64	Evelyn, Bakari	8	5-10	2-5	2-2	1	4	5	2	14	6	4	0	2	36
Bradford,Micah 1-4 1-3 0-0 0 1 1 5 2 0 0 1 1 0 0 0 0 0 0	05	Golder, Markus	8	3-8	1-1	1-2	- 0	7	7	2	8	1	2	- 1	0	26
	10	Burton, Joe	8	6-11	4-8	1-1	0	3	3	2	17	0	2	2	0	26
12 Einsen, Marter 0-1 0-0 0-0 0-0 1-0 1-0 1-0 1-0 1-0 2-2	00	Bradford, Micah		1-4	1-3	0-0	-0	1	1	-1	3	2	0	0	1	12
21 String, Derrik	03	Joseph, Max		3-6	0-0	2-3	4	7	11	2	8	3	3	0	2	32
28 McAllin, Mileck 1.3 1-2 0.0 0 1 1 2 3 0 1 0 <td>12</td> <td>Linssen, Marten</td> <td></td> <td>0-1</td> <td>0-0</td> <td>0-0</td> <td>- 0</td> <td>0</td> <td>0</td> <td>-1</td> <td>0</td> <td>1</td> <td>0</td> <td>- 1</td> <td>0</td> <td>3</td>	12	Linssen, Marten		0-1	0-0	0-0	- 0	0	0	-1	0	1	0	- 1	0	3
33 Kiseg, John 0.5 0.2 1.2 1 0 1 0 0 0 Totuls 24-53 9-22 13-18 9 30 39 18 70 16 18 5 20 IGV is thidd: 51-35 38/95 204-84 49 44/85 60-76 24 48/95 48/95 60-86 86/96 86/96	21	Smits, Derrik		3-4	0-0	6-8	1	5	6	2	12	1	4	0	0	22
Team	23	McMillan, Mileek		1-3	1-2	0-0	- 0	1	1	2	3	0	1	0	0	9
Totals 24-53 9-22 13-18 9 30 39 18 70 16 18 5 5 200 FG % htt Hålf 11-27 40.7% 20 20 141 152.56 500% Game 24-53 45.3% Dodding 40 44-46 Game 222 40.9% Reform	33	Kiser, John		0-3	0-2	1-2	1	0	- 1	0	1	1	0	0	0	13
FG % 1st Half: 11-27 40.7% 2nd half: 13-26 50.0% Game: 24-53 45.3% Deallin 3FG % 1st Half: 5-13 38.5% 2nd half: 4.9 44.4% Game: 9-22 40.0% Reboun		Team					- 0	0	0							
3FG % 1st Half: 5-13 38.5% 2nd half: 4-9 44.4% Game: 9-22 40.9% Reboun		Totals		24-53	9-22	13-18	9	30	39	18	70	16	18	5	5	200
																Deadbal
		FG % 1st Half: 5-13 38.59														Rebound 0

Ball State 71 • 6-4

			Total	3-Ptr		Re	bouni	ds							
22	Player		FG-FGA	FG-FGA	FT-FTA	Off	Def	Tot	PF	TP	Α	ТО	Blk	Stl	Min
14	MALLERS, Kyle	f	3-8	0-3	4-5	4	2	6	- 1	10	2	0	- 1	1	31
25	TEAGUE, Tahjai	f	2-5	0-1	0-0	- 0	2	2	4	4	0	2	- 1	1	14
00	WALKER, Jontrell	8	2-5	2-5	2-2	0	0	0	- 1	8	0	0	0	0	24
02	PERSONS, Tayler	8	9-17	3-4	2-2	1	4	5	3	23	5	4	0	1	30
34	SELLERS, Sean	8	2-7	0-3	2-4	0	5	5	3	6	1	0	0	1	27
05	EL-AMIN, Ishmael		0-1	0-1	0-0	0	0	0	-1	0	3	1	0	0	14
15	GUNN, Zach		0-1	0-1	0-0	1	2	3	- 1	0	0	2	0	0	9
22	TYLER, Jeremie		4-6	2-4	0-1	- 0	3	3	-1	10	1	1	- 1	3	25
24	MOSES, Trey		5-10	0-0	0-4	2	5	7	3	10	6	1	2	0	26
	Team					- 0	2	2							
	Totals		27-60	7-22	10-18	8	25	33	18	71	18	11	5	7	200
	FG % 1st Half: 9-27 33.3% 3FG % 1st Half: 2-9 22.2% FT % 1st Half: 9-13 69.2%	2	nd half: 18- nd half: 5- nd half: 1-	13 38.59	6 Gar	me:	7-60 7-22 0-18	31.	0% 8% 6%						Deadball Rebounds 3

Score by periods	İst	2nd	Total
Valparaiso	31	39	70
Ball State	29	42	71



2017-18 Crusader

Men's Basketball Game Notes

Contact: AARON LEAVITT Aaron.Leavitt@valpo.edu

Office: 219.464.6953 **Cell:** 219.476.6680 www.valpoathletics.com Valpo Sports Media Relations Athletics-Recreation Center 1009 Union Street Valparaiso IN 46383

Game #11 Thursday, Dec. 14, 2017 Northwestern 84, Valpo 50

7al	paraiso 50 • 8-3															
				Total	3-Ptr		Rel	bouni	ls							
w	Player			FG-FGA	FG-FGA	FT-FTA	Off	Def	Tot	PF	TP	A	то	Blk	Stl	Mi
5	Golder, Markus		- 6	3-6	2-2	2-2	1	5	6	5	10	1	3	- 0	1	2
0	Burton, Joe		- 6	3-6	3-5	7-10	0	1	1	2	16	2	2	1	0	3
	Sorolla, Jaume		c	2-4	0.0	0-0	1	1	2	2	4	0	3	1	- 0	1
4	Evelyn, Bakari			1-5	0.2	0-0	0	1	1	2	2	2	- 4	0	1	- 2
3	Kiser, John			1-2	0-1	0-0	1	5	6	3	2	0	0	0	0	- 2
)	Hazen, Parker			0-1	0.0	0-0	0	0	- 0	0	0	0	1	0	0	
	Bradford, Micah			3-6	2-4	1-5	0	- 4	- 4	0	9	3	0	0	1	- 2
	Joseph, Max			0-2	0-1	2-2	0	2	2	0	2	0	0	0	0	1
	Linssen, Marten			0-2	0.0	0-2	1	- 4	5	4	- 0	-0	1	1	1	1
	Smits, Derrik			1-2	0.0	1-2	1	1	2	2	3	0	3	1	0	1
	McMillan, Mileek			1-3	0-2	0-0	0	0	- 0	3	2	0	- 4	0	0	
	Team						0	0	0							
	Totals			15-39	7-17	13-23	5	24	29	23	50	8	21	- 4	- 4	20
	FT % 1st Half: 4-6	66.7%	21	d half: 9-1	17 52.99	6 Ga	ne: 1	3-23	56.	5%						4
lo	rthwestern 84 • 7-4															
lo				Total	3-Ptr			bouni								
	Player			FG-FGA	FG-FGA		Rel			PF	TP	Α	то	Blk	Stl	М
	Player Vic Law		ſ	FG-FGA 5-9	FG-FGA 5-7	3-3	Off 0	Def 4	Tot	3	18	3	0	0	1	2
4	Player Vic Law Dererk Pardon		f c	FG-FGA 5-9 2-7	FG-FGA 5-7 0-0	3-3 5-6	Off 0 2	Def 4 4	Tot 4 6	3	18	3	0	0	1 0	2
4	Player Vic Law Dererk Pardon Scottie Lindsey			FG-FGA 5-9 2-7 5-10	FG-FGA 5-7 0-0 2-5	3-3 5-6 1-2	Off 0 2 0	Def 4 4 1	Tot 4 6 1	3 0	18 9 13	3 3	0 1 0	0 0	1 0	2 2
5	Player Vie Law Dererk Pardon Scottie Lindsey Bryant McIntosh		c	FG-FGA 5-9 2-7 5-10 4-7	5-7 0-0 2-5 0-2	3-3 5-6 1-2 0-0	Off 0 2 0 0	Def 4 4 1 2	Tot 4 6 1 2	3 3 0	18 9 13 8	3 3 5	0 1 0	0 0 0	1 0 1 2	2 2 2
	Player Vic Law Dererk Pardon Scottie Lindsey Bryant McIntosh Aaron Falzon		e g	FG-FGA 5-9 2-7 5-10 4-7 2-4	FG-FGA 5-7 0-0 2-5 0-2 2-2	3-3 5-6 1-2 0-0 0-0	0 2 0 0	Def 4 4 1 2	Tot 4 6 1 2	3 0 1 0	18 9 13 8 6	3 3 3 5 2	0 1 0 1	0 0 0 0	1 0 1 2 0	2 2 2 2
	Player Vic Law Dererk Pardon Scottie Lindsey Bryant McIntosh Aaron Falzon Charlie Hall		g g	FG-FGA 5-9 2-7 5-10 4-7 2-4 0-0	FG-FGA 5-7 0-0 2-5 0-2 2-2 0-0	3-3 5-6 1-2 0-0 0-0	Off 0 2 0 0 0	Def 4 4 1 2 1 0	Tot 4 6 1 2 1 0	3 0 1 0	18 9 13 8 6 0	3 3 5 2 0	0 1 0 1 0	0 0 0 0 2	1 0 1 2 0	2 2 2 2
	Player Vic Law Dererk Pardon Scottle Lindsey Bryant McIntosh Aaron Falzon Charlie Hall Anthony Gaines		g g	FG-FGA 5-9 2-7 5-10 4-7 2-4 0-0 2-4	FG-FGA 5-7 0-0 2-5 0-2 2-2 0-0 0-0	3-3 5-6 1-2 0-0 0-0 0-0 2-2	Off 0 2 0 0 0 0	Def 4 4 1 2 1 0 2	Tot 4 6 1 2 1 0 2	3 3 0 1 0 0	18 9 13 8 6 0 6	3 3 5 2 0 2	0 1 0 1 0 0 1	0 0 0 0 2 1	1 0 1 2 0 0 2	2 2 2 2 1
	Player Vic Law Dererk Pardon Scottie Lindsey Bryant McIntosh Aaron Falzon Charlie Hall Anthony Gaines Isiah Brown		g g	FG-FGA 5-9 2-7 5-10 4-7 2-4 0-0 2-4 1-1	FG-FGA 5-7 0-0 2-5 0-2 2-2 0-0 0-0	3-3 5-6 1-2 0-0 0-0 0-0 2-2 2-2	Off 0 2 0 0 0 0 0	Def 4 4 1 2 1 0 2	Tot 4 6 1 2 1 0 2	3 3 0 1 0 0 2 2	18 9 13 8 6 0 6	3 3 5 2 0 2	0 1 0 1 0 0 1 0	0 0 0 0 2 1 1	1 0 1 2 0 0 2	2 2 2 2 1 1
5 0 0 1 2 2 3	Player Vie Law Dererk Pardon Scottie Lindsey Beyant McIntosh Aaron Falzon Charlie Hall Anthony Gaines Isiah Brown Jordan Ash		g g	FG-FGA 5-9 2-7 5-10 4-7 2-4 0-0 2-4 1-1 2-5	FG-FGA 5-7 0-0 2-5 0-2 2-2 0-0 0-0 0-0 1-2	3-3 5-6 1-2 0-0 0-0 0-0 2-2 2-2 0-0	Off 0 2 0 0 0 0 0 1	Def 4 4 1 2 1 0 2 0 0	Tot 4 6 1 2 1 0 2 1 1 1 1 1 1 1 1 1 1 1 1 1 1 1	3 3 0 1 0 0 2 2	18 9 13 8 6 0 6 4 5	3 3 5 2 0 2 0	0 1 0 1 0 0 1 0 0	0 0 0 2 1 1 0	1 0 1 2 0 0 2 0	2 2 2 2 1 1
# 5 0 1 2 3	Player Vic Law Dererk Pardon Scottie Lindsey Bryant McIntosh Aaron Falzon Charlie Hall Anthony Gaines Isiah Brown Jordan Ash Barret Benson		g g	FG-FGA 5-9 2-7 5-10 4-7 2-4 0-0 2-4 1-1 2-5 1-3	FG-FGA 5-7 0-0 2-5 0-2 2-2 0-0 0-0 1-2 0-0	3-3 5-6 1-2 0-0 0-0 0-0 2-2 2-2 0-0 1-2	Off 0 2 0 0 0 0 0 1 1 1	Def 4 4 1 2 1 0 2 0 0	Tot 4 6 1 2 1 0 2 0 1 2	3 3 0 1 0 0 2 2 2 1 5	18 9 13 8 6 0 6 4 5	3 3 5 2 0 2 0 0	0 1 0 1 0 0 1 0 0	0 0 0 0 2 1 1 0 0	1 0 1 2 0 0 2 0 0	2
	Player Vie Law Dererk Pardon Scottie Lindsey Bryant McIntosh Aaron Falzon Charlie Hall Anthony Gaines Isiah Brown Jordan Ash Barret Benson Tino Malnati		g g	FG-FGA 5-9 2-7 5-10 4-7 2-4 0-0 2-4 1-1 2-5 1-3 0-0	FG-FGA 5.7 0.0 2.5 0.2 2.2 0.0 0.0 0.0 1.2 0.0 0.0	3-3 5-6 1-2 0-0 0-0 0-0 2-2 2-2 0-0 1-2 0-0	Off 0 2 0 0 0 0 0 1 1 0	Def 4 4 1 2 1 0 2 0 0 1 2	Tot 4 6 1 2 1 0 2 0 1 2 2 2 2	3 3 0 1 0 0 2 2 2 1 5	18 9 13 8 6 0 6 4 5 3	3 3 3 5 2 0 2 0 0 0 0	0 1 0 1 0 0 1 0 0 1 1 0	0 0 0 0 2 1 1 0 0	1 0 1 2 0 0 2 0 0 1 0	2 2 2 1 1 1
	Player Vic Law Dererk Pardon Scottie Lindsey Beyant McIntosh Aaron Falzon Charlie Hall Anthony Gaines Isiah Brown Jordan Ash Barret Benson Tino Malnati Gavin Skelly		g g	FG-FGA 5-9 2-7 5-10 4-7 2-4 0-0 2-4 1-1 2-5 1-3	FG-FGA 5-7 0-0 2-5 0-2 2-2 0-0 0-0 1-2 0-0	3-3 5-6 1-2 0-0 0-0 0-0 2-2 2-2 0-0 1-2	Off 0 2 0 0 0 0 1 1 0 5	Def 4 4 1 2 1 0 2 0 0 1 2 5	Tot 4 6 1 2 1 0 2 0 1 2 2 0 1 2 1 2	3 3 0 1 0 0 2 2 2 1 5	18 9 13 8 6 0 6 4 5	3 3 5 2 0 2 0 0	0 1 0 1 0 0 1 0 0	0 0 0 0 2 1 1 0 0	1 0 1 2 0 0 2 0 0	2 2 2 1 1 1
	Player Vic Law Dererk Pardon Scottle Lindsey Beyart McIntosh Aaron Falzon Charite Hall Anthony Gaines Isiah Brown Jordan Ash Barret Renson Tino Malnati Gavin Skelly Team		g g	FG-FGA 5-9 2-7 5-10 4-7 2-4 0-0 2-4 1-1 2-5 1-3 0-0 4-11	FG-FGA 5-7 0-0 2-5 0-2 2-2 0-0 0-0 0-0 1-2 0-0 2-4	3-3 5-6 1-2 0-0 0-0 0-0 2-2 2-2 0-0 1-2 0-0 2-4	Off 0 2 0 0 0 0 1 1 0 5 1	Def 4 4 1 2 1 0 2 0 0 1 2 5 2	Tot 4 6 1 2 1 0 2 0 1 2 1 3	3 3 0 1 0 0 2 2 1 5 0	18 9 13 8 6 0 6 4 5 3 0	3 3 3 5 2 0 2 0 0 0 1	0 1 0 1 0 0 1 0 0 1 1 2	0 0 0 2 1 1 0 0	1 0 1 2 0 0 2 0 0 1 0 0 2 2	2 2 2 2 1 1 1 1
	Player Vic Law Dererk Pardon Scottie Lindsey Beyant McIntosh Aaron Falzon Charlie Hall Anthony Gaines Isiah Brown Jordan Ash Barret Benson Tino Malnati Gavin Skelly		g g	FG-FGA 5-9 2-7 5-10 4-7 2-4 0-0 2-4 1-1 2-5 1-3 0-0	FG-FGA 5.7 0.0 2.5 0.2 2.2 0.0 0.0 0.0 1.2 0.0 0.0	3-3 5-6 1-2 0-0 0-0 0-0 2-2 2-2 0-0 1-2 0-0	Off 0 2 0 0 0 0 1 1 0 5	Def 4 4 1 2 1 0 2 0 0 1 2 5	Tot 4 6 1 2 1 0 2 0 1 2 2 0 1 2 1 2	3 3 0 1 0 0 2 2 2 1 5	18 9 13 8 6 0 6 4 5 3	3 3 3 5 2 0 2 0 0 0 0	0 1 0 1 0 0 1 0 0 1 1 0	0 0 0 0 2 1 1 0 0	1 0 1 2 0 0 2 0 0 1 0	2 2 2 2 1 1 1 1
	Player Vic Law Dereck Pardon Scottle Lindsey Beyart McIntosh Aaron Falzon Charlie Hall Anthony Gaines Lisah Brown Jordan Ash Barret Benson Tino Malnati Gawin Skelly Team Totals	45.7% 50 ms.	c g g g g g g	FG-FGA 5-9 2-7 5-10 4-7 2-4 0-0 2-4 1-1 2-5 1-3 0-0 4-11 28-61	FG-FGA 5-7 0-0 2-5 0-2 2-2 0-0 0-0 1-2 0-0 0-0 2-4 12-22 26 46-25	3-3 5-6 1-2 0-0 0-0 0-0 0-0 2-2 2-2 0-0 1-2 0-0 2-4	Off 0 2 0 0 0 0 0 0 1 1 0 0 5 1 1 10 mec 2	Def 4 4 1 2 1 0 2 0 0 1 2 5 2 24	Tot 4 6 1 2 1 0 0 2 0 1 2 2 10 3 3 4 45.	3 3 0 1 0 0 2 2 2 1 5 0 0	18 9 13 8 6 0 6 4 5 3 0	3 3 3 5 2 0 2 0 0 0 1	0 1 0 1 0 0 1 0 0 1 1 2	0 0 0 2 1 1 0 0	1 0 1 2 0 0 2 0 0 1 0 2 2	2 2 2 1 1 1 1
3	Player Vic Law Dererk Pardon Scottie Lindsey Beyant McIntosh Aaron Falzon Charlis Hall Anthony Gaines Isiah Brown Jordan Ash Barret Benson Tino Malnati Gawin Skelly Team Totals	45.7% 50.0% 80.0%	20 20 20 20 20 20 20 20 20 20 20 20 20 2	FG-FGA 5-9 2-7 5-10 4-7 2-4 0-0 2-4 1-1 2-5 1-3 0-0 4-11 28-61	FG-FGA 5-7 0-0 2-5 0-2 2-2 0-0 0-0 1-2 0-0 0-0 2-4 12-22 26 46.21 8 62.57	3-3 5-6 1-2 0-0 0-0 0-0 2-2 2-2 0-0 1-2 0-0 2-4 16-21	Off 0 2 0 0 0 0 0 1 1 0 5 1	Def 4 4 1 2 1 0 2 0 0 1 2 5 2 2 4 3 6 6 7 7 8 8 9 9 9 9 9 9 9 9 9 9 9 9 9	Tot 4 6 1 2 1 0 2 0 1 2 2 1 3 34	3 3 0 1 0 0 2 2 1 5 0 0	18 9 13 8 6 0 6 4 5 3 0	3 3 3 5 2 0 2 0 0 0 1	0 1 0 1 0 0 1 0 0 1 1 2	0 0 0 2 1 1 0 0	1 0 1 2 0 0 2 0 0 1 0 2 2	2 2 2 2 2 1 1 1 1 1 1 1 2 2 2 Dodd
office control	Player Vic Law Dereck Pardon Scottie Lindsey Beyant McIntosh Aaron Falzon Charlis Hall Anthony Gaines Isiah Brown Jordan Ash Barret Benson Tino Malnati Gawin Skelly Team Totals	50.0% 80.0% Sarstensen, F	2: 2: 2: 2: 2: 2: 2: 2: 2: 2: 2: 2: 2: 2	FG-FGA 5-9 2-7 5-10 4-7 2-4 0-0 2-4 1-1 2-5 1-3 0-0 4-11 28-61 ad half: 12- ey fone.	FG-FGA 5-7 0-0 2-5 0-2 2-2 0-0 0-0 1-2 0-0 0-0 2-4 12-22 26 46.21 8 62.57	3-3 5-6 1-2 0-0 0-0 0-0 2-2 2-2 0-0 1-2 0-0 2-4 16-21	Off 0 2 0 0 0 0 0 0 1 1 1 0 5 1 10 mec 2 1 1 mec 1 1	Def 4 4 1 2 1 0 2 0 0 1 2 5 2 2 4 3 6 6 7 7 8 8 9 9 9 9 9 9 9 9 9 9 9 9 9	Tot 4 6 1 2 1 0 0 2 2 0 1 1 2 2 10 3 3 3 4 45. 54. 76.	3 3 0 1 0 0 2 2 1 5 0 0	18 9 13 8 6 0 6 4 5 3 0	3 3 3 5 2 0 0 0 0 0 1	0 1 0 1 0 0 1 0 0 1 1 2	0 0 0 2 1 1 0 0	1 0 1 2 0 0 0 2 0 0 0 1 0 0 2 2 9 9	2 2 2 2 1 1 1 1 1 2 2 Dead Rebox

2017-2018 Valparaiso Men's Basketball Valparaiso Combined Team Statistics (as of Dec 17, 2017) All games

RECORD:	OVERALL	HOME	AWAY	NEUTRAL
ALL GAMES	8-3	5-0	1-3	2-0
CONFERENCE	0-0	0-0	0-0	0-0
NON-CONFERENCE	8-3	5-0	1-3	2-0

					Total		3-Poi	nt	F-Thro	W		Rebou	ınds									
##	Player	gp-gs	min	avg	fg-fga	fg%	3fg-fga	3fg%	ft-fta	ft%	off	def	tot	avg	pf	dq	a	to	blk	stl	pts	avg
02	Walker, Tevonn	9-9	236	26.2	49-113	.434	13-40	.325	37-46	.804	11	32	43	4.8	12	0	14	12	0	20	148	16.4
10	Burton, Joe	9-9	223	24.8	34-72	.472	14-39	.359	19-24	.792	7	23	30	3.3	13	0	7	15	6	1	101	11.2
04	Evelyn, Bakari	11-11	293	26.6	35-81	.432	11-33	.333	30-36	.833	3	35	38	3.5	18	0	39	29	1	12	111	10.1
05	Golder, Markus	11-2	220	20.0	34-72	.472	10-20	.500	23-29	.793	11	35	46	4.2	23	1	12	13	7	7	101	9.2
21	Smits, Derrik	11-2	178	16.2	30-44	.682	0-0	.000	18-28	.643	18	28	46	4.2	24	1	7	25	5	2	78	7.1
01	Bradford, Micah	11-0	140	12.7	22-53	.415	12-34	.353	11-22	.500	0	14	14	1.3	18	0	16	9	0	6	67	6.1
14	Sorolla, Jaume	9-9	150	16.7	21-38	.553	0-1	.000	6-7	.857	15	21	36	4.0	18	0	3	8	8	3	48	5.3
03	Joseph, Max	11-2	237	21.5	21-48	.438	0-10	.000	15-25	.600	10	39	49	4.5	16	0	19	14	0	11	57	5.2
33	Kiser, John	11-1	187	17.0	11-22	.500	4-9	.444	17-23	.739	14	26	40	3.6	16	0	10	5	1	6	43	3.9
23	McMillan, Mileek	11-0	110	10.0	14-31	.452	4-10	.400	7-9	.778	5	14	19	1.7	30	2	4	16	4	1	39	3.5
12	Linssen, Marten	10-0	89	8.9	7-18	.389	0-0	.000	11-23	.478	9	20	29	2.9	20	1	4	6	5	8	25	2.5
00	Hazen, Parker	11-10	137	12.5	5-18	.278	0-5	.000	6-10	.600	7	13	20	1.8	17	0	4	15	1	0	16	1.5
	Team										12	26	38					4				
	Total	11	2200		283-610	.464	68-201	.338	200-282	.709	122	326	448	40.7	225	5	139	171	38	77	834	75.8
	Opponents	11	2200		241-644	.374	75-261	.287	158-231	.684	118	245	363	33.0	231	8	141	168	30	55	715	65.0

TEAM STATISTICS	VALPO	OPP
SCORING	834	715
Points per game	75.8	65.0
Scoring margin	+10.8	-
FIELDGOALS-ATT	283-610	241-644
Field goal pct	.464	.374
3 POINT FG-ATT	68-201	75-261
3-point FG pct	.338	.287
3-pt FG made per game	6.2	6.8
FREE THROWS-ATT	200-282	158-231
Free throw pct	.709	.684
F-Throws made per game	18.2	14.4
REBOUNDS	448	363
Rebounds per game	40.7	33.0
Rebounding margin	+7.7	-
ASSISTS	139	141
Assists per game	12.6	12.8
TURNOVERS	171	168
Turnovers per game	15.5	15.3
Turnover margin	-0.3	-
Assist/turnover ratio	0.8	0.8
STEALS	77	55
Steals per game	7.0	5.0
BLOCKS	38	30
Blocks per game	3.5	2.7
ATTENDANCE	13086	26925
Home games-Avg/Game	5-2617	4-6473
Neutral site-Avg/Game	-	2-516

Score by Periods	1st	2nd	Totals
Valparaiso	369	465	834
Opponents	328	387	715

	Date	Opponent		Score	Att.
	11-10-17	NORTH PARK	W	88-46	2682
	11-13-17	TRINITYCHRISTIAN	W	83-46	2545
	11/15/17	at SIUE	W	94-69	1353
ļ	11-19-17	SELOUISIANA	W	83-50	2651
ļ	11-21-17	SAMFORD	W	88-67	2259
ļ	11/24/17	vs Kent State	W	77-67	485
ļ	11/25/17	vs UNCW	W	79-70	547
	11-28-17	UTAHSTATE	W	72-65	2949
	12/07/17	at #21/21 Purdue	L	50-80	14232
	12/9/17	at Ball State	L	70-71	5009
	12/14/17	at Northwestern	L	50-84	5299

^{! =} Savannah Invitational (Campus sites/Savannah, Ga.)
* = Conference game

2017-2018 Valparaiso Men's Basketball Valparaiso Team Game-by-Game (as of Dec 17, 2017) All games

TEAM STATISTICS

				Total		3-Point	ers	Free thr	ows		Rebou	nds								
Opponent	Date	Score		fg-fga	pct	3fg-fga	pct	ft-fta	pct	off	def	tot	avg	pf	a	t/o	blk	stl	pts	avg
NORTH PARK	11-10-1	88-46	W	27-56	.482	5-15	.333	29-46	.630	13	37	50	50.0	18	12	11	3	7	88	0.88
TRINITYCHRISTIAN	11-13-1	83-46	W	27-55	.491	7-20	.350	22-30	.733	16	29	45	47.5	17	14	16	6	16	83	85.5
at SIUE	11/15/1	94-69	W	29-55	.527	9-16	.563	27-37	.730	6	30	36	43.7	24	20	13	2	10	94	88.3
SELOUISIANA	11-19-1	83-50	W	32-58	.552	10-28	.357	9-10	.900	9	24	33	41.0	20	19	15	2	9	83	87.0
SAMFORD	11-21-1	88-67	W	34-65	.523	8-27	.296	12-16	.750	20	30	50	42.8	15	21	13	4	4	88	87.2
vs Kent State	11/24/1	77-67	W	26-53	.491	3-15	.200	22-28	.786	8	25	33	41.2	21	12	16	3	6	77	85.5
vs UNCW	11/25/1	79-70	W	23-55	.418	5-12	.417	28-37	.757	10	36	46	41.9	24	3	16	4	4	79	84.6
UTAHSTATE	11-28-1	72-65	W	26-61	.426	2-13	.154	18-25	.720	16	33	49	42.8	22	10	14	2	8	72	83.0
at #21/21 Purdue	12/07/1	50-80	L	20-60	.333	3-16	.188	7-12	.583	10	28	38	42.2	23	4	18	3	4	50	79.3
at Ball State	12/9/17	70-71	L	24-53	.453	9-22	.409	13-18	.722	9	30	39	41.9	18	16	18	5	5	70	78.4
at Northwestern	12/14/1	50-84	L	15-39	.385	7-17	.412	13-23	.565	5	24	29	40.7	23	8	21	4	4	50	75.8
Valparaiso		834		283-610	.464	68-201	.338	200-282	.709	122	326	448	40.7	225	139	171	38	77	834	75.8
Opponents		715		241-644	.374	75-261	.287	158-231	.684	118	245	363	33.0	231	141	168	30	55	715	65.0

Games played: 11 Points/game: 75.8 FG Pct: 46.4 3FG Pct: 33.8 FT Pct: 70.9 Rebounds/game: 40.7 Assists/game: 12.6 Turnovers/game: 15.5 Assist/turnover ratio: 0.8 Steals/game: 7.0 Blocks/game: 3.5

2017-2018 Valparaiso Men's Basketball Valparaiso Points-Rebounds-Assists (as of Dec 17, 2017) All games

				00	01	02	03	04	05	10
Opponent	Date	Score		HAZEN,PARK	BRADFORD,	WALKER,TEV	JOSEPH,MAX	EVELYN,BAK	GOLDER,MA	BURTON,JOE
NORTH PARK	11-10-17	88-46	W	2-2-1	20-1-2	7-4-3	10-1-2	4-7-1	12-10-0	DNP
TRINITYCHRISTIAN	11-13-17	83-46	W	8-1-0	5-0-1	18-3-1	4-5-1	6-3-4	17-4-3	DNP
at SIUE	11/15/17	94-69	W	0-1-0	8-0-2	22-4-3	5-6-1	14-3-7	10-5-2	7-3-0
SELOUISIANA	11-19-17	83-50	W	0-3-1	8-2-1	7-2-1	2-4-2	14-2-4	8-1-1	18-4-3
SAMFORD	11-21-17	88-67	W	2-0-1	8-4-1	26-9-5	6-5-6	1-1-3	11-6-0	16-5-1
vs Kent State	11/24/17	77-67	W	4-2-0	0-0-1	17-4-1	4-3-2	13-1-6	15-3-1	5-5-0
vs UNCW	11/25/17	79-70	W	0-2-0	5-0-0	16-6-0	4-4-0	30-8-1	5-3-1	1-4-0
UTAHSTATE	11-28-17	72-65	W	0-4-1	1-0-1	25-9-0	6-6-1	10-2-4	5-1-2	2-2-1
at #21/21 Purdue	12/07/17	50-80	L	0-3-0	0-2-2	10-2-0	6-2-1	3-5-1	0-0-0	19-3-0
at Ball State	12/9/17	70-71	L	0-2-0	3-1-2	DNP	8-11-3	14-5-6	8-7-1	17-3-0
at Northwestern	12/14/17	50-84	L	0-0-0	9-4-3	DNP	2-2-0	2-1-2	10-6-1	16-1-2
				12	14	21	23	33		
Opponent	Date	Score		LINSSEN,MA	SOROLLA,JA	SMITS,DERR	MCMILLAN,M	KISER,JOHN		
NORTH PARK	11-10-17	88-46	W	3-5-0	DNP	14-5-0	8-7-1	8-4-2		
TRINITYCHRISTIAN	11-13-17	83-46	W	1-6-2	DNP	10-8-0	5-3-2	9-9-0		
at SIUE	11/15/17	94-69	W	3-3-0	8-1-0	7-4-2	3-0-1	7-1-2		
SELOUISIANA	11-19-17	83-50	W	1-0-1	2-2-0	12-6-3	5-0-0	6-3-2		
SAMFORD	11-21-17	88-67	W	DNP	2-3-1	4-6-0	7-0-0	5-6-3		
vs Kent State	11/24/17	77-67	W	12-7-0	0-0-0	5-3-1	2-2-0	0-0-0		
vs UNCW	11/25/17	79-70	W	0-1-0	8-8-1	5-1-0	2-2-0	3-4-0		
UTAHSTATE	11-28-17	72-65	W	3-2-0	16-8-0	2-2-0	0-2-0	2-4-0		
at #21/21 Purdue	12/07/17	50-80	L	2-0-0	4-10-0	4-3-0	2-2-0	0-2-0		
at Ball State										
at Daii State	12/9/17	70-71	L	0-0-1	4-2-1	12-6-1	3-1-0	1-1-1		

2017-2018 Valparaiso Men's Basketball Valparaiso Game-by-Game Highs (as of Dec 17, 2017) All games

Opponent	Date	Score	Points	Rebounds	Assists	Steals	Blocked shots
NORTH PARK	11-10-17	88-46	20-Bradford, Micah	10-Golder, Markus	3-Walker, Tevonn	2-Golder, Markus	1-McMillan, Mileek Kiser, John Linssen, Marten
TRINITYCHRISTIAN	11-13-17	83-46	18-Walker, Tevonn	9-Kiser, John	4-Evelyn, Bakari	4-Walker, Tevonn	3-Golder, Markus
at SIUE	11/15/17	94-69	22-Walker, Tevonn	6-Joseph, Max	7-Evelyn, Bakari	4-Walker, Tevonn	1-Golder, Markus McMillan, Mileek
SELOUISIANA	11-19-17	83-50	18-Burton, Joe	6-Smits, Derrik	4-Evelyn, Bakari	2-Evelyn, Bakari Walker, Tevonn	1-Evelyn, Bakari Sorolla, Jaume
SAMFORD	11-21-17	88-67	26-Walker, Tevonn	9-Walker, Tevonn	6-Joseph, Max	3-Walker, Tevonn	1-Burton, Joe McMillan, Mileek Golder, Markus Sorolla, Jaume
vs Kent State	11/24/17	77-67	17-Walker, Tevonn	7-Linssen, Marten	6-Evelyn, Bakari	2-Linssen, Marten Evelyn, Bakari	2-Burton, Joe
vs UNCW	11/25/17	79-70	30-Evelyn, Bakari	8-Sorolla, Jaume Evelyn, Bakari	1-Evelyn, Bakari Golder, Markus Sorolla, Jaume	2-Joseph, Max	2-Sorolla, Jaume
UTAHSTATE	11-28-17	72-65	25-Walker, Tevonn	9-Walker, Tevonn	4-Evelyn, Bakari	2-Walker, Tevonn	2-Sorolla, Jaume
at #21/21 Purdue	12/07/17	50-80	19-Burton, Joe	10-Sorolla, Jaume	2-Bradford, Micah	2-Walker, Tevonn	2-Smits, Derrik
at Ball State	12/9/17	70-71	17-Burton, Joe	11-Joseph, Max	6-Evelyn, Bakari	2-Evelyn, Bakari Joseph, Max	2-Burton, Joe
at Northwestern	12/14/17	50-84	16-Burton, Joe	6-Kiser, John Golder, Markus	3-Bradford, Micah	1-Evelyn, Bakari Linssen, Marten Bradford, Micah Golder, Markus	1-Linssen, Marten Smits, Derrik Burton, Joe Sorolla, Jaume

Individual Career History

	Bradford, Micah																		
Season	gp-gs	min/avg	Total fg-fga	pct	3-Point F-Throws fg-fga pct ft-fta pct		Rebounds off def tot		ınds tot	avg	pf	fo	ast	to	blk	stl	Scoring pts avg		
2016-17 2017-18	33-11 11-0	461/14.0	46-149	.309	25-85	.294	14-25	.560	5 0	42 14	47 14	1.4	48 18	0	26 16	38	0	12	131 4.0
TOTAL	44-11	140/12.7 601/13.7	22-53 68-202	.415 .337	12-34 37-119	.353	11-22 25-47	.500 .532	5	56	61	1.3 1.4	66	0	42	9 47	0	6 18	67 6.1 198 4.5
Burton, Joe																			
			Total		3-Point		Rebou			_						Scoring			
Season 2014-15*	gp-gs 9-0	min/avg 32/3.6	fg-fga 5-15	.333	fg-fga 1-7	.143	<u>ft-fta</u> 4-7	.571	off 4	def 1	tot 5	avg 0.6	pf 3	fo 0	ast 0	to 2	blk 0	stl 0	pts avg 15 1.7
2015-16* 2017-18	30-0 9-9	377/12.6 223/24.8	47-106 34-72	.443 .472	25-63 14-39	.397 .359	23-39 19-24	.590 .792	8 7	35 23	43 30	1.4 3.3	39 13	1 0	19 7	19 15	2 6	7 1	142 4.7 101 11.2
TOTAL	9-9	223/24.8	34-72	.472	14-39	.359	19-24	.792	, 7 19	23 59	30 78	3.3	13 55	0	, 7 26	15 36	6 8	1	101 11.2
* Statistics fr	48-9	632/13.2	86-193	.446	40-109	.367	46-70	.657	19	39	70	1.6	33	ı	20	30	0	8	258 5.4
Statistics ii	om prior t	carryscrioor					Evelyn, Ba	akari											
		1	Total	1	3-Point	ı	F-Throws	1		Rebou	ınds	ı						1	Scoring
Season	gp-gs	min/avg	fg-fga	pct	fg-fga	pct	ft-fta	pct	off	def	tot	avg	pf	fo	ast	to	blk	stl	pts avg
2015-16* 2017-18	18-0 11-11	88/4.9 293/26.6	7-23 35-81	.304 .432	2-15 11-33	.133		1.000 .833	2	7 35	9 38	0.5 3.5	14 18	0 0	4 39	8 29	0 1	0 12	24 1.3 111 10.1
TOTAL All*	11-11 29-11	293/26.6 381/13.1	35-81 42-104	.432 .404	11-33 13-48	.333	30-36 38-44	.833 .864	3 5	35 42	38 47	3.5 1.6	18 32	0	39 43	29 37	1 1	12 12	111 10.1 135 4.7
* Statistics fr		•				'						-1						'	
Golder, Markus																			
							Golder, Ma	arkus											
		1	Total	1	3-Point		Golder, Ma	ı		Rebou	ınds							1	Scoring
Season	gp-gs	min/avg	fg-fga	pct	fg-fga	pct	F-Throws ft-fta	pct	off	def	tot	avg	pf	fo	ast	to	blk	stl	pts avg
Season 2017-18 TOTAL	gp-gs 11-2 11-2	min/avg 220/20.0 220/20.0		pct .472 .472		pct .500 .500	F-Throws ft-fta 23-29		off 11 11			avg 4.2 4.2	pf 23 23	fo 1 1	ast 12 12	to 13 13	blk 7 7	stl 7 7	
2017-18	11-2	220/20.0	fg-fga 34-72	.472	fg-fga 10-20	.500	F-Throws ft-fta 23-29	pct .793 .793	11	def 35	tot 46	4.2	23	1	12	13	7	7	pts avg 101 9.2
2017-18 TOTAL	11-2 11-2	220/20.0 220/20.0	fg-fga 34-72 34-72	.472 .472	fg-fga 10-20 10-20 3-Point	.500	F-Throws ft-fta 23-29 23-29 Hazen, Pa	pct .793 .793 arker	11 11	def 35 35 Rebou	tot 46 46 unds	4.2	23 23	1	12 12	13 13	7 7	7 7	pts avg 101 9.2 101 9.2 Scoring
2017-18	11-2	220/20.0	fg-fga 34-72 34-72	.472	fg-fga 10-20 10-20	.500	F-Throws ft-fta 23-29 23-29 Hazen, Pa	pct .793 .793	11	def 35 35	46 46	4.2	23	1	12	13	7	7	pts avg 101 9.2 101 9.2
2017-18 TOTAL Season	11-2 11-2 gp-gs	220/20.0 220/20.0 min/avg	fg-fga 34-72 34-72 Total fg-fga	.472 .472	fg-fga 10-20 10-20 3-Point fg-fga	.500 .500	F-Throws ft-fta 23-29 23-29 Hazen, Pa F-Throws ft-fta	pct .793 .793 .793 .793 .793	11 11	def 35 35 Rebou	tot 46 46 unds tot	4.2 4.2	23 23 pf	1 1	12 12	13 13	7 7 blk	7 7 stl	pts avg 101 9.2 101 9.2 Scoring pts avg
2017-18 TOTAL Season 2017-18	11-2 11-2 gp-gs 11-10	220/20.0 220/20.0 min/avg 137/12.5	fg-fga 34-72 34-72 Total fg-fga 5-18	.472 .472 .472	fg-fga 10-20 10-20 3-Point fg-fga 0-5	.500 .500 .500	F-Throws ft-fta 23-29 23-29 Hazen, Pa F-Throws ft-fta 6-10	pct .793 .793 .793	11 11 off 7	35 35 35 Rebou def	46 46 46 unds tot 20	4.2 4.2 4.2 avg	23 23 pf	1 1 fo 0	12 12 ast 4	13 13 to 15	7 7 blk 1	7 7 8tl	pts avg 101 9.2 101 9.2 Scoring pts avg 16 1.5
2017-18 TOTAL Season	11-2 11-2 gp-gs 11-10 11-10	220/20.0 220/20.0 min/avg 137/12.5 137/12.5	fg-fga 34-72 34-72 Total fg-fga 5-18 5-18	.472 .472 .472 pct .278 .278	fg-fga 10-20 10-20 3-Point fg-fga 0-5 0-5	.500 .500 pct .000 .000	F-Throws ft-fta 23-29 23-29 Hazen, Pa F-Throws ft-fta 6-10 6-10 Joseph, I	pct .793 .793 .793 .793	11 11 off 7 7	Rebou def 13 13	tot 46 46 unds tot 20 20 unds	4.2 4.2 4.2 avg 1.8 1.8	23 23 pf 17 17	1 1 fo 0 0	12 12 ast 4 4	13 13 to 15 15	7 7 blk 1 1	7 7 7 stl 0 0	pts avg 101 9.2 101 9.2 Scoring pts avg 16 1.5 16 1.5
2017-18 TOTAL Season	gp-gs 11-10 11-10 11-10	220/20.0 220/20.0 min/avg 137/12.5 137/12.5 min/avg 306/10.9	fg-fga 34-72 34-72 Total fg-fga 5-18 5-18 Total fg-fga 16-37	.472 .472 .472	fg-fga 10-20 10-20 3-Point fg-fga 0-5 0-5 3-Point fg-fga 4-12	.500 .500 .500 pct .000 .000	F-Throws ft-fta 23-29 23-29 Hazen, Pa F-Throws ft-fta 6-10 6-10 Joseph, I F-Throws ft-fta 15-28	pct .793 .793 arker pct .600 .600 Max pct .536	11 11 off 7	Rebou def 13 13 13 Rebou def	tot	4.2 4.2 4.2 avg	23 23 23 pf 17 17 17	1 1 fo 0	12 12 ast 4 4 ast 31	13 13 to 15 15 27	7 7 blk 1	7 7 7 8tl 0 0 8tl 8	pts avg 101 9.2 101 9.2 Scoring pts avg 16 1.5 16 1.5 Scoring pts avg 51 1.8
2017-18 TOTAL Season	gp-gs 11-10 11-10 11-10 gp-gs 28-0 24-1	min/avg 137/12.5 137/12.5 137/12.5 137/12.5	fg-fga 34-72 34-72 Total fg-fga 5-18 5-18 Total fg-fga 16-37 9-34	.472 .472 .472 .278 .278 .278	fg-fga 10-20 10-20 3-Point fg-fga 0-5 0-5 3-Point fg-fga 4-12 2-14	.500 .500 .500 .000 .000 .000	F-Throws ft-fta 23-29 23-29 Hazen, Pa F-Throws ft-fta 6-10 6-10 Joseph, I F-Throws ft-fta 15-28 15-23	pct .793 .793 arker pct .600 .600 Max pct .536 .652	11 11 off 7 7 7	Rebou def 13 13 13 Rebou def 19 15	tot 46 46 46 46 46 46 46 46 46 46 46 46 46	4.2 4.2 4.2 1.8 1.8 2 avg 1.0 1.0	23 23 23 pf 17 17 17	fo 0 0 0 fo 1 0	12 12 12 ast 4 4 ast 31 18	13 13 to 15 15 27 11	7 7 7 blk 1 1 1 blk 3 0	stil 0 0 0	pts avg 101 9.2 101 9.2 scoring avg 16 1.5 16 1.5 16 1.5 16 1.5
2017-18 TOTAL Season	gp-gs 11-10 11-10 11-10 gp-gs 28-0 24-1 32-3 11-2	min/avg 137/12.5 137/12.5 137/12.5 236/10.9 178/7.4 705/22.0 237/21.5	fg-fga 34-72 34-72 Total fg-fga 5-18 5-18 Total fg-fga 16-37 9-34 60-145 21-48	,472 ,472 ,472 ,278 ,278 ,278 ,278 ,414 ,438	fg-fga 10-20 10-20 3-Point fg-fga 0-5 0-5 3-Point fg-fga 4-12 2-14 21-63 0-10	.500 .500 .500 .000 .000 .000 .000 .000	F-Throws ft-fta 23-29 23-29 Hazen, Pa F-Throws ft-fta 6-10 6-10 Joseph, I F-Throws ft-fta 15-28 15-23 41-57 15-25	pct .793 .793 arker pct .600 .600 Max pct .536 .652 .719 .600	off 7 7 7 off 9 8 28 10	Rebou def 13 13 13 Rebou def 19 15 65 39	tot 46 46 46 unds tot 20 20 unds tot 28 23 93 49	4.2 4.2 4.2 1.8 1.8 1.0 1.0 2.9 4.5	23 23 23 pf 17 17 17 31 18 77 16	fo 0 0 0 1 0 2 0	12 12 ast 4 4 4 31 18 57 19	13 13 15 15 15 15 17 11 32 14	7 7 7 blk 1 1 1 blk 3 0 10 0	stil 0 0 0 stil 8 12 27 11	pts avg 101 9.2 101 9.2 Scoring pts avg 16 1.5 16 1.5 16 1.5 Scoring pts avg 51 1.8 35 1.5 182 5.7 57 5.2
2017-18 TOTAL Season	gp-gs 11-10 11-10 11-10 gp-gs 28-0 24-1 32-3	min/avg 137/12.5 137/12.5 137/12.5 137/12.5	fg-fga 34-72 34-72 Total fg-fga 5-18 5-18 Total fg-fga 16-37 9-34 60-145	.472 .472 .472 .278 .278 .278	fg-fga 10-20 10-20 3-Point fg-fga 0-5 0-5 3-Point fg-fga 4-12 2-14 21-63	.500 .500 .500 pct .000 .000 .000	F-Throws ft-fta 23-29 23-29 Hazen, Pa F-Throws ft-fta 6-10 6-10 Joseph, I F-Throws ft-fta 15-28 15-23 41-57 15-25 86-133	pct .793 .793 arker pct .600 .600 Max pct .536 .652 .719 .600 .647	11 11 off 7 7 7 off 9 8 28	Rebou def 13 13 13 Rebou def 19 15 65	tot 46 46 46 unds tot 20 20 unds tot 28 23 93	4.2 4.2 4.2 1.8 1.8 1.0 1.0 2.9 4.5	23 23 23 pf 17 17 17 27 31 18 77	fo 0 0 0 1 0 2	12 12 ast 4 4 4 31 18 57	13 13 to 15 15 15	7 7 8 6 1 1 1 1 1 1 1 1 1 1 1 1 1 1 1 1 1 1	stll 0 0 0 stll 8 12 27	pts avg 101 9.2 101 9.2 Scoring pts avg 16 1.5 16 1.5 Scoring pts avg 51 1.8 35 1.5 182 5.7
2017-18 TOTAL Season	gp-gs 11-10 11-10 11-10 gp-gs 28-0 24-1 32-3 11-2	min/avg 137/12.5 137/12.5 137/12.5 236/10.9 178/7.4 705/22.0 237/21.5	fg-fga 34-72 34-72 Total fg-fga 5-18 5-18 Total fg-fga 16-37 9-34 60-145 21-48 106-264	,472 ,472 ,472 ,278 ,278 ,278 ,278 ,414 ,438	fg-fga 10-20 10-20 3-Point fg-fga 0-5 0-5 3-Point fg-fga 4-12 2-14 21-63 0-10 27-99	.500 .500 .500 .000 .000 .000 .000 .000	F-Throws ft-fta 23-29 23-29 Hazen, Pa F-Throws ft-fta 6-10 6-10 Joseph, I F-Throws ft-fta 15-28 15-23 41-57 15-25 86-133 Kiser, Jo	pct .793 .793 arker pct .600 .600 Max pct .536 .652 .719 .600 .647 pchn	off 7 7 7 off 9 8 28 10	Reboudef 13 13 15 65 39 138	tot 46 46 46 unds tot 20 20 unds tot 28 23 93 49 193	4.2 4.2 4.2 1.8 1.8 1.0 1.0 2.9 4.5	23 23 23 pf 17 17 17 31 18 77 16	fo 0 0 0 1 0 2 0	12 12 ast 4 4 4 31 18 57 19	13 13 15 15 15 15 17 11 32 14	7 7 7 blk 1 1 1 blk 3 0 10 0	stil 0 0 0 stil 8 12 27 11	pts avg 101 9.2 101 9.2 101 9.2 Scoring pts avg 16 1.5 16 1.5 Scoring pts avg 51 1.8 35 1.5 182 5.7 57 5.2 325 3.4
2017-18 TOTAL Season	gp-gs 11-10 11-10 11-10 gp-gs 28-0 24-1 32-3 11-2	min/avg 137/12.5 137/12.5 137/12.5 236/10.9 178/7.4 705/22.0 237/21.5	fg-fga 34-72 34-72 Total fg-fga 5-18 5-18 Total fg-fga 16-37 9-34 60-145 21-48	,472 ,472 ,472 ,278 ,278 ,278 ,278 ,414 ,438	fg-fga 10-20 10-20 3-Point fg-fga 0-5 0-5 3-Point fg-fga 4-12 2-14 21-63 0-10	.500 .500 .500 .000 .000 .000 .000 .000	F-Throws ft-fta 23-29 23-29 Hazen, Pa F-Throws ft-fta 6-10 6-10 Joseph, I F-Throws ft-fta 15-28 15-23 41-57 15-25 86-133	pct .793 .793 arker pct .600 .600 Max pct .536 .652 .719 .600 .647 pchn	off 7 7 7 off 9 8 28 10	Rebou def 13 13 13 Rebou def 19 15 65 39	tot 46 46 46 unds tot 20 20 unds tot 28 23 93 49 193	4.2 4.2 4.2 1.8 1.8 1.0 1.0 2.9 4.5	23 23 23 pf 17 17 17 31 18 77 16	fo 0 0 0 1 0 2 0	12 12 ast 4 4 4 31 18 57 19	13 13 15 15 15 15 17 11 32 14	7 7 7 blk 1 1 1 blk 3 0 10 0	stil 0 0 0 stil 8 12 27 11	pts avg 101 9.2 101 9.2 Scoring pts avg 16 1.5 16 1.5 16 1.5 Scoring pts avg 51 1.8 35 1.5 182 5.7 57 5.2
Season 2017-18 TOTAL	gp-gs 11-10 11-10 11-10 gp-gs 28-0 24-1 32-3 11-2 95-6	min/avg 137/12.5 137/12.5 137/12.5 137/12.5 137/12.5 178/7.4 705/22.0 237/21.5 1426/15.0	fg-fga 34-72 34-72 Total fg-fga 5-18 5-18 Total fg-fga 16-37 9-34 60-145 21-48 106-264	pct .278 .278 .278 .265 .414 .438 .402	fg-fga 10-20 10-20 3-Point fg-fga 0-5 0-5 3-Point fg-fga 4-12 2-14 21-63 0-10 27-99	pct .000 .000 .000 .000 .000 .000 .000 .0	F-Throws ft-fta 23-29 23-29 Hazen, Pa F-Throws ft-fta 6-10 6-10 Joseph, I F-Throws ft-fta 15-28 15-23 41-57 15-25 86-133 Kiser, Jo F-Throws ft-fta 8-10	pct .793 .793 .793 .793 .600 .600 .600 .600 .600 .652 .719 .600 .647 .600 .647	off 7 7 7 off 9 8 28 10 55	Reboudef 13 13 15 65 39 138	tot 46 46 46 unds tot 20 20 unds tot 28 23 93 49 193	avg 1.8 1.8 1.0 1.0 2.9 4.5 2.0	pf 17 17 17 17 18 77 16 142	fo 0 0 0 1 0 2 0 3	ast 4 4 4 31 18 57 19 125	to 15 15 15 15 40 27 11 32 14 84	7 7 7 blk 1 1 1 1 blk 3 0 10 0 13	stl 0 0 0 stl 22 7 11 58	pts avg 101 9.2 101 9.2 101 9.2 Scoring pts avg 16 1.5 16 1.5 Scoring pts avg 51 1.8 35 1.5 182 5.7 57 5.2 325 3.4 Scoring

Individual Career History

Socon	an ac	min/ova	Total	not	3-Point	net	F-Throws		off		unds	21/2	nf	fo	act	to	blk	ctl	Scoring	•
Season 2017-18	gp-gs 10-0	min/avg	fg-fga 7-18	.389	fg-fga 0-0	.000	ft-fta 11-23	pct .478	off 9	<u>def</u> 20	<u>tot</u> 29	2.9	pf 20	<u>fo</u> 1	ast 4	<u>to</u>	5	stl	pts a	
TOTAL	10-0	89/8.9 89/8.9	7-18 7-18	.389	0-0	.000	11-23	.478	9	20	29 29	2.9	20	1	4	6	5 5	8		2.5 2.5
TOTAL	10 0	07/0.7	7 10	.507	0 0	.000	11 23	.470	,	20	21	2.7	20		7	U	5	વ	25	2.5
	McMillan, Mileek																			
		1	Total		3-Point	1	F-Throws		Rebounds		unds	1						1	Scoring	g
Season	gp-gs	min/avg	fg-fga	pct	fg-fga	pct	ft-fta	pct	off	def	tot	avg	pf	fo	ast	to	blk	stl	pts	avg
2017-18	11-0	110/10.0	14-31	.452	4-10	.400	7-9	.778	5	14	19	1.7	30	2	4	16	4	1		3.5
TOTAL	11-0	110/10.0	14-31	.452	4-10	.400	7-9	.778	5	14	19	1.7	30	2	4	16	4	1		3.5
	Smits, Derrik																			
							Omno, D													
			Total		3-Point		F-Throw	s		Rebounds									Scoring	j
Season	gp-gs	min/avg	fg-fga	pct	fg-fga	pct	ft-fta	pct	off	def	tot	avg	pf	fo	ast	to	blk	stl	pts a	avg
2016-17	33-15	424/12.8	48-100	.480	0-3	.000	16-38	.421	24	47	71	2.2	75	2	25	36	17	4		3.4
2017-18	11-2	178/16.2	30-44	.682	0-0	.000	18-28	.643	18	28	46	4.2	24	1	7	25	5	2		7.1
TOTAL	44-17	602/13.7	78-144	.542	0-3	.000	34-66	.515	42	75	117	2.7	99	3	32	61	22	6	190	4.3
							Sorolla, J	Jaume)											
		1	Total	1	3-Point	1	F-Throw	ا ،		Dobo	unds	ı						1	Scoring	~
Season	gp-gs	min/avg	fg-fga	pct	fg-fga	pct	ft-fta	pct	off	def	tot	avg	pf	fo	ast	to	blk	stl		•
2016-17	32-9	611/19.1	65-136	.478	<u>19-19a</u> 0-1	.000	35-50	.700	51	89	140	4.4	63	1	21	26	30	5		avg 5.2
2010-17	9-9	150/16.7	21-38	.553	0-1	.000	6-7	.857	15	21	36	4.0	18	0	3	8	8	3		5.3
TOTAL	41-18	761/18.6	86-174	.494	0-2	.000	41-57	.719	66	110	176	4.3	81	1	24	34	38	8		5.2
						·												-1		
							Walker, T	evonr	1											
		- [Total		3-Point F-Throws				Rebo	unds								Scoring	3	
Season	gp-gs	min/avg	fg-fga	pct	fg-fga	pct	ft-fta	pct	off	def	tot	avg	pf	fo	ast	to	blk	stl	pts a	avg
2014-15	34-33	920/27.1	119-268	.444	27-79	.342	84-117	.718	37	78	115	3.4	62	0	57	52	3	37		0.3
2015-16	31-26	698/22.5	97-245	.396	28-92	.304	52-80	.650	28	76	104	3.4	75	2	50	41	3	24		8.8
2016-17	31-31	889/28.7	120-282	.426	29-100	.290	100-125	.800	45	130	175	5.6	91	2	40	41	1	41		1.9
2017-18	9-9	236/26.2	49-113	.434	13-40	.325	37-46	.804	11	32	43	4.8	12	0	14	12	0	20		6.4
TOTAL	105-99	2743/26.1	385-908	.424	97-311	.312	273-368	.742	121	316	437	4.2	240	4	161	146	7	122	1140 1	0.9