2017-18



Valparaiso University Men's Basketball

Contact: AARON LEAVITT Aaron.Leavitt@valpo.edu Office: 219.464.6953 Cell: 219.476.6680 www.valpoathletics.com

Valpo Sports Media Relations Athletics-Recreation Center 1009 Union Street Valparaiso IN 46383

2017-18 Schedule and Results

| Date | Opponent T | ime/Result |
|----------|-------------------------------|-----------------|
| Nov. 2 | Robert Morris [exhibition] | W 117-69 |
| Nov. 4 | at Chicago State [exhibition] | W 77-42 |
| Nov. 10 | North Park | W 88-46 |
| Nov. 13 | Trinity Christian | W 83-46 |
| Nov. 15 | at SIUE | W 94-69 |
| Nov. 19 | Southeastern Louisiana! | W 83-50 |
| Nov. 21 | Samford! | W 88-67 |
| Nov. 24 | vs. Kent State! | W 77-67 |
| Nov. 25 | vs. UNCW! | W 79-70 |
| Nov. 28 | Utah State # | W 72-65 |
| Dec. 7 | at #21/21 Purdue | 5:30 p.m. |
| Dec. 9 | at Ball State | 1 p.m. |
| Dec. 14 | at Northwestern \$ | 7 p.m. |
| Dec. 18 | at Santa Clara | 9 p.m. |
| Dec. 20 | at UC Riverside | 9 p.m. |
| Dec. 28 | at Indiana State * | 6 p.m. |
| Dec. 31 | Missouri State * | 3 p.m. |
| Jan. 3 | at Bradley * | 7 p.m. |
| Jan. 6 | Southern Illinois * | 3 p.m. |
| Jan. 10 | Drake * | 7 p.m. |
| Jan. 13 | at UNI * | 7 p.m. |
| Jan. 17 | at Missouri State * | 7 p.m. |
| Jan. 21 | Loyola * | 3 p.m. |
| Jan. 24 | Evansville * | 7 p.m. |
| Jan. 27 | at Illinois State * | 9 p.m. |
| Jan. 31 | Indiana State * | 7 p.m. |
| Feb. 3 | at Southern Illinois * | 7 p.m. |
| Feb. 7 | at Evansville * | 7 p.m. |
| Feb. 11 | Illinois State * | 3 p.m. |
| Feb. 14 | at Loyola * | 7 p.m. |
| Feb. 17 | Bradley * | 8 p.m. |
| Feb. 20 | UNI * | 8 p.m. |
| Feb. 24 | at Drake * | TBD |
| Mar. 1-4 | State Farm MVC Tournament (S | St. Louis, Mo.) |

All times Central.

Home games in bold and played at Athletics-Recreation Center.

- !—Savannah Invitational (Campus sites/Savannah, Ga.) # - Mountain West/Missouri Valley Challenge \$ - Game to be played at Allstate Arena (Rosemont, Ill.)
- * indicates Missouri Valley Conference game

#rv/-- Valparaiso (8-0, 0-0 MVC) Game #9 - Thursday, December 7 - 5:30 p.m. CT at #21/21 Purdue (8-2, 2-0 Big Ten) Mackey Arena (14,804) - West Lafayette, Ind.

Next Up in Crusader Basketball: The Valparaiso University men's basketball team puts its perfect record on the line Thursday evening as the Crusaders face their toughest test to date this season, traveling down to West Lafayette to take on a nationally-ranked Purdue squad. Valpo is looking to extend its undefeated start to the season, which already ranks third-best in program history.

Last Time Out: Valpo became just the second team in the nation to start this season 8-0 as the Crusaders took down Utah State at the ARC last Tuesday evening, 72-65. The victory opened the Mountain West/Missouri Valley Challenge with a win for The Valley in the Crusaders' first appearance in the challenge series. Tevonn Walker paced Valpo with 25 points and nine rebounds.

Following the Crusaders: *Video* - Fox Sports 1 (online via Fox Sports Go) - Kevin Kugler (PxP) and Jim Jackson (Analyst)

Radio – WVUR (95.1 FM, Valparaiso) - Todd Ickow (PxP) and David Huseman (Analyst)

Links for the live coverage will be available at ValpoAthletics.com.

Head Coach Matt Lottich: Matt Lottich (32-9) continued the Valparaiso University men's basketball program's run of success in his first season as head coach of the Crusaders, and is poised to keep the program at a high level as he enters his second season in charge in 2017-2018. In his first season at the helm, Lottich guided Valpo to its fifth Horizon League regular season championship in the last six years as he led the Crusaders to 24 wins and an at-large berth into the NIT.

Series Notes: The Crusaders are 2-14 all-time versus Purdue (including a December 1995 game which was later forfeited to Valpo) and are looking for their first win on the court in West Lafayette. The last meeting between the two programs, who are separated by just 90 minutes, came at the ARC in December of 2010 - a 76-58 Purdue victory. Valpo is aiming for its first win over a Big Ten team since a win in Tempe, Ariz. over Penn State in December of 2004.



@ValpoBasketball



Valpo Men's Basketball

#ValpoInTheValley #GoValpo





Contact: AARON LEAVITT Aaron.Leavitt@valpo.edu Office: 219.464.6953 Cell: 219.476.6680 www.valpoathletics.com

Valpo Sports Media Relations Athletics-Recreation Center 1009 Union Street Valparaiso IN 46383

@ValpoBasketball...

- ...and @ValleyHoops
- Valpo was selected to finish in sixth place in the MVC preseason poll, finishing just 12 points behind Southern Illinois for fifth place.
- The Crusaders have defeated MVC preseason favorite Missouri State in each of the last two seasons.
- Valpo has not finished worse in the final standings than its preseason projection in the last seven years.
- Senior Tevonn Walker represented the Crusaders among the preseason All-Conference honorees, earning Second Team accolades.

...looking back at last year

- The Crusaders are coming off of their third consecutive Horizon League regular season title and their fifth in the last six years, posting a 14-4 mark within league play and a 24-9 record overall.
- The regular season was highlighted by a win over #21 Rhode Island at the ARC the program's first win over a ranked opponent since 1998 and wins in Las Vegas over Alabama and BYU to earn the MGM Grand Main Event title.
- Valpo earned an at-large bid into the Postseason NIT for the second time in program history, falling at Illinois in a first-round matchup. The NIT berth extended the Crusaders' string of postseason appearances to seven straight seasons.
- Alec Peters was named an NABC Third Team All-American and an AP Honorable Mention All-American and claimed the Horizon League Player of the Year award.
- Peters closed out his career as the Crusaders' all-time leading scorer and rebounder.
- Shane Hammink was a Second Team All-League selection, while Tevonn Walker was named to the league's All-Defensive Team.

...notes from Utah State

- Valpo helped the Missouri Valley Conference get off to a 2-1 start on the first day of the Mountain West/Missouri Valley Challenge, a series which would end in a 5-5 tie.
- Tevonn Walker led the Crusaders' effort against the Aggies with 25 points and nine rebounds, narrowly missing a double-double.
- While the Crusaders struggled from the perimeter in the win, hitting just 2-of-13 from downtown, they made up for it with a large advantage in the paint, ending the night with a 42-18 edge in close over the Aggies.
- Valpo has been one of the nation's best teams this year in terms of opponent's 3-point percentage, and that continued again in the victory, as Utah State was just 9-for-33 from behind the arc.

...notes from UNCW

- Valpo trailed by 10 points just past the midway point of the first half, the first time the Crusaders have been down double digits this season.
- The Crusaders were tied with the Seahawks at the half, 35-35 the first time Valpo has been tied at halftime in its last 254 games. Valpo last was all square at half time on Feb. 8, 2010 with UIC, 31-31, in an eventual 83-82 Crusader win.
- Valpo earned the win despite recording just three assists on its 23 made baskets. The Crusaders' three assists were their fewest in at least 28 years (the furthest back complete single-game records are available).
- Bakari Evelyn led the Crusaders with 30 points Valpo's first 30-point effort since Alec Peters scored 30 versus UIC on Jan. 22, 2017.
- Valpo attempted a total of 37 free throws in the win, as both Evelyn (11-

12) and Tevonn Walker (10-12) reached double figures in scoring from the foul line alone.

...looking ahead

- Valpo continues on from West Lafayette to Muncie as they play at Ball State on Saturday afternoon.
- The Crusaders' stretch of six consecutive road games continues next Thursday at Allstate Arena in Rosemont, Ill. as Valpo faces Northwestern.

...on the road

- Valpo has finished above .500 in true road games in four of the last five seasons, including a 7-6 mark in such games last year.
- Prior to this stretch, the Crusaders had not finished above .500 on the road in the previous 10 years.
- Valpo won its only previous true road game this season, taking down SIUE in mid-November. The matchup with Purdue is the first of five straight true road games to close out the non-conference slate.

@BoilerBall

- The Boilermakers enter Thursday night's game ranked 21st nationally in both polls, as they are currently 8-2 overall and 2-0 in Big Ten play.
- Purdue comes into Thursday's matchup with four straight victories under its belt, taking down Arizona, Louisville, Maryland and Northwestern.
- Four Purdue players are averaging at least 13.5 ppg, led by Carsen Edwards, who scores 16.3 ppg. Isaac Haas adds 15.7 ppg on 62.7% shooting.

Looking For 9-0

- Valpo enters Thursday night's game at 8-0 on the season, already having set the third-best start in program history.
- The only two starts in program history better than 8-0 both came from teams which boast renowned monikers.
- The World's Tallest Team (1944-45) won 11 straight contests to open that season en route to a 21-3 record.
- The best start all-time by a Crusader squad came from the Victory Five (1923-24), which won its first 22 games of the year and finished the season 24-4.
- With their win over Utah State last Tuesday, Valpo was the second team in the nation to reach 8-0, behind only Duke.
- As of the end of play Monday, the Crusaders were one of just 13 programs in the nation still undefeated and one of just six out of that group with eight wins under their belts.

Perfect Month

- With its win over Utah State, Valpo secured a perfect record in the month of November, finishing the month 8-0.
- It marked just the second perfect month for the Crusaders over the last 70 years (minimum three games played).
- The only other month where Valpo posted an undefeated mark came in February of 1998, as the Crusaders went 7-0 a streak which eventually extended to a total of 13 straight wins as Valpo advanced to the Sweet 16.

A Glance at the Rankings

- The Crusaders received five points, thanks to votes from three different voters, in the Dec. 4 iteration of the AP top-25 poll.
- Valpo has now received votes at least once in five of the last six seasons in the AP poll.





Contact: AARON LEAVITT Aaron.Leavitt@valpo.edu Office: 219.464.6953 Cell: 219.476.6680 www.valpoathletics.com Valpo Sports Media Relations Athletics-Recreation Center 1009 Union Street Valparaiso IN 46383

MVC Standings

(As of December 4)

| (| 113 OI DCC | CHIDCI - | ") | |
|-------------------|------------|----------|------------|-------|
| | MVC | | Overall | |
| Team | W-L | Pct. | W-L | Pct. |
| Valparaiso | 0-0 | .000 | 8-0 | 1.000 |
| Loyola | 0-0 | .000 | 8-1 | .889 |
| Missouri State | 0-0 | .000 | 8-2 | .800 |
| Bradley | 0-0 | .000 | 7-2 | .778 |
| Evansville | 0-0 | .000 | 6-2 | .750 |
| UNI | 0-0 | .000 | 6-2 | .750 |
| Southern Illinois | 0-0 | .000 | 4-2 | .667 |
| Drake | 0-0 | .000 | 4-3 | .571 |
| Illinois State | 0-0 | .000 | 4-4 | .500 |
| Indiana State | 0-0 | .000 | 3-4 | .429 |
| | | | | |

MVC Schedule

Tuesday, December 5

Evansville at Bowling Green, 6 p.m.

Wednesday, December 6

Indiana State at North Texas, 7 p.m. Drake at South Dakota, 7 p.m. Southern Illinois at Saint Louis, 7 p.m. Loyola at Florida, 7 p.m. Illinois State at BYU, 8 p.m.

Thursday, December 7

Valparaiso at Purdue, 5:30 p.m.

UT Arlington at UNI, 7 p.m.

Friday, December 8

Hampton at Missouri State, 7 p.m.

Saturday, December 9

Canisius at Evansville, 1 p.m.

Valparaiso at Ball State, 1 p.m.

Indianapolis at Indiana State, 3 p.m.

Murray State at Illinois State, 3 p.m.

Norfolk State at Loyola, 3 p.m.

Omaha at Drake, 5 p.m.

SE Missouri State at Southern Illinois, 7 p.m.

Sunday, December 10

Missouri State at Oral Roberts. 3 p.m. Dubuque at UNI, 4 p.m.

Monday, December 11

Drake at Minnesota, 7 p.m.

Tuesday, December 12

Green Bay at Indiana State, 6 p.m.

- The most recent Mid-Major top-25 poll (courtesy of CollegeInsider.com) features the Crusaders at #5.

Taking On Ranked Foes

- Thursday's matchup with Purdue is likely the Crusaders' lone top-25 opponent of this season's non-conference slate.
- Last season, Valpo topped Rhode Island also at the time ranked #21 in the AP poll at the ARC as part of non-conference play.
- The win over the Rams marked the Crusaders' first victory against a nationally-ranked foe since beating Ole Miss in the first round of the 1998 NCAA Tournament snapping a streak of 40 straight losses versus top-25 teams.
- Valpo faced a trio of top-25 opponents last year in non-conference action, as it traveled for matchups against top-10 Oregon and Kentucky squads in addition to the home game against Rhode Island.

Getting It Done With Defense

- Valpo's strength early on this year has been its performance on the defensive end of the court.
- The Crusaders are currently ranked second in the nation (as of the end of play Monday) in field goal percentage defense (34.3%), trailing only Michigan State.
- Valpo is ranked 43rd nationally in Ken Pomeroy's adjusted defensive rating metric, while all six of the Crusaders' Division I opponents have had one of their three worst games in terms of offensive efficiency so far.
- Through eight games, Samford is the only Valpo opponent to average better than 0.92 points per possession.
- The Crusaders have succeeded defensively not just by holding their opponents to low field goal percentages, but also by forcing turnovers their turnover rate of 22.4% on the defensive end ranks 47th nationally.

The Long, Winding Road

- Thursday's game at Purdue kicks off a stretch of six straight true road games for Valpo.
- The Crusaders will also face Ball State, Northwestern, Santa Clara, UC Riverside and Indiana State before returning home to the ARC.
- It marks Valpo's first stretch of six consecutive true road games since the 1963-64 season, where the Crusaders took on Notre Dame, Indiana State, Washington (Mo.), Buffalo, Syracuse and Butler in succession from Dec. 12-Jan. 4.

Winning Big

- Valpo's nine-point win over UNCW on Nov. 25 was the team's first victory of the season which did not come by double figures.
- The Crusaders put together a six-game winning streak of 10+ points for the third time in the last four years.
- The 2014-15 squad posted a similar stretch in non-conference action, while the 2015-16 team won six straight league games by at least 10 points.

Media Relations Information

Requests to cover home men's basketball games should be made through Aaron Leavitt, Assistant Director of Athletics for Media Relations, by contacting 219.464.6953 or Aaron.Leavitt@valpo.edu . Credentials and media seating are available at the ARC for working media only. Updated statistics and notes from both schools will be available in the media room.

During the week, all player and coach interview requests should be directed to Aaron Leavitt. Media planning to attend practice should call ahead to confirm practice time. Game-day interviews prior to the contest are not permitted. Coach Lottich and requested players will be available following the game in the media room.





Contact: AARON LEAVITT Aaron.Leavitt@valpo.edu **Office:** 219.464.6953 **Cell:** 219.476.6680 www.valpoathletics.com

Valpo Sports Media Relations Athletics-Recreation Center 1009 Union Street Valparaiso IN 46383

WINNINGEST DIVISION I PROGRAMS SINCE START OF 2014-15 SEASON 1. Villanova 108 2. Gonzaga 107 3. Kentucky 104

| 2. | Gonzaga | 107 |
|-------------|----------------|-----|
| 3. | Kentucky | 104 |
| 4. | North Carolina | 100 |
| 5. | Kansas | 98 |
| | Duke | 98 |
| 7. | Arizona | 96 |
| 8. | Oregon | 95 |
| 9. | Wichita State | 93 |
| <i>10</i> . | Valparaiso | 90 |

- The first five of the Crusaders' wins this season all came by at least 20 points, the first time in program history that Valpo has won five straight by 20+ points.
- The closest such stretch to matching it in program history came during the 1965-66 season, when Valpo won six straight the closest decision being a 19-point win over Hope.
- The Crusaders' first four wins of the year all came by at least 25 points, the first four-game winning streak in program history where all four wins came by 25+ points.
- The 25-point win at SIUE marked Valpo's largest known margin of victory in a road opener (dating back to the mid-1940s when sites are denoted within the all-time results).

Leading Indiana and Among the Nation's Best

- Since the start of the 2014-15 season, Valpo has been one of the nation's standard bearers in terms of victories on the court.
- The Crusaders have amassed 90 wins since the beginning of the 2014-15 campaign, one clear of Notre Dame for top honors in the state of Indiana among D-I programs.
- As of the end of play Monday, Valpo ranked tenth nationally over the same time span in terms of victories.
- See page 4 of the game notes for charts detailing the nation's leaders in wins since the start of the 2014-15 season and the breakdown of Indiana schools over the same span.

Valpo in the Valley

- A new era begins this year for Valpo men's basketball and the athletics department and University as a whole, as the 2017-18 year is Valpo's first as a member of the Missouri Valley Conference.
- The Valley is renowned for its men's basketball success on the national stage. Since the year 2000, The Valley has earned 33 bids to the NCAA Tournament 18 automatic bids and 15 at-large berths and has posted 27 tournament victories.
- Since 2010, 12 MVC programs in the NCAA Tournament have combined for 16 victories.
- The Crusaders are looking to carry over the success they've had in the past two-plus decades into The Valley.
- Over its last 13 years as a member of the Mid-Continent Conference (1994-2007), Valpo claimed nine regular season and eight tournament championships.
- Then, in a decade as a Horizon League member, the Crusaders won five regular season and two tournament titles.

| INDIANA DIVISION I PR | ROGRAMS BY WINS |
|-----------------------|-----------------|
| SINCE START OF 2 | 014-15 SEASON |
| Valparaiso | 90 |
| Notre Dame | 89 |
| Purdue | 82 |
| Butler | 76 |
| Evansville | 71 |
| Indiana | 70 |
| Fort Wayne | 66 |
| Ball State | 53 |
| Indiana State | 44 |
| IUPUI | 39 |

What's Back

- Six letterwinners return from last year's 24-win squad, including one full-time starter in Tevonn Walker and a trio of part-time starters in Derrik Smits, Micah Bradford and Jaume Sorolla.
- In all, the Crusaders return 50.2% of minutes played, 46.3% of rebounding and 40.7% of scoring from last year's team.

What's New

- Six players have taken the floor for the first time for the Crusaders this year.
- A pair of high-major transfers are eligible after sitting out last season due to NCAA transfer regulations. Joe Burton (Oklahoma State) has two seasons of eligibility remaining, while Bakari Evelyn (Nebraska) is entering his sophomore season of eligibility.
- A third transfer joins the Crusaders with three years remaining as well, as Markus Golder comes to Valpo from North Idaho College.
- The three transfers are joined by three true freshmen Indiana H.S. products Mileek McMillan and Parker Hazen, and German import Marten Linssen.

The International Flavor

- This year's squad continues the international pipeline that Valpo has cultivated over the past two decades.
- The Crusaders boast four international players on this year's roster from three different countries.
- Represented are Canada (Joseph and Walker), Spain (Sorolla) and Germany (Linssen).
- Over the past 21 years, the Crusaders have welcomed 33 international players from 19 different countries.

Crusaders Sign Javon Freeman-Liberty

- One of the top prospects in the Class of 2018 in the state of Illinois, Javon Freeman-Liberty signed a National Letter of Intent during the early signing period and will join Valpo as a freshman for the 2018-19 season.
- Freeman-Liberty helped lead Whitney Young H.S. to the Illinois Class 4A state title last year as a junior, averaging 13.6 points, 5.2 rebounds and 2.1 assists per game.
- The 6'4" Chicago native is a consensus top-10 prospect in his class in Illinois and is ranked fifth overall in the state and 37th nationally among shooting guards by ESPN. He played his AAU basketball last summer for Meanstreets.





Contact: AARON LEAVITT Aaron.Leavitt@valpo.edu Office: 219.464.6953 Cell: 219.476.6680 www.valpoathletics.com Valpo Sports Media Relations Athletics-Recreation Center 1009 Union Street Valparaiso IN 46383

Non-Conference Success

- Valpo is looking to continue its recent string of successful non-conference campaigns.
- The Crusaders have entered conference play with at least 10 victories under their belt in four of the last five years.
- Valpo owns a 59-19 (.756) record in pre-league action over the last five seasons.

Tevonn Walker

- Walker narrowly missed a double-double, leading the Crusaders with 25 points and nine rebounds last time out in the win over Utah State.
- Walker was named to the All-Tournament Team at the Savannah Invitational.
- Walker led Valpo with 17 points in the win over Kent State and followed with 16 points and six rebounds in the victory against UNCW.
- Walker set a new career high with 26 points in the win over Samford, adding nine rebounds, a career-best five assists and three steals.
- Walker scored 18 of his game-high 22 points in the first half in the win at SIUE while also picking up four steals.
- Walker tallied a game-high 18 points and four steals in the win over Trinity Christian, surpassing the 1,000-point milestone for his career with his first basket.
- Walker is the Crusaders' leading returning scorer, as he averaged 11.9 points and 5.6 rebounds last season as a junior.
- Walker was named to the Horizon League All-Defensive Team last year.
- Walker scored in double figures 19 times in 2016-17, including five 20+ point games.
- Walker declared for the 2017 NBA Draft on April 13 and later withdrew his name from consideration on May 3.

Max Joseph

- Joseph picked up six points and six rebounds last time out in the win over Utah State.
- Joseph tallied four points and four rebounds in the win over UNCW.
- Joseph finished with six points, five rebounds and a career-high six assists in the win over Samford.
- Joseph needed just four field goal attempts (3-4 FG; 4-5 FT) to score 10 points in the season-opening win over North Park.
- Joseph played in 32 games for the Crusaders last year as a junior, starting three times.
- Joseph averaged 5.7 points and 2.9 rebounds per game while playing an average of 22 minutes per contest.
- Joseph recorded 1.1 steals/game within Horizon League play, good for 12th in the league.

Joe Burton

- Burton knocked down a key 3-pointer in the final 30 seconds in Valpo's win over Kent State, finishing with five points and five rebounds.
- Burton hit all five of his two-point attempts and 7-of-8 overall for 16 points against Samford.
- Burton scored a game-high 18 points in the win over SE LA, hitting 8-of-11 from the floor including all six of his two-point attempts.
- Burton debuted for the Crusaders at SIUE with seven points and three boards.
- Burton is eligible for the first time for the Crusaders this year after sitting out last year following his transfer from Oklahoma State.
- Burton appeared in 30 games in his sophomore year at OSU in 2015-16, averaging nearly five points per game and hitting nearly 40% of his 3-point attempts.
- Burton was an All-State Class 5A selection as a high school senior at Atascocita [Texas] H.S.

Micah Bradford

- Bradford scored eight points apiece in three consecutive games against SIUE, Southeastern Louisiana and Samford.
- Bradford led all players and set a new career high with 20 points (8-12 FG) in the season-opening victory over North Park.
- Bradford appeared in all 33 games for the Crusaders as a freshman, averaging 4.0 points in 14 minutes per game.

- Bradford started 11 consecutive Horizon League contests for Valpo Jan. 12-Feb. 17, a stretch during which the Crusaders went 9-2.

John Kiser

- Kiser finished with three points and four rebounds in the victory over UNCW.
- Kiser tallied five points and six rebounds in the win over Samford.
- Kiser narrowly missed a double-double against Trinity Christian, setting new career highs with nine points and nine rebounds.
- Kiser matched his then-career best in the season opener against North Park, scoring eight points off the bench while adding four rebounds.
- Kiser, a walk-on last year as a freshman, received a scholarship prior to this season.
- Kiser saw action in 25 games in his first season with the Crusaders, finishing the year with 45 points and 53 rebounds.
- Kiser played an average of 9.8 minutes/game, a mark which increased to 15.4 minutes/game over the season's final 10 games.

Derrik Smits

- Smits finished with five points each in the victories in Savannah over Kent State and UNCW.
- Smits went 6-for-6 from the floor, setting a new career high with six made field goals, and finished with 12 points and six rebounds versus SE LA.
- Smits was a perfect 5-of-5 from the field for 10 points and set a new career high with eight rebounds in the win over Trinity Christian.
- Smits set a new career best in the win over North Park in the season opener with 14 points.
- Smits appeared in all 33 games for the Crusaders during his first season of action, starting 15 consecutive games Dec. 28-Feb. 17.
- Smits averaged 3.4 points and 2.2 rebounds per game in 12.8 minutes per game of play.

Jaume Sorolla

- Sorolla set a new career high with 16 points (5-6 FG; 6-7 FT) and also grabbed eight boards last time out in the win over Utah State.
- Sorolla tallied eight points and tied for team-high honors with eight rebounds in the win over UNCW.
- Sorolla made his season debut at SIUE with eight points on 4-of-6 shooting.
- Sorolla played in 32 games for the Crusaders during his freshman season, starting on nine occasions.
- Sorolla scored in double figures five times and grabbed at least 10 rebounds twice.
- Sorolla stepped up his game within Horizon League play, averaging 6.9 points and 4.9 rebounds per game on 54.8% shooting.

Bakari Evelyn

- Evelyn tallied 10 points and four assists last time out in the win over Utah State.
- Evelyn was named co-MVP of the Savannah Invitational.
- Evelyn recorded 13 points and six assists in the victory over Kent State, and then smashed his career high with 30 points (8-11 FG; 3-4 3PT; 11-12 FT) in the win over UNCW, while also grabbing eight rebounds.
- Evelyn finished with 14 points for the second straight game versus SE LA.
- Evelyn tallied 14 points and seven assists in the win at SIUE the first Crusader to reach those marks in the same game since 2010.
- Evelyn is eligible for the first time for the Crusaders this year after sitting out last year following his transfer from Nebraska.
- Evelyn appeared in 18 games as a freshman for the Cornhuskers.
- Evelyn played as a high school senior for Hillcrest (Ariz.) Academy, averaging 25.4 points, 5.3 rebounds and 4.3 assists per game.

Markus Golder

- Golder hit 5-of-7 from the field in a 15-point effort in the victory over Kent State.
- Golder finished with 11 points and six rebounds in the win over Samford.
- Golder posted 10 points and five rebounds in the win at SIUE, becoming the first Crusader since 2009 to open his Valpo career with three straight double-figure games.
- Golder scored 17 points on 6-of-9 shooting and added four rebounds, three assists and three blocks in the victory over Trinity Christian.
- Golder debuted for the Crusaders with a 12-point, 10-rebound double-double in





Contact: AARON LEAVITT Aaron.Leavitt@valpo.edu

Office: 219.464.6953 Cell: 219.476.6680 www.valpoathletics.com

Valpo Sports Media Relations Athletics-Recreation Center 1009 Union Street Valparaiso IN 46383

the win over North Park.

- Golder comes to Valpo with three seasons of eligibility after playing last season at North Idaho College.
- -Golder averaged 18.9 points per game on 55%/39%/81% shooting last season for NIC and also recorded 6.6 rebounds per game.
 -Golder helped lead NIC to a 25-5 record, including a 13-3 mark in Northwest Athletic Conference play, and a regional title.

- Hazen knocked down both of his field goal attempts in the win over Kent State.
- Hazen scored eight points in the victory over Trinity Christian.
- Hazen was ranked seventh in his class in the state of Indiana by ESPN.
- Hazen was named an Indiana Junior All-Star following his stellar 2015-16 season for Columbia City.

- After playing just nine minutes combined over the previous three games, Linssen played a key 21 minutes off the bench in the win over Kent State, going 5-of-5 from the floor for 12 points and seven rebounds.
 Linssen pulled down 14 rebounds over his first three games as a Crusader.
- Linssen most recently played for Bayer Giants Leverkusen, splitting time between their Pro B squad and their NBBL youth team.
- Linssen was a member of the 2017 NBBL All-Star Team, averaging 12.8 points and 8.9 rebounds per game.
 Linssen was a member of the u18 German national team at the 2016 u18 European Championships, joining a
- talented frontcourt to help Germany place fourth.

Mileek McMillan

- McMillan scored all seven of his points in the second half and came up with a key block versus Samford.
- McMillan posted five points and three rebounds in the win over Trinity Christian.
- McMillan was a key contributor to Merrillville's success as a junior, averaging nearly seven rebounds per game for the Pirates as they finished the year with a 22-2 record.
- McMillan stood out at the Indiana Top 80 camp last October, being named the camp's Mr. Defender.

Rvan Fazekas

- Fazekas is a transfer from Providence who will sit out this season and have two years of eligibility remaining.
- Fazekas appeared in 58 games in his two years with the Friars, making 19 starts.
 Fazekas was named an Indiana All-Star following his senior year at Marquette Catholic H.S., as well as a Indiana Junior All-Star after junior campaign.

Steven Helm

- Helm is a transfer from Carroll College who will sit out this season and have three years of eligibility remaining.
- Helm averaged 6.3 points per game in 17.8 minutes per game as a freshman for Carroll in 2016-17
- Helm led the state in free throw shooting as a senior at Valparaiso H.S. and averaged a team-high 16.1 ppg.

Superlatives

Double-Digit Scoring:

Valpo - 25.

(Walker-6; Evelyn-5; Golder-5; Smits-3; Burton-2; Bradford-1; Joseph-1;

Linssen-1; Sorolla-1)

Opponents - 18.

Double-Digit Rebounding:

Valpo - 1.

(Golder-1)

Opponents - 2.

Double Doubles:

Valpo - 1.

(Golder-1)

Opponents - 1.

Dunks:

Valpo - 26.

(Golder-9; Burton-3; Hazen-3; Smits-3; Walker-3; Kiser-2; McMillan-2;

Sorolla-1)

Opponents - 5.

| | | Valpo V | When | | |
|--|-------|---------------|---|---------|---------------|
| 20 | 17-18 | Under Lottich | | 2017-18 | Under Lottich |
| Playing at home | 5-0 | 20-2 | Outrebounding opponents | 7-0 | 29-2 |
| Playing on the road | 1-0 | 8-6 | Outrebounded by opponents | 1-0 | 3-6 |
| Playing at a neutral site | 2-0 | 4-1 | | | |
| , , | | | Outscoring opponents | 8-0 | 32-0 |
| Playing at night (5 p.m. or later local) | 7-0 | 24-7 | Outscored by opponents | 0-0 | 0-9 |
| Playing during the day (noon-4:59 p.m.) | 1-0 | 8-2 | Better FG% than opponents | 8-0 | 28-3 |
| Playing during the morning (before noon) | 0-0 | 0-0 | Worse FG% than opponents | 0-0 | 4-6 |
| i my mg daring the morning (cerere noon) | | | worse 1 0 % than opponents | 0-0 | 4-0 |
| Leading at halftime | 7-0 | 26-0 | Better FT% than opponents | 6-0 | 23-4 |
| Tied at halftime | 1-0 | 1-0 | Worse FT% than opponents | 2-0 | 9-5 |
| Trailing at halftime | 0-0 | 5-9 | ** | | |
| Playing overtime | 0-0 | 0-1 | Fewer turnovers than opponents | 5-0 | 16-4 |
| raying overtime | 0 0 | 0 1 | More turnovers than opponents | 2-0 | 15-5 |
| Playing in November | 8-0 | 15-1 | Scoring 80 or more points | 5-0 | 16-1 |
| Playing in December | 0-0 | 4-2 | Scoring 80 or more points Scoring 70-79 points | 3-0 | 12-2 |
| Playing in January | 0-0 | 7-1 | Scoring 60-69 points | 0-0 | 4-3 |
| Playing in February | 0-0 | 6-3 | Scoring less than 60 points | 0-0 | 0-3 |
| Playing in March | 0-0 | 0-2 | | | |
| | | | Opponents score 80 or more points | 0-0 | 2-6 |
| Playing on Sunday | 1-0 | 6-1 | Opponents score 70-79 points | 1-0 | 7-2 |
| Playing on Monday | 1-0 | 4-0 | Opponents score 60-69 points | 4-0 | 13-0 |
| Playing on Tuesday | 2-0 | 4-1 | Opponents score less than 60 points | 3-0 | 10-1 |
| Playing on Wednesday | 1-0 | 3-1 | Game decided by 5 points or less | 0-0 | 3-2 |
| Playing on Thursday | 0-0 | 3-2 | Game decided by 6-10 points | 3-0 | 10-1 |
| Playing on Friday | 2-0 | 6-2 | Game decided by 11-15 points | 0-0 | 5-2 |
| Playing on Saturday | 1-0 | 6-2 | Game decided by more than 15 points | | 14-4 |
| Tiaying on Saturday | 1-0 | 0-2 | | - | |





Contact: AARON LEAVITT Aaron.Leavitt@valpo.edu

Office: 219.464.6953 Cell: 219.476.6680 www.valpoathletics.com

Valpo Sports Media Relations Athletics-Recreation Center 1009 Union Street Valparaiso IN 46383

2017-18 Valparaiso Men's Basketball Roster

| # | Name | Pos. | Ht. | Wt. | Yr. | Hometown/High School [Prev. School] |
|----|-----------------------|------|-----|-----|-------|--|
| 0 | Parker Hazen | F | 6-7 | 210 | Fr. | Columbia City, Ind./Columbia City |
| 1 | Micah Bradford | G | 6-2 | 155 | So. | Bourbonnais, Ill./Bradley-Bourbonnais |
| 2 | Tevonn Walker | G | 6-2 | 210 | Sr. | Montreal, Quebec/Vanier College |
| 3 | Max Joseph | G | 6-2 | 210 | Sr. | Montreal, Quebec/Vanier College |
| 4 | Bakari Evelyn | G | 6-2 | 180 | R-So. | Detroit, Mich./Hillcrest [Ariz.] Academy/Southfield Christian [Nebraska] |
| 5 | Markus Golder | G/F | 6-6 | 195 | R-So. | Portland, Ore./Clackamas [North Idaho] |
| 10 | Joe Burton | G/F | 6-6 | 210 | R-Jr. | Porter, Texas/Atascocita [Oklahoma State] |
| 12 | Marten Linssen | F | 6-8 | 240 | Fr. | Dusseldorf, Germany/Schloss-Gymnasium Benrath |
| 14 | Jaume Sorolla | C | 7-0 | 245 | So. | Tortosa, Spain/Sunrise Christian [Kan.] Academy |
| 15 | Steven Helm | G | 6-2 | 180 | So.* | Valparaiso, Ind./Valparaiso [Carroll] |
| 21 | Derrik Smits | C | 7-2 | 240 | R-So. | Zionsville, Ind./Zionsville |
| 23 | Mileek McMillan | F | 6-8 | 220 | Fr. | Merrillville, Ind./Merrillville |
| 33 | John Kiser | G/F | 6-5 | 205 | So. | Noblesville, Ind./Noblesville |
| 35 | Ryan Fazekas | G/F | 6-8 | 215 | Jr.* | Chesterton, Ind./Marquette Catholic [Providence] |

^{* -} indicates player must sit out the 2017-18 season due to NCAA transfer regulations

Coaching Staff

Head Coach: Matt Lottich (Stanford, 2004) – 2nd season Associate Head Coach: Luke Gore – 16th season Assistant Coaches: **David Ragland** – 2nd season; **Emanuel Dildy** – 1st season

Director of Basketball Operations: **Joel Zimba** – 2nd season Strength and Conditioning Coach: **Derek Bol** - 6th season

Pronunciation Guide

Bakari Evelyn - buh-KAR- ee EE-vuh- lynn John Kiser - KY-zer Marten Linssen – LYNN-sen Matt Lottich - lot-ICK

Mileek McMillan - muh-LEEK

Jaume Sorolla - HAO-may [or goes by Jay] suh-ROY- uh **Tevonn Walker -** tuh-VONN (First syllable sounds like the Le in LeBron)

Among the Missouri Valley Conference Leaders

| Indi | vidual Leaders (amo | ong top 5) | |
|--------------------|---------------------|------------|-------|
| Bakari Evelyn | Free Throw Pct. | 5th | .824 |
| Bakari Evelyn | Asst./TO Ratio | 5th | 1.76 |
| Derrik Smits | Field Goal Pct. | 1st | .727 |
| Tevonn Walker | Steals | 2nd | 2.3 |
| Tevonn Walker | Scoring | 4th | 17.3 |
| | | | |
| Te | am Leaders (amon | g top 3) | |
| Scoring Margin | 1st | +23.0 | |
| Field Goal Pct. | 1st | .343 | |
| Rebounding Offense | | 1st | 42.8 |
| Rebounding Ma | 1st | +10.8 | |
| Steals | t-1st | 8.0 | |
| Turnover Margi | n | 1st | +3.38 |
| Scoring Offense | Scoring Offense | | |
| Field Goal Pct. | 2nd | .489 | |
| 3-Point Pct. Def | 2nd | .250 | |
| Rebounding De | t-2nd | 32.0 | |
| Scoring Defense | e | 3rd | 60.0 |

Valpo Versus Purdue

All-time series: Purdue leads 14-2 (including one forfeit) At Valpo: Purdue leads 4-1 At Purdue: Purdue leads 9-1 (including one forfeit) At neutral site: Purdue leads 1-0 Current streak: Purdue W8 Current streak at Purdue: Purdue W4

LAST TEN MEETINGS

| EIST TEN MEETINGS | | | | | |
|-----------------------------------|----------------------|-----|-------|--|--|
| Date | Site | W/L | Score | | |
| Dec. 7, 2010 | Valparaiso, Ind. | L | 76-58 | | |
| Dec. 9, 2009 | West Lafayette, Ind. | L | 86-62 | | |
| Dec. 28, 2008 | West Lafayette, Ind. | L | 59-45 | | |
| Dec. 28, 2002 | West Lafayette, Ind. | L | 87-55 | | |
| Nov. 16, 2001 | Valparaiso, Ind. | L | 73-69 | | |
| Dec. 16, 2000 | Indianapolis, Ind. | L | 73-46 | | |
| Dec. 11, 1998 | West Lafayette, Ind. | L | 78-70 | | |
| Nov. 17, 1997 | Valparaiso, Ind. | L | 73-56 | | |
| Dec. 21, 1995 | West Lafayette, Ind. | L* | 74-53 | | |
| * - Game later forfeited to Valpo | | | | | |
| Dec. 3, 1970 | West Lafayette, Ind. | L | 80-61 | | |



2017-18

Valparaiso University Men's Basketball

Contact: AARON LEAVITT Aaron.Leavitt@valpo.edu Office: 219.464.6953 Cell: 219.476.6680 www.valpoathletics.com Valpo Sports Media Relations Athletics-Recreation Center 1009 Union Street Valparaiso IN 46383



Matt Lottich

Head Coach 2nd Season * Stanford, 2004 32-9 Overall and at Valpo

Matt Lottich continued the Valparaiso University men's basketball program's run of success in his first season as head coach of the Crusaders, and is poised to keep the program at a high level as he enters his second season in charge in 2017-2018.

In his first season at the helm of the Crusader men's basketball program, Lottich guided Valpo to its fifth Horizon League regular season championship in the last six years as he led the Crusaders to 24 wins and

an at-large berth into the NIT. Lottich's inaugural season as head coach was highlighted by a home win over a nationally-ranked Rhode Island squad, as well as neutral-site wins over Alabama and BYU to capture the MGM Grand Main Event.

Lottich coached the Horizon League Player of the Year and an NABC Third Team All-American in Alec Peters, guiding the senior as he closed out one of the top careers in program history. Peters enjoyed his finest season as a senior, ranking among the top-20 in the nation in both scoring and rebounding and breaking five of Valpo's career records.

Lottich was hired as the 22nd head coach in the history of the Valpo men's basketball program in April of 2016. Lottich, who had served the previous three seasons as an assistant coach on the Crusaders' staff, became just the program's fifth head coach in the last 36 years.

Lottich arrived at Valparaiso University in summer 2013 and helped guide the Crusaders to 78 victories over his three seasons as an assistant. Valpo won two Horizon League regular season championships and one league tournament title over those three years.

The Crusaders recorded the top two victory totals in program history over Lottich's final two years as an assistant. Valpo broke the previous school record for wins in a season during the 2014-2015 campaign, winning 28 games and earning a berth in the NCAA Tournament. Then, the 2015-2016 season saw Valpo win a program-record 30 games and advance to the NIT championship game at Madison Square Garden.

Lottich brings nearly a decade of professional playing experience to the head coaching position at Valparaiso University. Lottich spent eight years playing professionally in Japan for the Oita Heat Devils and the Osaka Evessa, earning All-Star recognition four times. He also played one season in Germany in the Bundesliga for the Dusseldorf Giants, played one season in New Zealand in the NBL for the Harbor Heat and was a member of the New Jersey Nets' summer league team in 2004.

Lottich played collegiately at Stanford University from 2000 through 2004. As a senior in 2003-2004, he helped lead the Cardinal to the Pac-10 title while earning NABC All-Star plaudits, awarded to the top-15 seniors in college basketball. He was also a member of the Wooden Award midseason watch list and was an Honorable Mention All Pac-10 selection as a senior. Lottich was also a member of the program's conference championship squad as a freshman in 2000-2001 and still ranks among Stanford's single-season and career leaders in 3-pointers made.

Off the court, Lottich came to Valpo from the National Collegiate Scouting Association, where he started in January 2013. Lottich ascended to the position of head scout during his time with the NCSA, which helps high school athletes navigate the world of college recruiting. Lottich also co-founded the TEAM Life Skills basketball camp in 2004 and spent nine years managing and developing the camp.

Lottich played his prep basketball at New Trier [Ill.] H.S., where he was named the Chicago Tribune Athlete of the Year in 2000 and holds the distinction of being the program's all-time leading scorer. Lottich graduated from Stanford University in 2004 and currently resides in Valparaiso with his wife, Kylan, and their four children: Grace, Matthan, Christian and Landon.



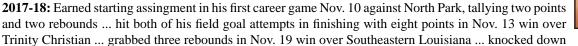


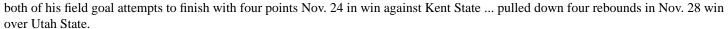
Contact: AARON LEAVITT Aaron.Leavitt@valpo.edu Office: 219.464.6953 Cell: 219.476.6680 www.valpoathletics.com

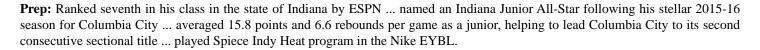
Valpo Sports Media Relations Athletics-Recreation Center 1009 Union Street Valparaiso IN 46383

#0 Parker Hazen

Forward * 6'7" * 210 lbs. * Freshman Columbia City, Ind. Columbia City H.S.







Personal: Son of Dave and Kathleen Hazen ... major is exercise science.

| | J | 80 | | |
|---|---|-----|---|---|
| 6 | | Cal | 3 | |
| | | 0 | 9 | |
| | | V | | |
| | | | | 1 |
| | - | | V | |

| 2017-18 SEASON HIGHS | | | | |
|----------------------|---------------------------------|--|--|--|
| Points | 8, Trinity Christian (11/13/17) | | | |
| Rebounds | 4, Utah St. (11/28/17) | | | |
| Assists | 1, four times (M.R. 11/28/17) | | | |
| Steals | | | | |
| Blocks | | | | |
| FG Made | 2, twice (M.R. 11/24/17) | | | |
| 3PT Made | | | | |
| FT Made | 4, Trinity Christian (11/13/17) | | | |

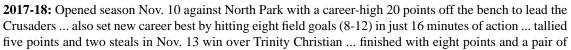


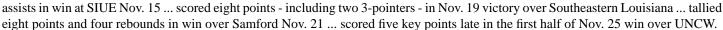



Contact: AARON LEAVITT Aaron.Leavitt@valpo.edu Office: 219.464.6953 Cell: 219.476.6680 www.valpoathletics.com Valpo Sports Media Relations Athletics-Recreation Center 1009 Union Street Valparaiso IN 46383

#1 Micah Bradford

Guard * 6'2" * 155 lbs. * Sophomore Bourbonnais, III. Bradley-Bourbonnais H.S.







2016-17: Appeared in all 33 games for the Crusaders as a freshman, starting on 11 occasions ... averaged 4.0 points in 14 minutes per game ... scored in double figures three times ... started 11 consecutive Horizon League contests for Valpo Jan. 12-Feb. 17, a stretch during which the Crusaders went 9-2 ... opened career with seven points in 14 minutes of run Nov. 11 versus Southern Utah ... tallied 12 points in Nov. 14 win over Coppin State, including a 4-for-4 effort from the foul line ... also grabbed a season-high five rebounds in the win over the Eagles, a mark he would match Feb. 2 at Milwaukee ... scored eight points apiece in wins over Indiana State (Dec. 17) and Chicago State (Dec. 28) ... made first career start at Youngstown State Jan. 12 ... poured in 11 points in Jan. 16 victory over Green Bay ... knocked down a trio of 3-pointers in win against Northern Kentucky Jan. 29 ... scored season-high 14 points in Feb. 2 victory at Milwaukee, going 5-of-8 from the field - including 3-for-4 from 3-point range - in a season-high 32 minutes of action ... handed out season-best four assists and tallied a pair of steals in Feb. 19 win at Detroit Mercy, as well as recording his first career dunk ... came up with highlight reel play against the Titans as well, hitting a 65-footer that didn't count at halftime buzzer as it ricocheted off of the shot clock before falling through the basket.

Prep: A four-year letterwinner for the Boilermakers ... All-Area choice as a senior, averaged 19.2 points, 5.2 rebounds, 3.9 assists and 3 steals per game ... two-time All-Conference selection ... averaged 21 points per game as a junior ... ranked among the top-20 prospects in the Illinois Class of 2016 ... finished career as Bradley-Bourbonnais' all-time leading scorer.

Personal: Son of Barry and Aisha Bradford ... undecided upon major.

| | CAREER HIGHS |
|-----------------|-------------------------------|
| Points | 20, North Park (11/10/17) |
| Rebounds | 5, twice (M.R. 2/2/17) |
| Assists | 4, at Detroit Mercy (2/19/17) |
| Steals | 2, twice (M.R. 11/13/17) |
| Blocks | |
| FG Made | 8, North Park (11/10/17) |
| 3PT Made | 3, twice (M.R. 2/2/17) |
| FT Made | 4, Coppin St. (11/14/16) |

| 2017-18 SEASON HIGHS | | | | |
|----------------------|---------------------------------|--|--|--|
| Points | 20, North Park (11/10/17) | | | |
| Rebounds | 4, Samford (11/21/17) | | | |
| Assists | 2, twice (M.R. 11/15/17) | | | |
| Steals | 2, Trinity Christian (11/13/17) | | | |
| Blocks | | | | |
| FG Made | 8, North Park (11/10/17) | | | |
| 3PT Made | 2, three times (M.R. 11/21/17) | | | |
| FT Made | 3, at SIUE (11/15/17) | | | |

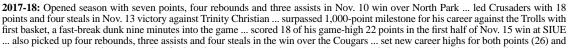


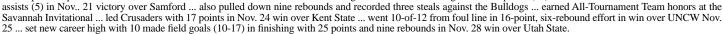


Contact: AARON LEAVITT Aaron.Leavitt@valpo.edu Office: 219.464.6953 Cell: 219.476.6680 www.valpoathletics.com Valpo Sports Media Relations Athletics-Recreation Center 1009 Union Street Valparaiso IN 46383

#2 Tevonn Walker

Guard * 6'2" * 210 lbs. * Senior Montreal, Quebec, Canada Vanier College







2016-17: Started all 31 games he appeared in for the Crusaders as a junior ... named to the Horizon League All-Defensive Team ... averaged 11.9 points and 5.6 rebounds per game in 28.7 minutes per game of action ... ranked third on the team in scoring, second in rebounding and second in steals (41) ... ranked fifth in the Horizon League in steals, 12th in free throw percentage (.800) and 14th in rebounding ... moved up to third, sixth and 11th, respectively, in those three categories in league-only action ... scored in double figures 19 times on the year, including five efforts of at least 20 points ... scored 12 points and tied for team-high honors with six rebounds Nov. 17 at #4/4 Oregon ... knocked down four 3-pointers in 21-point effort in Dec. 10 win at Missouri State ... enjoyed a nearly perfect game to open Horizon League play Dec. 30 in a win at UIC, going 8-of-9 from the floor (2-2 3PT) and 5-of-5 from the foul line for a team-best 23 points ... scored 17 of his points in the win over the Flames in the second half ... registered double-double with 21 points and 10 rebounds in Jan. 8 victory over Detroit Mercy ... set a new career best with 12 free throws made (12-14) against the Titans and also recorded a career-high five steals ... tallied 14 points and a team-high nine rebounds in Jan. 14 win at Cleveland State, going 10-of-10 from the foul line ... recorded double-double with 13 points and 10 rebounds Jan. 16 in win over Green Bay ... ripped down 11 rebounds in victory over Northern Kentucky Jan. 29 ... registered another double-double with 11 points and a team-best 11 rebounds Feb. 19 in win at Detroit Mercy ... came up with 17 points and four steals in regular season-clinching victory at Wright State Feb. 24 ... closed regular season with a career-high 25 points at Northern Kentucky Feb. 26, including four 3-pointers ... also matched career high against the Norse with four assists and tallied three steals ... matched career high with a team-best 25 points in NIT game at Illinois Mar. 14, going 9-o

2015-16: Played in 31 games during his sophomore campaign, starting on 26 occasions ... averaged 8.8 points and 3.4 rebounds per game ... tallied 50 assists on the season, third-most on the team ... scored in double figures on 13 occasions ... led Valpo in scoring four times ... paced Crusaders with 17 points in rout of Iona Nov. 15, going 5-of-8 from the field and a perfect 6-of-6 from the foul line ... knocked down 6-of-11 from the floor in 12-point, five-rebound effort in nationally-televised win at Rhode Island Nov. 17 ... led Valpo with 14 points at #25 Oregon Nov. 22 ... tied for team-high honors two nights later in win at Oregon State, finishing with 15 points ... after missing nearly a month due to injury, returned to lineup Dec. 19 in win over Missouri State with 18 points on 7-of-13 shooting and six rebounds ... set new career best with five assists and also pulled down six rebounds in Horizon League opener Jan. 2 versus UIC ... poured in a career-high 24 points to lead the Crusaders to win at Oakland Jan. 8 ... knocked down career-best six 3-pointers (6-of-8) against the Golden Grizzlies and also grabbed seven rebounds ... followed two days later with 21-point effort at Detroit, including an 8-of-10 mark from the foul line ... grabbed season-high nine rebounds in just 18 minutes of play in Jan. 18 win at Youngstown State ... scored 13 points at Quicken Loans Arena in win over Cleveland State Feb. 16 ... missed Horizon League Championship semifinal and opening round of NIT due to injury suffered in regular season finale ... returned to lineup in second-round NIT matchup with Florida State.

2014-15: Appeared in all 34 games in his freshman season at Valpo, making 33 starts ... named to the Horizon League All-Freshman Team ... averaged 10.3 points and 3.4 rebounds per game ... ranked third on the team in scoring and led the Crusaders with 37 steals ... finished the season 14th in the league in steals, 15th in free throw percentage and 20th in scoring ... scored in double figures 19 times ... led Valpo in scoring three times and in assists on seven occasions ... opened career with 16-point effort in win over East Tennessee State Nov. 14, going 8-of-8 from the free throw line ... posted season-high four steals Nov. 21 against Arkansas-Pine Bluff, a mark he matched Feb. 15 at Milwaukee ... scored 16 points in just 17 minutes of action in win over Maine Nov. 23 ... recorded season-best four assists in back-to-back games Dec. 20 at IPFW and Dec. 21 versus Goshen ... poured in season-high 22 points at Oakland in Horizon League opener Jan. 2, going 8-of-13 from the field ... named Horizon League Freshman of the Week Jan. 5 ... pulled down a Valpo season-best 13 rebounds at Oakland in Horizon League opener Jan. 23 ... scored in double figures in six consecutive games Jan. 26-Feb. 15 ... scored 19 points in league win over Detroit Feb. 4 ... led Valpo with 20 points in home win over Green Bay Feb. 13 ... capped streak of six straight games in double figures Feb. 15 at Milwaukee with 12 points and six rebounds ... two of his points against the Panthers came on a fast-break dunk over Milwaukee's 6'10" JJ Panoske, a play which ranked #9 on SportsCenter's Top 10 Plays of the Day ... named league Freshman of the Week for a second time Feb. 16, as well as the Lou Henson Award National Player of the Week ... closed the regular season by scoring 11 points, hitting all four of his field goal attempts in regular season title-clinching win at Cleveland State Feb. 27 ... matched season high with three 3-pointers in the NCAA Tournament against Maryland Mar. 20, finishing with 14 points.

Prep: Most recently played for Vanier College ... one of just ten players named to the CCAA All-Canadian Team in 2013-14 ... ranked eighth in his class by Hoopstars Canada and tenth by North Pole Hoops ... named RSEQ Player of the Year as a senior and repeated as a member of the RSEQ First Team All-Star squad ... teamed up with fellow Crusader Max Joseph to lead 2013-14 Cheetahs to a 16-2 record in the regular season and the RSEQ league championship ... Vanier went on to win Provincial Cham-

| CAREER HIGHS |
|-------------------------------|
| 26, Samford (11/21/17) |
| 13, at Green Bay (1/23/15) |
| 5, Samford (11/21/17) |
| 5, Detroit Mercy (1/8/17) |
| 1, seven times (M.R. 1/27/17) |
| 10, Utah St. (11/28/17) |
| 6, at Oakland (1/8/16) |
| 12, Detroit Mercy (1/8/17) |
| |

pionship as well and advanced to bronze medal match at CCAA National Championship ... led the league and ranked 14th nationally, averaging 20.8 points per game ... also played football, where he was an All-League running back ... played AAU for Brookwood Elite (2012-2013) and Red Rush (2009-2011).

Personal: Tevonn is the son of Alicea Walker ... major is marketing with a computer science minor.

| 2017-18 SEASON HIGHS | |
|----------------------|--------------------------|
| Points | 26, Samford (11/21/17) |
| Rebounds | 9, twice (M.R. 11/28/17) |
| Assists | 5, Samford (11/21/17) |
| Steals | 4, twice (M.R. 11/15/17) |
| Blocks | |
| FG Made | 10, Utah St. (11/28/17) |
| 3PT Made | 3, twice (M.R. 11/21/17) |
| FT Made | 10, vs. UNCW (11/25/17) |





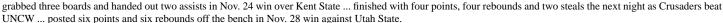
Contact: AARON LEAVITT Aaron.Leavitt@valpo.edu Office: 219.464.6953 Cell: 219.476.6680 www.valpoathletics.com

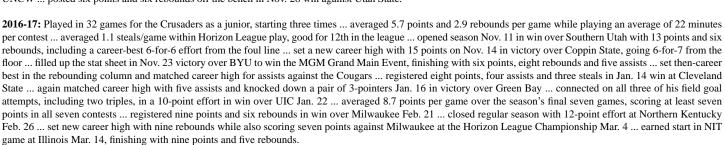
Valpo Sports Media Relations Athletics-Recreation Center 1009 Union Street Valparaiso IN 46383

#3 Max Joseph

Guard * 6'2" * 210 lbs. * Senior Montreal, Quebec, Canada Vanier College

2017-18: Went 3-of-4 from the field in scoring 10 points in season-opening win over North Park Nov. 10 ... tallied four points and five rebounds in win over Trinity Christian Nov. 13 ... scored five points and grabbed a team-best six rebounds Nov. 15 in win at SIUE ... pulled down four rebounds and handed out two assists Nov. 19 in win over Southeastern Louisiana ... filled stat sheet with six points, five rebounds and a career-best six assists while committing just one turnover in win over Samford Nov. 21 ... scored four points,





2015-16: Saw action in 24 games in his sophomore year at Valpo, averaging 7.4 minutes/game ... made first career start Nov. 18 agianst IU Kokomo ... set new career bests with five rebounds and five assists while also recording three steals in Nov. 15 rout of Iona ... surpassed career high for rebounds with seven versus IU Kokomo, while matching career best with five assists and scoring six points ... tied career high by scoring nine points in Nov. 19 win over Trinity Christian ... hit all four of his free throw attempts in the victory over the Trolls to set new career best ... scored two points and handed out two assists in Jan. 18 victory at Youngstown State ... grabbed two rebounds Jan. 28 against Cleveland State ... matched career high with four free throws in six-point effort against Youngstown State Jan. 30.

2014-15: Appeared in 28 games in his first season as a Crusader ... averaged 10.9 minutes per game off the bench ... debuted Nov. 14 against East Tennessee State with three points in 14 minutes ... played 22 minutes against IU South Bend Nov. 19, grabbing four rebounds and handing out three assists ... scored seven points, grabbed four rebounds and tallied four steals - the latter two season highs - in win over Trinity International Dec. 10 ... stepped up as the backup point guard following Keith Carter's injury, averaging 16.4 minutes per game in the 10 games Carter missed, nine of which were Valpo wins ... had assist-to-turnover ratio of better than 2-to-1, committing just nine turnovers in 164 minutes, during that stretch ... had season-best nine points in season-high 26 minutes of playing time in win over UIC Jan. 8, going a perfect 3-of-3 from the field, including two 3-pointers ... also grabbed three rebounds and dished out three assists against the Flames ... also had three assists Jan. 10 versus Cleveland State, Jan. 20 at Youngstown State and Jan. 31 at UIC ... went on Athletes in Action trip to Poland during summer of 2015.

Prep: Joined forces with fellow Crusader Tevonn Walker at Vanier College last year ... helped Cheetahs to a 16-2 record in the regular season and the RSEQ league championship ... Vanier went on to win Provincial Championship as well and advanced to bronze medal match at CCAA National Championship ... earned First Team All-Star honors at the national tournament ... a RSEQ Second Team All-Star ... averaged 10 points, 5.9 rebounds and 3.4 assists per game, the latter mark ranking fifth in the league ... led league in assist/turnover ratio and ranked second in free throw percentage (76.4%) ... won Provincial title as well in 2012 while at Ahuntsic and helped squad to fifth-place finish nationally ... previously played for the Parc Ex Knights ... ranked 22nd in his class nationally by North Pole Hoops ... played AAU basketball for Brookwood Elite.

| CAREER HIGHS | |
|-----------------|-------------------------------------|
| Points | 15, Coppin St. (11/14/16) |
| Rebounds | 9, vs. Milwaukee (3/4/17) |
| Assists | 6, Samford (11/21/17) |
| Steals | 4, Trinity International (12/10/14) |
| Blocks | 2, twice (M.R. 12/28/16) |
| FG Made | 6, Coppin St. (11/14/16) |
| 3PT Made | 2, five times (M.R. 2/26/17) |
| FT Made | 6, Southern Utah (11/11/16) |

Personal: Max is the son of Nadege Joseph ... major is international business.

| SEASON HIGHS |
|---------------------------|
| 10, North Park (11/10/17) |
| 6, twice (M.R. 11/28/17) |
| 6, Samford (11/21/17) |
| 2, twice (M.R. 11/25/17) |
| |
| 3, North Park (11/10/17) |
| |
| 4, North Park (11/10/17) |
| |



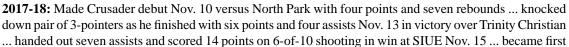


Contact: AARON LEAVITT Aaron.Leavitt@valpo.edu Office: 219.464.6953 Cell: 219.476.6680 www.valpoathletics.com

Valpo Sports Media Relations Athletics-Recreation Center 1009 Union Street Valparaiso IN 46383

#4 Bakari Evelyn

Guard * 6'2" * 180 lbs. * R-Sophomore Detroit, Mich./Hillcrest Academy/ Southfield Christian H.S. [Nebraska]





Crusader since November of 2010 to score at least 14 points and dish out at least seven assists in the same game ... followed with another 14-point effort in win over Southeastern Louisiana Nov. 19, dishing out four assists as well ... named co-MVP of Savannah Invitational following pair of standout efforts in Georgia ... finished with 13 points and six assists in Nov. 24 win over Kent State ... exploded for career-best game in tournament finale against UNCW the next night, hitting 8-of-11 from the floor - including three 3-pointers - and 11-of-12 from the foul line for a career-high 30 points ... also set a new career best with eight rebounds against the Seahawks ... tallied 10 points and four assists in win over Utah State Nov. 28.

2016-17: Sat out season due to NCAA transfer regulations ... retained three seasons of eligibility.

2015-16 (**Nebraska**): Appeared in 18 games as a freshman for the Cornhuskers ... scored 24 points and grabbed nine rebounds ... knocked down all eight of his free throw attempts ... scored season-best seven points in win over Mississippi Valley State ... scored four points and grabbed two rebounds in Big Ten victory over Rutgers.

Prep: Played as a senior for Hillcrest (Ariz.) Academy, averaging 25.4 points, 5.3 rebounds and 4.3 assists per game ... scored 30 or more points on three occasions ... spent first three seasons at Southfield (Mich.) Christian, helping team to 73-7 record and three consecutive Class D state titles ... averaged 17.4 points and 4.4 assists per game as a junior ... First Team All-State as a sophomore.

Personal: Son of Gerald Evelyn and Sandee Stone ... major is sports management, with a business minor.

| 2017-18 SEASON HIGHS | |
|----------------------|--------------------------------|
| Points | 30, vs. UNCW (11/25/17) |
| Rebounds | 8, vs. UNCW (11/25/17) |
| Assists | 7, at SIUE (11/15/17) |
| Steals | 2, three times (M.R. 11/24/17) |
| Blocks | 1. SE Louisiana (11/19/17) |
| FG Made | 8, vs. UNCW (11/25/17) |
| 3PT Made | 3, vs. UNCW (11/25/17) |
| FT Made | 11, vs. UNCW (11/25/17) |

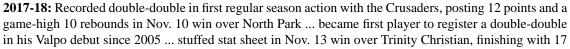





Contact: AARON LEAVITT Aaron.Leavitt@valpo.edu Office: 219.464.6953 Cell: 219.476.6680 www.valpoathletics.com Valpo Sports Media Relations Athletics-Recreation Center 1009 Union Street Valparaiso IN 46383

#5 Markus Golder

Guard/Forward * 6'6" * 195 lbs. * R-Sophomore Portland, Ore. Clackamas H.S. [North Idaho]





points - 15 of which came in the second half - four rebounds, three assists, three blocked shots and two steals ... chipped in 10 points and five rebounds in 18 minutes of action Nov. 15 in win at SIUE ... capped victory against the Cougars with emphatic two-handed slam on a fast-break alley oop in the final minute ... is the first Valpo player to debut for the Crusaders with double-figure scoring efforts in his first three games since 2009 ... scored eight points Nov. 19 in win over Southeastern Louisiana ... finished with 10 points and six rebounds - including five offensive - in Nov. 21 win over Samford ... went 5-of-7 from the field, including pair of 3-pointers, in 15-point effort in win versus Kent State Nov. 24.

North Idaho College: Led the team as he averaged 18.9 points per game on 55% shooting from the floor as a redshirt freshman in 2016-17 ... also hit at a 39% clip from 3-point range and 81% from the foul line ... registered 6.6 rebounds per game ... helped lead the way as North Idaho finished the season with a 25-5 record, including a 13-3 mark in Northwest Athletic Conference play, and earned the NWAC East Region title ... redshirted as a freshman in 2015-16.

Prep: A three-year letterwinner for the Cavaliers ... earned First Team All-State and All-League accolades as a senior, leading Clackamas in scoring and rebounding ... helped the Cavaliers to back-to-back appearances in the state playoffs.

Personal: Son of Jessicah Golder ... major is communication.

2017-18 SEASON HIGHS

Points 17, Trinity Christian (11/13/17) Rebounds 10, North Park (11/10/17) **Assists** 3, Trinity Christian (11/13/17) **Steals** 2, twice (M.R. 11/13/17) **Blocks** 3, Trinity Christian (11/13/17) FG Made 6, Trinity Christian (11/13/17) **3PT Made** 2, twice (M.R. 11/24/17) FT Made 4, twice (M.R. 11/13/17)



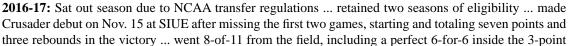


Contact: AARON LEAVITT Aaron.Leavitt@valpo.edu Office: 219.464.6953 Cell: 219.476.6680 www.valpoathletics.com

Valpo Sports Media Relations Athletics-Recreation Center 1009 Union Street Valparaiso IN 46383

#10 Joe Burton

Guard/Forward * 6'6" * 210 lbs. * R-Junior Porter, Texas Atascocita H.S. [Oklahoma State]





line, for a game-high 18 points in win over Southeastern Louisiana Nov. 19 ... also grabbed four rebounds and handed out three assists against the Lions ... again made all his two-point attempts, going 5-of-5 inside the arc and 7-of-8 overall, in 16-point, five-rebound effort in win over Samford Nov. 21 ... connected on 3-pointer with less than 30 seconds to go to help secure Nov. 24 win over Kent State ... also pulled down five rebounds against the Golden Flashes.

2015-16 (**Oklahoma State**): Saw action in 30 games off the bench as a sophomore for the Cowboys ... averaged 4.7 points and 1.4 rebounds per game ... shot 39.7% from 3-point range, fifth-best by a sophomore in program history ... scored in double figures four times, including a career-best 16 points versus West Virginia ... scored 13 points against Kansas State at the Big 12 Championship.

2014-15 (Oklahoma State): Appeared in nine games as a freshman ... averaged 1.7 points and 0.6 rebounds per game ... scored season-best six points in win over Northwestern Oklahoma ... finished with five points in win over North Texas.

Prep: Played for the Atascocita Eagles ... finalist for Guy V. Lewis Award as a senior, presented annually to the top player in the Houston area ... an All-State Class 5A selection as a senior ... appeared in the "Battle for the Gulf" All-Star Game for Team Texas and was a member of the Blue team for the 2014 TABC All-Star Game ... an All-Greater Houston First Team choice as a senior ... named district MVP after leading squad to a district championship ... helped team to regional final ... averaged 22.5 points and 7.8 rebounds per game senior year.

Personal: Son of Patrick and Denise Burton ... major is communication.

| Points | 18, SE Louisiana (11/19/17) |
|-----------------|-----------------------------|
| Rebounds | 5, twice (M.R. 11/24/17) |
| Assists | 3, SE Louisiana (11/19/17) |
| Steals | 1, vs. UNCW (11/25/17) |
| Blocks | 2, vs. Kent St. (11/24/17) |
| FG Made | 8, SE Louisiana (11/19/17) |
| SPT Made | 2, twice (M.R. 11/21/17) |

2, twice (M.R. 11/24/17)

FT Made

2017-18 SEASON HIGHS



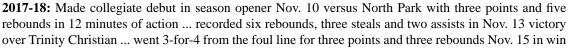


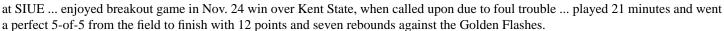
Contact: AARON LEAVITT Aaron.Leavitt@valpo.edu **Office:** 219.464.6953 **Cell:** 219.476.6680 www.valpoathletics.com

Valpo Sports Media Relations Athletics-Recreation Center 1009 Union Street Valparaiso IN 46383

#12 Marten Linssen

Forward * 6'8" * 240 lbs. * Freshman Dusseldorf, Germany Schloss-Gymnasium Benrath







Germany: Most recently played for Bayer Giants Leverkusen, splitting time between their Pro B league squad and their youth team in the NBBL ... member of the 2017 NBBL All-Star Team, averaging 12.8 points and 8.9 rebounds per game ... posted 4.4 points and 3.5 rebounds per game in action with the Pro B team ... played for head coach Achim Kuczmann, who coached Valpo head coach Matt Lottich when he played in Germany for Giants Dusseldorf ... member of the u18 German national team at the 2016 u18 European Championships, joining a talented frontcourt to help Germany place fourth.

Personal: Son of Odilo and Helga Linssen ... major is international business.

| 2017-18 SEASON HIGHS | |
|----------------------|---------------------------------|
| Points | 12, vs. Kent St. (11/24/17) |
| Rebounds | 7, vs. Kent St. (11/24/17) |
| Assists | 2, Trinity Christian (11/13/17) |
| Steals | 3, Trinity Christian (11/13/17) |
| Blocks | 1, three times (M.R. 11/24/17) |
| FG Made | 5, vs. Kent St. (11/24/17) |
| 3PT Made | |
| FT Made | 3, twice (M.R. 11/15/17) |
| | |



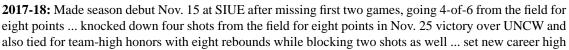


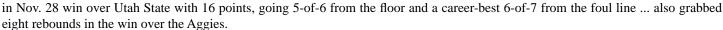
Contact: AARON LEAVITT Aaron.Leavitt@valpo.edu **Office:** 219.464.6953 **Cell:** 219.476.6680 www.valpoathletics.com

Valpo Sports Media Relations Athletics-Recreation Center 1009 Union Street Valparaiso IN 46383

#14 Jaume Sorolla

Center * 7'0" * 245 lbs. * Sophomore Tortosa, Spain Sunrise Christian [Kan.] Academy







2016-17: Played in 32 games for the Crusaders during his freshman season, starting on nine occasions ... averaged 5.2 points and 4.4 rebounds per game while playing an average of 19.1 minutes per contest ... scored in double figures five times and grabbed at least 10 rebounds twice ... stepped up game within Horizon League play, averaging 6.9 points and 4.9 rebounds per game on 54.8% shooting (2.9 points and 3.6 rebounds per game on 32.6% shooting in non-league play) ... led Crusaders with 30 blocked shots ... finished year tied for sixth in the Horizon League overall and tied for fifth within league play in blocked shots/game ... debuted against Southern Utah Nov. 11 with two points and three rebounds in eight minutes of action ... enjoyed best game of season to that point Dec. 7 at #6/7 Kentucky, coming off the bench to approach a double-double with eight points and nine rebounds ... stodd out in post Dec. 17 in win over Indiana State with eight points and season-high 12 rebounds ... picked up double-double versus Oakland on Jan. 6, finishing with 11 points and 10 rebounds to go with three blocked shots ... scored 12 points on three occasions within league play - Jan. 12 at Youngstown State (6-11 FG), Jan. 22 versus UIC (5-8 FG) and Feb. 9 versus Cleveland State (5-7 FG), all three of which were Valpo wins ... blocked three shots to match season best Jan. 27 against Wright State and Feb. 11 versus Youngstown State ... set new career best at Oakland on Feb. 17 with 14 points on 5-of-6 shooting from the field and 4-of-4 from the foul line ... also tallied nine rebounds against the Golden Grizzlies.

Prep: Spent 2015-16 season in the United States, playing at Sunrise Christian Academy in Wichita, Kansas ... has represented his native Spain in a number of FIBA competitions, including U16 and U18 European Championships ... most recently, was a member of Spain's gold-medal winning U20 European Championship gold medalist squad in July of 2016, averaging 4.7 points and 2.1 rebounds per game ... was a member of Spain's team at the 2014 U17 World Championships, averaging 7.3 points and 4.6 rebounds per game as the team came in fourth place ... started playing basketball for CB Cantaires ... spent six years playing in the FC Barcelona program.

Personal: Son of Paco Sorolla and Ada Menasanch ... major is international business.

| | CAREER HIGHS |
|----------|--------------------------------|
| Points | 16, Utah St. (11/28/17) |
| Rebounds | 12, Indiana St. (12/17/16) |
| Assists | 3, Cleveland St. (2/9/17) |
| Steals | 2, Youngstown St. (2/11/17) |
| Blocks | 3, three times (M.R. 2/11/17) |
| FG Made | 6, at Youngstown St. (1/12/17) |
| 3PT Made | |
| FT Made | 6, Utah St. (11/28/17) |

| 2017-18 SEASON HIGHS | |
|----------------------|--------------------------|
| Points | 16, Utah St. (11/28/17) |
| Rebounds | 8, twice (M.R. 11/28/17) |
| Assists | 1, twice (M.R. 11/25/17) |
| Steals | 1, twice (M.R. 11/28/17) |
| Blocks | 2, twice (M.R. 11/28/17) |
| FG Made | 5, Utah St. (11/28/17) |
| 3PT Made | |
| FT Made | 6, Utah St. (11/28/17) |



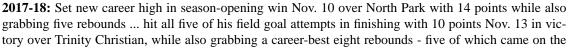


Contact: AARON LEAVITT Aaron.Leavitt@valpo.edu **Office:** 219.464.6953 **Cell:** 219.476.6680 www.valpoathletics.com

Valpo Sports Media Relations Athletics-Recreation Center 1009 Union Street Valparaiso IN 46383

#21 Derrik Smits

Center * 7'2" * 240 lbs. * R-Sophomore Zionsville, Ind. Zionsville H.S.





offensive end ... tallied seven points and four rebounds in Nov. 15 victory at SIUE, hitting a career-best five free throws (5-6) ... went a perfect 6-for-6 from the floor to set a new career best for field goals made, finishing with 12 points, six rebounds and three assists in Nov. 19 win over Southeastern Louisiana ... pulled down six rebounds Nov. 21 in victory over Samford ... chipped in five points apiece in the Crusaders' two victories in Savannah - Nov. 24 over Kent State and Nov. 25 versus UNCW.

2016-17: Appeared in all 33 games for the Crusaders during his first season of action, starting 15 consecutive games Dec. 28-Feb. 17 ... averaged 3.4 points and 2.2 rebounds per game in 12.8 minutes per game of play ... finished second on the team with 17 blocked shots on the year ... scored first career points in nine-point effort in win over Ball State Nov. 27 ... posted strong game to open Horizon League play at UIC Dec. 30, finishing with 11 points on 5-of-8 shooting and six rebounds - both of which were season highs ... would go on to grab six rebounds in a game four more times over the last two-plus months of the season ... hit all three of his field goal attempts to finish with eight points in Jan. 8 win over Detroit Mercy ... tallied nine points in win at Cleveland State Jan. 14 ... blocked season-high three shots in victory over UIC Jan. 22 ... went 5-of-7 from the floor for 10 points and recorded a season-best five assists in Feb. 9 win against Cleveland State ... went 4-for-5 from the field to finish with eight points at Detroit Mercy Feb. 19.

2015-16: Sat out season due to injury ... awarded medical redshirt and maintained four seasons of eligibility.

Prep: Named an Indiana All-Star following his senior year at Zionsville H.S. ... had eight points, five rebounds and three blocks in Indiana's win over Kentucky to clinch two-game series sweep ... averaged 14.9 points, 5.8 rebounds and 2.6 blocks per game as a senior, helping lead Zionsville to 19 wins ... scored 10.6 points per game as a junior ... a two-time All-Conference honoree ... played AAU for Spiece Indy Heat.

Personal: Son of Rik and Candice Smits ... father played 12 seasons in the NBA for the Indiana Pacers and was an NBA All-Star in 1998 ... major is communication, with a minor in business administration.

| CAREER HIGHS | |
|--------------|---------------------------------|
| Points | 14, North Park (11/10/17) |
| Rebounds | 8, Trinity Christian (11/13/17) |
| Assists | 5, Cleveland St. (2/9/17) |
| Steals | 1, six times (M.R. 11/28/17) |
| Blocks | 3, UIC (1/22/17) |
| FG Made | 6, SE Louisiana (11/19/17) |
| 3PT Made | |
| FT Made | 5, at SIUE (11/15/17) |

| 2017-18 SEASON HIGHS | |
|----------------------|---------------------------------|
| Points | 14, North Park (11/10/17) |
| Rebounds | 8, Trinity Christian (11/13/17) |
| Assists | 3, SE Louisiana (11/19/17) |
| Steals | 1, twice (M.R. 11/28/17) |
| Blocks | 1, Trinity Christian (11/13/17) |
| FG Made | 6, SE Louisiana (11/19/17) |
| 3PT Made | |
| FT Made | 5, at SIUE (11/15/17) |



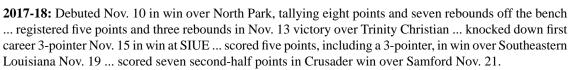



Contact: AARON LEAVITT Aaron.Leavitt@valpo.edu **Office:** 219.464.6953 **Cell:** 219.476.6680 www.valpoathletics.com

Valpo Sports Media Relations Athletics-Recreation Center 1009 Union Street Valparaiso IN 46383

#23 Mileek McMillan

Forward * 6'8" * 220 lbs. * Freshman Merrillville, Ind. Merrillville H.S.





Prep: Played AAU for Indiana Elite ... key contributor to Merrillville's success as a junior, averaging nearly seven rebounds per game for the Pirates as they finished the year with a 22-2 record ... stood out at the Indiana Top 80 camp last October, being named the camp's Mr. Defender.

Personal: Son of Greg Lewis and Latina Cross ... major is sports management.

2017-18 SEASON HIGHS

Points 8, North Park (11/10/17) Rebounds 7, North Park (11/10/17) 2, Trinity Christian (11/13/17) **Assists** 1, Trinity Christian (11/13/17) Steals **Blocks** 1, four times (M.R. 11/21/17) FG Made 3, Samford (11/21/17) **3PT Made** 1, three times (M.R. 11/21/17) FT Made 4, North Park (11/10/17)

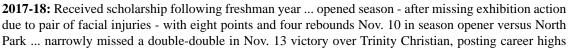




Contact: AARON LEAVITT Aaron.Leavitt@valpo.edu Office: 219.464.6953 Cell: 219.476.6680 www.valpoathletics.com Valpo Sports Media Relations Athletics-Recreation Center 1009 Union Street Valparaiso IN 46383

#33 John Kiser

Guard/Forward * 6'5" * 205 lbs. * Sophomore Noblesville, Ind. Noblesville H.S.





with nine points and nine rebounds ... totaled seven points and handed out two assists Nov. 15 in win at SIUE ... knocked down pair of 3-pointers and finished with six points, three rebounds and two assists in Nov. 19 victory against Southeastern Louisiana ... tallied five points, six rebounds and a career-best three assists in Nov. 21 win over Samford ... finished with three points and four rebounds in 19 minutes of action in Nov. 25 win over UNCW.

2016-17: Walk-on saw action in 25 games in his first season with the Crusaders, earning a start Mar. 4 against Milwaukee at the Horizon League Championship ... played an average of 9.8 minutes/game, a mark which increased to 15.4 minutes/game over the season's final 10 games ... finished freshman year with 45 points scored and 53 rebounds, shooting 56.3% from the field ... debuted for Valpo with an assist Nov. 12 in win over Trinity Christian ... not only scored first career basket, but went 4-for-4 from the floor for eight points in Dec. 28 victory over Chicago State ... would match season high with eight points in the Horizon League Championship against Milwaukee Mar. 4 - leading the Crusaders in scoring - and in NIT action at Illinois on Mar. 14, where he went 4-for-6 from the field ... scored four points and grabbed five rebounds in Jan. 12 win at Youngstown State ... pulled down five boards and recorded a pair of steals at Green Bay Feb. 4 ... registered six rebounds in season-high 26 minutes of play in regular season finale at Northern Kentucky Feb. 26 ... totaled a season-best seven rebounds to go with his team-high eight points in league tournament play versus Milwaukee.

Prep: Averaged 21.2 points per game as a senior for the Millers, helping lead the team to a 14-9 record ... also averaged 6.9 rebounds and 3.3 assists per game ... played in the Hoosier Reunion Classic All-Star Game ... named an Indiana Junior All-Star following his junior season.

Personal: Son of Brian and Christina Kiser ... major is mechanical engineering.

| CAREER HIGHS | |
|-----------------|---------------------------------|
| Points | 9, Trinity Christian (11/13/17) |
| Rebounds | 9, Trinity Christian (11/13/17) |
| Assists | 3, Samford (11/21/17) |
| Steals | 2, twice (M.R. 11/13/17) |
| Blocks | 1, seven times (M.R. 11/10/17) |
| FG Made | 4, twice (M.R. 3/14/17) |
| 3PT Made | 2, SE Louisiana (11/19/17) |
| FT Made | 4, twice (M.R. 11/13/17) |

| 2017-18 | SEASON HIGHS |
|----------|---------------------------------|
| Points | 9, Trinity Christian (11/13/17) |
| Rebounds | 9, Trinity Christian (11/13/17) |
| Assists | 3, Samford (11/21/17) |
| Steals | 2, Trinity Christian (11/13/17) |
| Blocks | 1, North Park (11/10/17) |
| FG Made | 2, four times (M.R. 11/19/17) |
| 3PT Made | 2, SE Louisiana (11/19/17) |
| FT Made | 4, twice (M.R. 11/13/17) |



2017-18 Crusader

Men's Basketball Game Notes

Contact: AARON LEAVITT Aaron.Leavitt@valpo.edu

Office: 219.464.6953 Cell: 219.476.6680 www.valpoathletics.com Valpo Sports Media Relations Athletics-Recreation Center 1009 Union Street Valparaiso IN 46383

Exhibition Game #1 Thursday, Nov. 2, 2017 Valpo 117, Robert Morris [III.] 69

| | | | Total | 3-Ptr | | Re | boun | ds | | | | | | | |
|-----|---------------------------|-----|-------------|----------|--------|-----|------|-----|-----|-----|-----|----|-----|-----|----------|
| ** | Player | | FG-FGA | FG-FGA | FT-FTA | Off | Def | Tot | PF | TP | A | TO | Blk | Stl | Min |
| 01 | Frazier, Chelby | s | 3-12 | 2-6 | 2-2 | - 1 | 0 | 1 | 4 | 10 | 4 | 3 | 0 | 1 | 24 |
| 05 | Tate, Jarvae | 8 | 3-6 | 0-1 | 2-4 | 0 | 2 | 2 | - 4 | 8 | 2 | 1 | 0 | 1 | 17 |
| 10 | Cadzow, Luke | e l | 4-9 | 3-8 | 0.0 | 2 | 0 | 2 | - 4 | 11 | 2 | 2 | 0 | - 0 | 25 |
| 12 | Katumbusi, Rahaman | П | 5-12 | 2-4 | 0.0 | 2 | 2 | 4 | 3 | 12 | 2 | 4 | 0 | 1 | 21 |
| 15 | Williams, Caleb | e l | 0-3 | 0-2 | 1-2 | - 0 | 1 | 1 | - 4 | - 1 | 0 | 1 | 1 | - 0 | 15 |
| 20 | Hardville, Drew | | 0-0 | 0.0 | 0.0 | 0 | 0 | 0 | 1 | 0 | 0 | 0 | 0 | - 0 | 3 |
| 22 | Biggins, Jacqui | | 2-5 | 1-4 | 0.0 | 1 | 2 | 3 | 1 | 5 | 0 | 2 | 0 | - 0 | 19 |
| 23 | Murphy, Marquel | £ | 5-14 | 1-5 | 1-3 | - 1 | 4 | 5 | 3 | 12 | - 1 | 5 | 1 | 1 | 27 |
| 24 | Holiday, Aaron | | 0-1 | 0.0 | 1-2 | 1 | 1 | 2 | 2 | - 1 | - 1 | 2 | 0 | 1 | 15 |
| 33 | McCraney, Dorian | | 1-4 | 1-3 | 0.0 | 0 | 0 | 0 | 1 | 3 | 0 | 0 | 0 | 1 | 7 |
| 34 | Leddy, Matthew | | 2-5 | 2-5 | 0.0 | 0 | 5 | 5 | - 4 | 6 | 0 | 3 | 1 | 0 | 12 |
| 42 | Longfield, Kyle | | 0-4 | 0.2 | 0.0 | 1 | 2 | 3 | 1 | 0 | 3 | 0 | 0 | 1 | 15 |
| | Team | | | | | - 4 | 1 | 5 | | | | | | | |
| | Totals | T | 25-75 | 12-40 | 7-13 | 13 | 20 | 33 | 32 | 69 | 15 | 23 | 3 | - 7 | 200 |
| | FG % by Half: 13-33 39.4% | 200 | I half: 12- | 42 28.69 | i Gar | | 5-75 | 33 | .3% | | | | | | Desdoll |
| | | | half: 6-2 | | | | 2-40 | | .0% | | | | | 1 | Rebounds |
| | | | half: 3- | | | | 7-13 | | .8% | | | | | | 1 |
| ¥7. | | | | | | | | | | | | | | | |

| Valparaiso 117 | |
|----------------|--|
|----------------|--|

| | | | Total | 3-Ptr | | Re | boun | ds | | | | | | | |
|----|--|---|--------------------------|--------|--------|-----|------|-----|----------|-----|-----|-----|-----|-----|----------------------|
| ** | Player | | FG-FGA | FG-FGA | FT-FTA | Off | Def | Tot | PF | TP | A | TO | Blk | Stl | Min |
| 00 | Hazen, Parker | f | 0-4 | 0-1 | 3-4 | - 4 | 6 | 10 | 1 | 3 | 2 | - 4 | 0 | 1 | 23 |
| 01 | Bradford, Micah | | 7-14 | 2-4 | 1-2 | - 0 | 5 | 5 | 2 | 17 | 2 | 2 | 1 | 2 | 21 |
| 02 | Walker, Tevonn | g | 4-7 | 3-4 | 5-6 | - 0 | 7 | 7 | 1 | 16 | - 3 | 2 | 0 | - 4 | 17 |
| 03 | Joseph, Max | | 2-5 | 0.0 | 7-7 | 1 | 3 | - 4 | 1 | 11 | 6 | 1 | 0 | 1 | 22 |
| 04 | Evelyn, Bakari | 8 | 3-5 | 0-2 | 1-1 | - 0 | - 4 | - 4 | 0 | - 7 | 5 | 4 | 0 | 0 | 20 |
| 05 | Golder, Markus | | 8-11 | 1-1 | 0-1 | - 0 | 4 | - 4 | 4 | 17 | 2 | 2 | 0 | 2 | 20 |
| 10 | Burton, Joe | f | 3-3 | 2-2 | 3-3 | 1 | 1 | 2 | 0 | 11 | - 1 | 2 | 0 | 0 | 16 |
| 12 | Linssen, Marten | | 1-3 | 0.0 | 3-4 | 2 | 3 | 5 | 3 | 5 | - 1 | 2 | 1 | 0 | 18 |
| 14 | Sorolla, Jaume | c | 5-7 | 0.0 | 1-2 | 3 | 2 | 5 | 1 | 11 | - 0 | 1 | 0 | 0 | 16 |
| 21 | Smits, Derrik | | 3-5 | 0.0 | 1-4 | 2 | 2 | - 4 | 0 | 7 | - 0 | 1 | 2 | 0 | 10 |
| 23 | McMillan, Mileek | | 4-5 | 1-2 | 3-4 | 2 | 2 | - 4 | 3 | 12 | - 1 | 1 | 0 | 0 | 17 |
| | Team | | | | | 2 | 3 | 5 | | | | | | | |
| | Totals | | 40-69 | 9-16 | 28-38 | 17 | 42 | 59 | 16 | 117 | 23 | 22 | 4 | 10 | 200 |
| | PG % 1st Half: 18-31 58.1% PG % 1st Half: 5-9 55.6% | | d half: 22- d half: 4 | | | | 9-16 | | 0% 3% | | | | | | Deadhall Rebounds |

| Score by periods | 1st | 2nd | Total |
|------------------|-----|-----|-------|
| Robert Morris | 36 | 33 | 69 |
| Valmanian | 54 | 63 | 117 |

| Points | In Paint | Off T/O | Chance | Break | Bench |
|--------|-------------|------------|--------|-------|-------|
| RMU | 18 | 12 | 10 | 11 | 27 |
| VALPO | 54 | 28 | 15 | 34 | 69 |

Game #2 Monday, Nov. 13, 2017 Valpo 83, Trinity Christian 46

Official Basketball Box Score -- Game Totals -- Final Statistics Trinity Christian vs Valparaiso 11-13-17 7:00 p.m. at Valparaiso, Ind. (ARC)

Trinity Christian 46

| ** | Player | | FG-FGA | FG-FGA | FT-FTA | Off | Def | Tot | PF | TP | A | ТО | Blk | Stl | Min |
|----|----------------------------|----|-------------|----------|--------|-----|------|-----|-----|-----|-----|----|-----|-----|---------------|
| 03 | Balciunas, Juozas | ſ | 3-12 | 2-6 | 1-2 | 0 | 1 | 1 | 2 | 9 | 3 | 4 | 0 | 1 | 31 |
| 32 | Brinks, Ben | f | 0-3 | 0-0 | 1-2 | 1 | 2 | 3 | 5 | - 1 | 0 | 1 | 1 | 1 | 30 |
| 50 | Garrett, Nari | с | 4-9 | 0-0 | 0-0 | 3 | 1 | 4 | 4 | 8 | 0 | 7 | 0 | 1 | 27 |
| 15 | Hurt, Nate | g | 1-3 | 1-3 | 1-2 | 0 | 1 | 1 | 1 | 4 | -1 | 4 | 0 | 0 | 24 |
| 22 | Jonkman, Caleb | g | 4-13 | 3-11 | 2-2 | 1 | 1 | 2 | 0 | 13 | 3 | 2 | 0 | 1 | 31 |
| 10 | Lacey, Terrance | | 1-3 | 0-1 | 0-0 | - 0 | 1 | 1 | 1 | 2 | - 1 | 4 | 0 | 0 | 18 |
| 24 | Clark, Jalyn | | 1-2 | 1-1 | 2-2 | 0 | 0 | 0 | 5 | 5 | 0 | 1 | 0 | 0 | 12 |
| 34 | Dolishniy, Oleksandr | | 1-2 | 1-2 | 0-0 | - 0 | 1 | 1 | 2 | 3 | - 1 | 1 | 0 | 0 | 10 |
| 40 | Jonkman, Jared | | 0-1 | 0-0 | 1-2 | - 0 | 3 | 3 | 3 | - 1 | 0 | 1 | 0 | 0 | 17 |
| | Team | | | | | 3 | 4 | 7 | | | | | | | |
| | Totals | | 15-48 | 8-24 | 8-12 | - 8 | 15 | 23 | 23 | 46 | 9 | 25 | 1 | 4 | 200 |
| | FG % 1st Half: 8-27 29.6% | | d half: 7-2 | | | | 5-48 | | 3% | | | | | | Deadball |
| | SFG % 1st Half: 4-14 28.6% | | d half: 4-1 | | | | 8-24 | | 3% | | | | | | Rebounds 0 |
| | FT % 1st Half: 1-1 100.0% | 20 | d half: 7-1 | 11 63.69 | 6 Ga | mc: | 8-12 | 66 | .7% | | | | | | 0 |

Valparaiso 83 • 2-0

| | | | Lotal | 5-Ptr | | Ke | bouni | ds | | | | | | | |
|-----|----------------------------|----|--------------|----------|--------|-------|-------|-----|-----|-----|-----|----|-----|-----|---------|
| 200 | Player | | FG-FGA | FG-FGA | FT-FTA | Off | Def | Tot | PF | TP | A | TO | Blk | Stl | Min |
| 00 | Hazen, Parker | ſ | 2-2 | 0-0 | 4-6 | 0 | 1 | 1 | 1 | 8 | 0 | 0 | 0 | 0 | 18 |
| 21 | Smits, Derrik | c | 5-5 | 0-0 | 0-0 | 5 | 3 | 8 | 1 | 10 | 0 | 2 | 1 | 0 | 19 |
| 02 | Walker, Tevonn | 8 | 7-15 | 2-5 | 2-2 | 2 | 1 | 3 | 1 | 18 | - 1 | 1 | 0 | 4 | 24 |
| 03 | Joseph, Max | 8 | 1-5 | 0-3 | 2-4 | 2 | 3 | 5 | 2 | 4 | - 1 | 2 | 0 | 1 | 22 |
| 04 | Evelyn, Bakari | 8 | 2-3 | 2-3 | 0-0 | 1 | 2 | 3 | 1 | 6 | 4 | 3 | 0 | 1 | 26 |
| 01 | Bradford, Micah | | 1-6 | 1-4 | 2-4 | - 0 | 0 | 0 | 3 | 5 | - 1 | 1 | 0 | 2 | 18 |
| 05 | Golder, Markus | | 6-9 | 1-2 | 4-4 | 2 | 2 | 4 | 2 | 17 | 3 | 1 | 3 | 2 | 23 |
| 12 | Linssen, Marten | | 0-1 | 0-0 | 1-2 | 2 | 4 | 6 | 1 | - 1 | 2 | 1 | 1 | 3 | 21 |
| 23 | McMillan, Mileek | | 1-6 | 0-1 | 3-3 | - 0 | 3 | 3 | 3 | 5 | 2 | 3 | 1 | 1 | 14 |
| 33 | Kiser, John | | 2-3 | 1-2 | 4-5 | 2 | 7 | 9 | 2 | 9 | 0 | 1 | 0 | 2 | 15 |
| | Team | | | | | 0 | 3 | 3 | | | | 1 | | | |
| _ | Totals | | 27-55 | 7-20 | 22-30 | 16 | 29 | 45 | 17 | 83 | 14 | 16 | 6 | 16 | 200 |
| | FG % 1st Half: 13-23 56.5% | | nd half: 14- | | | | 7-55 | | .1% | | | | | | Deadhal |
| | 3FG % 1st Half: 2-7 28.6% | 24 | ad half: 5-1 | 13 38.5% | 6 Ga | mc: | 7-20 | 35 | .0% | | | | | 1 | lebound |
| | FT % 1st Half: 12-16 75.0% | 24 | nd half: 10- | 14 71.43 | 6 Ga | me: 2 | 2-30 | 73 | 3% | | | | | | 6 |

| Score by periods | 1st | 2nd | Total |
|-------------------|-----|-----|-------|
| Trinity Christian | 21 | 25 | 46 |
| Valnaraiso | 40 | 43 | 83 |



Exhibition Game #2 Saturday, Nov. 4, 2017 Valpo 77, Chicago State 42

Official Basketball Box Score — Game Totals — Final Statistics Valparaiso vs Chicago State 11/4/17 3 p.m. at Jones Convocation Center - Chicago, IL

| Val | paraiso // | | | | | | | | | | | | | | | |
|-----|----------------------|-------|------|-----------|---------|--------|-----|-------|-----|-----|----|----|-----|-----|-----|---------|
| | | | | Total | 3-Ptr | | Ro | boun | ds | | | | | | | |
| 66 | Player | | - la | FG-FGA | FG-FGA | FT-FTA | Off | Def | Tot | PF | TP | A | TO | Blk | Stl | Min |
| 00 | Hazen, Parker | | | 2-5 | 1-1 | 2-2 | 1 | - 4 | 5 | 1 | 7 | 0 | 2 | - 0 | 2 | 18 |
| (2 | Walker, Tevonn | | ٠. | 6-16 | 2-5 | 1-1 | - 4 | 6 | 10 | 1 | 15 | 3 | 4 | 0 | - 0 | 30 |
| 04 | Evelyn, Bakari | | - | 4-9 | 0-2 | 4-5 | - 0 | 4 | - 4 | 1 | 12 | 5 | 4 | - 1 | 1 | 33 |
| 10 | Burton, Joe | | ٠. | 4-8 | 1-4 | 1-2 | 3 | - 1 | - 4 | 1 | 10 | 0 | 2 | 0 | - 1 | 30 |
| 14 | Sorolla, Jaume | | - | 3-3 | 0.0 | 0.0 | 3 | 3 | - 6 | 2 | 6 | 1 | 0 | - 1 | - 0 | 11 |
| 63 | Joseph, Max | | П | 0-3 | 0-1 | 0-2 | 2 | 3 | 5 | 1 | 0 | 4 | 5 | 0 | - 0 | 21 |
| (6 | Golder, Markus | | | 3-4 | 1-1 | 1-3 | - 1 | 2 | 3 | 2 | 8 | 0 | - 1 | - 1 | 1 | 13 |
| 12 | Linssen, Marten | | ш | 1-1 | 0.0 | 2-2 | - 1 | 1 | 2 | 1 | 4 | 0 | 0 | 1 | - 0 | 4 |
| 21 | Smits, Derrik | | | 3-5 | 0.0 | 1-5 | - 1 | 4 | 5 | 2 | 7 | 0 | - 1 | - 1 | - 0 | 24 |
| 23 | McMillan, Mileek | | ш | 3-4 | 0.0 | 2-3 | 3 | 3 | 6 | 2 | 8 | 0 | 0 | 0 | - 0 | 16 |
| | Team | | | | | | - 1 | 3 | - 4 | | | | | | | |
| | Totals | | Т | 29-58 | 5-14 | 14-25 | 20 | 34 | 54 | 14 | 77 | 13 | 19 | 5 | 5 | 200 |
| | FG % 1st Half: 15-29 | | | half: 14- | | | | 9-58 | | 60% | | | | | | Deadbal |
| | FG % 1st Half: 1-5 | | | half: 4- | | | | 5-14 | | 756 | | | | | | Rebound |
| | FT % 1st Half: 8-17 | 47.1% | 2nd | half: 6- | 8 75.05 | 6 Gar | mc: | 14-25 | 56 | .0% | | | | | | 4 |

| Chi | cago State 42 | | | | | | | | | | | | |
|-----|--------------------|--------|--------|--------|-----|------|-----|----|----|---|----|-----|--|
| | | Total | 3-Ptr | | | boun | | | | | | | |
| σσ | Player | FG-FGA | FG-FGA | FT-FTA | Off | Def | Tot | PF | TP | A | TO | Blk | |
| 00 | Burns, Glen . | 1-4 | 0-1 | 2-2 | 1 | 3 | - 4 | 2 | 4 | 1 | 2 | 0 | |
| (2 | Pruitt, Jelani . | 1-6 | 0-1 | 0-0 | - 1 | 0 | 1 | 1 | 2 | 0 | 2 | 0 | |
| 63 | Simmons, Deionte . | 1-3 | 0-0 | 4-5 | - 0 | 5 | 5 | 1 | 6 | 0 | 0 | 0 | |
| 10 | Harris, Anthony . | 1-6 | 1-5 | 0-0 | - 0 | 0 | 0 | 3 | 3 | 0 | 2 | 0 | |
| 14 | Sims, Jr., Fred . | 3-15 | 1-7 | 4-4 | - 0 | - 0 | - 0 | 3 | 11 | 3 | 0 | 0 | |
| (6 | Dubovitskiy, Alex | 0.0 | 0-0 | 0-0 | - 0 | 0 | 0 | 0 | 0 | 0 | 0 | 0 | |
| 15 | Henton, Simeon | 0.0 | 0-0 | 0-0 | - 0 | - 0 | - 0 | 0 | 0 | 1 | 0 | 0 | |
| 21 | Bowles, Cameron | 0-6 | 0-1 | 0-0 | 2 | 1 | 3 | 2 | 0 | 0 | 0 | 1 | |
| | | | | | | | | | | | | | |

| Score by periods | 1st | 2nd | Total | |
|------------------|-----|-----|-------|-------|
| Valparaiso | 39 | 38 | 77 | Pe V. |
| Chicago State | 27 | 15 | 42 | v. |

Largest lead - VALPO by 39 2nd-02:27, CSU by 2 1st-18:31. VALPO led for 38:00. CSU led for 00:12. Game was ned for 01:48



Game #3 Wednesday, Nov. 15, 2017 Valpo 94, SIUE 69

Official Basketball Box Score — Game Totals -- Final Statistics Valparaiso vs SIUE 11/15/177 pm at Edwardsville, Ill./Vadalabene Center

| | | 1 0031 | 3-1-11 | | | DOGES | | | | | | | | |
|----|------------------|--------|--------|--------|-----|-------|-----|----|----|-----|-----|-----|-----|-----|
| пπ | Player | FG-FGA | FG-FGA | FT-FTA | Off | Def | Tot | PF | TP | A | то | Blk | Stl | Min |
| 00 | Hazen, Parker | 0-0 | 0-0 | 0-0 | - 0 | 1 | 1 | 1 | 0 | - 0 | 2 | - 0 | - 0 | 12 |
| 02 | Walker, Tevonn | 6-11 | 3-4 | 7-10 | - 0 | 4 | - 4 | 1 | 22 | 3 | 0 | 0 | 4 | 26 |
| 04 | Evelyn, Bakari | 6-10 | 1-2 | 1-2 | - 0 | 3 | 3 | 3 | 14 | 7 | 2 | 0 | 2 | 22 |
| 10 | Burton, Joe | 2-4 | 1-3 | 2-2 | - 0 | 3 | 3 | 1 | 7 | - 0 | 1 | 0 | - 0 | 21 |
| 14 | Sorolla, Jaume | 4-6 | 0.0 | 0-0 | - 0 | - 1 | 1 | 0 | 8 | - 0 | - 1 | 0 | 1 | 15 |
| 01 | Bradford, Micah | 2-3 | 1-1 | 3-5 | - 0 | 0 | 0 | 3 | 8 | 2 | 1 | 0 | - 0 | 13 |
| 03 | Joseph, Max | 2-4 | 0-0 | 1-2 | 2 | 4 | 6 | 2 | 5 | 1 | 2 | 0 | 2 | 19 |
| 05 | Golder, Markus | 3-6 | 1-2 | 3-4 | - 0 | 5 | 5 | 2 | 10 | 2 | 1 | 1 | - 0 | 18 |
| 12 | Linssen, Marten | 0-3 | 0-0 | 3-4 | 2 | 1 | 3 | 2 | 3 | - 0 | 0 | 0 | - 0 | 5 |
| 21 | Smits, Derrik | 1-2 | 0.0 | 5-6 | - 0 | 4 | - 4 | 2 | 7 | 2 | 3 | 0 | - 0 | 20 |
| 23 | McMillan, Mileek | 1-3 | 1-2 | 0-0 | - 0 | 0 | - 0 | 5 | 3 | 1 | 0 | 1 | - 0 | 11 |
| 33 | Kiser, John | 2-3 | 1-2 | 2-2 | - 0 | 1 | 1 | 2 | 7 | 2 | 0 | 0 | 1 | 18 |
| | Team | | | | 2 | 3 | 5 | | | | | | | |
| | Totals | 29-55 | 9-16 | 27-37 | 6 | 30 | 36 | 24 | 94 | 20 | 13 | 2 | 10 | 200 |

SIUE 69 • 0-2

| $\sigma\sigma$ | Player | | FG-FGA | FG-FGA | FT-FTA | Off | Def | Tot | PF | TP | A | TO | Blk | Stl | Min |
|----------------|--|----|---|---------|--------|-----|------------------------|-----|----------------|-----|-----|-----|-----|-----|---------------------------|
| 03 | KINCHEN, Daniel | ٠ | 5-13 | 2-7 | 9-10 | - 1 | 2 | 3 | 3 | 21 | 3 | 3 | 1 | - 0 | 32 |
| 13 | ELLIS, Christian | | 0-0 | 0-0 | 0-0 | 0 | 0 | 0 | 4 | - 0 | 1 | 1 | 0 | - 1 | 7 |
| 15 | MCFARLAND, David | | 1-8 | 0-3 | 4-4 | - 1 | 3 | - 4 | 5 | 6 | - 4 | 5 | 0 | - 0 | 29 |
| 34 | TORRES, Julian | | 0-5 | 0-3 | 0-0 | - 1 | 3 | - 4 | 2 | - 0 | - 1 | 2 | - 1 | - 0 | 20 |
| 45 | SIMMONS, Keenan | ٠ | 2-4 | 1-2 | 2-2 | - 1 | 4 | 5 | 4 | 7 | - 0 | 3 | 0 | - 0 | 14 |
| 01 | JACKSON, D.J. | | 0.0 | 0-0 | 0-0 | - 0 | 0 | 0 | 0 | - 0 | - 0 | - 1 | 0 | - 0 | 6 |
| (6 | STEWART, Kevion | | 0-2 | 0-0 | 0-0 | - 0 | - 1 | - 1 | 1 | - 0 | - 0 | 2 | 0 | - 1 | 12 |
| 22 | BENTON, Justin | | 4-10 | 0-1 | 0-2 | - 1 | 3 | - 4 | 4 | 8 | 5 | 2 | 0 | - 0 | 31 |
| 24 | HENRY, Jalen | | 8-13 | 0-2 | 5-7 | - 1 | 8 | 9 | 2 | 21 | - 0 | 2 | 2 | - 0 | 24 |
| 25 | MCCOY, Jaylen | | 0.0 | 0-0 | 0-0 | - 0 | 0 | 0 | 0 | 0 | - 0 | 0 | 0 | - 0 | 2 |
| 32 | JACKSON, Brandon | | 2-5 | 0-0 | 2-4 | - 4 | 1 | 5 | - 4 | 6 | - 0 | - 0 | 0 | - 0 | 23 |
| | Team | | | | | 3 | 2 | 5 | | | | | | | |
| | Totals | | 22-60 | 3-18 | 22-29 | 13 | 27 | 40 | 29 | 69 | 14 | 21 | 4 | 2 | 200 |
| | FG % 1st Half: 11-32 34.4% SFG % 1st Half: 2-9 22.2% FT % 1st Half: 7-11 63.6% | 24 | nd half: 11- nd half: 1- nd half: 15- | 9 11.15 | i Ga | mc: | 22-60 3-18 22-29 | 16 | 7% 7% 9% | | | | | | Deadball Rebounds 2 |

Game #1 Friday, Nov. 10, 2017 Valpo 88, North Park 46

2nd half: 9-36 25.0% Game: 16-61 26.2% 2nd half: 3-17 17.6% Game: 6-34 17.6% 2nd half: 8-10 80.0% Game: 8-10 80.0%

| ker ik ronn x sari ficah | f c g g | FG-FGA 0-0 5-9 2-8 3-4 2-7 | 9-0 0-0 0-0 1-4 0-0 0-3 | 2-4 4-8 2-3 4-5 | 0 2 1 0 | 2 3 3 | Tot 2 5 4 | 2 2 2 | TP 2 14 7 | A 1 0 3 | TO 1 3 | 0 0 0 | Stl 0 | |
|---|------------------|---|--|---|---|--|--|---|---|---|--|---|---|---|
| ik ronn x xari | g g | 5-9 2-8 3-4 | 0-0 1-4 0-0 | 4-8 2-3 4-5 | 1 | 3 | | 2 | 2 14 7 | 0 3 | 3 | | | 22 |
| ronn x cari | g g | 2-8 3-4 | 1-4 0-0 | 2-3 4-5 | 1 | | 5 4 | 2 | 14 7 | 0 | 3 | | 0 | 22 |
| x cari | g | 3-4 | 0-0 | 4-5 | 1 | 3 | 4 | | 7 | 3 | - 1 | | | |
| cari | | | | | 0 | | | | | | | - 0 | - 1 | 26 |
| | g | 2-7 | | | | | - 1 | 0 | 10 | 2 | 1 | 0 | 1 | 20 |
| ficals | | | | 0-0 | 0 | 7 | - 7 | 0 | - 4 | 1 | 0 | 0 | - 1 | 21 |
| | | 8-12 | 2-6 | 2-4 | 0 | 1 | - 1 | 1 | 20 | 2 | 1 | 0 | 1 | 16 |
| rkus | | 3-6 | 2-2 | 4-6 | - 1 | 9 | 10 | 1 | 12 | 0 | 1 | 0 | 2 | 28 |
| arten | | 0-2 | 0-0 | 3-4 | 2 | 3 | 5 | 5 | 3 | 0 | 1 | 1 | 0 | 12 |
| Milcek | | 2-5 | 0-0 | 4-6 | 3 | 4 | - 7 | 4 | 8 | 1 | 2 | 1 | - 0 | 17 |
| | | 2-3 | 0-0 | 4-6 | 3 | 1 | - 4 | 1 | 8 | 2 | 0 | 1 | 1 | 23 |
| | | | | | 1 | 3 | - 4 | | | | | | | |
| | | 27-56 | 5-15 | 29-46 | 13 | 37 | 50 | 18 | 88 | 12 | 11 | 3 | - 7 | 200 |
| | | 12-28 42.9% 2r | 27-56 12-28 42.9% 2nd half: 15- | 27-56 5-15 12-28 42.9% 2nd half: 15-28 53.69 | 27-56 5-15 29-46 12-28 42.9% 2nd half: 15-28 53.6% Gas | 27-56 5-15 29-46 13 12-28 42-9% 2nd half: 15-28 53-6% Game: 2 | 27-56 5-15 29-46 13 37 12-28 42-9% 2nd half: 15-28 53-6% Game: 27-56 | 27-56 5-15 29-46 13 37 50 12-28 42-9% 2nd half: 15-28 53-6% Game: 27-56 48 | 27-56 5-15 29-46 13 37 50 18 12-28 42.9% 2nd half: 15-28 53.6% Game: 27-56 48.2% | 27-56 5-15 29-46 13 37 50 18 88 12-28 42.9% 2nd half: 15-28 53.6% Game: 27-56 48.2% | 27-56 5-15 29-46 13 37 50 18 88 12 12-28 42-9% 2nd half: 15-28 53.6% Game: 27-56 48.2% | 27-56 5-15 29-46 13 37 50 18 88 12 11 12-28 42-9% 2nd half: 15-28 53.6% Game: 27-56 48.2% | 27-56 5-15 29-46 13 37 50 18 88 12 11 3 12-28 42-9% 2nd half: 15-28 53.6% Game: 27-56 48.2% | 27-56 5-15 29-46 13 37 50 18 88 12 11 3 7 |

| Score by periods | 1st | 2nd | Total |
|------------------|-----|-----|-------|
| North Park | 17 | 29 | 46 |
| Valparaiso | 40 | 48 | 88 |

Last PG - NPU 2nd-0091, VALPO 2nd-0014. Largest lead - NPU None, VALPO by 44 2nd-0014.

Game #4 Sunday, Nov. 19, 2017 Valpo 83, SE Louisiana 50

Official Basketball Box Score — Game Totals — Final Statistics SE Louisiana vs Valparaiso 11-19-17 3:00 pm at Valparaiso, Ind. (ARC)

| | | | Total | 3-Ptr | | Re | boun | ds | | | | | | | |
|-----|---------------------------|----|-------------|----------|--------|-------|-------|-----|-----|-----|-----|----|-----|-----|----------|
| D.D | Player | | FG-FGA | FG-FGA | FT-FTA | Off | Def | Tot | PF | TP | A | TO | Blk | Stl | Min |
| 13 | Greenwood, Moses | f | 5-13 | 0-2 | 1-3 | - 4 | 3 | 7 | 3 | 11 | 0 | 3 | - 0 | 0 | 29 |
| 23 | Currington, James | f | 3-8 | 0-1 | 1-4 | - 1 | 3 | 4 | - 1 | 7 | 0 | 1 | 0 | 2 | 22 |
| 00 | Veal, Marlain | g | 2-6 | 0-0 | 4-5 | 2 | 0 | 2 | 0 | 8 | 2 | 4 | 0 | 2 | 31 |
| 05 | Singleton, Jabbar | g | 2-7 | 0-4 | 2-2 | - 1 | 0 | - 1 | 2 | 6 | 1 | 4 | 0 | 0 | 33 |
| 24 | Charleston, Keith | g | 1-2 | 0-1 | 2-2 | 2 | 0 | 2 | 1 | - 4 | - 4 | 3 | 0 | 0 | 27 |
| 00 | Thomas, Quinton | | 0-1 | 0-1 | 0-0 | - 0 | 2 | 2 | 1 | 0 | 0 | 0 | 0 | 0 | 6 |
| 04 | West, D'Angelo | | 0-1 | 0-1 | 0-0 | - 0 | 0 | - 0 | - 0 | - 0 | 0 | 0 | 0 | - 0 | 4 |
| 10 | Polanco, Eddy | | 3-8 | 1-4 | 3-5 | 2 | 3 | 5 | 2 | 10 | 0 | 1 | 0 | 1 | 21 |
| 20 | Gonzalez, Brandon | | 1-1 | 0-0 | 0-0 | 1 | 1 | 2 | - 1 | 2 | 0 | 1 | 0 | 0 | 6 |
| 21 | Capps, Jordan | | 0-5 | 0-1 | 2-2 | - 1 | 3 | 4 | 2 | 2 | 0 | 3 | 0 | 0 | 21 |
| | Team | | | | | - 1 | 2 | 3 | | | | 1 | | | |
| Π | Totals | | 17-52 | 1-15 | 15-23 | 15 | 17 | 32 | 13 | 50 | 7 | 21 | - 0 | 5 | 200 |
| | FG % 1st Half: 8-22 36.4% | 21 | d half: 9- | 90 30.05 | i Ga | me: 1 | 17-52 | 32 | 7% | | | | | | Deadball |
| | 3FG % 1st Half: 0-5 0.0% | 21 | d half: 1-1 | 10.09 | 6 Ga | me: | 1-15 | 6 | .7% | | | | | | Rebounds |
| | FT % 1st Half: 6-8 75.0% | 2: | d half: 9-1 | 15 60.05 | 6 Ga | me: 1 | 15-23 | 65 | 2% | | | | | | 4 |

| | | Total | 3-Ptr | | Re | boun | ds | | | | | | | |
|------|-------------------------|--------------|----------|--------|-------|------|------|-----|----|-----|----|-----|-----|---------|
| 22.2 | Player | FG-FGA | FG-FGA | FT-FTA | Off | Def | Tot | PF | TP | A | TO | Blk | Stl | Min |
| 00 | Hazen, Parker | 0-1 | 0-1 | 0-0 | - 0 | 3 | 3 | -1 | 0 | 1 | 1 | 0 | 0 | 13 |
| 10 | Burton, Joe | 8-11 | 2-5 | 0-0 | 1 | 3 | 4 | 1 | 18 | 3 | 1 | 0 | 0 | 24 |
| 14 | Sorolla, Jaume | 1-3 | 0-0 | 0-0 | 1 | 1 | 2 | 4 | 2 | 0 | 2 | 1 | - 0 | 14 |
| 02 | Walker, Tevonn | 3.9 | 1-5 | 0-0 | - 0 | 2 | 2 | 0 | 7 | 1 | 3 | 0 | 2 | 23 |
| 04 | Evelyn, Bakari | 4-8 | 2-5 | 4-4 | - 0 | 2 | 2 | 2 | 14 | - 4 | 2 | 1 | 2 | 25 |
| 00 | Bradford, Micah | 2-5 | 2-5 | 2-2 | - 0 | 2 | 2 | 4 | 8 | 1 | 1 | 0 | 1 | 13 |
| 03 | Joseph, Max | 1-5 | 0-2 | 0-0 | - 1 | 3 | 4 | 1 | 2 | 2 | 1 | 0 | - 1 | 20 |
| 05 | Golder, Markus | 3-5 | 0-2 | 2-2 | - 0 | 1 | - 1 | 1 | 8 | 1 | 1 | 0 | 0 | 16 |
| 12 | Linssen, Marten | 0-0 | 0-0 | 1-2 | - 0 | 0 | 0 | 2 | 1 | 1 | 1 | 0 | - 1 | 4 |
| 21 | Smits, Derrik | 6-6 | 0-0 | 0-0 | 3 | 3 | 6 | 3 | 12 | 3 | 2 | 0 | 1 | 22 |
| 23 | McMillan, Mileek | 2-3 | 1-1 | 0-0 | - 0 | 0 | 0 | 1 | 5 | 0 | 0 | 0 | - 0 | 5 |
| 33 | Kiser, John | 2-2 | 2-2 | 0-0 | - 1 | 2 | 3 | 0 | 6 | 2 | 0 | 0 | 1 | 21 |
| | Team | | | | 2 | 2 | 4 | | | | | | | |
| | Totals | 32-58 | 10-28 | 9-10 | 9 | 24 | 33 | 20 | 83 | 19 | 15 | 2 | 9 | 200 |
| | | 2nd half: 18 | | | | 2-58 | | .2% | | | | | | Deadbal |
| | | 2nd half: 6- | | | | 0-28 | | .7% | | | | | 1 | Rebound |
| | FT % 1st Half: 0-0 0.0% | 2nd half: 9- | 10 90.05 | 6 Ga | me: ! | 3-10 | - 50 | 10% | | | | | | - 1 |

| Score by periods | 1st | 2nd | Total |
|------------------|-----|-----|-------|
| SE Louisiana | 22 | 28 | 50 |
| Valparaiso | 32 | 51 | 83 |





2017-18 Crusader

Men's Basketball Game Notes

Contact: AARON LEAVITT Aaron.Leavitt@valpo.edu

Office: 219.464.6953 Cell: 219.476.6680 www.valpoathletics.com Valpo Sports Media Relations Athletics-Recreation Center 1009 Union Street Valparaiso IN 46383

Game #5 Tuesday, Nov. 21, 2017 Valpo 88, Samford 67

Official Basketball Box Score — Game Totals — Final Statistics Samford vs Valparaiso 11-21-17 7:00 p.m. at Valparaiso, Ind. (ARC)

| | | | 1000 | 3-Ptr | | . Ro | cooun | as | | | | | | | |
|----|---|----|---|----------|--------|------|-----------------------|-----|------------------|----|-----|-----|-----|-----|-----------------------------|
| NN | Player | | FG-FGA | FG-FGA | FT-FTA | Off | Def | Tot | PF | TP | A | TO | Blk | Stl | Min |
| 13 | Eric Adams | f | 3-6 | 0-0 | 1-1 | 3 | 1 | 4 | 4 | 7 | - 0 | 3 | - 0 | 0 | 21 |
| 20 | Alex Thompson | f | 3-8 | 2-6 | 2-2 | - 0 | 1 | 1 | 3 | 10 | 2 | 0 | 0 | 0 | 25 |
| 00 | Christen Cunningham | 8 | 2-4 | 0-1 | 1-2 | - 0 | 0 | 0 | 1 | 5 | - 1 | 2 | 0 | 0 | 27 |
| 02 | Justin Coleman | 8 | 7-13 | 4-7 | 0-0 | 1 | 0 | - 1 | 0 | 18 | 2 | 0 | 0 | 2 | 37 |
| 22 | D. Denzel-Dyson | 8 | 3-13 | 0-5 | 3-6 | 2 | 3 | 5 | 1 | 9 | - 0 | 1 | 0 | 3 | 33 |
| 03 | Josh Sharkey | | 1-4 | 0-0 | 2-2 | - 0 | 0 | 0 | 1 | 4 | 4 | 0 | 0 | 0 | 15 |
| 04 | Triston Chambers | | 1-3 | 1-3 | 0-0 | - 0 | 1 | 1 | 4 | 3 | - 1 | 1 | 0 | - 0 | 15 |
| 15 | Stefan Lakic | | 5-8 | 1-3 | 0-0 | 1 | 1 | 2 | 2 | 11 | 0 | 1 | 0 | 0 | 27 |
| | Team | | | | | 1 | 3 | 4 | | | | | | | |
| | Totals | | 25-59 | 8-25 | 9-13 | - 8 | 10 | 18 | 16 | 67 | 10 | - 8 | - 0 | 5 | 200 |
| | FG % 1st Half: 13-28 46.4% FG % 1st Half: 5-13 38.5% FT % 1st Half: 5-7 71.4% | 2: | nd half: 12- nd half: 3-1 nd half: 4- | 12 25.09 | 6 Ga | me: | 25-59 8-25 9-13 | 32 | 4% .0% .2% | | | | | | Deadhall lebounds 0,2 |

Valparaiso 88 • 5-0

| | | Total | 3-Ptr | | Re | bouni | ls | | | | | | | |
|-----|------------------|-----------------------------|--------|--------|-----|--------------|-----|------------|-----|-----|----|-----|-----|--------------------|
| nu. | Player | FG-FGA | FG-FGA | FT-FTA | Off | Def | Tot | PF | TP | A | TO | Blk | Stl | Min |
| 00 | Hazen, Parker s | 1-2 | 0-0 | 0-0 | 0 | 0 | 0 | 2 | 2 | - 1 | 2 | 0 | 0 | 10 |
| 10 | Burton, Joe 6 | 7-8 | 2-3 | 0-0 | 3 | 2 | 5 | 0 | 16 | - 1 | 1 | 1 | 0 | 26 |
| 14 | Sorolla, Jaume c | 1-2 | 0-0 | 0-0 | 2 | 1 | 3 | 1 | 2 | - 1 | 1 | 1 | 0 | 12 |
| 02 | Walker, Tevonn g | 9-18 | 3-8 | 5-6 | 3 | 6 | 9 | 1 | 26 | 5 | 1 | 0 | 3 | 32 |
| 04 | Evelyn, Bakari g | 0-4 | 0-4 | 1-2 | - 0 | 1 | 1 | 1 | - 1 | 3 | 3 | 0 | 0 | 22 |
| 01 | Bradford, Micah | 3-10 | 2-8 | 0-0 | - 0 | 4 | 4 | 1 | 8 | - 1 | 1 | 0 | 0 | 10 |
| 03 | Joseph, Max | 2-4 | 0-1 | 2-2 | - 0 | 5 | 5 | 3 | 6 | 6 | 1 | 0 | 0 | 26 |
| 05 | Golder, Markus | 5-10 | 0-2 | 1-2 | 5 | 1 | 6 | 3 | 11 | 0 | 1 | 1 | 1 | 14 |
| 21 | Smits, Derrik | 2-2 | 0-0 | 0-0 | 2 | 4 | 6 | 0 | 4 | 0 | 2 | 0 | 0 | 19 |
| 23 | McMillan, Mileek | 3-3 | 1-1 | 0-0 | - 0 | 0 | 0 | 0 | 7 | 0 | 0 | 1 | 0 | 13 |
| 33 | Kiser, John | 1-2 | 0-0 | 3-4 | 3 | 3 | 6 | 3 | 5 | 3 | 0 | 0 | 0 | 16 |
| | Team | | | | 2 | 3 | 5 | | | | | | | |
| | Totals | 34-65 | 8-27 | 12-16 | 20 | 30 | 50 | 15 | 88 | 21 | 13 | - 4 | 4 | 200 |
| | | nd half: 17- nd half: 5- | | | | 4-65 3-27 | | .3% .6% | | | | | | Deadhal Rebound |

| Score by periods | İst | 2nd | Total |
|------------------|-----|-----|-------|
| Samford | 36 | 31 | 67 |
| Valparaiso | 39 | 49 | 88 |

| oints | Paint | T/O | Chance | Becak | Bench |
|-------|-------|-------|----------|------------|--------------|
| AM | 32 | 17 | 8 | 4 | 18 |
| ALPO | 46 | 9 | 22 | 22 | 41 |
| | AM | AM 32 | AM 32 17 | AM 32 17 8 | AM 32 17 8 4 |

Game #8 Tuesday, Nov. 28, 2017 Valpo 72, Utah State 65

Official Basketball Box Score — Game Totals — Final Statistics Utah State vs Valparaiso 11-28-17 7:00 pm at Valparaiso, Ind. (ARC)

| | | | Total | 3-Ptr | | Ro | bouni | ls | | | | | | | |
|----|---|----|--|----------|--------|------|------------------------|-----|----------------|----|-----|----|-----|-----|---------------------------|
| NN | Player | | FG-FGA | FG-FGA | FT-FTA | Off | Def | Tot | PF | TP | A | TO | Blk | Stl | Min |
| 11 | DARGENTON, Alex | f | 3-8 | 0.0 | 1-3 | 3 | 1 | 4 | 5 | 7 | - 0 | 3 | 1 | 1 | 24 |
| 25 | BROWN JR., Dwayne | f | 1-4 | 0-1 | 1-2 | 2 | 3 | 5 | 3 | 3 | 1 | 1 | 0 | 0 | 17 |
| 03 | MERRILL, Sam | 5 | 6-16 | 3-11 | 4-4 | - 1 | 3 | 4 | 3 | 19 | 4 | 0 | 0 | 1 | 39 |
| 24 | BRITO, Diogo | g | 3-6 | 1-3 | 1-2 | - 0 | 2 | 2 | 4 | 8 | 2 | 1 | 0 | 2 | 22 |
| 30 | PORTER, Abel | 5 | 0-1 | 0-1 | 2-2 | - 0 | 0 | 0 | 0 | 2 | 2 | 0 | 0 | - 0 | 14 |
| 00 | ISBY, DeAngelo | | 2-16 | 1-10 | 2-2 | - 4 | 3 | 7 | 3 | 7 | 0 | 3 | 0 | 1 | 28 |
| 02 | STALL, Klay | | 1-2 | 0.0 | 4-8 | 2 | 4 | 6 | 2 | 6 | 0 | 2 | 1 | - 0 | 11 |
| 04 | AINGE, Crew | | 0-1 | 0-1 | 0-1 | - 0 | 1 | 1 | 3 | 0 | 1 | 1 | 0 | 3 | 17 |
| 10 | TAYLOR, Quinn | | 1-3 | 1-1 | 0-0 | - 0 | 0 | 0 | 2 | 3 | - 1 | 1 | 1 | - 0 | 10 |
| 23 | HENSON, Daron | | 3-5 | 3-5 | 1-3 | 1 | 3 | 4 | 1 | 10 | 1 | 1 | 1 | 0 | 18 |
| | Team | | | | | - 4 | 3 | 7 | | | | | | | |
| | Totals | | 20-62 | 9-33 | 16-27 | 17 | 23 | 40 | 26 | 65 | 12 | 13 | - 4 | 8 | 200 |
| 3 | PG % 1st Half: 10-26 38.5% PG % 1st Half: 5-13 38.5% PT % 1st Half: 6-9 66.7% | 21 | nd half: 10- nd half: 4-2 nd half: 10- | 20 20.09 | 6 Gas | nc: | 80-62 9-33 16-27 | 27. | 3% 3% 3% | | | | | | Deadhall Rebounds 3 |
| | 11 /0 181 Hall. 0-2 00.770 | - | arman. 10 | | | 10,- | 10-27 | | | | | | | | |

Valparaiso 72 • 8-0

| | | | Total | 3-Ptr | | Re | bouni | ds | | | | | | | |
|----|--|----|---|---------|--------|-----|----------------------|-----|-------------------|-----|-----|-----|-----|-----|---------------------------|
| NN | Player | | FG-FGA | FG-FGA | FT-FTA | Off | Def | Tot | PF | TP | A | TO | Blk | Stl | Min |
| 00 | Hazen, Parker | f | 0-4 | 0-1 | 0-0 | 3 | 1 | 4 | 2 | 0 | - 1 | 1 | - 0 | 0 | 15 |
| 10 | Burton, Joe | f | 1-4 | 0.2 | 0-0 | - 0 | 2 | 2 | 1 | 2 | 1 | 2 | 0 | 0 | 19 |
| 14 | Sorolla, Jaume | c | 5-6 | 0.0 | 6-7 | - 4 | - 4 | 8 | 2 | 16 | 0 | 0 | 2 | 1 | 25 |
| 02 | Walker, Tevonn | 8 | 10-17 | 2-5 | 3-3 | 2 | 7 | 9 | 1 | 25 | 0 | 0 | 0 | 2 | 30 |
| 04 | Evelyn, Bakari | 8 | 3-8 | 0-1 | 4-6 | - 0 | 2 | 2 | 3 | 10 | 4 | - 4 | 0 | 1 | 26 |
| 01 | Bradford, Micah | | 0-1 | 0-0 | 1-2 | - 0 | 0 | 0 | 2 | - 1 | 1 | 2 | 0 | 0 | 6 |
| 03 | Joseph, Max | | 2-6 | 0-1 | 2-3 | - 0 | 6 | 6 | 2 | 6 | 1 | 1 | 0 | 1 | 22 |
| 05 | Golder, Markus | | 2-8 | 0-3 | 1-2 | 1 | 0 | 1 | 4 | 5 | 2 | 0 | 0 | 0 | 16 |
| 12 | Linssen, Marten | | 1-1 | 0.0 | 1-2 | - 1 | 1 | 2 | 0 | 3 | 0 | 0 | 0 | 1 | 4 |
| 21 | Smits, Derrik | | 1-3 | 0-0 | 0-0 | - 0 | 2 | 2 | 2 | 2 | 0 | 0 | 0 | 1 | 12 |
| 23 | McMillan, Mileek | | 0-0 | 0-0 | 0-0 | - 0 | 2 | 2 | 2 | - 0 | 0 | 1 | 0 | - 0 | 7 |
| 33 | Kiser, John | | 1-3 | 0.0 | 0-0 | 3 | 1 | 4 | 1 | 2 | 0 | 3 | 0 | 1 | 18 |
| | Team | | | | | 2 | 5 | 7 | | | | | | | |
| | Totals | | 26-61 | 2-13 | 18-25 | 16 | 33 | 49 | 22 | 72 | 10 | 14 | 2 | 8 | 200 |
| | FG % 1st Half: 12-32 37.5% 3FG % 1st Half: 1-8 12.5% FT % 1st Half: 9-12 75.0% | 21 | nd half: 14- nd half: 1- nd half: 9-1 | 5 20.09 | 6 Ga | mc: | %-61 2-13 8-25 | 15 | .6% .4% .0% | | | | | | Deadhall Rebounds 3 |

| Score by periods | İst | 2nd | Total |
|------------------|-----|-----|-------|
| Utah State | 31 | 34 | 65 |
| Valparaiso | 34 | 38 | 72 |



Game #6 Friday, Nov. 24, 2017 Valpo 77, Kent State 67

Official Basketball Box Score - Game Totals -- Final Statistics Kent State vs Valparaiso 11/24/17 7:30 p.m. at Savannah, Ga. - Savannah Civic Center

| n | int State 07 - 3-2 | | | | | | | | | | | | | | |
|-----|----------------------------|----|--------------|----------|--------|-------|------|------|-----|----|-----|-----|-----|-----|--------|
| | | | Total | 3-Ptr | | Re | boun | ds . | | | | | | | |
| пπ | Player | | FG-FGA | FG-FGA | FT-FTA | Off | Def | Tot | PF | TP | A | TO | Blk | Stl | Min |
| ((2 | DULING, BJ | f | 2-6 | 1-2 | 2-2 | 1 | - 0 | 1 | - 4 | 7 | 1 | 2 | 0 | - 0 | 13 |
| 13 | PETERSON, Mitch | £ | 3-5 | 3-4 | 1-2 | 2 | 6 | 8 | 1 | 10 | - 0 | 2 | 0 | - 0 | 33 |
| 01 | DE LA ROSA, Adonis | c | 3-3 | 0.0 | 4-4 | 2 | 5 | 7 | 4 | 10 | - 0 | 6 | 0 | 2 | 23 |
| 00 | AVERY, Jalen | g | 2-5 | 1-3 | 1-2 | - 0 | 0 | - 0 | 0 | 6 | 2 | 1 | 0 | - 0 | 2 |
| 23 | WALKER, Jaylin | g | 5-17 | 2-10 | 3-3 | - 0 | 2 | 2 | 1 | 15 | 3 | 3 | 0 | 1 | 31 |
| 03 | FREDERICK, Akiean | | 3-6 | 0-1 | 3-5 | 2 | 1 | 3 | 2 | 9 | 1 | 0 | 0 | 0 | 20 |
| 04 | JOHNSON, Taishaun | | 0-2 | 0-1 | 0-2 | - 0 | 1 | 1 | 1 | 0 | - 0 | - 0 | 0 | - 0 | |
| (6 | PIPPEN, Danny | | 2-5 | 1-3 | 2-2 | - 1 | 4 | 5 | 4 | 7 | 1 | 4 | 1 | - 0 | 2 |
| 32 | RIDENOUR, Desmond | | 0-1 | 0.0 | 0-0 | - 1 | 0 | 1 | 0 | 0 | 1 | - 0 | 0 | - 0 | - 2 |
| 55 | ZABO, Kevin | | 1-4 | 1-2 | 0-0 | - 0 | 0 | - 0 | 3 | 3 | 2 | 1 | 0 | - 0 | 14 |
| | Team | | | | | - 1 | 0 | 1 | | | | - 1 | | | |
| | Totals | | 21-54 | 9-26 | 16-22 | 10 | 19 | 29 | 20 | 67 | 11 | 20 | 1 | 3 | 200 |
| | FG % 1st Half: 9-27 33.3% | 2: | nd half: 12- | 27 44.49 | i Ga | nc: 2 | 1-54 | 38. | 9% | | | | | | Deadbo |
| | 3FG % 1st Half: 4-12 33.3% | | nd half: 5- | | | | 3-26 | | 6% | | | | | - 1 | Reboun |
| | FT % 1st Half: 5-8 62.5% | 2: | nd half: 11- | 14 78.69 | i Gar | mc: 1 | 6-22 | 72 | 7% | | | | | | 3,1 |

| | | | Total | 3-Ptr | | Ro | boun | ds | | | | | | | |
|-----|---|---|---------------------------|----------|--------|-------|-------|-----|------------|-----|-----|-----|-----|-----|---------------------------|
| пπ | Player | | FG-FGA | FG-FGA | FT-FTA | Off | Def | Tot | PF | TP | A | TO | Blk | Stl | Min |
| 00 | Hazen, Parker | f | 2-2 | 0-0 | 0-0 | 2 | - 0 | 2 | 1 | - 4 | - 0 | 2 | - 0 | - 0 | 10 |
| 10 | Burton, Joe | £ | 1-7 | 1-5 | 2-2 | 0 | 5 | 5 | 2 | 5 | - 0 | 2 | 2 | - 0 | 25 |
| 14 | Sorolla, Jaume | c | 0-0 | 0-0 | 0-0 | - 0 | 0 | - 0 | 2 | 0 | - 0 | - 0 | 0 | - 0 | 9 |
| ((2 | Walker, Tevonn | g | 5-12 | 0-4 | 7-8 | 1 | 3 | - 4 | 2 | 17 | 1 | 3 | 0 | - 1 | 28 |
| 04 | Evelyn, Bakari | g | 3-10 | 0-1 | 7-8 | - 1 | 0 | 1 | 1 | 13 | 6 | 2 | 0 | 2 | 30 |
| 01 | Bradford, Micah | | 0-0 | 0-0 | 0-0 | 0 | 0 | - 0 | 1 | 0 | 1 | 0 | 0 | - 0 | 6 |
| 03 | Joseph, Max | | 2-4 | 0-1 | 0-0 | - 1 | 2 | 3 | - 0 | 4 | 2 | - 1 | 0 | - 0 | 22 |
| (6 | Golder, Markus | | 5-7 | 2-3 | 3-3 | 0 | 3 | 3 | - 0 | 15 | 1 | 2 | 0 | - 1 | 19 |
| 12 | Linssen, Marten | | 5-5 | 0-0 | 2-5 | - 1 | 6 | - 7 | 3 | 12 | - 0 | - 0 | - 1 | 2 | 21 |
| 21 | Smits, Derrik | | 2-3 | 0-0 | 1-2 | 2 | 1 | 3 | 5 | 5 | 1 | 1 | 0 | - 0 | 8 |
| 23 | McMillan, Mileek | | 1-2 | 0-1 | 0-0 | - 0 | 2 | 2 | - 4 | 2 | - 0 | 2 | 0 | - 0 | 12 |
| 33 | Kiser, John | | 0-1 | 0-0 | 0-0 | 0 | 0 | - 0 | - 0 | 0 | - 0 | 0 | 0 | - 0 | 10 |
| | Team | | | | | - 0 | 3 | 3 | | | | - 1 | | | |
| | Totals | | 26-53 | 3-15 | 22-28 | 8 | 25 | 33 | 21 | 77 | 12 | 16 | 3 | 6 | 200 |
| | FG % 1st Half: 14-25 56.0% SFG % 1st Half: 1-9 11.1% | 2 | nd half: 12 nd half: 2 | 6 33.35 | % Gar | mc: | 3-15 | 20 | .1% .0% | | | | | | Deadbal Rebound 5.1 |
| | FT % 1st Half: 5-7 71.4% | 2 | nd half: 17- | 21 81.05 | % Gar | me: 2 | 22-28 | 78 | .6% | | | | | | 3,1 |

Officials: Blake Harris, Kevin Driver, Nick Meyer Technical fouls: Kent State-TEAM. Valparaiso-Burton, Joc.

| Score by periods | 1st | 2nd | Total |
|------------------|-----|-----|-------|
| Kent State | 27 | 40 | 67 |
| Valparaiso | 34 | 43 | 77 |

| Points | In Paint | Off T/O | 2nd Chance | Fast Break | Bench |
|--------|-------------|------------|---------------|---------------|-------|
| KENTST | 25 | 10 | 9 | 9 | 19 |
| VALPO | 38 | 25 | 11 | 8 | 38 |

Game #7 **Saturday, Nov. 25, 2017 Valpo 79, UNCW 70**

Official Basketball Box Score -- Game Totals -- Final Statistics UNCW vs Valparaiso 11/25/177:30 p.m. at Savannah, Ga. - Savannah Civic Center

| UNCW | 70 | • 2 | 2-3 | |
|------|----|-----|-----|--|
| | | | | |

| | | Total | 3-Ptr | | Ro | boun | ds | | | | | | | |
|------|------------------------------|-------------|----------|--------|-------|-------|-----|-----|-----|-----|-----|-----|-----|-------|
| ** | Player | FG-FGA | FG-FGA | FT-FTA | Off | Def | Tot | PF | TP | A | то | Blk | Stl | M |
| 15 | Cacok, Devontae f | 2-6 | 0-0 | 8-12 | 3 | 7 | 10 | - 5 | 12 | 1 | 3 | 2 | 0 | - 2 |
| 30 | Bryan, Marcus | 4-9 | 0-0 | 0-2 | 2 | 8 | 10 | 5 | 8 | 2 | 3 | 0 | 0 | - 2 |
| - 01 | Fornes, Jaylen g | 2-6 | 1-4 | 4-7 | 1 | 1 | 2 | 3 | 9 | 2 | 0 | 0 | - 0 | - 2 |
| 04 | Talley, Jordon g | 4-18 | 1-7 | 4-4 | 1 | 1 | 2 | 3 | 13 | 5 | 5 | 0 | 1 | - 3 |
| 21 | Taylor, Ty g | 4-9 | 2-4 | 3-5 | 3 | 0 | 3 | 2 | 13 | 1 | - 1 | 0 | 1 | - 2 |
| 03 | Richmond, Jaquel | 2-6 | 0-2 | 0.0 | - 0 | 1 | 1 | -4 | - 4 | 2 | 2 | 0 | 1 | - 2 |
| 05 | Gary, Jeffrey | 0.0 | 0-0 | 0.0 | - 0 | 2 | 2 | - 1 | 0 | 1 | - 0 | 0 | - 0 | - 1 |
| 12 | Estime, Jay | 4-6 | 1-3 | 2-2 | - 0 | 3 | 3 | 3 | 11 | 0 | 1 | 0 | 1 | - 2 |
| 14 | Powell, Nick | 0-1 | 0-1 | 0.0 | - 0 | 0 | - 0 | 0 | 0 | - 0 | - 1 | 0 | - 0 | |
| 33 | Kalina, Trey | 0-4 | 0-0 | 0.0 | 1 | 1 | 2 | 0 | 0 | 0 | 0 | 1 | 0 | |
| | Team | | | | 2 | - 4 | 6 | | | | | | | |
| | Totals | 22-65 | 5-21 | 21-32 | 13 | 28 | 41 | 26 | 70 | 14 | 16 | 3 | - 4 | 20 |
| | FG % 1st Half: 10-28 35.7% 2 | nd half: 12 | 37 32.45 | i Ga | me: 2 | 22-65 | 33. | 8% | | | | | | Dead |
| | 3FG % 1st Half: 3-9 33.3% 2 | nd half: 2- | 12 16.75 | % Gar | mc: | 5-21 | 23. | 8% | | | | | | Rebox |
| | FT % 1st Half: 12-18 66.7% 2 | nd half: 9- | 14 64.35 | % Ga | mc: 2 | 21-32 | 65. | 6% | | | | | | 4 |

| Val | paraiso 79 • 7-0 | | | | | | | | | | | | | | |
|-----|--|---|------------------------------|----------|--------|------|--------------|-----|----------|-----|-----|-----|-----|-----|------------------|
| | | | Total | 3-Ptr | | Rei | bouni | ds | | | | | | | |
| | Player | | FG-FGA | FG-FGA | FT-FTA | Off | Def | Tot | PF | TP | A | то | Blk | Stl | Mir |
| 00 | Hazen, Parker | - | 0-3 | 0-1 | 0.0 | 1 | 1 | 2 | 3 | 0 | - 0 | 1 | - 0 | - 0 | 13 |
| 10 | Burton, Joe | | 0.5 | 0-2 | 1-2 | 1 | 3 | - 4 | - 4 | 1 | 0 | 2 | 0 | 1 | 21 |
| 14 | Sorolla, Jaume | | 4-8 | 0-0 | 0.0 | 2 | 6 | - 8 | 3 | 8 | 1 | - 1 | 2 | - 0 | 27 |
| 02 | Walker, Tevonn | 8 | 3-11 | 0-2 | 10-12 | 2 | 4 | 6 | 3 | 16 | 0 | 2 | 0 | 1 | 24 |
| 04 | Evelyn, Bakari | 8 | 8-11 | 3-4 | 11-12 | -0 | 8 | 8 | 1 | 30 | 1 | 1 | 0 | - 0 | 32 |
| 00 | Bradford, Micah | | 2-4 | 1-2 | 0.0 | - 0 | 0 | 0 | 0 | 5 | 0 | 1 | 0 | 0 | 10 |
| 03 | Joseph, Max | | 2-3 | 0-0 | 0-1 | - 0 | - 4 | - 4 | - 1 | - 4 | - 0 | 1 | 0 | 2 | 16 |
| 05 | Golder, Markus | | 1-5 | 1-1 | 2-2 | 1 | 2 | 3 | 1 | 5 | 1 | 1 | - 1 | 0 | 21 |
| 12 | Linssen, Marten | | 0.0 | 0-0 | 0.2 | - 0 | 1 | 1 | - 1 | 0 | - 0 | - 0 | 0 | - 0 | - 3 |
| 21 | Smits, Derrik | | 2-3 | 0-0 | 1-2 | - 0 | 1 | 1 | - 4 | 5 | 0 | 2 | - 1 | 0 | 10 |
| 23 | McMillan, Mileek | | 1-2 | 0-0 | 0.0 | 2 | 0 | 2 | - 1 | 2 | - 0 | 2 | 0 | - 0 | - 4 |
| 33 | Kiser, John | | 0.0 | 0-0 | 3-4 | - 0 | - 4 | - 4 | 2 | 3 | 0 | 1 | 0 | 0 | 15 |
| | Team | | | | | 1 | 2 | 3 | | | | 1 | | | |
| | Totals | | 23-55 | 5-12 | 28-37 | 10 | 36 | 46 | 24 | 79 | 3 | 16 | 4 | - 4 | 200 |
| | FG % Ist Half: 14-34 FG % Ist Half: 4-8 | | 2nd half: 9- 2nd half: 1- | 21 42.99 | | | 3-55 5-12 | | 8% 7% | | | | | | Deadbo Reboun |
| - 3 | FT% to Helf 3.6 | | 2nd half 25 | | | mc 2 | | | 7% | | | | | | 4 |

| Score by periods | 1st | 2nd | Total |
|------------------|-----|-----|-------|
| UNCW | 35 | 35 | 70 |
| Valenziso | 35 | 44 | 79 |

2017-2018 Valparaiso Men's Basketball Valparaiso Combined Team Statistics (as of Dec 05, 2017) All games

| RECORD: | OVERALL | HOME | AWAY | NEUTRAL |
|----------------|---------|------|------|---------|
| ALL GAMES | 8-0 | 5-0 | 1-0 | 2-0 |
| CONFERENCE | 0-0 | 0-0 | 0-0 | 0-0 |
| NON-CONFERENCE | 8-0 | 5-0 | 1-0 | 2-0 |

| | | | | | Total | | 3-Poi | nt | F-Throw | | Rebounds | | | | | | | | | | | |
|----|------------------|-------|------|------|---------|------|---------|------|---------|------|----------|-----|-----|------|-----|----|-----|-----|-----|-----|-----|------|
| ## | Player | gp-gs | min | avg | fg-fga | fg% | 3fg-fga | 3fg% | ft-fta | ft% | off | def | tot | avg | pf | dq | a | to | blk | stl | pts | avg |
| 02 | Walker, Tevonn | 8-8 | 213 | 26.6 | 45-101 | .446 | 12-37 | .324 | 36-44 | .818 | 11 | 30 | 41 | 5.1 | 11 | 0 | 14 | 11 | 0 | 18 | 138 | 17.3 |
| 04 | Evelyn, Bakari | 8-8 | 204 | 25.5 | 28-61 | .459 | 8-23 | .348 | 28-34 | .824 | 2 | 25 | 27 | 3.4 | 12 | 0 | 30 | 17 | 1 | 9 | 92 | 11.5 |
| 05 | Golder, Markus | 8-0 | 155 | 19.4 | 28-56 | .500 | 7-17 | .412 | 20-25 | .800 | 10 | 23 | 33 | 4.1 | 14 | 0 | 10 | 8 | 6 | 6 | 83 | 10.4 |
| 10 | Burton, Joe | 6-6 | 136 | 22.7 | 19-39 | .487 | 6-20 | .300 | 5-6 | .833 | 5 | 18 | 23 | 3.8 | 9 | 0 | 5 | 9 | 3 | 1 | 49 | 8.2 |
| 21 | Smits, Derrik | 8-2 | 132 | 16.5 | 24-33 | .727 | 0-0 | .000 | 11-18 | .611 | 14 | 21 | 35 | 4.4 | 19 | 1 | 6 | 15 | 2 | 2 | 59 | 7.4 |
| 01 | Bradford, Micah | 8-0 | 92 | 11.5 | 18-41 | .439 | 9-26 | .346 | 10-17 | .588 | 0 | 7 | 7 | 0.9 | 15 | 0 | 9 | 8 | 0 | 4 | 55 | 6.9 |
| 14 | Sorolla, Jaume | 6-6 | 102 | 17.0 | 15-25 | .600 | 0-0 | .000 | 6-7 | .857 | 9 | 13 | 22 | 3.7 | 12 | 0 | 2 | 5 | 6 | 2 | 36 | 6.0 |
| 03 | Joseph, Max | 8-2 | 167 | 20.9 | 15-35 | .429 | 0-8 | .000 | 11-17 | .647 | 6 | 28 | 34 | 4.3 | 11 | 0 | 15 | 10 | 0 | 8 | 41 | 5.1 |
| 33 | Kiser, John | 8-0 | 140 | 17.5 | 10-17 | .588 | 4-6 | .667 | 16-21 | .762 | 12 | 19 | 31 | 3.9 | 11 | 0 | 9 | 5 | 1 | 6 | 40 | 5.0 |
| 23 | McMillan, Mileek | 8-0 | 83 | 10.4 | 11-24 | .458 | 3-6 | .500 | 7-9 | .778 | 5 | 11 | 16 | 2.0 | 20 | 1 | 4 | 10 | 4 | 1 | 32 | 4.0 |
| 12 | Linssen, Marten | 7-0 | 70 | 10.0 | 6-12 | .500 | 0-0 | .000 | 11-21 | .524 | 8 | 16 | 24 | 3.4 | 14 | 1 | 3 | 3 | 3 | 7 | 23 | 3.3 |
| 00 | Hazen, Parker | 8-8 | 106 | 13.3 | 5-14 | .357 | 0-3 | .000 | 6-10 | .600 | 6 | 9 | 15 | 1.9 | 13 | 0 | 4 | 10 | 0 | 0 | 16 | 2.0 |
| | Team | | | | | | | | | | 10 | 24 | 34 | | | | | 3 | | | | |
| | Total | 8 | 1600 | | 224-458 | .489 | 49-146 | .336 | 167-229 | .729 | 98 | 244 | 342 | 42.8 | 161 | 3 | 111 | 114 | 26 | 64 | 664 | 83.0 |
| | Opponents | 8 | 1600 | | 158-461 | .343 | 49-196 | .250 | 115-168 | .685 | 92 | 164 | 256 | 32.0 | 187 | 7 | 88 | 141 | 13 | 32 | 480 | 60.0 |

| TEAM STATISTICS | VALPO | OPP |
|------------------------|---------|---------|
| SCORING | 664 | 480 |
| Points per game | 83.0 | 60.0 |
| Scoring margin | +23.0 | - |
| FIELDGOALS-ATT | 224-458 | 158-461 |
| Field goal pct | .489 | .343 |
| 3 POINT FG-ATT | 49-146 | 49-196 |
| 3-point FG pct | .336 | .250 |
| 3-pt FG made per game | 6.1 | 6.1 |
| FREE THROWS-ATT | 167-229 | 115-168 |
| Free throw pct | .729 | .685 |
| F-Throws made per game | 20.9 | 14.4 |
| REBOUNDS | 342 | 256 |
| Rebounds per game | 42.8 | 32.0 |
| Rebounding margin | +10.8 | - |
| ASSISTS | 111 | 88 |
| Assists per game | 13.9 | 11.0 |
| TURNOVERS | 114 | 141 |
| Turnovers per game | 14.3 | 17.6 |
| Turnover margin | +3.4 | - |
| Assist/turnover ratio | 1.0 | 0.6 |
| STEALS | 64 | 32 |
| Steals per game | 8.0 | 4.0 |
| BLOCKS | 26 | 13 |
| Blocks per game | 3.3 | 1.6 |
| ATTENDANCE | 13086 | 2385 |
| Home games-Avg/Game | 5-2617 | 1-1353 |
| Neutral site-Avg/Game | - | 2-516 |

| Score by Periods | 1st | 2nd | Totals |
|------------------|-----|-----|--------|
| Valparaiso | 296 | 368 | 664 |
| Opponents | 220 | 260 | 480 |

| Date | Opponent | | Score | Att. |
|----------|--|--|--|--|
| 11-10-17 | NORTH PARK | W | 88-46 | 2682 |
| 11-13-17 | TRINITYCHRISTIAN | W | 83-46 | 2545 |
| 11/15/17 | at SIUE | W | 94-69 | 1353 |
| 11-19-17 | SELOUISIANA | W | 83-50 | 2651 |
| 11-21-17 | SAMFORD | W | 88-67 | 2259 |
| 11/24/17 | vs Kent State | W | 77-67 | 485 |
| 11/25/17 | vs UNCW | W | 79-70 | 547 |
| 11-28-17 | UTAHSTATE | W | 72-65 | 2949 |
| | 11-10-17 11-13-17 11/15/17 11-19-17 11-21-17 11/24/17 11/25/17 | 11-10-17 NORTH PARK 11-13-17 TRINITYCHRISTIAN 11/15/17 at SIUE 11-19-17 SELOUISIANA 11-21-17 SAMFORD 11/24/17 vs Kent State 11/25/17 vs UNCW | 11-10-17 NORTH PARK W 11-13-17 TRINITYCHRISTIAN W 11/15/17 at SIUE W 11-19-17 SELOUISIANA W 11-21-17 SAMFORD W 11/24/17 vs Kent State W 11/25/17 vs UNCW W | 11-10-17 NORTH PARK W 88-46 11-13-17 TRINITYCHRISTIAN W 83-46 11/15/17 at SIUE W 94-69 11-19-17 SELOUISIANA W 83-50 11-21-17 SAMFORD W 88-67 11/24/17 vs Kent State W 77-67 11/25/17 vs UNCW W 79-70 |

^{! =} Savannah Invitational (Campus sites/Savannah, Ga.) * = Conference game

2017-2018 Valparaiso Men's Basketball Valparaiso Team Game-by-Game (as of Dec 05, 2017) All games

TEAM STATISTICS

| | | | | Total | | 3-Pointers | | Free throws | | Rebounds | | | | | | | | | | |
|------------------|---------|-------|---|---------|------|------------|------|-------------|------|----------|-----|-----|------|-----|-----|-----|-----|-----|-----|------|
| Opponent | Date | Score | | fg-fga | pct | 3fg-fga | pct | ft-fta | pct | off | def | tot | avg | pf | a | t/o | blk | stl | pts | avg |
| NORTH PARK | 11-10-1 | 88-46 | W | 27-56 | .482 | 5-15 | .333 | 29-46 | .630 | 13 | 37 | 50 | 50.0 | 18 | 12 | 11 | 3 | 7 | 88 | 0.88 |
| TRINITYCHRISTIAN | 11-13-1 | 83-46 | W | 27-55 | .491 | 7-20 | .350 | 22-30 | .733 | 16 | 29 | 45 | 47.5 | 17 | 14 | 16 | 6 | 16 | 83 | 85.5 |
| at SIUE | 11/15/1 | 94-69 | W | 29-55 | .527 | 9-16 | .563 | 27-37 | .730 | 6 | 30 | 36 | 43.7 | 24 | 20 | 13 | 2 | 10 | 94 | 88.3 |
| SELOUISIANA | 11-19-1 | 83-50 | W | 32-58 | .552 | 10-28 | .357 | 9-10 | .900 | 9 | 24 | 33 | 41.0 | 20 | 19 | 15 | 2 | 9 | 83 | 87.0 |
| SAMFORD | 11-21-1 | 88-67 | W | 34-65 | .523 | 8-27 | .296 | 12-16 | .750 | 20 | 30 | 50 | 42.8 | 15 | 21 | 13 | 4 | 4 | 88 | 87.2 |
| vs Kent State | 11/24/1 | 77-67 | W | 26-53 | .491 | 3-15 | .200 | 22-28 | .786 | 8 | 25 | 33 | 41.2 | 21 | 12 | 16 | 3 | 6 | 77 | 85.5 |
| vs UNCW | 11/25/1 | 79-70 | W | 23-55 | .418 | 5-12 | .417 | 28-37 | .757 | 10 | 36 | 46 | 41.9 | 24 | 3 | 16 | 4 | 4 | 79 | 84.6 |
| UTAHSTATE | 11-28-1 | 72-65 | W | 26-61 | .426 | 2-13 | .154 | 18-25 | .720 | 16 | 33 | 49 | 42.8 | 22 | 10 | 14 | 2 | 8 | 72 | 83.0 |
| Valparaiso | | 664 | | 224-458 | .489 | 49-146 | .336 | 167-229 | .729 | 98 | 244 | 342 | 42.8 | 161 | 111 | 114 | 26 | 64 | 664 | 83.0 |
| Opponents | | 480 | | 158-461 | .343 | 49-196 | .250 | 115-168 | .685 | 92 | 164 | 256 | 32.0 | 187 | 88 | 141 | 13 | 32 | 480 | 60.0 |

Games played: 8 Points/game: 83.0 FG Pct: 48.9 3FG Pct: 33.6 FT Pct: 72.9 Rebounds/game: 42.8 Assists/game: 13.9 Turnovers/game: 14.3 Assist/turnover ratio: 1.0 Steals/game: 8.0 Blocks/game: 3.3

2017-2018 Valparaiso Men's Basketball Valparaiso Points-Rebounds-Assists (as of Dec 05, 2017) All games

| | | | 00 | 01 | 02 | 03 | 04 | 05 | 10 |
|------------------|----------|---------|------------|-----------|------------|------------|------------|-----------|------------|
| Opponent | Date | Score | HAZEN,PARK | BRADFORD, | WALKER,TEV | JOSEPH,MAX | EVELYN,BAK | GOLDER,MA | BURTON,JOE |
| NORTH PARK | 11-10-17 | 88-46 | w 2-2-1 | 20-1-2 | 7-4-3 | 10-1-2 | 4-7-1 | 12-10-0 | DNP |
| TRINITYCHRISTIAN | 11-13-17 | 83-46 | w 8-1-0 | 5-0-1 | 18-3-1 | 4-5-1 | 6-3-4 | 17-4-3 | DNP |
| at SIUE | 11/15/17 | 94-69 | w 0-1-0 | 8-0-2 | 22-4-3 | 5-6-1 | 14-3-7 | 10-5-2 | 7-3-0 |
| SELOUISIANA | 11-19-17 | 83-50 \ | w 0-3-1 | 8-2-1 | 7-2-1 | 2-4-2 | 14-2-4 | 8-1-1 | 18-4-3 |
| SAMFORD | 11-21-17 | 88-67 | w 2-0-1 | 8-4-1 | 26-9-5 | 6-5-6 | 1-1-3 | 11-6-0 | 16-5-1 |
| vs Kent State | 11/24/17 | 77-67 | w 4-2-0 | 0-0-1 | 17-4-1 | 4-3-2 | 13-1-6 | 15-3-1 | 5-5-0 |
| vs UNCW | 11/25/17 | 79-70 \ | w 0-2-0 | 5-0-0 | 16-6-0 | 4-4-0 | 30-8-1 | 5-3-1 | 1-4-0 |
| UTAHSTATE | 11-28-17 | 72-65 \ | N 0-4-1 | 1-0-1 | 25-9-0 | 6-6-1 | 10-2-4 | 5-1-2 | 2-2-1 |

| | | | | 12 | 14 | 21 | 23 | 33 |
|------------------|----------|-------|---|------------|------------|------------|------------|------------|
| Opponent | Date | Score | | LINSSEN,MA | SOROLLA,JA | SMITS,DERR | MCMILLAN,M | KISER,JOHN |
| NORTH PARK | 11-10-17 | 88-46 | W | 3-5-0 | DNP | 14-5-0 | 8-7-1 | 8-4-2 |
| TRINITYCHRISTIAN | 11-13-17 | 83-46 | W | 1-6-2 | DNP | 10-8-0 | 5-3-2 | 9-9-0 |
| at SIUE | 11/15/17 | 94-69 | W | 3-3-0 | 8-1-0 | 7-4-2 | 3-0-1 | 7-1-2 |
| SELOUISIANA | 11-19-17 | 83-50 | W | 1-0-1 | 2-2-0 | 12-6-3 | 5-0-0 | 6-3-2 |
| SAMFORD | 11-21-17 | 88-67 | W | DNP | 2-3-1 | 4-6-0 | 7-0-0 | 5-6-3 |
| vs Kent State | 11/24/17 | 77-67 | W | 12-7-0 | 0-0-0 | 5-3-1 | 2-2-0 | 0-0-0 |
| vs UNCW | 11/25/17 | 79-70 | W | 0-1-0 | 8-8-1 | 5-1-0 | 2-2-0 | 3-4-0 |
| UTAHSTATE | 11-28-17 | 72-65 | W | 3-2-0 | 16-8-0 | 2-2-0 | 0-2-0 | 2-4-0 |

2017-2018 Valparaiso Men's Basketball Valparaiso Game-by-Game Highs (as of Dec 05, 2017) All games

| Opponent | Date | Score | Points | Rebounds | Assists | Steals | Blocked shots |
|------------------|----------|-------|--------------------|------------------------------------|--|-------------------------------------|---|
| NORTH PARK | 11-10-17 | 88-46 | 20-Bradford, Micah | 10-Golder, Markus | 3-Walker, Tevonn | 2-Golder, Markus | 1-McMillan, Mileek Kiser, John Linssen, Marten |
| TRINITYCHRISTIAN | 11-13-17 | 83-46 | 18-Walker, Tevonn | 9-Kiser, John | 4-Evelyn, Bakari | 4-Walker, Tevonn | 3-Golder, Markus |
| at SIUE | 11/15/17 | 94-69 | 22-Walker, Tevonn | 6-Joseph, Max | 7-Evelyn, Bakari | 4-Walker, Tevonn | 1-Golder, Markus McMillan, Mileek |
| SELOUISIANA | 11-19-17 | 83-50 | 18-Burton, Joe | 6-Smits, Derrik | 4-Evelyn, Bakari | 2-Evelyn, Bakari Walker, Tevonn | 1-Evelyn, Bakari Sorolla, Jaume |
| SAMFORD | 11-21-17 | 88-67 | 26-Walker, Tevonn | 9-Walker, Tevonn | 6-Joseph, Max | 3-Walker, Tevonn | 1-Burton, Joe McMillan, Mileek Golder, Markus Sorolla, Jaume |
| vs Kent State | 11/24/17 | 77-67 | 17-Walker, Tevonn | 7-Linssen, Marten | 6-Evelyn, Bakari | 2-Linssen, Marten Evelyn, Bakari | 2-Burton, Joe |
| vs UNCW | 11/25/17 | 79-70 | 30-Evelyn, Bakari | 8-Sorolla, Jaume Evelyn, Bakari | 1-Evelyn, Bakari Golder, Markus Sorolla, Jaume | 2-Joseph, Max | 2-Sorolla, Jaume |
| UTAHSTATE | 11-28-17 | 72-65 | 25-Walker, Tevonn | 9-Walker, Tevonn | 4-Evelyn, Bakari | 2-Walker, Tevonn | 2-Sorolla, Jaume |

Individual Career History

| | | | | | | | Bradford, | Mical | 1 | | | | | | | | | | |
|---------------|----------------|----------------------|----------------|--------------|---------------|------|----------------|--------------|--------|----------|----------|------------|----------|----|----------|----------|--------|-----|--------------------|
| | | 1 | Total | 1 | 3-Point | 1 | F-Throw: | . | | Rebou | unde | 1 | | | | | | 1 | Scoring |
| Season | qp-qs | min/avg | fg-fga | pct | fg-fga | pct | ft-fta | pct | off | def | tot | avg | pf | fo | ast | to | blk | stl | pts avg |
| 2016-17 | 33-11 | 461/14.0 | 46-149 | .309 | 25-85 | .294 | 14-25 | .560 | 5 | 42 | 47 | 1.4 | 48 | 0 | 26 | 38 | 0 | 12 | 131 4.0 |
| 2017-18 | 8-0 | 92/11.5 | 18-41 | .439 | 9-26 | .346 | 10-17 | .588 | 0 | 7 | 7 | 0.9 | 15 | 0 | 9 | 8 | 0 | 4 | 55 6.9 |
| TOTAL | 41-11 | 553/13.5 | 64-190 | .337 | 34-111 | .306 | 24-42 | .571 | 5 | 49 | 54 | 1.3 | 63 | 0 | 35 | 46 | 0 | 16 | 186 4.5 |
| | | | | Burton, Joe | | | | | | | | | | | | | | | |
| | | 1 | Total | | 3-Point | - 1 | F-Throw: | ا | | Rebou | unds | 1 | | | | | | 1 | Scoring |
| Season | gp-gs | min/avg | fg-fga | pct | fg-fga | pct | ft-fta | pct | off | def | tot | avg | pf | fo | ast | to | blk | stl | pts avg |
| 2014-15* | 9-0 | 32/3.6 | 5-15 | .333 | 1-7 | .143 | 4-7 | .571 | 4 | 1 | 5 | 0.6 | 3 | 0 | 0 | 2 | 0 | 0 | 15 1.7 |
| 2015-16* | 30-0 | 377/12.6 | 47-106 | .443 | 25-63 | .397 | 23-39 | .590 | 8 | 35 | 43 | 1.4 | 39 | 1 | 19 | 19 | 2 | 7 | 142 4.7 |
| 2017-18 | 6-6 | 136/22.7 | 19-39 | .487 | 6-20 | .300 | 5-6 | .833 | 5 | 18 | 23 | 3.8 | 9 | 0 | 5 | 9 | 3 | 1 | 49 8.2 |
| TOTAL | 6-6 | 136/22.7 | 19-39 | .487 | 6-20 | .300 | 5-6 | .833 | 5 | 18 | 23 | 3.8 | 9 | 0 | 5 | 9 | 3 | 1 | 49 8.2 |
| All* | 45-6 | 545/12.1 | 71-160 | .444 | 32-90 | .356 | 32-52 | .615 | 17 | 54 | 71 | 1.6 | 51 | 1 | 24 | 30 | 5 | 8 | 206 4.6 |
| * Statistics | from prior t | eam/school | | | | | | | | | | | | | | | | | |
| | | | | | | | Evelyn, E | Bakari | | | | | | | | | | | |
| | | | Total | | 3-Point | | F-Throws | s | | Rebou | unds | | | | | | | | Scoring |
| Season | gp-gs | min/avg | fg-fga | pct | fg-fga | pct | ft-fta | pct | off | def | tot | avg | pf | fo | ast | to | blk | stl | pts avg |
| 2015-16* | 18-0 | 88/4.9 | 7-23 | .304 | 2-15 | .133 | | 1.000 | 2 | 7 | 9 | 0.5 | 14 | 0 | 4 | 8 | 0 | 0 | 24 1.3 |
| 2017-18 | 8-8 | 204/25.5 | 28-61 | .459 | 8-23 | .348 | 28-34 | .824 | 2 | 25 | 27 | 3.4 | 12 | 0 | 30 | 17 | 1 | 9 | 92 11.5 |
| TOTAL All* | 8-8 26-8 | 204/25.5 292/11.2 | 28-61 35-84 | .459 .417 | 8-23 10-38 | .348 | 28-34 36-42 | .824 .857 | 2 4 | 25 32 | 27 36 | 3.4 1.4 | 12 26 | 0 | 30 34 | 17 25 | 1 1 | 9 | 92 11.5 116 4.5 |
| ' | ' | • | 33-04 | .417 | 10-30 | .203 | 30-42 | .037 | 7 | JZ | 30 | 1.4 | 20 | U | 34 | 23 | ' | 4 | 110 4.5 |
| Statistics | ITOTTI PITOT I | eam/school | | | | | | | | | | | | | | | | | |
| | | | | | | | Golder, M | larkus | | | | | | | | | | | |
| | | | Total | | 3-Point | | F-Throws | s | | Rebou | unds | | | | | | | - 1 | Scoring |
| Season | gp-gs | min/avg | fg-fga | pct | fg-fga | pct | ft-fta | pct | off | def | tot | avg | pf | fo | ast | to | blk | stl | pts avg |
| 2017-18 | 8-0 | 155/19.4 | 28-56 | .500 | 7-17 | .412 | 20-25 | .800 | 10 | 23 | 33 | 4.1 | 14 | 0 | 10 | 8 | 6 | 6 | 83 10.4 |
| TOTAL | 8-0 | 155/19.4 | 28-56 | .500 | 7-17 | .412 | 20-25 | .800 | 10 | 23 | 33 | 4.1 | 14 | 0 | 10 | 8 | 6 | 6 | 83 10.4 |
| | | | | | | | Hazen, P | arker | | | | | | | | | | | |
| | | 1 | Total | | 3-Point | - 1 | F-Throw: | s | | Rebou | unds | - 1 | | | | | | - 1 | Scoring |
| Season | qp-qs | min/avg | fg-fga | pct | fg-fga | pct | ft-fta | pct | off | def | tot | avg | pf | fo | ast | to | blk | stl | pts avg |
| 2017-18 | 8-8 | 106/13.3 | 5-14 | .357 | 0-3 | .000 | 6-10 | .600 | 6 | 9 | 15 | 1.9 | 13 | 0 | 4 | 10 | 0 | 0 | 16 2.0 |
| TOTAL | 8-8 | 106/13.3 | 5-14 | .357 | 0-3 | .000 | 6-10 | .600 | 6 | 9 | 15 | 1.9 | 13 | 0 | 4 | 10 | 0 | 0 | 16 2.0 |
| | | | | | | | Joseph, | Max | | | | | | | | | | | |
| | | | Total | | 3-Point | | F-Throw: | s | | Rebou | unds | | | | | | | | Scoring |
| Season | gp-gs | min/avg | fg-fga | pct | fg-fga | pct | ft-fta | pct | off | def | tot | avg | pf | fo | ast | to | blk | stl | pts avg |
| 2014-15 | 28-0 | 306/10.9 | 16-37 | .432 | 4-12 | .333 | 15-28 | .536 | 9 | 19 | 28 | 1.0 | 31 | 1 | 31 | 27 | 3 | 8 | 51 1.8 |
| 2015-16 | 24-1 | 178/7.4 | 9-34 | .265 | 2-14 | .143 | 15-23 | .652 | 8 | 15 | 23 | 1.0 | 18 | 0 | 18 | 11 | 0 | 12 | 35 1.5 |
| 2016-17 | 32-3 | 705/22.0 | 60-145 | .414 | 21-63 | .333 | 41-57 | .719 | 28 | 65 | 93 | 2.9 | 77 | 2 | 57 | 32 | 10 | 27 | 182 5.7 |
| 2017-18 | 8-2 | 167/20.9 | 15-35 | .429 | 0-8 | .000 | 11-17 | .647 | 6 | 28 | 34 | 4.3 | 11 | 0 | 15 | 10 | 0 | 8 | 41 5.1 |
| TOTAL | 92-6 | 1356/14.7 | 100-251 | .398 | 27-97 | .278 | 82-125 | .656 | 51 | 127 | 178 | 1.9 | 137 | 3 | 121 | 80 | 13 | 55 | 309 3.4 |
| | | | | | | | Kiser, J | ohn | | | | | | | | | | | |
| | | | Total | | 3-Point | | F-Throws | s | | Rebou | unds | | | | | | | | Scoring |
| Season | gp-gs | min/avg | fg-fga | pct | fg-fga | pct | ft-fta | pct | off | def | tot | avg | pf | fo | ast | to | blk | stl | pts avg |
| 2016-17 | 25-1 | 245/9.8 | 18-32 | .563 | 1-9 | .111 | 8-10 | .800 | 17 | 36 | 53 | 2.1 | 27 | 0 | 16 | 6 | 6 | 4 | 45 1.8 |
| 2017-18 | 8-0 | 140/17.5 | 10-17 | .588 | 4-6 | .667 | 16-21 | .762 | 12 | 19 | 31 | 3.9 | 11 | 0 | 9 | 5 | 1 | 6 | 40 5.0 |
| TOTAL | 33-1 | 385/11.7 | 28-49 | .571 | 5-15 | .333 | 24-31 | .774 | 29 | 55 | 84 | 2.5 | 38 | 0 | 25 | 11 | 7 | 10 | 85 2.6 |

Individual Career History

| Season | gp-gs | min/avg | Total fg-fga | pct | 3-Point F-Throws | | | off | Rebo def | unds tot | avg | pf | fo | ast | to | blk | stl | Scorir pts | ng avg | |
|--|---|--|---|--------------------------------------|---|--------------------------------------|--|----------------------|------------------------------------|------------------------------|--------------------------------|---------------------------------|-----------------------------------|-----------------------|-----------------------------|-----------------------------|-----------------------|-----------------------------|-------------------|-----------------------------|
| 2017-18 TOTAL | 7-0 7-0 | 70/10.0 70/10.0 | 6-12 6-12 | .500 .500 | 0-0 0-0 | .000 | 11-21 .524 11-21 .524 | | 8 | 16 16 | 24 24 | 3.4 3.4 | 14 14 | 1 1 | 3 | 3 | 3 | 7 | 23 23 | 3.3 3.3 |
| | | | | | | ľ | McMillan, | Mileel | (| | | | | | | | | | | |
| Season 2017-18 | gp-gs 8-0 | min/avg 83/10.4 | Total fg-fga 11-24 | pct .458 | 3-6 .500 7-9 .778 | | off 5 | Rebo def | tot 16 | avg | pf 20 | fo 1 | ast 4 | to 10 | blk 4 | stl | 32 | avg 4.0 | | |
| TOTAL | 8-0 | 83/10.4 | 11-24 | .458 | 3-6 | .500 | · | | | | | 2.0 | 20 | 1 | 4 | 10 | 4 | 1 | 32 | 4.0 |
| | | | | | | | Smits, D |)errik | | | | | | | | | | | | |
| | | | Total | | 3-Point | | F-Throw | 1 | | Rebo | | | | | | | | | Scorin | • |
| Season 2016-17 | gp-gs 33-15 | min/avg 424/12.8 | fg-fga 48-100 | .480 | fg-fga 0-3 | .000 | ft-fta 16-38 | .421 | off 24 | def 47 | <u>tot</u> 71 | 2.2 | pf 75 | <u>fo</u> 2 | 25 | <u>to</u> 36 | 17 | stl 4 | <u>pts</u> 112 | avg 3.4 |
| 2017-18 TOTAL | 8-2 41-17 | 132/16.5 556/13.6 | 24-33 72-133 | .727 .541 | 0-0 0-3 | .000 | 11-18 27-56 | .611 .482 | 14 38 | 21 68 | 35 106 | 4.4 | 19 94 | 1 | 6 31 | 15 51 | 2 19 | 2 | 59 171 | 7.4 4.2 |
| | | | | | | | Sorolla, Jaume | | | | | | | | | | | | | |
| | | | Total | | 3-Point | | F-Throw | | | Rebo | unds | | | | | | | - | Scorir | ng |
| Season 2016-17 | gp-gs 32-9 | min/avg 611/19.1 | fg-fga 65-136 | pct .478 | fg-fga 0-1 | .000 | ft-fta 35-50 | .700 | off 51 | def 89 | tot 140 | avg 4.4 | pf 63 | <u>fo</u> 1 | ast 21 | <u>to</u> 26 | blk 30 | stl 5 | pts 165 | avg 5.2 |
| 2017-18 TOTAL | 6-6 38-15 | 102/17.0 713/18.8 | 15-25 80-161 | .476 .600 .497 | 0-1 0-0 0-1 | .000 | 6-7 41-57 | .700 .857 .719 | 9 | 13 102 | 22 162 | 3.7 4.3 | 12 75 | 0 | 2 23 | 5 31 | 6 36 | 2 | 36 201 | 6.0 5.3 |
| | 00 .0 | 7.07.0.01 | 00 101 | | | <u>'</u> | | <u>'</u> | | | | | | • | 20 | ٥. | | •1 | 20. | 0.0 |
| | | | | | | | Walker, T | evonr | | | | | | | | | | | | |
| C | | | Total | | 3-Point | | F-Throw | 1 | - 66 | Rebo | | | ¢ | - | | | LII. | | Scorin | • |
| Season 2014-15 2015-16 2016-17 2017-18 TOTAL | gp-gs 34-33 31-26 31-31 8-8 104-98 | min/avg 920/27.1 698/22.5 889/28.7 213/26.6 2720/26.2 | fg-fga 119-268 97-245 120-282 45-101 381-896 | .444 .396 .426 .446 .425 | fg-fga 27-79 28-92 29-100 12-37 96-308 | .342 .304 .290 .324 .312 | ft-fta pct 84-117 .718 52-80 .650 100-125 .800 36-44 .818 272-366 .743 | | off 37 28 45 11 121 | 78 76 130 30 314 | 115 104 175 41 435 | 3.4 3.4 5.6 5.1 4.2 | pf 62 75 91 11 239 | 0 2 2 0 4 | 57 50 40 14 161 | 52 41 41 11 145 | 3 3 1 0 7 | 37 24 41 18 120 | 274 369 | 10.3 8.8 11.9 17.3 |