

²⁰¹⁷⁻¹⁸ Valparaiso University Men's Basketball

Contact: AARON LEAVITT Aaron.Leavitt@valpo.edu **Office:** 219.464.6953 **Cell:** 219.476.6680 www.valpoathletics.com Valpo Sports Media Relations Athletics-Recreation Center 1009 Union Street Valparaiso IN 46383

2017-18 Schedule and Results

Date	Opponent Ti	ime/Result
Nov. 2	Robert Morris [exhibition]	W 117-69
Nov. 4	at Chicago State [exhibition]	W 77-42
Nov. 10	North Park	W 88-46
Nov. 13	Trinity Christian	W 83-46
Nov. 15	at SIUE	W 94-69
Nov. 19	Southeastern Louisiana !	W 83-50
Nov. 21	Samford !	W 88-67
Nov. 24	vs. Kent State !	W 77-67
Nov. 25	vs. UNCW !	W 79-70
Nov. 28	Utah State #	W 72-65
Dec. 7	at #21/21 Purdue	L 80-50
Dec. 9	at Ball State	L 71-70
Dec. 14	at Northwestern \$	L 84-50
Dec. 18	at Santa Clara	W 76-68
Dec. 20	at UC Riverside	L 73-60
Dec. 28	at Indiana State *	L 73-64
Dec. 31	Missouri State *	L 67-50
Jan. 3	at Bradley *	L 80-71
Jan. 6	Southern Illinois *	W 83-72
Jan. 10	Drake *	W 77-60
Jan. 13	at UNI *	L 81-76
Jan. 17	at Missouri State *	L 64-57
Jan. 21	Loyola *	L 70-54
Jan. 24	Evansville *	L 75-65
Jan. 27	at Illinois State *	L 76-65
Jan. 31	Indiana State *	W 69-63
Feb. 3	at Southern Illinois *	L 65-59
Feb. 7	at Evansville *	L 63-59
Feb. 11	Illinois State *	W 74-58
Feb. 14	at Loyola *	L 80-71
Feb. 17	Bradley *	W 77-64
Feb. 20	UNI *	L 68-63
Feb. 24	at Drake *	W 69-64
March 1	vs. Missouri State %	8:30 p.m.
March 2	vs. Southern Illinois %	6 p.m.
March 3	MVC Semifinal %	5 p.m.
March 4	MVC Title Game %	1 p.m.

All times Central. Home games in bold and played at Athletics-Recreation Center. ! – Savannah Invitational (Campus sites/Savannah, Ga.) # - Mountain West/Missouri Valley Challenge \$ - Game played at Allstate Arena (Rosemont, Ill.) % - State Farm MVC Tournament (St. Louis, Mo.) * - indicates Missouri Valley Conference game



@ValpoBasketball

Valparaiso (15-16, 6-12 MVC) Game #32 - Thursday, March 1 - 8:30 p.m. vs. Missouri State (17-14, 7-11 MVC) Scottrade Center (18,226) - St. Louis, Mo.

Next Up in Crusader Basketball: The Valparaiso University men's basketball team opens its inaugural visit to Arch Madness on Thursday night, as the tenth-seeded Crusaders begin action at the State Farm MVC Tournament against seventh-seeded Missouri State at 8:30 p.m. Valpo will have to win four games in four days to claim the tournament title.

Last Time Out: Valpo enters Arch Madness riding high, as the Crusaders closed out the regular season on Saturday afternoon in Des Moines, Iowa with a 69-64 victory over Drake. Sophomore Derrik Smits led the way for the Crusaders with a career-best 22 points, while the Valpo defense limited Drake to 33.9% shooting for the game.

Following the Crusaders: *MVC TV Network* (Valpo viewing area - NBC Sports Chicago; other networks - FOX Sports Midwest, FOX Sports Indiana, Fox Sports Kansas City) - John Rooney (PxP) and Rich Zvosec (Analyst) *Video Streaming* - outside regional footprint [IL, IN, IA, MO] - ESPN3 *Radio* - WVUR (95.1 FM, Valparaiso) - Todd Ickow (PxP) and David Huseman (Analyst)

Links for the live coverage will be available at ValpoAthletics.com.

Head Coach Matt Lottich: Matt Lottich (39-25) continued the Valparaiso University men's basketball program's run of success in his first season as head coach of the Crusaders, and is poised to keep the program at a high level in his second season in charge in 2017-2018. In his first season at the helm, Lottich guided Valpo to its fifth Horizon League regular season championship in the last six years as he led the Crusaders to 24 wins and an at-large berth into the NIT.

Series Notes: Missouri State holds a 15-8 advantage in the all-time series with Valpo. The Crusaders had won four straight in non-conference matchups this decade, but the Bears captured both MVC matchups this year - 67-50 in Valpo on Dec. 31 and 64-57 in Springfield on Jan. 17. Alize Johnson posted double-doubles in both games to lead Missouri State, while Max Joseph averaged team highs of 11 points and six rebounds per game over the two contests.



Valpo Men's Basketball

#ValpoInTheValley #GoValpo



²⁰¹⁷⁻¹⁸ Valparaiso University Men's Basketball

Contact: AARON LEAVITT Aaron.Leavitt@valpo.edu Office: 219.464.6953 Cell: 219.476.6680 www.valpoathletics.com

Valpo Sports Media Relations Athletics-Recreation Center 1009 Union Street Valparaiso IN 46383

@ValpoBasketball...

...and @ValleyHoops

- Valpo was selected to finish in sixth place in the MVC preseason poll, finishing just 12 points behind Southern Illinois for fifth place.

- Senior Tevonn Walker represented the Crusaders among the preseason All-Conference honorees, earning Second Team accolades.

...notes from Drake

- Valpo led by 14 with seven minutes to play in the first half before Drake reeled off a 16-0 run - the game would go into the half tied at 30-30.

- The Crusaders scored on six straight possessions early in the second half for a 12-2 run, going ahead 51-42 with 12:28 to go.

- Leading with nine points with under a minute remaining, the Crusaders saw their lead cut to two points with 29 seconds to play, but never surrendered the advantage.

- It was Valpo's first MVC road victory of the year, but was the seventh time in nine conference road contests it had been tied or led in the second half. - Sophomore Derrik Smits led the way for Valpo on his career day, finishing with 22 points on 10-of-14 shooting from the floor while also grabbing six rebounds.

- Markus Golder scored in double figures for the seventh consecutive game, going 6-of-10 from the floor for 13 points. He also narrowly missed his second double-double of the year, grabbing nine rebounds to share team-high honors with Walker, who also scored 11 points.

- Led by the play of Smits, Valpo doubled up Drake in points in the paint, 36-18.

- The Crusaders enjoyed their greatest advantage on the glass within MVC play, out-rebounding the Bulldogs 43-30. Valpo has now held the advantage on the boards in each of its last five games after an eight-game stretch in which it was outrebounded every time out.

...notes from UNI

- It was a slow start for both teams offensively, as UNI led just 2-0 6:30 into the game. Both teams eventually shot better than 60% from the field in the first half, however.

- Coming into the second half trailing by four, the Crusaders kept UNI from extending its lead past eight points in the second half, but each time Valpo would cut the lead to three points, the Panthers responded.

- Valpo had a shot to cut the lead to one point inside of the two-minute mark, but could not convert.

- For the game, the Crusaders shot 46% (23-of-50) to UNI's 55.3% (21-of-38) clip. Valpo was just 8-of-13 from the foul line, compared to the Panthers' 22-of-32 finish from the stripe.

- Bakari Evelyn led three Valpo players in double figures with 19 points, including three 3-pointers.

- Markus Golder scored in double figures for the sixth straight contest, going 6-of-9 from the floor for 14 points while adding five rebounds and three assists.

- Bennett Koch paced UNI with 25 points, going a perfect 8-of-8 from the field and 9-of-14 from the foul line.

- The loss dropped Valpo to 24-3 over the last 27 years on Senior Night.

...looking ahead

- With a win on Thursday, the Crusaders would face second-seeded Southern Illinois - who they split with in the regular season - in Friday night's quarterfinal.

...at neutral sites

- Valpo won a pair of neutral-site games at the Savannah Invitational in November, downing Kent State and UNCW in its only neutral-site contests this year prior to thie week.

- Valpo posted a 2-1 record last year in neutral-site games, downing Alabama and BYU in Las Vegas before falling to Milwaukee in Detroit at the HL Championship.

@MSUBearsHoops

- Missouri State enters Arch Madness with a 17-14 overall record and finished 7-11 in MVC play.

- The Bears finished in a three-way tie for seventh place in the conference and earned the seventh seed due to an RPI tiebreaker (all three teams owned the same head-to-head record against the other two).

- First Team All-Conference honoree Alize Johnson leads MSU, averaging 15.1 ppg and 11.4 rpg.

Crusaders In League Tournaments

Over the last 10 years, Valpo went 10-8 at the Horizon League Championships.
The Crusaders were just 2-4 in neutral-site league tournament games over that stretch, including a loss last year to Milwaukee in the HL quarterfinals.
Valpo would have to win four games this year to claim the conference tournament title, something it has never done.

Wearing the Gold Jerseys

- Valpo's team managers haven't had to pull out the road uniforms during conference tournament action for quite some time.

- The last time the Crusaders were the lower seed for a conference tournament game was as the fourth seed at top-seeded Milwaukee in March of 2011.

- That is the sole game in the last eight years during conference tournament play Valpo has worn its road uniform.

Plenty of Conference Wins

- Most years, a 6-12 record would have the Crusaders a couple seeds higher in the final MVC standings.

- Last season, a 6-12 record was good for eighth place - in 2015-16, it would have placed ninth, while in 2014-15, it would have finished seventh. - In fact, the six wins by a 10th place team matches the most by a squad which finished in 10th place in MVC action since the conference moved to 10 teams - the 1992-93 Creighton and 2012-13 Southern Illinois teams also finished 6-12.

Honorees

- Valpo had three players honored as the MVC unveiled its postseason awards over the last couple days.

- Sophomore Bakari Evelyn was named to the All-Newcomer Team, averaging 12.5 points and 3.0 assists per game on the year.

- Senior Tevonn Walker was chosen to the All-Defensive Team, finishing the regular season second in the conference in steals/game (1.7).

- It marked the second straight All-Defensive Team selection for Walker, who also earned the honor last season in the Horizon League.

- Sophomore Markus Golder claimed a spot on the conference's All-Bench Team, averaging 9.4 points and 4.4 rebounds per game as Valpo's sixth man.

- This season marks just the second time in the last 30 years (2007-08) that

Valpo hasn't had at least one First or Second Team All-Conference recipient.



²⁰¹⁷⁻¹⁸ Valparaiso University Men's Basketball

Contact: AARON LEAVITT Aaron.Leavitt@valpo.edu **Office:** 219.464.6953 **Cell:** 219.476.6680 www.valpoathletics.com Valpo Sports Media Relations Athletics-Recreation Center 1009 Union Street Valparaiso IN 46383

Third Time's the Charm?

Valpo will be facing a Missouri State squad which it lost two regular season games against in its tournament opener - a rarity over the years for the Crusaders.
Over the last 24 years, Valpo has faced a team it lost to twice in the regular season just four times in postseason action.

The Crusaders avenged a pair of regular season losses with postseason wins over Western Illinois in 1996 and 1999 en route to conference titles.
Valpo fell for a third time to Cleveland State in 2008 and Wright State in 2009.

Strength of The Valley

- This season's iteration of the Missouri Valley Conference has proven to be the Crusaders' most challenging conference slate in recent history.

- The MVC is currently ranked eighth in conference RPI and ninth in KenPom this season.

- Each of the other nine MVC programs is ranked 172nd or better in RPI and 159th or better in KenPom.

- Last year, seven of Valpo's nine league opponents ranked lower than the lowest MVC opponent this season in KenPom, as well as five in RPI.

Breaking Through

- Valpo finally broke through for its first MVC victory away from home in the regular season finale at Drake after being highly competitive in most of their road contests in conference play.

- The Crusaders were tied or led in the second half in seven of their nine MVC road games this season, but went just 1-8 in road play.

More Gold

- Valpo's strong play of late has come in conjunction with the best stretch of play this season from sophomore sixth man Markus Golder.

- Golder has scored in double figures in each of the last seven games, averaging 14.1 ppg and 4.9 rpg over that stretch.

- Golder is connecting at a 60.9% clip from the field over the last seven contests and is 14-for-27 from 3-point range in that time.

- Golder is the first Crusader to score in double figures off the bench in seven or more consecutive games since Stalin Ortiz recorded 10 straight efforts of 10+ points off the bench in the 2002-03 season.

Moving Up the Charts

- Tevonn Walker moved into Valpo's career top-20 in scoring in early January.
- Walker surpassed Mike Jones (1986-90) for 15th position last time out at Drake and now has scored 1,380 career points.

- Next up for Walker is Jeff Simmons (1978-82) in 14th place, who finished

his career with 1,395 career points. - Walker also moved into Valpo's career top-10 in steals last month and now ranks ninth with 149 career steals, just one behind Jamie Sykes for eighth position.

Media Relations Information

Requests to cover home men's basketball games should be made through Aaron Leavitt, Assistant Director of Athletics for Media Relations, by contacting 219.464.6953 or Aaron.Leavitt@valpo.edu . Credentials and media seating are available at the ARC for working media only. Updated statistics and notes from both schools will be available in the media room.

During the week, all player and coach interview requests should be directed to Aaron Leavitt. Media planning to attend practice should call ahead to confirm practice time. Game-day interviews prior to the contest are not permitted. Coach Lottich and requested players will be available following the game in the media room.

W V O Otanungs							
(En	d of Regi	ılar Sea	son)				
	MVC		Overall				
Team	W-L	Pct.	W-L	Pct.			
Loyola	15-3	.833	25-5	.833			
Southern Illinois	11-7	.611	19-12	.613			
Illinois State	10-8	.556	16-14	.533			
Drake	10-8	.556	16-15	.516			
Bradley	9-9	.500	19-12	.613			
Indiana State	8-10	.444	13-17	.433			
Missouri State	7-11	.389	17-14	.548			
Evansville	7-11	.389	17-14	.548			
UNI	7-11	.389	15-15	.500			
Valparaiso	6-12	.333	15-16	.484			

MVC Standings

State Farm MVC Tournament

Thursday, March 1

#8 Evansville vs. #9 UNI, 6 p.m. #7 Missouri State vs. #10 Valparaiso, 8:30 p.m.

Friday, March 2

#1 Loyola vs. Evansville/UNI, noon
#4 Drake vs. #5 Bradley, 2:30 p.m.
#2 Southern Illinois vs. Missouri State/Valpo, 6 p.m.
#3 Illinois State vs. #6 Indiana State, 8:30 p.m.

Saturday, March 3

1/8/9 vs. 4/5, 2:30 p.m. 2/7/10 vs. 3/6, 5 p.m.

Sunday, March 4 Championship game, 1 p.m.



Valparaiso University Men's Basketball

Contact: AARON LEAVITT Aaron.Leavitt@valpo.edu **Office:** 219.464.6953 **Cell:** 219.476.6680 www.valpoathletics.com

Valpo Sports Media Relations Athletics-Recreation Center 1009 Union Street Valparaiso IN 46383

We Are Young

- The Crusaders feature nine underclassmen on their roster.
- The active squad boasts two seniors, six sophomores and three freshmen.
- Valpo ranks 249th nationally in Ken Pomeroy's experience metric, which weights the experience of each player based on minutes played.

Valpo in the Valley

- A new era begins this year for Valpo men's basketball and the athletics department and University as a whole, as the 2017-18 year is Valpo's first as a member of the Missouri Valley Conference.

- The Valley is renowned for its men's basketball success on the national stage. Since the year 2000, The Valley has earned 33 bids to the NCAA Tournament – 18 automatic bids and 15 at-large berths – and has posted 27 tournament victories.

Since 2010, 12 MVC programs in the NCAA Tournament have combined for 16 victories.
The Crusaders are looking to carry over the success they've had in the past two-plus decades into The Valley.

- Over its last 13 years as a member of the Mid-Continent Conference (1994-2007), Valpo claimed nine regular season and eight tournament championships.

- Then, in a decade as a Horizon League member (2007-2017), the Crusaders won five regular season and two tournament titles.

Non-Conference Success

The Crusaders ended non-conference play with nine wins, missing out on double-figure victories in non-conference action for just the second time in the last six years.
Valpo owns a 60-23 (.723) record in pre-league action over the last six years.

Third-Best Start

- The loss to Purdue capped the Crusaders' open to the 2017-18 season as the third best in program history.

- Valpo ended up 8-0 to start this season - the only two starts in program history better than 8-0 both came from teams which boast renowned monikers.

- The World's Tallest Team (1944-45) won 11 straight contests to open that season en route to a 21-3 record.

- The best start all-time by a Crusader squad came from the Victory Five (1923-24), which won its first 22 games of the year and finished the season 24-4.

- The 8-0 month of November marked just the second perfect month for the Crusaders over the last 70 years (minimum three games played).

- The only other month where Valpo posted an undefeated mark came in February of 1998, as the Crusaders went 7-0 - a streak which eventually extended to a total of 13 straight wins as Valpo advanced to the Sweet 16.

Developing Pros

- Valpo has had an entire team's worth of talent from the past five years go on to professional basketball careers.

- Most notably, Alec Peters was selected by the Phoenix Suns with the 54th pick in the 2017 NBA Draft and is currently on a two-way contract with Phoenix and the Northern Arizona Suns of the G-League.

- Peters is currently averaging 17.1 points and 7.4 rebounds per game for the NAZ Suns and has appeared in nine games, scoring 16 points, for the Phoenix Suns.

- E. Victor Nickerson (2016) has also seen time in the G-League with the Fort Wayne MadAnts.
- Ryan Broekhoff (2013) highlights the Crusaders' international pros who have graduated in the last five years, as he currently stars for Lokomotiv in Russia's VTB United League and the EuroCup.

- Shane Hammink (2017) is playing for Bilbao Basket of Liga ACB in Spain - the top division - while Jubril Adekoya (2017), Vashil Fernandez (2016) and Kevin Van Wijk (2013) are all playing for CB Peñas Huesca of LEB Oro - Spain's second division.

- Lavonte Dority (2014) is playing for Den Helder Suns in the Netherlands, while Jordan Coleman (2014) has played for Omnia Basket in Italy's second division.

The International Flavor

- This year's squad continues the international pipeline that Valpo has cultivated over the past two decades.

- The Crusaders boast four international players on this year's roster from three countries.

Represented are Canada (Joseph and Walker), Spain (Sorolla) and Germany (Linssen).
Over the past 21 years, the Crusaders have welcomed 33 international players from 19 different countries.

Crusaders Sign Javon Freeman-Liberty

- One of the top prospects in the Class of 2018 in the state of Illinois, Javon Freeman-Liberty signed a National Letter of Intent during the early signing period and will join Valpo as a freshman for the 2018-19 season.

- Freeman-Liberty helped lead Whitney Young H.S. to the Illinois Class 4A state title last year as a junior, averaging 13.6 points, 5.2 rebounds and 2.1 assists per game.

- The 6'4" Chicago native is a consensus top-10 prospect in his class in Illinois and is ranked fifth overall in the state and 37th nationally among shooting guards by ESPN. He played his AAU basketball last summer for Meanstreets.

Tevonn Walker

- Walker was named to the MVC All-Defensive Team this week.

- Walker paced the Crusaders at Loyola with 18 points and matched his career high with five assists for the second straight game.

- Walker tied his career high with five assists to go with 14 points, six rebounds and three steals in the win over Illinois State.

- Walker matched his career high with 26 points (10-16 FG; 5-8 3PT) in the win over Drake, adding a team-high six rebounds as well.

- Walker moved into Valpo's top-20 in career scoring at Bradley, leading all players with 25 points and pacing the Crusaders with seven rebounds.

- Walker returned from a four-game absence due to illness at Indiana State, tying for team-high honors with 19 points.

- Walker narrowly missed a double-double, leading the Crusaders with 25 points and nine rebounds in the win over Utah State.

- Walker was named to the All-Tournament Team at the Savannah Invitational.

- Walker led Valpo with 17 points in the win over Kent State and followed with 16 points and six rebounds in the victory against UNCW.

- Walker set a new career high with 26 points in the win over Samford, adding nine rebounds, a career-best five assists and three steals.

- Walker scored 18 of his game-high 22 points in the first half in the win at SIUE while also picking up four steals.

- Walker tallied a game-high 18 points and four steals in the win over Trinity Christian, surpassing the 1,000-point milestone for his career with his first basket.

- Walker is the Crusaders' leading returning scorer, as he averaged 11.9 points and 5.6 rebounds last season as a junior and was named to the Horizon League All-Defensive Team.

- Walker scored in double figures 19 times in 2016-17, including five 20+ point games. - Walker declared for the 2017 NBA Draft on April 13 and later withdrew his name from consideration on May 3.

Max Joseph

- Joseph scored eight points, grabbed six rebounds and handed out a team-best six assists in the win over Bradley.

- Joseph scored 10 of his 12 points in the second half and added five rebounds, five assists and three steals in the win over Illinois State.

- Joseph finished with 10 points and five rebounds at UNI.

- Joseph tallied 16 points (6-7 FG; 3-3 3PT), tied his career best for 3-pointers and set a new career high with eight assists in the win over Drake.

- Joseph set a new career best with 17 points, including a career-high three 3-pointers, and also grabbed seven rebounds and handed out four assists in the win over SIU.

- Joseph led the Crusaders in scoring (13) and rebounding (five) against Missouri State. - Joseph scored 13 points in 32 minutes off the bench and pulled down a team-best seven rebounds at Indiana State.

- Joseph tied his career best with 15 points (5-9 FG) at UC Riverside.
- Joseph pulled down a career-best 11 rebounds and added eight points at Ball State.
- Joseph played in 32 games for the Crusaders last year as a junior, starting three times.

- Joseph averaged 5.7 points and 2.9 rebounds per game while playing an average of 22 minutes per contest.



²⁰¹⁷⁻¹⁸ Valparaiso University Men's Basketball

Contact: AARON LEAVITT Aaron.Leavitt@valpo.edu **Office:** 219.464.6953 **Cell:** 219.476.6680 www.valpoathletics.com Valpo Sports Media Relations Athletics-Recreation Center 1009 Union Street Valparaiso IN 46383

Micah Bradford

- Bradford recorded nine points and a pair of steals in the win over Indiana State.
 Bradford set a new career best for the third straight game, finishing with a Valpo season-best nine assists at UNI to go with eight points.
- Bradford broke his then-career high with seven assists in the win over Drake.
- Bradford set a then-career high with six assists, matched his career high with five rebounds and scored eight points in the win over SIU.
- Bradford recorded eight points, three assists and a pair of steals at Bradley.
- Bradford tallied nine points, four rebounds and three assists without comitting a turnover at Northwestern.
- Bradford scored eight points apiece in three consecutive games against SIUE, Southeastern Louisiana and Samford.
- Bradford led all players and set a new career high with 20 points (8-12 FG) in the season-opening victory over North Park.
- Bradford appeared in all 33 games for the Crusaders as a freshman in 2016-17, averaging 4.0 points in 14 minutes per game.

John Kiser

- Kiser pulled down a game-high eight rebounds at Loyola.
- Kiser played 30 minutes off the bench and tied his career high with nine rebounds in the win over Illinois State.
- Kiser scored eight points and led Valpo with six rebounds at Evansville.
- Kiser paced the Crusaders at Illinois State with seven rebounds.
- Kiser returned to action versus Loyola after missing six games due to injury, tying for team-high honors with six rebounds.
- Kiser scored six points and grabbed a team-best six rebounds in the win at Santa Clara.
- Kiser narrowly missed a double-double against Trinity Christian, setting new career highs with nine points and nine rebounds.
- Kiser matched his then-career best in the season opener against North Park, scoring eight points off the bench while adding four rebounds.
- Kiser, a walk-on last year as a freshman, received a scholarship prior to this season.
- Kiser saw action in 25 games in his first season with the Crusaders.
- Kiser played an average of 9.8 minutes/game, a mark which increased to 15.4 minutes/game over the season's final 10 games.

Derrik Smits

- Smits smashed his career high in scoring last time out at Drake, going 10-of-14 from the floor for 22 points while also pulling down six rebounds.
- Smits set a then career-best at Illinois State, going 7-of-13 from the field for 17 points.
- Smits tied his then-career high with 14 points (4-6 FG; 6-8 FT) versus Loyola.
- Smits reached double figures for the third time in a four-game stretch versus Drake, recording 10 points and four rebounds in the victory.
- Smits finished with 11 points and five rebounds in the win over SIU.
- Smits tallied 10 points in 19 minutes off the bench versus Missouri State.
- Smits set a new career best with six made free throws and finished with 12 points and six rebounds at Ball State.
- Smits went 6-for-6 from the floor, finishing with 12 points and six rebounds versus SELA. - Smits was a perfect 5-of-5 from the field for 10 points and set a new career high
- with eight rebounds in the win over Trinity Christian.
- Smits set a new career best in the win over North Park in the season opener with 14 points.
 Smits appeared in all 33 games for the Crusaders during his first season of action, starting 15 consecutive games Dec. 28-Feb. 17.
- Smits averaged 3.4 points and 2.2 rebounds per game in 12.8 minutes per game.

Jaume Sorolla

- Sorolla scored eight points and matched his career high with four blocks versus Bradley. - Sorolla went 6-of-7 from the floor for 12 points, five rebounds and three blocked shots at Loyola.
- Sorolla set new career bests with four blocked shots and three steals at Evansville.
- Sorolla hit all four of his field goal attempts for nine points at UNI.
- Sorolla tallied nine points in 17 minutes off the bench in the win over Drake.
- Sorolla set a new career high with 17 points (5-6 FG; 7-8 FT) in just 12 minutes of action in the win over SIU.
- Sorolla set a season high, leading all players with 10 rebounds at #21/21 Purdue.

- Sorolla recorded a then-career high with 16 points (5-6 FG; 6-7 FT) and also grabbed eight boards in the win over Utah State.

- Sorolla tallied eight points and tied for team-high honors with eight rebounds in the win over UNCW.
- Sorolla played in 32 games, making nine starts, for the Crusaders during his freshman season.
- Sorolla scored in double figures five times and grabbed at least 10 rebounds twice. - Sorolla stepped up his game within Horizon League play, averaging 6.9 points and 4.9 rebounds per game on 54.8% shooting.

Bakari Evelyn

- Evelyn was named to the MVC All-Newcomer Team this week.
- Evelyn tallied a team-high 19 points against UNI.
- Evelyn led all players with 22 points, including four 3-pointers, in the win over Illinois State.
- Evelyn tied for team-high honors with 15 points at Evansville.
- Evelyn narrowly missed a double-double at SIU, finishing with 13 points and a career-best nine rebounds.
- Evelyn scored 20 points for the second straight contest, leading Valpo for a fourth straight game in the win over Indiana State.
- Evelyn led the Crusaders for a third consecutive game, posting 20 points at Illinois State.
- Evelyn scored 17 of his game-high 19 points in the second half against Loyola.
- Evelyn hit four 3-pointers en route to a team-high 19 points and also set a season high with four steals at UNI.
- Evelyn went 4-for-5 from 3-point range and finished with 14 points and four assists in the home win over SIU.
- Evelyn set a career best by making his first five 3-point attempts, ultimately going 7-of-8 from the field and tying for team-high honors with 19 points at Indiana State-Evelyn was named co-MVP of the Savannah Invitational.
- Evelyn recorded 13 points and six assists in the victory over Kent State, and then smashed his career high with 30 points (8-11 FG; 3-4 3PT; 11-12 FT) in the win over UNCW, while also grabbing eight rebounds.
- Evelyn tallied 14 points and seven assists in the win at SIUE the first Crusader to reach those marks in the same game since 2010.
- Evelyn is eligible for the first time for the Crusaders this year after sitting out last year following his transfer from Nebraska.
- Evelyn appeared in 18 games as a freshman for the Cornhuskers.
- Evelyn played as a high school senior for Hillcrest (Ariz.) Academy, averaging 25.4 points, 5.3 rebounds and 4.3 assists per game.

Markus Golder

- Golder was named to the MVC All-Bench Team this week.
- Golder continued his strong recent play, scoring in double figures for the seventh straight game last time out at Drake with 13 points and nine rebounds.
- Golder finished with 14 points on 6-of-9 shooting against UNI.
- Golder scored a team-high 16 points all of which came in the second half and seven rebounds in the win over Bradley.
- Golder went 7-of-10 from the floor, including three dunks, as he scored 16 points off the bench in the win over Illinois State.
- Golder connected on three 3-pointers for the second straight game and tied for team-high honors with 15 points at Evansville.
- Golder posted 13 points, six rebounds and a career-best five assists at SIU.
- Golder finished with a season-best 18 points at UNI (7-11 FG; 3-5 3PT) and also paced the Crusaders with six rebounds.
- Golder went 4-of-5 from the field and 5-of-5 from the foul line in a season-high 32 minutes versus SIU, finishing with 13 points, four rebounds and four assists.
- Golder registered 12 points, five rebounds and four assists in the win at Santa Clara.
- Golder hit 5-of-7 from the field in a 15-point effort in the victory over Kent State.
- Golder finished with 11 points and six rebounds in the win over Samford.
- Golder posted 10 points and five rebounds in the win at SIUE, becoming the first
- Crusader since 2009 to open his Valpo career with three straight double-figure games. - Golder scored 17 points on 6-of-9 shooting and added three assists and three blocks
- in the victory over Trinity Christian.
- Golder debuted for the Crusaders with a 12-point, 10-rebound double-double in



2017-18 Valparaiso University Men's Basketball

Contact: AARON LEAVITT Aaron.Leavitt@valpo.edu

Office: 219.464.6953 Cell: 219.476.6680 www.valpoathletics.com Valpo Sports Media Relations Athletics-Recreation Center 1009 Union Street Valparaiso IN 46383

the win over North Park.

- Golder comes to Valpo after playing last season at North Idaho College.
- Golder averaged 18.9 points per game on 55%/39%/81% shooting and 6.6 rebounds per game last season for NIC.

Parker Hazen

- Hazen knocked down both of his field goal attempts in the win over Kent State.
- Hazen scored eight points in the victory over Trinity Christian.
- Hazen was ranked seventh in his class in the state of Indiana by ESPN
- Hazen was named an Indiana Junior All-Star following his stellar 2015-16 season for Columbia City.

Marten Linssen

- Linssen pulled down five rebounds apiece in 11 minutes at Northwestern and in 18 minutes at Indiana State. - Linssen played a key 21 minutes off the bench in the win over Kent State, posting 12 points (5-5 FG) and seven rebounds.

- Linssen pulled down 14 rebounds over his first three games as a Crusader.
- Linssen played previously for Bayer Giants as a first user, splitting time between their Pro B squad and their NBBL youth team.
 Linssen was a member of the 2017 NBBL All-Star Team, averaging 12.8 points and 8.9 rebounds per game.
- Linssen was a member of the fourth-place u18 German national team at the 2016 u18 European Championships.

Mileek McMillan

- McMillan averaged 6.7 points per game over a three-game stretch (at Loyola, Bradley, UNI).
- McMillan averaged 0.7 points per game over a integrate succer (at Loyota, Dratey, etc.).
 McMillan went 4-for-5 from 3-point range for a career-best 12 points at home versus Evansville.
 McMillan made his first career start versus Missouri State, finishing with six points and three rebounds.

McMillan scored all seven of his points in the second half and came up with six points and urree rebounds.
 McMillan scored all seven of his points in the second half and came up with a key block versus Samford.
 McMillan was a key contributor to Merrillville's success as a junior, averaging nearly seven rebounds per game for the Pirates as they finished the year with a 22-2 record.

- McMillan stood out at the Indiana Top 80 camp last October, being named the camp's Mr. Defender.

Rvan Fazekas

- Fazekas is a transfer from Providence who will sit out this season and have two years of eligibility remaining.

- Fazekas appeared in 58 games in his two years with the Friars, making 19 starts.

- Fazekas was named an Indiana All-Star following his senior year at Marquette Catholic H.S., as well as a Indiana Junior All-Star after junior campaign.

Steven Helm

- Helm is a transfer from Carroll College who will sit out this season and have three years of eligibility remaining.

Helm averaged 6.3 points per game in 17.8 minutes per game as a freshman for Carroll in 2016-17.
Helm led the state in free throw shooting as a senior at Valparaiso H.S. and averaged a team-high 16.1 ppg.

Valpo When...

20)17-18	Under Lottich		2017-18	Under Lottich
Playing at home	10-4	25-6	Outrebounding opponents	13-3	35-5
Playing on the road	3-12	10-18	Outrebounded by opponents	2-12	4-18
Playing at a neutral site	2-0	4-1			
			Outscoring opponents	15-0	39-0
Playing at night (5 p.m. or later local)	11-13	28-20	Outscored by opponents	0-16	0-25
Playing during the day (noon-4:59 p.m.)	4-3	11-5	Better FG% than opponents	14-1	34-4
Playing during the morning (before noon)	0-0	0-0	Worse FG% than opponents	14-1	5-20
			worse i G/o than opponents	1-14	5-20
Leading at halftime	12-5	31-5	Better FT% than opponents	12-6	29-10
Tied at halftime	2-1	2-1	Worse FT% than opponents	3-10	10-15
Trailing at halftime	1-10	6-19			
Playing overtime	0-0	0-1	Fewer turnovers than opponents	7-5	18-9
			More turnovers than opponents	7-11	20-16
Playing in November	8-0	15-1	Scoring 80 or more points	6-0	17-1
Playing in December	1-6	5-8	Scoring 70-79 points	7-4	16-6
Playing in January	3-6	10-7	Scoring 60-69 points	2-5	6-8
Playing in February	3-4	9-7	Scoring less than 60 points	0-7	0-10
Playing in March	0-0	0-2			
			Opponents score 80 or more points	0-5	2-11
Playing on Sunday	2-2	7-3	Opponents score 70-79 points	2-6	8-8
Playing on Monday	2-0	5-0	Opponents score 60-69 points	9-5	18-5
Playing on Tuesday	2-1	4-2	Opponents score less than 60 points	4-0	11-1
Playing on Wednesday	3-6	5-7	Game decided by 5 points or less	1-4	4-6
Playing on Thursday	0-3	3-5	Game decided by 6-10 points	5-6	12-7
Playing on Friday	2-0	6-2	Game decided by 11-15 points	2-2	7-4
Playing on Saturday	4-4	9-6	Game decided by more than 15 points		16-8
			· · ·		

Superlatives

Double-Digit Scoring:

Valpo - 90. (Evelyn-21; Walker-21; Golder-18; Smits-10; Joseph-8; Burton-6; Sorolla-3; Bradford-1; Linssen-1; McMillan-1) Opponents - 81.

Double-Digit Rebounding:

Valpo - 3. (Golder-1; Joseph-1; Sorolla-1) Opponents - 9.

Double Doubles:

Valpo - 1. (Golder-1) Opponents - 7.

Dunks:

Valpo - 56. (Golder-22; Sorolla-10; Smits-7; Walker-5; Burton-3; Hazen-3; Joseph-2; Kiser-2; McMillan-2) Opponents - 38.



²⁰¹⁷⁻¹⁸ Valparaiso University Men's Basketball

Contact: AARON LEAVITT Aaron.Leavitt@valpo.edu **Office:** 219.464.6953 **Cell:** 219.476.6680 www.valpoathletics.com Valpo Sports Media Relations Athletics-Recreation Center 1009 Union Street Valparaiso IN 46383

2017-18 Valparaiso Men's Basketball Roster

#	Name	Pos.	Ht.	Wt.	Yr.	Hometown/High School [Prev. School]
0	Parker Hazen	F	6-7	210	Fr.	Columbia City, Ind./Columbia City
1	Micah Bradford	G	6-2	155	So.	Bourbonnais, Ill./Bradley-Bourbonnais
2	Tevonn Walker	G	6-2	210	Sr.	Montreal, Quebec/Vanier College
3	Max Joseph	G	6-2	210	Sr.	Montreal, Quebec/Vanier College
4	Bakari Evelyn	G	6-2	180	R-So.	Detroit, Mich./Hillcrest [Ariz.] Academy/Southfield Christian [Nebraska]
5	Markus Golder	G/F	6-6	195	R-So.	Portland, Ore./Clackamas [North Idaho]
12	Marten Linssen	F	6-8	240	Fr.	Dusseldorf, Germany/Schloss-Gymnasium Benrath
14	Jaume Sorolla	С	7-0	245	So.	Tortosa, Spain/Sunrise Christian [Kan.] Academy
15	Steven Helm	G	6-2	180	So.*	Valparaiso, Ind./Valparaiso [Carroll]
21	Derrik Smits	С	7-2	240	R-So.	Zionsville, Ind./Zionsville
23	Mileek McMillan	F	6-8	220	Fr.	Merrillville, Ind./Merrillville
33	John Kiser	G/F	6-5	205	So.	Noblesville, Ind./Noblesville
35	Ryan Fazekas	G/F	6-8	215	Jr.*	Chesterton, Ind./Marquette Catholic [Providence]
	* - in	dicates pla	iver mus	t sit out th	he 2017-18	8 season due to NCAA transfer regulations

* - indicates player must sit out the 2017-18 season due to NCAA transfer regulations

Coaching Staff

Head Coach: **Matt Lottich** (Stanford, 2004) – 2nd season Associate Head Coach: **Luke Gore** – 16th season Assistant Coaches: **David Ragland** – 2nd season; **Emanuel Dildy** – 1st season Director of Basketball Operations: **Joel Zimba** – 2nd season Strength and Conditioning Coach: **Derek Bol** – 6th season

Among the Missouri Valley Conference Leaders

Individual Leaders (among top 5)					
Tevonn Walker	Steals	2nd	1.7		
Te 3-Point Pct. Def Field Goal Pct. Steals	am Leaders (a ense	among top 3) 1st 3rd 3rd	.311 .449 7.5		

Pronunciation Guide

Bakari Evelyn - buh-KAR-ee EE-vuh-lynn John Kiser - KY-zer Marten Linssen – LYNN-sen Matt Lottich - lot-ICK Mileek McMillan - muh-LEEK

Jaume Sorolla - HAO-may [or goes by Jay] suh-ROY-uh Tevonn Walker - tuh-VONN (First syllable sounds like the Le in LeBron)

Valpo Versus Missouri State

All-time series: Missouri State leads 16-7 At Valpo: Missouri State leads 8-3 At Missouri State: Missouri State leads 7-4 At neutral site: Missouri State leads 1-0 Current streak: Missouri State W2 Current streak at Valpo: Missouri State W1 Current streak at Missouri State: Missouri State W1

Last 10 meetings: Tied 5-5

Last 10 Meetings								
Date	Site	W/L	Score					
Jan. 17, 2018	Springfield, Mo.	L	64-57					
Dec. 31, 2017	Valparaiso, Ind.	L	67-50					
Dec. 10, 2016	Springfield, Mo.	W	84-81					
Dec. 19, 2015	Valparaiso, Ind.	W	74-45					
Dec. 15, 2012	Springfield, Mo.	W	62-54					
Feb. 19, 2011	Valparaiso, Ind.	W	80-67					
Feb. 17, 1990	Valparaiso, Ind.	L	76-60					
Jan. 20, 1990	Springfield, Mo.	L	73-56					
Mar. 7, 1989	Springfield, Mo.	L	82-50					
Feb. 27, 1989	Springfield, Mo.	W	62-59					



²⁰¹⁷⁻¹⁸ Valparaiso University Men's Basketball

Contact: AARON LEAVITT Aaron.Leavitt@valpo.edu **Office:** 219.464.6953 **Cell:** 219.476.6680 www.valpoathletics.com Valpo Sports Media Relations Athletics-Recreation Center 1009 Union Street Valparaiso IN 46383



Matt Lottich Head Coach 2nd Season * Stanford, 2004 39-25 Overall and at Valpo

Matt Lottich continued the Valparaiso University men's basketball program's run of success in his first season as head coach of the Crusaders, and is poised to keep the program at a high level as he enters his second season in charge in 2017-2018.

In his first season at the helm of the Crusader men's basketball program, Lottich guided Valpo to its fifth Horizon League regular season championship in the last six years as he led the Crusaders to 24 wins and

an at-large berth into the NIT. Lottich's inaugural season as head coach was highlighted by a home win over a nationally-ranked Rhode Island squad, as well as neutral-site wins over Alabama and BYU to capture the MGM Grand Main Event.

Lottich coached the Horizon League Player of the Year and an NABC Third Team All-American in Alec Peters, guiding the senior as he closed out one of the top careers in program history. Peters enjoyed his finest season as a senior, ranking among the top-20 in the nation in both scoring and rebounding and breaking five of Valpo's career records.

Lottich was hired as the 22nd head coach in the history of the Valpo men's basketball program in April of 2016. Lottich, who had served the previous three seasons as an assistant coach on the Crusaders' staff, became just the program's fifth head coach in the last 36 years.

Lottich arrived at Valparaiso University in summer 2013 and helped guide the Crusaders to 78 victories over his three seasons as an assistant. Valpo won two Horizon League regular season championships and one league tournament title over those three years.

The Crusaders recorded the top two victory totals in program history over Lottich's final two years as an assistant. Valpo broke the previous school record for wins in a season during the 2014-2015 campaign, winning 28 games and earning a berth in the NCAA Tournament. Then, the 2015-2016 season saw Valpo win a program-record 30 games and advance to the NIT championship game at Madison Square Garden.

Lottich brings nearly a decade of professional playing experience to the head coaching position at Valparaiso University. Lottich spent eight years playing professionally in Japan for the Oita Heat Devils and the Osaka Evessa, earning All-Star recognition four times. He also played one season in Germany in the Bundesliga for the Dusseldorf Giants, played one season in New Zealand in the NBL for the Harbor Heat and was a member of the New Jersey Nets' summer league team in 2004.

Lottich played collegiately at Stanford University from 2000 through 2004. As a senior in 2003-2004, he helped lead the Cardinal to the Pac-10 title while earning NABC All-Star plaudits, awarded to the top-15 seniors in college basketball. He was also a member of the Wooden Award midseason watch list and was an Honorable Mention All Pac-10 selection as a senior. Lottich was also a member of the program's conference championship squad as a freshman in 2000-2001 and still ranks among Stanford's single-season and career leaders in 3-pointers made.

Off the court, Lottich came to Valpo from the National Collegiate Scouting Association, where he started in January 2013. Lottich ascended to the position of head scout during his time with the NCSA, which helps high school athletes navigate the world of college recruiting. Lottich also co-founded the TEAM Life Skills basketball camp in 2004 and spent nine years managing and developing the camp.

Lottich played his prep basketball at New Trier [III.] H.S., where he was named the Chicago Tribune Athlete of the Year in 2000 and holds the distinction of being the program's all-time leading scorer. Lottich graduated from Stanford University in 2004 and currently resides in Valparaiso with his wife, Kylan, and their four children: Grace, Matthan, Christian and Landon.

Valparaiso University Men's Basketball

Contact: AARON LEAVITT Aaron.Leavitt@valpo.edu **Office:** 219.464.6953 **Cell:** 219.476.6680 www.valpoathletics.com Valpo Sports Media Relations Athletics-Recreation Center 1009 Union Street Valparaiso IN 46383

#0 Parker Hazen Forward * 6'7" * 210 lbs. * Freshman Columbia City, Ind. Columbia City H.S.



2017-18: Earned starting assingment in his first career game Nov. 10 against North Park, tallying two points and two rebounds ... went on to start each of his first 10 games ... hit both of his field goal attempts in finishing with eight points in Nov. 13 win over Trinity Christian ... grabbed three rebounds in Nov. 19

win over Southeastern Louisiana ... knocked down both of his field goal attempts to finish with four points Nov. 24 in win against Kent State ... pulled down four rebounds in Nov. 28 win over Utah State ... tallied three points and four rebounds off the bench in Dec. 18 win over Santa Clara.

Prep: Ranked seventh in his class in the state of Indiana by ESPN ... named an Indiana Junior All-Star following his stellar 2015-16 season for Columbia City ... averaged 15.8 points and 6.6 rebounds per game as a junior, helping to lead Columbia City to its second consecutive sectional title ... played Spiece Indy Heat program in the Nike EYBL.

Personal: Son of Dave and Kathleen Hazen ... major is exercise science.

2017-18 SEASON HIGHS

Points	8, Trinity Christian (11/13/17)
Rebounds	4, twice (M.R. 12/18/17)
Assists	1, four times (M.R. 11/28/17)
Steals	1, at Santa Clara (12/18/17)
Blocks	1, at #21/21 Purdue (12/7/17)
FG Made	2, twice (M.R. 11/24/17)
3PT Made	
FT Made	4, Trinity Christian (11/13/17)

#00 Hazen, Parker


				Tota	d	3-Point	ers	Free th	rows	I	Rebou	nds								
Opponent	Date	gs	min	fg-fga	pct	3fg-fga	pct	ft-fta	pct	off	def	tot	avg	pf	а		blk	stl	pts	avg
NORTH PARK	11-10-1	*	15	0-0	.000	0-0	.000	2-4	.500	0	2	2	2.0	2	1	1	0	0	2	2.0
TRINITYCHRISTIAN	11-13-1	*	18	2-2	1.00	0-0	.000	4-6	.667	0	1	1	1.5	1	0	0	0	0	8	5.0
at SIUE	11/15/1	*	12	0-0	.000	0-0	.000	0-0	.000	0	1	1	1.3	1	0	2	0	0	0	3.3
SELOUISIANA	11-19-1	*	13	0-1	.000	0-1	.000	0-0	.000	0	3	3	1.8	1	1	1	0	0	0	2.5
SAMFORD	11-21-1	*	10	1-2	.500	0-0	.000	0-0	.000	0	0	0	1.4	2	1	2	0	0	2	2.4
vs Kent State	11/24/1	*	10	2-2	1.00	0-0	.000	0-0	.000	2	0	2	1.5	1	0	2	0	0	4	2.7
vs UNCW	11/25/1	*	13	0-3	.000	0-1	.000	0-0	.000	1	1	2	1.6	3	0	1	0	0	0	2.3
UTAHSTATE	11-28-1	*	15	0-4	.000	0-1	.000	0-0	.000	3	1	4	1.9	2	1	1	0	0	0	2.0
at #21/21 Purdue	12/07/1	*	15	0-3	.000	0-2	.000	0-0	.000	0	3	3	2.0	2	0	2	1	0	0	1.8
at Ball State	12/9/17	*	12	0-0	.000	0-0	.000	0-0	.000	1	1	2	2.0	2	0	2	0	0	0	1.6
at Northwestern	12/14/1		4	0-1	.000	0-0	.000	0-0	.000	0	0	0	1.8	0	0	1	0	0	0	1.5
at Santa Clara	12/18/1		15	1-1	1.00	0-0	.000	1-2	.500	1	3	4	2.0	1	0	0	0	1	3	1.6
at UC Riverside	12/20/1		3	0-0	.000	0-0	.000	1-2	.500	0	0	0	1.8	0	0	0	0	0	1	1.5
at Indiana State	12-28-1	*	9	0-1	.000	0-1	.000	0-0	.000	0	0	0	1.7	1	0	1	0	0	0	1.4
MISSOURISTATE	12-31-1		0	0-0	.000	0-0	.000	0-0	.000	0	0	0	1.6	0	0	0	0	0	0	1.3
at Bradley	01-03-1		5	0-0	.000	0-0	.000	0-0	.000	0	0	0	1.5	2	0	0	0	0	0	1.3
SOUTHERNILLINOIS	01-06-1		0	0-0	.000	0-0	.000	0-0	.000	0	0	0	1.4	0	0	0	0	0	0	1.2
DRAKE	01-10-1		1	0-0	.000	0-0	.000	0-0	.000	0	0	0	1.3	0	0	1	0	0	0	1.1
at UNI	01/13/1		dnp	-	-	-	-	-	-	-	-	-	-	-	-	-	-	-	-	-
at Missouri State	01/17/1		dnp	-	-	-	-	-	-	-	-	-	-	-	-	-	-	-	-	-
LOYOLACHICAGO	01-21-1		dnp	-	-	-	-	-	-	-	-	-	-	-	-	-	-	-	-	-
EVANSVILLE	01-24-1		dnp	-	-	-	-	-	-	-	-	-	-	-	-	-	-	-	-	-
at Illinois State	01/27/1		dnp	-	-	-	-	-	-	-	-	-	-	-	-	-	-	-	-	-
INDIANASTATE	01-31-1		dnp	-	-	-	-	-	-	-	-	-	-	-	-	-	-	-	-	-
at Southern Illinois	2/3/18		dnp	-	-	-	-	-	-	-	-	-	-	-	-	-	-	-	-	-
at Evansville	2/7/18		dnp	-	-	-	-	-	-	-	-	-	-	-	-	-	-	-	-	-
ILLINOISSTATE	02-11-1		2	0-0	.000	0-0	.000	0-0	.000	0	0	0	1.3	0	0	0	0	0	0	1.1
at Loyola Chicago	02/14/1		dnp	-	-	-	-	-	-	-	-	-	-	-	-	-	-	-	-	-
BRADLEY	02/17/1		1	0-0	.000	0-0	.000	0-0	.000	0	0	0	1.2	0	0	0	0	0	0	1.0
UNI	02/20/1		2	0-0	.000	0-0	.000	0-0	.000	0	1	1	1.2	1	0	2	0	0	0	1.0
at Drake	02/24/1		dnp	-	-	-	-	-	-	-	-	-	-	-	-	-	-	-	-	-
Totals		11	175	6-20	.300	0-6	.000	8-14	.571	8	17	25	1.2	22	4	19	1	1	20	1.0

Games played: 21 Minutes/game: 8.3 Points/game: 1.0 FG Pct: 30.0 3FG Pct: 0.0 FT Pct: 57.1 Rebounds/game: 1.2 Assists/game: 0.2 Turnovers/game: 0.9 Assist/turnover ratio: 0.2 Steals/game: 0.0 Blocks/game: 0.0

Valparaiso University Men's Basketball

Contact: AARON LEAVITT Aaron.Leavitt@valpo.edu **Office:** 219.464.6953 **Cell:** 219.476.6680 www.valpoathletics.com Valpo Sports Media Relations Athletics-Recreation Center 1009 Union Street Valparaiso IN 46383

#1 Micah Bradford Guard * 6'2" * 155 lbs. * Sophomore Bourbonnais, III. Bradley-Bourbonnais H.S.



2017-18: Opened season Nov. 10 against North Park with a career-high 20 points off the bench to lead the Crusaders ... also set new career best by hitting eight field goals (8-12) in just 16 minutes of action ... tallied five points and two steals in Nov. 13 win over Trinity Christian ... finished with eight points and a

pair of assists in win at SIUE Nov. 15 ... scored eight points - including two 3-pointers - in Nov. 19 victory over Southeastern Louisiana ... tallied eight points and four rebounds in win over Samford Nov. 21 ... scored five key points late in the first half of Nov. 25 win over UNCW ... finished with nine points, four rebounds and three assists without committing a turnover Dec. 14 at Northwestern ... knocked down pair of 3-pointers in eight-point effort in win at Santa Clara Dec. 18 ... scored eight points while also tallying three assists and two steals Jan. 3 at Bradley ... scored eight points, set a new career high with six assists and matched his career best with five rebounds in Jan. 6 win over Southern Illinois ... surpassed career high in the assist column the next time out, handing out seven assists - six of which came in the first half - of Jan. 10 win over Drake ... again broke his career high mark for assists for a third straight game Jan. 13 at UNI, dishing out a game-high nine assists to go with eight points ... tallied five points, three rebounds and three assists at Missouri State Jan. 17 ... finished with nine points and a pair of steals in Jan. 31 win over Indiana State ... missed Feb. 3 game at Southern Illinois due to illness; returned to action Feb. 7 at Evansville ... registered six points and four assists in win over Bradley Feb. 17 ... scored five points and picked up a pair of steals Feb. 20 against UNI ... totaled five points, two rebounds, three assists and two steals in Feb. 24 win at Drake.

2016-17: Appeared in all 33 games for the Crusaders as a freshman, starting on 11 occasions ... averaged 4.0 points in 14 minutes per game ... scored in double figures three times ... started 11 consecutive Horizon League contests for Valpo Jan. 12-Feb. 17, a stretch during which the Crusaders went 9-2 ... opened career with seven points in 14 minutes of run Nov. 11 versus Southern Utah ... tallied 12 points in Nov. 14 win over Coppin State, including a 4-for-4 effort from the foul line ... also grabbed a season-high five rebounds in the win over the Eagles, a mark he would match Feb. 2 at Milwaukee ... scored eight points apiece in wins over Indiana State (Dec. 17) and Chicago State (Dec. 28) ... made first career start at Youngstown State Jan. 12 ... poured in 11 points in Jan. 16 victory over Green Bay ... knocked down a trio of 3-pointers in win against Northern Kentucky Jan. 29 ... scored season-high 14 points in Feb. 2 victory at Milwaukee, going 5-of-8 from the field - including 3-for-4 from 3-point range - in a season-high 32 minutes of action ... handed out season-best four assists and tallied a pair of steals in Feb. 19 win at Detroit Mercy, as well as recording his first career dunk ... came up with highlight reel play against the Titans as well, hitting a 65-footer that didn't count at halftime buzzer as it ricocheted off of the shot clock before falling through the basket.

Prep: A four-year letterwinner for the Boilermakers ... All-Area choice as a senior, averaged 19.2 points, 5.2 rebounds, 3.9 assists and 3 steals per game ... two-time All-Conference selection ... averaged 21 points per game as a junior ... ranked among the top-20 prospects in the Illinois Class of 2016 ... finished career as Bradley-Bourbonnais' all-time leading scorer.

	CAREER HIGHS
Points	20, North Park (11/10/17)
Rebounds	5, three times (M.R. 1/6/18)
Assists	9, at UNI (1/13/18)
Steals	2, nine times (M.R. 2/24/18)
Blocks	1, twice (M.R. 1/17/18)
FG Made	8, North Park (11/10/17)
3PT Made	3, twice (M.R. 2/2/17)
FT Made	4, twice (M.R. 2/17/18)

Personal: Son of Barry and Aisha Bradford ... undecided upon major.

2017-18 SEASON HIGHS

Points 20, North Park (11/10/17) Rebounds 5, Southern Illinois (1/6/18) Assists 9, at UNI (1/13/18) Steals 2, eight times (M.R. 2/24/18) Blocks 1, twice (M.R. 1/17/18) FG Made 8, North Park (11/10/17) **3PT Made** 2, seven times (M.R. 1/6/18) FT Made 4, Bradley (2/17/18)

#01 Bradford, Micah

				Tota	ı	3-Point	ers	Free th	ows	I	Rebou	nds	1							
Opponent	Date	gs	min	fg-fga	pct	3fg-fga	pct	ft-fta	pct	off	def	tot	avg	pf	а	t/o	blk	stl	pts	avg
NORTH PARK	11-10-1		16	8-12	.667	2-6	.333	2-4	.500	0	1	1	1.0	1	2	1	0	1	20	20.0
TRINITYCHRISTIAN	11-13-1		18	1-6	.167	1-4	.250	2-4	.500	0	0	0	0.5	3	1	1	0	2	5	12.5
at SIUE	11/15/1		13	2-3	.667	1-1	1.00	3-5	.600	0	0	0	0.3	3	2	1	0	0	8	11.0
SELOUISIANA	11-19-1		13	2-5	.400	2-5	.400	2-2	1.00	0	2	2	0.8	4	1	1	0	1	8	10.3
SAMFORD	11-21-1		10	3-10	.300	2-8	.250	0-0	.000	0	4	4	1.4	1	1	1	0	0	8	9.8
vs Kent State	11/24/1		6	0-0	.000	0-0	.000	0-0	.000	0	0	0	1.2	1	1	0	0	0	0	8.2
vs UNCW	11/25/1		10	2-4	.500	1-2	.500	0-0	.000	0	0	0	1.0	0	0	1	0	0	5	7.7
UTAHSTATE	11-28-1		6	0-1	.000	0-0	.000	1-2	.500	0	0	0	0.9	2	1	2	0	0	1	6.9
at #21/21 Purdue	12/07/1		10	0-2	.000	0-1	.000	0-0	.000	0	2	2	1.0	2	2	1	0	0	0	6.1
at Ball State	12/9/17		12	1-4	.250	1-3	.333	0-0	.000	0	1	1	1.0	1	2	0	0	1	3	5.8
at Northwestern	12/14/1		26	3-6	.500	2-4	.500	1-5	.200	0	4	4	1.3	0	3	0	0	1	9	6.1
at Santa Clara	12/18/1		12	3-6	.500	2-4	.500	0-0	.000	0	0	0	1.2	3	1	1	0	0	8	6.3
at UC Riverside	12/20/1		26	1-11	.091	0-10	.000	1-2	.500	1	3	4	1.4	5	1	1	1	2	3	6.0
at Indiana State	12-28-1		18	1-4	.250	1-4	.250	0-0	.000	0	2	2	1.4	1	1	2	0	0	3	5.8
MISSOURISTATE	12-31-1		22	1-6	.167	0-4	.000	0-1	.000	0	2	2	1.5	2	1	0	0	0	2	5.5
at Bradley	01-03-1		28	2-11	.182	2-6	.333	2-4	.500	1	1	2	1.5	4	3	1	0	2	8	5.7
SOUTHERNILLINOIS	01-06-1		23	2-8	.250	2-4	.500	2-3	.667	1	4	5	1.7	3	6	1	0	0	8	5.8
DRAKE	01-10-1		21	1-6	.167	0-4	.000	0-0	.000	0	2	2	1.7	0	7	2	0	2	2	5.6
at UNI	01/13/1		28	4-12	.333	0-3	.000	0-5	.000	0	1	1	1.7	2	9	1	0	1	8	5.7
at Missouri State	01/17/1		25	2-5	.400	1-3	.333	0-0	.000	0	3	3	1.8	3	3	3	1	0	5	5.7
LOYOLACHICAGO	01-21-1		18	1-4	.250	0-2	.000	1-1	1.00	0	1	1	1.7	3	1	3	0	0	3	5.6
EVANSVILLE	01-24-1		11	0-2	.000	0-1	.000	0-3	.000	0	1	1	1.7	4	1	1	0	0	0	5.3
at Illinois State	01/27/1		11	1-3	.333	0-0	.000	0-0	.000	0	0	0	1.6	0	0	0	0	0	2	5.2
INDIANASTATE	01-31-1		19	4-7	.571	0-1	.000	1-2	.500	0	2	2	1.6	2	0	2	0	2	9	5.3
at Southern Illinois	2/3/18		dnp	-	-	-	-	-	-			-	-	-	-	-	-		-	-
at Evansville	2/7/18		15	2-2	1.00	1-1	1.00	0-0	.000	0	0	0	1.6	2	2	3	0	0	5	5.3
ILLINOISSTATE	02-11-1		16	0-3	.000	0-1	.000	2-2	1.00	0	0	0	1.5	1	2	1	0	2	2	5.2
at Loyola Chicago	02/14/1		6	0-1	.000	0-0	.000	0-0	.000	1	0	1	1.5	0	1	0	0	0	0	5.0
BRADLEY	02/17/1		11	1-2	.500	0-1	.000	4-4	1.00	0	0	0	1.4	2	4	2	0	0	6	5.0
UNI	02/20/1		14	2-3	.667	1-2	.500	0-0	.000	0	1	1	1.4	1	1	2	0	2	5	5.0
at Drake	02/24/1		21	2-5	.400	1-2	.500	0-0	.000	0	2	2	1.4	3	3	2	0	2	5	5.0
Totals		0	485	52-154	.338	23-87	.264	24-49	.490	4	39	43	1.4	59	63	37	2	21	151	5.0

Games played: 30 Minutes/game: 16.2 Points/game: 5.0 FG Pct: 33.8 3FG Pct: 26.4 FT Pct: 49.0 Rebounds/game: 1.4 Assists/game: 2.1 Turnovers/game: 1.2 Assist/turnover ratio: 1.7 Steals/game: 0.7 Blocks/game: 0.1

Valparaiso University Men's Basketball

Contact: AARON LEAVITT Aaron.Leavitt@valpo.edu **Office:** 219.464.6953 **Cell:** 219.476.6680 www.valpoathletics.com Valpo Sports Media Relations Athletics-Recreation Center 1009 Union Street Valparaiso IN 46383

#2 Tevonn Walker Guard * 6'2" * 210 lbs. * Senior Montreal, Quebec, Canada Vanier College

MEMBER OF MVC ALL-DEFENSIVE TEAM



2017-18: Led Crusaders with 18 points and four steals in Nov. 13 victory against Trinity Christian ... surpassed 1,000-point milestone for his career

against the Trolls with first basket, a fast-break dunk nine minutes into the game ... scored 18 of his game-high 22 points in the first half of Nov. 15 win at SIUE ... also picked up four rebounds, three assists and four steals in the win over the Cougars ... set new career highs for both points (26) and assists (5) in Nov. 21 victory over Samford ... also pulled down nine rebounds and recorded three steals against the Bulldogs ... earned All-Tournament Team honors at the Savannah Invitational ... led Crusaders with 17 points in Nov. 24 win over Kent State ... went 10-of-12 from foul line in 16-point, six-rebound effort in win over UNCW Nov. 25 ... set new career high with 10 made field goals (10-17) in finishing with 25 points and nine rebounds in Nov. 28 win over Utah State ... missed four games (Dec. 9-20) due to illness ... returned to lineup at Indiana State Dec. 28, tying for team-high honors with 19 points and adding five boards ... tallied 11 points and four rebounds Dec. 31 versus Missouri State ... came up one point shy of his career high with a 25-point effort at Bradley Jan. 3, including a 10-for-10 performance from the foul line ... also totaled a team-high seven rebounds against the Braves ... matched career best with 26 points in Jan. 10 win over Drake, going 10-of-16 from the floor - including 5-of-8 from the 3-point line - while also grabbing a team-best six boards ... tied career high with five steals Jan. 13 at UNI ... tallied 14 points Jan. 21 against Loyola ... finished with 14 points and six rebounds Jan. 24 versus Evansville ... scored 16 points Jan. 27 at Illinois State ... recorded 14 points and four steals ... paced Valpo with 16 points and added five rebounds field career high with five assists feb. 14 at Loyola ... finished with 13 points and four rebounds in home finale against UNI Feb. 20 ... matched season best with nine rebounds and added 11 points in Feb. 24 win at Drake.

2016-17: Started all 31 games he appeared in for the Crusaders as a junior ... named to the Horizon League All-Defensive Team ... averaged 11.9 points and 5.6 rebounds per game in 28.7 minutes per game of action ... ranked third on the team in scoring, second in rebounding and second in steals (41) ... ranked fifth in the Horizon League in steals, 12th in free throw percentage (.800) and 14th in rebounding ... moved up to third, sixth and 11th, respectively, in those three categories in league-only action ... scored in double figures 19 times on the year, including five efforts of at least 20 points ... scored 12 points and tied for team-high honors with six rebounds Nov. 17 at #4/4 Oregon ... knocked down four 3-pointers in 21-point effort in Dec. 10 win at Missouri State ... enjoyed a nearly perfect game to open Horizon League play Dec. 30 in a win at UIC, going 8-of-9 from the floor (2-2 3PT) and 5-of-5 from the foul line for a team-best 23 points ... scored 17 of his points in the win over the Flames in the second half ... registered double-double with 21 points and 10 rebounds in Jan. 8 victory over Detroit Mercy ... set a new career best with 12 free throws made (12-14) against the Titans and also recorded a career-high five steals ... tallied 14 points and a team-high nine rebounds in Jan. 14 win at Cleveland State, going 10-of-10 from the foul line ... recorded double-double with 13 points and 10 rebounds in victory over Northern Kentucky Jan. 29 ... registered another double-double with 11 points and a team-best 11 rebounds Feb. 19 in win at Detroit Mercy ... also matched career high against the Norse with four assists and tallied three steals ... talso matched career high against the Norse with four assists and tallied three steals ... matched career high with a team-best 25 points in NIT game at Illinois Mar. 14, going 9-of-14 from the floor while also grabbing eight rebounds.

2015-16: Played in 31 games during his sophomore campaign, starting on 26 occasions ... averaged 8.8 points and 3.4 rebounds per game ... tallied 50 assists on the season, third-most on the team ... scored in double figures on 13 occasions ... led Valpo in scoring four times ... paced Crusaders with 17 points in rout of Iona Nov. 15, going 5-of-8 from the field and a perfect 6-of-6 from the foul line ... knocked down 6-of-11 from the floor in 12-point, five-rebound effort in nationally-televised win at Rhode Island Nov. 17 ... led Valpo with 14 points at #25 Oregon Nov. 22 ... tied for team-high honors two nights later in win at Oregon State, finishing with 15 points ... after missing nearly a month due to injury, returned to lineup Dec. 19 in win over Missouri State with 18 points on 7-of-13 shooting and six rebounds ... set new career best with five assists and also pulled down six rebounds in Horizon League opener Jan. 2 versus UIC ... poured in a career-high 24 points to lead the Crusaders to win at Oakland Jan. 8 ... knocked down career-best six 3-pointers (6-of-8) against the Golden Grizzlies and also grabbed seven rebounds ... followed two days later with 21-point effort at Detroit, including an 8-of-10 mark from the foul line ... grabbed season-high nine rebounds in just 18 minutes of play in Jan. 18 win at Youngstown State ... scored 13 points at Quicken Loans Arena in win over Cleveland State Feb. 16.

2014-15: Appeared in all 34 games in his freshman season at Valpo, making 33 starts ... named to the Horizon League All-Freshman Team ... averaged 10.3 points and 3.4 rebounds per game ... ranked third on the team in scoring and led the Crusaders with 37 steals ... scored in double figures 19 times ... led Valpo in scoring three times and in assists on seven occasions ... opened career with 16-point effort in win over East Tennessee State Nov. 14, going 8-of-8 from the free throw line ... posted season-high four steals Nov. 21 against Arkansas-Pine Bluff, a mark he matched Feb. 15 at Milwaukee ... scored 16 points in just 17 minutes of action in win over Maine Nov. 23 ... poured in season-high 22 points at Oakland in Horizon League opener Jan. 2, going 8-of-13 from the field ... named Horizon League Freshman of the Week Jan. 5 ... pulled down a Valpo season-best 13 rebounds at Green Bay Jan. 23 ... scored in double figures in six consecutive games Jan. 26-Feb. 15 ... scored 19 points in league win over Detroit Feb. 4 ... led Valpo with 20 points in home win over Green Bay Feb. 13 ... capped streak of six straight games in double figures Feb. 15 at Milwaukee with 12 points and six rebounds ... two of his points against the Panthers came on a fast-break dunk over Milwaukee's 6'10" JJ Panoske, a play which ranked #9 on SportsCenter's Top 10 Plays of the Day ... named league Freshman of the Week for a second time Feb. 16, as well as the Lou Henson Navard National Player of the Week ... closed the regular season by scoring 11 points, hitting all four of his field goal attempts in regular season title-clinching win at Cleveland State Feb. 27 ... matched season high with three 3-pointers in the NCAA Tournament against Maryland Mar. 20, finishing with 14 points.

CAREER HIGHS

Points	26, twice (M.R. 1/10/18)
Rebounds	13, at Green Bay (1/23/15)
Assists	5, four times (M.R. 2/14/18)
Steals	5, twice (M.R. 1/13/18)
Blocks	1, eight times (M.R. 1/24/18)
FG Made	10, twice (M.R. 1/10/18)
3PT Made	6, at Oakland (1/8/16)
FT Made	12, Detroit Mercy (1/8/17)

Prep: One of just ten players named to the CCAA All-Canadian Team in 2013-14 ... named RSEQ Player of the Year as a senior and repeated as a member of the RSEQ First Team All-Star squad ... teamed up with fellow Crusader Max Joseph to lead 2013-14 Cheetahs to a 16-2 record in the regular season and the RSEQ league championship ... Vanier went on to win Provincial Championship as well and advanced to bronze medal match at CCAA National Championship ... also played football, where he was an All-League running back.

Personal: Tevonn is the son of Alicea Walker ... major is marketing with a computer science minor.

2017-18 SEASON HIGHS

Points	26, twice (M.R. 1/10/18)
Rebounds	9, three times (M.R. 2/24/18)
Assists	5, three times (M.R. 2/14/18)
Steals	5, at UNI (1/13/18)
Blocks	1, Evansville (1/24/18)
FG Made	10, twice (M.R. 1/10/18)
3PT Made	5, Drake (1/10/18)
FT Made	10, twice (M.R. 1/3/18)

#02 Walker, Tevonn

				Total		3-Point	ers	Free three	ows		Rebou	nds	1						
Opponent	Date	gs	min	fg-fga	pct	3fg-fga	pct	ft-fta	pct	off	def	tot	avg	pf	а	t/o	blk	stl	pts avg
NORTH PARK	11-10-1	*	26	2-8	.250	1-4	.250	2-3	.667	1	3	4	4.0	2	3	1	0	1	7 7.0
TRINITYCHRISTIAN	11-13-1	*	24	7-15	.467	2-5	.400	2-2	1.00	2	1	3	3.5	1	1	1	0	4	18 12.5
at SIUE	11/15/1	*	26	6-11	.545	3-4	.750	7-10	.700	0	4	4	3.7	1	3	0	0	4	22 15.7
SELOUISIANA	11-19-1	*	23	3-9	.333	1-5	.200	0-0	.000	0	2	2	3.3	0	1	3	0	2	7 13.5
SAMFORD	11-21-1	*	32	9-18	.500	3-8	.375	5-6	.833	3	6	9	4.4	1	5	1	0	3	26 16.0
vs Kent State	11/24/1	*	28	5-12	.417	0-4	.000	7-8	.875	1	3	4	4.3	2	1	3	0	1	17 16.2
vs UNCW	11/25/1	*	24	3-11	.273	0-2	.000	10-12	.833	2	4	6	4.6	3	0	2	0	1	16 16.1
UTAHSTATE	11-28-1	*	30	10-17	.588	2-5	.400	3-3	1.00	2	7	9	5.1	1	0	0	0	2	25 17.3
at #21/21 Purdue	12/07/1	*	23	4-12	.333	1-3	.333	1-2	.500	0	2	2	4.8	1	0	1	0	2	10 16.4
at Ball State	12/9/17		dnp	-	-	-	-	-	-	-	-	-	-	-	-	-	-	-	
at Northwestern	12/14/1		dnp	-	-	-	-	-	-	-	-	-	-	-	-	-	-	-	
at Santa Clara	12/18/1		dnp	-	-	-	-	-	-	-	-	-	-	-	-	-	-	-	
at UC Riverside	12/20/1		dnp	-	-	-	-	-	-	-	-	-	-	-	-	-	-	-	
at Indiana State	12-28-1	*	25	6-17	.353	2-10	.200	5-8	.625	1	4	5	4.8	3	1	2	0	1	19 16.7
MISSOURISTATE	12-31-1	*	28	3-9	.333	2-7	.286	3-5	.600	1	3	4	4.7	4	0	2	0	2	11 16.2
at Bradley	01-03-1	*	37	6-16	.375	3-8	.375	10-10	1.00	1	6	7	4.9	3	2	2	0	2	25 16.9
SOUTHERNILLINOIS	01-06-1	*	27	1-10	.100	1-4	.250	0-0	.000	1	7	8	5.2	4	2	2	0	2	3 15.8
DRAKE	01-10-1	*	35	10-16	.625	5-8	.625	1-1	1.00	2	4	6	5.2	1	3	5	0	2	26 16.6
at UNI	01/13/1	*	30	2-8	.250	0-2	.000	2-4	.500	0	3	3	5.1	4	2	2	0	5	6 15.9
at Missouri State	01/17/1	*	31	4-15	.267	0-6	.000	2-3	.667	3	2	5	5.1	2	1	3	0	1	10 15.5
LOYOLACHICAGO	01-21-1	*	37	6-15	.400	2-6	.333	0-1	.000	1	3	4	5.0	4	1	2	0	0	14 15.4
EVANSVILLE	01-24-1	*	36	3-12	.250	2-7	.286	6-7	.857	2	4	6	5.1	5	2	3	1	2	14 15.3
at Illinois State	01/27/1	*	33	4-13	.308	0-5	.000	8-9	.889	1	4	5	5.1	4	0	0	0	0	16 15.4
INDIANASTATE	01-31-1	*	30	4-8	.500	0-3	.000	6-10	.600	0	3	3	5.0	2	2	2	0	4	14 15.3
at Southern Illinois	2/3/18	*	37	6-12	.500	1-3	.333	3-6	.500	1	4	5	5.0	3	2	2	0	0	16 15.3
at Evansville	2/7/18	*	23	1-4	.250	0-3	.000	0-0	.000	0	1	1	4.8	4	1	2	0	0	2 14.7
ILLINOISSTATE	02-11-1	*	37	6-15	.400	1-6	.167	1-2	.500	2	4	6	4.8	0	5	2	0	3	14 14.7
at Loyola Chicago	02/14/1	*	39	5-15	.333	2-6	.333	6-8	.750	0	3	3	4.8	2	5	0	0	1	18 14.8
BRADLEY	02/17/1	*	37	2-8	.250	0-3	.000	4-4	1.00	0	4	4	4.7	3	2	1	0	1	8 14.6
UNI	02/20/1	*	36	4-11	.364	1-2	.500	4-4	1.00	2	2	4	4.7	3	0	2	0	1	13 14.5
at Drake	02/24/1	*	33	4-12	.333	1-2	.500	2-2	1.00	3	6	9	4.9	2	1	2	0	0	11 14.4
Totals		27	827	126-329	.383	36-131	.275	100-130	.769	32	99	131	4.9	65	46	48	1	47	388 14.4

Games played: 27 Minutes/game: 30.6 Points/game: 14.4 FG Pct: 38.3 3FG Pct: 27.5 FT Pct: 76.9 Rebounds/game: 4.9 Assists/game: 1.7 Turnovers/game: 1.8 Assist/turnover ratio: 1.0 Steals/game: 1.7 Blocks/game: 0.0

Valparaiso University Men's Basketball

Contact: AARON LEAVITT Aaron.Leavitt@valpo.edu **Office:** 219.464.6953 **Cell:** 219.476.6680 www.valpoathletics.com Valpo Sports Media Relations Athletics-Recreation Center 1009 Union Street Valparaiso IN 46383

#3 Max Joseph Guard * 6'2" * 210 lbs. * Senior Montreal, Quebec, Canada Vanier College



2017-18: Went 3-of-4 from the field in scoring 10 points in season-opening win over North Park Nov. 10 ... tallied four points and five rebounds in win over Trinity Christian Nov. 13 ... scored five points and grabbed a team-best six rebounds Nov. 15 in win at SIUE ... pulled down four rebounds and handed out two assists Nov. 19 in win over Southeastern Louisiana ... filled stat sheet with six points, five rebounds and a career-best six assists while committing just one turnover in win over Samford Nov. 21 ... scored four points,

grabbed three boards and handed out two assists in Nov. 24 win over Kent State ... finished with four points, four rebounds and two steals the next night as Crusaders beat UNCW ... posted six points and six rebounds off the bench in Nov. 28 win against Utah State ... tallied six points Dec. 7 at #21/21 Purdue ... set new career high with game-high 11 rebounds Dec. 9 at Ball State ... also contributed eight points and three assists in 32 minutes off the bench against the Cardinals ... posted eight points and four assists while matching his career best with four steals in win at Santa Clara Dec. 18 ... matched then-career high with 15 points on 5-of-9 shooting from the floor Dec. 20 at UC Riverside, adding three rebounds, three assists and three steals ... recorded 13 points (4-6 FG) and a team-best seven rebounds off the bench Dec. 28 at Indiana State ... followed with another 13-point effort in Dec. 31 start against Missouri State, going 4-of-7 from the field with two 3-pointers and leading the Crusaders with five rebounds ... notched four points and five rebounds Jan. 3 at Bradley ... set a new career high with 17 points in Jan. 6 win over Southern Illinois, going 6-of-9 from the field and hitting a career-best three 3-pointers ... also pulled down seven rebounds and handed out four assists against the Salukis ... followed with 16 points in Jan. 10 win against Drake, going 6-of-7 from the floor and hitting all three of his 3-point attempts to match career highs in both categories ... also set a new career high against the Bulldogs with eight assists ... tallied 10 points and grabbed five rebounds Jan. 13 at UNI ... recorded ne points and team-high seven rebounds and three steals in Feb. 11 win over Illinois State ... finished with eight points, six rebounds and a team-high six assists in win over Bradley Feb. 17 tallied eight points and four rebounds in Feb. 24 win at Drake.

2016-17: Played in 32 games for the Crusaders as a junior, starting three times ... averaged 5.7 points and 2.9 rebounds per game while playing an average of 22 minutes per contest ... averaged 1.1 steals/game within Horizon League play, good for 12th in the league ... opened season Nov. 11 in win over Southern Utah with 13 points and six rebounds, including a career-best 6-for-6 effort from the foul line ... set a new career high with 15 points on Nov. 14 in victory over Coppin State, going 6-for-7 from the floor ... filled up the stat sheet in Nov. 23 victory over BYU to win the MGM Grand Main Event, finishing with six points, eight rebounds and five assists ... set then-career best in the rebounding column and matched career high for assists against the Cougars ... registered eight points, four assists and three steals in Jan. 14 win at Cleveland State ... again matched career high with five assists and knocked down a pair of 3-pointers Jan. 16 in victory over Green Bay ... connected on all three of his field goal attempts, including two triples, in a 10-point effort in win over UIC Jan. 22 ... averaged 8.7 points per game over the season's final seven games, scoring at least seven points in all seven contests ... registered nine points and six rebounds in win over Milwaukee Feb. 21 ... closed regular season with 12-point effort at Northern Kentucky Feb. 26 ... set new career high with nine rebounds with against Milwaukee at the Horizon League Championship Mar. 4 ... earned start in NIT game at Illinois Mar. 14, finishing with nine points and five rebounds.

2015-16: Saw action in 24 games in his sophomore year at Valpo, averaging 7.4 minutes/game ... made first career start Nov. 18 agianst IU Kokomo ... set new career bests with five rebounds and five assists while also recording three steals in Nov. 15 rout of Iona ... surpassed career high for rebounds with seven versus IU Kokomo, while matching career best with five assists and scoring six points ... tied career high by scoring nine points in Nov. 19 win over Trinity Christian ... hit all four of his free throw attempts in the victory over the Trolls to set new career best ... scored two points and handed out two assists in Jan. 18 victory at Youngstown State ... grabbed two rebounds Jan. 28 against Cleveland State ... matched career high with four free throws in six-point effort against Youngstown State Jan. 30.

2014-15: Appeared in 28 games in his first season as a Crusader ... averaged 10.9 minutes per game off the bench ... debuted Nov. 14 against East Tennessee State with three points in 14 minutes ... played 22 minutes against IU South Bend Nov. 19, grabbing four rebounds and handing out three assists ... scored seven points, grabbed four rebounds and tallied four steals - the latter two season highs - in win over Trinity International Dec. 10 ... stepped up as the backup point guard following Keith Carter's injury, averaging 16.4 minutes per game in the 10 games Carter missed, nine of which were Valpo wins ... had assist-to-turnover ratio of better than 2-to-1, committing just nine turnovers in 164 minutes, during that stretch ... had season-best nine points in season-high 26 minutes of playing time in win over UIC Jan. 8, going a perfect 3-of-3 from the field, including two 3-pointers ... also grabbed three rebounds and dished out three assists against the Flames ... also had three assists Jan. 10 versus Cleveland State, Jan. 20 at Youngstown State and Jan. 31 at UIC ... went on Athletes in Action trip to Poland during summer of 2015.

Prep: Joined forces with fellow Crusader Tevonn Walker at Vanier College last year ... helped Cheetahs to a 16-2 record in the regular season and the RSEQ league championship ... Vanier went on to win Provincial Championship as well and advanced to bronze medal match at CCAA National Championship ... earned First Team All-Star honors at the national tournament ... a RSEQ Second Team All-Star ... averaged 10 points, 5.9 rebounds and 3.4 assists per game, the latter mark ranking fifth in

	CAREER HIGHS
Points	17, Southern Illinois (1/6/18)
Rebounds	11, at Ball St. (12/9/17)
Assists	6, Samford (11/21/17)
Steals	4, three times (M.R. 1/31/18)
Blocks	2, twice (M.R. 12/28/16)
FG Made	6, three times (M.R. 1/10/18)
3PT Made	3, twice (M.R. 1/10/18)
FT Made	6, Southern Utah (11/11/16)

the league ... led league in assist/turnover ratio and ranked second in free throw percentage (76.4%) ... won Provincial title as well in 2012 while at Ahuntsic and helped squad to fifth-place finish nationally ... previously played for the Parc Ex Knights ... ranked 22nd in his class nationally by North Pole Hoops ... played AAU basketball for Brookwood Elite.

Personal: Max is the son of Nadege Joseph ... major is international business.

2017-18	B SEASON HIGHS
Points	17, Southern Illinois (1/6/18)
Rebounds	11, at Ball St. (12/9/17)
Assists	8, Drake (1/10/18)
Steals	4, twice (M.R. 1/31/18)
Blocks	1, twice (M.R. 1/29/18)
FG Made	6, twice (M.R. 1/10/18)
3PT Made	3, twice (M.R. 1/10/18)
FT Made	5, at Indiana St. (12/28/17)

#03 Joseph, Max

				Tota	ı	3-Point	ers	Free thr	ows		Rebou	inds	1							
Opponent	Date	gs	min	fg-fga	pct	3fg-fga	pct	ft-fta	pct	off	def	tot	avg	pf	а	t/o			pts	avg
NORTH PARK	11-10-1	*	20	3-4	.750	0-0	.000	4-5	.800	0	1	1	1.0	0	2	1	0	1	10	10.0
TRINITYCHRISTIAN	11-13-1	*	22	1-5	.200	0-3	.000	2-4	.500	2	3	5	3.0	2	1	2	0	1	4	7.0
at SIUE	11/15/1		19	2-4	.500	0-0	.000	1-2	.500	2	4	6	4.0	2	1	2	0	2	5	6.3
SELOUISIANA	11-19-1		20	1-5	.200	0-2	.000	0-0	.000	1	3	4	4.0	1	2	1	0	1	2	5.3
SAMFORD	11-21-1		26	2-4	.500	0-1	.000	2-2	1.00	0	5	5	4.2	3	6	1	0	0	6	5.4
vs Kent State	11/24/1		22	2-4	.500	0-1	.000	0-0	.000	1	2	3	4.0	0	2	1	0	0	4	5.2
vs UNCW	11/25/1		16	2-3	.667	0-0	.000	0-1	.000	0	4	4	4.0	1	0	1	0	2	4	5.0
UTAHSTATE	11-28-1		22	2-6	.333	0-1	.000	2-3	.667	0	6	6	4.3	2	1	1	0	1	6	5.1
at #21/21 Purdue	12/07/1		22	3-5	.600	0-1	.000	0-3	.000	0	2	2	4.0	3	1	1	0	1	6	5.2
at Ball State	12/9/17		32	3-6	.500	0-0	.000	2-3	.667	4	7	11	4.7	2	3	3	0	2	8	5.5
at Northwestern	12/14/1		16	0-2	.000	0-1	.000	2-2	1.00	0	2	2	4.5	0	0	0	0	0	2	5.2
at Santa Clara	12/18/1		26	4-6	.667	0-0	.000	0-4	.000	1	1	2	4.3	4	4	1	0	4	8	5.4
at UC Riverside	12/20/1	*	35	5-9	.556	2-6	.333	3-4	.750	1	2	3	4.2	3	3	3	0	3	15	6.2
at Indiana State	12-28-1		32	4-6	.667	0-0	.000	5-7	.714	2	5	7	4.4	4	1	3	0	2	13	6.6
MISSOURISTATE	12-31-1	*	31	4-7	.571	2-3	.667	3-3	1.00	1	4	5	4.4	1	2	1	0	2	13	7.1
at Bradley	01-03-1	*	26	2-7	.286	0-0	.000	0-1	.000	1	4	5	4.4	4	1	1	0	1	4	6.9
SOUTHERNILLINOIS	01-06-1	*	35	6-9	.667	3-5	.600	2-3	.667	0	7	7	4.6	1	4	5	0	1	17	7.5
DRAKE	01-10-1	*	36	6-7	.857	3-3	1.00	1-2	.500	0	4	4	4.6	3	8	1	0	1	16	7.9
at UNI	01/13/1	*	32	3-7	.429	0-2	.000	4-4	1.00	2	3	5	4.6	5	0	2	0	2	10	8.1
at Missouri State	01/17/1	*	30	2-7	.286	1-4	.250	4-6	.667	1	6	7	4.7	3	0	0	1	3	9	8.1
LOYOLACHICAGO	01-21-1	*	26	1-4	.250	0-1	.000	0-0	.000	1	0	1	4.5	2	0	1	0	0	2	7.8
EVANSVILLE	01-24-1	*	25	2-5	.400	2-3	.667	1-3	.333	2	4	6	4.6	5	2	1	0	1	7	7.8
at Illinois State	01/27/1	*	27	2-3	.667	1-1	1.00	1-2	.500	2	1	3	4.5	3	3	0	1	2	6	7.7
INDIANASTATE	01-31-1	*	27	1-6	.167	0-1	.000	0-2	.000	0	3	3	4.5	4	2	2	0	4	2	7.5
at Southern Illinois	2/3/18	*	27	2-6	.333	0-1	.000	0-0	.000	0	0	0	4.3	1	0	3	0	2	4	7.3
at Evansville	2/7/18	*	28	2-5	.400	1-2	.500	0-0	.000	1	4	5	4.3	3	0	3	0	1	5	7.2
ILLINOISSTATE	02-11-1	*	30	5-8	.625	2-2	1.00	0-0	.000	1	4	5	4.3	1	5	0	0	3	12	7.4
at Loyola Chicago	02/14/1	*	18	2-3	.667	0-1	.000	2-2	1.00	1	1	2	4.3	0	2	2	0	1	6	7.4
BRADLEY	02/17/1	*	30	3-4	.750	0-1	.000	2-4	.500	1	5	6	4.3	4	6	1	0	1	8	7.4
UNI	02/20/1	*	30	2-4	.500	0-0	.000	1-3	.333	2	2	4	4.3	3	1	0	0	1	5	7.3
at Drake	02/24/1	*	29	2-6	.333	0-1	.000	4-5	.800	0	4	4	4.3	2	1	1	0	1	8	7.3
Totals	·	20	817	81-167	.485	17-47	.362	48-80	.600	30	103	133	4.3	72	64	45	2	47	227	7.3

Games played: 31 Minutes/game: 26.4 Points/game: 7.3 FG Pct: 48.5 3FG Pct: 36.2 FT Pct: 60.0 Rebounds/game: 4.3 Assists/game: 2.1 Turnovers/game: 1.5 Assist/turnover ratio: 1.4 Steals/game: 1.5 Blocks/game: 0.1

Valparaiso University Men's Basketball

Contact: AARON LEAVITT Aaron.Leavitt@valpo.edu **Office:** 219.464.6953 **Cell:** 219.476.6680 www.valpoathletics.com Valpo Sports Media Relations Athletics-Recreation Center 1009 Union Street Valparaiso IN 46383

#4 Bakari Evelyn Guard * 6'2" * 180 lbs. * R-Sophomore Detroit, Mich./Hillcrest Academy/ Southfield Christian H.S. [Nebraska] MEMBER OF MVC ALL-NEWCOMER TEAM



2017-18: Made Crusader debut Nov. 10 versus North Park with four points and seven rebounds ... knocked down pair of 3-pointers as he finished with six points and four assists Nov. 13 in victory over Trinity Christian ... handed out seven assists and scored 14 points on 6-of-10 shooting in win at SIUE Nov. 15 ... became first Crusader since November of 2010 to score at least 14 points and dish out at least seven assists in the same game ... followed with another 14-point effort in win over Southeastern Louisiana Nov. 19, dishing out four assists as well ... named co-MVP of Savannah Invitational following pair of standout efforts in Georgia ... finished with 13 points and six assists in Nov. 24 win over Kent State ... exploded for career-best game in tournament finale against UNCW the next night, hitting 8-of-11 from the floor - including three 3-pointers - and 11-of-12 from the foul line for a career-high 30 points ... also set a new career best with eight rebounds against the Seahawks ... tallied 10 points and four assists in win over Utah State Nov. 28 ... filled up the stat sheet Dec. 9 at Ball State, finishing with 14 points, five rebounds, six assists and two steals ... went 6-of-7 from the foul line as he totaled 11 points to go with four assists and two steals in Dec. 18 win at Santa Clara ... registered 13 points, three assists and three steals at UC Riverside Dec. 20 ... hit his first five 3-point attempts and finished 7-8 FG (5-6 3PT) in tying for team-high honors with 19 points Dec. 28 at Indiana State ... finished with nine points, including a pair of 3-pointers, at Bradley Jan. 3 ... registered 14 points, including a 4-of-5 effort from 3-point range, and handed out four assists Jan. 8 in win over Southern Illinois ... hit a trio of 3-pointers, finishing with nine points and four rebounds in win over Drake Jan. 10 ... knocked down 4-of-9 from 3-point range and finished with a team-high 19 points to go with a season-best four steals Jan. 13 at UNI ... finished with nine points, five rebounds and three steals at Missouri State Jan. 17 ... led all players with 19 points, 17 of which came in the second half, and tallied three steals Jan. 21 versus Loyola ... paced Valpo with 17 points while also registering four rebounds and four assists Jan. 24 against Evansville ... led Crusaders with 20 points while also tallying four assists and four steals Jan. 27 at Illinois State ... led Valpo for the fourth straight game with 20 points, including three 3-pointers, in Jan. 31 win over Indiana State ... narrowly missed double-double Feb. 3 at Southern Illinois, tallying 13 points and a career-best nine rebounds ... tied for team-high honors with 15 points and handed out four assists Feb. 7 at Evansville ... led Crusaders with 22 points, including four 3-pointers, in Feb. 11 victory over Illinois State ... scored 11 points, grabbed four rebounds and handed out three assists Feb. 14 at Loyola ... scored 13 points on 4-of-6 shooting - including three 3-pointers - and added four rebounds and three assists in win over Bradley Feb. 17 ... paced Crusaders with 19 points Feb. 20 against UNI.

2016-17: Sat out season due to NCAA transfer regulations ... retained three seasons of eligibility.

2015-16 (Nebraska): Appeared in 18 games as a freshman for the Cornhuskers ... scored 24 points and grabbed nine rebounds ... knocked down all eight of his free throw attempts ... scored season-best seven points in win over Mississippi Valley State ... scored four points and grabbed two rebounds in Big Ten victory over Rutgers.

Prep: Played as a senior for Hillcrest (Ariz.) Academy, averaging 25.4 points, 5.3 assists per game ... scored 30 or more points on three occasions ... spent first three seasons at Southfield (Mich.) Christian, helping team to 73-7 record and three conseuctive Class D state titles ... averaged 17.4 points and 4.4 assists per game as a junior ... First Team All-State as a sophomore.

Personal: Son of Gerald Evelyn and Sandee Stone ... major is sports management, with a business minor.

rebounds and 4.3 2017-18 SEASON HIGHS

Points	30, vs. UNCW (11/25/17)
Rebounds	9, at Southern Illinois (2/3/18)
Assists	7, at SIUE (11/15/17)
Steals	4, twice (M.R. 1/27/18)
Blocks	1, three times (M.R. 1/10/18)
FG Made	8, twice (M.R. 1/21/18)
3PT Made	5, at Indiana St. (12/28/17)
FT Made	11, vs. UNCW (11/25/17)

2

#04 Evelyn, Bakari

				Total		3-Point	ers	Free thr	ows	I	Rebou	nds	1							
Opponent	Date	gs	min	fg-fga	pct	3fg-fga	pct	ft-fta	pct	off	def	tot	avg	pf	а	t/o	blk	stl	pts	avg
NORTH PARK	11-10-1	*	21	2-7	.286	0-3	.000	0-0	.000	0	7	7	7.0	0	1	0	0	1	4	4.0
TRINITYCHRISTIAN	11-13-1	*	26	2-3	.667	2-3	.667	0-0	.000	1	2	3	5.0	1	4	3	0	1	6	5.0
at SIUE	11/15/1	*	22	6-10	.600	1-2	.500	1-2	.500	0	3	3	4.3	3	7	2	0	2	14	8.0
SELOUISIANA	11-19-1	*	25	4-8	.500	2-5	.400	4-4	1.00	0	2	2	3.8	2	4	2	1	2	14	9.5
SAMFORD	11-21-1	*	22	0-4	.000	0-4	.000	1-2	.500	0	1	1	3.2	1	3	3	0	0	1	7.8
vs Kent State	11/24/1	*	30	3-10	.300	0-1	.000	7-8	.875	1	0	1	2.8	1	6	2	0	2	13	8.7
vs UNCW	11/25/1	*	32	8-11	.727	3-4	.750	11-12	.917	0	8	8	3.6	1	1	1	0	0	30	11.7
UTAHSTATE	11-28-1	*	26	3-8	.375	0-1	.000	4-6	.667	0	2	2	3.4	3	4	4	0	1	10	11.5
at #21/21 Purdue	12/07/1	*	27	1-5	.200	1-3	.333	0-0	.000	0	5	5	3.6	2	1	4	0	0	3	10.6
at Ball State	12/9/17	*	36	5-10	.500	2-5	.400	2-2	1.00	1	4	5	3.7	2	6	4	0	2	14	10.9
at Northwestern	12/14/1	*	26	1-5	.200	0-2	.000	0-0	.000	0	1	1	3.5	2	2	4	0	1	2	10.1
at Santa Clara	12/18/1	*	34	2-5	.400	1-3	.333	6-7	.857	0	2	2	3.3	3	4	5	0	2	11	10.2
at UC Riverside	12/20/1	*	32	6-17	.353	1-10	.100	0-0	.000	1	1	2	3.2	4	3	3	0	3	13	10.4
at Indiana State	12-28-1	*	37	7-8	.875	5-6	.833	0-0	.000	0	1	1	3.1	2	1	4	0	0	19	11.0
MISSOURISTATE	12-31-1	*	19	0-2	.000	0-1	.000	0-1	.000	0	2	2	3.0	1	1	3	1	0	0	10.3
at Bradley	01-03-1	*	30	3-6	.500	2-4	.500	1-2	.500	0	1	1	2.9	2	0	1	0	0	9	10.2
SOUTHERNILLINOIS	01-06-1	*	30	5-7	.714	4-5	.800	0-0	.000	0	1	1	2.8	2	4	3	0	1	14	10.4
DRAKE	01-10-1	*	34	3-5	.600	3-5	.600	0-0	.000	0	4	4	2.8	3	3	2	1	1	9	10.3
at UNI	01/13/1	*	38	7-15	.467	4-9	.444	1-1	1.00	1	1	2	2.8	3	1	2	0	4	19	10.8
at Missouri State	01/17/1	*	35	4-10	.400	1-4	.250	0-1	.000	1	4	5	2.9	2	2	1	0	3	9	10.7
LOYOLACHICAGO	01-21-1	*	35	8-14	.571	1-4	.250	2-4	.500	0	0	0	2.8	2	2	1	0	3	19	11.1
EVANSVILLE	01-24-1	*	30	6-17	.353	3-7	.429	2-3	.667	0	4	4	2.8	3	4	3	0	2	17	11.4
at Illinois State	01/27/1	*	37	7-18	.389	2-8	.250	4-6	.667	0	3	3	2.8	3	4	6	0	4	20	11.7
INDIANASTATE	01-31-1	*	32	6-12	.500	3-7	.429	5-6	.833	0	2	2	2.8	3	2	0	0	1	20	12.1
at Southern Illinois	2/3/18	*	36	5-14	.357	2-8	.250	1-1	1.00	1	8	9	3.0	3	3	5	0	0	13	12.1
at Evansville	2/7/18	*	39	7-15	.467	0-4	.000	1-1	1.00	0	4	4	3.1	2	4	4	0	2	15	12.2
ILLINOISSTATE	02-11-1	*	35	7-13	.538	4-7	.571	4-4	1.00	0	1	1	3.0	0	3	4	0	1	22	12.6
at Loyola Chicago	02/14/1	*	35	4-12	.333	1-3	.333	2-2	1.00	1	3	4	3.0	4	3	4	0	1	11	12.5
BRADLEY	02/17/1	*	38	4-6	.667	3-4	.750	2-2	1.00	0	4	4	3.1	3	3	3	0	1	13	12.6
UNI	02/20/1	*	38	7-14	.500	3-7	.429	2-3	.667	0	2	2	3.0	3	0	3	0	2	19	12.8
at Drake	02/24/1	*	34	2-9	.222	0-4	.000	2-2	1.00	0	1	1	3.0	2	4	2	0	0	6	12.5
Totals		31	971	135-300	.450	54-143	.378	65-82	.793	8	84	92	3.0	68	90	88	3	43	389	12.5

Games played: 31 Minutes/game: 31.3 Points/game: 12.5 FG Pct: 45.0 3FG Pct: 37.8 FT Pct: 79.3 Rebounds/game: 3.0 Assists/game: 2.9 Turnovers/game: 2.8 Assist/turnover ratio: 1.0 Steals/game: 1.4 Blocks/game: 0.1


Valparaiso University Men's Basketball

Contact: AARON LEAVITT Aaron.Leavitt@valpo.edu **Office:** 219.464.6953 **Cell:** 219.476.6680 www.valpoathletics.com

Valpo Sports Media Relations Athletics-Recreation Center 1009 Union Street Valparaiso IN 46383

#5 Markus Golder

Guard/Forward * 6'6" * 195 lbs. * R-Sophomore Portland, Ore. Clackamas H.S. [North Idaho] MEMBER OF MVC ALL-BENCH TEAM



2017-18: Recorded double-double in first regular season action with the Crusaders, posting 12 points and a game-high 10 rebounds in Nov. 10 win over North Park ... became first player to register a double-double in his Valpo debut since 2005 ... stuffed stat sheet in Nov. 13 win over Trinity Christian, finishing with 17 points - 15 of which came in the second half - four rebounds, three assists, three blocked shots and two steals ... chipped in 10 points and five rebounds in 18 minutes of action Nov. 15 in win at SIUE ... capped victory against the Cougars with emphatic two-handed slam on a fast-break alley oop in the final minute ... is the first Valpo player to debut for the Crusaders with double-figure scoring efforts in his first three games since 2009 ... scored eight points Nov. 19 in win over Southeastern Louisiana ... finished with 10 points and six rebounds - including five offensive - in Nov. 21 win over Samford ... went 5-of-7 from the field, including pair of 3-pointers, in 15-point effort in win versus Kent State Nov. 24 ... earned first career start Dec. 9 at Ball State, finishing with eight points and seven rebounds ... tallied 10 points and six rebounds Dec. 14 at Northwestern ... registered 12 points, five rebounds and four assists in win at Santa Clara Dec. 18 ... recorded six rebounds and a season-best three steals Dec. 20 at UC Riverside ... scored 11 points in 19 minutes off the bench Jan. 3 at Bradley while also adding three rebounds and three assists ... played a season-high 32 minutes in Jan. 6 win over Southern Illinois, going 4-of-5 from the field and 5-of-5 from the foul line for 13 points to go with four rebounds, four assists and two steals ... set new season high with 18 points Jan. 13 at UNI, connecting on 7-of-11 from the floor - including 3-of-5 from 3-point range ... led Crusaders against the Panthers as well with six rebounds ... paced Valpo at Missouri State Jan. 17 with 12 points off the bench, including highlight-reel put-back dunk late in the first half, and added five rebounds and three steals ... tallied nine points and five rebounds in Jan. 31 victory over Indiana State ... finished with 13 points - including three 3-pointers - six rebounds and a career-best five assists Feb. 3 at Southern Illinois ... knocked down three 3-pointers for the second straight game and tied for team-high honors with 15 points Feb. 7 at Evansville ... went 7-of-10 from the field for 16 points off the bench in win over Southern Illinois Feb. 11 ... scored in double figures for the fourth straight game with 12 points Feb. 14 at Loyola ... led Crusaders with 16 points, all of which came in the second half, and seven rebounds in come-from-behind win over Bradley Feb. 17 ... made it six straight games in double figures, finishing with 14 points (6-9 FG), five rebounds and three assists without committing a turnover Feb. 20 versus UNI ... narrowly missed second double-double of the year, finishing with 13 points (6-10 FG) and tying for game-high honors with nine rebounds in Feb. 24 win at Drake.

North Idaho College: Led the team as he averaged 18.9 points per game on 55% shooting from the floor as a redshirt freshman in 2016-17 ... also hit at a 39% clip from 3-point range and 81% from the foul line ... registered 6.6 rebounds per game ... helped lead the way as North Idaho finished the season with a 25-5 record, including a 13-3 mark in Northwest Athletic Conference play, and earned the NWAC East Region title ... redshirted as a freshman in 2015-16.

Prep: A three-year letterwinner for the Cavaliers ... earned First Team All-State and All-League accolades as a senior, leading Clackamas in scoring and rebounding ... helped the Cavaliers to back-to-back appearances in the state playoffs.

Personal: Son of Jessicah Golder ... major is communication.

2017-18 SEASON HIGHS

Points	18, at UNI (1/13/18)
Rebounds	10, North Park (11/10/17)
Assists	5, at Southern Illinois (2/3/18)
Steals	3, twice (M.R. 1/17/18)
Blocks	3, Trinity Christian (11/13/17)
FG Made	7, twice (M.R. 2/11/18)
3PT Made	3, three times (M.R. 2/7/18)
FT Made	5, Southern Illinois (1/6/18)

#05 Golder, Markus

				Total		3-Point	ers	Free th	ows		Rebou	inds	- 1							
Opponent	Date	gs	min	fg-fga	pct	3fg-fga	pct	ft-fta	pct	off	def	tot	avg	pf	а	t/o	blk	stl	pts	avg
NORTH PARK	11-10-1		28	3-6	.500	2-2	1.00	4-6	.667	1	9	10	10.0	1	0	1	0	2	12	12.0
TRINITYCHRISTIAN	11-13-1		23	6-9	.667	1-2	.500	4-4	1.00	2	2	4	7.0	2	3	1	3	2	17	14.5
at SIUE	11/15/1		18	3-6	.500	1-2	.500	3-4	.750	0	5	5	6.3	2	2	1	1	0	10	13.0
SELOUISIANA	11-19-1		16	3-5	.600	0-2	.000	2-2	1.00	0	1	1	5.0	1	1	1	0	0	8	11.8
SAMFORD	11-21-1		14	5-10	.500	0-2	.000	1-2	.500	5	1	6	5.2	3	0	1	1	1	11	11.6
vs Kent State	11/24/1		19	5-7	.714	2-3	.667	3-3	1.00	0	3	3	4.8	0	1	2	0	1	15	12.2
vs UNCW	11/25/1		21	1-5	.200	1-1	1.00	2-2	1.00	1	2	3	4.6	1	1	1	1	0	5	11.1
UTAHSTATE	11-28-1		16	2-8	.250	0-3	.000	1-2	.500	1	0	1	4.1	4	2	0	0	0	5	10.4
at #21/21 Purdue	12/07/1		12	0-2	.000	0-0	.000	0-0	.000	0	0	0	3.7	2	0	0	0	0	0	9.2
at Ball State	12/9/17	*	26	3-8	.375	1-1	1.00	1-2	.500	0	7	7	4.0	2	1	2	1	0	8	9.1
at Northwestern	12/14/1	*	27	3-6	.500	2-2	1.00	2-2	1.00	1	5	6	4.2	5	1	3	0	1	10	9.2
at Santa Clara	12/18/1	*	25	4-7	.571	2-3	.667	2-2	1.00	0	5	5	4.3	3	4	2	1	1	12	9.4
at UC Riverside	12/20/1	*	26	1-9	.111	0-4	.000	3-4	.750	2	4	6	4.4	5	0	1	0	3	5	9.1
at Indiana State	12-28-1	*	12	0-3	.000	0-2	.000	0-0	.000	0	0	0	4.1	3	0	3	0	2	0	8.4
MISSOURISTATE	12-31-1		21	1-5	.200	0-2	.000	0-0	.000	0	3	3	4.0	0	0	2	0	1	2	8.0
at Bradley	01-03-1		19	4-9	.444	1-3	.333	2-2	1.00	1	2	3	3.9	5	3	3	1	1	11	8.2
SOUTHERNILLINOIS	01-06-1		32	4-5	.800	0-0	.000	5-5	1.00	1	3	4	3.9	2	4	2	1	2	13	8.5
DRAKE	01-10-1		18	1-3	.333	0-1	.000	0-0	.000	0	4	4	3.9	3	1	1	0	0	2	8.1
at UNI	01/13/1		28	7-11	.636	3-5	.600	1-1	1.00	2	4	6	4.1	4	1	0	1	1	18	8.6
at Missouri State	01/17/1		28	5-11	.455	0-2	.000	2-3	.667	3	2	5	4.1	1	1	1	0	3	12	8.8
LOYOLACHICAGO	01-21-1		21	0-1	.000	0-0	.000	0-0	.000	0	4	4	4.1	1	0	2	2	0	0	8.4
EVANSVILLE	01-24-1		21	2-9	.222	0-3	.000	0-0	.000	1	5	6	4.2	3	2	2	1	0	4	8.2
at Illinois State	01/27/1		14	2-3	.667	0-1	.000	0-0	.000	1	3	4	4.2	3	0	2	0	1	4	8.0
INDIANASTATE	01-31-1		27	2-4	.500	1-1	1.00	4-4	1.00	1	4	5	4.2	2	0	2	0	1	9	8.0
at Southern Illinois	2/3/18		31	5-9	.556	3-5	.600	0-0	.000	1	5	6	4.3	3	5	1	0	1	13	8.2
at Evansville	2/7/18		19	6-10	.600	3-7	.429	0-0	.000	0	1	1	4.2	3	1	2	0	1	15	8.5
ILLINOISSTATE	02-11-1		27	7-10	.700	1-3	.333	1-3	.333	0	4	4	4.1	2	1	3	0	0	16	8.8
at Loyola Chicago	02/14/1		29	3-8	.375	2-4	.500	4-4	1.00	0	2	2	4.1	2	0	2	0	0	12	8.9
BRADLEY	02/17/1		27	6-8	.750	2-3	.667	2-2	1.00	0	7	7	4.2	0	1	3	0	0	16	9.1
UNI	02/20/1		28	6-9	.667	2-3	.667	0-1	.000	0	5	5	4.2	0	3	0	1	0	14	9.3
at Drake	02/24/1		27	6-10	.600	1-2	.500	0-0	.000	2	7	9	4.4	4	0	2	0	1	13	9.4
Totals		5	700	106-216	.491	31-74	.419	49-60	.817	26	109	135	4.4	72	39	49	15	26	292	9.4

Games played: 31 Minutes/game: 22.6 Points/game: 9.4 FG Pct: 49.1 3FG Pct: 41.9 FT Pct: 81.7

Rebounds/game: 4.4 Assists/game: 1.3 Turnovers/game: 1.6 Assist/turnover ratio: 0.8 Steals/game: 0.8 Blocks/game: 0.5

Valparaiso University Men's Basketball

Contact: AARON LEAVITT Aaron.Leavitt@valpo.edu **Office:** 219.464.6953 **Cell:** 219.476.6680 www.valpoathletics.com Valpo Sports Media Relations Athletics-Recreation Center 1009 Union Street Valparaiso IN 46383

#12 Marten Linssen Forward * 6'8" * 240 lbs. * Freshman Dusseldorf, Germany Schloss-Gymnasium Benrath



2017-18: Made collegiate debut in season opener Nov. 10 versus North Park with three points and five rebounds in 12 minutes of action ... recorded six rebounds, three steals and two assists in Nov. 13 victory over Trinity Christian ... went 3-for-4 from the foul line for three points and three rebounds Nov. 15 in win

at SIUE ... enjoyed breakout game in Nov. 24 win over Kent State, when called upon due to foul trouble ... played 21 minutes and went a perfect 5-of-5 from the field to finish with 12 points and seven rebounds against the Golden Flashes ... grabbed five rebounds in 11 minutes Dec. 14 at Northwestern ... scored four points in five minutes of action in Dec. 18 win at Santa Clara ... notched four points and three rebounds Dec. 20 at UC Riverside ... tallied two points, five rebounds and two assists at Indiana State Dec. 28 ... has missed the last five games due to injury.

Germany: Most recently played for Bayer Giants Leverkusen, splitting time between their Pro B league squad and their youth team in the NBBL ... member of the 2017 NBBL All-Star Team, averaging 12.8 points and 8.9 rebounds per game ... posted 4.4 points and 3.5 rebounds per game in action with the Pro B team ... played for head coach Achim Kuczmann, who coached Valpo head coach Matt Lottich when he played in Germany for Giants Dusseldorf ... member of the u18 German national team at the 2016 u18 European Championships, joining a talented frontcourt to help Germany place fourth.

Personal: Son of Odilo and Helga Linssen ... major is international business.

2017-18 SEASON HIGHS

Points	12, vs. Kent St. (11/24/17)
Rebounds	7, vs. Kent St. (11/24/17)
Assists	2, twice (M.R. 12/28/17)
Steals	3, Trinity Christian (11/13/17)
Blocks	1, seven times (M.R. 1/13/18)
FG Made	5, vs. Kent St. (11/24/17)
3PT Made	
FT Made	3, twice (M.R. 11/15/17)

#12 Linssen, Marten

			1	Tota	ı	3-Point	ers	Free th	rows		Rebou	nds	1							
Opponent	Date	gs	min	fg-fga	pct	3fg-fga	pct	ft-fta	pct	off	def	tot	avg	pf	а	t/o	blk	stl	pts	avg
NORTH PARK	11-10-1		12	0-2	.000	0-0	.000	3-4	.750	2	3	5	5.0	5	0	1	1	0	3	3.0
TRINITYCHRISTIAN	11-13-1		21	0-1	.000	0-0	.000	1-2	.500	2	4	6	5.5	1	2	1	1	3	1	2.0
at SIUE	11/15/1		5	0-3	.000	0-0	.000	3-4	.750	2	1	3	4.7	2	0	0	0	0	3	2.3
SELOUISIANA	11-19-1		4	0-0	.000	0-0	.000	1-2	.500	0	0	0	3.5	2	1	1	0	1	1	2.0
SAMFORD	11-21-1		dnp	-	-	-	-	-	-	-	-	-	-	-	-	-	-	-	-	-
vs Kent State	11/24/1		21	5-5	1.00	0-0	.000	2-5	.400	1	6	7	4.2	3	0	0	1	2	12	4.0
vs UNCW	11/25/1		3	0-0	.000	0-0	.000	0-2	.000	0	1	1	3.7	1	0	0	0	0	0	3.3
UTAHSTATE	11-28-1		4	1-1	1.00	0-0	.000	1-2	.500	1	1	2	3.4	0	0	0	0	1	3	3.3
at #21/21 Purdue	12/07/1		5	1-3	.333	0-0	.000	0-0	.000	0	0	0	3.0	1	0	2	0	0	2	3.1
at Ball State	12/9/17		3	0-1	.000	0-0	.000	0-0	.000	0	0	0	2.7	1	1	0	1	0	0	2.8
at Northwestern	12/14/1		11	0-2	.000	0-0	.000	0-2	.000	1	4	5	2.9	4	0	1	1	1	0	2.5
at Santa Clara	12/18/1		5	1-1	1.00	0-0	.000	2-2	1.00	0	0	0	2.6	2	0	2	0	1	4	2.6
at UC Riverside	12/20/1		8	1-1	1.00	0-0	.000	2-2	1.00	2	1	3	2.7	5	0	2	0	1	4	2.8
at Indiana State	12-28-1		18	1-2	.500	0-0	.000	0-0	.000	1	4	5	2.8	2	2	2	0	1	2	2.7
MISSOURISTATE	12-31-1		12	1-3	.333	0-0	.000	1-2	.500	1	1	2	2.8	3	0	3	0	1	3	2.7
at Bradley	01-03-1		15	1-2	.500	0-0	.000	1-2	.500	1	0	1	2.7	0	0	0	1	0	3	2.7
SOUTHERNILLINOIS	01-06-1		3	0-1	.000	0-0	.000	0-0	.000	0	0	0	2.5	1	0	0	0	0	0	2.6
DRAKE	01-10-1		1	0-0	.000	0-0	.000	0-0	.000	0	1	1	2.4	0	0	0	0	0	0	2.4
at UNI	01/13/1		8	1-1	1.00	0-0	.000	0-0	.000	1	1	2	2.4	0	0	0	1	0	2	2.4
at Missouri State	01/17/1		dnp	-	-	-	-	-	-	-	-	-	-	-	-	-	-	-	-	-
LOYOLACHICAGO	01-21-1		dnp	-	-	-	-	-	-	-	-	-	-	-	-	-	-	-	-	-
EVANSVILLE	01-24-1		1	0-0	.000	0-0	.000	0-0	.000	0	0	0	2.3	2	0	0	0	0	0	2.3
at Illinois State	01/27/1		dnp	-	-	-	-	-	-	-	-	-	-	-	-	-	-	-	-	-
INDIANASTATE	01-31-1		2	0-1	.000	0-0	.000	2-2	1.00	0	1	1	2.2	2	0	0	0	0	2	2.3
at Southern Illinois	2/3/18		1	0-0	.000	0-0	.000	0-0	.000	0	0	0	2.1	2	0	0	0	0	0	2.1
at Evansville	2/7/18		0	0-0	.000	0-0	.000	0-0	.000	0	0	0	2.0	0	0	0	0	0	0	2.0
ILLINOISSTATE	02-11-1		dnp	-	-	-	-	-	-	-	-	-	-	-	-	-	-	-	-	-
at Loyola Chicago	02/14/1		dnp	-	-	-	-	-	-	-	-	-	-	-	-	-	-	-	-	-
BRADLEY	02/17/1		dnp	-	-	-	-	-	-	-	-	-	-	-	-	-	-	-	-	-
UNI	02/20/1		dnp	-	-	-	-	-	-	-	-	-	-	-	-	-	-	-	-	-
at Drake	02/24/1		dnp	-	-	-	-	-	-	-	-	-	-	-	-	-	-	-	-	-
Totals		0	163	13-30	.433	0-0	.000	19-33	.576	15	29	44	2.0	39	6	15	7	12	45	2.0

Games played: 22 Minutes/game: 7.4 Points/game: 2.0 FG Pct: 43.3 FT Pct: 57.6 Rebounds/game: 2.0 Assists/game: 0.3 Turnovers/game: 0.7 Assist/turnover ratio: 0.4 Steals/game: 0.5 Blocks/game: 0.3

Valparaiso University Men's Basketball

Contact: AARON LEAVITT Aaron.Leavitt@valpo.edu **Office:** 219.464.6953 **Cell:** 219.476.6680 www.valpoathletics.com Valpo Sports Media Relations Athletics-Recreation Center 1009 Union Street Valparaiso IN 46383

#14 Jaume Sorolla Center * 7'0" * 245 lbs. * Sophomore Tortosa, Spain Sunrise Christian [Kan.] Academy



2017-18: Made season debut Nov. 15 at SIUE after missing first two games, going 4-of-6 from the field for eight points ... knocked down four shots from the field for eight points in Nov. 25 victory over UNCW and also tied for team-high honors with eight rebounds while blocking two shots as well ... set then-career high

in Nov. 28 win over Utah State with 16 points, going 5-of-6 from the floor and a career-best 6-of-7 from the foul line ... also grabbed eight rebounds in the win over the Aggies ... led all players with 10 rebounds - his first double-digit effort of the year in the category - in just 21 minutes of action Dec. 7 at #21/21 Purdue ... recorded four points and four rebounds in win at Santa Clara Dec. 18 ... finished with six points and four rebounds at UC Riverside Dec. 20 ... set a new career best with 17 points in just 12 minutes in Jan. 6 win over Southern Illinois, going 5-of-6 from the floor and 7-of-8 from the foul line ... first Crusader in at least 30 years to score 17 or more points in 12 or fewer minutes against a Division I opponent ... tallied nine points (3-5 FG; 3-4 FT) in 17 minutes in Jan. 10 win over Drake ... connected on all four of his field goal attempts in a nine-point outing Jan. 13 at UNI ... blocked three shots Jan. 24 against Evansville ... made all three of his field goal attempts in six-point, four-rebound effort at Southern Illinois Feb. 3 ... set new career highs with four blocked shots and three steals Feb. 7 at Evansville ... went 6-of-7 from the field for 12 points while also grabbing five rebounds and blocking three shots at Loyola Feb. 14 ... scored eight points and tied career best with four blocked shots in win over Bradley Feb. 17 ... grabbed seven rebounds and scored four points in Feb. 24 win at Drake.

2016-17: Played in 32 games for the Crusaders during his freshman season, starting on nine occasions ... averaged 5.2 points and 4.4 rebounds per game while playing an average of 19.1 minutes per contest ... scored in double figures five times and grabbed at least 10 rebounds twice ... stepped up game within Horizon League play, averaging 6.9 points and 4.9 rebounds per game on 54.8% shooting (2.9 points and 3.6 rebounds per game on 32.6% shooting in non-league play) ... led Crusaders with 30 blocked shots ... finished year tied for sixth in the Horizon League overall and tied for fifth within league play in blocked shots/game ... debuted against Southern Utah Nov. 11 with two points and three rebounds in eight minutes of action ... enjoyed best game of season to that point Dec. 7 at #6/7 Kentucky, coming off the bench to approach a double-double with eight points and nine rebounds ... stodd out in post Dec. 17 in win over Indiana State with eight points and season-high 12 rebounds ... picked up double-double versus Oakland on Jan. 6, finishing with 11 points and 10 rebounds to go with three blocked shots ... scored 12 points on three occasions within league play - Jan. 12 at Youngstown State (6-11 FG), Jan. 22 versus UIC (5-8 FG) and Feb. 9 versus Cleveland State (5-7 FG), all three of which were Valpo wins ... blocked three shots to match season best Jan. 27 against Wright State and Feb. 11 versus Youngstown State ... set new career best at Oakland on Feb. 17 with 14 points on 5-of-6 shooting from the field and 4-of-4 from the foul line ... also tallied nine rebounds against the Golden Grizzlies.

Prep: Spent 2015-16 season in the United States, playing at Sunrise Christian Academy in Wichita, Kansas ... has represented his native Spain in a number of FIBA competitions, including U16 and U18 European Championships ... most recently, was a member of Spain's gold-medal winning U20 European Championship gold medalist squad in July of 2016, averaging 4.7 points and 2.1 rebounds per game ... was a member of Spain's team at the 2014 U17 World Championships, averaging 7.3 points and 4.6 rebounds per game as the team

in was a me	moet of spann's team at the 2011	err worde enumpionsmps, averaging vis	pointe una no	recounds per guine as the team					
	CAREER HIGHS	came in fourth place started playing	2017-18 SEASON HIGHS						
Points	17, Southern Illinois (1/6/18)	basketball for CB Cantaires spent	Points	17, Southern Illinois (1/6/18)					
Rebounds	12, Indiana St. (12/17/16)	six years playing in the FC Barcelona	Rebounds	10, at #21/21 Purdue (12/7/17)					
Assists	3, Cleveland St. (2/9/17)	program.	Assists	1, seven times (M.R. 2/17/18)					
Steals	3, at Evansville (2/7/18)		Steals	3, at Evansville (2/7/18)					
Blocks	4, twice (M.R. 2/17/18)	Personal: Son of Paco Sorolla and Ada	Blocks	4, twice (M.R. 2/17/18)					
FG Made	6, twice (M.R. 2/14/18)	Menasanch major is international	FG Made	6, at Loyola (2/14/18)					
3PT Made		business.	3PT Made						
FT Made	7, Southern Illinois (1/6/18)		FT Made	7, Southern Illinois (1/6/18)					

#14 Sorolla, Jaume

			1	Tota	ı	3-Point	ers	Free th	rows		Rebou	nds								
Opponent	Date	gs	min	fg-fga	pct	3fg-fga	pct	ft-fta	pct	off	def	tot	avg	pf	а	t/o	blk	stl	pts	avg
NORTH PARK	11-10-1		dnp	-	-	-	-	-	-	-	-	-	-	-	-	-	-	-	-	-
TRINITYCHRISTIAN	11-13-1		dnp	-	-	-	-	-	-	-	-	-	-	-	-	-	-	-	-	-
at SIUE	11/15/1	*	15	4-6	.667	0-0	.000	0-0	.000	0	1	1	1.0	0	0	1	0	1	8	8.0
SELOUISIANA	11-19-1	*	14	1-3	.333	0-0	.000	0-0	.000	1	1	2	1.5	4	0	2	1	0	2	5.0
SAMFORD	11-21-1	*	12	1-2	.500	0-0	.000	0-0	.000	2	1	3	2.0	1	1	1	1	0	2	4.0
vs Kent State	11/24/1	*	9	0-0	.000	0-0	.000	0-0	.000	0	0	0	1.5	2	0	0	0	0	0	3.0
vs UNCW	11/25/1	*	27	4-8	.500	0-0	.000	0-0	.000	2	6	8	2.8	3	1	1	2	0	8	4.0
UTAHSTATE	11-28-1	*	25	5-6	.833	0-0	.000	6-7	.857	4	4	8	3.7	2	0	0	2	1	16	6.0
at #21/21 Purdue	12/07/1	*	21	2-6	.333	0-0	.000	0-0	.000	4	6	10	4.6	2	0	0	0	1	4	5.7
at Ball State	12/9/17	*	9	2-3	.667	0-1	.000	0-0	.000	1	1	2	4.3	2	1	0	1	0	4	5.5
at Northwestern	12/14/1	*	18	2-4	.500	0-0	.000	0-0	.000	1	1	2	4.0	2	0	3	1	0	4	5.3
at Santa Clara	12/18/1	*	18	2-7	.286	0-0	.000	0-1	.000	3	1	4	4.0	3	0	0	1	0	4	5.2
at UC Riverside	12/20/1	*	17	2-3	.667	0-0	.000	2-2	1.00	3	1	4	4.0	2	1	2	0	0	6	5.3
at Indiana State	12-28-1	*	12	1-1	1.00	0-0	.000	0-0	.000	2	0	2	3.8	2	0	1	0	1	2	5.0
MISSOURISTATE	12-31-1	*	18	1-2	.500	0-0	.000	1-2	.500	0	1	1	3.6	1	0	1	1	0	3	4.8
at Bradley	01-03-1	*	12	0-2	.000	0-0	.000	3-4	.750	2	0	2	3.5	2	0	0	0	1	3	4.7
SOUTHERNILLINOIS	01-06-1		12	5-6	.833	0-0	.000	7-8	.875	3	2	5	3.6	2	0	1	0	0	17	5.5
DRAKE	01-10-1		17	3-5	.600	0-0	.000	3-4	.750	1	1	2	3.5	1	1	0	1	1	9	5.8
at UNI	01/13/1		15	4-4	1.00	0-0	.000	1-1	1.00	0	3	3	3.5	4	0	0	1	0	9	5.9
at Missouri State	01/17/1		19	0-3	.000	0-0	.000	1-2	.500	1	3	4	3.5	4	0	1	1	0	1	5.7
LOYOLACHICAGO	01-21-1		6	0-1	.000	0-0	.000	0-0	.000	1	1	2	3.4	0	0	0	0	0	0	5.4
EVANSVILLE	01-24-1		17	0-1	.000	0-0	.000	2-2	1.00	3	0	3	3.4	1	0	1	3	0	2	5.2
at Illinois State	01/27/1		10	0-2	.000	0-0	.000	0-0	.000	1	0	1	3.3	2	0	2	0	0	0	5.0
INDIANASTATE	01-31-1		16	0-0	.000	0-0	.000	1-2	.500	0	5	5	3.4	3	1	0	0	0	1	4.8
at Southern Illinois	2/3/18		18	3-3	1.00	0-0	.000	0-0	.000	2	2	4	3.4	4	0	2	1	0	6	4.8
at Evansville	2/7/18		30	1-3	.333	0-0	.000	2-2	1.00	0	4	4	3.4	2	0	1	4	3	4	4.8
ILLINOISSTATE	02-11-1		8	0-1	.000	0-0	.000	0-1	.000	0	1	1	3.3	2	0	1	1	0	0	4.6
at Loyola Chicago	02/14/1		25	6-7	.857	0-0	.000	0-0	.000	2	3	5	3.4	5	0	0	3	0	12	4.9
BRADLEY	02/17/1		23	2-3	.667	0-0	.000	4-4	1.00	0	2	2	3.3	4	1	1	4	1	8	5.0
UNI	02/20/1		15	0-2	.000	0-0	.000	1-2	.500	1	2	3	3.3	5	0	2	1	1	1	4.9
at Drake	02/24/1		14	2-4	.500	0-0	.000	0-0	.000	3	4	7	3.4	3	0	1	0	0	4	4.8
Totals		14	472	53-98	.541	0-1	.000	34-44	.773	43	57	100	3.4	70	7	25	30	11	140	4.8

Games played: 29 Minutes/game: 16.3 Points/game: 4.8 FG Pct: 54.1 3FG Pct: 0.0 FT Pct: 77.3 Rebounds/game: 3.4 Assists/game: 0.2 Turnovers/game: 0.9 Assist/turnover ratio: 0.3 Steals/game: 0.4 Blocks/game: 1.0

Valparaiso University Men's Basketball

Contact: AARON LEAVITT Aaron.Leavitt@valpo.edu **Office:** 219.464.6953 **Cell:** 219.476.6680 www.valpoathletics.com Valpo Sports Media Relations Athletics-Recreation Center 1009 Union Street Valparaiso IN 46383

#21 Derrik Smits Center * 7'2" * 240 lbs. * R-Sophomore Zionsville, Ind. Zionsville H.S.



2017-18: Set new career high in season-opening win Nov. 10 over North Park with 14 points while also grabbing five rebounds ... hit all five of his field goal attempts in finishing with 10 points Nov. 13 in victory over Trinity Christian, while also grabbing a career-best eight rebounds - five of which came on the offensive

end ... tallied seven points and four rebounds in Nov. 15 victory at SIUE, hitting a career-best five free throws (5-6) ... went a perfect 6-for-6 from the floor to set a new career best for field goals made, finishing with 12 points, six rebounds and three assists in Nov. 19 win over Southeastern Louisiana ... pulled down six rebounds Nov. 21 in victory over Samford ... chipped in five points apiece in the Crusaders' two victories in Savannah - Nov. 24 over Kent State and Nov. 25 versus UNCW ... tallied four points, three rebounds and two blocked shots at #21/21 Purdue Dec. 7 ... finished two points off his career high Dec. 9 at Ball State, registering 12 points (3-4 FG; 6-8 FT) and six rebounds ... set new career high with his six made free throws against the Cardinals ... connected on all three of his shots from the floor for six points and handed out four assists Dec. 18 in win at Santa Clara ... recorded seven points and a team-high seven rebounds at UC Riverside Dec. 20 ... scored 10 points, including a perfect 4-of-4 from the foul line, in 19 minutes off the bench Dec. 31 versus Missouri State ... finished with eight points Jan. 3 at Bradley ... tallied 11 points, five rebounds and a pair of blocked shots in win over Southern Illinois Jan. 6 ... registered 10 points and four rebounds Jan. 10 in victory over Drake ... matched career high with 14 points (4-6 FG; 6-8 FT) Jan. 21 against Loyola while also tying for team-high honors with six rebounds ... scored nine points and blocked two shots Jan. 27 at Illinois State ... led Valpo with six rebounds and tied career high with three blocked shots in Jan. 31 win over Indiana State ... scored nine points in Feb. 17 win over Bradley ... smashed previous career best with 22 points and went 10-of-14 from the floor - also setting new mark for field goals made - while also grabbing six rebounds in Feb. 24 win at Drake.

2016-17: Appeared in all 33 games for the Crusaders during his first season of action, starting 15 consecutive games Dec. 28-Feb. 17 ... averaged 3.4 points and 2.2 rebounds per game in 12.8 minutes per game of play ... finished second on the team with 17 blocked shots on the year ... scored first career points in nine-point effort in win over Ball State Nov. 27 ... posted strong game to open Horizon League play at UIC Dec. 30, finishing with 11 points on 5-of-8 shooting and six rebounds - both of which were season highs ... would go on to grab six rebounds in a game four more times over the last two-plus months of the season ... hit all three of his field goal attempts to finish with eight points in Jan. 8 win over Detroit Mercy ... tallied nine points in win at Cleveland State Jan. 14 ... blocked season-high three shots in victory over UIC Jan. 22 ... went 5-of-7 from the floor for 10 points and recorded a season-best five assists in Feb. 9 win against Cleveland State ... went 4-for-5 from the field to finish with eight points at Detroit Mercy Feb. 19.

2015-16: Sat out season due to injury ... awarded medical redshirt and maintained four seasons of eligibility.

Prep: Named an Indiana All-Star following his senior year at Zionsville H.S. ... had eight points, five rebounds and three blocks in Indiana's win over Kentucky to clinch two-game series sweep ... averaged 14.9 points, 5.8 rebounds and 2.6 blocks per game as a senior, helping lead Zionsville to 19 wins ... scored 10.6 points per game as a junior ... a two-time All-Conference honoree ... played AAU for Spiece Indy Heat.

	CAREER HIGHS	Parsonal: Son of Pik and Candica	2017-	18 SEASON HIGHS
Points Rebounds Assists Steals	22, at Drake (2/24/18) 8, Trinity Christian (11/13/17) 5, Cleveland St. (2/9/17) 1, 10 times (M.R. 1/27/18)	NBA for the Indiana Pacers and was an NBA All-Star in 1998 major is com-	Points Rebounds Assists Steals	22, at Drake (2/24/18) 8, Trinity Christian (11/13/17) 4, at Santa Clara (12/18/17) 1, six times (M.R. 1/27/18)
Blocks FG Made 3PT Made FT Made	3, twice (M.R. 1/21/18) 10, at Drake (2/24/18) 6, twice (M.R. 1/21/18)	administration.	Blocks FG Made 3PT Made FT Made	3, Indiana St. (1/31/18) 10, at Drake (2/24/18) 6, twice (M.R. 1/21/18)

#21 Smits, Derrik

				Tota	I	3-Point	ers	Free thr	ows	I	Rebou	nds	1							
Opponent	Date	gs	min	fg-fga	pct	3fg-fga	pct	ft-fta	pct	off	def	tot	avg	pf	а	t/o	blk	stl	pts	avg
NORTH PARK	11-10-1	*	22	5-9	.556	0-0	.000	4-8	.500	2	3	5	5.0	2	0	3	0	0	14	14.0
TRINITYCHRISTIAN	11-13-1	*	19	5-5	1.00	0-0	.000	0-0	.000	5	3	8	6.5	1	0	2	1	0	10	12.0
at SIUE	11/15/1		20	1-2	.500	0-0	.000	5-6	.833	0	4	4	5.7	2	2	3	0	0	7	10.3
SELOUISIANA	11-19-1		22	6-6	1.00	0-0	.000	0-0	.000	3	3	6	5.8	3	3	2	0	1	12	10.8
SAMFORD	11-21-1		19	2-2	1.00	0-0	.000	0-0	.000	2	4	6	5.8	0	0	2	0	0	4	9.4
vs Kent State	11/24/1		8	2-3	.667	0-0	.000	1-2	.500	2	1	3	5.3	5	1	1	0	0	5	8.7
vs UNCW	11/25/1		10	2-3	.667	0-0	.000	1-2	.500	0	1	1	4.7	4	0	2	1	0	5	8.1
UTAHSTATE	11-28-1		12	1-3	.333	0-0	.000	0-0	.000	0	2	2	4.4	2	0	0	0	1	2	7.4
at #21/21 Purdue	12/07/1		14	2-5	.400	0-0	.000	0-0	.000	2	1	3	4.2	1	0	3	2	0	4	7.0
at Ball State	12/9/17		22	3-4	.750	0-0	.000	6-8	.750	1	5	6	4.4	2	1	4	0	0	12	7.5
at Northwestern	12/14/1		10	1-2	.500	0-0	.000	1-2	.500	1	1	2	4.2	2	0	3	1	0	3	7.1
at Santa Clara	12/18/1		14	3-3	1.00	0-0	.000	0-1	.000	2	0	2	4.0	4	4	0	0	1	6	7.0
at UC Riverside	12/20/1		23	3-5	.600	0-0	.000	1-1	1.00	2	5	7	4.2	4	2	4	0	0	7	7.0
at Indiana State	12-28-1		7	0-1	.000	0-0	.000	0-2	.000	0	1	1	4.0	2	0	3	0	0	0	6.5
MISSOURISTATE	12-31-1		19	3-6	.500	0-0	.000	4-4	1.00	1	1	2	3.9	3	1	1	0	0	10	6.7
at Bradley	01-03-1		14	2-5	.400	0-0	.000	4-6	.667	1	1	2	3.8	4	0	1	0	0	8	6.8
SOUTHERNILLINOIS	01-06-1	*	26	4-7	.571	0-0	.000	3-6	.500	2	3	5	3.8	1	1	2	2	1	11	7.1
DRAKE	01-10-1	*	22	4-7	.571	0-0	.000	2-2	1.00	1	3	4	3.8	3	2	4	0	0	10	7.2
at UNI	01/13/1	*	12	1-4	.250	0-0	.000	0-0	.000	1	2	3	3.8	3	1	1	0	0	2	6.9
at Missouri State	01/17/1	*	20	4-9	.444	0-0	.000	0-0	.000	2	1	3	3.8	3	0	0	1	0	8	7.0
LOYOLACHICAGO	01-21-1	*	31	4-6	.667	0-0	.000	6-8	.750	2	4	6	3.9	2	1	2	2	1	14	7.3
EVANSVILLE	01-24-1	*	21	4-5	.800	0-0	.000	1-3	.333	0	2	2	3.8	2	1	5	2	0	9	7.4
at Illinois State	01/27/1	*	29	7-13	.538	0-0	.000	3-4	.750	2	3	5	3.8	1	0	1	0	1	17	7.8
INDIANASTATE	01-31-1	*	22	3-6	.500	0-0	.000	1-2	.500	4	2	6	3.9	2	0	3	3	0	7	7.8
at Southern Illinois	2/3/18	*	21	3-3	1.00	0-0	.000	1-4	.250	0	0	0	3.8	4	1	2	1	0	7	7.8
at Evansville	2/7/18	*	9	0-3	.000	0-0	.000	0-0	.000	1	0	1	3.7	2	1	1	0	0	0	7.5
ILLINOISSTATE	02-11-1	*	13	1-3	.333	0-0	.000	3-3	1.00	1	1	2	3.6	0	0	2	1	0	5	7.4
at Loyola Chicago	02/14/1	*	13	1-4	.250	0-0	.000	0-0	.000	0	3	3	3.6	1	1	1	1	0	2	7.2
BRADLEY	02/17/1	*	16	3-6	.500	0-0	.000	3-4	.750	0	2	2	3.5	4	0	3	1	0	9	7.2
UNI	02/20/1	*	12	0-1	.000	0-0	.000	0-0	.000	0	1	1	3.4	4	0	0	0	0	0	7.0
at Drake	02/24/1	*	25	10-14	.714	0-0	.000	2-2	1.00	3	3	6	3.5	1	0	1	1	0	22	7.5
Totals		17	547	90-155	.581	0-0	.000	52-80	.650	43	66	109	3.5	74	23	62	20	6	232	7.5

Games played: 31 Minutes/game: 17.6 Points/game: 7.5 FG Pct: 58.1 FT Pct: 65.0 Rebounds/game: 3.5 Assists/game: 0.7 Turnovers/game: 2.0 Assist/turnover ratio: 0.4 Steals/game: 0.2 Blocks/game: 0.6

Valparaiso University Men's Basketball

Contact: AARON LEAVITT Aaron.Leavitt@valpo.edu **Office:** 219.464.6953 **Cell:** 219.476.6680 www.valpoathletics.com Valpo Sports Media Relations Athletics-Recreation Center 1009 Union Street Valparaiso IN 46383

#23 Mileek McMillan Forward * 6'8" * 220 lbs. * Freshman Merrillville, Ind. Merrillville H.S.



2017-18: Debuted Nov. 10 in win over North Park, tallying eight points and seven rebounds off the bench ... registered five points and three rebounds in Nov. 13 victory over Trinity Christian ... knocked down first career 3-pointer Nov. 15 in win at SIUE ... scored five points, including a 3-pointer, in win over Southeastern

Louisiana Nov. 19 ... scored seven second-half points in Crusader win over Samford Nov. 21 ... tallied six points in 15 minutes off the bench Dec. 20 at UC Riverside ... made first career start Dec. 31 against Missouri State, finishing with six points and three rebounds ... grabbed four rebounds at Bradley Jan. 3 ... set new career high with 12 points as he connected on 4-of-5 attempts from 3-point range Jan. 24 against Evansville ... scored seven points at Loyola Feb. 14 ... followed with another seven-point effort in Feb. 17 win over Bradley ... tallied six points and three rebounds Feb. 20 versus UNI.

Prep: Played AAU for Indiana Elite ... key contributor to Merrillville's success as a junior, averaging nearly seven rebounds per game for the Pirates as they finished the year with a 22-2 record ... stood out at the Indiana Top 80 camp last October, being named the camp's Mr. Defender.

Personal: Son of Greg Lewis and Latina Cross ... major is sports management.

2017-18 SEASON HIGHS

Points	12, Evansville (1/24/18)
Rebounds	7, North Park (11/10/17)
Assists	2, Trinity Christian (11/13/17)
Steals	3, Drake (1/10/18)
Blocks	1, seven times (M.R. 2/24/18)
FG Made	4, Evansville (1/24/18)
3PT Made	4, Evansville (1/24/18)
FT Made	4, North Park (11/10/17)

#23 McMillan, Mileek

			[Tota	1	3-Point	ers	Free thr	ows	I	Rebou	nds								
Opponent	Date	gs	min	fg-fga	pct	3fg-fga	pct	ft-fta	pct	off	def	tot	avg	pf	а		blk	stl	pts	avg
NORTH PARK	11-10-1		17	2-5	.400	0-0	.000	4-6	.667	3	4	7	7.0	4	1	2	1	0	8	8.0
TRINITYCHRISTIAN	11-13-1		14	1-6	.167	0-1	.000	3-3	1.00	0	3	3	5.0	3	2	3	1	1	5	6.5
at SIUE	11/15/1		11	1-3	.333	1-2	.500	0-0	.000	0	0	0	3.3	5	1	0	1	0	3	5.3
SELOUISIANA	11-19-1		5	2-3	.667	1-1	1.00	0-0	.000	0	0	0	2.5	1	0	0	0	0	5	5.3
SAMFORD	11-21-1		13	3-3	1.00	1-1	1.00	0-0	.000	0	0	0	2.0	0	0	0	1	0	7	5.6
vs Kent State	11/24/1		12	1-2	.500	0-1	.000	0-0	.000	0	2	2	2.0	4	0	2	0	0	2	5.0
vs UNCW	11/25/1		4	1-2	.500	0-0	.000	0-0	.000	2	0	2	2.0	1	0	2	0	0	2	4.6
UTAHSTATE	11-28-1		7	0-0	.000	0-0	.000	0-0	.000	0	2	2	2.0	2	0	1	0	0	0	4.0
at #21/21 Purdue	12/07/1		10	1-1	1.00	0-0	.000	0-0	.000	0	2	2	2.0	5	0	1	0	0	2	3.8
at Ball State	12/9/17		9	1-3	.333	1-2	.500	0-0	.000	0	1	1	1.9	2	0	1	0	0	3	3.7
at Northwestern	12/14/1		8	1-3	.333	0-2	.000	0-0	.000	0	0	0	1.7	3	0	4	0	0	2	3.5
at Santa Clara	12/18/1		7	0-0	.000	0-0	.000	0-0	.000	0	2	2	1.8	1	1	1	0	0	0	3.3
at UC Riverside	12/20/1		15	2-5	.400	1-2	.500	1-2	.500	1	1	2	1.8	0	0	0	0	1	6	3.5
at Indiana State	12-28-1		11	2-4	.500	0-2	.000	0-0	.000	0	1	1	1.7	2	1	0	0	0	4	3.5
MISSOURISTATE	12-31-1	*	30	2-6	.333	1-2	.500	1-2	.500	1	2	3	1.8	3	0	3	0	0	6	3.7
at Bradley	01-03-1	*	14	0-3	.000	0-1	.000	0-0	.000	0	4	4	1.9	4	0	2	0	0	0	3.4
SOUTHERNILLINOIS	01-06-1	*	12	0-2	.000	0-0	.000	0-0	.000	0	1	1	1.9	2	1	0	0	0	0	3.2
DRAKE	01-10-1	*	15	1-3	.333	1-3	.333	0-0	.000	0	1	1	1.8	1	0	0	0	3	3	3.2
at UNI	01/13/1	*	9	1-4	.250	0-2	.000	0-0	.000	0	1	1	1.8	2	0	2	0	0	2	3.2
at Missouri State	01/17/1	*	12	1-2	.500	1-2	.500	0-0	.000	0	0	0	1.7	1	1	2	0	0	3	3.2
LOYOLACHICAGO	01-21-1	*	8	1-1	1.00	0-0	.000	0-0	.000	0	0	0	1.6	1	1	1	0	0	2	3.1
EVANSVILLE	01-24-1	*	12	4-5	.800	4-5	.800	0-0	.000	0	2	2	1.6	1	0	0	0	0	12	3.5
at Illinois State	01/27/1	*	12	0-4	.000	0-2	.000	0-0	.000	0	0	0	1.6	1	1	1	0	0	0	3.3
INDIANASTATE	01-31-1	*	4	0-0	.000	0-0	.000	0-0	.000	0	0	0	1.5	0	0	1	0	0	0	3.2
at Southern Illinois	2/3/18	*	8	0-0	.000	0-0	.000	0-0	.000	0	0	0	1.4	3	1	1	0	0	0	3.1
at Evansville	2/7/18	*	13	2-5	.400	1-4	.250	0-0	.000	0	2	2	1.5	2	0	0	1	0	5	3.2
ILLINOISSTATE	02-11-1	*	2	0-0	.000	0-0	.000	0-0	.000	0	0	0	1.4	2	0	1	0	0	0	3.0
at Loyola Chicago	02/14/1	*	9	2-4	.500	0-2	.000	3-3	1.00	0	2	2	1.4	0	0	1	0	0	7	3.2
BRADLEY	02/17/1	*	7	2-3	.667	1-2	.500	2-2	1.00	0	1	1	1.4	1	0	0	1	0	7	3.3
UNI	02/20/1	*	13	2-5	.400	2-5	.400	0-0	.000	1	2	3	1.5	3	0	1	0	0	6	3.4
at Drake	02/24/1	*	9	0-0	.000	0-0	.000	0-0	.000	0	2	2	1.5	0	0	1	1	0	0	3.3
Totals		17	332	36-87	.414	16-44	.364	14-18	.778	8	38	46	1.5	60	11	34	7	5	102	3.3

Games played: 31 Minutes/game: 10.7 Points/game: 3.3 FG Pct: 41.4 3FG Pct: 36.4 FT Pct: 77.8 Rebounds/game: 1.5 Assists/game: 0.4 Turnovers/game: 1.1 Assist/turnover ratio: 0.3 Steals/game: 0.2 Blocks/game: 0.2

Valparaiso University Men's Basketball

Contact: AARON LEAVITT Aaron.Leavitt@valpo.edu **Office:** 219.464.6953 **Cell:** 219.476.6680 www.valpoathletics.com Valpo Sports Media Relations Athletics-Recreation Center 1009 Union Street Valparaiso IN 46383

#33 John Kiser Guard/Forward * 6'5" * 205 lbs. * Sophomore Noblesville, Ind. Noblesville H.S.



2017-18: Received scholarship following freshman year ... opened season - after missing exhibition action due to pair of facial injuries - with eight points and four rebounds Nov. 10 in season opener versus North Park ... narrowly missed a double-double in Nov. 13 victory over Trinity Christian, posting career highs

with nine points and nine rebounds ... totaled seven points and handed out two assists Nov. 15 in win at SIUE ... knocked down pair of 3-pointers and finished with six points, three rebounds and two assists in Nov. 19 victory against Southeastern Louisiana ... tallied five points, six rebounds and a career-best three assists in Nov. 21 win over Samford ... finished with three points and four rebounds in 19 minutes of action in Nov. 25 win over UNCW ... tied for team-high honors with six rebounds while making his first start of the year Dec. 14 at Northwestern ... posted six points and six rebounds in start in victory at Santa Clara Dec. 18 ... missed six games Dec. 31-Jan. 17 due to ankle injury ... returned to action Jan. 21 against Loyola and tied for team-high honors with six rebounds ... paced Valpo at Illinois State Jan. 27 with seven rebounds ... recorded five points and three rebounds in Jan. 31 win over Indiana State ... tallied eight points and a team-high six rebounds Feb. 7 at Evansville ... matched career high with nine rebounds while also scoring three points, handing out two assists and blocking two shots in Feb. 11 win over Illinois State ... again led Valpo on the glass with eight rebounds Feb. 14 at Loyola.

2016-17: Walk-on saw action in 25 games in his first season with the Crusaders, earning a start Mar. 4 against Milwaukee at the Horizon League Championship ... played an average of 9.8 minutes/game, a mark which increased to 15.4 minutes/game over the season's final 10 games ... finished freshman year with 45 points scored and 53 rebounds, shooting 56.3% from the field ... debuted for Valpo with an assist Nov. 12 in win over Trinity Christian ... not only scored first career basket, but went 4-for-4 from the floor for eight points in Dec. 28 victory over Chicago State ... would match season high with eight points in the Horizon League Championship against Milwaukee Mar. 4 - leading the Crusaders in scoring - and in NIT action at Illinois on Mar. 14, where he went 4-for-6 from the field ... scored four points and grabbed five rebounds in Jan. 12 win at Youngstown State ... pulled down five boards and recorded a pair of steals at Green Bay Feb. 4 ... registered six rebounds in season-high 26 minutes of play in regular season finale at Northern Kentucky Feb. 26 ... totaled a season-best seven rebounds to go with his team-high eight points in league tournament play versus Milwaukee.

Prep: Averaged 21.2 points per game as a senior for the Millers, helping lead the team to a 14-9 record ... also averaged 6.9 rebounds and 3.3 assists per game ... played in the Hoosier Reunion Classic All-Star Game ... named an Indiana Junior All-Star following his junior season.

Personal: Son of Brian and Christina Kiser ... major is mechanical engineering.

CAREER HIGHS

Points	9, Trinity Christian (11/13/17)
Rebounds	9, twice (M.R. 2/11/18)
Assists	3, Samford (11/21/17)
Steals	2, twice (M.R. 11/13/17)
Blocks	2, Illinois St. (2/11/18)
FG Made	4, twice (M.R. 3/14/17)
3PT Made	2, SE Louisiana (11/19/17)
FT Made	4, twice (M.R. 11/13/17)

2017-18 SEASON HIGHS

Points	9, Trinity Christian (11/13/17)
Rebounds	9, twice (M.R. 2/11/18)
Assists	3, Samford (11/21/17)
Steals	2, Trinity Christian (11/13/17)
Blocks	2, Illinois St. (2/11/18)
FG Made	2, five times (M.R. 12/18/17)
3PT Made	2, SE Louisiana (11/19/17)
FT Made	4, twice (M.R. 11/13/17)

#33 Kiser, John

			1	Tota	1	3-Point	ers	Free th	rows	I	Rebou	nds								
Opponent	Date	gs	min	fg-fga	pct	3fg-fga	pct	ft-fta	pct	off	def	tot	avg	pf	а	t/o	blk	stl	pts	avg
NORTH PARK	11-10-1		23	2-3	.667	0-0	.000	4-6	.667	3	1	4	4.0	1	2	0	1	1	8	8.0
TRINITYCHRISTIAN	11-13-1		15	2-3	.667	1-2	.500	4-5	.800	2	7	9	6.5	2	0	1	0	2	9	8.5
at SIUE	11/15/1		18	2-3	.667	1-2	.500	2-2	1.00	0	1	1	4.7	2	2	0	0	1	7	8.0
SELOUISIANA	11-19-1		21	2-2	1.00	2-2	1.00	0-0	.000	1	2	3	4.3	0	2	0	0	1	6	7.5
SAMFORD	11-21-1		16	1-2	.500	0-0	.000	3-4	.750	3	3	6	4.6	3	3	0	0	0	5	7.0
vs Kent State	11/24/1		10	0-1	.000	0-0	.000	0-0	.000	0	0	0	3.8	0	0	0	0	0	0	5.8
vs UNCW	11/25/1		19	0-0	.000	0-0	.000	3-4	.750	0	4	4	3.9	2	0	1	0	0	3	5.4
UTAHSTATE	11-28-1		18	1-3	.333	0-0	.000	0-0	.000	3	1	4	3.9	1	0	3	0	1	2	5.0
at #21/21 Purdue	12/07/1		10	0-0	.000	0-0	.000	0-0	.000	0	2	2	3.7	2	0	0	0	0	0	4.4
at Ball State	12/9/17		13	0-3	.000	0-2	.000	1-2	.500	1	0	1	3.4	0	1	0	0	0	1	4.1
at Northwestern	12/14/1	*	24	1-2	.500	0-1	.000	0-0	.000	1	5	6	3.6	3	0	0	0	0	2	3.9
at Santa Clara	12/18/1	*	16	2-3	.667	1-2	.500	1-3	.333	0	6	6	3.8	2	2	1	1	1	6	4.1
at UC Riverside	12/20/1	*	15	0-3	.000	0-0	.000	0-0	.000	2	2	4	3.8	3	0	2	0	0	0	3.8
at Indiana State	12-28-1		19	1-1	1.00	0-0	.000	0-0	.000	0	0	0	3.6	1	1	0	0	1	2	3.6
MISSOURISTATE	12-31-1		dnp	-	-	-	-	-	-	-	-	-	-	-	-	-	-	-	-	-
at Bradley	01-03-1		dnp	-	-	-	-	-	-	-	-	-	-	-	-	-	-	-	-	-
SOUTHERNILLINOIS	01-06-1		dnp	-	-	-	-	-	-	-	-	-	-	-	-	-	-	-	-	-
DRAKE	01-10-1		dnp	-	-	-	-	-	-	-	-	-	-	-	-	-	-	-	-	-
at UNI	01/13/1		dnp	-	-	-	-	-	-	-	-	-	-	-	-	-	-	-	-	-
at Missouri State	01/17/1		dnp	-	-	-	-	-	-	-	-	-	-	-	-	-	-	-	-	-
LOYOLACHICAGO	01-21-1		18	0-1	.000	0-1	.000	0-0	.000	0	6	6	3.7	1	0	1	0	0	0	3.4
EVANSVILLE	01-24-1		26	0-1	.000	0-1	.000	0-0	.000	0	2	2	3.6	1	1	0	0	0	0	3.2
at Illinois State	01/27/1		27	0-2	.000	0-2	.000	0-0	.000	1	6	7	3.8	4	1	0	0	1	0	3.0
INDIANASTATE	01-31-1		21	1-4	.250	1-3	.333	2-2	1.00	2	1	3	3.8	2	0	1	0	1	5	3.1
at Southern Illinois	2/3/18		21	0-2	.000	0-2	.000	0-0	.000	0	0	0	3.6	0	1	0	0	1	0	2.9
at Evansville	2/7/18		24	2-5	.400	2-5	.400	2-2	1.00	3	3	6	3.7	2	0	2	0	0	8	3.2
ILLINOISSTATE	02-11-1		30	1-2	.500	1-1	1.00	0-0	.000	0	9	9	4.0	2	2	0	2	1	3	3.2
at Loyola Chicago	02/14/1		26	1-1	1.00	0-0	.000	1-1	1.00	4	4	8	4.1	2	2	0	1	0	3	3.2
BRADLEY	02/17/1		10	0-0	.000	0-0	.000	2-2	1.00	0	1	1	4.0	1	0	0	0	0	2	3.1
UNI	02/20/1		12	0-1	.000	0-0	.000	0-0	.000	1	0	1	3.9	5	2	0	0	0	0	3.0
at Drake	02/24/1		8	0-0	.000	0-0	.000	0-0	.000	0	2	2	3.8	0	0	0	1	0	0	2.9
Totals		3	460	19-48	.396	9-26	.346	25-33	.758	27	68	95	3.8	42	22	12	6	12	72	2.9

Games played: 25 Minutes/game: 18.4 Points/game: 2.9 FG Pct: 39.6 3FG Pct: 34.6 FT Pct: 75.8 Rebounds/game: 3.8 Assists/game: 0.9 Turnovers/game: 0.5 Assist/turnover ratio: 1.8 Steals/game: 0.5 Blocks/game: 0.2



Men's Basketball Game Notes

Contact: AARON LEAVITT Aaron.Leavitt@valpo.edu

Office: 219.464.6953 Cell: 219.476.6680 www.valpoathletics.com

Valpo Sports Media Relations Athletics-Recreation Center 1009 Union Street Valparaiso IN 46383

Exhibition Game #1 Thursday, Nov. 2, 2017 Valpo 117, Robert Morris [III.] 69


Ro	bert Morris 69														
			Total	3-Ptr			bound								
**	Player		FG-FGA	FG-FGA	FT-FTA	Off	Def	Tot	PF	TP	A	TO	Blk	Stl	Mir
01	Frazier, Chelby	8	3-12	2-6	2-2	1	0	1	- 4	10	- 4	3	0	1	2
05		8	3-6	0-1	2-4	0	2	2	4	8	2	1	0	1	1
10	Cadzow, Luke	8	4-9	3-8	0-0	2	0	2	4	11	2	2	0	0	23
12	Katumbusi, Rahaman		5-12	2-4	0-0	2	2	- 4	3	12	2	- 4	0	1	2
15	Williams, Caleb	8	0-3	0-2	1-2	- 0	1	1	4	- 1	0	1	1	- 0	1
2)	Hardville, Drew		0-0	0-0	0-0	0	0	- 0	1	- 0	0	0	0	0	
22	Biggins, Jacqui		2-5	1-4	0-0	1	2	3	1	5	0	2	0	0	1
23	Murphy, Marquel	£	5-14	1-5	1-3	1	- 4	5	3	12	1	5	1	1	2
24	Holiday, Aaron		0-1	0-0	1.2	1	1	2	2	1	1	2	0	1	1
33	McCraney, Dorian		1-4	1-3	0-0	- 0	0	- 0	1	3	0	0	0	1	
34	Leddy, Matthew		2-5	2-5	0-0	- 0	5	5	4	6	0	3	1	0	13
42	Longfield, Kyle		0-4	0.2	0-0	1	2	3	1	0	3	0	0	1	1
	Team					- 4	1	5							
	Totals		25-75	12-40	7-13	13	20	33	32	69	15	23	3	7	- 20
	FG % 1st Half: 13-33 39.4%		d half: 12-	42 28.63		nc: 2		33.							Deadh
	FG % 1st Half 6-18 33.3%		d half: 6-3				2.40	30.							Reberry
	FT% 1st Half 4-6 66.7%		d half: 3-				-13	53.							1
***	Iparaiso 117 Player		Total FG-FGA	3-Ptr FG-FGA	FT-FTA	Re Off	Def	is Tot	PF	TP	A	TO	Blk	Stl	
**	Iparaiso 117 Player Hazen, Parker	f	Total FG-FGA 0-4	3-Ptr FG-FGA 0-1	FT-FTA 3-4	Re Off 4	Def 6	ls Tot 10	PF 1	3	2	4	0	1	2
## 00	lparaiso 117 Player Hazen, Parker Bradford, Micah	ſ	Total FG-FGA 0-4 7-14	3-Ptr FG-FGA 0-1 2-4	FT-FTA 3-4 1-2	Re Off 4 0	Def 6 5	ls Tot 10 5	PF 1 2	3 17	2	4	0	1	2
## 00 01 02	Iparaiso 117 Player Hazen, Parker Bradford, Micah Walker, Tevonn		Total FG-FGA 0-4 7-14 4-7	3-Ptr FG-FGA 0-1 2-4 3-4	FT-FTA 3-4 1-2 5-6	Rc Off 4 0	Def 6 5 7	ds Tot 10 5 7	PF 1 2 1	3 17 16	2 2 3	4 2 2	0 1 0	1 2 4	2 2 1
## 00 01 02 03	Player Hazen, Parker Bradford, Micah Walker, Tevonn Joseph, Max	f	Total FG-FGA 0-4 7-14 4-7 2-5	3-Ptr FG-FGA 0-1 2-4 3-4 0-0	FT-FTA 3-4 1-2 5-6 7-7	Re Off 4 0 1	Def 6 5 7 3	ls Tot 10 5 7 4	PF 1 2 1 1	3 17 16 11	2 2 3 6	4 2 2 1	0 1 0 0	1 2 4 1	2 2 1 2
## 00 01 02 03 04	Iparaiso 117 Player Hazen, Parker Bradford, Micah Walker, Tevonn Joseph, Max Evelyn, Bakari	ſ	Total FG-FGA 0-4 7-14 4-7 2-5 3-5	3-Ptr FG-FGA 0-1 2-4 3-4 0-0 0-2	FT-FTA 3-4 1-2 5-6 7-7 1-1	Re Off 4 0 0 1 0	Def 6 5 7 3 4	ls Tot 10 5 7 4 4	PF 1 2 1 1 0	3 17 16 11 7	2 2 3 6 5	4 2 2 1 4	0 1 0 0	1 2 4 1 0	2 2 1 2 2 2
## 00 01 02 03 04 05	Iparaiso 117 Player Hazen, Parker Bradford, Micah Walker, Tevonn Joseph, Max Evelyn, Bakari Golder, Markus	f g	Total FG-FGA 0-4 7-14 4-7 2-5 3-5 8-11	3-Prr FG-FGA 0-1 2-4 3-4 0-0 0-2 1-1	FT-FTA 3-4 1-2 5-6 7-7 1-1 0-1	Re Off 4 0 1 0 0	Def 6 5 7 3 4 4	10 10 5 7 4 4 4	PF 1 2 1 1 0 4	3 17 16 11 7 17	2 2 3 6 5 2	4 2 2 1 4 2	0 1 0 0 0 0	1 2 4 1 0 2	2 2 1 2 2 2 2 2
## 00 01 02 03 04 05 10	Iparaiso 117 Player Hazen, Parker Bradford, Micah Walker, Tevonn Joseph, Max Evelyn, Balari Golder, Markus Burton, Joe	f	Total FG-FGA 0-4 7-14 4-7 2-5 3-5 8-11 3-3	3-Prr FG-FGA 0-1 2-4 3-4 0-0 0-2 1-1 2-2	FT-FTA 3-4 1-2 5-6 7-7 1-1 0-1 3-3	Re Off 4 0 1 0 0 1	Def 6 5 7 3 4 4 4	ds Tot 10 5 7 4 4 4 4 2	PF 1 2 1 1 0 4 0	3 17 16 11 7 17 11	2 2 3 6 5 2 1	4 2 2 1 4 2 2 2 2	0 1 0 0 0 0 0	1 2 4 1 0 2 0	2 2 1 2 2 2 2 2 2 2 1 1 1
## 00 01 02 03 04 05 10 12	paraiso 117 Player Hazen, Parker Braidord, Micah Walker, Tevonn Joseph, Max Evelyn, Bakari Golder, Markus Burton, Joe Linssen, Marten	f s	Total FG-FGA 0-4 7-14 4-7 2-5 3-5 8-11 3-3 1-3	3-Ptr FG-FGA 0-1 2-4 3-4 0-0 0-2 1-1 2-2 0-0	FT-FTA 3-4 1-2 5-6 7-7 1-1 0-1 3-3 3-4	Re Off 4 0 1 0 0 1 2	Def 6 5 7 3 4 4 4 1 3	ds Tot 10 5 7 4 4 4 4 2 5	PF 1 2 1 1 0 4 0 3	3 17 16 11 7 17 17 11 5	2 3 6 5 2 1	4 2 2 1 4 2 2 2 2 2	0 1 0 0 0 0 0 1	1 2 4 1 0 2 0 0	2 2 1 2 2 2 2 2 1 1 1 2 1 1 1 1 1
## 00 01 02 03 04 05 10 12 14	Iparaiso 117 Player Haren, Parher Bradford, Micah Walker, Tevonn Joseph, Max Fvelyn, Bakari Golder, Markus Burton, Joe Linssen, Marten Sorolla, Jaume	f g	Total PG-FGA 0-4 7-14 4-7 2-5 3-5 8-11 3-3 1-3 5-7	3-Ptr FG-FGA 0-1 2-4 3-4 0-0 0-2 1-1 2-2 0-0 0-0	FT-FTA 3-4 1-2 5-6 7-7 1-1 0-1 3-3 3-4 1-2	Re Off 4 0 0 1 0 0 1 2 3	Def 6 5 7 3 4 4 1 3 2	ds Tot 10 5 7 4 4 4 4 2 5 5	PF 1 2 1 1 0 4 0 3 1	3 17 16 11 7 17 17 11 5 11	2 3 6 5 2 1 1 0	4 2 2 1 4 2 2 2 2 1	0 1 0 0 0 0 0 1 0	1 2 4 1 0 2 0 0 0 0	Min 2: 2: 2: 2: 2: 2: 2: 2: 1: 1: 1: 1: 1: 1: 1: 1: 1: 1: 1: 1: 1:
## 00 01 02 03 04 05 10 12 14 21	Payer Player Player, Paker Bradford, Micah Walker, Tevonn Joseph, Ma Evelyn, Balari Golder, Markus Burton, Joe Linssen, Marten Sorolla, Jaume Sorolla, Jaume	f s	Total FG-FGA 0-4 7-14 4-7 2-5 3-5 8-11 3-3 1-3 5-7 3-5	3-Ptr FG-FGA 0-1 2-4 3-4 0-0 0-2 1-1 2-2 0-0 0-0 0-0 0-0	FT-FTA 3-4 1-2 5-6 7-7 1-1 0-1 3-3 3-4 1-2 1-4	Re Off 4 0 0 1 0 0 1 2 3 2	bound Def 5 7 3 4 4 1 3 2 2	ds Tot 10 5 7 4 4 4 4 2 5 5 5 4	PF 1 2 1 1 0 4 0 3 1 0	3 17 16 11 7 17 17 11 5 11 7	2 3 6 5 2 1 1 0 0	4 2 2 1 4 2 2 2 2 1 1	0 1 0 0 0 0 0 1 0 2	1 2 4 1 0 2 0 0 0 0 0 0	2 2 1 2 2 2 2 1 1 1 1 1 1 1 1 1 1 1 1
 *** 00 01 02 03 04 05 10 12 14 21 	Iparaiso 117 Player Player, Player Bradford, Miech Walker, Tevonn Joseph, Max Evelyn, Bakari Gölder, Markus Burton, Joe Linssen, Marten Sorolla, Jaume Smits, Derrik McMillan, Mileck	f s	Total PG-FGA 0-4 7-14 4-7 2-5 3-5 8-11 3-3 1-3 5-7	3-Ptr FG-FGA 0-1 2-4 3-4 0-0 0-2 1-1 2-2 0-0 0-0	FT-FTA 3-4 1-2 5-6 7-7 1-1 0-1 3-3 3-4 1-2	Rc Off 4 0 0 1 0 0 1 2 3 2 2	bound Def 5 7 3 4 4 1 3 2 2 2 2	ds Tot 10 5 7 4 4 4 4 2 5 5 5 4 4 4	PF 1 2 1 1 0 4 0 3 1	3 17 16 11 7 17 17 11 5 11	2 3 6 5 2 1 1 0	4 2 2 1 4 2 2 2 2 1	0 1 0 0 0 0 0 1 0	1 2 4 1 0 2 0 0 0 0	2 2 1 2 2 2 2 2 1 1 1 2 1 1 1 1 1
 *** 00 01 02 03 04 05 10 12 14 21 	paratise 117 Player Hazen, Parker Bradford, Mitcheh Walker, Teronon Joseph, Max Evelyn, Balari Golder, Markus Barron, Joe Linseen, Marten Sorolla, Jaume Sorolla, Jaume Michillen, Mieck Team	f s	Total FG-FGA 0-4 7-14 4-7 2-5 3-5 8-11 3-3 1-3 5-7 3-5 4-5	3-Prr FG-FGA 0-1 2-4 3-4 0-0 0-2 1-1 2-2 0-0 0-0 0-0 0-0 1-2	FT-FTA 3-4 1-2 5-6 7-7 1-1 0-1 3-3 3-4 1-2 1-4 3-4	Re Off 4 0 0 1 0 0 1 2 3 2 2 2 2	bounc Def 6 5 7 3 4 4 1 3 2 2 2 2 3	ds Tot 10 5 7 4 4 4 4 2 5 5 5 4 4 5 5	PF 1 2 1 1 0 4 0 3 1 0 3	3 17 16 11 7 17 17 11 5 11 7 12	2 3 6 5 2 1 1 0 0 1	4 2 2 1 4 2 2 2 1 1 1 1	0 1 0 0 0 0 1 0 2 0	1 2 4 1 0 2 0 0 0 0 0 0 0 0 0	2 2 2 2 2 1 1 1 1 1 1 1 1 1 1 1
## 00 01 02 03 04 05 10 12 14 21 23	Jparaiso 117 Tharen, Parker Hazen, Parker Hazen, Parker Harano, Joe Linssen, Marten Größer, Markus Smith, Derrik Markus Chailing, Malek Team Team Team Team Team Team	f s s f c	Total PG-FGA 0-4 7-14 4-7 2-5 3-5 8-11 3-3 5-7 3-5 4-5 40-69	3-Ptr <u>FG-FGA</u> 0-1 2-4 3-4 0-0 0-2 1-1 2-2 0-0 0-0 0-0 1-2 9-16	FT-FTA 3-4 1-2 5-6 7-7 1-1 0-1 3-3 3-4 1-2 1-4 3-4 28-38	Re Off 4 0 0 1 0 0 1 2 3 2 2 2 2 17	bound Def 6 5 7 3 4 4 4 1 3 2 2 2 2 3 4 2 2 3	ds Tot 10 5 7 4 4 4 4 4 2 5 5 5 4 4 4 5 59	PF 1 2 1 1 0 4 0 3 1 0 3 16	3 17 16 11 7 17 17 11 5 11 7	2 3 6 5 2 1 1 0 0	4 2 2 1 4 2 2 2 2 1 1	0 1 0 0 0 0 0 1 0 2	1 2 4 1 0 2 0 0 0 0 0 0 0 0 0 10	2 2 2 2 2 2 2 2 1 1 1 1 1 1 1 1 1 1 2 0 20
## 00 01 02 03 04 05 10 12 14 21 23	Japaniao 117 Peror Ventor Vent	f g f c 2r	Total FG-FGA 0-4 7-14 4-7 2-5 3-5 8-11 3-3 1-3 5-7 3-5 4-5 40-69 dhalf 22-	3-Ptr FG-FGA 0-1 2-4 3-4 0-0 0-2 1-1 2-2 0-0 0-0 1-2 9-16 38 57.91	FT-FTA 3-4 1-2 5-6 7-7 1-1 0-1 3-3 3-4 1-2 1-4 3-4 28-38 6 Gm	Re Off 4 0 0 1 0 0 1 2 3 2 2 2 2 17 m: 4	bound Def 6 5 7 3 4 4 1 3 2 2 2 2 3 4 2 3 4 2 9 6	ds Tot 10 5 7 4 4 4 4 2 5 5 5 4 4 4 5 5 9 58	PF 1 2 1 1 0 4 0 3 1 0 3 16 0%	3 17 16 11 7 17 17 11 5 11 7 12	2 3 6 5 2 1 1 0 0 1	4 2 2 1 4 2 2 2 1 1 1 1	0 1 0 0 0 0 1 0 2 0	1 2 4 1 0 2 0 0 0 0 0 0 0 0 0 10	2 2 2 2 2 2 2 1 1 1 1 1 1 1 1 1 1 1 1 1
## 00 01 02 03 04 05 10 12 14 21 23	Pagar Pagar Hazen, Parker Baddord, Micah Walker, Teroam Jooph, Max Evohn, Nakari Evohn, Nakari Kathan Samia, Darne Samia, Darne Samia, Darne Marken Samia, Darne Marken Samia, Darne Marken Samia, Darne Samia, Darne, Darne Samia, Darne	f g f c	Total FG-FGA 0-4 7-14 4-7 2-5 8-11 3-3 5-7 3-5 4-5 40-69 dhalf 42- dhalf 22- dhalf 22-	3-Ptr FG-FGA 0-1 2-4 3-4 0-0 0-2 1-1 2-2 0-0 0-0 0-0 1-2 9-16 38 \$79.97 7 \$7.19	FT-FTA 3-4 1-2 5-6 7-7 1-1 0-1 3-3 3-4 1-2 1-4 3-4 28-38 6 Gan 6 Gan	Re Off 4 0 0 1 0 0 1 2 3 2 2 2 2 17 me: 4	bound Def 6 5 7 3 4 4 1 3 2 2 2 2 3 4 2 2 3 4 2 2 3 4 2 2 3 4 2 2 3 4 2 2 3 4 2 2 2 3 4 2 2 2 3 4 2 5 5 5 5 5 5 5 5 5 5 5 5 5 5 5 5 5 5	ds Tot 10 5 7 4 4 4 4 2 5 5 5 4 4 4 5 5 5 5 88 56	PF 1 2 1 1 0 4 0 3 1 0 3 16 0%	3 17 16 11 7 17 17 11 5 11 7 12	2 3 6 5 2 1 1 0 0 1	4 2 2 1 4 2 2 2 1 1 1 1	0 1 0 0 0 0 1 0 2 0	1 2 4 1 0 2 0 0 0 0 0 0 0 0 0 10	2 2 2 2 2 2 2 1 1 1 1 1 1 1 1 1 1 1 1 1
## 00 01 02 03 04 05 10 12 14 23	Journal 117 Tener Understein 117 Teacher Verker, Balani Gröker, Markus Freihn, Balani Gröker, Markus Harton, Joe Linnsen, Markus Linnsen, Markus Linnsen, Markus Linnsen, Markus Linnsen, Markus Torali Torali Torali Torali Torali Torali Linnsen, Markus Linnsen, Markus Linnsen, Markus Linnsen, Markus Linnsen, Markus Linnsen, Markus Linnsen, Linns	f g f c 2t 2t 2t	Total FG-FGA 0-4 7-14 4-7 2-5 3-5 8-11 3-3 1-3 5-7 3-5 4-5 4-5 40-69 d halfe 22- d halfe 15-	3-Ptr FG-FGA 0-1 2-4 3-4 0-0 0-2 1-1 2-2 0-0 0-0 0-0 1-2 9-16 38 \$79.97 7 \$7.19	FT-FTA 3-4 1-2 5-6 7-7 1-1 0-1 3-3 3-4 1-2 1-4 3-4 28-38 6 Gan 6 Gan	Re Off 4 0 0 1 0 0 1 2 3 2 2 2 2 17 m: 4	bound Def 6 5 7 3 4 4 1 3 2 2 2 2 3 4 2 2 3 4 2 2 3 4 2 2 3 4 2 2 3 4 2 2 3 4 2 2 2 3 4 2 2 2 3 4 2 5 5 5 5 5 5 5 5 5 5 5 5 5 5 5 5 5 5	ds Tot 10 5 7 4 4 4 4 2 5 5 5 4 4 4 5 5 9 58	PF 1 2 1 1 0 4 0 3 1 0 3 16 0%	3 17 16 11 7 17 17 11 5 11 7 12	2 3 6 5 2 1 1 0 0 1	4 2 2 1 4 2 2 2 1 1 1 1	0 1 0 0 0 0 1 0 2 0	1 2 4 1 0 2 0 0 0 0 0 0 0 0 0 10	2 2 2 2 2 2 2 1 1 1 1 1 1 1 1 1 1 1 1 1
00 01 02 03 04 05 10 12 14 21 23 0ff5	Ipanito 117 Figure Information Informatio Information Information Information Information Information	f g f c 2r 2r 2r 2r	Total FG-FGA 0-4 7-14 4-7 2-5 3-5 8-11 3-3 5-7 3-5 4-5 4-0-69 d halfe 22- d halfe 15- ww	3-Ptr FG-FGA 0-1 2-4 3-4 0-0 0-2 1-1 2-2 0-0 0-0 0-0 1-2 9-16 38 \$79.97 7 \$7.19	FT-FTA 3-4 1-2 5-6 7-7 1-1 0-1 3-3 3-4 1-2 1-4 3-4 28-38 6 Gan 6 Gan	Re Off 4 0 0 1 0 0 1 2 3 2 2 2 2 17 me: 4	bound Def 6 5 7 3 4 4 1 3 2 2 2 2 3 4 2 2 3 4 2 2 3 4 2 2 3 4 2 2 3 4 2 2 3 4 2 2 2 3 4 2 2 2 3 4 2 5 5 5 5 5 5 5 5 5 5 5 5 5 5 5 5 5 5	ds Tot 10 5 7 4 4 4 4 2 5 5 5 4 4 4 5 5 5 5 88 56	PF 1 2 1 1 0 4 0 3 1 0 3 16 0%	3 17 16 11 7 17 17 11 5 11 7 12	2 3 6 5 2 1 1 0 0 1	4 2 2 1 4 2 2 2 1 1 1 1	0 1 0 0 0 0 1 0 2 0	1 2 4 1 0 2 0 0 0 0 0 0 0 0 0 10	2: 22 21 20 20 10 10 10 10 10 10 10 200 Deadh Rebour
999 00 01 02 03 04 05 10 12 14 21 23 0ff5 Teel	Internation 117 Targent Paralitorial, Marcaha Barandord, Marcaha Barandord, Marcaha Barandord, Marcaha Baranon, Joseph Maran Everyehn, Baharai Großker, Markana Saronda, Jamme Saronda, Jamme Markana, Markena Markana, Markena Markana, Markena Markana, Markana Markana, Markana Markana, Markana Markana, Markana	f g f c 2r 2r 2r 2r	Total FG-FGA 0-4 7-14 4-7 2-5 3-5 8-11 3-3 5-7 3-5 4-5 4-0-69 d halfe 22- d halfe 15- ww	3-Ptr FG-FGA 0-1 2-4 3-4 0-0 0-2 1-1 2-2 0-0 0-0 0-0 1-2 9-16 38 \$79.97 7 \$7.19	FT-FTA 3-4 1-2 5-6 7-7 1-1 0-1 3-3 3-4 1-2 1-4 3-4 28-38 6 Gan 6 Gan	Re Off 4 0 0 1 0 0 1 2 3 2 2 2 2 17 me: 4	bound Def 6 5 7 3 4 4 1 3 2 2 2 2 3 4 2 2 3 4 2 2 3 4 2 2 3 4 2 2 3 4 2 2 3 4 2 2 2 3 4 2 2 2 3 4 2 5 5 5 5 5 5 5 5 5 5 5 5 5 5 5 5 5 5	ds Tot 10 5 7 4 4 4 4 2 5 5 5 4 4 4 5 5 5 5 88 56	PF 1 2 1 1 0 4 0 3 1 0 3 16 0%	3 17 16 11 7 17 17 11 5 11 7 12	2 3 6 5 2 1 1 0 0 1	4 2 2 1 4 2 2 2 1 1 1 1	0 1 0 0 0 0 1 0 2 0	1 2 4 1 0 2 0 0 0 0 0 0 0 0 0 10	2: 22 21 20 20 10 10 10 10 10 10 10 200 Deadh Rebour
444 00 01 02 03 04 05 10 12 14 21 23 0ff5 Teel Ance	Ipanito 117 Figure Information Informatio Information Information Information Information Information	f g f c 2r 2r 2r 2r	Total FG-FGA 0-4 7-14 4-7 2-5 3-5 8-11 3-3 5-7 3-5 4-5 4-0-69 d halfe 22- d halfe 15- ww	3-Ptr FG-FGA 0-1 2-4 3-4 0-0 0-2 1-1 2-2 0-0 0-0 0-0 1-2 9-16 38 \$79.97 7 \$7.19	FT-FTA 3-4 1-2 5-6 7-7 1-1 0-1 3-3 3-4 1-2 1-4 3-4 28-38 6 Gan 6 Gan	Re Off 4 0 0 1 0 0 1 2 3 2 2 2 2 17 me: 4	bound Def 6 5 7 3 4 4 1 3 2 2 2 2 3 4 2 2 3 4 2 2 3 4 2 2 3 4 2 2 3 4 2 2 3 4 2 2 2 3 4 2 2 2 3 4 2 5 5 5 5 5 5 5 5 5 5 5 5 5 5 5 5 5 5	ds Tot 10 5 7 4 4 4 4 2 5 5 5 4 4 4 5 5 5 5 88 56	PF 1 2 1 1 0 4 0 3 1 0 3 16 0%	3 17 16 11 7 17 17 11 5 11 7 12	2 3 6 5 2 1 1 0 0 1	4 2 2 1 4 2 2 2 1 1 1 1	0 1 0 0 0 0 1 0 2 0	1 2 4 1 0 2 0 0 0 0 0 0 0 0 0 10	2: 22 21 20 20 10 10 10 10 10 10 10 200 Deadh Rebour
// 00 01 02 03 04 05 10 12 14 23 04 05 12 14 23 04 05 12 14 23	Internation 117 Targen, Packerr Hazen, Packerr Hazen, Packerr Harmon, Joe Har	f g f c 2r 2r 2r 2r 2r sh	Total FG-FGA 0.4 7-14 4-7 2-5 3-5 8-11 3-3 1-3 5-7 3-5 4-5 40-69 dhalf 15- rw ione.	3-Prr FG-FGA 0-1 2-4 0-0 0-2 1-1 2-2 0-0 0-0 0-0 1-2 9-16 38 57.9 7 57.15 19 78.99	FT-FTA 3-4 1-2 5-6 7-7 1-1 0-1 3-3 3-4 1-2 1-4 3-4 28-38 6 Gan 6 Gan	Re Off 4 0 0 1 0 0 1 2 3 2 2 2 2 17 me: 4	bound Def 6 5 7 3 4 4 1 3 2 2 2 2 3 4 2 2 3 4 2 2 3 4 2 2 3 4 2 2 3 4 2 2 3 4 2 2 2 3 4 2 2 2 3 4 2 5 5 5 5 5 5 5 5 5 5 5 5 5 5 5 5 5 5	ds Tot 10 5 7 4 4 4 4 2 5 5 5 4 4 4 5 5 5 5 88 56	PF 1 2 1 1 0 4 0 3 1 0 3 1 1 0 3 1 1 0 3 1 1 0 0 3 1 1 0 0 3 1 1 0 0 3 1 1 0 0 1 1 1 1 1 1 1 1 1 1 1 1 1	3 17 16 11 7 17 17 17 11 5 11 7 12 117	2 3 6 5 2 1 1 0 0 1 23	4 2 2 1 4 2 2 2 2 1 1 1 1 2 2 2 2 2 2 2	0 1 0 0 0 0 0 0 1 0 2 0 4	1 2 4 1 0 2 0 0 0 0 0 0 0 0 0 0 10	2: 22 21 20 20 10 10 10 10 10 10 10 200 Deadh Rebour
*** 00 01 02 03 04 05 10 12 14 21 23 0fB Teel Ance Exhi Sco	Interest 117 Terrer Indexes, Parker Indexes,	f g f f 2r 2r 2r 2r 2r 3r 3r 3r 3r 3r 3r 3r 3r 3r 3r 3r 3r 3r	Total FG-FGA 0.4 7-14 4-7 2.5 3-5 8-11 3-3 1-3 3-5 4-5 4-5 40-69 d half: 22- d half: 15- re- re- re- re- 2nd 1-3 3-5 4-5 -1-3 -1-4 -1-3	3-Prr PG-FGA 0-1 2-4 3-4 0-0 0-2 1-1 2-2 0-0 0-0 1-2 9-16 38 57.99 7 57.19 19 78.99 otal	FT-FTA 3-4 1-2 5-6 7-7 1-1 0-1 3-3 3-4 1-2 1-4 3-4 28-38 6 Gan 6 Gan	Re Off 4 0 0 1 0 0 1 2 3 2 2 2 2 17 me: 4	bound Def 6 5 7 3 4 4 1 3 2 2 3 4 4 1 3 2 2 3 4 4 2 3 4 4 2 3 4 2 3 4 4 2 3 3 4 2 3 3 4 2 3 3 4 2 5 5 5 5 5 5 5 5 5 5 5 5 5 5 5 5 5 5	ds Tot 10 5 7 4 4 4 2 5 5 4 4 4 5 5 5 5 5 5 5 5 5 5 5 5 5	PF 1 2 1 1 0 4 0 3 1 0 3 16 0% 3% 7%	3 17 16 11 7 17 17 11 5 11 7 12 117	2 2 3 6 5 2 1 1 0 0 1 2 3	4 2 2 1 4 2 2 2 1 1 1 1 1 2 2 2 2 1 1 1 2 2 2 2	0 1 0 0 0 0 0 1 0 2 0 4	1 2 4 1 0 2 0 0 0 0 0 0 0 0 0 0 0 0 0 0 0 0	2: 2: 2: 2: 2: 2: 2: 2: 2: 2: 2: 2: 2: 2
## 00 01 02 03 04 05 10 12 14 23 23 04 5 23 04 5 7 23 04 5 7 23	Internation 117 Targen, Packerr Hazen, Packerr Hazen, Packerr Harmon, Joe Har	f f f f f f 2r 2r 2r 2r sh	Total FG-FGA 0-4 7-14 4-7 2-5 8-11 3-3 1-3 5-7 3-5 4-5 4-5 4-69 dhalf 4- 1-69 dhalf 2- dhalf 2- 1-1- 4-7 2-5 3-5 3-5 3-5 4-5 4-7 2-7 3-5 4-5 3-5 4-5 3-5 3-5 4-5 4-7 2-7 3-5 4-5 4-7 2-7 3-5 3-5 3-5 3-5 3-5 3-5 3-5 3-5	3-Prr FG-FGA 0-1 2-4 0-0 0-2 1-1 2-2 0-0 0-0 0-0 1-2 9-16 38 57.9 7 57.15 19 78.99	FT-FTA 3-4 1-2 5-6 7-7 1-1 0-1 3-3 3-4 1-2 1-4 3-4 28-38 6 Gan 6 Gan	Re Off 4 0 0 1 0 0 1 2 3 2 2 2 2 17 me: 4	bound Def 6 5 7 3 4 4 1 3 2 2 2 2 3 4 2 2 3 4 2 2 3 4 2 2 3 4 2 2 3 4 2 2 3 4 2 2 2 3 4 2 2 2 3 4 2 5 5 5 5 5 5 5 5 5 5 5 5 5 5 5 5 5 5	ds Tot 10 5 7 4 4 4 2 5 5 4 4 4 5 5 5 5 5 5 5 5 5 5 5 5 5	PF 1 2 1 1 0 4 0 3 1 0 3 1 1 0 3 1 1 0 3 1 1 0 0 3 1 1 0 0 3 1 1 0 0 3 1 1 0 0 1 1 1 1 1 1 1 1 1 1 1 1 1	3 17 16 11 7 17 17 17 11 5 11 7 12 117	2 2 3 6 5 2 1 1 0 0 1 1 2 3	4 2 2 1 4 2 2 2 2 1 1 1 1 2 2 2 2 2 2 2	0 1 0 0 0 0 0 0 1 0 2 0 4	1 2 4 1 0 2 0 0 0 0 0 0 0 0 0 0 0 0 0 0 0 0 0	2: 22 21 20 20 10 10 10 10 10 10 10 200 Deadh Rebour

Game #2 Monday, Nov. 13, 2017 Valpo 83, Trinity Christian 46

Tri	nity Christian 46														
			Total	3-Ptr			ound								
**	Player		FG-FGA	FG-FGA	FT-FTA	Off	Def	Tot	PF	TP		TO	Blk	Stl	Mi
03	Balciunas, Juozas	f	3-12	2-6	1-2	- 0	1	- 1	2	9	3	4	0	1	- 3
32	Brinks, Ben	f	0-3	0-0	1-2	1	2	3	5	- 1	0	1	1	1	- 3
50	Garrett, Nari	с	4-9	0-0	0-0	3	1	4	4	8	0	7	0	1	2
15	Hurt, Nate	g	1-3	1-3	1-2	0	1	- 1	1	4	- 1	- 4	0	- 0	2
22	Jonkman, Caleb	8	4-13	3-11	2-2	1	1	2	0	13	- 3	2	0	- 1	- 3
10	Lacey, Terrance		1-3	0-1	0-0	0	1	1	1	2	- 1	4	0	0	1
24	Clark, Jalyn		1-2	1-1	2-2	0	0	0	5	5	0	1	0	0	1
34	Dolishniy, Oleksandr		1-2	1-2	0-0	0	1	1	2	3	- 1	1	0	- 0	1
40	Jonkman, Jared		0-1	0-0	1-2	- 0	3	3	3	- 1	0	1	0	0	1
	Team					3	4	7		_					
	Totals		15-48	8-24	8-12	8	15	23	23	46	9	25	1	4	20
	FG % 1st Half: 8-27 29.6%	24	ad half: 7-	21 33.35	% Gai	ne: 15	-48		3%						Deadb
	FG % 1st Half: 4-14 28.6%		ad half: 4-				24		3%						Rebour
	FT % 1st Half: 1-1 100.0%	24	ad half: 7-	11 63.63	% Gat	nc: 8	-12	66.	7%						0
Va	paraiso 83 • 2-0														
			Total	3.Prr		Rel	ound	k							
	Player			FG.FGA	FT-FTA			Tot	PF	TP	А	то	Blk	Stl	Mi
m	Hazen, Parker	ſ	2-2	0-0	4-6	0	1	1	1	8	0	0	0	0	1
21	Smits, Derrik	c	5-5	0-0	0-0	5	3	8	1	10	0	2	1	0	1
02	Walker, Tevonn		7-15	2-5	2-2	2	1	3	1	18	1	1	0	4	2
02	Joseph, Max	g g	1-5	0-3	2-4	2	3	5	2	4	1	2	0	1	2
34	Evelyn, Bakari		2-3	2-3	0-0	1	2	3	1	6	4	3	0	1	2
04	Bradford, Micah	8	1-6	1-4	2-4	0	0	0	3	5	1	1	0	2	1
05	Golder, Markus		6-9	1-2	4-4	2	2	4	2	17	3	1	3	2	2
12	Linssen, Marten		0-1	0-0	1-2	2	4	6	1	1	2	1	1	3	2
23	McMillan, Mileek		1-6	0-0	3-3	0	3	3	3	5	2	3	1	1	1
33	Kiser, John		2-3	1-2	4-5	2	7	9	2	9	0	1	0	2	1
	Team					0	3	3	-	1		1		-	
_	Totals		27-55	7-20	22-30	16	29	45	17	83	14	16	6	16	20
										~1			0	10	20
	FG % 1st Half: 13-23 56.5%		ad half: 14	32 43.85			-55		1%						Deadb Rebour
															6 f
066	FG % 1st Half: 13-23 56.3% FG % 1st Half: 2-7 28.6% FT % 1st Half: 12-16 75.0% ials: Bill Jacobson, Bead Yorkovich, nical fouls: Trinity Christian-None.	2i 2i , Bobby D	ad half: 5- ad half: 10- taw	13 38.5%	% Gai		-20	35.	1% 0% 3%						D &
	adance: 2545														
Sco	re by periods	İst	2nd T	otal					In	Of		2nd	Fa	st	
	ity Christian	21		46			Points		Paint	T/0		Chance	Bec		Bend
	uraiso	40		83			TCC VALP	0	6 36	2		0 18	1		11 37
arp	'G - TCC 2nd-00:04, VALPO 2nd-00:1' st lead - TCC by 2 1st-17:30, VALPO b led for (02:34. VALPO led for 34:20. Ga	y 40 2nd-00								ore tied ad charg					

Exhibition Game #2 Saturday, Nov. 4, 2017 Valpo 77, Chicago State 42

Official Basketball Box Score – Game Totals – Final Statistics Valparaiso vs Chicago State 11/4/17 3 p.m. at Jones Convocation Center - Chicago, IL





FG % 1st Half: 9-29 31.0% 3FG % 1st Half: 3-11 27.3% FT % 1st Half: 6-6 100.0%
 2nd half
 5-29
 17.2%
 Game:
 14-58
 24.1%

 2nd half
 0-9
 0.0%
 Game:
 3-20
 15.0%

 2nd half
 5-6
 83.3%
 Game:
 11-12
 91.7%
 -None. Chicago

 ist
 2nd
 Total

 39
 38
 77

 27
 15
 42

Last FG - VALPO 2nd-0227, CSU 2nd-0296. Largest lead - VALPO by 39 2nd-0227, CSU by 2 1st-18:31. VALPO led for \$800 CSU led for 00:17. Game was ited for

Game #3 Wednesday, Nov. 15, 2017 Valpo 94, SIUE 69

In Off 2nd Fast Paint T/O Chance Break Bench 44 19 25 4 27 16 12 4 10 16

0

0

In Off 2nd Fast Paint T/O Chance Break Bench 36 31 3 8 43 20 8 18 7 35

Score tied - 3 times. Lead channed - 5 times

Points VALPO SIUE

24 2 23

200

Score tied - 2 times.

Points VALPO

Official Basketball Box Score – Game Totals – Final Statistics Valparaiso vs SIUE 11/15/177 pm at Edwardsville, III./Vadalabene Center

			Total	3-Ptr		Ro	boun	ds							
<i>a a</i>	Player		FG-FGA	FG-FGA	FT-FTA	Off	Def	Tot	PF	TP	Α	то	Blk	Stl	Min
00	Hazen, Parker		0-0	0-0	0-0	- 0	1	1	1	0	- 0	2	- 0	0	12
(2	Walker, Tevonn		6-11	3-4	7-10	- 0	- 4	- 4	1	22	3	0	0	- 4	26
04	Evelyn, Bakari		6-10	1-2	1-2	- 0	3	3	3	14	7	2	0	2	22
10	Burton, Joe		2-4	1-3	2-2	0	3	3	1	7	0	1	0	0	21
14	Sorolla, Jaume		4-6	0-0	0-0	- 0	1	1	0	8	- 0	1	0	1	15
10	Bradford, Micah		2-3	1-1	3-5	0	- 0	0	3	8	2	1	0	0	13
18	Joseph, Max		2-4	0-0	1-2	2	- 4	6	2	5	1	2	0	2	19
(6	Golder, Markus		3-6	1-2	3-4	0	5	5	2	10	2	1	1	0	18
12	Linssen, Marten		0-3	0-0	3-4	2	1	3	2	3	- 0	0	0	0	5
21	Smits, Derrik		1-2	0-0	5-6	0	- 4	- 4	2	7	2	3	0	0	20
23	McMillan, Mileek		1-3	1-2	0-0	- 0	0	0	5	3	1	0	1	0	11
33	Kiser, John		2-3	1-2	2-2	0	1	1	2	7	2	0	0	1	18
	Team					2	3	5							
	Totals		29-55	9-16	27-37	6	- 30	- 36	24	- 94	20	13	2	10	200
	FG % 1st Half: 14-28	50.0% 7	nd half: 15-	27 55.61	6 Ga		9-55	52	78/						Deadhal
	FG % 1st Halt: 14-28 FG % 1st Halt: 4-9		nd half: 15- nd half: 5-				9-16	56							Deadbal Rebound
	FT% 1st Half: 10-12	83.3% 2	nd half: 17-	25 68.0	Ga	nc 2	27-37	73							3

SIUE 69 • 0-2
 #
 Piner

 05
 KINCHEN, Daniel

 13
 ELLIS, Christian

 14
 TORRIS, Julian

 14
 TORRIS, Julian

 16
 SIMJONS, Keenn

 16
 SIMJONS, Keenn

 17
 ACKSON, D.J.

 16
 STEWART, Keevin

 2
 BENTON, Justin

 24
 HENRY, Jalen

 25
 MCCOY, Jiykin

 21
 ACKSON, Brandon

 Team
 Team
 FG-FGA FG-FGA FT-FTA Off Def Tot 0-0 0-3 0-3 1-2 0-0 4-4 0-0 2-2 0-0 0-0 0-0 0-2 0-0 1-8 0-5 2-4 0-0 0-2 4-10 8-13 0-0 2-5 2 0 0-0 0-0 0-1 0-2 0-0 0-0 5-7 0-0 2-4 0
 2nd half:
 11-28
 39.3%
 Game:
 22-60
 36.7%

 2nd half:
 1-9
 11.1%
 Game:
 3-18
 16.7%

 2nd half:
 15-18
 83.3%
 Game:
 22-29
 75.9%
 FG % 1st Half: 11-32 34.4% 3FG % 1st Half: 2-9 22.2% FT % 1st Half: 7-11 63.6%

Officials: Ed Crenshaw, Ford Branch Jr., Mike O'Nei Technical fouls: Valparaiso-None. SIUE-None.

icore by periods
 1st
 2nd
 Total

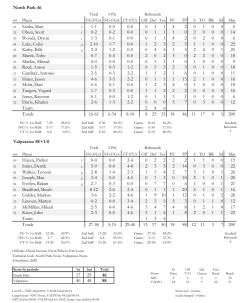
 42
 52
 94

 31
 38
 69

Last FG - VALPO 2nd-00:57, SIUE 2nd-01:42. Largest lead - VALPO by 27 2nd-00:57, SIUE by 2 1st-19509. VALPO below for 46:07. SIUE below 00:07. Comes may field for 02:41

Game #1 Friday, Nov. 10, 2017 Valpo 88, North Park 46

Official Basketball Box Score -- Game Totals -North Park vs Valparaiso 11-10-17 7:00 p.m. at Valparaiso, Ind. (ARC)



Game #4 Sunday, Nov. 19, 2017 Valpo 83, SE Louisiana 50

Official Basketball Box Score – Game Totals – Final Statistics SE Louisiana vs Valparaiso 11-19-17 3:00 pm at Valparaiso, Ind. (ARC) SE Louisiana 50 • 1-3 FG-FGA FT-FTA ## Player Off Def Tot Player Greenwood, Moses Currington, James Veal, Marlain Singleton, Jabbar Charleston, Keith Thomas, Quinton West, D'Angelo Polanco, Eddy Consule Reaches 5-13 3-8 2-6 2-7 1-2 0-1 0-1 3-8 1-1 0-5 1-3 1-4 4-5 2-2 2-2 0-0 0-0 3-5 0-0 2-2 29 22 0-2 0-1 0-0 0-4 0-1 0-1 0-1 1-4 4 3 0 3 0 0 0 1 0 2 31 33 27 6 4 0 2 1 2 1 0 4
1 21 0-0 0-1 Gonzalez, Bra Capps, Jordan 1
2 0 6 0 21 0 1 0 3 0 Team 17.52 1.15 15-23 200
 FG % 1st Half:
 8-22
 36.4%

 3FG % 1st Half:
 0-5
 0.0%

 FT % 1st Half:
 6-8
 75.0%

 2nd half:
 9-30
 30.0%

 2nd half:
 1-10
 10.0%

 2nd half:
 9-15
 60.0%
 Game: Game: Game: 17-52 1-15 15-23 Deadball Rebounds Valparaiso 83 • 4-0 Hayer Hazen, Parker Burton, Joe Sorolla, Jaume Walker, Tevonn Evelyn, Bakari Bradford, Micah Joseph, Max Golder, Markus 13 24 0-1 8-11 1-3 3-9 4-8 2-5 1-5 3-5 0-0 6-6 2-3 2-2 0 0-1 2-5 0-0 1-5 2-5 2-5 2-5 0-2 0-2 0-0 0-0 0-0 4-4 2-2 0-0 2-2 14 23 25 13 20 0 0 2 4 1 4 2 1 1 2 1 1 1 0 2 4 1 1 20 0 16 1 0-2 0-0 0-0 1-1 2-2 1-2 0-0 0-0 0-0 Linssen, Marten Smits, Derrik McMillan, Milee 0 0 0 2 1 3 3 6 3 12 1 4 1 Kiser, John 2 1 21 Team Totals 32-58 10-28 200 9-10 FG % 1st Half: 14-30 46.7% 2nd half: 18-28 64.3% Game: 32-58 55.2% 3FG % 1st Half: 4-14 28.6% 2nd half: 6-14 42.9% Game: 10-28 35.7% FT % 1st Half: 6-40 0.0% 2nd half: 9-10 90.0% Game: 9-10 90.0% Deadball Rebounds Officials: Jeff Campbell, Bead Gaston, Tyler Kampf Technical fouls: SE Louisiana-None. Valpaniso-None Attendance: 2651 Score h

core by periods	İst	2nd	Total
SE Louisiana	22	28	50
Valparaiso	32	51	83
ast FG - SLU 2nd-04/02, VALPC arrest lead - SLU by 6 1st-17/24.			



Men's Basketball Game Notes

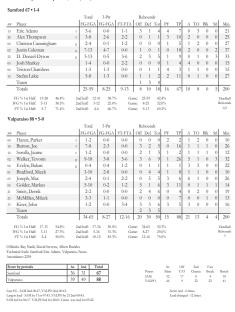
Contact: AARON LEAVITT Aaron.Leavitt@valpo.edu

Office: 219.464.6953 Cell: 219.476.6680 www.valpoathletics.com

Valpo Sports Media Relations Athletics-Recreation Center 1009 Union Street Valparaiso IN 46383

Game #5 Tuesday, Nov. 21, 2017 Valpo 88, Samford 67

Official Basketball Box Score – Game Totals – Final Statistics Samford vs Valparaiso 11-21-17 7:00 p.m. at Valparaiso, Ind. (ARC)



Game #8 Tuesday, Nov. 28, 2017 Valpo 72, Utah State 65

Official Basketball Box Score -- Game Totals -- Final Statistic Utah State vs Valparaiso 11-28-17 7:00 pm at Valparaiso, Ind. (ARC)

Utah State 65 • 4-4
 Player

 11
 DARGENTON, 4

 25
 BROWN JR., Dw

 03
 MERRILL, Sam

 24
 BRITO, Diogo

 30
 PORTER, Abel

 00
 ISBY, DeAngelo
 FG-FG 3-8 1-4
 Pro-Prov
 Pri-PriA

 0-0
 1-3

 0-1
 1-2

 3-11
 4-4

 1-3
 1-2

 0-1
 2-2

 1-10
 2-2

 1-10
 2-2

 0-0
 4-8

 0-1
 0-1

 1-1
 0-0

 3-5
 1-3
 6-16 3-6 0-1 2-16 ISHT, Deringelo
 STALL, Klay
 AINGE, Crew
 TAYLOR, Quinn
 HENSON, Daron 1-2 0-1 1-3 3-5 Team Totals 20-62 9-33 16-27 17 23 40 26 65 12 13 4 8 200 FG % 1st Half: 10-26 38.5% 3FG % 1st Half: 5-13 38.5% FT % 1st Half: 6-9 66.7% Game: 20-62 32.3% Game: 9-33 27.3% Game: 16-27 59.3% 2nd half: 10-36 27.8% 2nd half: 4-20 20.0% 2nd half: 10-18 55.6% Valparaiso 72 • 8-0
 ##
 Player

 00
 Hazen, Parker

 10
 Burton, Joe

 14
 Sorolla, Jaume

 02
 Walker, Tevonn
 Walker, Tevonn Evelyn, Bakari Bradford, Micah Joseph, Max Golder, Markus Linssen, Marten Smits, Derrik McMillan, Mileek 3-3 4-6 1-2 2-3 1-2 1-2 3-8 0-1 2-6 2-8 1-1 1-3 0-0 1-3 0-1 0-0 0-1 0-3 0-0 0-0 0-0 0-0 0-0 12 7 0-0 0-0 0-0 Kiser, John 18 26-61 2-13 18-25 49 22 8 200 72 10 FG % 1st Half: 12-32 37.5% 2nd half: 14-29 48.3% Game: 26-61 42.6% %G % 1st Half: 1-8 12.5% 2nd half: 1-5 20.0% Game: 2-13 15.4% FT % 1st Half: 9-12 75.0% 2nd half: 9-13 62.6% Deadball Rebounds ls: John Higgins, Eric Carry, David Hall Score by periods
 ist
 2nd
 Total

 31
 34
 65

 34
 38
 72

 In
 Off
 2nd
 Fast


 Points
 Paint
 T/O
 Chance
 Beack
 Bench

 USU
 18
 15
 18
 3
 26

 VALPO
 42
 21
 18
 8
 19
 Score tied - 3 times. Lead charged - 6 times Largest lead - USU by 4 1st-17:45, VALPO by 9 2nd-02:44.

Game #6 Friday, Nov. 24, 2017 Valpo 77, Kent State 67

Official Basketball Box Score -- Game Totals -- Final Statistics Kent State vs Valparaiso 11/24/17 7:30 p.m. at Savannah, Ga. - Savannah Civic Center



			Total	3-Ptr		Rc	bound	ds .							
**	Player		FG-FGA	FG-FGA	FT-FTA	Off	Def	Tot	PF	TP	Α	то	Blk	Stl	Min
10	Hazen, Parker	f	2-2	0-0	0-0	2	0	2	1	- 4	0	2	0	0	10
10	Burton, Joe	f	1-7	1-5	2-2	- 0	5	5	2	5	- 0	2	2	- 0	25
4	Sorolla, Jaume	c	0-0	0-0	0-0	- 0	- 0	- 0	2	- 0	- 0	- 0	- 0	- 0	5
2	Walker, Tevonn	g	5-12	0-4	7-8	1	3	- 4	2	17	1	3	0	1	- 28
14	Evelyn, Bakari	g	3-10	0-1	7-8	1	- 0	1	1	13	6	2	- 0	2	- 30
10	Bradford, Micah		0-0	0-0	0-0	- 0	0	0	1	- 0	1	- 0	0	0	6
18	Joseph, Max		2-4	0-1	0-0	1	2	3	0	- 4	2	1	- 0	- 0	22
6	Golder, Markus		5-7	2-3	3-3	- 0	3	3	0	15	1	2	0	1	- 15
12	Linssen, Marten		5-5	0-0	2-5	1	6	7	3	12	- 0	- 0	1	2	21
21	Smits, Derrik		2-3	0-0	1-2	2	1	3	5	5	1	1	0	- 0	5
23	McMillan, Mileek		1-2	0-1	0-0	- 0	2	2	4	2	- 0	2	- 0	- 0	12
33	Kiser, John		0-1	0-0	0-0	- 0	0	0	0	- 0	- 0	- 0	0	0	- 10
	Team					- 0	3	3				1			
	Totals		26-53	3-15	22-28	8	25	33	21	77	12	16	3	6	200
	FG % 1st Half: 14-25 56.0% FG % 1st Half: 1-9 11.1%		sd half: 12- sd half: 2-				6-53 5-15	49. 20	1%						Deadlo

Blake Harris, Kevin Driver, Nick Meyer I fouls: Kent State-TEAM. Valparaiso-Burton, Joe

 1st
 2nd
 Total

 27
 40
 67

 34
 43
 77

Score by period

#21/21 Purdue 80 • 9-2

Last FG - VALPO 2nd-02:18, PURDUE 2nd-00:49. Largest lead - VALPO by 2 1st-19:38, PURDUE by 32 2nd-06:24. VALPO-bal Ga-02:02, PURDUE bal Ga-22:06, Comp. and Ga-02:25.

Game #9 Thursday, Dec. 7, 2017 #21/21 Purdue 80, Valpo 50

In Off 2nd Fast Points Paint T/O Chance Break Bench KENTST 25 10 9 9 19 VALPO 38 25 11 8 38

Score tied - 1 time.

Score tied - 4 times. Lead changed - 1 time

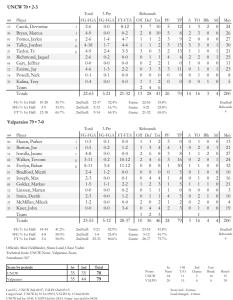
Official Basketball Box Score – Game Totals – Final Statistic Valparaiso vs #21/21 Purdue 12/07/17 6:30 PM ET at West Lafayette, Ind. / Mackey Arena

			Total	3-Ptr		Ro	bound	ds							
<i>aa</i>	Player		FG-FGA	FG-FGA	FT-FTA	Off	Def	Tot	PF	TP	Α	то	Blk	Stl	Mir
00	Hazen, Parker	f	0-3	0-2	0-0	- 0	3	3	2	0	- 0	2	1	0	15
14	Sorolla, Jaume	с	2-6	0-0	0-0	4	6	10	2	- 4	- 0	- 0	0	1	21
(2	Walker, Tevonn	g	4-12	1-3	1-2	- 0	2	2	1	10	- 0	1	0	2	23
04	Evelyn, Bakari	g	1-5	1-3	0-0	0	5	5	2	3	1	- 4	0	- 0	27
10	Burton, Joe	g	6-16	1-6	6-7	2	1	3	0	19	- 0	2	0	- 0	31
01	Bradford, Micah		0-2	0-1	0-0	0	2	2	2	0	2	1	0	0	- 10
03	Joseph, Max		3-5	0-1	0.3	- 0	2	2	3	6	1	1	0	1	22
(6	Golder, Markus		0-2	0-0	0-0	0	0	- 0	2	- 0	- 0	- 0	0	- 0	12
12	Linssen, Marten		1-3	0-0	0-0	- 0	0	- 0	1	2	- 0	2	0	- 0	5
21	Smits, Derrik		2-5	0-0	0-0	2	1	3	1	- 4	- 0	3	2	- 0	14
23	McMillan, Mileek		1-1	0-0	0-0	0	2	2	5	2	- 0	1	0	- 0	10
33	Kiser, John		0-0	0-0	0-0	0	2	2	2	0	- 0	- 0	0	0	- 10
	Team					2	2	- 4				1			
	Totals		20-60	3-16	7-12	10	28	38	23	50	- 4	18	3	- 4	200
	FG % 1st Half: 8-26 30.8% FG % 1st Half: 0-7 0.0%		d half: 12- d half: 3-				10-60 3-16		3% 8%						Deadlo

			Total	3-Ptr		Rc	boun	ds .							
<i>aa</i>	Player		FG-FGA	FG-FGA	FT-FTA	Off	Def	Tot	PF	TP	Λ	то	Blk	Stl	Mi
12	Edwards, Vincent	f	6-12	1-4	2-2	1	8	9	0	15	- 3	2	- 0	2	2
44	Haas, Isaac	с	2-6	0-0	6-6	1	3	- 4	0	10	2	- 0	2	- 0	2
63	Edwards, Carsen	g	5-11	0-3	4-6	- 0	- 4	- 4	2	14	1	3	- 0	- 0	2
11	Thompson, P.J.	g	3-5	2-4	0-0	- 0	1	1	1	8	- 0	1	0	1	2
31	Mathias, Dakota	g	3-8	2-6	0-0	- 0	1	1	2	8	- 3	1	- 0	1	2
(6	Ewing, Eden		2-3	0-0	0-0	- 0	0	0	0	- 4	- 0	- 0	0	0	
14	Cline, Ryan		2-4	2-3	0-0	- 0	- 4	- 4	1	6	2	1	0	- 0	1
15	Luce, Tommy		0-0	0-0	1-2	- 0	0	- 0	0	1	1	- 0	0	- 0	
20	Eastern, Nojel		1-4	0-0	1-3	2	2	- 4	2	3	- 3	1	1	2	2
23	Taylor, Jacquil		1-3	0-1	1-2	- 0	2	2	0	3	- 0	- 0	2	1	
24	Eifert, Grady		0-0	0-0	0-0	1	- 0	1	0	- 0	- 0	- 0	0	- 0	
32	Haarms, Matt		3-6	0-0	2-3	2	- 4	6	1	8	1	- 0	2	0	1
	Team					1	3	- 4							
	Totals		28-62	7-21	17-24	8	32	40	9	80	16	9	7	7	20
3	FG % 1st Half: 14-30 46.7% FG % 1st Half: 4-11 36.4% FT % 1st Half: 4-6 66.7%	21	d half: 14- d half: 3- d half: 13-	10 30.05	Ga	nc:	8-62 7-21 7-24	33.	2% 3% 8%						Dendk kebour 3,1
Tech Atter	ials: Terry Wymer, Paul Szele, Donnie Ep nical foals: Valparaiso-None. #21/21 Pa adance: 14232	rduc	None.						In	0		2nd	F		
	te by periods 10			otal 50			Print		In	- T/		2nd Chance			Bene
	uraiso 1						VAL	20	32	10		11			14
#21	/21 Pundue 3	6 I	44 :	80			PIRI		3.4	11		15			25

Game #7 Saturday, Nov. 25, 2017 Valpo 79, UNCW 70

Official Basketball Box Score -- Game Totals -- Final Statistics UNCW vs Valparaiso 11/25/17 7:30 p.m. at Savannah, Ga. - Savannah Civic Center



Game #10 Saturday, Dec. 9, 2017 Ball State 71, Valpo 70

Official Basketball Box Score -- Game Totals -- Final Statistics Valparaiso vs Ball State 12/9/17 2 p.m. at Muncie, Ind. (Worthen Arena)

Valparaiso 70 • 8-2

			Total	3-Ptr		Re	boun	ls							
22	Player		FG-FGA	FG-FGA	FT-FTA	Off	Def	Tot	PF	TP	Α	то	Blk	Stl	Min
00	Hazen, Parker	f	0-0	0-0	0-0	1	1	2	2	0	0	2	0	0	12
14	Sorolla, Jaume	с	2-3	0-1	0-0	1	1	2	2	- 4	1	0	1	- 0	9
04	Evelyn, Bakari	5	5-10	2-5	2-2	1	- 4	5	2	14	6	4	0	2	36
05	Golder, Markus	8	3-8	1-1	1-2	- 0	7	7	2	8	1	2	1	- 0	26
10	Burton, Joe	8	6-11	4-8	1-1	- 0	3	- 3	2	17	- 0	2	2	- 0	26
00	Bradford, Micah		1-4	1-3	0-0	- 0	1	1	1	3	2	0	0	1	12
03	Joseph, Max		3-6	0-0	2-3	4	7	11	2	8	3	3	0	2	32
12	Linssen, Marten		0-1	0-0	0-0	- 0	0	- 0	1	0	1	- 0	1	- 0	3
21	Smits, Derrik		3-4	0-0	6-8	1	5	6	2	12	1	4	0	- 0	22
23	McMillan, Mileek		1-3	1-2	0-0	- 0	1	1	2	3	0	1	0	- 0	9
33	Kiser, John		0-3	0-2	1-2	1	- 0	- 1	0	1	1	- 0	0	- 0	13
_	Team					0	- 0	- 0							
	Totals		24-53	9-22	13-18	9	30	39	18	70	16	18	5	5	200
	FG % 1st Half: 11-27 40.7%	2	ad half: 13-	26 50.01	Ga	mc 2	4-53	45	3%						Deadball
	FG % 1st Half: 5-13 38.5%		ad half: 4				-22		9%						Rebounds
	FT % 1st Half: 4-5 80.0%	21	ad half: 9-1	3 69.29	6 Ga	me: 1	3-18	72	2%						0
Bai	ll State 71 • 6-4														
			Total	3.Ptr		Re	hours	k							
	Player		EC ECA	FG-FGA	FLETA	Off	Def	Tot	PF	TP	Δ	то	Blk	Stl	Min
14	MALLERS, Kyle	f	3-8	0-3	4-5	4	2	6	1	10	2	0	1	1	31
25	TEAGUE, Tahjai	f	2-5	0-1	0-0	0	2	2	4	4	0	2	1	1	14
25	WALKER, Jontrell	5	2-5	2-5	2-2	0	0	0	1	8	0	- 0	0	0	24
62	PERSONS, Tayler	5	9-17	3-4	2-2	1	4	5	3	23	5	4	0	1	30
34	SELLERS, Sean	5	2.7	0-3	2-4	0	5	5	3	6	1	0	0	1	27
05	EL-AMIN, Ishmael	5	0-1	0-1	0-0	0	0	0	1	0	3	1	0	0	14
15	GUNN, Zach		0-1	0-1	0-0	1	2	3	1	0	0	2	0	0	9
22	TYLER, Jeremie		4-6	2-4	0-1	0	3	3	1	10	1	1	1	3	25
24	MOSES, Trey		5-10	0-0	0-4	2	5	7	3	10	6	1	2	0	26
	Team					0	2	2					-		
_	Totals		27-60	7-22	10-18	8	25	33	18	71	18	11	5	7	200
	FG % 1st Half: 9-27 33.3%		d half: 18-	33 54.59		, mc: 2	7-60		0%						Deadball
	FG % 1st Half 2.9 22.2%		ad half 5.				1.22		8%						Reboards
	FT % 1st Half: 9-13 (9.2%	2	ad half: 1-	5 20.09	6 Ga	me: 1	0-18	55	6%						3
~~															
	tials: Glen Mayborg, Frank Spencer, T nical fouls: Valparaiso-None. Ball Stat														
	adance: 5009														
0			2nd T	otal											
	re by periods	1st 31		70			Point		In Paint	01 T/		2nd Thance	F: Br		Bench
	state	29		71			VAL	0	26	8		9	6		27
DGI	Sale	2)	74	/1			BSU		34	13		15	1		20
Last	FG - VALPO 2nd-03:38, BSU 2nd-00:03.								Se	ore tied	- 6 tim	es.			
Large	st lead - VALPO by 7 2nd-06:37, BSU by 1								L	ad chan	ged - 1	2 times			
VAL	PO led for 23:10. BSU led for 11:17. Game	was be	d for 05:33.												



Men's Basketball Game Notes

Contact: AARON LEAVITT Aaron.Leavitt@valpo.edu

Office: 219.464.6953 Cell: 219.476.6680 www.valpoathletics.com

Valpo Sports Media Relations Athletics-Recreation Center 1009 Union Street Valparaiso IN 46383

Game #11 Thursday, Dec. 14, 2017 Northwestern 84, Valpo 50

	lparaiso 50 • 8-3														
			Total	3-Ptr		Rel	bound	ls							
**	Player		FG-FGA	FG-FGA	FT-FTA	Off	Def	Tot	PF	TP	Α	то	Blk	Stl	Min
05	Golder, Markus	f	3-6	2-2	2-2	1	5	6	5	10	1	3	0	1	27
10	Burton, Joe	£	3-6	3.5	7-10	0	1	1	2	16	2	2	1	0	30
14	Sorolla, Jaume	c	2-4	0.0	0-0	1	1	2	2	- 4	0	3	1	0	18
04	Evelyn, Bakari	5	1-5	0.2	0-0	0	1	1	2	2	2	- 4	0	1	26
33	Kiser, John		1-2	0-1	0-0	1	5	6	3	2	0	0	0	0	24
00	Hazen, Parker		0-1	0-0	0-0	0	0	0	0	0	0	1	0	0	4
01	Bradford, Micah		3-6	2.4	1-5	0	-4	- 4	0	- 9	3	0	0	1	26
03	Joseph, Max		0-2	0-1	2-2	0	2	2	0	2	0	0	0	0	16
12	Linssen, Marten		0-2	0.0	0-2	1	-4	5	4	- 0	0	1	1	1	11
21	Smits, Derrik		1-2	0-0	1-2	1	1	2	2	3	0	3	1	0	10
23	McMillan, Mileek		1-3	0.2	0-0	0	0	0	3	2	0	4	0	0	8
	Team					0	0	0							
	Totals		15-39	7-17	13-23	5	24	29	23	50	8	21	4	4	200
	FG % 1st Half 9-21 42.97 FG % 1st Half 4-10 40.07 FT % 1st Half 4-6 66.77	6 2	ud half: 6- ud half: 3 ud half: 9,	7 42.95	6 Ga		5-39 -17		5% 2%					3	Deadha Ieboura 4
**	Player		Total FG-FGA	3-Ptr FG-FGA	FT-FTA	Rel Off	bound Def	ls Tot	PF	TP	А	то	Blk	Stl	Min
04	Vic Law	ſ	5.9	5.7	3-3	0	- 4	4	3	18	3	0	0	1	25
05	Dererk Pardon	c	2.7	0.0	5-6	2	-4	6	3	9	3	1	0	0	20
20	Scottie Lindsey	5	5-10	2-5	1-2	0	1	1	0	13	3	0	0	1	29
30	Bryant McIntosh	5	4-7	0.2	0-0	0	2	2	1	8	5	1	0	2	25
35	Aaron Falzon	5	2-4	2-2	0-0	0	1	1	0	6	2	- 0	2	- 0	15
															4
	Charlie Hall		0-0	0-0	0-0	0	0	- 0	0	- 0	- 0	- 0	1	- 0	
10	Anthony Gaines		0-0 2-4	0-0	0.0 2.2	0	2	2	2	6	2	1	1	2	22
10 11	Anthony Gaines Isiah Brown		2-4 1-1		2-2 2-2	0			2 2	6 4	2		1		
10 11 12	Anthony Gaines Isiah Brown Jordan Ash		2-4	0-0	2-2	0	2	2 0 1	2 2 1	6 4 5	2	1	1	2 0 0	22
10 11 12 23	Anthony Gaines Isiah Brown Jordan Ash Barret Benson		2-4 1-1	0-0	2-2 2-2	0 0 1 1	2 0 0	2 0 1 2	2 2 1 5	6 4 5 3	2	1	1 0 0	2	22 11 11 11
10 11 12 23 25	Anthony Gaines Isiah Brown Jordan Ash Barret Benson Tino Malnati		2-4 1-1 2-5	0-0 0-0 1-2	2-2 2-2 0-0	0 0 1 0 0	2 0 0 1 2	2 0 1	2 2 1 5 0	6 4 5 3 0	2 0 0	1 0 0 1	1 0 0	2 0 0 1 0	22 11 11
10 11 12 23 25 33	Anthony Gaines Isiah Brown Jordan Ash Barret Benson		2-4 1-1 2-5 1-3	0-0 0-0 1-2 0-0	2-2 2-2 0-0 1-2	0 0 1 1	2 0 0 1 2 5	2 0 1 2	2 2 1 5	6 4 5 3	2 0 0 0 0	1 0 0	1 0 0	2 0 0	22 11 11 11
10 11 12 23 25 33	Anthony Gaines Isiah Brown Jordan Ash Barret Benson Tino Malnati Gavin Skelly Team		2-4 1-1 2-5 1-3 0-0 4-11	0-0 0-0 1-2 0-0 0-0 2-4	2-2 2-2 0-0 1-2 0-0 2-4	0 0 1 1 0 5 1	2 0 0 1 2 5 2	2 0 1 2 2 10 3	2 2 1 5 0 0	6 4 5 3 0 12	2 0 0 0 0	1 0 0 1 1 2	1 0 0 0 1	2 0 1 0 2	22 11 11 11 3 24
10 11 12 23 25 33	Anthony Gaines Isiah Brown Jordan Ash Barret Benson Tino Malnati Gavin Skelly		2-4 1-1 2-5 1-3 0-0	0-0 0-0 1-2 0-0 0-0	2-2 2-2 0-0 1-2 0-0	0 0 1 1 0 5	2 0 0 1 2 5	2 0 1 2 2 10	2 2 1 5 0	6 4 5 3 0	2 0 0 0 0	1 0 0 1	1 0 0 0	2 0 0 1 0	22 11 11 11 3 24
10 11 12 23 25 33	Anthony Gaines Isiah Brown Jordan Ash Barret Benson Tino Mahati Gavin Skelly Team Totals	6 2	2-4 1-1 2-5 1-3 0-0 4-11 28-61	0-0 0-0 1-2 0-0 0-0 2-4 12-22	2-2 2-2 0-0 1-2 0-0 2-4 16-21	0 0 1 1 0 5 1 10	2 0 1 2 5 2 24	2 0 1 2 10 3 34	2 2 1 5 0 0 17	6 4 5 3 0 12	2 0 0 0 0	1 0 0 1 1 2	1 0 0 0 1	2 0 1 0 2 9	22 11 11 11 3 24 200
10 11 12 23 25 33 44	Anthony Gaines Isiah Brown Jordan Ash Barret Benson Tino Malnati Gavin Skelly Team		2-4 1-1 2-5 1-3 0-0 4-11	0-0 0-0 1-2 0-0 0-0 2-4 12-22 26 46.2	2-2 2-2 0-0 1-2 0-0 2-4 16-21	0 0 1 1 0 5 1	2 0 1 2 5 2 24 8-61	2 0 1 2 2 10 3 34 45	2 2 1 5 0 0 17	6 4 5 3 0 12	2 0 0 0 0	1 0 0 1 1 2	1 0 0 0 1	2 0 1 0 2 9	22 11 11 11 3 24 200 Deadba
10 11 12 23 25 33 44	Anthony Gaines Isiah Brown Jordan Ash Barret Benson Tino Malnati Gavin Skelly Team Totals FG % Is Half 16-35 45.77	6 2	2-4 1-1 2-5 1-3 0-0 4-11 28-61 ad half 12	0-0 0-0 1-2 0-0 0-0 2-4 12-22 26 46.29 8 62.59	2-2 2-2 0-0 1-2 0-0 2-4 16-21	0 0 1 1 0 5 1 10 mc 2	2 0 1 2 5 2 24 8-61 2-22	2 0 1 2 2 10 3 34 45 54	2 2 1 5 0 0 0 17 9%	6 4 5 3 0 12	2 0 0 0 0	1 0 0 1 1 2	1 0 0 0 1	2 0 1 0 2 9	22 11 11 3 24 200
10 11 12 23 25 33 44 00f6 Tech	Anthony Gaines Isiah Brown Jordan Ash Barret Benson Tino Malnati Gavin Skelly Team Totals RG % 1st Hafi 16-35 807 % 1st Hafi 16-35 807 %	6 2 6 2 en, Rob Ri	2-4 1-1 2-5 1-3 0-0 4-11 28-61 d half: 12 d half: 12 sy	0-0 0-0 1-2 0-0 0-0 2-4 12-22 26 46.29 8 62.59	2-2 2-2 0-0 1-2 0-0 2-4 16-21	0 0 1 1 0 5 1 10 mc 2 mc 1	2 0 1 2 5 2 24 8-61 2-22	2 0 1 2 2 10 3 34 45 54	2 2 1 5 0 0 0 17 9% 5%	6 4 5 3 0 12	2 0 0 0 0	1 0 0 1 1 2	1 0 0 0 1	2 0 1 0 2 9	22 11 11 11 3 24 200 Deadba
10 11 12 23 25 33 44 Offic Tech	Anthony Gaines Isiah Brown Jordan Ash Barret Benson Timo Malnai Gavin Skelly Team Totals Kö % In Half 6-35 Kö % In Half 6-35 Kö % In Half 6-35 Triff % In Half 4-5 Bornei fuld: 7-14 Triff % In Half 4-5 Bornei fuld: 7-14 Bornei fuld: 7-14 Bornei fuld: 7-14 Bornei fuld: 7-14 Statistic 8-30	6 2 6 2 en, Rob Ri	2-4 1-1 2-5 1-3 0-0 4-11 28-61 ad half: 12 ad half: 12 cy ione.	0-0 0-0 1-2 0-0 0-0 2-4 12-22 26 46.29 8 62.59	2-2 2-2 0-0 1-2 0-0 2-4 16-21	0 0 1 1 0 5 1 10 mc 2 mc 1	2 0 1 2 5 2 24 8-61 2-22	2 0 1 2 2 10 3 34 45 54	2 2 1 5 0 0 0 17 9% 5%	6 4 5 3 0 12	2 0 0 0 0 1	1 0 0 1 1 2	1 0 0 0 1	2 0 0 1 0 2 9	22 11 11 11 3 24 200 Deadba
10 11 12 23 25 33 44 0.0ffb Tech Anne Scor	Anthony Gaines Isiah Brown Jordan Ash Barret Benson Timo Malnai Gavin Skelly Team Totals Kt % Is Haff 16-35 45.7 Totals Kt % Isi Haff 4-3 80.07 FT% Isi Haff 4-3 80.07 FT% Isi Haff 4-3 80.07	6 2 6 2 en, Rob Ri Investern-?	2-4 1-1 2-5 1-3 0-0 4-11 28-61 ad half: 12 ad half: 12 so that 12 cy tione. 2nd 1	0.0 0.0 1.2 0.0 0.0 2.4 12.22 26 46.25 8 62.55 16 75.05	2-2 2-2 0-0 1-2 0-0 2-4 16-21	0 0 1 1 0 5 1 10 mc 1 mc 10	2 0 0 1 2 5 2 2 2 4 6-61 2-22 5-21 Points	2 0 1 2 2 10 3 4 5 4 5 4 76	2 2 1 5 0 0 0 17 9% 5% 2%	6 4 5 3 0 12 84	2 0 0 0 1 19	1 0 0 1 1 2 7 7	1 0 0 0 1 5	2 0 0 1 0 2 9 9	22 11 11 11 3 24 200 Deadba 4,1 Bench
10 11 12 23 25 33 44 01f6 Tech Ante Son Valj	Anthony Gaines Isiah Brown Jordan Ash Barret Benson Timo Mahaai Gavin Skelly Team Totals RC% Isia Hafi. 16-35. 45:77 RC% Isia Hafi. 16:45. 45:70 RC% Isia Hafi. 16:70 RC%	6 2 6 2 en, Rob Ri Investern-3	2.4 1-1 2.5 1-3 0.0 4-11 28-61 ad half: 12 ad half: 12 ad half: 12 so that 12 cy conc. 2nd 1 24	0.0 0.0 1-2 0.0 0.0 2.4 12-22 26 46.29 8 62.39 16 75.09 ostal	2-2 2-2 0-0 1-2 0-0 2-4 16-21	0 0 1 1 0 5 1 10 mc 1 mc 10	2 0 0 1 2 5 2 2 4 4 61 2 22 5 5 2 2 4 5 5 2 2 4 5 5 2 2 4 5 5 5 2 2 4 5 5 5 5	2 0 1 2 2 10 3 4 5 4 5 4 76	2 2 1 5 0 0 0 17 5% 2%	6 4 5 0 12 84	2 0 0 0 1 19	1 0 0 1 1 2 7	1 0 0 0 1 5	2 0 0 1 0 2 9	22 11 11 11 3 24 200 Deadba 4,1

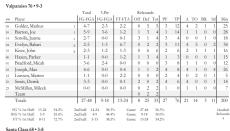
Game #14 Thursday, Dec. 28, 2017 Indiana State 73, Valpo 64

Official Basketball Box Score -- Game Totals -- Final Statistics Valparaiso vs Indiana State

¥.,		~													
vai	paraiso 64 • 9-5, 0-1 MV	C	Total	3-Ptr			bound								
	ni		FG-FGA		FT-FTA		Def		PF	TP	Λ	то	Blk	Stl	Mi
aur.	Player								PT 1		0				M
00	Hazen, Parker		0-1	0-1	0-0	0	0	0		0		1	0	0	
02	Walker, Tevonn	*	6-17	2-10	5-8	1	4	5	3	19	1	2	0	1	2
04	Evelyn, Bakari			5-6				1	2	19		4	0	0	3
05	Golder, Markus		0-3	0-2	0-0	0	0	0	3	0	0	3	0	2	1
14	Sorolla, Jaume		1-1	0-0	0-0	2	0	2	2	2	0	1	0	1	1
01	Bradford, Micah		1-4	1-4	0-0	0	2	2	1	3	1	2	0	0	1
03	Joseph, Max		4-6	0-0	5+7	2	5		4	13	1	3	0	2	3
12	Linssen, Marten		1-2	0-0	0-0	1	- 4	5	2	2	2	2	0	1	1
21	Smits, Derrik		0-1	0-0	0-2	- 0	1	1	2	- 0	0	3	0	0	
23	McMillan, Mileek		2-4	0-2	0-0	- 0	1	1	2	4	1	- 0	- 0	- 0	1
33	Kiser, John		1-1	0-0	0-0	- 0	0	- 0	1	2	1	0	0	1	1
	Team					- 0	1	- 1				- 1		_	
	Totals		23-48	8-25	10-17	6	19	25	23	64	8	22	0	8	20
	FG % 1st Half: 11-19	57.9%	2nd half: 1	12-29 41	4% Ga	ime:	23-48		\$7.9%						Dcad
						ime:	8-25		32.0%						Rebou
	FT% 1st Half: 4-6	66.7%	2nd half:	6-11 54	5% Ga	ime:	10-17		58.8%						3
44F 32	Player Barnes, Jordan		FG-FGA 5-7	4-5	4-7	0	Def 5	5	PF 2	TP 18	A 3	TO 8	Blk 0	Stl 2	
02	Barnes, Jordan		5-7	4-5	4-7	0	5	5	2	18	3	8	0	2	3
04	Scott, Brenton		5-7	2-3	3-4	- 0	- 4	4	3	15	0	3	0	2	2
13	Hughes, Clayton		2-6	1-5	0-2	- 0	1	1	3	5	1	- 0	0	2	2
25	Davis, Qiydar		3-3	1-1	4-4	1	- 4	5	3	11	3	1	0	3	- 2
34	Murphy, Brandon		0-2	0-0	2-4	1	2	- 3	2	2	0	- 4	0	1	- 2
05	Kessinger, Bronson		3-4	0-0	2-2	2	0	2	- 0	8	0	1	0	- 0	1
11	Key, Tyreke		2-8	1-3	4-4	1	3	- 4	1	- 9	2	1	0	1	- 2
24	Deady, Matt		0-0	0-0	0-0	- 0	0	- 0	1	- 0	0	1	0	- 0	
35	Thomas, Devin		1-2	1-1	0-0	- 0	0	- 0	4	3	1	1	0	1	
41	Rickman, Emondre		1-3	0-0	0-2	1	2	3	0	2	- 0	0	1	- 0	1
	Team					0	2	2							
	Totals		22-42	10-18	19-29	6	23	29	19	73	10	20	1	12	20
						ime:	22-42	- 3	52.4%						Dead
							10-18		55.6%						Rebou
	FT% 1st Half: 4-9	44.4%	2nd half: 1	15-2) 75	.0% Ga	ime:	19-29		\$5.5%						5
Fech	ials: Ed Crenshaw, Bret Smith, nical fouls: Valparaiso-None. Ir adance: 3269														
Sco	re by periods	lst		Total			Prints		In Paint	OF T/I		2nd Dance	E Bo		Bene
	varaiso	30	34	64			VALE		Pant 28	21		,hance 11	: 18n		24
Inđi	ana State	27	46	73			INS		20	28		13	è		22
large	FG - VALPO 2nd-00-41, INS 2nd- st lead - VALPO by 3 1st-00-55, IN PO led for 04:04, INS led for 31:04	S by 12 1st-1								ore tied ad chan					

Game #12 Monday, Dec. 18, 2017 Valpo 76, Santa Clara 68

Official Basketball Box Score -- Game Totals -- Final Statistics Valparaiso vs Santa Clara 12/18/17 7 p.m. at Leavey Center (Santa Clara, Calif.)



34	ina ciara 08 - 5*8														
			Total	3-Ptr		R	boun	ds							
пп	Player		FG-FGA	FG-FGA	FT-FTA	Off	Def	Tot	PF	TP	A	TO	Blk	Stl	Min
04	PUGH, Jarvis	f	1-3	0-1	0-0	1	2	3	- 0	2	1	2	1	0	23
13	VRANKIC, Josip	f	3-8	1-4	2-5	1	1	2	- 4	9	2	- 4	- 0	2	23
21	CARUSO, Henry	f	6-8	1-1	9-10	1	6	7	1	22	- 0	2	- 0	1	38
10	FEAGIN, KJ	g	8-15	4-7	4-5	0	1	1	3	24	1	- 4	- 0	1	33
12	HAUSER, Matt	g	1-4	1-4	1-2	- 0	1	1	1	- 4	8	1	- 0	- 0	- 36
01	TURNER, Matt		1-3	1-2	0-0	0	0	- 0	3	3	- 0	- 0	- 0	- 0	10
03	JADERSTEN, Henrik		0-2	0-2	2-4	2	5	7	- 4	2	- 0	- 0	1	- 0	8
22	WALTERS, Shaquille		0-1	0-0	0-0	0	0	- 0	3	- 0	2	- 0	- 0	- 0	19
25	HEALY, Kai		0-1	0-0	0-0	- 0	- 0	- 0	- 0	- 0	- 0	- 0	- 0	- 0	1
50	NDUMANYA, Emmanuel		0-0	0-0	2-4	0	1	1	- 4	2	- 0	- 0	- 0	- 0	9
	Team					1	2	3							
	Totals		20-45	8-21	20-30	6	19	25	23	68	14	13	2	- 4	200
	FG % 1st Half: 9-20 45.0%		nd half: 11-				20-45		4%						Deadball
	3FG % 1st Half: 2-6 33.3%		nd half: 6-				8-21		1%					1	Rebounds
	ET % for Half 6.11 54.5%		ad balf 14.	19 73.7			20.30		7%						4,1

PG % 181 Hait: 9-20 40.0% 2nd hait: 11-25 44.0% Game: 20-45 44.4% 3FG % 181 Hait: 2-6 33.3% 2nd hait: 6-15 40.0% Game: 8-21 38.1% FT % 181 Hait: 6-11 54.5% 2nd hait: 14-19 73.7% Game: 20-30 66.7% Officials: Randy McCall, John Higgins, Ben Technical fouls: Valparaiso-None: Santa Ch Armedianese 1205

Score by periods
 1st
 2nd
 Total

 39
 37
 76

 26
 42
 68

Last FG - VALPO 2nd-0055, SCU 2nd-0155. Largest lead - VALPO by 17 2nd-17:16, SCU by 2 1st-17:51. VALPO led for 35:10 SCU led for 00:20. Game was ited for 04?

Game #15 Sunday, Dec. 31, 2017 Missouri State 67, Valpo 50

In Off 2nd Fast Points Paint T/O Chance Break Rench VALPO 34 20 12 6 29 SCU 24 14 6 4 7

Score tied - 3 times.

Score tied - 2 times.

Official Basketball Box Score – Game Totals – Final Statistics Missouri State vs Valparaiso 12 31 17 300 n.m. et Valparaiso

			Total	3-Ptr		Rc	boun	ds							
ππ	Player		FG-FGA	FG-FGA	FT-FTA	Off	Def	Tot	PF	TP	Α	TO	Blk	Stl	Min
(6	Obediah Church	f	5-7	0-0	0-0	1	3	4	0	10	1	3	4	1	29
15	Jarrid Rhodes	f	5-9	5-9	0-0	- 0	1	- 1	4	15	0	- 0	1	- 1	28
24	Alize Johnson	f	3-8	1-4	4-4	2	10	12	2	11	4	2	0	- 1	26
11	Jarred Dixon	g	5-10	0-1	0-0	1	3	- 4	3	10	3	1	1	- 0	28
20	Ryan Kreklow	g	1-6	1-4	0-0	3	0	- 3	2	3	2	1	0	2	24
00	Abdul Fofana		0-0	0-0	0-0	- 0	0	- 0	0	- 0	- 0	1	0	- 1	4
01	Mustafa Lawrence		0-1	0-1	0-0	1	0	1	0	- 0	- 0	- 0	0	- 0	1
(2)	Reggie Scurry		1-6	0-1	7-8	2	4	6	4	9	- 0	- 0	0	0	15
14	Ronnie Rousseau III		1-9	0-6	0-1	1	1	2	2	2	3	- 0	0	- 0	27
21	Ross Owens		0-0	0-0	0-0	- 0	0	0	0	0	- 0	- 0	0	0	1
23	J.T. Miller		2-3	1-2	2-2	- 0	2	2	3	7	- 0	1	0	2	17
	Team					1	4	5							
	Totals		23-59	8-28	13-15	12	28	40	20	67	13	9	6	8	200
	FG % 1st Half: 13-31 41.9% FG % 1st Half: 4-15 26.7% FT % 1st Half: 7-8 87.5%	24	d half: 10- d half: 4-1 d half: 6-	3 30.89	6 Ga	ne: 1	3-59 8-28 3-15	39. 28. 86.	5%						Deadball Rebounds 1

Valparaiso 50 • 9-6 (0-2 MVC) McMillan, M
 Sorolla, Jaun
 Walker, Tev 2-6 1-2 3-9 4-7 0-2 0-0 1-6 1-5 1-3 3-6 1-2 1-2 3-5 3-3 0-1 0-0 0-1 0-0 1-2 4-4 30 18 28 31 2-7 2-3 0-1 0-0 0-4 0-2 Warker, Levonn
 Joseph, Max
 Evelyn, Bakari
 Hazen, Parker
 Bradford, Micah
 Golder, Markus 19 0+ 22 21 Linssen, Marte 0-0 12 19 12 21 nits, Derrik Team 16-46 5-19 200
 FG % 1st Half:
 8-25
 32.0%
 2nd half:
 8-21
 38.1%
 Game:
 16-46
 34.8%

 3FG % 1st Half:
 2-12
 16.7%
 2nd half:
 3-7
 42.9%
 Game:
 5-19
 26.3%

 FT% 1st Half:
 3-5
 60.0%
 2nd half:
 10-7
 66.7%
 Game:
 13-20
 63.7%
 Deadball Rebounds 3,1 Officials: Geny Pollard, Randy Heir
 1st
 2nd
 Total

 37
 30
 67

 21
 29
 50
 core by periods
 Off
 2nd
 Fast

 T/O
 Chance
 Break
 Bench

 15
 12
 5
 18

 11
 2
 2
 17
 Paint 26 20 Points MSU VALPO

Game #13 Wednesday, Dec. 20, 2017 UC Riverside 73, Valpo 60

Official Basketball Box Score -- Game Totals -- Final Statistics Valparaiso vs UC Riverside 12/20/17 7:00 pm at Riverside, CA (SRC Arena) Valparaiso 60 • 9-4 Phyer Golder, Markas Golder, Markas Golder, Markas Keser, John Joseph, Max Evelyn, Rahari Hazen, Parker Bradford, Micah Lissen, Marten Smits, Dernik Mellain, Maleck Team G-FGA FG-FGA FT-FTA Off Def Tot 1-9 0-3 2-3 5-9 6-17 0-0 1-11 1-1 3-5 2-5 0-4 0-0 2-6 1-10 3-4 0-0 2-2 3-4 0-0 1-2 1-2 2-2 1-1 1-2 0 1 0 2 2 6 3 15 4 13 0 1 5 3 3 3 3 3 0-0 0-10 0-0 0-0 1-2 5 5 4 0 21-63 4-32 14-19 3 200 FG % 1st Half: 6-28 21.4% 3FG % 1st Half: 1-16 6.3% FT % 1st Half: 6-10 60.0% 2nd half: 15-35 42.9% Game: 2nd half: 3-16 18.8% Game: 2nd half: 8-9 88.9% Game: 21-63 4-32 33.3% 12.5% UC Riverside 73 • 4-7 FG-FGA FT-FTA Off Def T G-FGA Rosser, Brandon Larsson, Alex Dijkstra, Menno Murray, Chance Martin, Dikymbo 1-3 1-5 2-2 5-12 7-12 2-7 0-1 0-0 2-4 2-4 0-3 Sylvester, DJ Diallo, Idy 0-0 0-0 0-1 1-2 Jackson, James Team Totals 19-44 4-12 200 FG % 1st Half: 13-25 52.0% 3FG % 1st Half: 3-7 42.9% FT % 1st Half: 8-14 57.1% 2nd half: 6-19 31.6% Game: 2nd half: 1-5 20.0% Game: 2nd half: 23-28 82.1% Game: 19-44 4-12 31-42 Deadball Rebounds 7.2 43.2% 33.3% 73.8% Officials: David Hall, Bob Staffen, Rob Rorke Score by periods Off 2nd Fast T/O Chance Break Bench 23 12 6 21 19 8 6 11 Paint 28 28 19 41 60 37 36 73 Points VALPO UCR Score tied - 1 time. Lead changed - 0 times

Last FG - VALPO 2nd-0007, UCR 2nd-0905. Largest lead - VALPO None, UCR by 23 2nd-08:13. VALPO led for 0000. UCR led for 39:01. Game was tied for 00:59.

Game #16 Wednesday, Jan. 3, 2018 Bradley 80, Valpo 71

Official Basketball Box Score – Game Totals – Final Statistics Valparaiso vs Bradley 01-03-18 7:02 p.m. at Peoria, III. (Carver Arena)

Valnaraiso 71 • 9-7, 0-3 MVC

Total 3.Ptr

			Total	3-Ptr		Re	bound	±s ا							
=	Player			FG-FGA	FT-FTA	Off				TP	Α	TO	Blk	Stl	Min
23	McMillan, Mileek	f	0-3	0-1	0-0	- 0	4	4	4	0	- 0	2	0	0	14
14	Sorolla, Jaume	с	0-2	0-0	3-4	2	0	2	2	3	- 0	- 0	0	1	12
02	Walker, Tevonn	g	6-16	3-8	10-10	- 1	6	7	3	25	2	2	0	2	37
03	Joseph, Max	g	2-7	0-0	0-1	- 1	4	5	4	4	1	1	0	- 1	26
04	Evelyn, Bakari	g	3-6	2-4	1-2	- 0	1	- 1	2	9	- 0	1	0	- 0	30
00	Hazen, Parker		0-0	0-0	0-0	0	0	0	2	0	- 0	- 0	0	- 0	5
00	Bradford, Micah		2-11	2-6	2-4	1	1	2	4	8	- 3	1	0	2	28
05	Golder, Markus		4-9	1-3	2-2	- 1	2	- 3	5	11	3	3	1	- 1	19
12	Linssen, Marten		1-2	0-0	1-2	1	0	- 1	0	3	0	- 0	1	- 0	15
21	Smits, Derrik		2-5	0-0	4-6	1	1	2	4	8	- 0	1	0	- 0	14
_	Team					2	1	- 3							
	Totals		20-61	8-22	23-31	10	20	30	30	71	9	11	2	7	200
	FG % 1st Half: 11-30 36.7%	2	ad half: 9-3	1 29.00	6 Ga	ne: 2	0-61	32	8%						Deadball
	FG % 1st Half: 6-14 42.9%		ad half: 2-				3-22		4%					F	lebounds
	FT % 1st Half: 5-8 62.5%	21	ad half: 18-	23 78.35	6 Ga	ne: 2	3-31	74	2%						4
Bes	dley 80 • 12-4, 2-1 MVC														
	ally 00 12-1, 2-1 1110		Total	3-Ptr		Rel	bound	L.							
==	Player			FG-FGA	FT-FTA		Def	Tot	PF	TP	Α	то	Blk	Sd	Min
01	Thomas, Donte	f	6.9	0-1	7-8	3	9	12	4	19	1	2	2	0	29
12	Bar, Koch		4-6	0-0	6-6	0	7	7	3	14	0	2	2	1	22
15	Brown, Darrell	g	4-12	1-5	3-4	0	2	2	4	12	7	3	0	1	34
23	Lautier-Ogunleye, D.	s	2-3	0-1	2-6	2	12	14	4	6	5	3	0	1	37
35	Hodgson, Javden	g	0-2	0-1	2-3	2	1	3	3	2	1	4	0	0	24
10	Childs, Elijah	5	4-9	0-1	0-0	2	1	3	2	8	1	0	2	1	20
13	van Bree, Luuk		2-3	1-2	0-0	0	1	1	0	5	0	0	0	0	9
21	Stipanovich, Ryan		0-0	0-0	0-0	0	0	0	1	0	0	1	0	0	4
25	Kennell, Nate		3-5	2-3	6-9	1	1	2	4	14	1	3	0	0	21
	Team					0	1	1						1	
_	Totals		25-49	4-14	26-36	10	35	45	25	80	16	18	6	4	200
	FG % 1st Half: 13-27 48.1%		ad half: 12-	22 54.59		· .	5.49		.0%						
	FG % 1st Half: 13-27 48.1% FG % 1st Half: 3-8 37.5%		ad half: 12-				5-49 L14		19% 6%						Deadball Ichounds
	FT % 1st Half: 4-9 44.4%		ad half: 22-				6-36		2%						4
	ials: Tom Eades, Tom O'Neill, Rick nical fouls: Valvaraiso-None. Bradley		d												
	idance: 5294														
VAL	PO # 05 fouls out at 1:56														
Scot	e by periods	1st	2nd T	otal					In	Of	r	2nd	Б		
	araiso	33		71			Points		Paint	T/0		Chance	Bri	sk	Bench
Bead		33		30			VALF		20 30	5		10 8			30 27
							DKAL	,	.50	9		6			21
	G - VALPO 2nd-02:30, BRAD 2nd-05:4									ore tied					
	st lead - VALPO by 4 1st-05/02, BRAD 1 PO led for 08:59. BRAD led for 26:52. G								Le	ad chan	ged - 6	times.			
	CONTRACTOR OF THE PARTY OF THE PARTY OF	ana, 923	una nu 04027.												



Men's Basketball Game Notes

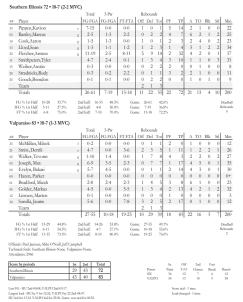
Contact: AARON LEAVITT Aaron.Leavitt@valpo.edu

Office: 219.464.6953 Cell: 219.476.6680 www.valpoathletics.com

Valpo Sports Media Relations Athletics-Recreation Center 1009 Union Street Valparaiso IN 46383

Game #17 Saturday, Jan. 6, 2018 Valpo 83, Southern Illinois 72

0	Official Basketball Box Score Game Totals Final Statistics
s	outhern Illinois vs Valparaiso
0	1-06-18 3:00 p.m. at Valparaiso, Ind. (ARC)
	roo-to stoo pane ar varpanaso, mee (mee)



Game #20 Wednesday, Jan. 17, 2018 Missouri State 64, Valpo 57

Official Basketball Box Score -- Game Totals -- Final Statistics Valparaiso vs Missouri State 01/17/18 7:02 p.m. at JQH Arena, Springfield, Mo.

Valparaiso 57 • 11-9 (2-5 MVC)

			Total	3-Ptr			boun								
***	Player		FG-FGA	FG-FGA	FT-FTA	Off	Def	Tot	PF	TP	Λ	TO	Blk	Stl	Mir
3	McMillan, Mileek	£	1-2	1-2	0-0	- 0	- 0	- 0	1	3	1	2	0	0	12
21	Smits, Derrik	c	4-9	0-0	0-0	2	1	3	3	8	0	- 0	1	0	20
12	Walker, Tevonn	2	4-15	0-6	2-3	3	2	5	2	10	1	3	- 0	1	3
15	Joseph, Max	2	2-7	1-4	4-6	1	6	7	3	9	0	- 0	1	3	3
)4	Evelyn, Bakari	2	4-10	1-4	0-1	1	4	5	2	9	2	1	- 0	3	- 33
1	Bradford, Micah		2-5	1-3	0-0	0	3	3	3	5	3	3	1	0	2
15	Golder, Markus	T	5-11	0-2	2-3	3	2	5	1	12	1	1	0	3	2
14	Sorolla, Jaume		0-3	0-0	1-2	1	3	4	4	1	0	1	1	0	15
	Team					2	3	5							
	Totals	Т	22-62	4-21	9-15	13	24	37	19	57	8	11	4	10	20
	FG % 1st Half: 13-31 41.9%	2	i half: 9-3	31 29.05	- Ga	me: 2	2-62	35	5%						Deadh
			d half: 2-1				4-21		.0%						Rebour
	FT % 1st Half: 3-5 60.0%	200	d half: 6-1	10 60.02	6 Ga	me:	9-15	60	.0%						2
	ssouri State 64 • 15-5 (5-2 MVC)														
m	ssouri State 64 • 15-5 (5-2 MVC)														
		i.	Total	3-Ptr			boun			1					
#	Player	+		FG-FGA	_		Def	Tot	PF	TP	А	TO	Blk	Stl	Mi
5		£	4-7	0-0	0-0	3	3	6	2	8	1	2	2	1	1
5		£	2-6	1-4	0-0	3	3	6	2	5	3	1	0	1	3
54		£	9-14	3-6	3-6	5	12	17	2	24	2	3	1	1	3
1		8	3-8	0-1	6-7	0	3	3	3	12	0	2	1	2	3
4		8	2-6	0-3	0-1	0	1	1	0	4	0	2	0	0	2
2	Reggie Scurry		3-9	0-1	1-3	0	5	5	1	7	1	0	0	0	1
3)	Ryan Kreklow		1-5	1-5	0-0	0	3	3	4	3	1	1	0	0	2
1	Ross Owens		0-0	0-0	0-0	0	0	0	1	0	0	1	0	0	
23	J.T. Miller		0-1	0-1	1-2	0	1	1	- 0	-1	1	3	0	1	10
	Team	+				1	0	1		_				_	
	Totals		24-56	5-21	11-19	12	31	43	15	64	9	15	4	6	200
	FG % 1st Half: 12-29 41.4%	200	d half: 12-	27 44.43	6 Ga	me: 2	4-56	42	.9%						Deadh
			d half: 4				5-21		.8%						Rebour 4
	FT % 1st Half: 1-4 25.0%	200	d half: 10-	15 66.75	6 Ga	me: 1	1-19	57	.9%						
66	ials: Rick Crawford, Jeff Malham, Jeff Cam	pbe	:I												
	nical fouls: Valparaiso-None. Missouri Stati	N	one.												
itter	adance: 4876														
5000	re by periods Ist	Т	2nd T	otal					In	Off		2nd	E	ыt	
	uraiso 31	T	26	57			Point		Paint	T/0)	Chance			Bench
MEst	ouri State 26	t	38	64			VALI MSU	20	34 34	19 13		13	1		18
_															
135 I	G - VALPO 2nd-00:33, MSU 2nd-04:52. st lead - VALPO by 91st-13:04, MSU by 11 2nd									we tied ad chang					

Game #18 Wednesday, Jan. 10, 2018 Valpo 77, Drake 60

Official Basketball Box Score -- Game Totals -- Final Statistics Drake vs Valparaiso 01-10-18 7:00 p.m. at Valparaiso, Ind. (ARC)

Drake 60 • 10-8 (4-1 MVC)

Player 35 McGlynn, Nick 00 Rivers, C.J. 04 McMurray, De'Ant: 12 Timmer, Reed 12 Answelche Out FG-FGA FG-FGA FT-FTA Off Def Tot 3-4 1-2 4-9 2-4 3-10 3-7 1-4 0-0 1-1 5-10 2-2 0-1 2-3 0-2 0-0 1-5 1-4 1-3 0-0 0-0 2-3 1-1 0-1 0-0 17 26 30 28 25 1 1-1 0-0 0-1 0-0 3-3 0-0 0-0 0-0 0-0 Timmer, Reed Arogundade, Ore Jones, Samm Gibbs, Jalen Woodward, Graham 28 15 9 14 Woodward, Grai Thomas, Noah Schlatter, Casey Kuenstling, Kor Team Totals 200 FG % 1st Half: 13-25 52.0% FG % 1st Half: 4-9 44.4% FT % 1st Half: 5-5 100.0% 2nd half 10-26 38.5% Game: 23-51 45.1% 2nd half 2-10 20.0% Game: 6-19 31.6% 2nd half 3-6 50.0% Game: 8-11 72.7% Deadball Rebounds 2.1

Val	paraiso 77 • 11-7 (2-3 MVC)														
			Total	3-Ptr		Rc	boun	ds							
<i>aa</i>	Player		FG-FGA	FG-FGA	FT-FTA	Off	Def	Tot	PF	TP	Α	TO	Blk	Stl	Min
23	McMillan, Mileek	f	1-3	1-3	0-0	- 0	1	1	1	3	- 0	- 0	- 0	3	15
21	Smits, Derrik	с	4-7	0-0	2-2	1	- 3	- 4	- 3	10	2	- 4	0	- 0	22
(2)	Walker, Tevonn	g	10-16	5-8	1-1	2	- 4	- 6	1	26	- 3	5	- 0	2	35
03	Joseph, Max	g	6-7	3-3	1-2	- 0	- 4	- 4	- 3	16	8	1	0	- 1	- 36
04	Evelyn, Bakari	g	3-5	3-5	0-0	- 0	- 4	- 4	3	- 9	- 3	2	1	- 1	- 34
00	Hazen, Parker		0-0	0-0	0-0	- 0	0	- 0	- 0	- 0	0	1	0	- 0	1
01	Bradford, Micah		1-6	0-4	0-0	- 0	2	2	- 0	2	7	2	- 0	2	21
(6	Golder, Markus		1-3	0-1	0-0	- 0	- 4	- 4	3	2	1	1	0	- 0	18
12	Linssen, Marten		0-0	0-0	0-0	- 0	1	1	- 0	- 0	- 0	- 0	- 0	- 0	1
14	Sorolla, Jaume		3-5	0-0	3-4	1	1	2	1	- 9	1	0	1	1	17
	Team					1	1	2				1			
	Totals		29-52	12-24	7.9	5	25	30	15	77	25	17	2	10	200

FG % lar Half: 18-28 64.3% 2ad half: 11-24 45.8% Game: 29.52 55.8% SFG % lst Half: 8-15 53.3% 2ad half: 4-9 44.4% Game: 12-24 50.0% FT% lst Half: 2-3 66.7% 2ad half: 5-6 83.3% Game: 7-9 77.8% Officials: Joe DeRosa, Antinio Petty, Rick Randall Tarbairal fords: Darba Ninea, Valuaterico Ninea

Score by period

 1st
 2nd
 Total

 35
 25
 60

 46
 31
 77
 Last FG - DU 2nd-02:21, VALPO 2nd-01:27. Largest lead - DU by 1 1st-1997, VALPO by 17 2nd-03:52. DU led for 00:29. VALPO led for 38:57. Game was tied for 00

Game #21 Sunday, Jan. 21, 2018 Loyola 70, Valpo 54

Points DU VALDO

Official Basketball Box Score - Game Totals - Final Statistics Loyola Chicago vs Valparaiso 01-21-18 3:00 p.m. at Valparaiso, Ind. (ARC)

Lovala Chicago 70 • 16 4 (6 2 MVC)

Valparaiso 54 • 11-10 (2-6 MVC)

			Total	3-Ptr		Re	boun	ds							
ππ	Player		FG-FGA	FG-FGA	FT-FTA	Off	Def	Tot	PF	TP	Λ	TO	Blk	Stl	Min
00	Ingram, Donte	f	5-9	1-3	0-1	1	6	7	0	11	2	2	0	- 0	28
25	Krutwig, Cameron	с	5-9	0-0	0-0	2	5	7	2	10	- 0	1	0	- 0	19
05	Townes, Marques	8	3-6	0-1	2-2	- 0	4	4	1	8	2	1	1	- 1	- 31
13	Custer, Clayton	8	6-12	3-3	3-4	1	1	2	2	18	5	- 0	0	4	31
14	Richardson, Ben	g	2-3	0-0	4-5	- 0	1	1	2	8	2	2	0	2	35
01	Williamson, Lucas		1-3	1-3	0-0	- 0	4	4	3	3	1	- 0	0	- 0	16
04	Skokna, Bruno		0-1	0-0	0-0	- 0	- 0	- 0	1	- 0	1	- 0	0	- 0	6
23	Satterwhite, Cameron		0-1	0-1	0-0	- 0	1	1	0	0	2	1	0	0	15
24	Jackson, Aundre		5-11	1-3	1-2	2	2	4	4	12	1	1	0	1	19
	Team					3	- 1	4							
	Totals		27-55	6-14	10-14	9	25	-34	15	70	16	8	1	8	200
	FG % 1st Half: 11-28 39.3%	2	nd half: 16-	27 59.39	6 Ga	ne: 1	7-55	49.	1%						Deadbal
	3FG % 1st Half: 2-7 28.6%		nd half: 4				≨-14		9%					3	tebound
	FT%1stHalf: 3-5 60.0%	2	nd half: 7-	9 77.89	6 Ga	ne: 1	0-14	71.	4%						1

					Total	3-Ptr		Re	:boun	ds							
a #	Player				FG-FGA	FG-FGA	FT-FTA	Off	Def	Tot	PF	TP	Λ	то	Blk	Stl	Min
23	McMillan, N	fileek		ſ	1-1	0-0	0-0	- 0	- 0	- 0	1	2	1	1	0	- 0	8
21	Smits, Derri	k		с	4-6	0-0	6-8	2	4	6	2	14	1	2	2	1	31
02	Walker, Tev	onn		g	6-15	2-6	0-1	1	3	4	4	14	1	2	0	- 0	37
03	Joseph, Max			g	1-4	0-1	0-0	1	- 0	1	2	2	0	1	0	0	26
04	Evelyn, Bak	ari		g	8-14	1-4	2-4	- 0	0	- 0	2	19	2	1	0	3	35
01	Bradford, M	licah			1-4	0-2	1-1	0	1	1	3	3	1	3	0	0	18
05	Golder, Mar	kus			0-1	0-0	0-0	- 0	4	4	1	- 0	- 0	2	2	- 0	21
14	Sorolla, Jaur	ne			0-1	0-0	0-0	1	1	2	0	- 0	0	0	0	0	6
33	Kiser, John				0-1	0-1	0-0	- 0	6	6	1	- 0	- 0	1	0	0	18
	Team							1	2	3							
	Totals				21-47	3-14	9-14	6	21	27	16	54	6	13	4	4	200
	FG % 1st Half:	9-25	36.0%	2	nd half: 12-	22 54.59	6 Ga	ne: 1	21-47	44	7%						Deadbal
- 3	FG % 1st Half:	1-8	12.5%	24	id half: 2-	6 33.39	6 Ga	nc:	3-14	21	4%					3	lebound
	FT% for Half	4.4	100.0%	2	d half 5.	10 50.05	6 Ga	nc -	9-14	64	3%						0,1

27 43 70 23 31 54

02 9 by 2 1st-16:20

Game #19 Saturday, Jan. 13, 2018 UNI 81, Valpo 76

Official Basketball Box Score – Game Totals – Final Statistics Valparaiso vs UNI 01/13/18 7:10 p.m. at Cedar Falls, Iowa (McLeod Center)

		Tota	3-Ptr		Re	boun	ds							
=	Player	FG-FC	A FG-FGA	FT-FTA	Off	Def	Tot	PF	TP	Α	ТО	Blk	Sd	Mi
02	Walker, Tevonn	2-8	0-2	2-4	0	- 3	3	4	6	2	2	0	5	- 3
05	Joseph, Max	3-7	0-2	4-4	2	3	5	5	10	- 0	2	0	2	3
04	Evelyn, Bakari	7-15	4-9	1-1	1	1	2	3	19	1	2	0	- 4	3
21	Smits, Derrik	1-4	0-0	0-0	1	2	3	3	2	1	1	0	0	1
23	McMillan, Mileek	1-4	0-2	0-0	0	1	1	2	2	- 0	2	0	- 0	
01	Bradford, Micah	4-12	0-3	0-5	0	- 1	- 1	2	8	9	1	0	1	2
05	Golder, Markus	7-11	3-5	1-1	2	4	6	4	18	1	0	1	1	2
12	Linssen, Marten	1-1	0-0	0-0	1	1	2	0	2	0	0	1	0	
14	Sorolla, Jaume	4-4	0-0	1-1	0	3	3	4	9	0	0	1	- 0	1
	Team				1	0	1							
	Totals	30-6	5 7-23	9-16	8	19	27	27	76	14	10	3	13	20
	FG % 1st Half: 7-26 26.9%	2nd half:	23-40 57.5%		me: 3	0.66		5%						Dead
		2nd half:	5.13 38.59			7-23		.3% 4%						tebou
		2nd half:	4-8 50.02			9-16		3%						3
02	Carlson, Klint			4-6	0	4	4	1	11	3	3	0	0	3
		Tota				boun								
22	Player Codeca KEat		A FG-FGA			Def		PF	TP	A 2	TO	Blk	Stl	M
04	Pickford, Tywhon		4-4	7-8	1	8	9	2	23	2	5	0	1	3
	McCloud, Juwan		0-1	1-2	1	2	3	4	5	4	2	0	2	2
13						5		1					0	3
13 24	Brown Isaiah	2-8	0-1	3-4	2				7	1	2	0		
24		2-8		3-4	-		7		7		-			
24 50	Phyfe, Austin	6-7	0-0	8-8	4	4	8	4	20	0	3	0	- 0	2
24 50 21	Phyfe, Austin Rhodes, Hunter	6-7 0-1	0-0 0-1	8-8 0-0	4	4	8	4	20 0	0	3 0	0	0	2
24 50 21 25	Phyfe, Austin Rhodes, Hunter Koch, Bennett	6-7 0-1 1-5	0-0 0-1 0-0	8-8	4	4	8 0 1	4	20 0 2	0	3	0	- 0	2
24 50 21 25 30	Phyfe, Austin Rhodes, Hunter Koch, Bennett Haldeman, Spencer	6-7 0-1	0-0 0-1	8-8 0-0 0-0	4 0 0	4 0 1	8 0 1 2	4 1 0	20 0 2 5	0 0 0	3 0 0	0 0 0 0	0	2
24 50 21 25 30	Phyfe, Austin Rhodes, Hunter Koch, Bennett Haldeman, Spencer Lohaus, Wyatt	6-7 0-1 1-5 2-3	0-0 0-1 0-0 1-2	8-8 0-0 0-0 0-0	4 0 0 0 0	4 0 1 2 4	8 0 1 2 4	4 1 0 2	20 0 2	0 0 0 2	3 0 0 2	0 0 0	000000000000000000000000000000000000000	2
24 50 21 25 30	Phyfe, Austin Rhodes, Hunter Koch, Bennett Haldeman, Spencer	6-7 0-1 1-5 2-3	0-0 0-1 0-0 1-2 0-1	8-8 0-0 0-0 0-0 8-10	4 0 0 0	4 0 1 2	8 0 1 2 4 2	4 1 0 2	20 0 2 5 8	0 0 0 2 0	3 0 0 2	0 0 0 0	0 0 0 0 0 0	2
24 50 21 25 30 33	Phyfe, Austin Rhodes, Hunter Koch, Bennett Haldeman, Spencer Lohaus, Wyatt Team Totals	6-7 0-1 1-5 2-3 0-2 22-4	0-0 0-1 0-0 1-2 0-1 5 6-13	8-8 0-0 0-0 8-10 31-38	4 0 0 0 0 0 8	4 0 1 2 4 2 32	8 0 1 2 4 2 40	4 1 0 2 3 18	20 0 2 5	0 0 0 2	3 0 0 2 0	000000000000000000000000000000000000000	0 0 0 0 0 3	2 1 20
24 50 21 25 30 33	Phyfe, Austin Rhodes, Hunter Koch, Bennett Haldeman, Spencer Lohaus, Wyatt Team Totals FG % tst Half. 9.26 34.0%	6-7 0-1 1-5 2-3 0-2 22-4 20d hulf:	0-0 0-1 0-0 1-2 0-1 5 6-13 13-20 65.09	8-8 0-0 0-0 8-10 31-38 6 Ga	4 0 0 0 0 8 me	4 0 1 2 4 2 32 12-46	8 0 1 2 4 2 40 40	4 1 0 2 3 18 8%	20 0 2 5 8	0 0 0 2 0	3 0 0 2 0	000000000000000000000000000000000000000	000000	2 1 20 Deadl
24 50 21 25 30 33	Phyfe, Austin Rhodes, Hunter Koch, Bennett Haldeman, Spencer Lohaus, Wyatt <u>Team</u> Totals FG % tsr Half 9.26 34.0% FG % tsr Half 3.8 37.5%	6-7 0-1 1-5 2-3 0-2 22-4 22-4 2nd half: 2nd half:	0-0 0-1 0-0 1-2 0-1 5 6-13 13-20 3-5 0.07 3-5 0.07 0-0 0-1 0-0 0-1 0-0 0-1 0-0 0-1 0-0 0-1 0-0 0-1 0-0 0-1 0-0 0-1 0-0 0-1 0-0 0-1 0-0 0-1 0-0 0-1 0-0 0-1 0-0 0-1 0-0 0-1 0-0 0-1 0-1	8-8 0-0 0-0 8-10 31-38 6 Ga	4 0 0 0 0 8 mc 1 mc	4 0 1 2 4 2 32 4 22.46 6-13	8 0 1 2 4 2 40 40 47 46	4 1 0 2 3 18 8% 2%	20 0 2 5 8	0 0 0 2 0	3 0 0 2 0	000000000000000000000000000000000000000	000000	2
24 50 21 25 30 33	Phyfe, Austin Rhodes, Hunter Koch, Bennett Haldeman, Spencer Lohaus, Wyatt Team Totals RO'5 tar Halé - 9.26 - 34.0% RO'5 tar Halé - 3.8 - 37.9% FT% tar Halé - 11-2 - 91.7%	6-7 0-1 1-5 2-3 0-2 22-4 20-4 22-4 20d half: 20d half:	0-0 0-1 0-0 1-2 0-1 5 6-13 13-20 3-5 0.07 3-5 0.07 0-0 0-1 0-0 0-1 0-0 0-1 0-0 0-1 0-0 0-1 0-0 0-1 0-0 0-1 0-0 0-1 0-0 0-1 0-0 0-1 0-0 0-1 0-0 0-1 0-0 0-1 0-0 0-1 0-0 0-1 0-0 0-1 0-1	8-8 0-0 0-0 8-10 31-38 6 Ga	4 0 0 0 0 8 me	4 0 1 2 4 2 32 4 22.46 6-13	8 0 1 2 4 2 40 40 47 46	4 1 0 2 3 18 8%	20 0 2 5 8	0 0 0 2 0	3 0 0 2 0	000000000000000000000000000000000000000	000000	2 1 2(Dead kcbou
24 50 21 25 30 33	Phrfic, Jussin Rhodes, Hunter Koch, Bennett Haldeman, Spencer Lohaus, Wyatt Team Totals PC % Isr Half: PC % Isr Half: 14.8 PT % Isr Half: 14.2 9.7% Isr Half: Totals	6-7 0-1 1-5 2-3 0-2 22-4 20-4 22-4 20d half: 20d half:	0-0 0-1 0-0 1-2 0-1 5 6-13 13-20 3-5 0.07 3-5 0.07 0-0 0-1 0-0 0-1 0-0 0-1 0-0 0-1 0-0 0-1 0-0 0-1 0-0 0-1 0-0 0-1 0-0 0-1 0-0 0-1 0-0 0-1 0-0 0-1 0-0 0-1 0-0 0-1 0-0 0-1 0-0 0-1 0-1	8-8 0-0 0-0 8-10 31-38 6 Ga	4 0 0 0 0 8 mc 1 mc	4 0 1 2 4 2 32 4 22.46 6-13	8 0 1 2 4 2 40 40 47 46	4 1 0 2 3 18 8% 2%	20 0 2 5 8	0 0 0 2 0	3 0 0 2 0	000000000000000000000000000000000000000	000000	2 1 20 Deadl
24 50 21 25 30 33 33	Phylic, Aussin Rhodes, Hunter Koch, Bennett Haldeman, Spencer Lohaus, Wystt Team Totals RG % tar Hale 9.26 34.0% RG % tar	6-7 0-1 1-5 2-3 0-2 22-4 20-4 22-4 20d half: 20d half:	0-0 0-1 0-0 1-2 0-1 5 6-13 13-20 3-5 0.07 3-5 0.07 0-0 0-1 0-0 0-1 0-0 0-1 0-0 0-1 0-0 0-1 0-0 0-1 0-0 0-1 0-0 0-1 0-0 0-1 0-0 0-1 0-0 0-1 0-0 0-1 0-0 0-1 0-0 0-1 0-0 0-1 0-0 0-1 0-1	8-8 0-0 0-0 8-10 31-38 6 Ga	4 0 0 0 0 8 mc 1 mc	4 0 1 2 4 2 32 4 22.46 6-13	8 0 1 2 4 2 40 40 47 46	4 1 0 2 3 18 8% 2%	20 0 2 5 8	0 0 0 2 0	3 0 0 2 0	000000000000000000000000000000000000000	000000	2 1 20 Deadl
24 50 21 25 30 33 33	Phrfic, Jussin Rhodes, Hunter Koch, Bennett Haldeman, Spencer Lohaus, Wyatt Team Totals PC % Isr Half: PC % Isr Half: 14.8 PT % Isr Half: 14.2 9.7% Isr Half: Totals	6-7 0-1 1-5 2-3 0-2 22-4 20-4 22-4 20d half: 20d half:	0-0 0-1 0-0 1-2 0-1 5 6-13 13-20 3-5 0.07 3-5 0.07 0-0 0-1 0-0 0-1 0-0 0-1 0-0 0-1 0-0 0-1 0-0 0-1 0-0 0-1 0-0 0-1 0-0 0-1 0-0 0-1 0-0 0-1 0-0 0-1 0-0 0-1 0-0 0-1 0-0 0-1 0-0 0-1 0-1	8-8 0-0 0-0 8-10 31-38 6 Ga	4 0 0 0 0 8 mc 1 mc	4 0 1 2 4 2 32 4 22.46 6-13	8 0 1 2 4 2 40 40 47 46	4 1 0 2 3 18 8% 2%	20 0 2 5 8	0 0 0 2 0	3 0 0 2 0	000000000000000000000000000000000000000	000000	2 1 20 Deadl
24 50 21 25 30 33 Offic Tech	Phylic, Aussin Rhodes, Hunter Koch, Bennett Haldeman, Spencer Lohaus, Wystt Team Totals RG % tar Hale 9.26 34.0% RG % tar	6-7 0-1 1-5 2-3 0-2 22-4 20-4 22-4 20d half: 20d half:	0-0 0-1 0-0 1-2 0-1 5 6-13 13-20 3-5 0.07 3-5 0.07 0-0 0-1 0-0 0-1 0-0 0-1 0-0 0-1 0-0 0-1 0-0 0-1 0-0 0-1 0-0 0-1 0-0 0-1 0-0 0-1 0-0 0-1 0-0 0-1 0-0 0-1 0-0 0-1 0-0 0-1 0-0 0-1 0-1	8-8 0-0 0-0 8-10 31-38 6 Ga	4 0 0 0 0 8 mc 1 mc	4 0 1 2 4 2 32 32 2 246 6-13 81-38	8 0 1 2 4 2 4 2 40 40 47 46 81	4 1 0 2 3 3 18 8% 2% 6%	20 0 2 5 8 81	0 0 0 2 0 12	3 0 0 2 0 17	0 0 0 0 0 0 0	0 0 0 0 3	2 1 20 Deadl tebou 4
24 50 21 25 30 33 33 Offici Atter Sco	Phrfc, Jassim Rhodes, Hunter Koch, Bennett Haldenna, Spencer Lohas, Wyatt Team Totals RG % Is Hafe 3.26 M.0% RG % Is Hafe 3.38 37.5% GR % GR	6-7 0-1 1-5 2-3 0-2 22-4 2ad half: 2ad half: 2ad half: 2ad half: 2ad half:	0-0 0-1 0-0 1-2 0-1 5 6-13 13-20 65.000 20-26 76.99	8-8 0-0 0-0 8-10 31-38 6 Ga	4 0 0 0 0 8 mc 1 mc	4 0 1 2 4 2 32 4 22.46 6-13	8 0 1 2 4 2 4 40 40 47 46 81	4 1 0 2 3 18 8% 2% 6%	20 0 2 5 8 81	0 0 0 2 0 12	3 0 2 0 17	0 0 0 0 0 0 0	0 0 0 0 3	2 1 20 Deadl

Last FG - VALPO 2nd-0002, UNI 2nd-04:51. Langest lead - VALPO None, UNI by 23 2nd-15:05 VALPO led for 00:00. UNI led for 37:54. Game w

Deadball Rebounds

In Off 2nd Fast Paint T/O Chance Break Bench 24 15 2 7 26 28 10 6 8 13

In Off 2nd Fast Paint T/O Chance Break Bench 36 13 11 10 15 34 8 8 2 5

Score tied - 5 times. Lead changed - 8 times

Points LUC VALDO

Score tied - 0 times. Lead changed - 2 times.

Game #22 Wednesday, Jan. 24, 2018 Evansville 75, Valpo 65

Official Basketball Box Score -- Game Totals -- Final Statistics Evansville vs Valparaiso 01-24-18 7:00 p.m. at Valparaiso, Ind. (ARC)

Evansville 75 • 13-9 (3-6 MVC)

Evansville 75 • 13-9 (3-6 MVC)											
	Total	3-Ptr		Rebou							
## Player	FG-FGA	FG-FGA	FT-FTA	Off De	f Tot	PF	TP	A T) Blk	Sd	Min
14 Chatkevicius, Dainiu	í 1-4	0-0	0-0	2 5	5 7	4	2	0	1 0	1	22
50 Simmons, Blake	f 4-8	0-1	0-0	2 3	5 5	0	8	2	1 0	- 0	38
00 Taylor, Ryan	g 8-19	1-2	5-6	0 5	5 5	4	22	2	1 0	2	30
12 Smith, Dru	g 5-10	1-1	12-13	2 4	6	2	23	4	3 2	2	40-
33 Riley, K.J.	g 2-8	0-1	6-6	1 2	2 3	4	10	0	1 0	2	22
10 Kuhlman, Evan	0-1	0-0	0-0	0 0	0 0	1	0	0	1 0	- 0	8
15 Traore, Dalen	0-1	0-0	0-0	0 3	3	5	0	0	1 0	- 0	10
30 Frederking, Noah	2-2	0-0	2-2	1 2		0	6	0	1 0	- 1	20
35 Hall, John	0-3	0-0	4-4	0 5	5 5	3	4	0	1 0	- 0	10
Team				3 2	2 5				2		
Totals	22-56	2-5	29-31	11 31	42	23	75	8 1	3 2	8	200
FG % 1st Half: 13-27 48.1%	2nd half: 9	-29 31.02		me: 22-56	10	3%					Deadball
3FG % 1st Half: 1-1 100.0%		-4 25.05				.5% 0%					Rebounds
FT % 1st Half: 11-11 100.0%	2nd half: 18	-20 90.05	6 Ga	me: 29-31	- 93	5%					1
N											
Valparaiso 65 • 11-11 (2-7 MVC)	Total	3.Ptr		Rebou							
22 Player		JFG-FGA	FT-FTA			PF	TP	A T) Blk	sal	Min
						PT 1			-		
23 McMillan, Mileek	r 4-5	4-5	0-0	0 2		1	12		0 0 5 2	0	12
21 Smits, Derrik							9			0	21
02 Walker, Tevonn	g 3-12	2-7	6-7	2 4		5	14		3 1 1 0	2	36
03 Joseph, Max 04 Evelyn Bakari	g 2-5 g 6-17	2-3	1-3	2 4		3	7		1 0 3 0	2	25 30
	P					4				2	
01 Bradford, Micah	0-2	0-1	0-3	0 1		4	0		1 0 2 1	0	11 21
05 Golder, Markus						2	4	-			
12 Linssen, Marten	0-0	0-0	0-0 2-2	0 0		2	2		0 0	0	1
14 Sorolla, Jaume						1					
33 Kiser, John	0-1	0-1	0-0			1	0	1	0 0	0	26
Team Totals	21-57	11-27	12-21	2 (27	65	13 1	6 7	5	200
1 otais	21-3/	11-27	12-21	10 24	1 34	27	63	15 1	D /	p	200
FG % 1st Half: 9-26 34.6%		-31 38.75		me: 21-57		8%					Deadball
3FG % 1st Half: 5-11 45.5% FT % 1st Half: 7-12 58.3%		-16 37.5% -9 55.6%		me: 11-27 me: 12-21		.7% .1%					Rebounds 4
F1 % 1st Hale /-12 58.3%	200 000: 3	-9 20.07	5 G2	me: 12-21	57	170					
Officials: Tom Eades, Gary Maxwell, Bo Bon											
Technical fouls: Evansville-None. Valparaiso- Attendance: 2219	Joseph, Max.										
Attendance: 2219											
Score by periods 1	lst 2nd	Fotal				In	Off			197	
Evansville 3	38 37	75		Poir		Paint 30	T/C 15) Cha 4			Bench 10
Valparaiso	30 35	65			LPO	.50 16	15	6			6
		-									
Last FG - UE 2nd-05:32, VALPO 2nd-00:16. Largest lead - UE by 11 1st-01:29, VALPO by 8 1st	10.19							- 2 times. red - 1 tim			
UE led for 25:18. VALPO led for 11:11. Game wa											



Men's Basketball Game Notes

Contact: AARON LEAVITT Aaron.Leavitt@valpo.edu

Office: 219.464.6953 Cell: 219.476.6680 www.valpoathletics.com

Valpo Sports Media Relations Athletics-Recreation Center 1009 Union Street Valparaiso IN 46383

21

1 18 21

Deadball Reboards

Game #23 Saturday, Jan. 27, 2018 Illinois State 76, Valpo 65

Va	lparaiso 65 • 11-12, 2-8 MVC	2													
	1		Total	3-Ptr		Rel	bound	ls							
**	Player		FG-FGA	FG-FGA	FT-FTA	Off	Def	Tot	PF	TP	Α	то	Blk	Stl	Mir
23	McMillan, Mileek	f	0.4	0.2	0.0	0	0	0	1	0	1	1	0	0	13
21	Smits, Derrik	c	7-13	0.0	3-4	2	3	5	1	17	0	1	0	1	2
02	Walker, Tevonn	5	4-13	0.5	8.9	1	4	5	4	16	0	0	0	0	3
03	Joseph, Max	5	2-3	1-1	1.2	2	1	3	3	6	3	0	1	2	2
04	Evelyn, Bakari	5	7-18	2.8	4-6	0	3	3	3	20	4	6	0	4	3
01	Bradford, Micah		1-3	0.0	0.0	0	0	0	0	2	0	0	0	0	1
05	Golder, Markus		2-3	0.1	0-0	1	3	- 4	3	4	0	2	0	1	1
14	Sorolla, Jaume		0.2	0.0	0.0	1	0	1	2	0	0	2	0	0	10
33	Kiser, John		0-2	0-0	0-0	1	6	7	4	0	1	0	0	1	2
	Team					0	1	1							
-	Totals		23-61	3-19	16-21	8	21	29	21	65	9	12	1	9	20
						÷.,									
	FG % 1st Half: 10-29 34.5% FG % 1st Half: 0-8 0.0%		d half: 13- d half: 3-1			nc: 2	3-61 -19	37.							Deadh Rebour
	FT% 1st Half: 0-8 0.0% FT% 1st Half: 3-4 75.0%		d half: 3-1 d half: 13-			nc: 3 nc: 1		76.							3
-	Player			FG-FGA					PF	TP		то	Blk	Stl	
10	Fayne, Phil	ſ	11-12	0-0	2-5	4	5	9	3	24	0	1	0	- 0	21
10 52	Fayne, Phil Yarbrough, Milik	f	11-12 7-12	0-0 0-2	2-5 3-4	4	5 7	9 8	3	24 17	0	1 5	0	0	21
10 52 04	Fayne, Phil Yarbrough, Milik Ndiaye, Daouda	f c	11-12 7-12 0-0	0-0 0-2 0-0	2-5 3-4 0-0	4 1 0	5 7 1	9 8 1	3 5 4	24 17 0	0 7 0	1 5 0	0 0 1	0 3 0	21 20 11
10 52 04 03	Fayne, Phil Yarbrough, Milik Ndiaye, Daouda Evans, Keyshawn	f c g	11-12 7-12 0-0 3-11	0-0 0-2 0-0 3-9	2-5 3-4 0-0 8-9	4 1 0 1	5 7 1 3	9 8 1 4	3 5 4 2	24 17 0 17	0 7 0 2	1 5 0 3	0 0 1 0	0 3 0 0	21 21 11 31
10 52 04 03 25	Fayne, Phil Yarbrough, Milik Ndiaye, Daouda Evans, Keyshawn Williams, Madison	f c	11-12 7-12 0-0 3-11 3-8	0-0 0-2 0-0 3-9 1-5	2-5 3-4 0-0 8-9 0-0	4 1 0 1	5 7 1 3 6	9 8 1 4 7	3 5 4 2 2	24 17 0 17 7	0 7 0 2 2	1 5 0 3 0	0 0 1 0	0 3 0 0	21 20 11 31 21
10 52 04 03 25 00	Fayne, Phil Yarbrough, Milik Ndiaye, Daouda Evans, Keyshawn Williams, Madison Gassman, Isaac	f c g	11-12 7-12 0-0 3-11 3-8 0-1	0-0 0-2 0-0 3-9 1-5 0-0	2-5 3-4 0-0 8-9 0-0 1-2	4 1 0 1 1 0	5 7 1 3 6 2	9 8 1 4 7 2	3 5 4 2 2 0	24 17 0 17 7 1	0 7 0 2 2 0	1 5 0 3 0 1	0 0 1 0 1 0	0 3 0 0 1	Min 21 21 31 32 21 4
10 52 04 03 25 00 01	Fayne, Phil Yarbrough, Milik Ndiaye, Daouda Evans, Keyshawn Williams, Madison Gassman, Isaac Clarance, Elijah	f c g	11-12 7-12 0-0 3-11 3-8 0-1 1-4	0-0 0-2 0-0 3-9 1-5 0-0 0-2	2-5 3-4 0-0 8-9 0-0 1-2 0-0	4 1 0 1 1 0 1	5 7 1 3 6 2 1	9 8 1 4 7 2 2	3 5 4 2 2 0 2	24 17 0 17 7 1 2	0 7 0 2 2 0 0 0	1 5 0 3 0 1 3	0 0 1 0 1 0 0 0	0 3 0 1 0 2	21 21 11 31 21 4 11
10 52 04 03 25 00 01 05	Fayne, Phil Yarbrough, Milik Ndiaye, Daouda Evans, Keyshawn Williams, Madison Gassman, Isaac Clarance, Elijah Hein, Matt	f c g	11-12 7-12 0-0 3-11 3-8 0-1 1-4 0-4	0-0 0-2 0-0 3-9 1-5 0-0 0-2 0-3	2-5 3-4 0-0 8-9 0-0 1-2	4 1 0 1 1 0 1 0	5 7 1 3 6 2	9 8 1 4 7 2	3 5 4 2 2 0	24 17 0 17 7 1 2 2	0 7 0 2 2 0	1 5 0 3 0 1	0 0 1 0 1 0	0 3 0 0 1	21 26 11 32 29 4 11 21 21
10 52 04 03 25 00 01	Fayne, Phil Yarbrough, Milik Ndiaye, Daouda Evans, Keyshawn Williams, Madison Gassman, Isaac Clarance, Elijah Hein, Matt Tinsley, William	f c g	11-12 7-12 0-0 3-11 3-8 0-1 1-4	0-0 0-2 0-0 3-9 1-5 0-0 0-2	2-5 3-4 0-0 8-9 0-0 1-2 0-0 2-2	4 1 0 1 1 0 1	5 7 1 3 6 2 1 2	9 8 1 4 7 2 2 2	3 5 4 2 2 0 2 1	24 17 0 17 7 1 2	0 7 0 2 2 0 0 0 2	1 5 0 3 0 1 3 1	0 0 1 0 1 0 0 0 0	0 3 0 1 0 2 2	21 26 11 32 29 4 11 21 21
10 52 04 03 25 00 01 05	Fayne, Phil Yarbrough, Milik Ndiaye, Daouda Evans, Keyshawn Williams, Madison Gassman, Isaac Clarance, Elijah Hein, Matt	f c g	11-12 7-12 0-0 3-11 3-8 0-1 1-4 0-4	0-0 0-2 0-0 3-9 1-5 0-0 0-2 0-3	2-5 3-4 0-0 8-9 0-0 1-2 0-0 2-2 0-1	4 1 0 1 1 0 1 0 3	5 7 1 3 6 2 1 2 4	9 8 1 4 7 2 2 2 7	3 5 4 2 2 0 2 1	24 17 0 17 7 1 2 2 6	0 7 0 2 2 0 0 0 2	1 5 0 3 0 1 3 1 0	0 0 1 0 1 0 0 0 0	0 3 0 1 0 2 2	21 20 11 31 21
10 52 04 03 25 00 01 05	Fayne, Phil Yarbrough, Milik Noliaye, Daouda Evans, Keyshawn Williams, Madison Gassman, Isaac Clarance, Elijah Hein, Matt Tinsley, William Team Totals	f c g g	11-12 7-12 0-0 3-11 3-8 0-1 1-4 0-4 3-6 28-58	0-0 0-2 0-0 3-9 1-5 0-0 0-2 0-3 0-2 4-23	2-5 3-4 0-0 8-9 0-0 1-2 0-0 2-2 0-1 16-23	4 1 0 1 1 0 1 0 3 1 12	5 7 1 3 6 2 1 2 4 1 2 4 1 32	9 8 1 4 7 2 2 2 7 2 4 4	3 5 4 2 2 0 2 1 1 2 0 2 2 1 2 0 2 2 0 2 2 0 2 0	24 17 0 17 7 1 2 2	0 7 0 2 2 0 0 2 1	1 5 0 3 0 1 3 1 0 1	0 0 1 0 1 0 0 0 1	0 3 0 1 0 2 2 0 8	21 24 31 32 4 11 22 20 200
10 52 04 03 25 00 01 05 23	Fayne, Phil Yarbrough, Allik Ndare, Daouda Evans, Keyshawn Willums, Madison Gassman, Isac Clarance, Eliph Hein, Matt Tinsky, William Team Totals Koʻsist Half 15-32 46.5%	f c g g 2	11-12 7-12 0-0 3-11 3-8 0-1 1-4 0-4 3-6 28-58 dhalf 13-	0-0 0-2 0-0 3-9 1-5 0-0 0-2 0-3 0-2 4-23 26 500	2-5 3-4 0-0 8-9 0-0 1-2 0-0 2-2 0-1 16-23 6 Gar	4 1 0 1 1 0 3 1 12 nc 2	5 7 1 3 6 2 1 2 4 1 2 4 1 32 8-58	9 8 1 4 7 2 2 2 7 2 2 7 2 44 48	3 5 4 2 2 0 2 1 1 1 20 3%	24 17 0 17 7 1 2 2 6	0 7 0 2 2 0 0 2 1	1 5 0 3 0 1 3 1 0 1	0 0 1 0 1 0 0 0 1	0 3 0 0 1 0 2 2 0 8	21 21 31 31 21 4 11 21 21 20 200 Double
10 52 04 03 25 00 01 05 23	Fayne, Phil Yarbrough, Milik Nidare, Daouda Evans, Keyshawn Williams, Madison Gassman, Isaac Olarance, Eliph Hein, Matt Tinsley, William Team Totals RO'% terhile 15-32 15.4%	f c g g 24 21 21	11-12 7-12 0-0 3-11 3-8 0-1 1-4 0-4 3-6 28-58 d half: 13- d half: 2-1	0-0 0-2 0-0 3-9 1-5 0-0 0-2 0-3 0-2 4-23 4-23 26 5007 0 2007	2-5 3-4 0-0 8-9 0-0 1-2 0-0 2-2 0-1 16-23 6 Gas	4 1 0 1 1 0 1 0 3 1 12 nc 4	5 7 1 3 6 2 1 2 4 1 2 4 1 32 3-58 -23	9 8 1 4 7 2 2 2 2 7 2 2 7 2 44 48. 17.	3 5 4 2 2 0 2 1 1 1 20 3% 4%	24 17 0 17 7 1 2 2 6	0 7 0 2 2 0 0 2 1	1 5 0 3 0 1 3 1 0 1	0 0 1 0 1 0 0 0 1	0 3 0 0 1 0 2 2 0 8	21 21 31 31 21 4 11 21 21 20 200 Double
10 52 04 03 25 00 01 05 23	Farner, Phal Yachrongh, Milk Nidare, Davanda Evans, Keyshawn Fivans, Keyshawn Gisseman, Isaac Channee, Eliph Hein, Mart Tinakey, William Team Team Totals R0 % tertida 15.22 46% % tertida 2.13 15.2% PT% isethal 2.2 10.00%	f c g g 24 24 24	11-12 7-12 0-0 3-11 3-8 0-1 1-4 0-4 3-6 28-58 d half: 13- d half: 2-5 d half: 14-	0-0 0-2 0-0 3-9 1-5 0-0 0-2 0-3 0-2 4-23 4-23 26 5007 0 2007	2-5 3-4 0-0 8-9 0-0 1-2 0-0 2-2 0-1 16-23 6 Gas	4 1 0 1 1 0 3 1 12 nc 2	5 7 1 3 6 2 1 2 4 1 2 4 1 32 3-58 -23	9 8 1 4 7 2 2 2 2 7 2 2 4 4 4 4 8	3 5 4 2 2 0 2 1 1 1 20 3% 4%	24 17 0 17 7 1 2 2 6	0 7 0 2 2 0 0 2 1	1 5 0 3 0 1 3 1 0 1	0 0 1 0 1 0 0 0 1	0 3 0 0 1 0 2 2 0 8	2 2 1: 3 2 2 1: 2 2 2 20 200 Deadh Rebour
10 52 04 03 25 00 01 05 23	Farne, Phil Yarbrough, Milk Ndirye, Daouda Evans, Keyshawn Williams, Madison Gassman, Jsaac Garance, Eigh Hein, Matt Tinsley, William Totals Feish Hein, Stati Li S2, 469%, RG % Isel Hal. Li S2, 469%, RG % Isel Hal. Li S2, 469%, RG % Isel Hal. Li S2, 469%, RG % Isel Hal. Li S2, 869%, RG % Isel Hal. Li S4, 869%, RG % Isel Hal. Li S4, 869%, RG % Isel Hal. Li S4, 869%, RG % RG %	f c g g 21 21 21 21 21 3urdett J	11-12 7-12 0-0 3-11 3-8 0-1 1-4 0-4 3-6 28-58 d half: 13- d half: 13- d half: 14-	0-0 0-2 0-0 3-9 1-5 0-0 0-2 0-3 0-2 4-23 4-23 26 5007 21 66.77	2-5 3-4 0-0 8-9 0-0 1-2 0-0 2-2 0-1 16-23 6 Gas	4 1 0 1 1 0 1 0 3 1 12 nc 4	5 7 1 3 6 2 1 2 4 1 2 4 1 32 3-58 -23	9 8 1 4 7 2 2 2 2 7 2 2 7 2 44 48. 17.	3 5 4 2 2 0 2 1 1 1 20 3% 4%	24 17 0 17 7 1 2 2 6	0 7 0 2 2 0 0 2 1	1 5 0 3 0 1 3 1 0 1	0 0 1 0 1 0 0 0 1	0 3 0 0 1 0 2 2 0 8	21 24 33 29 4 11 22 29 4 11 22 29 200 Deadh Rebour
10 52 04 03 25 00 01 05 23 04 05	Farner, Phal Yachrongh, Milk Nidare, Davanda Evans, Keyshawn Fivans, Keyshawn Gisseman, Isaac Channee, Eliph Hein, Mart Tinakey, William Team Team Totals R0 % tertida 15.22 46% % tertida 2.13 15.2% PT% isethal 2.2 10.00%	f c g g 21 21 21 21 21 3urdett J	11-12 7-12 0-0 3-11 3-8 0-1 1-4 0-4 3-6 28-58 d half: 13- d half: 13- d half: 14-	0-0 0-2 0-0 3-9 1-5 0-0 0-2 0-3 0-2 4-23 4-23 26 5007 21 66.77	2-5 3-4 0-0 8-9 0-0 1-2 0-0 2-2 0-1 16-23 6 Gas	4 1 0 1 1 0 1 0 3 1 12 nc 4	5 7 1 3 6 2 1 2 4 1 2 4 1 32 3-58 -23	9 8 1 4 7 2 2 2 2 7 2 2 7 2 44 48. 17.	3 5 4 2 2 0 2 1 1 1 20 3% 4%	24 17 0 17 7 1 2 2 6	0 7 0 2 2 0 0 2 1	1 5 0 3 0 1 3 1 0 1	0 0 1 0 1 0 0 0 1	0 3 0 0 1 0 2 2 0 8	21 24 33 29 4 11 22 29 4 11 22 29 200 Deadh Rebour
10 52 04 03 25 00 01 05 23 01 05 23	Fayne, Phal Yarbrough, Milk Ndarye, Daouda Evans, Keyshawn Williams, Madison Gassman, Isac Clarance, Eliph Hein, Matt Tinsky, William Totals Totals Go's to thief 15.22 & 66.96; O's to thief 15.23 & 10.05; PT % to thief 2.23 10.05; PT % to thief 2.24 10.05; PT % % to thief 2.24 10.05; PT % % % % % % % % % % % % % % % % % % %	f c g g 21 21 21 21 21 3urdett J	11-12 7-12 0-0 3-11 3-8 0-1 1-4 0-4 3-6 28-58 d half: 13- d half: 13- d half: 14-	0-0 0-2 0-0 3-9 1-5 0-0 0-2 0-3 0-2 4-23 4-23 26 5007 21 66.77	2-5 3-4 0-0 8-9 0-0 1-2 0-0 2-2 0-1 16-23 6 Gas	4 1 0 1 1 0 1 0 3 1 12 nc 4	5 7 1 3 6 2 1 2 4 1 2 4 1 32 3-58 -23	9 8 1 4 7 2 2 2 2 7 2 2 7 2 44 48. 17.	3 5 4 2 2 0 2 1 1 1 20 3% 4%	24 17 0 17 7 1 2 2 6	0 7 0 2 2 0 0 2 1	1 5 0 3 0 1 3 1 0 1	0 0 1 0 1 0 0 0 1	0 3 0 0 1 0 2 2 0 8	21 24 33 29 4 11 22 29 4 11 22 29 200 Deadh Rebour
10 52 04 03 25 00 01 05 23 01 05 23	Fayne, Phil Yarbrough, Milik Ndiare, Daouda Evans, Keyshawn Williams, Madison Gassman, Jaac Gasance, Eliph Hein, Matt Tinaley, William Totals PG % to Hale 213 15.49 PG % % to Hale 213 15.49 PG % % % % % % % % % % % % % % % % % % %	f c g g 21 21 21 21 21 3urdett J	11-12 7-12 0-0 3-11 3-8 0-1 1-4 0-4 3-6 28-58 d half: 13- d half: 13- d half: 14-	0-0 0-2 0-0 3-9 1-5 0-0 0-2 0-3 0-2 4-23 4-23 26 5007 21 66.77	2-5 3-4 0-0 8-9 0-0 1-2 0-0 2-2 0-1 16-23 6 Gas	4 1 0 1 1 0 1 0 3 1 12 nc 4	5 7 1 3 6 2 1 2 4 1 2 4 1 32 3-58 -23	9 8 1 4 7 2 2 2 2 7 2 2 7 2 44 48. 17.	3 5 4 2 2 0 2 1 1 1 20 3% 4%	24 17 0 17 7 1 2 2 6	0 7 0 2 2 0 0 2 1	1 5 0 3 0 1 3 1 0 1	0 0 1 0 1 0 0 0 1	0 3 0 0 1 0 2 2 0 8	21 24 33 29 4 11 22 29 4 11 22 29 200 Deadh Rebour
10 52 04 03 25 00 01 05 23 04 05 23	Frynn, Phil Yarhongh, Malk Marre, Davadha Evans, Keysham Willium, Madion Gamma, Elyah Hein, Matt Toan Toan Toan Ko's Intill 15:32 40:96 Ko's Intill 15:32 40:97 Fr's Intill 2:31 15:40 Fr's Intill 2:31 15:40	f c g g 24 24 24 24 24 24 24 24 24 24 24 24 24	11-12 7-12 0-0 3-11 3-8 0-1 1-4 0-4 3-6 28-58 d half: 13- d half: 13- d half: 14-	0-0 0-2 0-0 3-9 1-5 0-0 0-2 0-3 0-2 4-23 4-23 26 5007 21 66.77	2-5 3-4 0-0 8-9 0-0 1-2 0-0 2-2 0-1 16-23 6 Gas	4 1 0 1 1 0 1 0 3 1 12 nc 4	5 7 1 3 6 2 1 2 4 1 2 4 1 32 3-58 -23	9 8 1 4 7 2 2 2 2 7 2 2 7 2 44 48. 17.	3 5 4 2 2 0 2 1 1 1 20 3% 4%	24 17 0 17 7 1 2 2 6	0 7 0 2 2 0 0 2 1	1 5 0 3 0 1 3 1 0 1	0 0 1 0 1 0 0 0 1	0 3 0 0 1 0 2 2 0 8	21 24 33 29 4 11 22 29 4 11 22 29 200 Deadh Rebour
10 52 04 03 25 00 01 05 23 04 05 23	Fayne, Phil Yarbrough, Milik Ndiare, Daouda Evans, Keyshawn Williams, Madison Gassman, Jaac Gasance, Eliph Hein, Matt Tinaley, William Totals PG % to Hale 213 15.49 PG % % to Hale 213 15.49 PG % % % % % % % % % % % % % % % % % % %	f c g g 24 24 24 24 24 24 24 24 24 24 24 24 24	11-12 7-12 0-0 3-11 3-8 0-1 1-4 0-4 3-6 28-58 d half: 13- d half: 13- d half: 14-	0-0 0-2 0-0 3-9 1-5 0-0 0-2 0-3 0-2 4-23 4-23 26 5007 21 66.77	2-5 3-4 0-0 8-9 0-0 1-2 0-0 2-2 0-1 16-23 6 Gas	4 1 0 1 1 0 1 0 3 1 12 nc 4	5 7 1 3 6 2 1 2 4 1 2 4 1 32 3-58 -23	9 8 1 4 7 2 2 2 2 7 2 2 7 2 44 48. 17.	3 5 4 2 2 0 2 1 1 1 20 3% 4%	24 17 0 17 7 1 2 2 6	0 7 0 2 2 0 0 2 1	1 5 0 3 0 1 3 1 0 1	0 0 1 0 1 0 0 0 1	0 3 0 0 1 0 2 2 0 8	21 24 33 29 4 11 22 29 4 11 22 29 200 Deadh Rebour
10 52 04 03 25 00 01 05 23 01 05 23 01 05 23 01 6 0 1 05 23 01 05 23 01 05 23 01 05 23 01 05 23 00 01 05 23 00 05 23 00 05 25 00 05 25 00 05 25 00 01 05 25 00 05 25 00 01 05 25 00 05 25 00 05 25 00 05 25 00 05 25 00 05 25 00 05 25 00 05 25 00 05 25 00 05 23 00 05 23 00 05 23 00 05 23 00 05 23 00 05 23 00 05 23 00 05 23 00 05 23 00 05 23 00 05 23 00 00 05 23 00 00 00 00 00 00 00 00 00 00 00 00 00	Frame, Phil Yanhongh, Milki, Nahren, Donada Benna, Keyshavan Wallarm, Madioon Gassman, Fase Gassman, Fase Gassman, Fase Gassman, Fase Gassman, Fase Gassman, Fase Gassman, Fase Gassman, Gassman, Gassman, Gassman, Tearn Tearn Tearn Tearn Tearn Tearn Tearn Tearn Tearn Tearn Tearn Tearn Tearn Tearn Tearn Color Statistics 201 Statistics 20	f c g g 24 24 24 24 24 24 24 24 24 24 24 24 24	11-12 7-12 0-0 3-11 3-8 0-1 1-4 0-4 3-6 28-58 d half: 1-4 0-4 3-6 28-58 d half: 1-4 0-4 3-6 28-58 d half: 1-4 0-1 28-58 d half: 1-4 0-5	0-0 0-2 0-0 3-9 1-5 0-0 0-2 0-2 4-23 26 5009 10 2009 21 66.79 con.	2-5 3-4 0-0 8-9 0-0 1-2 0-0 2-2 0-1 16-23 6 Gas	4 1 0 1 1 0 1 0 3 1 12 nc 4	5 7 1 3 6 2 1 2 4 1 32 4 5-23 5-23	9 8 1 4 7 2 2 2 2 7 2 44 48. 17. 69.	3 5 4 2 2 0 2 1 1 1 20 3% 4% 6%	24 17 0 17 7 1 2 2 6 76	0 7 0 2 2 0 0 2 1 1 14	1 5 0 3 0 1 3 1 0 1 1 5 2nd	0 0 1 0 0 1 0 0 0 1 1 3	0 3 0 0 1 0 2 2 0 8 8	21 21 32 21 31 22 21 200 200 200 200 200 4
10 52 04 05 25 00 01 05 23 01 05 23 01 05 23 01 05 23 01 05 23 01 05 23 01 05 23 01 05 23 01 05 23 00 01 05 23 00 01 05 23 00 01 05 23 00 01 05 23 00 01 05 23 00 01 05 23 00 01 05 23 00 01 05 23 00 01 05 23 00 01 05 23 00 01 05 23 00 01 05 23 00 01 05 23 00 01 05 23 00 01 05 23 00 01 05 23 00 01 05 23 00 01 05 23 00 01 01 05 23 00 01 01 05 23 00 01 01 05 23 00 00 01 00 01 00 0 01 00 0 00 0 00	Fryne, Fril Yurhongh, Milki, Nafare, Davada Evans, Keysham Williams, Madion Gassman, Jase Clarance, Ejsph Hein, Matt Transky, William Transky, William Trans Totals Gröss Inthil 2:31 1549 405% is http://dx.2019.005 activity.com/dx.2019.005 activit	f c g g 24 24 24 24 24 24 24 24 24 24 24 24 24	11-12 7-12 0-0 3-11 3-8 0-1 1-4 0-4 3-6 28-58 d half: 14- c lliams, Made 2nd 42	0-0 0-2 0-0 3-9 1-5 0-0 0-2 0-3 0-2 4-23 26 50.07 10 20.07 21 66.75 con.	2-5 3-4 0-0 8-9 0-0 1-2 0-0 2-2 0-1 16-23 6 Gas	4 1 0 1 1 0 1 0 3 1 12 nc 4	5 7 1 3 6 2 1 2 4 1 2 4 1 32 3-58 -23	9 8 1 4 7 2 2 2 7 2 2 7 2 2 4 4 4 8. 17. 69.	3 5 4 2 2 0 2 1 1 1 20 3% 4% 6%	24 17 0 17 7 1 2 2 6 76	0 7 0 2 2 0 0 2 2 0 0 2 1 14	1 5 0 3 0 1 1 3 1 0 1 1 5	0 0 1 0 0 1 0 0 0 1 3	0 3 0 0 1 0 2 2 0 8 8	21 24 33 29 4 11 22 29 4 11 22 29 200 Deadh Rebour

Game #26 Wednesday, Feb. 7, 2018 Evansville 63, Valpo 59

Official Basketball Box Score -- Game Totals -- Final Statistics

Valparaiso vs Evansville 2/7/18 7 p.m. at Ford Center, Evansville, Ind.

***	Player		EG-EGA	FG-FGA	FLETA	LOF	Def	Tet	PF	трl	A	то	Blk	Stl	Min
23	McMillan, Mileek	ſ	2-5	1-4	0-0	0	2	2	2	5	0	0	1	0	13
21	Smits, Derrik	c	0-3	0-0	0-0	1	0	1	2	0	1	1	0	0	9
02	Walker, Tevonn	5	1-4	0-3	0-0	0	1	1	4	2	1	2	0	0	23
03	Joseph, Max	2	2-5	1-2	0-0	1	4	5	3	5	0	3	0	1	28
04	Evelyn, Bakari	8	7-15	0-4	1-1	0	4	4	2	15	4	4	0	2	39
01	Bradford, Micah	ĵ.	2-2	1-1	0-0	0	0	0	2	5	2	3	0	0	15
05	Golder, Markus		6-10	3-7	0-0	0	1	1	3	15	1	2	0	1	19
12	Linssen, Marten		0-0	0-0	0-0	0	0	0	0	0	0	0	0	0	0+
14	Sorolla, Jaume		1-3	0-0	2-2	0	4	- 4	2	4	0	1	4	3	30
33	Kiser, John		2-5	2-5	2-2	3	3	6	2	8	0	2	0	0	24
	Team					0	2	2							
_	Totals		23-52	8-26	5-5	5	21	26	22	59	9	18	5	7	200
	FG % 1st Half: 12-25 48.0%		d half: 11-	27 40.7%		mc: 2	3-52		2%						Deadhal
	FG % 1st Half 6.13 46.0%		d half 2,1				3-32 126		274 8%						Deadhal Rebound
	FT % 1st Half: 2-2 100.0%		d half: 3-				5-5	100.							0
Ev:	ansville 63 • 16-10, 6-7 MVC														
			Total	3-Ptr			bouni	· .							
:#	Player			FG-FGA				Tot	PF	TP	A	TO	Blk	Stl	Min
35	Hall, John	f	1-6	0-0	2-4	1	2	3	1	4	0	2	0	1	17
50	Simmons, Blake	f	2-5	0-2	0-0	1	4	5	1	4	4	2	0	1	39
14	Chatkevicius, Dainiu	с	3-3	0-0	1-2	- 0	4	4	3	7	- 1	2	0	0	23
00	Taylor, Ryan	8	10-23	2-3	9-10	2	5	7	1	31	2	4	1	1	40
33	Riley, K.J.	8	3-5	1-1	2-2	2	4	6	1	9	2	2	0	2	31
33			0-0	0-0											5
10	Kuhlman, Evan				0-0	- 0	- 0	0	0	- 0	- 0	0	0	1	
10	Traore, Dalen		1-1	0-0	0-0	1	0	1	0	2	0	0	0	0	11
10 15	Traore, Dalen Gibson, Duane		1-1 1-2	0-0	0-0	1	0		0	2	0	0	0	0	11
10 15 25	Traore, Dalen Gibson, Duane Frederking, Noah		1-1	0-0	0-0	1 1 0	0 0 4	1 1 4	0	2	0	0 2 1	0	0	11
10 15 25	Traore, Dalen Gibson, Duane Frederking, Noah Team		1-1 1-2 1-2	0-0 0-0 0-0	0-0 0-0 2-5	1 1 0 0	0 0 4 1	1 4 1	0 1 3	2 2 4	0 1 2	0 2 1 1	0 0 0	0 1 0	11 9 25
10 15 25	Traore, Dalen Gibson, Duane Frederking, Noah		1-1 1-2	0-0	0-0	1 1 0	0 0 4	1 1 4	0	2	0	0 2 1	0	0	11
10 15 25 30	Traore, Dalen Gibson, Duane Frederking, Noah Team	24	1-1 1-2 1-2	0-0 0-0 0-0 3-6	0-0 0-0 2-5 16-23	1 1 0 0 8	0 0 4 1	1 1 4 1 32	0 1 3	2 2 4	0 1 2	0 2 1 1	0 0 0	0 1 0 7	11 9 25
10 15 25 50	Traore, Dalen Gibson, Duane Frederking, Noah Team Totals FG % 1st Half: 12-23 52.2% FG % 1st Half: 13 33.3%	21	1-1 1-2 1-2 22-47 d half: 10- d half: 2-	0-0 0-0 0-0 3-6 24 41.7% 3 66.7%	0-0 0-0 2-5 16-23 6 Ga	1 1 0 8 mc: 2 mc:	0 4 1 24 2.47 3.6	1 4 1 32 46 50	0 1 3 11 8% 0%	2 2 4	0 1 2	0 2 1 1	0 0 0	0 1 0 7	11 9 25 200 Deadhal Rebound
10 15 25 30	Traore, Dalen Gibson, Duane Frederking, Noah Team Totals FG % 1st Hilf: 12-23 52.2%	21	1-1 1-2 1-2 22-47 d half 10-	0-0 0-0 0-0 3-6 24 41.7% 3 66.7%	0-0 0-0 2-5 16-23 6 Ga	1 1 0 8 mc: 2 mc:	0 0 4 1 24 2.47	1 4 1 32 46 50	0 1 3 11 8%	2 2 4	0 1 2	0 2 1 1	0 0 0	0 1 0 7	11 9 25 200 Deathal
10 15 25 30	Traore, Dalen Gibson, Duane Frederking, Noah Team Totals R0% Ise Half: 1.3 33.3% FT% Ise Half: 6.41 54.5%	24	1-1 1-2 1-2 22-47 d half: 10- d half: 10-	0-0 0-0 0-0 3-6 24 41.7% 3 66.7%	0-0 0-0 2-5 16-23 6 Ga	1 1 0 8 mc: 2 mc:	0 4 1 24 2.47 3.6	1 4 1 32 46 50	0 1 3 11 8% 0%	2 2 4	0 1 2	0 2 1 1	0 0 0	0 1 0 7	11 9 25 200 Deadhal Rebound
10 15 25 30 1 0ffie Fech	Teatore, Dalen Gibson, Duane Frederking, Noah Team Totals R(% Ist Half: 12-23 R(% Ist Half: 1-3 R(% Ist Half: 1-3 State: Grid Ist Half: 1-3 State: Totals	2i 2i lett	1-1 1-2 1-2 22-47 d half: 10- d half: 10- lr.	0-0 0-0 0-0 3-6 24 41.7% 3 66.7%	0-0 0-0 2-5 16-23 6 Ga	1 1 0 8 mc: 2 mc:	0 4 1 24 2.47 3.6	1 4 1 32 46 50	0 1 3 11 8% 0%	2 2 4	0 1 2	0 2 1 1	0 0 0	0 1 0 7	11 9 25 200 Deadhal Rebound
10 15 25 30 1 0ffie Fech	Traore, Dalen Gibson, Duane Frederking, Noah Team Totals Totals KG % Ist Hafé 12.23 52.2% FG % Ist Hafé 13.33.3% FT*% Ist Hafé 6.11 54.5% table for Size Hafé 6.11 54.5% size Tom Eades, Rick Randull, K.B. Bur	2i 2i lett	1-1 1-2 1-2 22-47 d half: 10- d half: 10- lr.	0-0 0-0 0-0 3-6 24 41.7% 3 66.7%	0-0 0-0 2-5 16-23 6 Ga	1 1 0 8 mc: 2 mc:	0 4 1 24 2.47 3.6	1 4 1 32 46 50	0 1 3 11 8% 0%	2 2 4	0 1 2	0 2 1 1	0 0 0	0 1 0 7	11 9 25 200 Deadhal Rebound
10 15 25 30 	Traore; Dalen Gibson, Duane Frederking, Noah Team Totals RG % tar Half: 12-23 52.2% RG % tar Half: 1-3 33.3% FT % tar Half: 6-11 54.5% tials Tom Eades, Rick Randull, K.B. Burn mind forder, Vapaniso-None. Evansville.5 valance 3425	2i 2i lett_	1-1 1-2 1-2 22-47 d half: 10- d half: 10- ir. z.	0-0 0-0 0-0 3-6 24 41.7! 3 66.7! 12 83.3!	0-0 0-0 2-5 16-23 6 Ga	1 1 0 8 mc: 2 mc:	0 4 1 24 2.47 3.6	1 4 1 32 46 50	0 1 3 11 8% 0% 6%	2 2 4 63	0 1 2 12	0 2 1 1 16	000	0 1 0 7	11 9 25 200 Deadhal Rebound
10 15 25 30 25 30 25 30 25 25 30 25 25 30 25 25 30 30 25 25 30 25 25 25 25 25 25 25 25 25 25 25 25 25	Trance, Dalen Gibson, Duane Frederking, Noah Team Totals Röx ise Inlife 12.23 S22% Röx ise Inlife 13.33 Röx ise Inlife 13.55% sile Ton Fades, Rek Rushill, K.B. Bur- niel fullet Uppanies-None. Fransvelles Jakers V43	2i 2i lett von	1-1 1-2 1-2 22-47 d half: 10- d half: 10- k. z. 2nd T	0-0 0-0 0-0 3-6 24 41.?? 3 66.?? 12 83.3?	0-0 0-0 2-5 16-23 6 Ga	1 1 0 8 mc: 2 mc:	0 4 1 24 2.47 3.6	1 4 1 32 46. 50. 69.	0 1 3 11 8% 0%	2 2 4	0 1 2 12	0 2 1 1	0 0 0	0 1 0 7	11 9 25 200 Deadhal Rebound
10 15 25 30 2 5 30 2 5 5 0 1 5 5 5 5 5 5 5 5 5 5 5 5 5 5 5 5	Trance, Dalen Gibson, Duane Frederking, Kosh Team Toals Gibson, Ball, 22, 22, 50 Gibson, Ball, 22, 22, 50 Gibson, 23, 23, 50 Gibson, 24, 25, 50 Gi	21 21 lett Non	1-1 1-2 1-2 22-47 d half: 10- d half: 10- d half: 10- d half: 10- r. 2. 2nd T 27	0-0 0-0 0-0 24 41.7? 3 66.7? 12 83.3? otal 59	0-0 0-0 2-5 16-23 6 Ga	1 1 0 8 mc: 2 mc:	0 0 4 1 24 2.47 3.6 6.23 Point VALL	1 1 4 1 32 46 50 69	0 1 3 11 8% 6% 6%	2 2 4 63 01 T/	0 1 2 12	0 2 1 1 16 2ad Chance 5	0 0 0 1	0 1 0 7 7	11 9 25 200 Deadhal keboard 3
10 15 25 30 2 5 30 2 5 5 0 1 5 5 5 5 5 5 5 5 5 5 5 5 5 5 5 5	Trance, Dalen Gibson, Duane Frederking, Noah Team Totals Röx ise Inlife 12.23 S22% Röx ise Inlife 13.33 Röx ise Inlife 13.55% sile Ton Fades, Rek Rushill, K.B. Bur- niel fullet Uppanies-None. Fransvelles Jakers V43	21 21 lett Non	1-1 1-2 1-2 22-47 d half: 10- d half: 10- d half: 10- d half: 10- r. 2. 2nd T 27	0-0 0-0 0-0 3-6 24 41.?? 3 66.?? 12 83.3?	0-0 0-0 2-5 16-23 6 Ga	1 1 0 8 mc: 2 mc:	0 0 4 1 24 2.47 3.6 6.23	1 1 4 1 32 46 50 69	0 1 3 11 8% 0% 6%	2 2 4 63	0 1 2 12	0 2 1 1 16 2nd Chance	0 0 0 1	0 1 0 7 7	11 9 25 200 Deadhal kebound 3

Game #24 Wednesday, Jan. 31, 2018 Valpo 69, Indiana State 63

Official Basketball Box Score -- Game Totals -- Final Statistics

Indiana State vs Valparaiso 01-31-18 7:00 p.m. at Valparaiso, Ind. (ARC) Indiana State 63 • 10-13 (5-6 MVC) ## Player 35 Thomas, Devin 34 Murphy, Brandom 35 Okurphy, Brandom 40 Barnes, Jordan 40 Sout, Brenton 5 Davis, Oydar 60 Keys, Tyreke 15 Deady, Matt 40 Rickman, Emondre Totals Totals 3-Pi FG-FGA FG-FGA FT-FTA Off Def Tot A TO Blk 0-2 4-7 5-5 5-7 2-2 2-8 8-16 2-5 3-4 0-0 0-1 1-7 0-1 3-3 2-3 0-0 0-0 2-8 0-1 1-1 0-0 0-0 0-2 2 4 4 3 0 15 22 33 23 30 5 0-0 0-0 0-0 0-0 0-1 0-1 0-1 4 24 15 15 14 1 0-0 0-0 200 FG % 1st Half: 10-23 43.5% 3FG % 1st Half: 1-4 25.0% FT % 1st Half: 9-13 69.2% 2nd half: 13-27 48.1% Game: 23-50 46.0% 2nd half: 2-8 25.0% Game: 3-12 25.0% 2nd half: 5-10 50.0% Game: 14-23 60.9% Deadball Rebounds Valparaiso 69 • 12-12 (3-8 MVC)

			Total	3-Ptr		Ro	boun	ds							
aa	Player		FG-FGA	FG-FGA	FT-FTA	Off	Def	Tot	PF	TP	Α	TO	Blk	Stl	Min
23	McMillan, Mileek	f	0-0	0-0	0-0	- 0	- 0	- 0	- 0	- 0	- 0	1	0	- 0	- 4
21	Smits, Derrik	с	3-6	0-0	1-2	- 4	2	6	2	7	- 0	3	3	- 0	22
(2	Walker, Tevonn	g	4-8	0-3	6-10	- 0	3	3	2	14	2	2	0	- 4	- 30
03	Joseph, Max	g	1-6	0-1	0-2	- 0	3	3	- 4	2	2	2	0	- 4	27
04	Evelyn, Bakari	g	6-12	3-7	5-6	- 0	2	2	3	20	2	- 0	0	1	32
01	Bradford, Micah		4-7	0-1	1-2	0	2	2	2	9	- 0	2	0	2	19
(6	Golder, Markus		2-4	1-1	4-4	1	- 4	5	2	- 9	- 0	2	0	1	27
12	Linssen, Marten		0-1	0-0	2-2	0	1	1	2	2	- 0	- 0	0	- 0	2
14	Sorolla, Jaume		0.0	0-0	1-2	- 0	5	5	3	1	1	- 0	0	- 0	16
33	Kiser, John		1-4	1-3	2-2	2	1	3	2	5	- 0	1	0	1	21
	Team					- 0	1	1				1			
	Totals		21-48	5-16	22-32	7	24	31	22	69	7	14	3	13	200
	FG % 1st Half: 11-22 50.0%	2	nd half: 10-	26 38.59	6 Ga	ne 2	21-48	43	.8%						Deadba
3	SFG % 1st Half: 2-6 33.3%		nd half: 3-				5-16		.3%					1	Rebourse
	FT%1stHalf: 10-14 71.4%	2	nd half: 12-	18 66.75	6 Ga	nc 2	2-32	68	.8%						3

3-10 Officials: Kelly Self, Paul Janssen, Antinio Petty Technical fouls: Indiana State-None. Valparaiso-None. Attendance: 2228

Score by periods
 1st
 2nd
 Total

 30
 33
 63

 34
 35
 69

Last FG - INS 2nd-00:37, VALPO 2nd-00:06. Largest lead - INS by 6 1st-1720, VALPO by 9 1st-01:48. INS led for 16/23, VALPO led for 2007 *Communication* 4

Game #27 Sunday, Feb. 11, 2018 Valpo 74, Illinois State 58

Points INS VALPO

In Oif 2nd Fast Paint T/O Chance Break Bench 28 13 10 9 12 26 14 1 12 26

Score tied - 5 times.

Official Basketball Box Score -- Game Totals -- Final Statistics ois State vs Valparais

			Total	3-Ptr		Re	bound	łs							
ππ	Player		FG-FGA	FG-FGA	FT-FTA	Off	Def	Tot	PF	TP	Α	то	Blk	Stl	Min
52	Yarbrough, Milik	f	4-13	0-4	2-2	2	8	10	0	10	5	5	0	0	31
04	Ndiaye, Daouda	с	2-4	0-0	2-5	1	1	2	4	6	0	2	1	- 0	18
(6	Hein, Matt	g	1-5	1-5	0-0	1	1	2	3	- 3	- 1	2	0	- 1	24
23	Tinsley, William	g	5-10	3-8	0-0	- 0	6	6	2	13	0	3	2	3	35
25	Williams, Madison	g	3-6	2-4	0-0	- 0	3	3	2	8	4	2	1	- 3	29
00	Gassman, Isaac		1-4	0-2	0-0	1	0	- 1	2	2	0	- 1	0	- 0	14
01	Clarance, Elijah		3-9	0-2	2-2	- 0	- 3	3	2	8	- 3	- 3	0	- 1	25
30	Litwiller, Luke		0-0	0-0	0-0	0	0	0	0	0	0	0	0	- 0	2
32	Bruninga, Taylor		3-7	2-5	0-0	- 0	1	1	2	8	1	- 0	0	1	22
	Team					2	2	4							
	Totals		22-58	8-30	6-9	7	25	32	17	58	14	18	4	9	200

Valparaiso 74 • 13-14 (4-10 MVC)

			Total	3-Ptr		Rc	boun	ds							
ππ	Player		FG-FGA	FG-FGA	FT-FTA	Off	Def	Tot	PF	TP	Α	TO	Blk	Stl	Min
23	McMillan, Mileek	f	0-0	0-0	0-0	- 0	- 0	0	2	0	0	1	0	0	2
21	Smits, Derrik	с	1-3	0-0	3-3	1	- 1	2	0	5	0	2	1	- 0	13
02	Walker, Tevonn	g	6-15	1-6	1-2	2	4	6	0	14	5	2	0	- 3	37
03	Joseph, Max	g	5-8	2-2	0-0	1	4	5	1	12	5	0	0	3	- 30
04	Evelyn, Bakari	g	7-13	4-7	4-4	- 0	- 1	- 1	0	22	3	4	0	- 1	35
00	Hazen, Parker		0-0	0-0	0-0	0	0	0	0	- 0	0	0	0	- 0	2
01	Bradford, Micah		0-3	0-1	2-2	0	- 0	- 0	1	2	2	- 1	0	2	16
(6	Golder, Markus		7-10	1-3	1-3	0	4	- 4	2	16	1	3	0	0	27
14	Sorolla, Jaume		0-1	0-0	0-1	0	- 1	1	2	- 0	- 0	- 1	1	- 0	8
33	Kiser, John		1-2	1-1	0-0	0	9	9	2	3	2	- 0	2	- 1	- 30
	Team					2	6	8				1			
	Totals		27-55	9-20	11-15	6	30	36	10	74	18	15	4	10	200
	FG % 1st Half: 13-26 50.0%	20	d half: 14-	29 48.39	6 Ge	me d	7-55	49	1%						Deathall
	FG % 1st Half: 4-10 40.0%		id half: 5-				9-20		0%						Rebounds
	FT % 1st Half: 7-7 100.0%	24	ad half: 4	8 50.09	6 Ga	me: 1	1-15	73	3%						1
0.00	ials: Mike Stuart, Gerry Pollard, Bo B														
	nical fouls: Illinois State-None. Valpa														
	idance: 3330														
_				_											
	te by periods	1st		otal			Point		In Print	0 T/		2nd Chance	Fi	ist cak	Bench
	sis State	35		58			ILS		26	1		7	1		18
Valg	seraiso	37	37	74			VAL	PO	30	21)	7	8	8	21
Last	G - ILS 2nd-00-32, VALPO 2nd-00-59.								0	ore tied	- 5 tim	~			
	st lead - ILS by 5 1st-15:16, VALPO by 1	8 2nd-00:	59.						L	ad char	ged - S	times.			

Game #25 Saturday, Feb. 3, 2018 Southern Illinois 65, Valpo 59

Official Basketball Box Score – Game Totals – Final Statistics Valparaiso vs Southern Illinois 2/3/18 7:00 PM at Carbondale, IL Valparaiso 59 • 12-13, (3-9) 3-Pt FG-FGA FG-FGA FT-FTA Off Def Tot PF 23 McMillan, Mileek 23 McMillan, Mileex 21 Smits, Derrik 22 Walker, Tevonn 23 Joseph, Max 24 Evelyn, Bakari 25 Golder, Markus 0-0 0-0 0-0 3-3 0-0 0 0 0 1-4 0 0 0 0 0 37 0 2 27 0 0 36 0 1 31 3-6 0-0 1-1 0-0 0-0 0-0 0-0 6-12 2-6 5-14 5-9 0-0 3-3 0-2 1-3 0-1 2-8 3-5 0-0 0-0 0-0 0-2 Golder, Markus Linssen, Marter Sorolla, Jaume Kiser, John 0 0 2 2 0 0 0 6 0 2 0 1 0 4 Team Totals 24-49 4 200 6-19 5-11 FG % 1st Half: 13-23 56.5% 3FG % 1st Half: 3-8 37.5% FT % 1st Half: 2-3 66.7% 2nd half: 11-26 42.3% 2nd half: 3-11 27.3% 2nd half: 3-8 37.5% Game: 24-49 49.0% Game: 6-19 31.6% Game: 5-11 45.5% Southern Illinois 65 • 16-9, (8-4) 3-Pt FG-FGA FG-FGA FT-FTA Off Def Tot PF ## Player A TO Blk Pippen,Kavion Bartley,Marcus 9-11 3-8 3-5 1 5 6 0-0 0 1 1 1 1 1 1 4 29 7 2 1 0 0 31 0-0 1-3



Game #28 Wednesday, Feb. 14, 2018 Loyola 80, Valpo 71

Official Basketball Box Score -- Game Totals -- Final Statistics Valparaiso vs Loyola Chicago 02/14/18 7:00 p.m. at Gentile Arena - Chicago, Ill.

Val	paraiso 71 • 13-15 (4	-11 MV	C)													
				Total	3-Ptr		Rel	oun	łs							
##	Player			FG-FGA	FG-FGA	FT-FTA	Off	Def	Tot	PF	TP	Α	TO	Blk	Stl	Min
23	McMillan, Mileek		f	2-4	0-2	3-3	0	2	2	0	7	0	1	0	- 0	9
21	Smits, Derrik		с	1-4	0-0	0-0	0	3	3	1	2	1	1	1	0	13
(2	Walker, Teyonn		g	5-15	2-6	6-8	0	3	3	2	18	5	0	0	1	39
03	Joseph, Max		8	2-3	0-1	2-2	1	1	2	0	6	2	2	0	1	18
04	Evelyn, Bakari		g	4-12	1-3	2-2	1	3	- 4	4	11	3	4	0	1	35
01	Bradford, Micah			0-1	0-0	0-0	1	0	1	0	0	1	0	0	0	6
(6	Golder, Markus			3-8	2-4	4-4	0	2	2	2	12	0	2	0	- 0	29
14	Sorolla, Jaume			6-7	0-0	0-0	2	3	5	5	12	0	0	3	0	25
33	Kiser, John			1-1	0-0	1-1	4	4	8	2	3	2	0	1	0	26
	Team						3	1	4				2			
_	Totals			24-55	5-16	18-20	12	22	34	16	71	14	12	5	3	200
	FG % 1st Half: 6-24						· .									
	FG % 1st Half: 6-24 FG % 1st Half: 2-8	25.0% 25.0%		d half: 18- d half: 3-				4-55 -16		6% 3%						Deadball Rebounds
	FT % 1st Half: 7-9	77.8%		d half: 11-	11 100.02		mc: 13			0%						1
Lo	ola Chicago 80 • 22	-5 (12-3	MVC													
				Total	3-Ptr			oun								
ππ	Player				FG-FGA					PF	TP		TO	Blk	Stl	Min
00	Ingram, Donte		f	4-10	0-4	8-8	1	5	6	3	16	4	1	0	2	30
25	Krutwig, Cameron		f	8-12	0-0	2-4	4	3	7	2	18	0	1	0	- 0	26
(6	Townes, Marques		g	4-8	1-1	1-1	0	1	1	3	10	1	1	0	- 0	29
13	Custer, Clayton		g	8-11	2-3	2-2	0	1	1	1	20	3	1	0	- 1	37
14	Richardson, Ben		g	1-2	1-1	1-2	- 0	7	7	2	- 4	3	1	1	- 1	32
01	Williamson, Lucas			1-2	1-2	0-0	0	0	- 0	3	3	2	- 0	1	- 1	19
04	Skokna, Bruno			0-2	0-2	0-0	0	0	0	0	- 0	1	0	- 0	- 0	8
10	Avery, Adarius			0-0	0-0	1-2	0	2	2	0	1	0	0	0	- 0	5
24	Jackson, Aundre			4-9	0-2	0-0	2	1	3	2	8	0	- 0	0	- 0	14
31	Boehm, Dylan			0-0	0-0	0-0	0	0	- 0	0	- 0	0	- 0	0	- 0	0+
32	Shanks, Carson			0-0	0-0	0-0	0	0	0	0	- 0	0	0	- 0	- 0	0+
44	DiNardi, Nick			0-0	0-0	0-0	0	0	0	0	0	0	0	0	0	0+
	Team						0	0	0				1			
	Totals			30-56	5-15	15-19	7	20	27	16	80	14	6	2	5	200
	FG % 1st Half: 13-28	46.4%	2.	d half: 17-	28 60.73		mc 3			6%						Deadball
	FG % 1st Half: 13-28 FG % 1st Half: 2-8	46.4%		d half: 1/- d half: 3-				-15		6% 3%						Deadball Rebounds
	FT % 1st Half: 0-0	0.0%		d half: 15-	19 78.95		mc: 1.			9%						1
05	ials: Paul Janssen, Randy H		Dealer													
	nical fouls: Valparaiso-Evel				or.											
	idance: 2091															
0																
	e by periods		1st		otal			Points		In Paint	0 T/		2nd Chance	Fi Br		Bench
	araiso		21		71			VALE		38	2		11			27
Lop	ola Chicago		28	52	80			LUC		38	12		7	-	2	12
Last	G - VALPO 2nd-00:31, LUC	2~4.(0-12								ç	ore tied	. 6 im				
Large	st lead - VALPO by 2 1st-11:1	1, LUC by	11 2nd-00	E39.							rad char					
VAL	PO led for 00:25. LUC led for	34:49. Garr	e was tie	d for 04:46.												



Men's Basketball Game Notes

Contact: AARON LEAVITT Aaron.Leavitt@valpo.edu

Office: 219.464.6953 Cell: 219.476.6680 www.valpoathletics.com Valpo Sports Media Relations Athletics-Recreation Center 1009 Union Street Valparaiso IN 46383

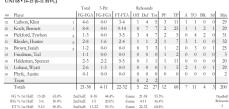
Game #29 Saturday, Feb. 17, 2018 Valpo 77, Bradley 64

Official Basketball Box Score -- Game Totals -- Final Statistics Bradley vs Valparaiso 02/17/18 8:00 p.m. at Valparaiso, Ind. (ARC)

laver		Total												
			3-Ptr			bouni								
19.1		FG-FGA		FT-FTA				PF	TP	A	TO	Blk	Stl	Mir
homas, Donte	f	8-18	1-2	2-2	-4	1	5	2	19	1	0	0	- 0	28
ar, Koch	с	0-2	0-0	0-0	- 0	- 0	- 0	4	- 0	1	- 0	0	- 0	10
rown, Darrell	5	4-9	2-4	6-6	- 0	3	3	1	16	5	- 4	0	- 0	- 34
autier-Ogunleye, D.	5	2-5	0-0	5-7	1	2	3	3	9	- 3	- 0	0	1	- 29
lodgson, Jayden	5	0-0	0-0	0-0	- 0					1	- 0	0		- 29
undy, Luqman		0-1	0-1	0-0	0	1			- 0	- 0	- 0	0		- 10
hilds, Elijah		5.9	0-0	4-8	3	- 0	- 3	2	14	- 0	1	1	- 0	- 19
an Bree, Luuk		1-4	1-4	0-1	0			1	- 3	1	1	1		18
tipanovich, Ryan		0-0	0-0	0-0				1	- 0	1		- 0		- 2
lennell, Nate		1-8	1-5	0-0	1	2	3	- 4	- 3	2	1	0	- 0	20
arker, Callum		0-0	0-0	0-1	0	0	- 0	0	- 0	- 0	- 0	0	- 0	1
eam					1	2	3							
otals	_	21-56	5-16	17-25	10	14	24	21	64	15	7	2	4	200
% Let Halfi 11 77 40 7%	2	d hafe 10	70 24.59	. C.		1.54	17	S14						Deadhs
% 1st Half: 1-6 16.7%														Reboun
% 1st Half: 8-11 72.7%	21	ad half: 9-	14 64.33	6 Ga	me: 1	7-25	68	0%						3,1
		Total	3-Ptr				· .	DC.	ml		200	-	~1	10
														Mir
														1
	c													16
	5													37
	5													- 30
	5													38
														1
														11
														27
orolla, Jaume		2-3	0-0	4-4	- 0			4		1	1			23
äser, John		0-0	0-0	2-2	- 0	1	1	1	2	- 0	- 0	0	0	10
					1	- 4	5				2			
eam			<u> </u>						_				_	
eam otals		23-40	6-14	25-28	2	30	32	22	77	17	16	6	4	200
		sd half: 17			2	30 3-40			77	17		6		200 Deadha
otals	21		-23 73.95 -8 75.05	6 Ga 6 Ga	2 mc: 2 mc: 6		32	5% 9%	77	17		6		
		دامولی می ایرانی و سازی Langman hids, Elighin n nibds, Elighin n nibds, Elighin n nertell, Nate n varker, Callum n varker, Callum n varker, Callum n varker, Tallum n varker, Marker n azen, Parker n azen, Parker n older, Markus n	ماروس آبراندان و 0.0 الماري الموسس المرابي الماري الماري الماري الماري الماري الماري الماري الماري الماري الماري الماري الماري الماري الماري الماري الماري الماري الماري الماري الماري الماري الماري الماري الماري الماري الماري الماري الماري الماري الماري الماري الماري الماري الماري الماري الماري الماري الماري الماري الماري الماري الماري الماري الماري الماري الماري الماري <td>مارومی آبوانی و 0.0 0.0 mini, Langma 0.1 0.1 hids, Fight 5.9 0.0 hids, Fight 1.4 1.4 ipmovick, Ryan 0.0 0.0 andred, Galam 0.0 0.0 onth 1.8 1.8 visit and 11.2 0.7% Sadual 1.84 visit and 11.2 0.3 1.2 1.2 min, Darmi c 2.8 3.12 1.2 min, Darmi c 2.4 0.3 1.2 min, Darmi c 2.4 0.3 1.2 min, Darmi c</td> <td>ologon, Jynden 0 0.0 0.0 0.0 may, Langman 0 0.0 0.0 0.0 hidd, Fighh 5.9 0.0 4.8 nibd, Fighh 5.9 0.0 4.8 nibd, Fighh 5.9 0.0 4.8 nibd, Fighh 1.4 0.1 1.4 nibd, Fighh 0.0 0.0 0.0 nibd, Fighh 1.8 0.0 0.0 nibd, Fighh 21.56 5.16 1.725 Stellati 1.2 24.56 5.16 1.725 Stellati 1.6 1.725 24.8% Gr Gr Stellati 1.6 1.725 24.8% Gr Gr Stellati 1.6 1.725 24.8% Gr Gr Gr nibr Trait 5.71 20.71 4.4 9.7 Gr stellati 1.6 1.6 1.6 1.6 1.6 Gr stelatit</td> <td>oldgend junch c 0.0 <</td> <td>$\begin{array}{cccccccccccccccccccccccccccccccccccc$</td> <td>$\begin{array}{cccccccccccccccccccccccccccccccccccc$</td> <td>$\begin{array}{cccccccccccccccccccccccccccccccccccc$</td> <td>$\begin{array}{cccccccccccccccccccccccccccccccccccc$</td> <td>$\begin{array}{c c c c c c c c c c c c c c c c c c c$</td> <td>$\begin{array}{cccccccccccccccccccccccccccccccccccc$</td> <td>$\begin{array}{cccccccccccccccccccccccccccccccccccc$</td> <td>$\begin{array}{cccccccccccccccccccccccccccccccccccc$</td>	مارومی آبوانی و 0.0 0.0 mini, Langma 0.1 0.1 hids, Fight 5.9 0.0 hids, Fight 1.4 1.4 ipmovick, Ryan 0.0 0.0 andred, Galam 0.0 0.0 onth 1.8 1.8 visit and 11.2 0.7% Sadual 1.84 visit and 11.2 0.3 1.2 1.2 min, Darmi c 2.8 3.12 1.2 min, Darmi c 2.4 0.3 1.2 min, Darmi c 2.4 0.3 1.2 min, Darmi c	ologon, Jynden 0 0.0 0.0 0.0 may, Langman 0 0.0 0.0 0.0 hidd, Fighh 5.9 0.0 4.8 nibd, Fighh 5.9 0.0 4.8 nibd, Fighh 5.9 0.0 4.8 nibd, Fighh 1.4 0.1 1.4 nibd, Fighh 0.0 0.0 0.0 nibd, Fighh 1.8 0.0 0.0 nibd, Fighh 21.56 5.16 1.725 Stellati 1.2 24.56 5.16 1.725 Stellati 1.6 1.725 24.8% Gr Gr Stellati 1.6 1.725 24.8% Gr Gr Stellati 1.6 1.725 24.8% Gr Gr Gr nibr Trait 5.71 20.71 4.4 9.7 Gr stellati 1.6 1.6 1.6 1.6 1.6 Gr stelatit	oldgend junch c 0.0 <	$\begin{array}{cccccccccccccccccccccccccccccccccccc$	$\begin{array}{cccccccccccccccccccccccccccccccccccc$	$ \begin{array}{cccccccccccccccccccccccccccccccccccc$	$\begin{array}{cccccccccccccccccccccccccccccccccccc$	$ \begin{array}{c c c c c c c c c c c c c c c c c c c $	$ \begin{array}{cccccccccccccccccccccccccccccccccccc$	$ \begin{array}{cccccccccccccccccccccccccccccccccccc$	$ \begin{array}{cccccccccccccccccccccccccccccccccccc$

Game #30 Tuesday, Feb. 20, 2018 **UNI 68, Valpo 63**

Official Basketball Box Score – Game Totals -- Final Statistics UNI vs Valparaiso 02/20/18 8:00 p.m. at Valparaiso, Ind. (ARC) UNI 68 • 14-15 (6-11 MVC) 3.Pr



Valparaiso 63 • 14-16 (5-12 MVC) Total 3-Ptr Rebounds Lisc. FGA LFG.FGA FT.FTA Off Def Tot PF TP A TO Bik Sd Mir

ππ	Player		FG-FGA	FG-FGA	FT-FTA	Off	Def	Tot	PF	TP	- A	TO	Blk	Stl	Min
23	McMillan, Mileek	f	2-5	2-5	0-0	1	2	3	3	6	0	1	0	0	13
21	Smits, Derrik	с	0-1	0-0	0-0	0	1	1	4	0	0	- 0	0	- 0	12
((2	Walker, Tevonn	g	4-11	1-2	4-4	2	2	4	3	13	- 0	2	0	- 1	36
03	Joseph, Max	g	2-4	0-0	1-3	2	2	- 4	3	5	1	- 0	0	- 1	30
04	Evelyn, Bakari	g	7-14	3-7	2-3	0	2	2	3	19	- 0	3	0	2	38
00	Hazen, Parker		0-0	0-0	0-0	0	1	1	1	0	0	2	0	- 0	2
01	Bradford, Micah		2-3	1-2	0-0	0	1	1	1	5	1	2	0	2	14
(6	Golder, Markus		6-9	2-3	0-1	0	5	5	0	14	3	- 0	1	- 0	28
14	Sorolla, Jaume		0-2	0-0	1-2	1	2	3	5	1	- 0	2	1	- 1	15
33	Kiser, John		0-1	0-0	0-0	1	0	- 1	5	- 0	2	0	0	- 0	12
	Team					1	1	2							
_	Totals		23-50	9-19	8-13	8	19	27	28	63	7	12	2	7	200
	FG % 1st Half: 13-21 61.9% #G % 1st Half: 5.8 62.5%		nd half: 10- nd half: 4.			me: 2	3-50		0% 4%						Deadball Rebounds

Score tied - 1 time. Lead changed - 0 times.

3FG % 1st Half: 5-8 62.5% 2nd half: 4-11 36.4% Game: 9-19 47.4% FT % 1st Half: 3-5 60.0% 2nd half: 5-8 62.5% Game: 8-13 61.5% Officials: Tom Eades, Kelly Self, Bert Smith Technical fouls: UNI-None. Valparaiso-None Attendance: 2071 In Off 2nd Fast Points Paint T/O Chance Break Bench UNI 32 14 7 0 18 VALPO 22 6 10 4 20 38 30 68 34 29 63

Last FG - UNI 2nd-00-47, VALPO 2nd-00:06. Largest lead - UNI by 10 1st-09:05, VALPO None. UNI led for 38:32, VALPO led for 00:00. Game was tied for 01:28.

Game #31 Saturday, Feb. 24, 2018 Valpo 69, Drake 64

Official Basketball Box Score – Game Totals – Final Statistics Valparaiso vs Drake 02/24/18 2:07 p.m. at Des Moines, Iowa (Knapp Center)

Valuariso 30 30 69 Points Paint T/O Chance Bn				Total	3-Ptr		Reb	ound	k.							
a: Sins. Derrek (10.14) (00. 22. 3 5 6 1 22. 0 1 a: Walker, Toron (1 1.2 1.2 1.2 1.2 1.1 1.2 1.1 1.2 1.1 1.2 1.1 1.2 1.1 1.2 1.1 1.2 2.2 3 5 3 6 9 2.8 1.1 1.0 1.0 1.0 1.1 1.0 1.0 1.0 1.0 1.0 1.0 1.0 1.0 1.0 1.0 0.1 1.0 0.0 2.2 2.0 1.0 1.0 0.0 1.0 0.0 1.0 0.0 1.0 0.0 1.0 0.0 0.0 0.0 0.0 0.0 0.0 0.0 0.0 0.0 0.0 0.0 0.0 0.0 1.0 0.0 0.0 0.0 0.0 0.0 0.0 0.0 0.0 0.0 0.0 0.0 0.0 0.0 0.0		Player		FG-FGA	FG-FGA	FT-FTA	Off	Def	Tot	PF	TP	Α	TO	Blk	Stl	Mir
a: Miler, Tervon e 4-12 1.2 2.2 3 6 9 2 11 1 2 0 a: Dorsph, Maari a 2.0 0.4 4 2 0 4 4 2 0 4 4 2 0 4 4 2 0 4 4 2 0 4 10 0 0 2 2 1 1 2 6 4 2 0 2 1 1 2 0 0 2 2 0 0 0 2 1 0	23	McMillan, Mileek	f	0-0	0-0	0-0	0	2	2	0	0	0	1	1	0	-
a) a) b)	21	Smits, Derrik	с	10-14	0-0	2-2	3	3	6	1	22	- 0	1	1	0	2
in Sinchi, Balari, i 20 0.4 5.2 0 1 1 2 6 4 2 0 Boddied, Markas 6.0 1.2 2.0 1 1 2 6 4.2 0 Sonoli, June 2.0 0.0 0.2 2.3 0.0 0.2 2.0 0.0 0.2 0.0	12	Walker, Tevonn	8	4-12	1-2	2-2	3	6	9	2	11	1	2	0	0	- 3
B Definition 25 1.2 0.0 0 2 2 3 5 3 2 0 Golder, March 6 1-2 0.0 0 2 7 9 1 0 0 0 1 0 1 0 0 0 1 0 0 0 0 1 0 0 0 0 1 0 0 0 0 0 0 0 0 0 0 <	15	Joseph, Max	8	2-6	0-1	4-5	0	4	- 4		8	1	1	0	- 1	2
a Goldz, Markas 6-10 1.2 0-0 2 7 9 4 53 0 0 2 0 0 0 2 0 <td>4</td> <td>Evelyn, Bakari</td> <td></td> <td>2-9</td> <td>0-4</td> <td>2-2</td> <td>0</td> <td></td> <td></td> <td></td> <td></td> <td>4</td> <td></td> <td>0</td> <td>- 0</td> <td>- 3</td>	4	Evelyn, Bakari		2-9	0-4	2-2	0					4		0	- 0	- 3
Large 24 0.0 0.0 5 4 7 3 4 0 1 0 Totals Skeer, John 0 0 0 2 2 0 0 0 1 0 0 0 1 0 0 0 1 0 0 0 1 0 0 0 1 0 0 0 1 0 0 0 1 0 0 0 1 0 0 0 1 0 0 0 1 0 0 0 1 0 0 0 1 0 </td <td>10</td> <td>Bradford, Micah</td> <td></td> <td>2-5</td> <td>1-2</td> <td>0-0</td> <td>0</td> <td></td> <td></td> <td>3</td> <td></td> <td>3</td> <td>2</td> <td>0</td> <td>2</td> <td>2</td>	10	Bradford, Micah		2-5	1-2	0-0	0			3		3	2	0	2	2
10 Kice, I chan 0.0 0.0 0.0 0.1 1 1 0.0 0.0 0.1 1 0.0 0.0 0.1 1 1 0.0 0.0 0.0 0.0 0.1 1 1 0.0 0.0 0.1 1 1 0.0 0.1 1 1 0.0 0.0 1 1 0.0 0.0 1 1 0.0 0.0 1 1 0.0 0.0 1 1 0.0 1 0.0 1 1 0.0 0.0 1 0.0 0.	15			6-10	1-2	0-0				4		0		0	- 1	2
Team 0 0 1 0 1 0 0 1 0 0 1 0 0 1 0 1 0 1 1 0 1 1 0 1 <td>14</td> <td></td> <td></td> <td>2-4</td> <td>0-0</td> <td>0-0</td> <td></td> <td></td> <td></td> <td>3</td> <td>- 4</td> <td>0</td> <td>1</td> <td>0</td> <td>- 0</td> <td>1</td>	14			2-4	0-0	0-0				3	- 4	0	1	0	- 0	1
Totals 28.60 3.11 10.11 11 24 317 60 9 12 3 FG N, 1148 1.53 4.53% Came 50.6 4.7% 50.6 4.7% 50.6 4.7% 50.6 4.7% 50.6 4.7% 50.6 4.7% 50.6 4.7% 50.6 4.7% 50.6 4.7% 50.6 4.7% 50.6 4.7% 50.6 4.7% 50.6 4.7% 50.6 4.7% 50.6 4.7% 50.6 4.7% 50.6 4.7% 50.6 4.7% 50.6 50.6 50.7% 50.6	33	Kiser, John		0-0	0-0	0-0	0	2	2	0	- 0	- 0	- 0	- 1	- 0	
If Co. 14 Hall 15.2 45.5 Jachaeli 15.3 45.3 Co. Lo. Lo. <thlo.< th=""> Lo. Lo.</thlo.<>		Team					0	1								
No.5 No.5 No.5 No.6 No.6 No.7 No.7 No.6 No.7 No.6 No.7 No.6 No.7 No.7 <th< td=""><td></td><td>Totals</td><td></td><td>28-60</td><td>3-11</td><td>10-11</td><td>11</td><td>32</td><td>43</td><td>17</td><td>69</td><td>9</td><td>12</td><td>3</td><td>4</td><td>20</td></th<>		Totals		28-60	3-11	10-11	11	32	43	17	69	9	12	3	4	20
Strip Stripting 24 33.5 Abulati 15 20.0 Came 11 27.5 Preservation of the strip strip stripting The stripting 100 0.0 0.0 100 0.0 <td></td> <td>FG % for Half 13.27 48.1%</td> <td>2</td> <td>d balf 15</td> <td>33 45.59</td> <td>6 Ge</td> <td>mr 25</td> <td>60</td> <td>46</td> <td>7%</td> <td></td> <td></td> <td></td> <td></td> <td></td> <td>Deadl</td>		FG % for Half 13.27 48.1%	2	d balf 15	33 45.59	6 Ge	mr 25	60	46	7%						Deadl
Brack 64 • 16-15 (0-8 MVC) Total 3 · Pr Reburstion 9 Bracer 10-13 0-10 0-2 2 1 0 3 8 McGran, Nick 1-13 0-1 0-0 2 2 1 0 3 4 McMarey, De Anne 3-9 1-4 3-5 5 0 2 2 1 0 3 4 McMarey, De Anne 3-9 1-4 3-5 0																lebou
Total Jbr Robust # MG(m), No.k 1 13 04 040 2 2 4 1 2 0 # MG(m), No.k i 1.13 04 040 2 2 4 1 2 1 0 3 # Mercer, CL i 2.4 0.0 4.4 5 0 7 2 10 1 0 3 # Modury, Dr Anne i 2.4 2.4 1 2 1 0 3 i 1 1 0 3 2 1 0 3 2 1 0 1 0 0 0 0 0 0 1 1 0		FT % 1st Half: 2-2 100.0%	21	ad half: 8	9 88.95	6 Gar	me: 10	-11	90.	9%						0
Total Jbr Robust # MG(m), No.k 1 13 04 040 2 2 4 1 2 0 # MG(m), No.k i 1.13 04 040 2 2 4 1 2 1 0 3 # Mercer, CL i 2.4 0.0 4.4 5 0 7 2 10 1 0 3 # Modury, Dr Anne i 2.4 2.4 1 2 1 0 3 i 1 1 0 3 2 1 0 3 2 1 0 1 0 0 0 0 0 0 1 1 0	Dra	ke 64 • 16-15 (10-8 MVC)														
$ \begin{array}{ c $				Total	3.Ptr		Rel	ound	k							
a McGrine, Nick (11-13) 0-1 0-0 2 2 4 1 2 1 0 3 Briters, CJ (2 4 0 0 4 4 1 0 5 5 0 8 2 1 0 3 a McMarry, Dr'Ante (3-9 14 0 0 4 4 1 5 5 0 7 7 2 2 10 4 1 0 2 Trimmer, Re'Ante (3-9 14 1 5 7 7 7 0 2 10 4 1 0 0 5 arrows, Re'Ante (3-9 14 1 5 7 7 7 0 2 1 2 2 1 2 1 1 2 1 0 3 a Gabby, Jan (1 1 1 1 1 1 1 1 1 1 1 1 1 1 1 1 1 1		Diama				ET ETA				DC	TD		то	DII.	Stl	M
m <td>_</td> <td></td> <td>0</td> <td>2</td>	_														0	2
$ \begin{array}{c c c c c c c c c c c c c c c c c c c $															1	3
2 Timese, Read 6 8-12 5.7 7.9 0 2 2 2 2 18 1 0						3.5									0	3
$\begin{array}{c c c c c c c c c c c c c c c c c c c $				8-12	5-7							1	2	0	2	3
$ \begin{array}{c} \mbox{Gabs}_{1} \mbox{Gradum} & 0.1 & 0.1 & 0.0 & 0 & 0 & 0 & 0 & 0 & 0 & 0 & 0 &$	1			2-5	2-4	2-2	1	2		4	8	2	0	0	1	3
$ \begin{array}{c c c c c c c c c c c c c c c c c c c $				0-1	0-1		0	0		0		0	1	0	0	
$\begin{array}{c c c c c c c c c c c c c c c c c c c $				1-5	1-4	1-2	1	0	1	1	4	0	0	0	0	1
Transmission Image: Constraint of the state														0	1	
Totals 19-56 9-22 17-22 8 22 50 11 64 13 7 3 FG % total als 52 31.0% Malket 147 31.0% State 50.0% 50		Thomas, Noah		0-1	0-0	0-0	0	2	2	0	- 0	- 1	1			
ICG is litelial 53, 11.05 Schediel 18.27 71.07 Case: 59.40 53.95 ICG is litelial 53 31.55 Schediel 54.13 62.75 Case: 52.42 65.75 ICG is litelial 54.03 90.07 Schediel 54.22 62.75 Game: 17.22 77.35 Orient ICG is litelial 54.03 90.07 Schediel 54.22 62.75 Game: 17.22 77.35 Orient ICG is Vippenschware Schedie 17.07 Schediel 54.22 62.75 Game: 17.22 77.35 Weith Yuppenschware Schedie 17.07 Schedie 17.02 Schediel 54.22 77.35 Weith Yuppenschware Schedie 17.04 France France Schediel 54.22 77.35 Weith Yuppenschware Schedie 17.04 France Franc	4														0	1
31G % Intellië 33 333 % Juliki 6.13 46.2% Game 352 40.% PTS % Intellië 30 90.% Juliki 8.12 6.6% Game 17.22 77.3% Bicale K.B. Bucker, Jr, Ervin Wilson, Jeff Campbel 6.0% Juliki 8.1 6.0% Juliki 7.0% Juliki J	4	Schlatter, Casey					3	1	4				0		0	1
31G % In Hall: 5.9 33.75 % In Hall: 5.9 34.75 % In Hall: 5.9 40.75 % 91F % In Hall: 5.9 90.96 % Julie 8.12 66.75 % Game: 17.22 77.37 % Official: K.B. Bucker, J., Frint Water, J., Commercial: Starter, J., Start	14	Schlatter, Casey Team		2-6	0-1	0-0	3	1	4	1	4	2	0	0	0	20
FT's in link 50 90% so balluli 812 66.7% Game 17.22 77.3% Markov RA Markov J, jon Warkov Rome Delast TEAM Homosov Homosov <td>14</td> <td>Schlatter, Casey Team Totals</td> <td></td> <td>2-6 19-56</td> <td>0-1 9-22</td> <td>0-0</td> <td>3 1 8</td> <td>1 1 22</td> <td>4 2 30</td> <td>1</td> <td>4</td> <td>2</td> <td>0</td> <td>0</td> <td>5</td> <td>20</td>	14	Schlatter, Casey Team Totals		2-6 19-56	0-1 9-22	0-0	3 1 8	1 1 22	4 2 30	1	4	2	0	0	5	20
christi fold Vilpunios None. Dasis TEAM. trendmere 4025 Koreby periods Ita 2nd Total In Off 2nd Fr Vilonzion 20 00 Prims Paint T/O Gauce Bin	14	Schlatter, Casey Team Totals FG % 1st Half 9-29 31.0%		2-6 19-56 ad half: 10	0-1 9-22 27 37.09	0-0 17-22	3 1 8 mc: 15	1 1 22	4 2 30	1 11 9%	4	2	0	0	5	20 Deaft
christi fold Vilpunios None. Dasis TEAM. trendmere 4025 Koreby periods Ita 2nd Total In Off 2nd Fr Vilonzion 20 00 Prims Paint T/O Gauce Bin	14 12 1 31	Schlatter, Casey Team Totals FG % Ist Half: 9-29 31.0% FG % Ist Half: 3-9 33.3%	21	2-6 19-56 ad half: 10 ad half: 6-	0-1 9-22 27 37.00 13 46.20	0-0 17-22	3 1 8 mc: 19 mc: 9	1 22 1-56 -22	4 2 30 33 40	1 11 9% 9%	4	2	0	0	5	20 Deaft
Interdince: 4/25 In Interdince: 4/25 In Off 2nd Figure 1 Score by periods In Off 2nd Figure 2 In In Off 2nd Figure 2 In In Off 2nd Figure 2 In In <td>14 22 31</td> <td>Schlatter, Casey Team Totals FG % 1st Halé 9-29 31.0% FG % 1st Halé 3-9 33.3% FT % 1st Halé 9-10 90.0%</td> <td>24</td> <td>2-6 19-56 ad half: 10 ad half: 6- ad half: 8-</td> <td>0-1 9-22 27 37.00 13 46.20</td> <td>0-0 17-22</td> <td>3 1 8 mc: 19 mc: 9</td> <td>1 22 1-56 -22</td> <td>4 2 30 33 40</td> <td>1 11 9% 9%</td> <td>4</td> <td>2</td> <td>0</td> <td>0</td> <td>5</td> <td>20 Deadb</td>	14 22 31	Schlatter, Casey Team Totals FG % 1st Halé 9-29 31.0% FG % 1st Halé 3-9 33.3% FT % 1st Halé 9-10 90.0%	24	2-6 19-56 ad half: 10 ad half: 6- ad half: 8-	0-1 9-22 27 37.00 13 46.20	0-0 17-22	3 1 8 mc: 19 mc: 9	1 22 1-56 -22	4 2 30 33 40	1 11 9% 9%	4	2	0	0	5	20 Deadb
Volumenia 30 30 60 Points Paint T/O Chance Bri	14 22 1 31 20	Schlatter, Casey Team Totals FG % 1st Half: 9-29 31.0% FG % 1st Half: 3-9 33.3% FT % 1st Half: 9-10 90.0% ialt: K.B. Bardett, Jr., Ervin Wilson,	2i 2i 2i	2-6 19-56 ad half: 10 ad half: 6- ad half: 8-	0-1 9-22 27 37.00 13 46.20	0-0 17-22	3 1 8 mc: 19 mc: 9	1 22 1-56 -22	4 2 30 33 40	1 11 9% 9%	4	2	0	0	5	20 Deadb
identition 30 30 60 Points Paint T/O Chance Br	14 12 31 31 0ffici	Schlatter, Casey Team Totals FG % tst Half: 9-29 31.0% FG % tst Half: 3-9 33.3% FT % tst Half: 9-10 90.0% alsc K.B. Busden, Jr., Ervin Wilson, Jiai follow: Valpromis-None Date: Student, Jr., Ervin Wilson, Jiai follow:	2i 2i 2i	2-6 19-56 ad half: 10 ad half: 6- ad half: 8-	0-1 9-22 27 37.00 13 46.20	0-0 17-22	3 1 8 mc: 19 mc: 9	1 22 1-56 -22	4 2 30 33 40	1 11 9% 9%	4	2	0	0	5	20 Deadb
	14 12 31 31 0ffici	Schlatter, Casey <u>Team</u> Totals EG % tar Halé 9.29 31.0% EG % tar Halé 3.9 33.3% ET % tar Halé 9.10 90.0% iale K.B. Busden, Je, Ervin Wilson, iale K.B. Busden, Je, Frvin Wilson, faite Jouk: Valguriso-None. Deale- dance: 4025	2i 2i leff Carr FEAM	2-6 19-56 ad half: 10 ad half: 6- ad half: 8- spbell	0-1 9-22 27 37.01 13 46.29 12 66.79	0-0 17-22	3 1 8 mc: 19 mc: 9	1 22 1-56 -22	4 2 30 33 40	1 11 9% 9% 3%	4	2	0 1 7	3	5	20 Deadb
Deake 30 34 64 VALPO 36 14 10	14 22 1 31 20 ffici icchr icchr Scor	Schlatter, Casey Team Totals FG % Ist Half: 9-29 31.0% FG % Ist Half: 3-9 33.3% FT % Ist Half: 9-10 90.0% ialk K.B. Bunden, Jr., Ervin Wilson, 1 ials fourk Valpaniso-None. Deake- dance: 4025 e by periods	2i 2i leff Carr FEAM Ist	2-6 19-56 ad half: 10 ad half: 6- ad half: 8- sphell 2nd 1	0-1 9-22 27 37.09 13 46.29 12 66.79	0-0 17-22	3 1 8 mc: 15 mc: 9 mc: 17	1 1 22 1.56 -22 1.22	4 2 30 33. 40. 77.	1 11 9% 9% 3%	4	2	0 1 7 2nd	0 3	5	20 Deadb

Valparaiso	30	39	69	Points VALPO	Paint	T/O	Chance
Drake	30	34	64	DU	36 18	14 9	10
Last FG - VALPO 2nd-02:01, DU 2nd-00:07. Langsit lead - VALPO by 14 1se-07:09, DU by VALPO led for 34:35. DU led for (02:04. Game			21.			re tied - 3 id changed	

2017-2018 Valparaiso Men's Basketball Valparaiso Combined Team Statistics (as of Feb 24, 2018) All games

RECORD:	OVERALL	HOME	AWAY	NEUTRAL
ALL GAMES	15-16	10-4	3-12	2-0
CONFERENCE	6-12	5-4	1-8	0-0
NON-CONFERENCE	9-4	5-0	2-4	2-0

					Total		3-Poir	nt	F-Thro	w		Rebou	inds									
##	Player	gp-gs	min	avg	fg-fga	fg%	3fg-fga	3fg%	ft-fta	ft%	off	def	tot	avg	pf	dq	а	to	blk	stl	pts	avg
02	Walker, Tevonn	27-27	827	30.6	126-329	.383	36-131	.275	100-130	.769	32	99	131	4.9	65	1	46	48	1	47	388	14.4
04	Evelyn, Bakari	31-31	971	31.3	135-300	.450	54-143	.378	65-82	.793	8	84	92	3.0	68	0	90	88	3	43	389	12.5
10	x-Burton, Joe	10-10	251	25.1	39-81	.481	17-45	.378	20-26	.769	8	26	34	3.4	14	0	8	16	6	1	115	11.5
05	Golder, Markus	31-5	700	22.6	106-216	.491	31-74	.419	49-60	.817	26	109	135	4.4	72	3	39	49	15	26	292	9.4
21	Smits, Derrik	31-17	547	17.6	90-155	.581	0-0	.000	52-80	.650	43	66	109	3.5	74	1	23	62	20	6	232	7.5
03	Joseph, Max	31-20	817	26.4	81-167	.485	17-47	.362	48-80	.600	30	103	133	4.3	72	2	64	45	2	47	227	7.3
01	Bradford, Micah	30-0	485	16.2	52-154	.338	23-87	.264	24-49	.490	4	39	43	1.4	59	1	63	37	2	21	151	5.0
14	Sorolla, Jaume	29-14	472	16.3	53-98	.541	0-1	.000	34-44	.773	43	57	100	3.4	70	2	7	25	30	11	140	4.8
23	McMillan, Mileek	31-17	332	10.7	36-87	.414	16-44	.364	14-18	.778	8	38	46	1.5	60	2	11	34	7	5	102	3.3
33	Kiser, John	25-3	460	18.4	19-48	.396	9-26	.346	25-33	.758	27	68	95	3.8	42	1	22	12	6	12	72	2.9
12	Linssen, Marten	22-0	163	7.4	13-30	.433	0-0	.000	19-33	.576	15	29	44	2.0	39	2	6	15	7	12	45	2.0
00	Hazen, Parker	21-11	175	8.3	6-20	.300	0-6	.000	8-14	.571	8	17	25	1.2	22	0	4	19	1	1	20	1.0
	Team										37	63	100					13				
	Total	31	6200		756-1685	.449	203-604	.336	458-649	.706	289	798	1087	35.1	657	15	383	463	100	232	2173	70.1
	Opponents	31	6200		704-1676	.420	185-595	.311	506-714	.709	291	738	1029	33.2	588	14	393	442	82	199	2099	67.7

x-Inactive player

TEAM STATISTICS	VALPO	OPP	_	Date	Opponent		Score	Att.
SCORING	2173	2099	_	11-10-17	NORTH PARK	W	88-46	2682
Points per game	70.1	67.7		11-13-17	TRINITYCHRISTIAN	W	83-46	2545
Scoring margin	+2.4	-		11/15/17	at SIUE	W	94-69	1353
FIELDGOALS-ATT	756-1685	704-1676	!	11-19-17	SELOUISIANA	W	83-50	2651
Field goal pct	.449	.420	!	11-21-17	SAMFORD	W	88-67	2259
3 POINT FG-ATT	203-604	185-595	!	11/24/17	vs Kent State	W	77-67	485
3-point FG pct	.336	.311	!	11/25/17	vs UNCW	W	79-70	547
3-pt FG made per game	6.5	6.0		11-28-17	UTAHSTATE	W	72-65	2949
FREE THROWS-ATT	458-649	506-714		12/07/17	at #21/21 Purdue	L	50-80	14232
Free throw pct	.706	.709		12/9/17	at Ball State	L	70-71	5009
F-Throws made per game	14.8	16.3		12/14/17	at Northwestern	L	50-84	5299
REBOUNDS	1087	1029		12/18/17	at Santa Clara	W	76-68	1305
Rebounds per game	35.1	33.2		12/20/17	at UC Riverside	L	60-73	454
Rebounding margin	+1.9	-	*	12-28-17	at Indiana State	L	64-73	3269
ASSISTS	383	393	*	12-31-17	MISSOURISTATE	L	50-67	2440
Assists per game	12.4	12.7	*	01-03-18	at Bradley	L	71-80	5294
TURNOVERS	463	442	*	01-06-18	SOUTHERNILLINOIS	W	83-72	2966
Turnovers per game	14.9	14.3	*	01-10-18	DRAKE	W	77-60	2710
Turnover margin	-0.7	-	*	01/13/18	at UNI	L	76-81	4707
Assist/turnover ratio	0.8	0.9	*	01/17/18	at Missouri State	L	57-64	4876
STEALS	232	199	*	01-21-18	LOYOLACHICAGO	L	54-70	4040
Steals per game	7.5	6.4	*	01-24-18	EVANSVILLE	L	65-75	2219
BLOCKS	100	82	*	01/27/18	at Illinois State	L	65-76	5024
Blocks per game	3.2	2.6	*	01-31-18	INDIANASTATE	W	69-63	2228
ATTENDANCE	38111	67089	*	2/3/18	at Southern Illinois	L	59-65	5694
Home games-Avg/Game	14-2722	15-4404	*	2/7/18	at Evansville	L	59-63	3425
Neutral site-Avg/Game	-	2-516	*	02-11-18	ILLINOISSTATE	W	74-58	3330
			*	02/14/18	at Loyola Chicago	L	71-80	2091
Score by Periods 1st	2nd Totals		*	02/17/18	BRADLEY	W	77-64	3021
Valparaiso 973	1200 2173		*	02/20/18	UNI	L	63-68	2071
Opponents 957	1142 2099		*	02/24/18	at Drake	W	69-64	4025

! = Savannah Invitational (Campus sites/Savannah, Ga.)

* = Conference game

2017-2018 Valparaiso Men's Basketball Valparaiso Combined Team Statistics (as of Feb 24, 2018) Conference games only

RECORD:	OVERALL	HOME	AWAY	NEUTRAL
ALL GAMES	6-12	5-4	1-8	0-0
CONFERENCE	6-12	5-4	1-8	0-0
NON-CONFERENCE	0-0	0-0	0-0	0-0

					Total		3-Poir	nt	F-Thro	w	I	Rebou	inds									
##	Player	gp-gs	min	avg	fg-fga	fg%	3fg-fga	3fg%	ft-fta	ft%	off	def	tot	avg	pf	dq	а	to	blk	stl	pts	avg
04	Evelyn, Bakari	18-18	612	34.0	92-197	.467	41-97	.423	29-39	.744	4	46	50	2.8	43	0	44	51	2	26	254	14.1
02	Walker, Tevonn	18-18	591	32.8	77-216	.356	23-91	.253	63-84	.750	21	67	88	4.9	53	1	32	36	1	27	240	13.3
05	Golder, Markus	18-1	429	23.8	67-128	.523	19-47	.404	21-25	.840	13	65	78	4.3	41	1	23	33	7	15	174	9.7
03	Joseph, Max	18-17	519	28.8	51-104	.490	15-31	.484	30-47	.638	18	61	79	4.4	49	2	38	27	2	29	147	8.2
21	Smits, Derrik	18-15	332	18.4	54-103	.524	0-0	.000	33-50	.660	21	33	54	3.0	42	0	10	33	15	3	141	7.8
14	Sorolla, Jaume	18-3	287	15.9	28-50	.560	0-0	.000	26-34	.765	22	34	56	3.1	47	2	3	15	21	8	82	4.6
01	Bradford, Micah	17-0	307	18.1	26-84	.310	9-39	.231	12-25	.480	3	22	25	1.5	33	0	45	26	1	13	73	4.3
23	McMillan, Mileek	18-17	200	11.1	20-51	.392	11-32	.344	6-7	.857	2	21	23	1.3	29	0	6	17	3	3	57	3.2
33	Kiser, John	12-0	242	20.2	6-20	.300	4-15	.267	7-7	1.000	11	34	45	3.8	21	1	10	4	4	5	23	1.9
12	Linssen, Marten	10-0	61	6.1	4-10	.400	0-0	.000	4-6	.667	4	8	12	1.2	12	0	2	5	2	2	12	1.2
00	Hazen, Parker	8-1	20	2.5	0-1	.000	0-1	.000	0-0	.000	0	1	1	0.1	4	0	0	4	0	0	0	0.0
	Team										22	34	56					9				
	Total	18	3600		425-964	.441	122-353	.346	231-324	.713	141	426	567	31.5	374	7	213	260	58	131	1203	66.8
	Opponents	18	3600		424-943	.450	98-301	.326	297-411	.723	159	451	610	33.9	317	6	229	242	47	129	1243	69.1

x-Inactive player

TEAM STATISTICS	VALPO	OPP		Date	Opponent		Score	Att.
SCORING	1203	1243	*	12-28-17	at Indiana State	L	64-73	3269
Points per game	66.8	69.1	*	12-31-17	MISSOURISTATE	L	50-67	2440
Scoring margin	-2.2	-		01-03-18	at Bradley	L	71-80	5294
FIELDGOALS-ATT	425-964	424-943	*	01-06-18	SOUTHERNILLINOIS	W	83-72	2966
Field goal pct	.441	.450	*	01-10-18	DRAKE	W	77-60	2710
3 POINT FG-ATT	122-353	98-301	*	01/13/18	at UNI	L	76-81	4707
3-point FG pct	.346	.326	*	01/17/18	at Missouri State	L	57-64	4876
3-pt FG made per game	6.8	5.4	*	01-21-18	LOYOLACHICAGO	L	54-70	4040
FREE THROWS-ATT	231-324	297-411	*	01-24-18	EVANSVILLE	L	65-75	2219
Free throw pct	.713	.723	*	01/27/18	at Illinois State	L	65-76	5024
F-Throws made per game	12.8	16.5	*	01-31-18	INDIANASTATE	W	69-63	2228
REBOUNDS	567	610	*	2/3/18	at Southern Illinois	L	59-65	5694
Rebounds per game	31.5	33.9	*	2/7/18	at Evansville	L	59-63	3425
Rebounding margin	-2.4	-	*	02-11-18	ILLINOISSTATE	W	74-58	3330
ASSISTS	213	229	*	02/14/18	at Loyola Chicago	L	71-80	2091
Assists per game	11.8	12.7	*	02/17/18	BRADLEY	W	77-64	3021
TURNOVERS	260	242	*	02/20/18	UNI	L	63-68	2071
Turnovers per game	14.4	13.4	*	02/24/18	at Drake	W	69-64	4025
Turnover margin	-1.0	-						
Assist/turnover ratio	0.8	0.9	ļ	= Savannah	Invitational (Campus sites/Savann	ah, Ga.)		
STEALS	131	129	*	* = Conferenc		. ,		
Steals per game	7.3	7.2			3			
BLOCKS	58	47						
Blocks per game	3.2	2.6						
ATTENDANCE	25025	38405						
Llama namaa Aun/Cama	0 0701	0 40/7						

9-4267 0-0

9-2781

-

Score by Periods	1st	2nd	Totals
Valparaiso	546	657	1203
Opponents	566	677	1243

Home games-Avg/Game Neutral site-Avg/Game

TEAM STATISTICS

				1	1		ı		ı											
				Total		3-Point		Free thr	ows		Rebou	unds								
Opponent	Date	Score		fg-fga	pct	00	pct	ft-fta	pct	off	def	tot	avg	_	a		blk	stl	pts	avg
NORTH PARK	11-10-1	88-46	W	27-56	.482	5-15	.333	29-46	.630	13	37	50	50.0	18	12	11	3	7	88	88.0
TRINITYCHRISTIAN	11-13-1	83-46	W	27-55	.491	7-20	.350	22-30	.733	16	29	45	47.5	17	14	16	6	16	83	85.5
at SIUE	11/15/1	94-69	W	29-55	.527	9-16	.563	27-37	.730	6	30	36	43.7	24	20	13	2	10	94	88.3
SELOUISIANA	11-19-1	83-50	W	32-58	.552	10-28	.357	9-10	.900	9	24		41.0	20	19	15	2	9		87.0
SAMFORD	11-21-1	88-67	W	34-65	.523	8-27	.296	12-16	.750	20	30	50	42.8	15	21	13	4	4	88	87.2
vs Kent State	11/24/1	77-67	W	26-53	.491	3-15	.200	22-28	.786	8	25	33	41.2	21	12	16	3	6	77	
vs UNCW	11/25/1	79-70	W	23-55	.418	5-12	.417	28-37	.757	10	36	46	41.9	24	3	16	4	4	79	84.6
UTAHSTATE	11-28-1	72-65	W	26-61	.426	2-13	.154	18-25	.720	16	33	49	42.8	22	10	14	2	8	72	83.0
at #21/21 Purdue	12/07/1	50-80	L	20-60	.333	3-16	.188	7-12	.583	10	28	38	42.2	23	4	18	3	4	50	79.3
at Ball State	12/9/17	70-71	L	24-53	.453	9-22	.409	13-18	.722	9	30	39	41.9	18	16	18	5	5	70	78.4
at Northwestern	12/14/1	50-84	L	15-39	.385	7-17	.412	13-23	.565	5	24	29	40.7	23	8	21	4	4	50	75.8
at Santa Clara	12/18/1	76-68	W	27-48	.563	9-18	.500	13-24	.542	8	25	33	40.1	27	21	14	3	11	76	75.8
at UC Riverside	12/20/1	60-73	L	21-63	.333	4-32	.125	14-19	.737	18	21	39	40.0	31	10	18	1	13	60	74.6
at Indiana State	12-28-1	64-73	L	23-48	.479	8-25	.320	10-17	.588	6	19	25	38.9	23	8	22	0	8	64	73.9
MISSOURISTATE	12-31-1	50-67	L	16-46	.348	5-19	.263	13-20	.650	7	24	31	38.4	18	5	16	2	6	50	72.3
at Bradley	01-03-1	71-80	L	20-61	.328	8-22	.364	23-31	.742	10	20	30	37.9	30	9	11	2	7	71	72.2
SOUTHERNILLINOIS	01-06-1	83-72	W	27-55	.491	10-18	.556	19-25	.760	10	29	39	37.9	18	22	16	3	7	83	72.8
DRAKE	01-10-1	77-60	W	29-52	.558	12-24	.500	7-9	.778	5	25	30	37.5	15	25	17	2	10	77	73.1
at UNI	01/13/1	76-81	L	30-66	.455	7-23	.304	9-16	.563	8	19	27	36.9	27	14	10	3	13	76	73.2
at Missouri State	01/17/1	57-64	L	22-62	.355	4-21	.190	9-15	.600	13	24	37	37.0	19	8	11	4	10	57	72.4
LOYOLACHICAGO	01-21-1	54-70	L	21-47	.447	3-14	.214	9-14	.643	6	21	27	36.5	16	6	13	4	4	54	71.5
EVANSVILLE	01-24-1	65-75	L	21-57	.368	11-27	.407	12-21	.571	10	24	34	36.4	27	13	16	7	5	65	71.2
at Illinois State	01/27/1	65-76	L	23-61	.377	3-19	.158	16-21	.762	8	21	29	36.0	21	9	12	1	9	65	71.0
INDIANASTATE	01-31-1	69-63	W	21-48	.438	5-16	.313	22-32	.688	7	24	31	35.8	22	7	14	3	13	69	70.9
at Southern Illinois	2/3/18	59-65	L	24-49	.490	6-19	.316	5-11	.455	7	22	29	35.6	23	13	17	2	4	59	70.4
at Evansville	2/7/18	59-63	L	23-52	.442	8-26	.308	5-5	1.00	5	21	26	35.2	22	9	18	5	7	59	70.0
ILLINOISSTATE	02-11-1	74-58	W	27-55	.491	9-20	.450	11-15	.733	6	30	36	35.2	10	18	15	4	10	74	70.1
at Loyola Chicago	02/14/1	71-80	L	24-55	.436	5-16	.313	18-20	.900	12	22	34	35.2	16	14	12	5	3	71	70.1
BRADLEY	02/17/1	77-64	W	23-40	.575	6-14	.429	25-28	.893	2	30	32	35.1	22	17	16	6	4	77	70.4
UNI	02/20/1	63-68	L	23-50	.460	9-19	.474	8-13	.615	8	19	27	34.8	28	7	12	2	7	63	70.1
at Drake	02/24/1	69-64	W	28-60	.467	3-11	.273	10-11	.909	11	32	43	35.1	17	9	12	3	4	69	70.1
Valparaiso		2173		756-1685	.449	203-604	.336	458-649	.706	289	798	1087	35.1	657	383	463	100	232	2173	70.1
Opponents		2099		704-1676	.420	185-595	.311	506-714	.709	291	738	1029	33.2	588	393	442	82	199	2099	67.7

Games played: 31 Points/game: 70.1 FG Pct: 44.9 3FG Pct: 33.6 FT Pct: 70.6 Rebounds/game: 35.1 Assists/game: 12.4 Turnovers/game: 14.9 Assist/turnover ratio: 0.8 Steals/game: 7.5 Blocks/game: 3.2

2017-2018 Valparaiso Men's Basketball Valparaiso Team Game-by-Game Comparison (as of Feb 27, 2018) All games

Opponent	1st 2nd	Score	Mar	Total FG	FG Pct	3-Pointers	3FG Pct	Free Throws	FT Pct	Rebo	unds	Assist	T/Over	Block	Steal	Fouls
NORTH PARK	40/17 48/29	88-46	+42	27-56/16-61	.482/.262	5-15/6-34	.333/.176	29-46/8-10	.630/.800	50/33	+17	12/11	11/17	3/0	7/1	18/34
TRINITYCHRISTIAN	40/21 43/25	83-46	+37	27-55/15-48	.491/.313	7-20/8-24	.350/.333	22-30/8-12	.733/.667	45/23	+22	14/9	16/25	6/1	16/4	17/23
SIUE	42/31 52/38	94-69	+25	29-55/22-60	.527/.367	9-16/3-18	.563/.167	27-37/22-29	.730/.759	36/40	(4)	20/14	13/21	2/4	10/2	24/29
SELOUISIANA	32/22 51/28	83-50	+33	32-58/17-52	.552/.327	10-28/1-15	.357/.067	9-10/15-23	.900/.652	33/32	+1	19/7	15/21	2/0	9/5	20/13
SAMFORD	39/36 49/3	88-67	+21	34-65/25-59	.523/.424	8-27/8-25	.296/.320	12-16/9-13	.750/.692	50/18	+32	21/10	13/8	4/0	4/5	15/16
Kent State	34/27 43/40	77-67	+10	26-53/21-54	.491/.389	3-15/9-26	.200/.346	22-28/16-22	.786/.727	33/29	+4	12/11	16/20	3/1	6/3	21/20
UNCW	35/35 44/35	79-70	+9	23-55/22-65	.418/.338	5-12/5-21	.417/.238	28-37/21-32	.757/.656	46/41	+5	3/14	16/16	4/3	4/4	24/26
UTAH STATE	34/31 38/34	72-65	+7	26-61/20-62	.426/.323	2-13/9-33	.154/.273	18-25/16-27	.720/.593	49/40	+9	10/12	14/13	2/4	8/8	22/26
#21/21 Purdue	16/36 34/44	50-80	(30)	20-60/28-62	.333/.452	3-16/7-21	.188/.333	7-12/17-24	.583/.708	38/40	(2)	4/16	18/9	3/7	4/7	23/9
Ball State	31/29 39/42	70-71	(1)	24-53/27-60	.453/.450	9-22/7-22	.409/.318	13-18/10-18	.722/.556	39/33	+6	16/18	18/11	5/5	5/7	18/18
Northwestern	26/43 24/4	50-84	(34)	15-39/28-61	.385/.459	7-17/12-22	.412/.545	13-23/16-21	.565/.762	29/34	(5)	8/19	21/7	4/5	4/9	23/17
Santa Clara	39/26 37/42	76-68	+8	27-48/20-45	.563/.444	9-18/8-21	.500/.381	13-24/20-30	.542/.667	33/25	+8	21/14	14/13	3/2	11/4	27/23
UC Riverside	19/37 41/30	60-73	(13)	21-63/19-44	.333/.432	4-32/4-12	.125/.333	14-19/31-42	.737/.738	39/31	+8	10/9	18/19	1/3	13/11	31/17
Indiana State	30/27 34/46	64-73	(9)	23-48/22-42	.479/.524	8-25/10-18	.320/.556	10-17/19-29	.588/.655	25/29	(4)	8/10	22/20	0/1	8/12	23/19
MISSOURISTATE	21/37 29/30	50-67	(17)	16-46/23-59	.348/.390	5-19/8-28	.263/.286	13-20/13-15	.650/.867	31/40	(9)	5/13	16/9	2/6	6/8	18/20
Bradley	33/33 38/47	71-80	(9)	20-61/25-49	.328/.510	8-22/4-14	.364/.286	23-31/26-36	.742/.722	30/45	(15)	9/16	11/18	2/6	7/4	30/25
SOUTHERNILLINOIS	43/29 40/43	83-72	+11	27-55/26-61	.491/.426	10-18/7-19	.556/.368	19-25/13-18	.760/.722	39/33	+6	22/21	16/13	3/4	7/10	18/22
DRAKE	46/35 31/25	77-60	+17	29-52/23-51	.558/.451	12-24/6-19	.500/.316	7-9/8-11	.778/.727	30/21	+9	25/20	17/16	2/2	10/8	15/11
UNI	21/32 55/49	76-81	(5)	30-66/22-46	.455/.478	7-23/6-13	.304/.462	9-16/31-38	.563/.816	27/40	(13)	14/12	10/17	3/0	13/3	27/18
Missouri State	31/26 26/38	57-64	(7)	22-62/24-56	.355/.429	4-21/5-21	.190/.238	9-15/11-19	.600/.579	37/43	(6)	8/9	11/15	4/4	10/6	19/15
LOYOLACHICAGO	23/27 31/43	54-70	(16)	21-47/27-55	.447/.491	3-14/6-14	.214/.429	9-14/10-14	.643/.714	27/34	(7)	6/16	13/8	4/1	4/8	16/15
EVANSVILLE	30/38 35/37	65-75	(10)	21-57/22-56	.368/.393	11-27/2-5	.407/.400	12-21/29-31	.571/.935	34/42	(8)	13/8	16/13	7/2	5/8	27/23
Illinois State	23/34 42/42	65-76	(11)	23-61/28-58	.377/.483	3-19/4-23	.158/.174	16-21/16-23	.762/.696	29/44	(15)	9/14	12/15	1/3	9/8	21/20
INDIANASTATE	34/30 35/33	69-63	+6	21-48/23-50	.438/.460	5-16/3-12	.313/.250	22-32/14-23	.688/.609	31/37	(6)	7/8	14/22	3/1	13/11	22/24
Southern Illinois	31/25 28/40	59-65	(6)	24-49/24-49	.490/.490	6-19/3-15	.316/.200	5-11/14-24	.455/.583	29/30	(1)	13/7	17/11	2/1	4/10	23/17
Evansville	32/31 27/32	59-63	(4)	23-52/22-47	.442/.468	8-26/3-6	.308/.500	5-5/16-23	1000/.696	26/32	(6)	9/12	18/16	5/1	7/7	22/11
ILLINOISSTATE	37/35 37/23	74-58	+16	27-55/22-58	.491/.379	9-20/8-30	.450/.267	11-15/6-9	.733/.667	36/32	+4	18/14	15/18	4/4	10/9	10/17
Loyola Chicago	21/28 50/52	71-80	(9)	24-55/30-56	.436/.536	5-16/5-15	.313/.333	18-20/15-19	.900/.789	34/27	+7	14/14	12/6	5/2	3/5	16/16
BRADLEY	26/31 51/33	77-64	+13	23-40/21-56	.575/.375	6-14/5-16	.429/.313	25-28/17-25	.893/.680	32/24	+8	17/15	16/7	6/2	4/4	22/21
UNI	34/38 29/30	63-68	(5)	23-50/21-38	.460/.553	9-19/4-11	.474/.364	8-13/22-32	.615/.688	27/27	-	7/7	12/11	2/4	7/3	28/12
Drake	30/30 39/34	69-64	+5	28-60/19-56	.467/.339	3-11/9-22	.273/.409	10-11/17-22	.909/.773	43/30	+13	9/13	12/7	3/3	4/5	17/11

Note: Game totals are displayed in the format TEAM/OPPONENT for each category

2017-2018 Valparaiso Men's Basketball Valparaiso Points-Rebounds-Assists (as of Feb 27, 2018) All games

				00	01	02	03	04	05	12
Opponent	Date	Score		HAZEN,PARK	BRADFORD,	WALKER, TEV	JOSEPH,MAX	EVELYN,BAK	GOLDER,MA	LINSSEN,MA
NORTH PARK	11-10-17	88-46	W	2-2-1	20-1-2	7-4-3	10-1-2	4-7-1	12-10-0	3-5-0
TRINITYCHRISTIAN at SIUE	11-13-17 11/15/17	83-46 94-69	W	8-1-0 0-1-0	5-0-1 8-0-2	18-3-1 22-4-3	4-5-1 5-6-1	6-3-4 14-3-7	17-4-3 10-5-2	1-6-2 3-3-0
SELOUISIANA	11-19-17	83-50	W	0-3-1	8-2-1	7-2-1	2-4-2	14-3-7	8-1-1	1-0-1
SAMFORD	11-21-17	88-67	W	2-0-1	8-4-1	26-9-5	6-5-6	1-1-3	11-6-0	DNP
vs Kent State	11/24/17	77-67	W	4-2-0	0-0-1	17-4-1	4-3-2	13-1-6	15-3-1	12-7-0
vs UNCW UTAH STATE	11/25/17 11-28-17	79-70 72-65	W	0-2-0 0-4-1	5-0-0 1-0-1	16-6-0 25-9-0	4-4-0 6-6-1	30-8-1 10-2-4	5-3-1 5-1-2	0-1-0 3-2-0
at #21/21 Purdue	12/07/17	50-80	L	0-3-0	0-2-2	10-2-0	6-2-1	3-5-1	0-0-0	2-0-0
at Ball State	12/9/17	70-71	L	0-2-0	3-1-2	DNP	8-11-3	14-5-6	8-7-1	0-0-1
at Northwestern	12/14/17	50-84	L	0-0-0	9-4-3	DNP	2-2-0	2-1-2	10-6-1	0-5-0
at Santa Clara at UC Riverside	12/18/17 12/20/17	76-68 60-73	W	3-4-0 1-0-0	8-0-1 3-4-1	DNP DNP	8-2-4 15-3-3	11-2-4 13-2-3	12-5-4 5-6-0	4-0-0 4-3-0
at Indiana State	12-28-17	64-73	L	0-0-0	3-2-1	19-5-1	13-7-1	19-1-1	0-0-0	2-5-2
MISSOURISTATE	12-31-17	50-67	L	0-0-0	2-2-1	11-4-0	13-5-2	0-2-1	2-3-0	3-2-0
at Bradley	01-03-18	71-80	L	0-0-0	8-2-3	25-7-2	4-5-1	9-1-0	11-3-3	3-1-0
SOUTHERNILLINOIS DRAKE	01-06-18 01-10-18	83-72 77-60	W	0-0-0 0-0-0	8-5-6 2-2-7	3-8-2 26-6-3	17-7-4 16-4-8	14-1-4 9-4-3	13-4-4 2-4-1	0-0-0 0-1-0
at UNI	01/13/18	76-81	VV L	DNP	8-1-9	6-3-2	10-4-0	9-4-3 19-2-1	18-6-1	2-2-0
at Missouri State	01/17/18	57-64	L	DNP	5-3-3	10-5-1	9-7-0	9-5-2	12-5-1	DNP
LOYOLACHICAGO	01-21-18	54-70	L	DNP	3-1-1	14-4-1	2-1-0	19-0-2	0-4-0	DNP
EVANSVILLE	01-24-18	65-75	L	DNP	0-1-1	14-6-2	7-6-2	17-4-4	4-6-2	0-0-0
at Illinois State INDIANASTATE	01/27/18 01-31-18	65-76 69-63	L W	DNP DNP	2-0-0 9-2-0	16-5-0 14-3-2	6-3-3 2-3-2	20-3-4 20-2-2	4-4-0 9-5-0	DNP 2-1-0
at Southern Illinois	2/3/18	59-65	L	DNP	DNP	16-5-2	4-0-0	13-9-3	13-6-5	0-0-0
at Evansville	2/7/18	59-63	L	DNP	5-0-2	2-1-1	5-5-0	15-4-4	15-1-1	0-0-0
ILLINOISSTATE	02-11-18	74-58	W	0-0-0	2-0-2	14-6-5	12-5-5	22-1-3	16-4-1	DNP
at Loyola Chicago BRADLEY	02/14/18 02/17/18	71-80 77-64	L W	DNP 0-0-0	0-1-1 6-0-4	18-3-5 8-4-2	6-2-2 8-6-6	11-4-3 13-4-3	12-2-0 16-7-1	DNP DNP
UNI	02/20/18	63-68	L	0-0-0	5-1-1	13-4-0	5-4-1	19-2-0	14-5-3	DNP
at Drake	02/24/18	69-64	W	DNP	5-2-3	11-9-1	8-4-1	6-1-4	13-9-0	DNP
				14	21	23	33			
Opponent	Date	Score		14 SOROLLA,JA	21 SMITS,DERR	23 MCMILLAN,M	33 KISER,JOHN			
Opponent NORTH PARK	11-10-17	Score 88-46	W							
NORTH PARK TRINITYCHRISTIAN	11-10-17 11-13-17	88-46 83-46	W W	Sorolla,ja DNP DNP	SMITS,DERR 14-5-0 10-8-0	MCMILLAN,M 8-7-1 5-3-2	KISER,JOHN 8-4-2 9-9-0			
NORTH PARK TRINITYCHRISTIAN at SIUE	11-10-17 11-13-17 11/15/17	88-46 83-46 94-69	W W W	SOROLLA,JA DNP DNP 8-1-0	SMITS,DERR 14-5-0 10-8-0 7-4-2	MCMILLAN,M 8-7-1 5-3-2 3-0-1	KISER, JOHN 8-4-2 9-9-0 7-1-2			
NORTH PARK TRINITYCHRISTIAN at SIUE SELOUISIANA	11-10-17 11-13-17 11/15/17 11-19-17	88-46 83-46 94-69 83-50	W W W	SOROLLA,JA DNP DNP 8-1-0 2-2-0	SMITS,DERR 14-5-0 10-8-0 7-4-2 12-6-3	MCMILLAN,M 8-7-1 5-3-2 3-0-1 5-0-0	KISER, JOHN 8-4-2 9-9-0 7-1-2 6-3-2			
NORTH PARK TRINITYCHRISTIAN at SIUE	11-10-17 11-13-17 11/15/17 11-19-17 11-21-17	88-46 83-46 94-69	W W W	SOROLLA,JA DNP DNP 8-1-0	SMITS,DERR 14-5-0 10-8-0 7-4-2	MCMILLAN,M 8-7-1 5-3-2 3-0-1	KISER, JOHN 8-4-2 9-9-0 7-1-2			
NORTH PARK TRINITYCHRISTIAN at SIUE SELOUISIANA SAMFORD vs Kent State vs UNCW	11-10-17 11-13-17 11/15/17 11-19-17 11-21-17 11/24/17 11/25/17	88-46 83-46 94-69 83-50 88-67 77-67 79-70	W W W W W	SOROLLA, JA DNP DNP 8-1-0 2-2-0 2-3-1 0-0-0 8-8-1	SMITS,DERR 14-5-0 10-8-0 7-4-2 12-6-3 4-6-0 5-3-1 5-1-0	MCMILLAN,M 8-7-1 5-3-2 3-0-1 5-0-0 7-0-0 2-2-0 2-2-0	KISER,JOHN 8-4-2 9-9-0 7-1-2 6-3-2 5-6-3 0-0-0 3-4-0			
NORTH PARK TRINITYCHRISTIAN at SIUE SELOUISIANA SAMFORD vs Kent State vs UNCW UTAH STATE	11-10-17 11-13-17 11/15/17 11-19-17 11-21-17 11/24/17 11/25/17 11-28-17	88-46 83-46 94-69 83-50 88-67 77-67 79-70 72-65	W W W W W W	SOROLLA, JA DNP DNP 8-1-0 2-2-0 2-3-1 0-0-0 8-8-1 16-8-0	SMITS,DERR 14-5-0 10-8-0 7-4-2 12-6-3 4-6-0 5-3-1 5-1-0 2-2-0	MCMILLAN,M 8-7-1 5-3-2 3-0-1 5-0-0 7-0-0 2-2-0 2-2-0 0-2-0	KISER,JOHN 8-4-2 9-9-0 7-1-2 6-3-2 5-6-3 0-0-0 3-4-0 2-4-0			
NORTH PARK TRINITYCHRISTIAN at SIUE SELOUISIANA SAMFORD vs Kent State vs UNCW UTAH STATE at #21/21 Purdue	11-10-17 11-13-17 11/15/17 11-19-17 11-21-17 11/24/17 11/25/17 11-28-17 12/07/17	88-46 83-46 94-69 83-50 88-67 77-67 79-70 72-65 50-80	W W W W W W W	SOROLLA, JA DNP DNP 8-1-0 2-2-0 2-3-1 0-0-0 8-8-1 16-8-0 4-10-0	SMITS,DERR 14-5-0 10-8-0 7-4-2 12-6-3 4-6-0 5-3-1 5-1-0 2-2-0 4-3-0	MCMILLAN,M 8-7-1 5-3-2 3-0-1 5-0-0 7-0-0 2-2-0 2-2-0 0-2-0 2-2-0 2-2-0	KISER,JOHN 8-4-2 9-9-0 7-1-2 6-3-2 5-6-3 0-0-0 3-4-0 2-4-0 0-2-0			
NORTH PARK TRINITYCHRISTIAN at SIUE SELOUISIANA SAMFORD vs Kent State vs UNCW UTAHSTATE at #21/21 Purdue at Ball State	11-10-17 11-13-17 11/15/17 11-21-17 11/24/17 11/25/17 11-28-17 12/07/17 12/9/17	88-46 83-46 94-69 83-50 88-67 77-67 79-70 72-65 50-80 70-71	W W W W W W U L L	SOROLLA, JA DNP DNP 8-1-0 2-2-0 2-3-1 0-0-0 8-8-1 16-8-0 4-10-0 4-2-1	SMITS,DERR 14-5-0 10-8-0 7-4-2 12-6-3 4-6-0 5-3-1 5-1-0 2-2-0 4-3-0 12-6-1	MCMILLAN,M 8-7-1 5-3-2 3-0-1 5-0-0 7-0-0 2-2-0 2-2-0 0-2-0 2-2-0 2-2-0 3-1-0	KISER,JOHN 8-4-2 9-9-0 7-1-2 6-3-2 5-6-3 0-0-0 3-4-0 2-4-0 0-2-0 1-1-1			
NORTH PARK TRINITYCHRISTIAN at SIUE SELOUISIANA SAMFORD vs Kent State vs UNCW UTAH STATE at #21/21 Purdue at Ball State at Northwestern at Santa Clara	11-10-17 11-13-17 11/15/17 11-21-17 11/24/17 11/25/17 11/25/17 12/07/17 12/07/17 12/07/17 12/14/17 12/18/17	88-46 83-46 94-69 83-50 88-67 77-67 79-70 72-65 50-80 70-71 50-84 76-68	W W W W W W U L L	SOROLLA, JA DNP DNP 8-1-0 2-2-0 2-3-1 0-0-0 8-8-1 16-8-0 4-10-0 4-2-1 4-2-0 4-2-0 4-4-0	SMITS,DERR 14-5-0 10-8-0 7-4-2 12-6-3 4-6-0 5-3-1 5-1-0 2-2-0 4-3-0 12-6-1 3-2-0 6-2-4	MCMILLAN,M 8-7-1 5-3-2 3-0-1 5-0-0 7-0-0 2-2-0 0-2-0 2-2-0 0-2-0 2-2-0 3-1-0 2-0-0 0-2-1	KISER,JOHN 8-4-2 9-9-0 7-1-2 6-3-2 5-6-3 0-0-0 3-4-0 2-4-0 0-2-0 1-1-1 1-1 2-6-0 6-6-2			
NORTH PARK TRINITYCHRISTIAN at SIUE SELOUISIANA SAMFORD vs Kent State vs UNCW UTAH STATE at #21/21 Purdue at Ball State at Northwestern at Santa Clara at UC Riverside	11-10-17 11-13-17 11/15/17 11-21-17 11/24/17 11/25/17 11/25/17 11-28-17 12/07/17 12/9/17 12/14/17 12/18/17 12/20/17	88-46 83-46 94-69 83-50 88-67 77-67 79-70 72-65 50-80 70-71 50-84 76-68 60-73	W W W W W U L L L W L	SOROLLA, JA DNP DNP 8-1-0 2-2-0 2-3-1 0-0-0 8-8-1 16-8-0 4-10-0 4-2-1 4-2-0 4-2-0 4-4-0 6-4-1	SMITS,DERR 14-5-0 10-8-0 7-4-2 12-6-3 4-6-0 5-3-1 5-1-0 2-2-0 4-3-0 12-6-1 3-2-0 6-2-4 7-7-2	MCMILLAN,M 8-7-1 5-3-2 3-0-1 5-0-0 7-0-0 2-2-0 2-2-0 0-2-0 2-2-0 3-1-0 2-0-0 0-2-1 6-2-0	KISER, JOHN 8-4-2 9-9-0 7-1-2 6-3-2 5-6-3 0-0-0 3-4-0 2-4-0 0-2-0 1-1-1 2-6-0 6-6-2 0-4-0			
NORTH PARK TRINITYCHRISTIAN at SIUE SELOUISIANA SAMFORD vs Kent State vs UNCW UTAH STATE at #21/21 Purdue at Ball State at Northwestern at Santa Clara at UC Riverside at Indiana State	11-10-17 11-13-17 11/15/17 11-21-17 11/24/17 11/25/17 11/25/17 11-28-17 12/07/17 12/14/17 12/18/17 12/18/17 12/20/17 12-28-17	88-46 83-46 94-69 83-50 88-67 77-67 79-70 72-65 50-80 70-71 50-84 76-68 60-73 64-73	W W W W W U U L L L L L	SOROLLA, JA DNP DNP 8-1-0 2-2-0 2-3-1 0-0-0 8-8-1 16-8-0 4-10-0 4-2-1 4-2-0 4-4-0 6-4-1 2-2-0	SMITS,DERR 14-5-0 10-8-0 7-4-2 12-6-3 4-6-0 5-3-1 5-1-0 2-2-0 4-3-0 12-6-1 3-2-0 6-2-4 7-7-2 0-1-0	MCMILLAN,M 8-7-1 5-3-2 3-0-1 5-0-0 7-0-0 2-2-0 2-2-0 2-2-0 3-1-0 2-0-0 2-0-0 0-2-1 6-2-0 4-1-1	KISER, JOHN 8-4-2 9-9-0 7-1-2 6-3-2 5-6-3 0-0-0 3-4-0 2-4-0 0-2-0 1-1-1 2-6-0 6-6-2 0-4-0 2-0-1			
NORTH PARK TRINITYCHRISTIAN at SIUE SELOUISIANA SAMFORD vs Kent State vs UNCW UTAH STATE at #21/21 Purdue at Ball State at Northwestern at Santa Clara at UC Riverside at Indiana State MISSOURISTATE	11-10-17 11-13-17 11/15/17 11-21-17 11/24/17 11/25/17 11/25/17 11/28-17 12/07/17 12/14/17 12/18/17 12/18/17 12/20/17 12-28-17 12-31-17	88-46 83-46 94-69 83-50 88-67 77-67 79-70 72-65 50-80 70-71 50-84 76-68 60-73 64-73 50-67	W W W W W W U U U L L L L	SOROLLA, JA DNP DNP 8-1-0 2-2-0 2-3-1 0-0-0 8-8-1 16-8-0 4-10-0 4-2-1 4-2-0 4-4-0 6-4-1 2-2-0 3-1-0	SMITS,DERR 14-5-0 10-8-0 7-4-2 12-6-3 4-6-0 5-3-1 5-1-0 2-2-0 4-3-0 12-6-1 3-2-0 6-2-4 7-7-2 0-1-0 10-2-1	MCMILLAN,M 8-7-1 5-3-2 3-0-1 5-0-0 7-0-0 2-2-0 2-2-0 2-2-0 3-1-0 2-0-0 0-2-1 6-2-0 4-1-1 6-3-0	KISER, JOHN 8-4-2 9-9-0 7-1-2 6-3-2 5-6-3 0-0-0 3-4-0 2-4-0 0-2-0 1-1-1 2-6-0 6-6-2 0-4-0 2-0-1 DNP			
NORTH PARK TRINITYCHRISTIAN at SIUE SELOUISIANA SAMFORD vs Kent State vs UNCW UTAH STATE at #21/21 Purdue at Ball State at Northwestern at Santa Clara at UC Riverside at Indiana State	11-10-17 11-13-17 11/15/17 11-21-17 11/24/17 11/25/17 11-28-17 12/07/17 12/14/17 12/14/17 12/18/17 12/20/17 12-28-17 12-28-17 12-31-17 01-03-18 01-06-18	88-46 83-46 94-69 83-50 88-67 77-67 79-70 72-65 50-80 70-71 50-84 76-68 60-73 64-73	W W W W W U U L L L L L	SOROLLA, JA DNP DNP 8-1-0 2-2-0 2-3-1 0-0-0 8-8-1 16-8-0 4-10-0 4-2-1 4-2-0 4-4-0 6-4-1 2-2-0	SMITS,DERR 14-5-0 10-8-0 7-4-2 12-6-3 4-6-0 5-3-1 5-1-0 2-2-0 4-3-0 12-6-1 3-2-0 6-2-4 7-7-2 0-1-0 10-2-1 8-2-0 11-5-1	MCMILLAN,M 8-7-1 5-3-2 3-0-1 5-0-0 7-0-0 2-2-0 2-2-0 2-2-0 3-1-0 2-0-0 2-0-0 0-2-1 6-2-0 4-1-1	KISER, JOHN 8-4-2 9-9-0 7-1-2 6-3-2 5-6-3 0-0-0 3-4-0 2-4-0 0-2-0 1-1-1 2-6-0 6-6-2 0-4-0 2-0-1			
NORTH PARK TRINITYCHRISTIAN at SIUE SELOUISIANA SAMFORD vs Kent State vs UNCW UTAHSTATE at #21/21 Purdue at Ball State at Northwestern at Santa Clara at UC Riverside at Indiana State MISSOURISTATE at Bradley SOUTHERNILLINOIS DRAKE	11-10-17 11-13-17 11/15/17 11-21-17 11/24/17 11/25/17 11/25/17 11/28-17 12/07/17 12/14/17 12/14/17 12/18/17 12/20/17 12-28-17 12-31-17 01-03-18 01-06-18 01-10-18	88-46 83-46 94-69 83-50 88-67 77-67 72-65 50-80 70-71 50-84 76-68 60-73 64-73 50-67 71-80 83-72 77-60	W W W W W U U L L L L L U W W W W	SOROLLA, JA DNP DNP 8-1-0 2-2-0 2-3-1 0-0-0 8-8-1 16-8-0 4-10-0 4-2-1 4-2-0 4-4-0 6-4-1 2-2-0 3-1-0 3-1-0 3-2-0 17-5-0 9-2-1	SMITS,DERR 14-5-0 10-8-0 7-4-2 12-6-3 4-6-0 5-3-1 5-1-0 2-2-0 4-3-0 12-6-1 3-2-0 6-2-4 7-7-2 0-1-0 10-2-1 8-2-0 11-5-1 10-4-2	MCMILLAN,M 8-7-1 5-3-2 3-0-1 5-0-0 7-0-0 2-2-0 0-2-0 2-2-0 3-1-0 2-2-0 3-1-0 2-0-0 0-2-1 6-2-0 4-1-1 6-3-0 0-4-0 0-1-1 3-1-0	KISER, JOHN 8-4-2 9-9-0 7-1-2 6-3-2 5-6-3 0-0-0 3-4-0 2-4-0 0-2-0 1-1-1 2-6-0 6-6-2 0-4-0 2-0-1 DNP DNP DNP DNP			
NORTH PARK TRINITYCHRISTIAN at SIUE SELOUISIANA SAMFORD vs Kent State vs UNCW UTAH STATE at #21/21 Purdue at Ball State at Northwestern at Santa Clara at UC Riverside at Indiana State MISSOURISTATE at Bradley SOUTHERNILLINOIS DRAKE at UNI	11-10-17 11-13-17 11/15/17 11-21-17 11/24/17 11/25/17 11/25/17 11/25/17 12/07/17 12/9/17 12/14/17 12/18/17 12/20/17 12-28-17 12-31-17 01-03-18 01-06-18 01-10-18 01/13/18	88-46 83-46 94-69 83-50 88-67 77-67 72-65 50-80 70-71 50-84 76-68 60-73 64-73 50-67 71-80 83-72 77-60 76-81	W W W W W U U U U U U U U U U U U U U U	SOROLLA, JA DNP BNP 8-1-0 2-2-0 2-3-1 0-0-0 8-8-1 16-8-0 4-10-0 4-2-1 4-2-0 4-2-1 4-2-0 4-4-0 6-4-1 2-2-0 3-1-0 3-2-0 3-2-0 17-5-0 9-2-1 9-3-0	SMITS, DERR 14-5-0 10-8-0 7-4-2 12-6-3 4-6-0 5-3-1 5-1-0 2-2-0 4-3-0 12-6-1 3-2-0 6-2-4 7-7-2 0-1-0 10-2-1 8-2-0 11-5-1 10-4-2 2-3-1	MCMILLAN,M 8-7-1 5-3-2 3-0-1 5-0-0 2-2-0 2-2-0 2-2-0 2-2-0 2-2-0 3-1-0 2-0-0 0-2-1 6-2-0 4-1-1 6-3-0 0-4-0 0-1-1 3-1-0 2-1-0	KISER, JOHN 8-4-2 9-9-0 7-1-2 6-3-2 5-6-3 0-0-0 3-4-0 2-4-0 0-2-0 1-1-1 2-6-0 6-6-2 0-4-0 2-0-1 DNP DNP DNP DNP DNP DNP			
NORTH PARK TRINITYCHRISTIAN at SIUE SELOUISIANA SAMFORD vs Kent State vs UNCW UTAH STATE at #21/21 Purdue at Ball State at Northwestern at Santa Clara at UC Riverside at Indiana State MISSOURISTATE at Bradley SOUTHERNILLINOIS DRAKE at UNI at Missouri State	11-10-17 11-13-17 11/15/17 11-21-17 11/24/17 11/25/17 11/25/17 11/25/17 12/07/17 12/9/17 12/14/17 12/18/17 12/20/17 12-28-17 12-31-17 01-03-18 01-06-18 01-10-18 01/13/18 01/17/18	88-46 83-46 94-69 83-50 88-67 77-67 72-65 50-80 70-71 50-84 76-68 60-73 64-73 50-67 71-80 83-72 77-60 76-81 57-64	W W W W W U U U L L L U U U U L L	SOROLLA, JA DNP DNP 8-1-0 2-2-0 2-3-1 0-0-0 8-8-1 16-8-0 4-10-0 4-2-1 4-2-0 4-2-1 4-2-0 4-4-0 6-4-1 2-2-0 3-1-0 3-2-0 3-1-0 3-2-0 17-5-0 9-2-1 9-3-0 1-4-0	SMITS,DERR 14-5-0 10-8-0 7-4-2 12-6-3 4-6-0 5-3-1 5-1-0 2-2-0 4-3-0 12-6-1 3-2-0 6-2-4 7-7-2 0-1-0 10-2-1 8-2-0 11-5-1 10-4-2 2-3-1 8-3-0	MCMILLAN,M 8-7-1 5-3-2 3-0-1 5-0-0 2-2-0 2-2-0 0-2-0 2-2-0 3-1-0 2-0-0 0-2-1 6-2-0 4-1-1 6-3-0 0-4-0 0-1-1 3-1-0 2-1-0 3-0-1	KISER, JOHN 8-4-2 9-9-0 7-1-2 6-3-2 5-6-3 0-0-0 3-4-0 2-4-0 0-2-0 1-1-1 2-6-0 6-6-2 0-4-0 2-0-1 DNP DNP DNP DNP DNP DNP DNP DNP			
NORTH PARK TRINITYCHRISTIAN at SIUE SELOUISIANA SAMFORD vs Kent State vs UNCW UTAH STATE at #21/21 Purdue at Ball State at Northwestern at Santa Clara at UC Riverside at Indiana State MISSOURISTATE at Bradley SOUTHERNILLINOIS DRAKE at UNI	11-10-17 11-13-17 11/15/17 11-21-17 11/24/17 11/25/17 11-28-17 12/07/17 12/14/17 12/18/17 12/20/17 12/20/17 12-28-17 12-31-17 01-03-18 01-06-18 01-10-18 01/13/18 01/17/18 01-21-18 01-24-18	88-46 83-46 94-69 83-50 88-67 77-67 72-65 50-80 70-71 50-84 76-68 60-73 64-73 50-67 71-80 83-72 77-60 76-81	W W W W W U U U U U U U U U U U U U U U	SOROLLA, JA DNP BNP 8-1-0 2-2-0 2-3-1 0-0-0 8-8-1 16-8-0 4-10-0 4-2-1 4-2-0 4-2-1 4-2-0 4-4-0 6-4-1 2-2-0 3-1-0 3-2-0 17-5-0 9-2-1 9-3-0	SMITS, DERR 14-5-0 10-8-0 7-4-2 12-6-3 4-6-0 5-3-1 5-1-0 2-2-0 4-3-0 12-6-1 3-2-0 6-2-4 7-7-2 0-1-0 10-2-1 8-2-0 11-5-1 10-4-2 2-3-1 8-3-0 11-6-1 9-2-1	MCMILLAN,M 8-7-1 5-3-2 3-0-1 5-0-0 2-2-0 2-2-0 2-2-0 2-2-0 2-2-0 3-1-0 2-0-0 0-2-1 6-2-0 4-1-1 6-3-0 0-4-0 0-1-1 3-1-0 2-1-0	KISER, JOHN 8-4-2 9-9-0 7-1-2 6-3-2 5-6-3 0-0-0 3-4-0 2-4-0 0-2-0 1-1-1 2-6-0 6-6-2 0-4-0 2-0-1 DNP DNP DNP DNP DNP DNP DNP DNP			
NORTH PARK TRINITYCHRISTIAN at SIUE SELOUISIANA SAMFORD vs Kent State vs UNCW UTAH STATE at #21/21 Purdue at Ball State at Northwestern at Santa Clara at UC Riverside at Indiana State MISSOURISTATE at Bradley SOUTHERNILLINOIS DRAKE at UNI at Missouri State LOYOLACHICAGO EVANSVILLE at Illinois State	11-10-17 11-13-17 11/15/17 11-21-17 11/24/17 11/25/17 11/25/17 11-28-17 12/07/17 12/14/17 12/18/17 12/20/17 12/14/17 12/20/17 12-28-17 12-31-17 01-03-18 01-06-18 01-06-18 01-10-18 01/13/18 01/17/18 01-21-18 01-24-18 01/27/18	88-46 83-46 94-69 83-50 88-67 77-67 79-70 72-65 50-80 70-71 50-84 76-68 60-73 64-73 50-67 71-80 83-72 77-60 76-81 57-64 54-70 65-75 65-76	W W W W W W U L L L L L L L L	SOROLLA, JA DNP DNP 8-1-0 2-2-0 2-3-1 0-0-0 8-8-1 16-8-0 4-10-0 4-2-1 4-2-0 4-2-1 4-2-0 4-4-0 6-4-1 2-2-0 3-1-0 3-2-0 17-5-0 9-2-1 9-3-0 1-4-0 0-2-0 2-3-0 0-1-0	SMITS, DERR 14-5-0 10-8-0 7-4-2 12-6-3 4-6-0 5-3-1 5-1-0 2-2-0 4-3-0 12-6-1 3-2-0 6-2-4 7-7-2 0-1-0 10-2-1 8-2-0 11-5-1 10-4-2 2-3-1 8-3-0 14-6-1 9-2-1 17-5-0	MCMILLAN,M 8-7-1 5-3-2 3-0-1 5-0-0 7-0-0 2-2-0 2-2-0 2-2-0 3-1-0 2-0-0 0-2-1 6-2-0 4-1-1 6-3-0 0-4-0 0-1-1 3-1-0 2-1-0 3-0-1 3-0-1 2-0-1 12-2-0 0-0-1	KISER, JOHN 8-4-2 9-9-0 7-1-2 6-3-2 5-6-3 0-0-0 3-4-0 2-4-0 0-2-0 1-1-1 2-6-0 6-6-2 0-4-0 2-0-1 DNP DNP DNP DNP DNP DNP DNP DNP			
NORTH PARK TRINITYCHRISTIAN at SIUE SELOUISIANA SAMFORD vs Kent State vs UNCW UTAHSTATE at #21/21 Purdue at Ball State at Northwestern at Santa Clara at UC Riverside at Indiana State MISSOURISTATE at Bradley SOUTHERNILLINOIS DRAKE at UNI at Missouri State LOYOLACHICAGO EVANSVILLE at Illinois State INDIANASTATE	11-10-17 11-13-17 11/15/17 11-21-17 11/24/17 11/25/17 11/25/17 11/28-17 12/07/17 12/14/17 12/18/17 12/18/17 12/20/17 12/28-17 12-28-17 12-31-17 01-03-18 01-06-18 01/13/18 01/17/18 01-21-18 01/27/18 01/27/18	88-46 83-46 94-69 83-50 88-67 77-67 79-76 50-80 70-71 50-84 76-68 60-73 64-73 50-67 71-80 83-72 77-60 76-81 57-64 54-76 65-75 65-76 69-63	W W W W W U L L L L L L L L L L L L L	SOROLLA, JA DNP DNP 8-1-0 2-2-0 2-3-1 0-0-0 8-8-1 16-8-0 4-10-0 4-2-1 4-2-0 4-2-1 4-2-0 6-4-1 2-2-0 3-1-0 3-2-0 17-5-0 9-2-1 9-3-0 1-4-0 0-2-0 2-3-0 0-1-0 1-5-1	SMITS, DERR 14-5-0 10-8-0 7-4-2 12-6-3 4-6-0 5-3-1 5-1-0 2-2-0 4-3-0 12-6-1 3-2-0 6-2-4 7-7-2 0-1-0 10-2-1 8-2-0 11-5-1 10-4-2 2-3-1 8-3-0 14-6-1 9-2-1 17-5-0 7-6-0	MCMILLAN,M 8-7-1 5-3-2 3-0-1 5-0-0 7-0-0 2-2-0 2-2-0 2-2-0 3-1-0 2-0-0 0-2-1 6-2-0 4-1-1 6-3-0 0-4-0 0-1-1 3-1-0 2-1-0 3-0-1 2-0-1 2-0-1 2-0-1 2-0-1 2-0-1 0-0-0	KISER, JOHN 8-4-2 9-9-0 7-1-2 6-3-2 5-6-3 0-0-0 3-4-0 2-4-0 0-2-0 1-1-1 2-6-0 6-6-2 0-4-0 2-0-1 DNP DNP DNP DNP DNP DNP DNP DNP			
NORTH PARK TRINITYCHRISTIAN at SIUE SELOUISIANA SAMFORD vs Kent State vs UNCW UTAHSTATE at #21/21 Purdue at Ball State at Northwestern at Santa Clara at UC Riverside at Indiana State MISSOURISTATE at Bradley SOUTHERNILLINOIS DRAKE at UNI at Missouri State LOYOLACHICAGO EVANSVILLE at IIInois State IINDIANASTATE at Southern Illinois	11-10-17 11-13-17 11/15/17 11-21-17 11/24/17 11/25/17 11/25/17 11/28-17 12/07/17 12/14/17 12/18/17 12/18/17 12/20/17 12-28-17 12-31-17 01-03-18 01-06-18 01-06-18 01/13/18 01/17/18 01-21-18 01-24-18 01-27/18 01-27/18 01-31-18 2/3/18	88-46 83-46 94-69 83-50 88-67 77-67 72-65 50-80 70-71 50-84 76-68 60-73 64-73 50-67 71-80 83-72 77-60 76-81 57-64 54-70 65-75 65-76 69-63 59-65	W W W W W W U L L L L L L L L	SOROLLA, JA DNP DNP 8-1-0 2-2-0 2-3-1 0-0-0 8-8-1 16-8-0 4-10-0 4-2-1 4-2-0 4-4-0 6-4-1 2-2-0 3-1-0 3-1-0 3-2-0 3-1-0 3-2-0 9-2-1 9-3-0 1-4-0 0-2-0 2-3-0 0-1-0 1-5-1 6-4-0	SMITS, DERR 14-5-0 10-8-0 7-4-2 12-6-3 4-6-0 5-3-1 5-1-0 2-2-0 4-3-0 12-6-1 3-2-0 6-2-4 7-7-2 0-1-0 10-2-1 8-2-0 11-5-1 10-4-2 2-3-1 8-3-0 14-6-1 9-2-1 17-5-0 7-6-0 7-0-1	MCMILLAN,M 8-7-1 5-3-2 3-0-1 5-0-0 7-0-0 2-2-0 0-2-0 0-2-0 0-2-0 0-2-1 0-2-1 6-2-0 4-1-1 6-3-0 0-4-0 0-1-1 3-1-0 2-1-0 3-0-1 2-0-1 2-0-1 12-2-0 0-2-1 0-0-1 0-0-1	KISER, JOHN 8-4-2 9-9-0 7-1-2 6-3-2 5-6-3 0-0-0 3-4-0 2-4-0 0-2-0 1-1-1 2-6-0 6-6-2 0-4-0 2-0-1 DNP DNP DNP DNP DNP DNP DNP DNP			
NORTH PARK TRINITYCHRISTIAN at SIUE SELOUISIANA SAMFORD vs Kent State vs UNCW UTAH STATE at #21/21 Purdue at Ball State at Northwestern at Santa Clara at UC Riverside at Indiana State MISSOURISTATE at Bradley SOUTHERNILLINOIS DRAKE at UNI at Missouri State LOYOLACHICAGO EVANSVILLE at Illinois State INDIANASTATE at Southern Illinois at Evansville ILLINOISSTATE	11-10-17 11-13-17 11/15/17 11-21-17 11/24/17 11/25/17 11/25/17 11/25/17 12/07/17 12/9/17 12/14/17 12/14/17 12/18/17 12/20/17 12-28-17 12-31-17 01-03-18 01-06-18 01-10-18 01/13/18 01-21-18 01/27/18 01-21-18 01/27/18 02-11-18	88-46 83-46 94-69 83-50 88-67 77-67 72-65 50-80 70-71 50-84 76-68 60-73 64-73 50-84 76-68 60-73 64-73 50-67 71-80 83-72 77-60 83-72 77-60 83-72 77-60 65-75 65-76 69-63 59-63 59-63 74-58	W W W W W U L L L L L L L L L L L L L L	SOROLLA, JA DNP DNP 8-1-0 2-2-0 2-3-1 0-0-0 8-8-1 16-8-0 4-10-0 4-2-1 4-2-1 4-2-0 4-4-0 6-4-1 2-2-0 3-1-0 3-2-0 3-1-0 3-2-0 9-2-1 9-3-0 1-4-0 0-2-0 2-3-0 0-1-0 1-5-1 6-4-0 4-4-0 0-1-0	SMITS, DERR 14-5-0 10-8-0 7-4-2 12-6-3 4-6-0 5-3-1 5-1-0 2-2-0 4-3-0 12-6-1 3-2-0 6-2-4 7-7-2 0-1-0 10-2-1 8-2-0 11-5-1 10-4-2 2-3-1 8-3-0 14-6-1 9-2-1 17-5-0 7-6-0 7-6-0 7-0-1 0-1-1 5-2-0	MCMILLAN,M 8-7-1 5-3-2 3-0-1 5-0-0 2-2-0 2-2-0 2-2-0 2-2-0 2-2-0 3-1-0 2-0-0 0-2-1 6-2-0 4-1-1 6-3-0 0-2-1 6-3-0 0-1-1 3-1-0 2-1-0 3-0-1 12-2-0 0-0-1 12-2-0 0-0-1 0-0-1 5-2-0 0-0-0	KISER, JOHN 8-4-2 9-9-0 7-1-2 6-3-2 5-6-3 0-0-0 3-4-0 2-4-0 0-2-0 1-1-1 2-6-0 6-6-2 0-4-0 2-0-1 DNP DNP DNP DNP DNP DNP DNP DNP			
NORTH PARK TRINITYCHRISTIAN at SIUE SELOUISIANA SAMFORD vs Kent State vs UNCW UTAH STATE at #21/21 Purdue at Ball State at Northwestern at Santa Clara at UC Riverside at Indiana State MISSOURISTATE at Bradley SOUTHERNILLINOIS DRAKE at UNI at Missouri State LOYOLACHICAGO EVANSVILLE at Illinois State INDIANASTATE at Southern Illinois at Evansville ILLINOISSTATE at Loyola Chicago	11-10-17 11-13-17 11/15/17 11-21-17 11/24/17 11/25/17 11/25/17 11/25/17 12/07/17 12/9/17 12/14/17 12/18/17 12/20/17 12/20/17 12/28-17 12-28-17 12-31-17 01-03-18 01-06-18 01-10-18 01/13/18 01-21-18 01/27/18 01-21-18 01/27/18 02-11-18 02/14/18	88-46 83-46 94-69 83-50 88-67 77-67 79-70 72-65 50-80 70-71 50-84 76-68 60-73 64-73 50-67 71-80 83-72 77-60 76-81 57-64 54-70 65-75 65-76 69-63 59-65 59-65 59-65 59-65 59-65 59-65 74-58 71-80	W W W W W W U L L L U W U L L L L U U L L L U U L L L U U L	SOROLLA, JA DNP DNP 8-1-0 2-2-0 2-3-1 0-0-0 8-8-1 16-8-0 4-10-0 4-2-1 4-2-0 4-4-0 6-4-1 2-2-0 3-1-0 3-2-0 3-1-0 3-2-0 17-5-0 9-2-1 9-3-0 1-4-0 0-2-0 2-3-0 0-1-0 1-5-1 6-4-0 4-4-0 0-1-0 12-5-0	SMITS, DERR 14-5-0 10-8-0 7-4-2 12-6-3 4-6-0 5-3-1 5-1-0 2-2-0 4-3-0 12-6-1 3-2-0 6-2-4 7-7-2 0-1-0 10-2-1 8-2-0 11-5-1 10-4-2 2-3-1 8-3-0 14-6-1 9-2-1 17-5-0 7-6-0 7-0-1 0-1-1 5-2-0 2-3-1	MCMILLAN,M 8-7-1 5-3-2 3-0-1 5-0-0 2-2-0 2-2-0 0-2-0 2-2-0 0-2-0 2-2-0 0-2-1 6-2-0 0-2-1 6-2-0 4-1-1 6-3-0 0-4-0 0-1-1 3-1-0 2-1-0 3-0-1 2-1-0 3-0-1 2-0-1 12-2-0 0-0-1 0-0-1 0-0-1 0-0-1 0-0-1 0-0-1 0-0-1 0-0-0 0-0-1 0-0-0 0-0-1 0-0-0 0-0-1 0-0-0 0-0-1 0-0-0 0-0-1 0-0-0 0-0-1 0-1	KISER, JOHN 8-4-2 9-9-0 7-1-2 6-3-2 5-6-3 0-0-0 3-4-0 2-4-0 0-2-0 1-1-1 2-6-0 6-6-2 0-4-0 2-0-1 DNP DNP DNP DNP DNP DNP DNP DNP			
NORTH PARK TRINITYCHRISTIAN at SIUE SELOUISIANA SAMFORD vs Kent State vs UNCW UTAH STATE at #21/21 Purdue at Ball State at Northwestern at Santa Clara at UC Riverside at Indiana State MISSOURISTATE at Bradley SOUTHERNILLINOIS DRAKE at UNI at Missouri State LOYOLACHICAGO EVANSVILLE at Illinois State INDIANASTATE at Southern Illinois at Evansville ILLINOISSTATE at Loyola Chicago BRADLEY	11-10-17 11-13-17 11/15/17 11-21-17 11/24/17 11/25/17 11/25/17 11/25/17 12/07/17 12/07/17 12/14/17 12/18/17 12/20/17 12/28-17 12/20/17 12/28-17 12/20/17 12/28-17 12-31-17 01-03-18 01-06-18 01-10-18 01/17/18 01-21-18 01/27/18 01-21-18 01/27/18 02-11-18 02/14/18 02/17/18	88-46 83-46 94-69 83-50 88-67 77-67 79-70 72-65 50-80 70-71 50-84 76-68 60-73 64-73 50-67 71-80 83-72 77-60 76-81 57-64 54-70 65-75 65-76 69-63 59-65 59-63 59-65 59-63 74-58 71-80 77-64	W W W W W U L L L L L L L U W U L L L U W L L L W U U W U U W U U W W W W	SOROLLA, JA DNP DNP 8-1-0 2-2-0 2-3-1 0-0-0 8-8-1 16-8-0 4-10-0 4-2-1 4-2-0 4-2-1 4-2-0 4-4-0 6-4-1 2-2-0 3-1-0 3-2-0 17-5-0 9-2-1 9-3-0 1-4-0 0-2-0 2-3-0 0-1-0 1-5-1 6-4-0 4-4-0 0-1-0 12-5-0 8-2-1	SMITS, DERR 14-5-0 10-8-0 7-4-2 12-6-3 4-6-0 5-3-1 5-1-0 2-2-0 4-3-0 12-6-1 3-2-0 6-2-4 7-7-2 0-1-0 10-2-1 8-2-0 11-5-1 10-4-2 2-3-1 8-3-0 14-6-1 9-2-1 17-5-0 7-6-0 7-0-1 0-1-1 5-2-0 2-3-1 9-2-0	MCMILLAN,M 8-7-1 5-3-2 3-0-1 5-0-0 7-0-0 2-2-0 2-2-0 2-2-0 3-1-0 2-2-0 3-1-0 0-2-1 6-2-0 4-1-1 6-3-0 0-4-0 0-1-1 3-1-0 3-1-0 3-1-1 3-1-0 3-0-1 12-2-0 0-0-1 12-2-0 0-0-1 0-0-1 5-2-0 0-0-1 2-2-0 0-0-1 2-2-0 2-2-2-2-	KISER, JOHN 8-4-2 9-9-0 7-1-2 6-3-2 5-6-3 0-0-0 3-4-0 2-4-0 0-2-0 1-1-1 2-4-0 6-6-2 0-4-0 2-0-1 DNP DNP DNP DNP DNP DNP DNP DNP			
NORTH PARK TRINITYCHRISTIAN at SIUE SELOUISIANA SAMFORD vs Kent State vs UNCW UTAH STATE at #21/21 Purdue at Ball State at Northwestern at Santa Clara at UC Riverside at Indiana State MISSOURISTATE at Bradley SOUTHERNILLINOIS DRAKE at UNI at Missouri State LOYOLACHICAGO EVANSVILLE at Illinois State INDIANASTATE at Southern Illinois at Evansville ILLINOISSTATE at Loyola Chicago	11-10-17 11-13-17 11/15/17 11-21-17 11/24/17 11/25/17 11/25/17 11/25/17 12/07/17 12/9/17 12/14/17 12/18/17 12/20/17 12/20/17 12/28-17 12-28-17 12-31-17 01-03-18 01-06-18 01-10-18 01/13/18 01-21-18 01/27/18 01-21-18 01/27/18 02-11-18 02/14/18	88-46 83-46 94-69 83-50 88-67 77-67 79-70 72-65 50-80 70-71 50-84 76-68 60-73 64-73 50-67 71-80 83-72 77-60 76-81 57-64 54-70 65-75 65-76 69-63 59-65 59-65 59-65 59-65 59-65 59-65 74-58 71-80	W W W W W W U L L L U W U L L L W U L L W L L W L L W L L W L L W L L U W L L L V W U V W W W W W W W W W W W W W W W W	SOROLLA, JA DNP DNP 8-1-0 2-2-0 2-3-1 0-0-0 8-8-1 16-8-0 4-10-0 4-2-1 4-2-0 4-4-0 6-4-1 2-2-0 3-1-0 3-2-0 3-1-0 3-2-0 17-5-0 9-2-1 9-3-0 1-4-0 0-2-0 2-3-0 0-1-0 1-5-1 6-4-0 4-4-0 0-1-0 12-5-0	SMITS, DERR 14-5-0 10-8-0 7-4-2 12-6-3 4-6-0 5-3-1 5-1-0 2-2-0 4-3-0 12-6-1 3-2-0 6-2-4 7-7-2 0-1-0 10-2-1 8-2-0 11-5-1 10-4-2 2-3-1 8-3-0 14-6-1 9-2-1 17-5-0 7-6-0 7-0-1 0-1-1 5-2-0 2-3-1	MCMILLAN,M 8-7-1 5-3-2 3-0-1 5-0-0 2-2-0 2-2-0 0-2-0 2-2-0 0-2-0 2-2-0 0-2-1 6-2-0 0-2-1 6-2-0 4-1-1 6-3-0 0-4-0 0-1-1 3-1-0 2-1-0 3-0-1 2-1-0 3-0-1 2-0-1 12-2-0 0-0-1 0-1	KISER, JOHN 8-4-2 9-9-0 7-1-2 6-3-2 5-6-3 0-0-0 3-4-0 2-4-0 0-2-0 1-1-1 2-6-0 6-6-2 0-4-0 2-0-1 DNP DNP DNP DNP DNP DNP DNP DNP			

Opponent	Date	Score	Points	Rebounds	Assists	Steals	Blocked shots
NORTH PARK	11-10-17	88-46	20-Bradford, Micah	10-Golder, Markus	3-Walker, Tevonn	2-Golder, Markus	1-McMillan, Mileek Kiser, John Linssen, Marten
TRINITYCHRISTIAN	11-13-17	83-46	18-Walker, Tevonn	9-Kiser, John	4-Evelyn, Bakari	4-Walker, Tevonn	3-Golder, Markus
at SIUE	11/15/17	94-69	22-Walker, Tevonn	6-Joseph, Max	7-Evelyn, Bakari	4-Walker, Tevonn	1-Golder, Markus McMillan, Mileek
SELOUISIANA	11-19-17	83-50	18-Burton, Joe	6-Smits, Derrik	4-Evelyn, Bakari	2-Evelyn, Bakari Walker, Tevonn	1-Evelyn, Bakari Sorolla, Jaume
SAMFORD	11-21-17	88-67	26-Walker, Tevonn	9-Walker, Tevonn	6-Joseph, Max	3-Walker, Tevonn	1-Burton, Joe McMillan, Mileek Golder, Markus Sorolla, Jaume
vs Kent State	11/24/17	77-67	17-Walker, Tevonn	7-Linssen, Marten	6-Evelyn, Bakari	2-Linssen, Marten Evelyn, Bakari	2-Burton, Joe
vs UNCW	11/25/17	79-70	30-Evelyn, Bakari	8-Sorolla, Jaume Evelyn, Bakari	1-Evelyn, Bakari Golder, Markus Sorolla, Jaume	2-Joseph, Max	2-Sorolla, Jaume
UTAHSTATE	11-28-17	72-65	25-Walker, Tevonn	9-Walker, Tevonn	4-Evelyn, Bakari	2-Walker, Tevonn	2-Sorolla, Jaume
at #21/21 Purdue	12/07/17	50-80	19-Burton, Joe	10-Sorolla, Jaume	2-Bradford, Micah	2-Walker, Tevonn	2-Smits, Derrik
at Ball State	12/9/17	70-71	17-Burton, Joe	11-Joseph, Max	6-Evelyn, Bakari	2-Evelyn, Bakari Joseph, Max	2-Burton, Joe
at Northwestern	12/14/17	50-84	16-Burton, Joe	6-Kiser, John Golder, Markus	3-Bradford, Micah	1-Evelyn, Bakari Linssen, Marten Bradford, Micah Golder, Markus	1-Linssen, Marten Smits, Derrik Burton, Joe Sorolla, Jaume
at Santa Clara	12/18/17	76-68	14-Burton, Joe	6-Kiser, John	4-Joseph, Max Evelyn, Bakari Golder, Markus Smits, Derrik	4-Joseph, Max	1-Sorolla, Jaume Kiser, John Golder, Markus
at UC Riverside	12/20/17	60-73	15-Joseph, Max	7-Smits, Derrik	3-Joseph, Max Evelyn, Bakari	3-Evelyn, Bakari Golder, Markus Joseph, Max	1-Bradford, Micah
at Indiana State	12-28-17	64-73	19-Evelyn, Bakari Walker, Tevonn	7-Joseph, Max	2-Linssen, Marten	2-Joseph, Max Golder, Markus	None
MISSOURISTATE	12-31-17	50-67	13-Joseph, Max	5-Joseph, Max	2-Joseph, Max	2-Joseph, Max Walker, Tevonn	1-Evelyn, Bakari Sorolla, Jaume
at Bradley	01-03-18	71-80	25-Walker, Tevonn	7-Walker, Tevonn	3-Golder, Markus Bradford, Micah	2-Bradford, Micah Walker, Tevonn	1-Linssen, Marten Golder, Markus
SOUTHERNILLINOIS	01-06-18		17-Sorolla, Jaume Joseph, Max	8-Walker, Tevonn	6-Bradford, Micah	2-Golder, Markus Walker, Tevonn	2-Smits, Derrik
DRAKE	01-10-18		26-Walker, Tevonn	6-Walker, Tevonn	8-Joseph, Max	3-McMillan, Mileek	1-Evelyn, Bakari Sorolla, Jaume
at UNI	01/13/18	76-81	19-Evelyn, Bakari	6-Golder, Markus	9-Bradford, Micah	5-Walker, Tevonn	1-Golder, Markus Sorolla, Jaume Linssen, Marten
at Missouri State	01/17/18	57-64	12-Golder, Markus	7-Joseph, Max	3-Bradford, Micah	3-Joseph, Max Evelyn, Bakari Golder, Markus	1-Joseph, Max Smits, Derrik Sorolla, Jaume Bradford, Micah
LOYOLACHICAGO	01-21-18	54-70	19-Evelyn, Bakari	6-Smits, Derrik Kiser, John	2-Evelyn, Bakari	3-Evelyn, Bakari	2-Golder, Markus Smits, Derrik
EVANSVILLE	01-24-18	65-75	17-Evelyn, Bakari	6-Golder, Markus Joseph, Max	4-Evelyn, Bakari	2-Evelyn, Bakari Walker, Tevonn	3-Sorolla, Jaume

Opponent	Date	Score	Points	Rebounds	Assists	Steals	Blocked shots
				Walker, Tevonn			
at Illinois State	01/27/18	65-76	20-Evelyn, Bakari	7-Kiser, John	4-Evelyn, Bakari	4-Evelyn, Bakari	1-Joseph, Max
INDIANASTATE	01-31-18	69-63	20-Evelyn, Bakari	6-Smits, Derrik	2-Evelyn, Bakari Walker, Tevonn Joseph, Max	4-Walker, Tevonn Joseph, Max	3-Smits, Derrik
at Southern Illinois	2/3/18	59-65	16-Walker, Tevonn	9-Evelyn, Bakari	5-Golder, Markus	2-Joseph, Max	1-Smits, Derrik Sorolla, Jaume
at Evansville	2/7/18	59-63	15-Evelyn, Bakari Golder, Markus	6-Kiser, John	4-Evelyn, Bakari	3-Sorolla, Jaume	4-Sorolla, Jaume
ILLINOISSTATE	02-11-18	74-58	22-Evelyn, Bakari	9-Kiser, John	5-Joseph, Max Walker, Tevonn	3-Joseph, Max Walker, Tevonn	2-Kiser, John
at Loyola Chicago	02/14/18	71-80	18-Walker, Tevonn	8-Kiser, John	5-Walker, Tevonn	1-Walker, Tevonn Evelyn, Bakari Joseph, Max	3-Sorolla, Jaume
BRADLEY	02/17/18	77-64	16-Golder, Markus	7-Golder, Markus	6-Joseph, Max	1-Evelyn, Bakari Joseph, Max Walker, Tevonn Sorolla, Jaume	4-Sorolla, Jaume
UNI	02/20/18	63-68	19-Evelyn, Bakari	5-Golder, Markus	3-Golder, Markus	2-Bradford, Micah Evelyn, Bakari	1-Sorolla, Jaume Golder, Markus
at Drake	02/24/18	69-64	22-Smits, Derrik	9-Walker, Tevonn Golder, Markus	4-Evelyn, Bakari	2-Bradford, Micah	1-McMillan, Mileek Smits, Derrik Kiser, John

Individual Career History

Bradford, Micah																			
Season 2016-17 2017-18 TOTAL	gp-gs 33-11 30-0 63-11	min/avg 461/14.0 485/16.2 946/15.0	Total fg-fga 46-149 52-154 98-303	pct .309 .338 .323	3-Point fg-fga 25-85 23-87 48-172	pct .294 .264 .279	24-49	pct .560 .490 .514	off 5 4 9		ds tot 47 43 90	avg 1.4 1.4 1.4	pf 48 59 107	fo 0 1 1	ast 26 63 89	to 38 37 75	blk 0 2 2	stl 12 21 33	scoringptsavg1314.01515.02824.5
Season 2015-16* 2017-18 TOTAL All* * Statistics fr	gp-gs 18-0 31-31 31-31 49-31	min/avg 88/4.9 971/31.3 971/31.3 1059/21.6	Total fg-fga 7-23 135-300 135-300 142-323	pct .304 .450 .450 .440	3-Point fg-fga 2-15 54-143 54-143 56-158	pct .133 .378 .378 .354	F-Throws ft-fta 8-8 1. 65-82 . 65-82 .	pct .000 .793 .793 .811	off 2 8 8 10	7 84 84	ds tot 9 92 92 101	avg 0.5 3.0 3.0 2.1	pf 14 68 68 82	fo 0 0 0	ast 4 90 90 94	to 8 88 88 96	blk 0 3 3 3	stl 0 43 43 43	Scoringptsavg241.338912.538912.54138.4
Statistics in	ompriori	cam/school					Coldor Ma	rkuc			_								
Season 2017-18 TOTAL	gp-gs 31-5 31-5	min/avg 700/22.6 700/22.6	Total fg-fga 106-216 106-216	pct .491 .491	3-Point fg-fga 31-74 31-74	pct .419 .419		pct .817 .817	off 26 26	109 1	ds tot 135 135	avg 4.4 4.4	pf 72 72	fo 3 3	ast 39 39	to 49 49	blk 15 15	stl 26 26	Scoring pts avg 292 9.4 292 9.4
Hazen, Parker																			
Season 2017-18 TOTAL	gp-gs 21-11 21-11	min/avg 175/8.3 175/8.3	Total fg-fga 6-20 6-20	pct .300 .300	3-Point fg-fga 0-6 0-6	pct .000 .000		pct .571 .571	off 8 8	17	ds tot 25 25	avg 1.2 1.2	pf 22 22	fo 0 0	<u>ast</u> 4 4	<u>to</u> 19 19	blk 1 1	stl 1 1	Scoring pts avg 20 1.0 20 1.0
							Joseph, N	Max											
Season 2014-15 2015-16 2016-17 2017-18 TOTAL	gp-gs 28-0 24-1 32-3 31-20 115-24	min/avg 306/10.9 178/7.4 705/22.0 817/26.4 2006/17.4	Total fg-fga 16-37 9-34 60-145 81-167 166-383	pct .432 .265 .414 .485 .433	3-Point fg-fga 4-12 2-14 21-63 17-47 44-136	pct .333 .143 .333 .362 .324	15-23 . 41-57 . 48-80 .	pct .536 .652 .719 .600 .633	off 9 8 28 30 75	15 65 103 1	ds <u>tot</u> 28 23 93 133 277	avg 1.0 1.0 2.9 4.3 2.4	pf 31 18 77 72 198	fo 1 2 2 5	ast 31 18 57 64 170	to 27 11 32 45 115	blk 3 0 10 2 15	stl 8 12 27 47 94	Scoringptsavg511.8351.51825.72277.34954.3
							Kiser, Jo	hn											
Season 2016-17 2017-18 TOTAL	gp-gs 25-1 25-3 50-4	min/avg 245/9.8 460/18.4 705/14.1	Total fg-fga 18-32 19-48 37-80	pct .563 .396 .463	3-Point fg-fga 1-9 9-26 10-35	pct .111 .346 .286	25-33 .	pct .800 .758 .767	off 17 27 44	36 68	ds tot 53 95 148	avg 2.1 3.8 3.0	pf 27 42 69	fo 0 1 1	ast 16 22 38	to 6 12 18	blk 6 6 12	stl 4 12 16	Scoringptsavg451.8722.91172.3
							Linssen, M	arter	1										
<u>Season</u> 2017-18 TOTAL	gp-gs 22-0 22-0	min/avg 163/7.4 163/7.4	Total fg-fga 13-30 13-30	pct .433 .433	3-Point <u>fg-fga</u> 0-0 0-0	pct .000 .000	19-33 .	pct .576 .576	off 15 15	29	ds tot 44 44	avg 2.0 2.0	pf 39 39	fo 2 2	<u>ast</u> 6 6	to 15 15	blk 7 7	stl 12 12	Scoring pts avg 45 2.0 45 2.0
McMillan, Mileek																			
<u>Season</u> 2017-18 TOTAL	gp-gs 31-17 31-17	min/avg 332/10.7 332/10.7	Total <u>fg-fga</u> 36-87 36-87	pct .414 .414	3-Point fg-fga 16-44 16-44	pct .364 .364		pct .778 .778	off 8 8		ds tot 46 46	avg 1.5 1.5	pf 60 60	fo 2 2	<u>ast</u> 11 11	to 34 34	blk 7 7	stl 5 5	Scoring pts avg 102 3.3 102 3.3

Individual Career History

					Smits, Derrik															
			Total		3-Point	3-Point F-Throws		Rebounds										Scori	ng	
Season	gp-gs	min/avg	fg-fga	pct	fg-fga	pct	ft-fta	pct	off	def	tot	avg	pf	fo	ast	to	blk	stl	pts	avg
2016-17	33-15	424/12.8	48-100	.480	0-3	.000	16-38	.421	24	47	71	2.2	75	2	25	36	17	4	112	3.4
2017-18	31-17	547/17.6	90-155	.581	0-0	.000	52-80	.650	43	66	109	3.5	74	1	23	62	20	6	232	7.5
TOTAL	64-32	971/15.2	138-255	.541	0-3	.000	68-118	.576	67	113	180	2.8	149	3	48	98	37	10	344	5.4
	· · · · · ·																			
					Sorolla, Jaume															
			Total		3-Point	oint F-Throws		Rebounds									Scori	ng		
Season	gp-gs	min/avg	fg-fga	pct	fg-fga	pct	ft-fta	pct	off	def	tot	avg	pf	fo	ast	to	blk	stl	pts	avg
2016-17	32-9	611/19.1	65-136	.478	0-1	.000	35-50	.700	51	89	140	4.4	63	1	21	26	30	5	165	5.2
2017-18	29-14	472/16.3	53-98	.541	0-1	.000	34-44	.773	43	57	100	3.4	70	2	7	25	30	11	140	4.8
TOTAL	61-23	1083/17.8	118-234	.504	0-2	.000	69-94	.734	94	146	240	3.9	133	3	28	51	60	16	305	5.0
•																				
							Walker, T	evonn												
		1		1		1		1				1						1	<u> </u>	
			Total		3-Point		F-Throws		Rebounds		unds								Scori	ng
Season	gp-gs	min/avg	fg-fga	pct	fg-fga	pct	ft-fta	pct	off	def	tot	avg	pf	fo	ast	to	blk	stl	pts	avg
2014-15	34-33	920/27.1	119-268	.444	27-79	.342	84-117	.718	37	78	115	3.4	62	0	57	52	3	37	349	10.3
2015-16	31-26	698/22.5	97-245	.396	28-92	.304	52-80	.650	28	76	104	3.4	75	2	50	41	3	24	274	8.8
2016-17	31-31	889/28.7	120-282	.426	29-100	.290	100-125	.800	45	130	175	5.6	91	2	40	41	1	41	369	11.9
2017-18	27-27	827/30.6	126-329	.383	36-131	.275	100-130	.769	32	99	131	4.9	65	1	46	48	1	47	388	14.4
TOTAL	123-117	3334/27.1	462-1124	.411	120-402	.299	336-452	.743	142	383	525	4.3	293	5	193	182	8	149	1380	11.2