2017-18



Valparaiso University Men's Basketball

Contact: AARON LEAVITT Aaron.Leavitt@valpo.edu Office: 219.464.6953 Cell: 219.476.6680 www.valpoathletics.com

Valpo Sports Media Relations Athletics-Recreation Center 1009 Union Street Valparaiso IN 46383

2017-18 Schedule and Results

	- 10 Schedule and I	
Date	- PP	ime/Result
Nov. 2	Robert Morris [exhibition]	W 117-69
Nov. 4	at Chicago State [exhibition]	W 77-42
Nov. 10	North Park	W 88-46
Nov. 13	Trinity Christian	W 83-46
Nov. 15	at SIUE	W 94-69
Nov. 19	Southeastern Louisiana!	W 83-50
Nov. 21	Samford!	W 88-67
Nov. 24	vs. Kent State!	W 77-67
Nov. 25	vs. UNCW!	W 79-70
Nov. 28	Utah State #	W 72-65
Dec. 7	at #21/21 Purdue	L 80-50
Dec. 9	at Ball State	L 71-70
Dec. 14	at Northwestern \$	L 84-50
Dec. 18	at Santa Clara	W 76-68
Dec. 20	at UC Riverside	L 73-60
Dec. 28	at Indiana State *	L 73-64
Dec. 31	Missouri State *	L 67-50
Jan. 3	at Bradley *	L 80-71
Jan. 6	Southern Illinois *	W 83-72
Jan. 10	Drake *	W 77-60
Jan. 13	at UNI *	L 81-76
Jan. 17	at Missouri State *	L 64-57
Jan. 21	Loyola *	L 70-54
Jan. 24	Evansville *	L 75-65
Jan. 27	at Illinois State *	L 76-65
Jan. 31	Indiana State *	W 69-63
Feb. 3	at Southern Illinois *	L 65-59
Feb. 7	at Evansville *	L 63-59
Feb. 11	Illinois State *	W 74-58
Feb. 14	at Loyola *	L 80-71
Feb. 17	Bradley *	8 p.m.
Feb. 20	UNI *	8 p.m.
Feb. 24	at Drake *	2 p.m.
Mar. 1-4	State Farm MVC Tournament (S	t. Louis, Mo.)

All times Central.

Home games in bold and played at Athletics-Recreation Center.

- ! Savannah Invitational (Campus sites/Savannah, Ga.) # - Mountain West/Missouri Valley Challenge
- \$ Game played at Allstate Arena (Rosemont, Ill.)
- * indicates Missouri Valley Conference game

Game #29 - Saturday, February 17 - 8 p.m. Bradley (18-10, 8-7 MVC) Athletics-Recreation Center (5,000) - Valparaiso, Ind.

Valparaiso (13-15, 4-11 MVC)

Next Up in Crusader Basketball: Two home games are left for the Valparaiso University men's basketball team in the 2017-18 season, starting with a Saturday night matchup with Bradley. The Crusaders have won back-to-back MVC games on their home court, and are looking to avenge a road loss for the third consecutive home game.

Last Time Out: Valpo went toe-to-toe with a Loyola squad which entered the game atop the Missouri Valley Conference standings on Wednesday evening in Chicago, but the Crusaders were unable to get over the hump in the late stages of the game, eventually falling to the Ramblers by an 80-71 final. The Crusaders scored 50 points in the second half after scoring just 21 first-half points, but Loyola put 52 points on the board in the second half itself.

Following the Crusaders: *TV* - MVC TV Network (Valpo viewing area - NBC Sports Chicago; other networks - FOX Sports Midwest, FOX Sports Indiana, Fox Sports Kansas City) - John Rooney (PxP) and Rich Zvosec (Analyst) *Video Streaming* - outside regional footprint [IL, IN, IA, MO] - ESPN3 *Radio*—WVUR (95.1 FM, Valparaiso)-Todd Ickow (PxP) and David Huseman (Analyst) Links for the live coverage will be available at ValpoAthletics.com.

Head Coach Matt Lottich: Matt Lottich (37-24) continued the Valparaiso University men's basketball program's run of success in his first season as head coach of the Crusaders, and is poised to keep the program at a high level as he enters his second season in charge in 2017-2018. In his first season at the helm, Lottich guided Valpo to its fifth Horizon League regular season championship in the last six years as he led the Crusaders to 24 wins and an at-large berth into the NIT.

Series Notes: Despite being located just three hours apart, there is very little history between the Crusaders and Braves. The two programs have met just four times, three of which came in a four-season stretch in the early 1980's before the fourth meeting took place earlier this season. Bradley owns a 3-1 advantage in the series, including an 80-71 victory in Peoria in the programs' first matchup as Missouri Valley Conference foes.



@ValpoBasketball



Valpo Men's Basketball

#ValpoInTheValley #GoValpo





Contact: AARON LEAVITT Aaron.Leavitt@valpo.edu Office: 219.464.6953 Cell: 219.476.6680 www.valpoathletics.com

Valpo Sports Media Relations Athletics-Recreation Center 1009 Union Street Valparaiso IN 46383

@ValpoBasketball...

- ...and @ValleyHoops
- Valpo was selected to finish in sixth place in the MVC preseason poll, finishing just 12 points behind Southern Illinois for fifth place.
- Senior Tevonn Walker represented the Crusaders among the preseason All-Conference honorees, earning Second Team accolades.

...looking back at last year

- The Crusaders are coming off of their third consecutive Horizon League regular season title and their fifth in the last six years, posting a 14-4 mark within league play and a 24-9 record overall.
- The regular season was highlighted by a win over #21 Rhode Island at the ARC the program's first win over a ranked opponent since 1998 and wins in Las Vegas over Alabama and BYU to earn the MGM Grand Main Event title.
- Valpo earned an at-large bid into the Postseason NIT for the second time in program history, falling at Illinois in a first-round matchup. The NIT berth extended the Crusaders' string of postseason appearances to seven straight seasons.
- Alec Peters was named an NABC Third Team All-American and an AP Honorable Mention All-American and claimed the Horizon League Player of the Year award.
- Peters closed out his career as the Crusaders' all-time leading scorer and rebounder.
- Shane Hammink was a Second Team All-League selection, while Tevonn Walker was named to the league's All-Defensive Team.

...notes from Loyola

- Valpo led 11-9 nearing the midway mark of the first half, but Loyola took control with a 13-3 run over a six-minute span.
- Trailing by seven at halftime, the Crusaders tied the game just 88 seconds into the second half one of four times Valpo evened the score in the second half. But the Crusaders were never able to regain the outright advantage.
- A 3-point play from Markus Golder with 11:56 to play tied the game at 42-all, but Loyola would score on 18 of its next 19 possessions to earn the win.
- After combining for just 49 first-half points, both teams exceeded that mark by themselves in a second half which finished 52-50 in favor of Loyola.
- Tevonn Walker paced four Crusaders in double figures with 18 points. The senior also added five assists without committing a turnover, matching his career high in the assist column for the second straight game.
- Golder and Jaume Sorolla both chipped in 12 points off the bench, the latter doing so while shooting 6-of-7 and also contributing five rebounds and three blocked shots.

...notes from Illinois State

- Valpo led by two points at halftime and never trailed in the second half.
- The Crusaders' lead was just 51-49 with 7:25 to play before they embarked on a 16-2 run, scoring on six of their next seven possessions including three 3-pointers from Bakari Evelyn.
- Evelyn scored a game-high 22 points, the second-highest output of his career and the third time in the last five games he has reached at least 20 points.
- Markus Golder went 7-of-10 from the floor for 16 points off the bench, just two points off of his career best.
- Tevonn Walker and Max Joseph both scored in double figures and added five assists and three steals apiece as well.
- John Kiser played 30 minutes off the bench and paced Valpo with nine rebounds to tie a career high as the Crusaders out-rebounded Illinois State 36-32.
- The Crusaders limited the Redbirds to 37.9% shooting, including just a 26.7% clip (8-of-30) from the 3-point line.

...looking ahead

- Valpo closes out the regular season with two games next week.
- The Crusaders host UNI at the ARC for Senior Night on Tuesday evening before traveling to Drake for the regular season finale Saturday afternoon.

...at the ARC

- Valpo has 14 regular season home games scheduled at the ARC this season and is 9-3 at home so far this season.
- Missouri State snapped the Crusaders' 13-game home winning streak in Valpo's first MVC home game.
- The Crusaders posted a 15-2 record in 17 home games last season, one year after setting a program record with 17 home victories.
- Valpo has recorded a 56-7 record at home since the start of the 2014-15 season.
- Since the start of the 1995-96 season, the Crusaders own a 291-63 (.822) record on their home court at the ARC.

@BradlevUMBB

- Bradley enters Saturday's game at 18-10 overall on the year and in a tie for fourth place in the MVC standings at 8-7.
- The Braves had lost three consecutive games before taking down Illinois State in Peoria in their last game.
- Bradley limits opponents to just 64 points per game, a mark which ranks 15th nationally for scoring defense.

Strength of The Valley

- This season's iteration of the Missouri Valley Conference has proven to be the Crusaders' most challenging conference slate in recent history.
- The MVC is currently ranked eighth in conference RPI and ninth in KenPom this season.
- Each of the other nine MVC programs is ranked 181st or better in RPI and 157th or better in KenPom.
- Last year, six of Valpo's nine league opponents ranked lower than the lowest MVC opponent this season in both RPI and KenPom.

Kiser Crashes the Glass

- Sophomore wing John Kiser has been hitting the boards for the Crusaders since his return from injury in mid-January.
- Kiser matched a career-best in Valpo's win over Illinois State on Sunday with nine rebounds in a career-high 30 minutes, and followed with a gamehigh eight rebounds last time out at Loyola.
- The former walk-on has paced Valpo on the glass in five of his eight games since returning from injury, grabbing at least six rebounds in all five games.

Thievery

- One area where this year's Crusader squad has excelled is in the steals category, as Valpo is averaging an MVC-best 7.8~steals/game a mark which ranks 30th nationally.
- The Crusaders are on pace for their highest steals/game average for a single season since the 2002-03 squad recorded 8.8 steals/game.
- Leading the way in the steals department is Tevonn Walker, who ranks second in the Valley with 1.9 steals/game and is on pace to crack Valpo's single-season chart in the category.
- -Walker has 45 steals this year, while Max Joseph has 44 and Bakari Evelyn 40 the first time Valpo has had three players tally 40+ steals in a season since the aforementioned 2002-03 campaign (Ali Berdiel-57; Stalin Ortiz-56; Greg Tonagel-41).





Contact: AARON LEAVITT Aaron.Leavitt@valpo.edu Office: 219.464.6953 Cell: 219.476.6680 www.valpoathletics.com Valpo Sports Media Relations Athletics-Recreation Center 1009 Union Street Valparaiso IN 46383

MVC Standings

(As of February 15)

(AS OF LED	ruary 1	3)	
	MVC		Overall	
<u>Team</u>	W-L	Pct.	W-L	Pct.
Loyola	12-3	.800	22-5	.815
Southern Illinois	10-5	.667	18-10	.643
Drake	9-6	.600	15-13	.536
Bradley	8-7	.533	18-10	.643
Illinois State	8-7	.533	14-13	.519
Missouri State	7-8	.467	17-11	.607
Evansville	6-9	.400	16-12	.571
Indiana State	6-9	.400	11-16	.407
UNI	5-10	.333	13-14	.481
Valparaiso	4-11	.267	13-15	.464

MVC Schedule

Saturday, February 17

- *Southern Illinois at Indiana State, 1 p.m.
- *UNI at Illinois State, 5 p.m.
- *Bradley at Valparaiso, 8 p.m.

Sunday, February 18

- *Loyola at Evansville, 3 p.m.
- *Drake at Missouri State, 3 p.m.

Tuesday, February 20

*UNI at Valparaiso, 8 p.m.

Wednesday, February 21

- *Evansville at Indiana State, 6 p.m.
- *Bradley at Missouri State, 7 p.m.
- *Drake at Illinois State, 7 p.m.
- *Loyola at Southern Illinois, 7 p.m.

Saturday, February 24

- *Southern Illinois at Evansville, 1 p.m.
- *Illinois State at Loyola, 1 p.m.
- *Missouri State at UNI, 1 p.m.
- *Valparaiso at Drake, 2 p.m.
- *Indiana State at Bradley, 3 p.m.

END OF REGULAR SEASON

On the Brink

- While the Crusaders are still looking for their first road win in MVC play, they have been highly competitive in most of their road contests.
- Valpo was tied with Loyola four different times in the second half of its last road game.
- The Crusaders have now been tied or led at hafltime or in the second half in six of their eight MVC road games this season.
- Overall within MVC play, home teams have won at a 73.3% clip the second-highest percentage of home victories within conference play, trailing only the Ivy League.

Moving Up the Charts

- Tevonn Walker moved into Valpo's career top-20 in scoring in early January.
- Walker surpassed Milo Stovall (1998-2002) for 16th position last time out against Loyola and now has scored 1,348 career points.
- Next up for Walker is Mike Jones (1986-90) in 15th place, who finished his career with 1,375 career points.
- Walker also moved into Valpo's career top-10 in steals last month and now ranks ninth with 147 career steals, just three behind Jamie Sykes for eighth position.

Defending the 3-Point Line

- Valpo has been strong in defending the 3-point line this season, as its opponents have connected at just a 30.6% clip from distance a mark which ranks 13th nationally.
- Eight times this year, Crusader opponents have shot 25% or worse from 3-point range.
- Valpo has held its opponents to six or fewer 3-pointers in 10 of the last 11 games the only outlier was the home win over Illinois State, where the Redbirds needed 30 attempts to hit eight 3-pointers.

We Are Young

- The Crusaders feature nine underclassmen on their roster.
- The active squad boasts two seniors, six sophomores and three freshmen.
- Valpo ranks 252nd nationally in Ken Pomeroy's experience metric, which weights the experience of each player based on minutes played the Crusaders' ranking is the lowest in The Valley.

Valpo in the Valley

- A new era begins this year for Valpo men's basketball and the athletics department and University as a whole, as the 2017-18 year is Valpo's first as a member of the Missouri Valley Conference.
- The Valley is renowned for its men's basketball success on the national stage. Since the year 2000, The Valley has earned 33 bids to the NCAA Tournament -18 automatic bids and 15 at-large berths and has posted 27 tournament victories.
- Since 2010, 12 MVC programs in the NCAA Tournament have combined for 16 victories.

Media Relations Information

Requests to cover home men's basketball games should be made through Aaron Leavitt, Assistant Director of Athletics for Media Relations, by contacting 219.464.6953 or Aaron.Leavitt@valpo.edu . Credentials and media seating are available at the ARC for working media only. Updated statistics and notes from both schools will be available in the media room.

During the week, all player and coach interview requests should be directed to Aaron Leavitt. Media planning to attend practice should call ahead to confirm practice time. Game-day interviews prior to the contest are not permitted. Coach Lottich and requested players will be available following the game in the media room.





Contact: AARON LEAVITT Aaron.Leavitt@valpo.edu Office: 219.464.6953 Cell: 219.476.6680 www.valpoathletics.com

Valpo Sports Media Relations Athletics-Recreation Center 1009 Union Street Valparaiso IN 46383

- The Crusaders are looking to carry over the success they've had in the past two-plus decades into The Valley.
- Over its last 13 years as a member of the Mid-Continent Conference (1994-2007), Valpo claimed nine regular season and eight tournament championships.
- Then, in a decade as a Horizon League member (2007-2017), the Crusaders won five regular season and two tournament titles.

Non-Conference Success

- The Crusaders ended non-conference play with nine wins, missing out on double-figure victories in non-conference action for just the second time in the last six years.
- Valpo owns a 60-23 (.723) record in pre-league action over the last six years.

Third-Best Start

- The loss to Purdue capped the Crusaders' open to the 2017-18 season as the third best in program history.
- Valpo ended up 8-0 to start this season the only two starts in program history better than 8-0 both came from teams which boast renowned monikers.
- The World's Tallest Team (1944-45) won 11 straight contests to open that season en route to a 21-3 record.
- The best start all-time by a Crusader squad came from the Victory Five (1923-24), which won its first 22 games of the year and finished the season 24-4.
- The 8-0 month of November marked just the second perfect month for the Crusaders over the last 70 years (minimum three games played).
- The only other month where Valpo posted an undefeated mark came in February of 1998, as the Crusaders went 7-0 a streak which eventually extended to a total of 13 straight wins as Valpo advanced to the Sweet 16.

Developing Pros

- Valpo has had an entire team's worth of talent from the past five years go on to professional basketball careers.
- Most notably, Alec Peters was selected by the Phoenix Suns with the 54th pick in the 2017 NBA Draft and is currently on a two-way contract with Phoenix and the Northern Arizona Suns of the G-League.
- Peters is currently averaging 17.7 points and 7.9 rebounds per game for the NAZ Suns and has appeared in nine games, scoring 16 points, for the Phoenix Suns.
- E. Victor Nickerson (2016) has also seen time in the G-League with the Fort Wayne Mad Ants.
- Ryan Broekhoff (2013) highlights the Crusaders' international pros who have graduated in the last five years, as he currently stars for Lokomotiv in Russia's VTB United League and the EuroCup.
- Shane Hammink (2017) is playing for Bilbao Basket of Liga ACB in Spain the top division while Jubril Adekoya (2017), Vashil Fernandez (2016) and Kevin Van Wijk (2013) are all playing for CB Peñas Huesca of LEB Oro Spain's second division.
- Lavonte Dority (2014) is playing for Den Helder Suns in the Netherlands, while Jordan Coleman (2014) has played for Omnia Basket in Italy's second division.

The International Flavor

- This year's squad continues the international pipeline that Valpo has cultivated over the past two decades.
- The Crusaders boast four international players on this year's roster from three different countries.
- $Represented are \, Canada \, (Joseph \, and \, Walker), Spain \, (Sorolla) \, and \, Germany \, (Linssen).$
- Over the past 21 years, the Crusaders have welcomed 33 international players from 19 different countries.

Crusaders Sign Javon Freeman-Liberty

- One of the top prospects in the Class of 2018 in the state of Illinois, Javon Freeman-Liberty signed a National Letter of Intent during the early signing period and will join Valpo as a freshman for the 2018-19 season.
- Freeman-Liberty helped lead Whitney Young H.S. to the Illinois Class 4A state title last year as a junior, averaging 13.6 points, 5.2 rebounds and 2.1 assists per game.
- The 6'4" Chicago native is a consensus top-10 prospect in his class in Illinois and is ranked fifth overall in the state and 37th nationally among shooting guards by ESPN. He played his AAU basketball last summer for Meanstreets.

Tevonn Walker

- Walker paced the Crusaders last time out at Loyola with 18 points and matched his career high with five assists for the second straight game.
- Walker tied his career high with five assists to go with 14 points, six rebounds and three steals in the win over Illinois State.
- Walker paced the Crusaders with 16 points at Southern Illinois.
- Walker registered 14 points and four steals in the win over Indiana State, moving into the Crusaders' top-10 in career steals.
- Walker matched his career high with 26 points (10-16 FG; 5-8 3PT) in the win over Drake, adding a team-high six rebounds as well.
- Walker moved into Valpo's top-20 in career scoring at Bradley, leading all players with 25 points and pacing the Crusaders with seven rebounds.
- Walker returned from a four-game absence due to illness at Indiana State, tying for team-high honors with 19 points.
- Walker narrowly missed a double-double, leading the Crusaders with 25 points and nine rebounds in the win over Utah State.
- Walker was named to the All-Tournament Team at the Savannah Invitational.
- Walker led Valpo with 17 points in the win over Kent State and followed with 16 points and six rebounds in the victory against UNCW.
- Walker set a new career high with 26 points in the win over Samford, adding nine rebounds, a career-best five assists and three steals.
- Walker scored 18 of his game-high 22 points in the first half in the win at SIUE while also picking up four steals.
- Walker tallied a game-high 18 points and four steals in the win over Trinity Christian, surpassing the 1,000-point milestone for his career with his first basket.
- Walker is the Crusaders' leading returning scorer, as he averaged 11.9 points and 5.6 rebounds last season as a junior and was named to the Horizon League All-Defensive Team.
- Walker scored in double figures 19 times in 2016-17, including five 20+ point games.
- Walker declared for the 2017 NBA Draft on April 13 and later withdrew his name from consideration on May 3.

Max Joseph

- Joseph scored 10 of his 12 points in the second half and added five rebounds, five assists and three steals in the win over Illinois State.
- Joseph finished with 10 points and five rebounds at UNI.
- Joseph tallied 16 points (6-7 FG; 3-3 3PT), tied his career best for 3-pointers and set a new career high wtih eight assists in the win over Drake.
- Joseph set a new career best with 17 points, including a career-high three 3-pointers, and also grabbed seven rebounds and handed out four assists in the win over SIU.
- Joseph led the Crusaders in scoring (13) and rebounding (five) against Missouri State.
- Joseph scored 13 points in 32 minutes off the bench and pulled down a team-best seven rebounds at Indiana State.
- Joseph tied his career best with 15 points (5-9 FG) at UC Riverside.
- Joseph matched his career high with four steals to go with eight points and four assists in the win over Santa Clara.
- Joseph pulled down a career-best 11 rebounds and added eight points at Ball State.
- Joseph played in 32 games for the Crusaders last year as a junior, starting three times.
- Joseph averaged 5.7 points and 2.9 rebounds per game while playing an average of 22 minutes per contest.



2017-18

Valparaiso University Men's Basketball

Contact: AARON LEAVITT Aaron.Leavitt@valpo.edu Office: 219.464.6953 Cell: 219.476.6680 www.valpoathletics.com Valpo Sports Media Relations Athletics-Recreation Center 1009 Union Street Valparaiso IN 46383

Micah Bradford

- Bradford recorded nine points and a pair of steals in the win over Indiana State.
- Bradford set a new career best for the third straight game, finishing with a Valpo season-best nine assists at UNI to go with eight points.
- Bradford broke his then-career high with seven assists in the win over Drake.
- Bradford set a then-career high with six assists, matched his career high with five rebounds and scored eight points in the win over SIU.
- Bradford recorded eight points, three assists and a pair of steals at Bradley.
- Bradford tallied nine points, four rebounds and three assists without comitting a turnover at Northwestern.
- Bradford scored eight points apiece in three consecutive games against SIUE, Southeastern Louisiana and Samford.
- Bradford led all players and set a new career high with 20 points (8-12 FG) in the season-opening victory over North Park.
- Bradford appeared in all 33 games for the Crusaders as a freshman in 2016-17, averaging 4.0 points in 14 minutes per game.

John Kiser

- Kiser pulled down a game-high eight rebounds last time out at Loyola.
- Kiser played 30 minutes off the bench and tied his career high with nine rebounds in the win over Illinois State.
- Kiser scored eight points and led Valpo with six rebounds at Evansville.
- Kiser paced the Crusaders at Illinois State with seven rebounds.
- Kiser returned to action versus Loyola after missing six games due to injury, tying for team-high honors with six rebounds.
- Kiser scored six points and grabbed a team-best six rebounds in the win at Santa Clara.
- Kiser tallied five points and six rebounds in the win over Samford.
- Kiser narrowly missed a double-double against Trinity Christian, setting new career highs with nine points and nine rebounds.
- Kiser matched his then-career best in the season opener against North Park, scoring eight points off the bench while adding four rebounds.
- Kiser, a walk-on last year as a freshman, received a scholarship prior to this season.
- Kiser saw action in 25 games in his first season with the Crusaders.
- Kiser played an average of 9.8 minutes/game, a mark which increased to 15.4 minutes/game over the season's final 10 games.

Derrik Smits

- Smits set a new career best at Illinois State, going 7-of-13 from the field for 17 points.
- Smits tied his then-career high with 14 points (4-6 FG; 6-8 FT) versus Loyola.
- Smits reached double figures for the third time in a four-game stretch versus Drake, recording 10 points and four rebounds in the victory.
- Smits finished with 11 points and five rebounds in the win over SIU.
- Smits tallied 10 points in 19 minutes off the bench versus Missouri State.
- Smits set a new career best with six made free throws and finished with 12 points and six rebounds at Ball State.
- Smits went 6-for-6 from the floor, setting a new career high with six made field goals, and finished with 12 points and six rebounds versus SE LA.
- Smits was a perfect 5-of-5 from the field for 10 points and set a new career high with eight rebounds in the win over Trinity Christian.
- Smits set a new career best in the win over North Park in the season opener with 14 points.
- Smits appeared in all 33 games for the Crusaders during his first season of action, starting 15 consecutive games Dec. 28-Feb. 17.
- Smits averaged 3.4 points and 2.2 rebounds per game in 12.8 minutes per game.

Jaume Sorolla

- Sorolla went 6-of-7 from the floor for 12 points and added five rebounds and three blocked shots last time out at Loyola.
- Sorolla set new career bests with four blocked shots and three steals at Evansville.
- Sorolla hit all four of his field goal attempts for nine points at UNI.
- Sorolla tallied nine points in 17 minutes off the bench in the win over Drake.
- Sorolla set a new career high with 17 points (5-6 FG; 7-8 FT) in just 12 minutes of action in the win over SIU.

- Sorolla set a season high, leading all players with 10 rebounds at #21/21 Purdue.
- Sorolla recorded a then-career high with 16 points (5-6 FG; 6-7 FT) and also grabbed eight boards in the win over Utah State.
- Sorolla tallied eight points and tied for team-high honors with eight rebounds in the win over UNCW.
- $Sorolla \ played \ in \ 32 \ games, making \ nine \ starts, for the \ Crusaders \ during \ his \ freshman \ season.$
- Sorolla scored in double figures five times and grabbed at least 10 rebounds twice.
- Sorolla stepped up his game within Horizon League play, averaging 6.9 points and 4.9 rebounds per game on 54.8% shooting.

Bakari Evelyn

- Evelyn led all players with 22 points, including four 3-pointers, in the win over Illinois State.
- Evelyn tied for team-high honors with 15 points at Evansville.
- Evelyn narrowly missed a double-double at SIU, finishing with 13 points and a career-best nine rebounds.
- Evelyn scored 20 points for the second straight contest, leading Valpo for a fourth straight game in the win over Indiana State.
- Evelyn led the Crusaders for a third consecutive game, posting 20 points at Illinois State.
- Evelyn scored 17 of his game-high 19 points in the second half against Loyola.
- Evelyn hit four 3-pointers en route to a team-high 19 points and also set a season high with four steals at UNI.
- Evelyn went 4-for-5 from 3-point range and finished with 14 points and four assists in the home win over SIU.
- Evelyn set a career best by making his first five 3-point attempts, ultimately going 7-of-8 from the field and tying for team-high honors with 19 points at Indiana State-Evelyn posted 14 points, five rebounds and six assists at Ball State.
- Evelyn was named co-MVP of the Savannah Invitational.
- Evelyn recorded 13 points and six assists in the victory over Kent State, and then smashed his career high with 30 points (8-11 FG; 3-4 3PT; 11-12 FT) in the win over UNCW, while also grabbing eight rebounds.
- Evelyn tallied 14 points and seven assists in the win at SIUE the first Crusader to reach those marks in the same game since 2010.
- Evelyn is eligible for the first time for the Crusaders this year after sitting out last year following his transfer from Nebraska.
- Evelyn appeared in 18 games as a freshman for the Cornhuskers.
- Evelyn played as a high school senior for Hillcrest (Ariz.) Academy, averaging 25.4 points, 5.3 rebounds and 4.3 assists per game.

Markus Golder

- Golder scored in double figures for the fourth straight game, finishing with 12 points at Loyola last time out.
- Golder went 7-of-10 from the floor, including three dunks, as he scored 16 points off the bench in the win over Illinois State.
- Golder connected on three 3-pointers for the second straight game and tied for team-high honors with 15 points at Evansville.
- Golder posted 13 points, six rebounds and a career-best five assists at SIU.
- Golder finished with a season-best 18 points at UNI (7-11 FG; 3-5 3PT) and also paced the Crusaders with six rebounds.
- Golder went 4-of-5 from the field and 5-of-5 from the foul line in a season-high 32 minutes versus SIU, finishing with 13 points, four rebounds and four assists.
- Golder reached double figures for the first time in MVC play at Bradley, recording 11 points to go with three rebounds and three assists.
- Golder registered 12 points, five rebounds and four assists in the win at Santa Clara.
- Golder finished with 10 points and six rebounds at Northwestern.
- Golder finished with eight points and seven rebounds in his first career start at Ball State.
- Golder hit 5-of-7 from the field in a 15-point effort in the victory over Kent State.
- Golder finished with 11 points and six rebounds in the win over Samford.
- Golder posted 10 points and five rebounds in the win at SIUE, becoming the first Crusader since 2009 to open his Valpo career with three straight double-figure games.
- Golder scored 17 points on 6-of-9 shooting and added three assists and three blocks in the victory over Trinity Christian.



Contact: AARON LEAVITT Aaron.Leavitt@valpo.edu

Office: 219.464.6953 Cell: 219.476.6680 www.valpoathletics.com

Valpo Sports Media Relations Athletics-Recreation Center 1009 Union Street Valparaiso IN 46383

- Golder debuted for the Crusaders with a 12-point, 10-rebound double-double in the win over North Park.
- Golder comes to Valpo after playing last season at North Idaho College.
- Golder averaged 18.9 points per game on 55%/39%/81% shooting and 6.6 rebounds per game last season for NIC.

Parker Hazen

- Hazen knocked down both of his field goal attempts in the win over Kent State.
- Hazen scored eight points in the victory over Trinity Christian.
- Hazen was ranked seventh in his class in the state of Indiana by ESPN
- Hazen was named an Indiana Junior All-Star following his stellar 2015-16 season for Columbia City.

- Linssen pulled down five rebounds apiece in 11 minutes at Northwestern and in 18 minutes at Indiana State.
- Linssen played a key 21 minutes off the bench in the win over Kent State, posting 12 points (5-5 FG) and seven rebounds.
- Linssen pulled down 14 rebounds over his first three games as a Crusader.
- Linssen played previously for Bayer Giants Leverkusen, splitting time between their Pro B squad and their NBBL youth team.

 Linssen was a member of the 2017 NBBL All-Star Team, averaging 12.8 points and 8.9 rebounds per game.
- Linssen was a member of the fourth-place u18 German national team at the 2016 u18 European Championships.

- McMillan scored seven points and grabbed a pair of rebounds last time out at Loyola.
- McMillan went 4-for-5 from 3-point range for a career-best 12 points at home versus Evansville.
 McMillan made his first career start versus Missouri State, finishing with six points and three rebounds.
- McMillan scored all seven of his points in the second half and came up with a key block versus Samford.
 McMillan was a key contributor to Merrillville's success as a junior, averaging nearly seven rebounds per game for the Pirates as they finished the year with a 22-2 record.
- McMillan stood out at the Indiana Top 80 camp last October, being named the camp's Mr. Defender.

Ryan Fazekas

- Fazekas is a transfer from Providence who will sit out this season and have two years of eligibility remaining.
- Fazekas appeared in 58 games in his two years with the Friars, making 19 starts.
- Fazekas was named an Indiana All-Star following his senior year at Marquette Catholic H.S., as well as a Indiana Junior All-Star after junior campaign.

Steven Helm

- Helm is a transfer from Carroll College who will sit out this season and have three years of eligibility remaining.
- Helm averaged 6.3 points per game in 17.8 minutes per game as a freshman for Carroll in 2016-17.
 Helm led the state in free throw shooting as a senior at Valparaiso H.S. and averaged a team-high 16.1 ppg

Superlatives

Double-Digit Scoring:

Valpo - 82.

(Evelyn-19; Walker-19; Golder-15; Smits-9; Joseph-8; Burton-6; Sorolla-3; Bradford-1; Linssen-1;

McMillan-1)

Opponents - 73.

Double-Digit Rebounding:

Valpo - 3.

(Golder-1; Joseph-1; Sorolla-1)

Opponents - 9.

Double Doubles:

Valpo - 1. (Golder-1) Opponents - 7.

Dunks:

Valpo - 50.

(Golder-20; Sorolla-8; Smits-6;

Walker-5; Burton-3; Hazen-3; Kiser-2;

McMillan-2; Joseph-1)

Opponents - 34.

- Helm led the state in free throw shooting	as a senior at v	aiparaiso H.S. and averaş	ged a team-nigh 16.1 ppg.		
		Valpo	When		
	2017-18	Under Lottich		2017-18	Under Lottich
Playing at home	9-3	24-5	Outrebounding opponents	11-3	33-5
Playing on the road	2-12	9-18	Outrebounded by opponents	2-12	4-18
Playing at a neutral site	2-0	4-1		40.0	
. 0			Outscoring opponents	13-0	37-0
Playing at night (5 p.m. or later local)	10-12	27-19	Outscored by opponents	0-15	0-24
Playing during the day (noon-4:59 p.1		10-5	Better FG% than opponents	12-1	32-4
Playing during the morning (before no		0-0	Worse FG% than opponents	1-13	5-19
			Worse I G/V than opponents	1 15	3 1)
Leading at halftime	12-5	31-5	Better FT% than opponents	10-6	27-10
Tied at halftime	1-1	1-1	Worse FT% than opponents	3-9	10-14
Trailing at halftime	0-9	5-18			40.0
Playing overtime	0-0	0-1	Fewer turnovers than opponents	7-5	18-9
. 0			More turnovers than opponents	5-10	18-15
Playing in November	8-0	15-1	Scoring 80 or more points	6-0	17-1
Playing in December	1-6	5-8	Scoring 70-79 points	6-4	15-6
Playing in January	3-6	10-7	Scoring 60-69 points	1-4	5-7
Playing in February	1-3	7-6	Scoring less than 60 points	0-7	0-10
Playing in March	0-0	0-2			
			Opponents score 80 or more points	0-5	2-11
Playing on Sunday	2-2	7-3	Opponents score 70-79 points	2-6 7-4	8-8 16-4
Playing on Monday	2-0	5-0	Opponents score 60-69 points Opponents score less than 60 points	7-4 4-0	10-4
Playing on Tuesday	2-0	4-1	Opponents score less than 60 points	4-0	11-1
Playing on Wednesday	3-6	5-7	Game decided by 5 points or less	0-3	3-5
Playing on Thursday	0-3	3-5	Game decided by 6-10 points	5-6	12-7
Playing on Friday	2-0	6-2	Game decided by 11-15 points	1-2	6-4
Playing on Saturday	2-4	7-6	Game decided by more than 15 points	7-4	16-8





Contact: AARON LEAVITT Aaron.Leavitt@valpo.edu **Office:** 219.464.6953 **Cell:** 219.476.6680 www.valpoathletics.com

Valpo Sports Media Relations Athletics-Recreation Center 1009 Union Street Valparaiso IN 46383

2017-18 Valparaiso Men's Basketball Roster

#	Name	Pos.	Ht.	Wt.	Yr.	Hometown/High School [Prev. School]
0	Parker Hazen	F	6-7	210	Fr.	Columbia City, Ind./Columbia City
1	Micah Bradford	G	6-2	155	So.	Bourbonnais, Ill./Bradley-Bourbonnais
2	Tevonn Walker	G	6-2	210	Sr.	Montreal, Quebec/Vanier College
3	Max Joseph	G	6-2	210	Sr.	Montreal, Quebec/Vanier College
4	Bakari Evelyn	G	6-2	180	R-So.	Detroit, Mich./Hillcrest [Ariz.] Academy/Southfield Christian [Nebraska]
5	Markus Golder	G/F	6-6	195	R-So.	Portland, Ore./Clackamas [North Idaho]
12	Marten Linssen	F	6-8	240	Fr.	Dusseldorf, Germany/Schloss-Gymnasium Benrath
14	Jaume Sorolla	C	7-0	245	So.	Tortosa, Spain/Sunrise Christian [Kan.] Academy
15	Steven Helm	G	6-2	180	So.*	Valparaiso, Ind./Valparaiso [Carroll]
21	Derrik Smits	C	7-2	240	R-So.	Zionsville, Ind./Zionsville
23	Mileek McMillan	F	6-8	220	Fr.	Merrillville, Ind./Merrillville
33	John Kiser	G/F	6-5	205	So.	Noblesville, Ind./Noblesville
35	Ryan Fazekas	G/F	6-8	215	Jr.*	Chesterton, Ind./Marquette Catholic [Providence]

^{* -} indicates player must sit out the 2017-18 season due to NCAA transfer regulations

Coaching Staff

Head Coach: **Matt Lottich** (Stanford, 2004) – 2nd season Associate Head Coach: **Luke Gore** – 16th season Assistant Coaches: **David Ragland** – 2nd season; **Emanuel Dildy** – 1st season

Director of Basketball Operations: **Joel Zimba** – 2nd season Strength and Conditioning Coach: **Derek Bol** – 6th season

Among the Missouri Valley Conference Leaders

Individual Leaders (among top 5)
Tevonn Walker Steals 2nd 1.9

Team Leaders (among top 3)
3-Point Pct. Defense 1st .306
Steals 1st 7.8

Pronunciation Guide

Bakari Evelyn - buh-KAR-ee EE-vuh-lynn John Kiser - KY-zer Marten Linssen – LYNN-sen Matt Lottich - lot-ICK

Mileek McMillan - muh-LEEK

Jaume Sorolla - HAO-may [or goes by Jay] suh-ROY-uh

Tevonn Walker - tuh-VONN (First syllable sounds like the Le in LeBron)

Valpo Versus Bradley

All-time series: Bradley leads 3-1
At Valpo: Valpo leads 1-0
At Bradley: Bradley leads 3-0
Current streak: Bradley W1
Current streak at Valpo: Valpo W1
Current streak at Bradley: Bradley W3

Date	Site	W/L	Score
Jan. 3, 2018	Peoria, Ill.	L	80-71
Dec. 17, 1983	Valparaiso, Ind.	W	73-55
Dec. 5, 1981	Peoria, Ill.	L	79-58
Dec. 20, 1980	Peoria, Ill.	L	100-47



2017-18

Valparaiso University Men's Basketball

Contact: AARON LEAVITT Aaron.Leavitt@valpo.edu Office: 219.464.6953 Cell: 219.476.6680 www.valpoathletics.com Valpo Sports Media Relations Athletics-Recreation Center 1009 Union Street Valparaiso IN 46383



Matt Lottich

Head Coach 2nd Season * Stanford, 2004 37-24 Overall and at Valpo

Matt Lottich continued the Valparaiso University men's basketball program's run of success in his first season as head coach of the Crusaders, and is poised to keep the program at a high level as he enters his second season in charge in 2017-2018.

In his first season at the helm of the Crusader men's basketball program, Lottich guided Valpo to its fifth Horizon League regular season championship in the last six years as he led the Crusaders to 24 wins and the NIT Lottich's inaugural season as head coach was highlighted by a home win over a nationally ranked Phode

an at-large berth into the NIT. Lottich's inaugural season as head coach was highlighted by a home win over a nationally-ranked Rhode Island squad, as well as neutral-site wins over Alabama and BYU to capture the MGM Grand Main Event.

Lottich coached the Horizon League Player of the Year and an NABC Third Team All-American in Alec Peters, guiding the senior as he closed out one of the top careers in program history. Peters enjoyed his finest season as a senior, ranking among the top-20 in the nation in both scoring and rebounding and breaking five of Valpo's career records.

Lottich was hired as the 22nd head coach in the history of the Valpo men's basketball program in April of 2016. Lottich, who had served the previous three seasons as an assistant coach on the Crusaders' staff, became just the program's fifth head coach in the last 36 years.

Lottich arrived at Valparaiso University in summer 2013 and helped guide the Crusaders to 78 victories over his three seasons as an assistant. Valpo won two Horizon League regular season championships and one league tournament title over those three years.

The Crusaders recorded the top two victory totals in program history over Lottich's final two years as an assistant. Valpo broke the previous school record for wins in a season during the 2014-2015 campaign, winning 28 games and earning a berth in the NCAA Tournament. Then, the 2015-2016 season saw Valpo win a program-record 30 games and advance to the NIT championship game at Madison Square Garden.

Lottich brings nearly a decade of professional playing experience to the head coaching position at Valparaiso University. Lottich spent eight years playing professionally in Japan for the Oita Heat Devils and the Osaka Evessa, earning All-Star recognition four times. He also played one season in Germany in the Bundesliga for the Dusseldorf Giants, played one season in New Zealand in the NBL for the Harbor Heat and was a member of the New Jersey Nets' summer league team in 2004.

Lottich played collegiately at Stanford University from 2000 through 2004. As a senior in 2003-2004, he helped lead the Cardinal to the Pac-10 title while earning NABC All-Star plaudits, awarded to the top-15 seniors in college basketball. He was also a member of the Wooden Award midseason watch list and was an Honorable Mention All Pac-10 selection as a senior. Lottich was also a member of the program's conference championship squad as a freshman in 2000-2001 and still ranks among Stanford's single-season and career leaders in 3-pointers made.

Off the court, Lottich came to Valpo from the National Collegiate Scouting Association, where he started in January 2013. Lottich ascended to the position of head scout during his time with the NCSA, which helps high school athletes navigate the world of college recruiting. Lottich also co-founded the TEAM Life Skills basketball camp in 2004 and spent nine years managing and developing the camp.

Lottich played his prep basketball at New Trier [Ill.] H.S., where he was named the Chicago Tribune Athlete of the Year in 2000 and holds the distinction of being the program's all-time leading scorer. Lottich graduated from Stanford University in 2004 and currently resides in Valparaiso with his wife, Kylan, and their four children: Grace, Matthan, Christian and Landon.

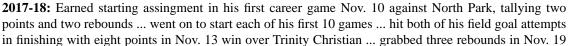


Contact: AARON LEAVITT Aaron.Leavitt@valpo.edu Office: 219.464.6953 Cell: 219.476.6680 www.valpoathletics.com

Valpo Sports Media Relations Athletics-Recreation Center 1009 Union Street Valparaiso IN 46383

#0 Parker Hazen

Forward * 6'7" * 210 lbs. * Freshman Columbia City, Ind. Columbia City H.S.





win over Southeastern Louisiana ... knocked down both of his field goal attempts to finish with four points Nov. 24 in win against Kent State ... pulled down four rebounds in Nov. 28 win over Utah State ... tallied three points and four rebounds off the bench in Dec. 18 win over Santa Clara.

Prep: Ranked seventh in his class in the state of Indiana by ESPN ... named an Indiana Junior All-Star following his stellar 2015-16 season for Columbia City ... averaged 15.8 points and 6.6 rebounds per game as a junior, helping to lead Columbia City to its second consecutive sectional title ... played Spiece Indy Heat program in the Nike EYBL.

Personal: Son of Dave and Kathleen Hazen ... major is exercise science.

2017-18 SEASON HIGHS

 Points
 8, Trinity Christian (11/13/17)

 Rebounds
 4, twice (M.R. 12/18/17)

 Assists
 1, four times (M.R. 11/28/17)

 Steals
 1, at Santa Clara (12/18/17)

 Blocks
 1, at #21/21 Purdue (12/7/17)

 FG Made
 2, twice (M.R. 11/24/17)

 3PT Made
 4, Trinity Christian (11/13/17)



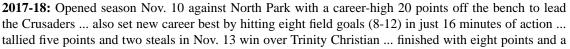



Contact: AARON LEAVITT Aaron.Leavitt@valpo.edu **Office:** 219.464.6953 **Cell:** 219.476.6680 www.valpoathletics.com

Valpo Sports Media Relations Athletics-Recreation Center 1009 Union Street Valparaiso IN 46383

#1 Micah Bradford

Guard * 6'2" * 155 lbs. * Sophomore Bourbonnais, III. Bradley-Bourbonnais H.S.





pair of assists in win at SIUE Nov. 15 ... scored eight points - including two 3-pointers - in Nov. 19 victory over Southeastern Louisiana ... tallied eight points and four rebounds in win over Samford Nov. 21 ... scored five key points late in the first half of Nov. 25 win over UNCW ... finished with nine points, four rebounds and three assists without committing a turnover Dec. 14 at Northwestern ... knocked down pair of 3-pointers in eight-point effort in win at Santa Clara Dec. 18 ... scored eight points while also tallying three assists and two steals Jan. 3 at Bradley ... scored eight points, set a new career high with six assists and matched his career best with five rebounds in Jan. 6 win over Southern Illinois ... surpassed career high in the assist column the next time out, handing out seven assists - six of which came in the first half - of Jan. 10 win over Drake ... again broke his career high mark for assists for a third straight game Jan. 13 at UNI, dishing out a game-high nine assists to go with eight points ... tallied five points, three rebounds and three assists at Missouri State Jan. 17 ... finished with nine points and a pair of steals in Jan. 31 win over Indiana State ... missed Feb. 3 game at Southern Illinois due to illness; returned to action Feb. 7 at Evansville.

2016-17: Appeared in all 33 games for the Crusaders as a freshman, starting on 11 occasions ... averaged 4.0 points in 14 minutes per game ... scored in double figures three times ... started 11 consecutive Horizon League contests for Valpo Jan. 12-Feb. 17, a stretch during which the Crusaders went 9-2 ... opened career with seven points in 14 minutes of run Nov. 11 versus Southern Utah ... tallied 12 points in Nov. 14 win over Coppin State, including a 4-for-4 effort from the foul line ... also grabbed a season-high five rebounds in the win over the Eagles, a mark he would match Feb. 2 at Milwaukee ... scored eight points apiece in wins over Indiana State (Dec. 17) and Chicago State (Dec. 28) ... made first career start at Youngstown State Jan. 12 ... poured in 11 points in Jan. 16 victory over Green Bay ... knocked down a trio of 3-pointers in win against Northern Kentucky Jan. 29 ... scored season-high 14 points in Feb. 2 victory at Milwaukee, going 5-of-8 from the field - including 3-for-4 from 3-point range - in a season-high 32 minutes of action ... handed out season-best four assists and tallied a pair of steals in Feb. 19 win at Detroit Mercy, as well as recording his first career dunk ... came up with highlight reel play against the Titans as well, hitting a 65-footer that didn't count at halftime buzzer as it ricocheted off of the shot clock before falling through the basket.

Prep: A four-year letterwinner for the Boilermakers ... All-Area choice as a senior, averaged 19.2 points, 5.2 rebounds, 3.9 assists and 3 steals per game ... two-time All-Conference selection ... averaged 21 points per game as a junior ... ranked among the top-20 prospects in the Illinois Class of 2016 ... finished career as Bradley-Bourbonnais' all-time leading scorer.

Personal: Son of Barry and Aisha Bradford ... undecided upon major.

	CAREER HIGHS
Points	20, North Park (11/10/17)
Rebounds	5, three times (M.R. 1/6/18)
Assists	9, at UNI (1/13/18)
Steals	2, seven times (M.R. 2/11/18)
Blocks	1, twice (M.R. 1/17/18)
FG Made	8, North Park (11/10/17)
3PT Made	3, twice (M.R. 2/2/17)
FT Made	4, Coppin St. (11/14/16)

2017-1	18 SEASON HIGHS
Points	20, North Park (11/10/17)
Rebounds	5, Southern Illinois (1/6/18)
Assists	9, at UNI (1/13/18)
Steals	2, six times (M.R. 2/11/18)
Blocks	1, twice (M.R. 1/17/18)
FG Made	8, North Park (11/10/17)
3PT Made	2, seven times (M.R. 1/6/18)
FT Made	3, at SIUE (11/15/17)

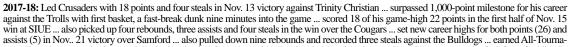




Contact: AARON LEAVITT Aaron.Leavitt@valpo.edu Office: 219.464.6953 Cell: 219.476.6680 www.valpoathletics.com Valpo Sports Media Relations Athletics-Recreation Center 1009 Union Street Valparaiso IN 46383

#2 Tevonn Walker

Guard * 6'2" * 210 lbs. * Senior Montreal, Quebec, Canada Vanier College





assists (2) in Nov.. 21 victory over Samtord... also pulled down nine rebounds and recorded three steals against the Bulldogs ... earned All-Tournament Team honors at the Savannah Invitational ... led Crusaders with 17 points in Nov. 24 win over Kent State ... went 10-of-12 from foul line in 16-point, six-rebound effort in win over UNCW Nov. 25 ... set new career high with 10 made field goals (10-17) in finishing with 25 points and nine rebounds in Nov. 28 win over Utah State ... missed four games (Dec. 9-20) due to illness ... returned to lineup at Indiana State Dec. 28, tying for team-high honors with 19 points and adding five boards ... tallied 11 points and four rebounds Dec. 31 versus Missouri State ... came up one point shy of his career high with a 25-point effort at Bradley Jan. 3, including a 10-for-10 performance from the foul line ... also totaled a team-high seven rebounds against the Braves ... matched career best with 26 points in Jan. 10 win over Drake, going 10-of-16 from the floor - including 5-of-8 from the 3-point line - while also grabbing a team-best six boards ... tied career high with five steals Jan. 13 at UNI ... tallied 14 points Jan. 21 against Loyola ... finished with 14 points and six rebounds Jan. 24 versus Evansville ... scored 16 points Jan. 27 at Illinois State ... recorded 14 points and four steals in Jan. 31 win over Indiana State, breaking into Valpo's career top-10 in steals ... paced Valpo with 16 points and added five rebounds Feb. 3 at Southern Illinois ... matched career high with five assists to go with 14 points and six boards in Feb. 11 win over Illinois State ... led Valpo with 18 points and matched career high again with five assists Feb. 14 at Loyola.

2016-17: Started all 31 games he appeared in for the Crusaders as a junior ... named to the Horizon League All-Defensive Team ... averaged 11.9 points and 5.6 rebounds per game in 28.7 minutes per game of action ... ranked third on the team in scoring, second in rebounding and second in steals (41) ... ranked fifth in the Horizon League in steals, 12th in free throw percentage (.800) and 14th in rebounding ... moved up to third, sixth and 11th, respectively, in those three categories in league-only action ... scored in double figures 19 times on the year, including five efforts of at least 20 points ... scored 12 points and tied for team-high honors with six rebounds Nov. 17 at #4/4 Oregon ... knocked down four 3-pointers in 21-point effort in Dec. 10 win a Missouri State ... enjoyed a nearly perfect game to open Horizon League play Dec. 30 in a win at UIC, going 8-of-9 from the floor (2-2 3PT) and 5-of-5 from the foul line for a team-best 23 points ... scored 17 of his points in the win over the Flames in the second half ... registered double-double with 21 points and 10 rebounds in Jan. 8 victory over Detroit Mercy ... set a new career best with 12 free throws made (12-14) against the Titans and also recorded a career-high five steals ... tallied 14 points and a team-high nine rebounds in Jan. 14 win at Cleveland State, going 10-of-10 from the foul line ... recorded double-double with 13 points and 10 rebounds Jan. 16 in win over Green Bay ... ripped down 11 rebounds in victory over Northern Kentucky Jan. 29 ... registered another double-double with 11 points and a team-best 11 rebounds Feb. 19 in win at Detroit Mercy ... came up with 17 pointes and four steals in regular season-clinching victory at Wright State Feb. 24 ... closed regular season with a career-high 25 points at Northern Kentucky Feb. 26, including four 3-pointers ... also matched career high against the Norse with four assists and tallied three steals ... matched career high with a team-best 25 points in NIT game at Illinois Mar. 14, going 9-o

2015-16: Played in 31 games during his sophomore campaign, starting on 26 occasions ... averaged 8.8 points and 3.4 rebounds per game ... tallied 50 assists on the season, third-most on the team ... scored in double figures on 13 occasions ... led Valpo in scoring four times ... paced Crusaders with 17 points in rout of Iona Nov. 15, going 5-of-8 from the field and a perfect 6-of-6 from the foul line ... knocked down 6-of-11 from the floor in 12-point, five-rebound effort in nationally-televised win at Rhode Island Nov. 17 ... led Valpo with 14 points at #25 Oregon Nov. 22 ... tied for team-high honors two nights later in win at Oregon State, finishing with 15 points ... after missing nearly a month due to injury, returned to lineup Dec. 19 in win over Missouri State with 18 points on 7-of-13 shooting and six rebounds ... set new career best with five assists and also pulled down six rebounds in Horizon League opener Jan. 2 versus UIC ... poured in a career-high 24 points to lead the Crusaders to win at Oakland Jan. 8 ... knocked down career-best six 3-pointers (6-of-8) against the Golden Grizzlies and also grabbed seven rebounds ... followed two days later with 21-point effort at Detroit, including an 8-of-10 mark from the foul line ... grabbed season-high nine rebounds in just 18 minutes of play in Jan. 18 win at Youngstown State ... scored 13 points at Quicken Loans Arena in win over Cleveland State Feb. 16.

2014-15: Appeared in all 34 games in his freshman season at Valpo, making 33 starts ... named to the Horizon League All-Freshman Team ... averaged 10.3 points and 3.4 rebounds per game ... ranked third on the team in scoring and led the Crusaders with 37 steals ... scored in double figures 19 times ... led Valpo in scoring three times and in assists on seven occasions ... opened career with 16-point effort in win over East Tennessee State Nov. 14, going 8-of-8 from the free throw line ... posted season-high four steals Nov. 21 against Arkansas-Pine Bluff, a mark he matched Feb. 15 at Milwaukee ... scored 16 points in just 17 minutes of action in win over Maine Nov. 23 ... poured in season-high 22 points at Oakland in Horizon League opener Jan. 2, going 8-of-13 from the field ... named Horizon League Freshman of the Week Jan. 5 ... pulled down a Valpo season-best 13 rebounds at Green Bay Jan. 23 ... scored in double figures in six consecutive games Jan. 26-Feb. 15 ... scored 19 points in league win over Detroit Feb. 4 ... led Valpo with 20 points in home win over Green Bay Feb. 13 ... capped streak of six straight games in double figures Feb. 15 at Milwaukee with 12 points and six rebounds ... two of his points against the Panthers came on a fast-break dunk over Milwaukee's 6'10" JJ Panoske, a play which ranked #9 on SportsCenter's Top 10 Plays of the Day ... named league Freshman of the Week for a second time Feb. 16, as well as the Lou Henson Award National Player of the Week ... closed the regular season by scoring 11 points, hitting all four of his field goal attempts in regular season title-clinching win at Cleveland State Feb. 27 ... matched season high with three 3-pointers in the NCAA Tournament against Maryland Mar. 20, finishing with 14 points.

Prep: One of just ten players named to the CCAA All-Canadian Team in 2013-14 ... ranked eighth in his class by Hoopstars Canada and tenth by North Pole Hoops ... named RSEQ Player

	CAREER HIGHS
Points	26, twice (M.R. 1/10/18)
Rebounds	13, at Green Bay (1/23/15)
Assists	5, four times (M.R. 2/14/18)
Steals	5, twice (M.R. 1/13/18)
Blocks	1, eight times (M.R. 1/24/18)
FG Made	10, twice (M.R. 1/10/18)
3PT Made	6, at Oakland (1/8/16)
FT Made	12, Detroit Mercy (1/8/17)

of the Year as a senior and repeated as a member of the RSEQ First Team All-Star squad ... teamed up with fellow Crusader Max Joseph to lead 2013-14 Cheetahs to a 16-2 record in the regular season and the RSEQ league championship ... Vanier went on to win Provincial Championship as well and advanced to bronze medal match at CCAA National Championship ... led the league and ranked 14th nationally, averaging 20.8 points per game ... also played football, where he was an All-League running back ... played AAU for Brookwood Elite (2012-2013) and Red Rush (2009-2011).

Personal: Tevonn is the son of Alicea Walker ... major is marketing with a computer science minor.

2017-18 SEASON HIGHS			
26, twice (M.R. 1/10/18)			
9, twice (M.R. 11/28/17)			
5, three times (M.R. 2/14/18)			
5, at UNI (1/13/18)			
1, Evansville (1/24/18)			
10, twice (M.R. 1/10/18)			
5, Drake (1/10/18)			
10, twice (M.R. 1/3/18)			



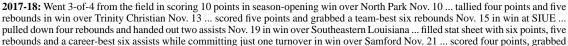


Contact: AARON LEAVITT Aaron.Leavitt@valpo.edu Office: 219.464.6953 Cell: 219.476.6680 www.valpoathletics.com

Valpo Sports Media Relations Athletics-Recreation Center 1009 Union Street Valparaiso IN 46383

#3 Max Joseph

Guard * 6'2" * 210 lbs. * Senior Montreal, Quebec, Canada Vanier College





three boards and handed out two assists in Nov. 24 win over Kent State ... finished with four points, four rebounds and two steals the next night as Crusaders beat UNCW ... posted six points and six rebounds off the bench in Nov. 28 win against Utah State ... tallied six points Dec. 7 at #21/21 Purdue ... set new career high with game-high 11 rebounds Dec. 9 at Ball State ... also contributed eight points and three assists in 32 minutes off the bench against the Cardinals ... posted eight points and four assists while matching his career best with four steals in win at Santa Clara Dec. 18 ... matched then-career high with 15 points on 5-of-9 shooting from the floor Dec. 20 at UC Riverside, adding three rebounds, three assists and three steals ... recorded 13 points (4-6 FG) and a team-best seven rebounds off the bench Dec. 28 at Indiana State ... followed with another 13-point effort in Dec. 31 start against Missouri State, going 4-of-7 from the field with two 3-pointers and leading the Crusaders with five rebounds ... notched four points and five rebounds Jan. 3 at Bradley ... set a new career high with 17 points in Jan. 6 win over Southern Illinois, going 6-of-9 from the field and hitting a career-best three 3-pointers ... also pulled down seven rebounds and handed out four assists against the Salukis ... followed with 16 points in Jan. 10 win against Drake, going 6-of-7 from the floor and hitting all three of his 3-point attempts to match career highs in both categories ... also set a new career high against the Bulldogs with eight assists ... tallied 10 points and grabbed five rebounds Jan. 13 at UNI ... recorded nine points and team-high seven rebounds Jan. 17 at Missouri State ... tied for team-high honors with six rebounds while also scoring seven points Jan. 24 versus Evansville ... scored 10 of his 12 points in the second half to go with five rebounds, five assists and three steals in Feb. 11 win over Illinois State.

2016-17: Played in 32 games for the Crusaders as a junior, starting three times ... averaged 5.7 points and 2.9 rebounds per game while playing an average of 22 minutes per contest ... averaged 1.1 steals/game within Horizon League play, good for 12th in the league ... opened season Nov. 11 in win over Southern Utah with 13 points and six rebounds, including a career-best 6-for-6 effort from the foul line ... set a new career high with 15 points on Nov. 14 in victory over Coppin State, going 6-for-7 from the floor ... filled up the stat sheet in Nov. 23 victory over BYU to win the MGM Grand Main Event, finishing with six points, eight rebounds and five assists ... set then-career best in the rebounding column and matched career high for assists against the Cougars ... registered eight points, four assists and three steals in Jan. 14 win at Cleveland State ... again matched career high with five assists and knocked down a pair of 3-pointers Jan. 16 in victory over Green Bay ... connected on all three of his field goal attempts, including two triples, in a 10-point effort in win over UIC Jan. 22 ... averaged 8.7 points per game over the season's final seven games, scoring at least seven points in all seven contests ... registered nine points and six rebounds in win over Milwaukee Feb. 21 ... closed regular season with 12-point effort at Northern Kentucky Feb. 26 ... set new career high with nine rebounds while also scoring seven points against Milwaukee at the Horizon League Championship Mar. 4 ... earned start in NIT game at Illinois Mar. 14, finishing with nine points and five rebounds.

2015-16: Saw action in 24 games in his sophomore year at Valpo, averaging 7.4 minutes/game ... made first career start Nov. 18 agianst IU Kokomo ... set new career bests with five rebounds and five assists while also recording three steals in Nov. 15 rout of Iona ... surpassed career high for rebounds with seven versus IU Kokomo, while matching career best with five assists and scoring six points ... tied career high by scoring nine points in Nov. 19 win over Trinity Christian ... hit all four of his free throw attempts in the victory over the Trolls to set new career best ... scored two points and handed out two assists in Jan. 18 victory at Youngstown State ... grabbed two rebounds Jan. 28 against Cleveland State ... matched career high with four free throws in six-point effort against Youngstown State Jan. 30.

2014-15: Appeared in 28 games in his first season as a Crusader ... averaged 10.9 minutes per game off the bench ... debuted Nov. 14 against East Tennessee State with three points in 14 minutes ... played 22 minutes against IU South Bend Nov. 19, grabbing four rebounds and handing out three assists ... scored seven points, grabbed four rebounds and tallied four steals - the latter two season highs - in win over Trinity International Dec. 10 ... stepped up as the backup point guard following Keith Carter's injury, averaging 16.4 minutes per game in the 10 games Carter missed, nine of which were Valpo wins ... had assist-to-turnover ratio of better than 2-to-1, committing just nine turnovers in 164 minutes, during that stretch ... had season-best nine points in season-high 26 minutes of playing time in win over UIC Jan. 8, going a perfect 3-of-3 from the field, including two 3-pointers ... also grabbed three rebounds and dished out three assists against the Flames ... also had three assists Jan. 10 versus Cleveland State, Jan. 20 at Youngstown State and Jan. 31 at UIC ... went on Athletes in Action trip to Poland during summer of 2015.

Prep: Joined forces with fellow Crusader Tevonn Walker at Vanier College last year ... helped Cheetahs to a 16-2 record in the regular season and the RSEQ league championship ... Vanier went on to win Provincial Championship as well and advanced to bronze medal match at CCAA National Championship ... earned First Team All-Star honors at the national tournament ... a RSEQ Second Team All-Star ... averaged 10 points, 5.9 rebounds and 3.4 assists per game, the latter mark ranking fifth in

	CAREER HIGHS
Points	17, Southern Illinois (1/6/18)
Rebounds	11, at Ball St. (12/9/17)
Assists	6, Samford (11/21/17)
Steals	4, three times (M.R. 1/31/18)
Blocks	2, twice (M.R. 12/28/16)
FG Made	6, three times (M.R. 1/10/18)
3PT Made	3, twice (M.R. 1/10/18)
FT Made	6, Southern Utah (11/11/16)

the league ... led league in assist/turnover ratio and ranked second in free throw percentage (76.4%) ... won Provincial title as well in 2012 while at Ahuntsic and helped squad to fifth-place finish nationally ... previously played for the Parc Ex Knights ... ranked 22nd in his class nationally by North Pole Hoops ... played AAU basketball for Brookwood Elite.

Personal: Max is the son of Nadege Joseph ... major is international business.

2017-18 SEASON HIGHS		
Points	17, Southern Illinois (1/6/18)	
Rebounds	11, at Ball St. (12/9/17)	
Assists	8, Drake (1/10/18)	
Steals	4, twice (M.R. 1/31/18)	
Blocks	1, twice (M.R. 1/29/18)	
FG Made	6, twice (M.R. 1/10/18)	
3PT Made	3, twice (M.R. 1/10/18)	
FT Made	5, at Indiana St. (12/28/17)	

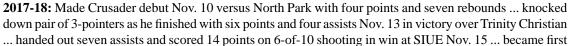




Contact: AARON LEAVITT Aaron.Leavitt@valpo.edu Office: 219.464.6953 Cell: 219.476.6680 www.valpoathletics.com Valpo Sports Media Relations Athletics-Recreation Center 1009 Union Street Valparaiso IN 46383

#4 Bakari Evelyn

Guard * 6'2" * 180 lbs. * R-Sophomore Detroit, Mich./Hillcrest Academy/ Southfield Christian H.S. [Nebraska]





Crusader since November of 2010 to score at least 14 points and dish out at least seven assists in the same game ... followed with another 14-point effort in win over Southeastern Louisiana Nov. 19, dishing out four assists as well ... named co-MVP of Savannah Invitational following pair of standout efforts in Georgia ... finished with 13 points and six assists in Nov. 24 win over Kent State ... exploded for career-best game in tournament finale against UNCW the next night, hitting 8-of-11 from the floor - including three 3-pointers - and 11-of-12 from the foul line for a career-high 30 points ... also set a new career best with eight rebounds against the Seahawks ... tallied 10 points and four assists in win over Utah State Nov. 28 ... filled up the stat sheet Dec. 9 at Ball State, finishing with 14 points, five rebounds, six assists and two steals ... went 6-of-7 from the foul line as he totaled 11 points to go with four assists and two steals in Dec. 18 win at Santa Clara ... registered 13 points, three assists and three steals at UC Riverside Dec. 20 ... hit his first five 3-point attempts and finished 7-8 FG (5-6 3PT) in tying for team-high honors with 19 points Dec. 28 at Indiana State ... finished with nine points, including a pair of 3-pointers, at Bradley Jan. 3 ... registered 14 points, including a 4-of-5 effort from 3-point range, and handed out four assists Jan. 8 in win over Southern Illinois ... hit a trio of 3-pointers, finishing with nine points and four rebounds in win over Drake Jan. 10 ... knocked down 4-of-9 from 3-point range and finished with a team-high 19 points to go with a season-best four steals Jan. 13 at UNI ... finished with nine points, five rebounds and three steals at Missouri State Jan. 17 ... led all players with 19 points, 17 of which came in the second half, and tallied three steals Jan. 21 versus Loyola ... paced Valpo with 17 points while also registering four rebounds and four assists Jan. 24 against Evansville ... led Crusaders with 20 points while also tallying four assists and four steals Jan. 27 at Illinois State ... led Valpo for the fourth straight game with 20 points, including three 3-pointers, in Jan. 31 win over Indiana State ... narrowly missed double-double Feb. 3 at Southern Illinois, tallying 13 points and a career-best nine rebounds ... tied for team-high honors with 15 points and handed out four assists Feb. 7 at Evansville ... led Crusaders with 22 points, including four 3-pointers, in Feb. 11 victory over Illinois State ... scored 11 points, grabbed four rebounds and handed out three assists Feb. 14 at Loyola.

2016-17: Sat out season due to NCAA transfer regulations ... retained three seasons of eligibility.

2015-16 (**Nebraska**): Appeared in 18 games as a freshman for the Cornhuskers ... scored 24 points and grabbed nine rebounds ... knocked down all eight of his free throw attempts ... scored season-best seven points in win over Mississippi Valley State ... scored four points and grabbed two rebounds in Big Ten victory over Rutgers.

Prep: Played as a senior for Hillcrest (Ariz.) Academy, averaging 25.4 points, 5.3 rebounds and 4.3 assists per game ... scored 30 or more points on three occasions ... spent first three seasons at Southfield (Mich.) Christian, helping team to 73-7 record and three consecutive Class D state titles ... averaged 17.4 points and 4.4 assists per game as a junior ... First

Team All-State as a sophomore.

Personal: Son of Gerald Evelyn and Sandee Stone ... major is sports management, with a business minor.

2017-18 SEASON HIGHS				
Points	30, vs. UNCW (11/25/17)			
Rebounds	9, at Southern Illinois (2/3/18)			
Assists	7, at SIUE (11/15/17)			
Steals	4, twice (M.R. 1/27/18)			
Blocks	1, three times (M.R. 1/10/18)			
FG Made	8, twice (M.R. 1/21/18)			
3PT Made	5, at Indiana St. (12/28/17)			
FT Made	11, vs. UNCW (11/25/17)			

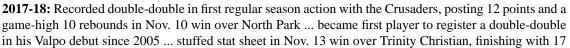





Contact: AARON LEAVITT Aaron.Leavitt@valpo.edu Office: 219.464.6953 Cell: 219.476.6680 www.valpoathletics.com Valpo Sports Media Relations Athletics-Recreation Center 1009 Union Street Valparaiso IN 46383

#5 Markus Golder

Guard/Forward * 6'6" * 195 lbs. * R-Sophomore Portland, Ore. Clackamas H.S. [North Idaho]





points - 15 of which came in the second half - four rebounds, three assists, three blocked shots and two steals ... chipped in 10 points and five rebounds in 18 minutes of action Nov. 15 in win at SIUE ... capped victory against the Cougars with emphatic two-handed slam on a fast-break alley oop in the final minute ... is the first Valpo player to debut for the Crusaders with double-figure scoring efforts in his first three games since 2009 ... scored eight points Nov. 19 in win over Southeastern Louisiana ... finished with 10 points and six rebounds - including five offensive - in Nov. 21 win over Samford ... went 5-of-7 from the field, including pair of 3-pointers, in 15-point effort in win versus Kent State Nov. 24 ... earned first career start Dec. 9 at Ball State, finishing with eight points and seven rebounds ... tallied 10 points and six rebounds Dec. 14 at Northwestern ... registered 12 points, five rebounds and four assists in win at Santa Clara Dec. 18 ... recorded six rebounds and a season-best three steals Dec. 20 at UC Riverside ... scored 11 points in 19 minutes off the bench Jan. 3 at Bradley while also adding three rebounds and three assists ... played a season-high 32 minutes in Jan. 6 win over Southern Illinois, going 4-of-5 from the field and 5-of-5 from the foul line for 13 points to go with four rebounds, four assists and two steals ... set new season high with 18 points Jan. 13 at UNI, connecting on 7-of-11 from the floor - including 3-of-5 from 3-point range ... led Crusaders against the Panthers as well with six rebounds ... paced Valpo at Missouri State Jan. 17 with 12 points off the bench, including highlight-reel put-back dunk late in the first half, and added five rebounds and three steals ... tallied nine points and five rebounds in Jan. 31 victory over Indiana State ... finished with 13 points - including three 3-pointers - six rebounds and a career-best five assists Feb. 3 at Southern Illinois ... knocked down three 3-pointers for the second straight game and tied for team-high honors with 15 points Feb. 7 at Evansville ... went 7-of-10 from the field for 16 points off the bench in win over Southern Illinois Feb. 11 ... scored in double figures for the fourth straight game with 12 points Feb. 14 at Loyola.

North Idaho College: Led the team as he averaged 18.9 points per game on 55% shooting from the floor as a redshirt freshman in 2016-17 ... also hit at a 39% clip from 3-point range and 81% from the foul line ... registered 6.6 rebounds per game ... helped lead the way as North Idaho finished the season with a 25-5 record, including a 13-3 mark in Northwest Athletic Conference play, and earned the NWAC East Region title ... redshirted as a freshman in 2015-16.

Prep: A three-year letterwinner for the Cavaliers ... earned First Team All-State and All-League accolades as a senior, leading Clackamas in scoring and rebounding ... helped the Cavaliers to back-to-back appearances in the state playoffs.

Personal: Son of Jessicah Golder ... major is communication.

2017-1	8 SEASON HIGHS
Points	18, at UNI (1/13/18)
Rebounds	10, North Park (11/10/17)
Assists	5, at Southern Illinois (2/3/18)
Steals	3, twice (M.R. 1/17/18)
Blocks	3, Trinity Christian (11/13/17)
FG Made	7, twice (M.R. 2/11/18)
3PT Made	3, three times (M.R. 2/7/18)
FT Made	5, Southern Illinois (1/6/18)



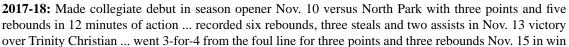


Contact: AARON LEAVITT Aaron.Leavitt@valpo.edu Office: 219.464.6953 Cell: 219.476.6680 www.valpoathletics.com

Valpo Sports Media Relations Athletics-Recreation Center 1009 Union Street Valparaiso IN 46383

#12 Marten Linssen

Forward * 6'8" * 240 lbs. * Freshman Dusseldorf, Germany Schloss-Gymnasium Benrath





at SIUE ... enjoyed breakout game in Nov. 24 win over Kent State, when called upon due to foul trouble ... played 21 minutes and went a perfect 5-of-5 from the field to finish with 12 points and seven rebounds against the Golden Flashes ... grabbed five rebounds in 11 minutes Dec. 14 at Northwestern ... scored four points in five minutes of action in Dec. 18 win at Santa Clara ... notched four points and three rebounds Dec. 20 at UC Riverside ... tallied two points, five rebounds and two assists at Indiana State Dec. 28 ... has missed the last two games due to injury.

Germany: Most recently played for Bayer Giants Leverkusen, splitting time between their Pro B league squad and their youth team in the NBBL ... member of the 2017 NBBL All-Star Team, averaging 12.8 points and 8.9 rebounds per game ... posted 4.4 points and 3.5 rebounds per game in action with the Pro B team ... played for head coach Achim Kuczmann, who coached Valpo head coach Matt Lottich when he played in Germany for Giants Dusseldorf ... member of the u18 German national team at the 2016 u18 European Championships, joining a talented frontcourt to help Germany place fourth.

Personal: Son of Odilo and Helga Linssen ... major is international business.

2017-18 SEASON HIGHS

 Points
 12, vs. Kent St. (11/24/17)

 Rebounds
 7, vs. Kent St. (11/24/17)

 Assists
 2, twice (M.R. 12/28/17)

 Steals
 3, Trinity Christian (11/13/17)

 Blocks
 1, seven times (M.R. 1/13/18)

 FG Made
 5, vs. Kent St. (11/24/17)

 3PT Made

FT Made 3, twice (M.R. 11/15/17)



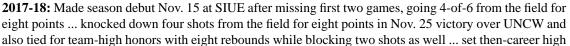


Contact: AARON LEAVITT Aaron.Leavitt@valpo.edu **Office:** 219.464.6953 **Cell:** 219.476.6680 www.valpoathletics.com

Valpo Sports Media Relations Athletics-Recreation Center 1009 Union Street Valparaiso IN 46383

#14 Jaume Sorolla

Center * 7'0" * 245 lbs. * Sophomore Tortosa, Spain Sunrise Christian [Kan.] Academy





in Nov. 28 win over Utah State with 16 points, going 5-of-6 from the floor and a career-best 6-of-7 from the foul line ... also grabbed eight rebounds in the win over the Aggies ... led all players with 10 rebounds - his first double-digit effort of the year in the category - in just 21 minutes of action Dec. 7 at #21/21 Purdue ... recorded four points and four rebounds in win at Santa Clara Dec. 18 ... finished with six points and four rebounds at UC Riverside Dec. 20 ... set a new career best with 17 points in just 12 minutes in Jan. 6 win over Southern Illinois, going 5-of-6 from the floor and 7-of-8 from the foul line ... first Crusader in at least 30 years to score 17 or more points in 12 or fewer minutes against a Division I opponent ... tallied nine points (3-5 FG; 3-4 FT) in 17 minutes in Jan. 10 win over Drake ... connected on all four of his field goal attempts in a nine-point outing Jan. 13 at UNI ... blocked three shots Jan. 24 against Evansville ... made all three of his field goal attempts in six-point, four-rebound effort at Southern Illinois Feb. 3 ... set new career highs with four blocked shots and three steals Feb. 7 at Evansville ... went 6-of-7 from the field for 12 points while also grabbing five rebounds and blocking three shots at Loyola Feb. 14.

2016-17: Played in 32 games for the Crusaders during his freshman season, starting on nine occasions ... averaged 5.2 points and 4.4 rebounds per game while playing an average of 19.1 minutes per contest ... scored in double figures five times and grabbed at least 10 rebounds twice ... stepped up game within Horizon League play, averaging 6.9 points and 4.9 rebounds per game on 54.8% shooting (2.9 points and 3.6 rebounds per game on 32.6% shooting in non-league play) ... led Crusaders with 30 blocked shots ... finished year tied for sixth in the Horizon League overall and tied for fifth within league play in blocked shots/game ... debuted against Southern Utah Nov. 11 with two points and three rebounds in eight minutes of action ... enjoyed best game of season to that point Dec. 7 at #6/7 Kentucky, coming off the bench to approach a double-double with eight points and nine rebounds ... stodd out in post Dec. 17 in win over Indiana State with eight points and season-high 12 rebounds ... picked up double-double versus Oakland on Jan. 6, finishing with 11 points and 10 rebounds to go with three blocked shots ... scored 12 points on three occasions within league play - Jan. 12 at Youngstown State (6-11 FG), Jan. 22 versus UIC (5-8 FG) and Feb. 9 versus Cleveland State (5-7 FG), all three of which were Valpo wins ... blocked three shots to match season best Jan. 27 against Wright State and Feb. 11 versus Youngstown State ... set new career best at Oakland on Feb. 17 with 14 points on 5-of-6 shooting from the field and 4-of-4 from the foul line ... also tallied nine rebounds against the Golden Grizzlies.

Prep: Spent 2015-16 season in the United States, playing at Sunrise Christian Academy in Wichita, Kansas ... has represented his native Spain in a number of FIBA competitions, including U16 and U18 European Championships ... most recently, was a member of Spain's gold-medal winning U20 European Championship gold medalist squad in July of 2016, averaging 4.7 points and 2.1 rebounds per game ... was a member of Spain's team at the 2014 U17 World Championships, averaging 7.3 points and 4.6 rebounds per game as the team

	CAREER HIGHS
Points	17, Southern Illinois (1/6/18)
Rebounds	12, Indiana St. (12/17/16)
Assists	3, Cleveland St. (2/9/17)
Steals	3, at Evansville (2/7/18)
Blocks	4, at Evansville (2/7/18)
FG Made	6, twice (M.R. 2/14/18)
3PT Made	
FT Made	7, Southern Illinois (1/6/18)

came in fourth place ... started playing basketball for CB Cantaires ... spent six years playing in the FC Barcelona program.

Personal: Son of Paco Sorolla and Ada Menasanch ... major is international business.

2017-1	8 SEASON HIGHS
Points	17, Southern Illinois (1/6/18)
Rebounds	10, at #21/21 Purdue (12/7/17)
Assists	1, six times (M.R. 1/31/18)
Steals	3, at Evansville (2/7/18)
Blocks	4, at Evansville (2/7/18)
FG Made	6, at Loyola (2/14/18)
3PT Made	
FT Made	7, Southern Illinois (1/6/18)



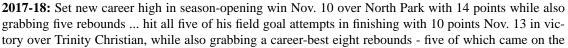


Contact: AARON LEAVITT Aaron.Leavitt@valpo.edu **Office:** 219.464.6953 **Cell:** 219.476.6680 www.valpoathletics.com

Valpo Sports Media Relations Athletics-Recreation Center 1009 Union Street Valparaiso IN 46383

#21 Derrik Smits

Center * 7'2" * 240 lbs. * R-Sophomore Zionsville, Ind. Zionsville H.S.





offensive end ... tallied seven points and four rebounds in Nov. 15 victory at SIUE, hitting a career-best five free throws (5-6) ... went a perfect 6-for-6 from the floor to set a new career best for field goals made, finishing with 12 points, six rebounds and three assists in Nov. 19 win over Southeastern Louisiana ... pulled down six rebounds Nov. 21 in victory over Samford ... chipped in five points apiece in the Crusaders' two victories in Savannah - Nov. 24 over Kent State and Nov. 25 versus UNCW ... tallied four points, three rebounds and two blocked shots at #21/21 Purdue Dec. 7 ... finished two points off his career high Dec. 9 at Ball State, registering 12 points (3-4 FG; 6-8 FT) and six rebounds ... set new career high with his six made free throws against the Cardinals ... connected on all three of his shots from the floor for six points and handed out four assists Dec. 18 in win at Santa Clara ... recorded seven points and a team-high seven rebounds at UC Riverside Dec. 20 ... scored 10 points, including a perfect 4-of-4 from the foul line, in 19 minutes off the bench Dec. 31 versus Missouri State ... finished with eight points Jan. 3 at Bradley ... tallied 11 points, five rebounds and a pair of blocked shots in win over Southern Illinois Jan. 6 ... registered 10 points and four rebounds Jan. 10 in victory over Drake ... matched career high with 14 points (4-6 FG; 6-8 FT) Jan. 21 against Loyola while also tying for team-high honors with six rebounds ... scored nine points and blocked two shots Jan. 24 versus Evansville ... set new career best by knocking down seven shots from the field (7-of-13) for a career-high 17 points Jan. 27 at Illinois State ... led Valpo with six rebounds and tied career high with three blocked shots in Jan. 31 win over Indiana State.

2016-17: Appeared in all 33 games for the Crusaders during his first season of action, starting 15 consecutive games Dec. 28-Feb. 17 ... averaged 3.4 points and 2.2 rebounds per game in 12.8 minutes per game of play ... finished second on the team with 17 blocked shots on the year ... scored first career points in nine-point effort in win over Ball State Nov. 27 ... posted strong game to open Horizon League play at UIC Dec. 30, finishing with 11 points on 5-of-8 shooting and six rebounds - both of which were season highs ... would go on to grab six rebounds in a game four more times over the last two-plus months of the season ... hit all three of his field goal attempts to finish with eight points in Jan. 8 win over Detroit Mercy ... tallied nine points in win at Cleveland State Jan. 14 ... blocked season-high three shots in victory over UIC Jan. 22 ... went 5-of-7 from the floor for 10 points and recorded a season-best five assists in Feb. 9 win against Cleveland State ... went 4-for-5 from the field to finish with eight points at Detroit Mercy Feb. 19.

2015-16: Sat out season due to injury ... awarded medical redshirt and maintained four seasons of eligibility.

Prep: Named an Indiana All-Star following his senior year at Zionsville H.S. ... had eight points, five rebounds and three blocks in Indiana's win over Kentucky to clinch two-game series sweep ... averaged 14.9 points, 5.8 rebounds and 2.6 blocks per game as a senior, helping lead Zionsville to 19 wins ... scored 10.6 points per game as a junior ... a two-time All-Conference honoree ... played AAU for Spiece Indy Heat.

	CAREER HIGHS
Points	17, at Illinois St. (1/27/18)
Rebounds	8, Trinity Christian (11/13/17)
Assists	5, Cleveland St. (2/9/17)
Steals	1, 10 times (M.R. 1/27/18)
Blocks	3, twice (M.R. 1/31/18)
FG Made	7, at Illinois St. (1/27/18)
3PT Made	
FT Made	6, twice (M.R. 1/21/18)

Personal: Son of Rik and Candice Smits ... father played 12 seasons in the NBA for the Indiana Pacers and was an NBA All-Star in 1998 ... major is communication, with a minor in business administration.

2017-18	SEASON HIGHS
Points	17, at Illinois St. (1/27/18)
Rebounds	8, Trinity Christian (11/13/17)
Assists	4, at Santa Clara (12/18/17)
Steals	1, six times (M.R. 1/27/18)
Blocks	3, Indiana St. (1/31/18)
FG Made	7, at Illinois St. (1/27/18)
3PT Made	
FT Made	6, twice (M.R. 1/21/18)



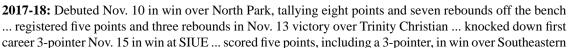


Contact: AARON LEAVITT Aaron.Leavitt@valpo.edu **Office:** 219.464.6953 **Cell:** 219.476.6680 www.valpoathletics.com

Valpo Sports Media Relations Athletics-Recreation Center 1009 Union Street Valparaiso IN 46383

#23 Mileek McMillan

Forward * 6'8" * 220 lbs. * Freshman Merrillville, Ind. Merrillville H.S.





Louisiana Nov. 19 ... scored seven second-half points in Crusader win over Samford Nov. 21 ... tallied six points in 15 minutes off the bench Dec. 20 at UC Riverside ... made first career start Dec. 31 against Missouri State, finishing with six points and three rebounds ... grabbed four rebounds at Bradley Jan. 3 ... set new career high with 12 points as he connected on 4-of-5 attempts from 3-point range Jan. 24 against Evansville ... scored seven points at Loyola Feb. 14.

Prep: Played AAU for Indiana Elite ... key contributor to Merrillville's success as a junior, averaging nearly seven rebounds per game for the Pirates as they finished the year with a 22-2 record ... stood out at the Indiana Top 80 camp last October, being named the camp's Mr. Defender.

Personal: Son of Greg Lewis and Latina Cross ... major is sports management.

2017-18 SEASON HIGHS

Points	12, Evansville (1/24/18)
Rebounds	7, North Park (11/10/17)
Assists	2, Trinity Christian (11/13/17)
Steals	3, Drake (1/10/18)
Blocks	1, five times (M.R. 2/7/18)
FG Made	4, Evansville (1/24/18)
3PT Made	4, Evansville (1/24/18)
FT Made	4, North Park (11/10/17)

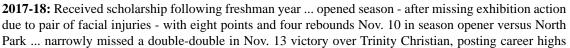




Contact: AARON LEAVITT Aaron.Leavitt@valpo.edu Office: 219.464.6953 Cell: 219.476.6680 www.valpoathletics.com Valpo Sports Media Relations Athletics-Recreation Center 1009 Union Street Valparaiso IN 46383

#33 John Kiser

Guard/Forward * 6'5" * 205 lbs. * Sophomore Noblesville, Ind. Noblesville H.S.





with nine points and nine rebounds ... totaled seven points and handed out two assists Nov. 15 in win at SIUE ... knocked down pair of 3-pointers and finished with six points, three rebounds and two assists in Nov. 19 victory against Southeastern Louisiana ... tallied five points, six rebounds and a career-best three assists in Nov. 21 win over Samford ... finished with three points and four rebounds in 19 minutes of action in Nov. 25 win over UNCW ... tied for team-high honors with six rebounds while making his first start of the year Dec. 14 at Northwestern ... posted six points and six rebounds in start in victory at Santa Clara Dec. 18 ... missed six games Dec. 31-Jan. 17 due to ankle injury ... returned to action Jan. 21 against Loyola and tied for team-high honors with six rebounds ... paced Valpo at Illinois State Jan. 27 with seven rebounds ... recorded five points and three rebounds in Jan. 31 win over Indiana State ... tallied eight points and a team-high six rebounds Feb. 7 at Evansville ... matched career high with nine rebounds while also scoring three points, handing out two assists and blocking two shots in Feb. 11 win over Illinois State ... again led Valpo on the glass with eight rebounds Feb. 14 at Loyola.

2016-17: Walk-on saw action in 25 games in his first season with the Crusaders, earning a start Mar. 4 against Milwaukee at the Horizon League Championship ... played an average of 9.8 minutes/game, a mark which increased to 15.4 minutes/game over the season's final 10 games ... finished freshman year with 45 points scored and 53 rebounds, shooting 56.3% from the field ... debuted for Valpo with an assist Nov. 12 in win over Trinity Christian ... not only scored first career basket, but went 4-for-4 from the floor for eight points in Dec. 28 victory over Chicago State ... would match season high with eight points in the Horizon League Championship against Milwaukee Mar. 4 - leading the Crusaders in scoring - and in NIT action at Illinois on Mar. 14, where he went 4-for-6 from the field ... scored four points and grabbed five rebounds in Jan. 12 win at Youngstown State ... pulled down five boards and recorded a pair of steals at Green Bay Feb. 4 ... registered six rebounds in season-high 26 minutes of play in regular season finale at Northern Kentucky Feb. 26 ... totaled a season-best seven rebounds to go with his team-high eight points in league tournament play versus Milwaukee.

Prep: Averaged 21.2 points per game as a senior for the Millers, helping lead the team to a 14-9 record ... also averaged 6.9 rebounds and 3.3 assists per game ... played in the Hoosier Reunion Classic All-Star Game ... named an Indiana Junior All-Star following his junior season.

Personal: Son of Brian and Christina Kiser ... major is mechanical engineering.

	CAREER HIGHS
Points	9, Trinity Christian (11/13/17)
Rebounds	9, twice (M.R. 2/11/18)
Assists	3, Samford (11/21/17)
Steals	2, twice (M.R. 11/13/17)
Blocks	2, Illinois St. (2/11/18)
FG Made	4, twice (M.R. 3/14/17)
3PT Made	2, SE Louisiana (11/19/17)
FT Made	4, twice (M.R. 11/13/17)

2017-1	8 SEASON HIGHS
Points	9, Trinity Christian (11/13/17)
Rebounds	9, twice (M.R. 2/11/18)
Assists	3, Samford (11/21/17)
Steals	2, Trinity Christian (11/13/17)
Blocks	2, Illinois St. (2/11/18)
FG Made	2, five times (M.R. 12/18/17)
3PT Made	2, SE Louisiana (11/19/17)
FT Made	4, twice (M.R. 11/13/17)



2017-18 Crusader

Men's Basketball Game Notes

Contact: AARON LEAVITT Aaron.Leavitt@valpo.edu

Office: 219.464.6953 Cell: 219.476.6680 www.valpoathletics.com Valpo Sports Media Relations Athletics-Recreation Center 1009 Union Street Valparaiso IN 46383

Exhibition Game #1 Thursday, Nov. 2, 2017 Valpo 117, Robert Morris [III.] 69

			Total	3-Ptr		Re	boun	ds							
**	Player		FG-FGA	FG-FGA	FT-FTA	Off	Def	Tot	PF	TP	A	TO	Blk	Stl	Min
01	Frazier, Chelby	s	3-12	2-6	2-2	- 1	0	1	4	10	4	3	0	1	24
05	Tate, Jarvae	8	3-6	0-1	2-4	0	2	2	- 4	8	2	1	0	1	17
10	Cadzow, Luke	e l	4-9	3-8	0.0	2	0	2	- 4	11	2	2	0	- 0	25
12	Katumbusi, Rahaman	П	5-12	2-4	0.0	2	2	4	3	12	2	4	0	1	21
15	Williams, Caleb	e l	0-3	0-2	1-2	- 0	1	1	- 4	- 1	0	1	1	- 0	15
20	Hardville, Drew		0-0	0.0	0.0	0	0	0	1	0	0	0	0	- 0	3
22	Biggins, Jacqui		2-5	1-4	0.0	1	2	3	1	5	0	2	0	- 0	19
23	Murphy, Marquel	£	5-14	1-5	1-3	- 1	4	5	3	12	- 1	5	1	1	27
24	Holiday, Aaron		0-1	0.0	1-2	1	1	2	2	- 1	- 1	2	0	1	15
33	McCraney, Dorian		1-4	1-3	0.0	0	0	0	1	3	0	0	0	1	7
34	Leddy, Matthew		2-5	2-5	0.0	0	5	5	- 4	6	0	3	1	0	12
42	Longfield, Kyle		0-4	0.2	0.0	1	2	3	1	0	3	0	0	1	15
	Team					- 4	1	5							
	Totals	T	25-75	12-40	7-13	13	20	33	32	69	15	23	3	- 7	200
	FG % by Half: 13-33 39.4%	200	I half: 12-	42 28.69	i Gar		5-75	33	.3%						Desdoll
			half: 6-2				2-40		.0%					1	Rebounds
			half: 3-				7-13		.8%						1
¥7.															

Valparaiso 117	
----------------	--

			Total	3-Ptr		Re	boun	ds							
**	Player		FG-FGA	FG-FGA	FT-FTA	Off	Def	Tot	PF	TP	A	TO	Blk	Stl	Min
00	Hazen, Parker	f	0-4	0-1	3-4	- 4	6	10	1	3	2	- 4	0	1	23
01	Bradford, Micah		7-14	2-4	1-2	- 0	5	5	2	17	2	2	1	2	21
02	Walker, Tevonn	g	4-7	3-4	5-6	- 0	7	7	1	16	- 3	2	0	- 4	17
03	Joseph, Max		2-5	0.0	7-7	1	3	- 4	1	11	6	1	0	1	22
04	Evelyn, Bakari	8	3-5	0-2	1-1	- 0	- 4	- 4	0	- 7	5	4	0	0	20
05	Golder, Markus		8-11	1-1	0-1	- 0	4	- 4	4	17	2	2	0	2	20
10	Burton, Joe	f	3-3	2-2	3-3	1	1	2	0	11	- 1	2	0	0	16
12	Linssen, Marten		1-3	0.0	3-4	2	3	5	3	5	- 1	2	1	0	18
14	Sorolla, Jaume	c	5-7	0.0	1-2	3	2	5	1	11	- 0	1	0	0	16
21	Smits, Derrik		3-5	0.0	1-4	2	2	- 4	0	7	- 0	1	2	0	10
23	McMillan, Mileek		4-5	1-2	3-4	2	2	- 4	3	12	- 1	1	0	0	17
	Team					2	3	5							
	Totals		40-69	9-16	28-38	17	42	59	16	117	23	22	4	10	200
	PG % 1st Half: 18-31 58.1% PG % 1st Half: 5-9 55.6%		d half: 22- d half: 4				00-69 9-16		0% 3%						Deadhall Rebounds

Score by periods	1st	2nd	Total
Robert Morris	36	33	69
Valmanian	54	63	117

Points	In Paint	Off T/O	Chance	Break	Bench
RMU	18	12	10	11	27
VALPO	54	28	15	34	69

Game #2 Monday, Nov. 13, 2017 Valpo 83, Trinity Christian 46

Official Basketball Box Score -- Game Totals -- Final Statistics Trinity Christian vs Valparaiso 11-13-17 7:00 p.m. at Valparaiso, Ind. (ARC)

Trinity Christian 46

**	Player		FG-FGA	FG-FGA	FT-FTA	Off	Def	Tot	PF	TP	A	ТО	Blk	Stl	Min
03	Balciunas, Juozas	ſ	3-12	2-6	1-2	0	1	1	2	9	3	4	0	1	31
32	Brinks, Ben	f	0-3	0-0	1-2	1	2	3	5	- 1	0	1	1	1	30
50	Garrett, Nari	с	4-9	0-0	0-0	3	1	4	4	8	0	7	0	1	27
15	Hurt, Nate	g	1-3	1-3	1-2	0	1	1	1	4	-1	4	0	0	24
22	Jonkman, Caleb	g	4-13	3-11	2-2	1	1	2	0	13	3	2	0	1	31
10	Lacey, Terrance		1-3	0-1	0-0	- 0	1	1	1	2	- 1	4	0	0	18
24	Clark, Jalyn		1-2	1-1	2-2	0	0	0	5	5	0	1	0	0	12
34	Dolishniy, Oleksandr		1-2	1-2	0-0	- 0	1	1	2	3	- 1	1	0	0	10
40	Jonkman, Jared		0-1	0-0	1-2	- 0	3	3	3	- 1	0	1	0	0	17
	Team					3	4	7							
	Totals		15-48	8-24	8-12	- 8	15	23	23	46	9	25	1	4	200
	FG % 1st Half: 8-27 29.6%		d half: 7-2				5-48		3%						Deadball
	SFG % 1st Half: 4-14 28.6%		d half: 4-1				8-24		3%						Rebounds 0
	FT % 1st Half: 1-1 100.0%	20	d half: 7-1	11 63.69	6 Ga	mc:	8-12	66	.7%						0

Valparaiso 83 • 2-0

			Lotal	5-Ptr		Ke	bouni	ds							
200	Player		FG-FGA	FG-FGA	FT-FTA	Off	Def	Tot	PF	TP	A	TO	Blk	Stl	Min
00	Hazen, Parker	ſ	2-2	0-0	4-6	0	1	1	1	8	0	0	0	0	18
21	Smits, Derrik	c	5-5	0-0	0-0	5	3	8	1	10	0	2	1	0	19
02	Walker, Tevonn	8	7-15	2-5	2-2	2	1	3	1	18	- 1	1	0	4	24
03	Joseph, Max	8	1-5	0-3	2-4	2	3	5	2	4	- 1	2	0	1	22
04	Evelyn, Bakari	8	2-3	2-3	0-0	1	2	3	1	6	4	3	0	1	26
01	Bradford, Micah		1-6	1-4	2-4	- 0	0	0	3	5	- 1	1	0	2	18
05	Golder, Markus		6-9	1-2	4-4	2	2	4	2	17	3	1	3	2	23
12	Linssen, Marten		0-1	0-0	1-2	2	4	6	1	- 1	2	1	1	3	21
23	McMillan, Mileek		1-6	0-1	3-3	- 0	3	3	3	5	2	3	1	1	14
33	Kiser, John		2-3	1-2	4-5	2	7	9	2	9	0	1	0	2	15
	Team					0	3	3				1			
_	Totals		27-55	7-20	22-30	16	29	45	17	83	14	16	6	16	200
	FG % 1st Half: 13-23 56.5%		nd half: 14-				7-55		.1%						Deadhal
	3FG % 1st Half: 2-7 28.6%	24	ad half: 5-1	13 38.5%	6 Ga	mc:	7-20	35	.0%					1	lebound
	FT % 1st Half: 12-16 75.0%	24	nd half: 10-	14 71.43	6 Ga	me: 2	2-30	73	3%						6

Score by periods	1st	2nd	Total
Trinity Christian	21	25	46
Valnaraiso	40	43	83



Exhibition Game #2 Saturday, Nov. 4, 2017 Valpo 77, Chicago State 42

Official Basketball Box Score — Game Totals — Final Statistics Valparaiso vs Chicago State 11/4/17 3 p.m. at Jones Convocation Center - Chicago, IL

Val	paraiso //															
				Total	3-Ptr		Ro	boun	ds							
66	Player		- la	FG-FGA	FG-FGA	FT-FTA	Off	Def	Tot	PF	TP	A	TO	Blk	Stl	Min
00	Hazen, Parker			2-5	1-1	2-2	1	- 4	5	1	7	0	2	- 0	2	18
(2	Walker, Tevonn		٠.	6-16	2-5	1-1	- 4	6	10	1	15	3	4	0	- 0	30
04	Evelyn, Bakari		-	4-9	0-2	4-5	- 0	4	- 4	1	12	5	- 4	- 1	1	33
10	Burton, Joe		٠.	4-8	1-4	1-2	3	- 1	- 4	1	10	0	2	0	- 1	30
14	Sorolla, Jaume		-	3-3	0.0	0.0	3	3	- 6	2	6	1	0	- 1	- 0	11
63	Joseph, Max		П	0-3	0-1	0-2	2	3	5	1	0	4	5	0	- 0	21
(6	Golder, Markus			3-4	1-1	1-3	- 1	2	3	2	8	0	- 1	- 1	1	13
12	Linssen, Marten		ш	1-1	0.0	2-2	- 1	1	2	1	4	0	0	1	- 0	- 4
21	Smits, Derrik			3-5	0.0	1-5	- 1	4	5	2	7	0	- 1	- 1	- 0	24
23	McMillan, Mileek		ш	3-4	0.0	2-3	3	3	6	2	8	0	0	0	- 0	16
	Team						- 1	3	- 4							
	Totals		Т	29-58	5-14	14-25	20	34	54	14	77	13	19	5	5	200
	FG % 1st Half: 15-29			half: 14-				9-58		60%						Deadbal
	FG % 1st Half: 1-5			half: 4-				5-14		756						Rebound
	FT % 1st Half: 8-17	47.1%	2nd	half: 6-	8 75.05	6 Gar	mc:	14-25	56	.0%						4

Cn1	cago State 42												
		Total	3-Ptr		Ro	boun	ds						
111	Player	FG-FGA	FG-FGA	FT-FTA	Off	Def	Tot	PF	TP	A	TO	Blk	S
00	Burns, Glen *	1-4	0-1	2-2	1	3	- 4	2	- 4	1	2	- 0	
12	Pruitt, Jelani +	1-6	0-1	0-0	1	0	1	1	2	0	2	0	
13	Simmons, Deionte *	1-3	0-0	4-5	- 0	5	5	1	6	- 0	- 0	0	
10	Harris, Anthony .	1-6	1-5	0-0	- 0	0	0	3	3	- 0	2	0	
4	Sims, Jr., Fred *	3-15	1-7	4-4	- 0	- 0	- 0	3	11	3	- 0	0	
6	Dubovitskiy, Alex	0.0	0-0	0-0	- 0	0	0	- 0	0	- 0	0	0	
15	Henton, Simeon	0.0	0-0	0.0	- 0	- 0	- 0	- 0	0	1	- 0	0	
21	Bowles, Cameron	0-6	0-1	0-0	2	- 1	3	2	0	- 0	0	1	
22	Syrie Datrick	2.4	0.1	1.1	- 1	2	3	2	5	2	- 1	- 1	

Score by periods	1st	2nd	Total		
Valparaiso	39	38	77	Points VALPO	P
Chicago State	27	15	42	CSU	

In Off 2nd Fast Paint T/O Chance Break Bench 44 19 25 4 27 16 12 4 10 16

Game #3 Wednesday, Nov. 15, 2017 Valpo 94, SIUE 69

Official Basketball Box Score — Game Totals -- Final Statistics Valparaiso vs SIUE 11/15/177 pm at Edwardsville, Ill./Vadalabene Center

			1 Ocai	3-1-11		RC	DOGES	us							
$\alpha \alpha$	Player		FG-FGA	FG-FGA	FT-FTA	Off	Def	Tot	$_{\mathrm{PF}}$	TP	A	TO	Blk	Stl	Min
00	Hazen, Parker	٠	0-0	0-0	0-0	- 0	- 1	1	1	0	- 0	2	0	- 0	12
((2	Walker, Tevonn		6-11	3-4	7-10	- 0	4	- 4	1	22	3	0	0	4	26
04	Evelyn, Bakari		6-10	1-2	1-2	- 0	3	3	3	14	7	2	0	2	22
10	Burton, Joe		2-4	1-3	2-2	0	3	3	1	7	0	1	0	0	21
14	Sorolla, Jaume	٠	4-6	0-0	0-0	0	- 1	1	0	8	- 0	- 1	0	1	15
01	Bradford, Micah		2-3	1-1	3-5	- 0	0	0	3	8	2	1	0	0	13
63	Joseph, Max		2-4	0-0	1-2	2	4	- 6	2	5	1	2	0	2	19
(6	Golder, Markus		3-6	1-2	3-4	0	5	5	2	10	2	1	1	0	18
12	Linssen, Marten		0-3	0-0	3-4	2	- 1	3	2	3	- 0	- 0	- 0	- 0	5
21	Smits, Derrik		1-2	0-0	5-6	0	4	- 4	2	7	2	3	0	0	20
23	McMillan, Mileek		1-3	1-2	0-0	0	0	0	5	3	1	0	1	- 0	11
33	Kiser, John		2-3	1-2	2-2	0	1	1	2	7	2	0	0	1	18
	Team					2	3	5							
	Totals		29-55	9-16	27-37	6	30	36	24	94	20	13	2	10	200
3	FG % 1st Half: 14-28 50.0% FG % 1st Half: 4-9 44.4%	2:	nd half: 15- nd half: 5-	7 71.49	i Ga	nc:	9-55	56.	7% 3%						Deadball Rebounds

SIUE 69 • 0-2

mm	Player		PG-PGA	PG-PGA	PI-PIA	Off	Det	100	PF	112	- //	10	DIE	Sti	Min
03	KINCHEN, Daniel	*	5-13	2-7	9-10	- 1	2	3	3	21	3	3	1	- 0	32
13	ELLIS, Christian		0.0	0-0	0-0	- 0	0	0	- 4	0	1	1	0	- 1	7
15	MCFARLAND, David	*	1-8	0-3	4-4	- 1	3	- 4	5	6	- 4	5	0	- 0	29
34	TORRES, Julian	*	0-5	0-3	0-0	- 1	3	- 4	2	0	1	2	1	- 0	20
45	SIMMONS, Keenan	*	2-4	1-2	2-2	- 1	4	5	- 4	7	- 0	3	0	- 0	14
01	JACKSON, D.J.		0.0	0-0	0-0	- 0	0	0	0	0	- 0	1	0	- 0	6
(6	STEWART, Kevion		0-2	0-0	0-0	- 0	- 1	- 1	1	0	- 0	2	0	1	12
22	BENTON, Justin		4-10	0-1	0-2	- 1	3	- 4	-4	8	5	2	0	- 0	31
24	HENRY, Jalen		8-13	0-2	5-7	- 1	8	9	2	21	- 0	2	2	- 0	24
25	MCCOY, Jaylen		0.0	0-0	0-0	- 0	0	0	0	0	- 0	0	0	- 0	2
32	JACKSON, Brandon		2-5	0-0	2-4	- 4	- 1	5	- 4	6	- 0	0	0	- 0	23
	Team					3	2	5							
	Totals		22-60	3-18	22-29	13	27	40	29	69	14	21	4	2	200
	FG % 1st Half: 11-32 34.4% FG % 1st Half: 2-9 22.2%		nd half: 11- nd half: 1-				22-60 3-18		.7% .7%						Deadball Rebounds

Total 3-Ptr Rebounds

Game #1 Friday, Nov. 10, 2017 Valpo 88, North Park 46

FG % Isi Halfé 7-25 28.0% 2nd halfe 9-36 25.0% Game: 16-61 26.2% SFG % Isi Halfe 3-17 17.0% 2nd halfe 3-17 17.6% Game: 6-34 17.6% FT % Isi Halfe 0-0 0.09% 2nd halfe 8-10 80.09% Game: 8-10 80.0%

Val	paraiso 88 • 1-0															
				Total	3-Ptr		Re	boun	ds							
**	Player			FG-FGA	FG-FGA	FT-FTA	Off	Def	Tot	PF	TP	A	TO	Blk	Stl	Min
00	Hazen, Parker		f	0.0	0.0	2-4	0	2	2	2	2	1	1	0	0	15
21	Smits, Derrik		с	5-9	0-0	4-8	2	3	5	2	14	0	3	0	0	22
02	Walker, Tevonn		g	2-8	1-4	2-3	- 1	3	- 4	2	7	3	1	0	- 1	26
03	Joseph, Max		g	3-4	0-0	4-5	- 0	1	- 1	0	10	2	1	0	1	20
14	Evelyn, Bakari		g	2-7	0-3	0-0	0	7	- 7	0	4	1	0	0	- 1	21
00	Bradford, Micah			8-12	2-6	2-4	0	1	- 1	1	20	2	1	0	1	16
16	Golder, Markus			3-6	2-2	4-6	- 1	9	10	- 1	12	0	1	0	2	28
12	Linssen, Marten			0-2	0-0	3-4	2	3	5	5	3	0	1	1	0	12
23	McMillan, Mileek			2-5	0.0	4-6	3	- 4	- 7	- 4	8	1	2	1	- 0	17
33	Kiser, John			2-3	0-0	4-6	3	1	- 4	- 1	8	2	0	1	1	23
	Team						- 1	3	- 4							
	Totals			27-56	5-15	29-46	13	37	50	18	88	12	11	3	- 7	200
	FG % 1st Half: 12-28 FG % 1st Half: 3-7	42.9% 42.9%		nd half: 15- nd half: 2-				7-56 5-15		2%						Deadbal
	FT % 1st Half: 13-20	65.0%	21	nd half: 16-	26 61.59	6 Ga	me: 2	9-46	63	.0%						8

Score by periods	1st	2nd	Total
North Park	17	29	46
Valparaiso	40	48	88

Last P.G - NPU 2nd-0091, VALPO 2nd-0014.
Lasgort lead - NPU None, VALPO by 44 2nd-0014.

Points	In Paint	Off T/O	2nd Chance	Fast Break	Bench
NPU	8	4	4	0	32
VALPO	42	19	9	22	51

Game #4 Sunday, Nov. 19, 2017 Valpo 83, SE Louisiana 50

Official Basketball Box Score — Game Totals — Final Statistics SE Louisiana vs Valparaiso 11-19-17 3:00 pm at Valparaiso, Ind. (ARC)

			Total	3-Ptr		Re	boun	ds							
17.1	# Player		FG-FGA	FG-FGA	FT-FTA	Off	Def	Tot	PF	TP	A	ТО	Blk	Stl	Min
13	Greenwood, Moses	f	5-13	0-2	1-3	4	3	7	3	11	0	3	0	0	29
23	Currington, James	f	3-8	0-1	1-4	- 1	3	4	-1	7	0	1	0	2	22
00	Veal, Marlain	E	2-6	0-0	4-5	2	0	2	0	8	2	4	0	2	31
05	Singleton, Jabbar	g	2-7	0-4	2-2	1	0	- 1	2	6	1	4	0	0	33
24	Charleston, Keith	g	1-2	0-1	2-2	2	0	2	- 1	- 4	- 4	3	0	0	27
00	Thomas, Quinton		0-1	0-1	0-0	0	2	2	1	0	0	0	0	0	6
04	West, D'Angelo		0-1	0-1	0-0	- 0	0	0	0	0	0	0	0	0	4
20	Polanco, Eddy		3-8	1-4	3-5	2	3	5	2	10	0	1	0	1	21
21	Gonzalez, Brandon		1-1	0-0	0-0	1	1	2	- 1	2	0	1	0	- 0	6
21	Capps, Jordan		0-5	0-1	2-2	1	3	4	2	2	0	3	0	0	21
	Team					1	2	3				1			
	Totals		17-52	1-15	15-23	15	17	32	13	50	7	21	0	5	200
	FG % 1st Half: 8-22 36.4%	21	ad half: 9-	90 30.05	i Ga	me:	17-52	32	7%						Deadball
	3FG % 1st Half: 0-5 0.0%	21	nd half: 1-1	10.09	6 Ga	me:	1-15	6	7%						Rebounds
	FT % 1st Half: 6-8 75.0%	2:	ad half: 9-1	15 60.05	6 Ga	me:	15-23	65	2%						4

		Total	3-Ptr		Re	boun	ds							
uu	Player	FG-FGA	FG-FGA	FT-FTA	Off	Def	Tot	PF	TP	A	TO	Blk	Stl	Mir
00	Hazen, Parker	0-1	0-1	0-0	- 0	3	3	-1	0	1	1	- 0	- 0	13
10	Burton, Joe	8-11	2-5	0-0	- 1	3	4	1	18	3	1	0	0	24
14	Sorolla, Jaume	1-3	0-0	0-0	- 1	1	2	4	2	0	2	1	- 0	14
02	Walker, Tevonn	3.9	1-5	0-0	- 0	2	2	0	7	1	3	0	2	23
04	Evelyn, Bakari	4-8	2-5	4-4	- 0	2	2	2	14	4	2	1	2	25
00	Bradford, Micah	2-5	2-5	2-2	- 0	2	2	4	8	1	1	0	1	13
03	Joseph, Max	1-5	0-2	0-0	- 1	3	4	1	2	2	1	0	- 1	20
05	Golder, Markus	3-5	0-2	2-2	- 0	1	- 1	1	8	1	1	0	- 0	16
12	Linssen, Marten	0-0	0-0	1-2	- 0	0	0	2	1	1	1	0	- 1	- 4
21	Smits, Derrik	6-6	0-0	0-0	3	3	6	3	12	3	2	0	1	22
23	McMillan, Mileek	2-3	1-1	0-0	- 0	0	0	1	5	0	0	0	- 0	5
33	Kiser, John	2-2	2-2	0-0	- 1	2	3	0	6	2	0	0	1	21
	Team				2	2	4							
	Totals	32-58	10-28	9-10	9	24	33	20	83	19	15	2	9	200
			28 64.35			2-58		.2%						Deadba
		2nd half: 6-				0-28		.7%					1	Reboun
	FT % 1st Half: 0-0 0.0%	2nd half: 9-	10 90.05	6 Ga	me:	9-10	90	10%						- 1

Score by periods	1st	2nd	Total
SE Louisiana	22	28	50
Valeuraiso	32	51	83





Men's Basketball Game Notes

Contact: AARON LEAVITT Aaron.Leavitt@valpo.edu

Office: 219.464.6953 Cell: 219.476.6680 www.valpoathletics.com Valpo Sports Media Relations Athletics-Recreation Center 1009 Union Street Valparaiso IN 46383

Game #5 Tuesday, Nov. 21, 2017 Valpo 88, Samford 67

Official Basketball Box Score — Game Totals — Final Statistics Samford vs Valparaiso 11-21-17 7:00 p.m. at Valparaiso, Ind. (ARC)

Samford 67 • 1-4

		Total	3-Ptr		Re	boun	ds							
NN.	Player	FG-FGA	FG-FGA	FT-FTA	Off	Def	Tot	PF	TP	A	TO	Blk	Stl	Min
13	Eric Adams	3-6	0-0	1-1	3	1	4	4	7	- 0	3	0	0	21
20	Alex Thompson	3-8	2-6	2-2	- 0	1	1	3	10	2	0	0	0	25
00	Christen Cunningham	2-4	0-1	1-2	- 0	0	0	1	5	- 1	2	0	0	27
02	Justin Coleman	7-13	4-7	0-0	1	0	- 1	0	18	2	0	0	2	37
22	D. Denzel-Dyson	3-13	0-5	3-6	2	3	5	1	9	- 0	1	0	3	33
03	Josh Sharkey	1-4	0-0	2-2	- 0	0	0	1	4	4	0	0	0	15
04	Triston Chambers	1-3	1-3	0-0	- 0	1	1	4	3	- 1	1	0	0	15
15	Stefan Lakic	5-8	1-3	0-0	1	1	2	2	11	0	1	0	0	27
	Team				1	3	4							
	Totals	25-59	8-25	9-13	- 8	10	18	16	67	10	8	- 0	5	200

FG % 1st Half: 13-28 46.4% 2nd half: 12-31 38.7% Game: 25-59 42.4% 3FG % 1st Half: 5-13 38.5% 2nd half: 3-12 25.0% Game: 8-25 32.0% GTW LIGHT 8-7 74.6% 2nd half: 4-6 66.7% Game: 8-13 40.7% Game

Valparaiso 88 • 5-0	

			Total	3-Ptr		Re	boun	ds							
22	Player		FG-FGA	FG-FGA	FT-FTA	Off	Def	Tot	PF	TP	A	TO	Blk	Stl	Min
00	Hazen, Parker	£	1-2	0-0	0-0	0	0	0	2	2	1	2	0	0	10
10	Burton, Joe	£	7-8	2-3	0-0	3	2	5	0	16	- 1	1	1	0	26
14	Sorolla, Jaume	с	1-2	0-0	0-0	2	1	3	1	2	- 1	1	1	0	12
02	Walker, Tevonn	E	9-18	3-8	5-6	3	6	9	1	26	5	1	0	3	32
04	Evelyn, Bakari	E	0-4	0-4	1-2	- 0	1	1	1	- 1	3	3	0	0	22
01	Bradford, Micah		3-10	2-8	0-0	- 0	- 4	4	1	8	- 1	1	0	0	10
03	Joseph, Max		2-4	0-1	2-2	- 0	5	5	3	6	6	1	0	0	26
05	Golder, Markus		5-10	0-2	1-2	5	1	6	3	11	0	1	1	1	14
21	Smits, Derrik		2-2	0-0	0-0	2	- 4	6	0	4	0	2	0	0	19
23	McMillan, Mileek		3-3	1-1	0-0	0	0	0	0	7	0	0	1	0	13
33	Kiser, John		1-2	0-0	3-4	3	3	6	3	5	3	0	0	0	16
	Team					2	3	5							
	Totals	ī	34-65	8-27	12-16	20	30	50	15	88	21	13	- 4	4	200
	FG % 1st Half: 17-31 54.8% FG % 1st Half: 3-11 27.3%		d half: 17- d half: 5-1				4-65 8-27		.3%						Deadhal Rebound

Score by periods	İst	2nd	Total
Samford	36	31	67
Valparaiso	39	49	88

Points	In Paint	Off T/O	2nd Chance	Fast Becak	Bench
SAM	32	17	8	4	18
VALPO	46	9	22	22	41

Game #8 Tuesday, Nov. 28, 2017 Valpo 72, Utah State 65

Official Basketball Box Score -- Game Totals -- Final Statistics Utah State vs Valparaiso 11-28-17 7:00 pm at Valparaiso, Ind. (ARC)

Utah	State	65	• 4-4

NN.	Player		FG-FGA	FG-FGA	FT-FTA	Off	Def	Tot	PF	TP	A	ТО	Blk	Stl	Min
11	DARGENTON, Alex	f	3-8	0.0	1-3	3	1	4	5	7	0	3	1	1	24
25	BROWN JR., Dwayne	f	1-4	0-1	1-2	2	3	5	3	3	1	1	0	0	17
03	MERRILL, Sam	5	6-16	3-11	4-4	1	3	4	3	19	4	0	0	1	39
24	BRITO, Diogo	8	3-6	1-3	1-2	- 0	2	2	- 4	8	2	1	0	2	22
30	PORTER, Abel	5	0-1	0-1	2-2	- 0	0	0	0	2	2	0	0	0	14
00	ISBY, DeAngelo		2-16	1-10	2-2	- 4	3	7	3	7	0	3	0	1	28
02	STALL, Klay		1-2	0.0	4-8	2	- 4	6	2	6	0	2	1	0	11
04	AINGE, Crew		0-1	0-1	0-1	- 0	1	1	3	0	- 1	1	0	3	17
10	TAYLOR, Quinn		1-3	1-1	0-0	0	0	0	2	3	1	1	1	0	10
23	HENSON, Daron		3-5	3-5	1-3	1	3	4	1	10	- 1	1	1	0	18
	Team					- 4	3	7							
	Totals		20-62	9-33	16-27	17	23	40	26	65	12	13	- 4	8	200
3	FG % 1st Half: 10-26 38.5% FG % 1st Half: 5-13 38.5%		d half: 10- d half: 4-	20.09	6 Ga	mc:	9-33		.3% .3%						Deadhal Rebound

Valparaiso 72 • 8-0

	•		Total	3-Ptr		Re	bouni	ds							
MA	Player		FG-FGA	FG-FGA	FT-FTA	Off	Def	Tot	PF	TP	A	TO	Blk	Stl	Min
00	Hazen, Parker	f	0-4	0-1	0-0	3	1	4	2	0	- 1	1	- 0	0	15
10	Burton, Joe	f	1-4	0-2	0-0	- 0	2	2	1	2	1	2	0	0	19
14	Sorolla, Jaume	с	5-6	0.0	6-7	- 4	4	- 8	2	16	0	0	2	1	25
02	Walker, Tevonn	5	10-17	2-5	3-3	2	7	9	1	25	0	0	0	2	30
04	Evelyn, Bakari	5	3-8	0-1	4-6	- 0	2	2	3	10	4	- 4	0	1	26
01	Bradford, Micah		0-1	0-0	1-2	- 0	0	0	2	- 1	1	2	0	0	6
03	Joseph, Max		2-6	0-1	2-3	- 0	6	6	2	6	- 1	1	0	1	22
05	Golder, Markus		2-8	0-3	1-2	- 1	0	1	- 4	5	2	0	0	0	16
12	Linssen, Marten		1-1	0-0	1-2	1	1	2	0	3	0	- 0	0	1	4
21	Smits, Derrik		1-3	0-0	0-0	- 0	2	2	2	2	0	0	0	1	12
23	McMillan, Mileek		0-0	0-0	0-0	- 0	2	2	2	- 0	0	1	0	0	7
33	Kiser, John		1-3	0-0	0-0	3	1	4	1	2	0	3	0	1	18
	Team					2	5	7							
	Totals		26-61	2-13	18-25	16	33	49	22	72	10	14	2	8	200
	FG % 1st Half: 12-32 37.5% 3FG % 1st Half: 1-8 12.5%		d half: 14- d half: 1-				%-61 2-13		.6% .4%						Deadball Rebound
	FT % 1st Half: 9-12 75.0%		d half: 9-1				8-25		.0%						3

Score by periods	İst	2nd	Total
Utah State	31	34	65
Valparaiso	34	38	72

Game #6 Friday, Nov. 24, 2017 Valpo 77, Kent State 67

Kent State vs Valparaiso 11/24/17 7:30 p.m. at Savannah, Ga. - Savannah Civic Center

Kent State 67 • 3-2

		Total	3-Ptr		Re	boun	ds							
**	* Player	FG-FGA	FG-FGA	FT-FTA	Off	Def	Tot	PF	TP	A	TO	Blk	Stl	Min
((2	DULING, BJ f	2-6	1-2	2-2	1	-0	1	- 4	7	1	2	- 0	- 0	13
13	PETERSON, Mitch f	3-5	3-4	1-2	2	6	8	1	10	0	2	0	0	33
01	DE LA ROSA, Adonis c	3-3	0-0	4-4	2	5	- 7	- 4	10	- 0	6	0	2	22
00	AVERY, Jalen g	2-5	1-3	1-2	-0	0	0	- 0	6	2	1	0	0	27
23	WALKER, Jaylin g	5-17	2-10	3-3	- 0	2	2	1	15	3	3	0	- 1	37
03	FREDERICK, Akiean	3-6	0-1	3-5	2	1	3	2	9	1	0	0	0	20
04	JOHNSON, Taishaun	0-2	0-1	0-2	-0	1	1	1	- 0	- 0	- 0	- 0	- 0	9
(6	PIPPEN, Danny	2-5	1-3	2-2	-1	4	5	- 4	7	1	4	1	0	23
32	RIDENOUR, Desmond	0-1	0-0	0-0	- 1	-0	1	- 0	- 0	1	- 0	0	- 0	2
55	ZABO, Kevin	1-4	1-2	0-0	-0	0	0	3	3	2	1	0	0	14
	Team				- 1	-0	1				- 1			
_	Totals	21-54	9-26	16-22	10	19	29	20	67	11	20	1	3	200
		nd half: 12-				1-54		.9%						Deadha
		nd half: 5-				1-26		.6%					- 1	kebouna
	FT % 1st Half: 5-8 62.5% 2:	nd half: 11-	14 78.65	Gar	mc 1	6-22	72	7%						3,1

		1 0031	3-Ptr		RC	boun	as –							
**	Player	FG-FGA	FG-FGA	FT-FTA	Off	Def	Tot	PF	TP	A	TO	Blk	Stl	Min
00	Hazen, Parker 6	2-2	0-0	0-0	2	- 0	2	1	- 4	- 0	2	- 0	- 0	10
10	Burton, Joe	1-7	1-5	2-2	- 0	5	5	2	5	0	2	2	- 0	25
14	Sorolla, Jaume e	0.0	0-0	0-0	- 0	0	0	2	- 0	- 0	0	0	- 0	9
((2	Walker, Tevonn g	5-12	0-4	7-8	- 1	3	- 4	2	17	1	3	0	- 1	28
04	Evelyn, Bakari g	3-10	0-1	7-8	- 1	0	1	1	13	6	2	0	2	30
01	Bradford, Micah	0.0	0-0	0-0	- 0	0	0	1	- 0	1	0	0	- 0	6
03	Joseph, Max	2-4	0-1	0-0	- 1	2	3	-0	4	2	- 1	0	- 0	22
(6	Golder, Markus	5-7	2-3	3-3	- 0	3	3	-0	15	1	2	0	- 1	19
12	Linssen, Marten	5-5	0-0	2-5	- 1	6	7	3	12	- 0	0	- 1	2	21
21	Smits, Derrik	2-3	0-0	1-2	2	- 1	3	5	5	1	1	0	- 0	8
23	McMillan, Mileek	1-2	0-1	0-0	- 0	2	2	- 4	2	- 0	2	0	- 0	12
33	Kiser, John	0-1	0-0	0-0	- 0	0	0	0	- 0	0	0	0	- 0	10
	Team				- 0	3	- 3				- 1			
	Totals	26-53	3-15	22-28	8	25	33	21	77	12	16	3	6	200
	3FG % 1st Half: 1-9 11.1% 2	nd half: 12- nd half: 2- nd half: 17-	6 33.35	i Ga	mc:	26-53 3-15 22-28	20	195 1856 1856						Deadbal Rebound 5,1

Officials: Blake Harris, Kevin Driver, Nick Meyer Technical fouls: Kent State-TEAM. Valparaiso-Burton, Joc.

Score by periods	1st	2nd	Total		In	Off	2nd	E
Kent State	27	40	67	Points KENTST	Paint	T/O	Chance	Be
Valroraiso	34	43	77	VALPO	25 38	10 25	11	- 3

Game #9 Thursday, Dec. 7, 2017 #21/21 Purdue 80, Valpo 50

Official Basketball Box Score — Game Totals — Final Statistics Valparaiso vs #21/21 Purdue 12/07/17 6:30 PM ET at West Lafayette, Ind. / Mackey Arena

σσ	Player		FG-FGA	FG-FGA	FT-FTA	Off	Def	Tot	PF	TP	A	TO	Blk	Stl	Min
00	Hazen, Parker	£	0-3	0-2	0-0	- 0	3	3	2	- 0	0	2	1	- 0	15
14	Sorolla, Jaume	c	2-6	0-0	0-0	- 4	6	10	2	4	0	0	0	1	21
(2	Walker, Tevonn	g	4-12	1-3	1-2	- 0	2	2	1	10	0	- 1	0	2	23
04	Evelyn, Bakari	g	1-5	1-3	0-0	- 0	5	5	2	3	1	4	0	- 0	27
10	Burton, Joe		6-16	1-6	6-7	2	1	3	0	19	0	2	0	- 0	31
01	Bradford, Micah		0-2	0-1	0-0	0	2	2	2	0	2	1	0	0	10
03	Joseph, Max		3-5	0-1	0-3	- 0	2	2	3	6	1	- 1	- 0	1	22
(6	Golder, Markus		0-2	0-0	0-0	- 0	0	0	2	- 0	0	0	0	0	12
12	Linssen, Marten		1-3	0-0	0-0	- 0	0	- 0	1	2	0	2	0	- 0	5
21	Smits, Derrik		2-5	0-0	0-0	2	1	3	1	- 4	0	3	2	- 0	14
23	McMillan, Mileek		1-1	0-0	0-0	- 0	2	2	5	2	0	1	0	- 0	10
33	Kiser, John		0-0	0-0	0-0	0	2	2	2	0	0	0	0	0	10
	Team					2	2	- 4				- 1			
	Totals		20-60	3-16	7-12	10	28	38	23	50	4	18	3	- 4	200
	FG % 1st Half: 8-26 30.8%	2:	nd half: 12-	34 35.35	% Gar	me: 2	0-60	33.	3%						Deadbal
	FG % 1st Half: 0-7 0.0%		nd half: 3-				3-16		8%					1	kebound
															2.2

σσ	Player		FG-FGA	FG-FGA	FT-FTA	Off	Def	Tot	PF	TP	A	TO	Blk	Stl	Min
12	Edwards, Vincent	f	6-12	1-4	2-2	1	8	9	0	15	3	2	0	2	28
44	Haas, Isaac	c	2-6	0.0	6-6	- 1	3	- 4	0	10	2	0	2	- 0	21
63	Edwards, Carsen	g	5-11	0-3	4-6	- 0	4	- 4	2	14	1	3	0	- 0	28
11	Thompson, P.J.	g	3-5	2-4	0.0	- 0	1	1	1	8	0	1	0	- 1	24
31	Mathias, Dakota	g	3-8	2-6	0.0	- 0	- 1	1	2	8	3	- 1	0	1	25
(6	Ewing, Eden		2-3	0.0	0-0	- 0	0	0	0	- 4	0	0	0	0	4
14	Cline, Ryan		2-4	2-3	0.0	- 0	4	- 4	1	6	2	- 1	0	- 0	18
15	Luce, Tommy		0.0	0.0	1-2	- 0	0	- 0	0	1	1	0	0	- 0	3
20	Eastern, Nojel		1-4	0.0	1-3	2	2	- 4	2	3	3	- 1	1	2	20
23	Taylor, Jacquil		1-3	0-1	1-2	- 0	2	2	0	3	0	0	2	- 1	7
24	Eifert, Grady		0.0	0-0	0-0	- 1	0	1	0	- 0	0	- 0	0	- 0	4
32	Haarms, Matt		3-6	0.0	2-3	2	4	6	1	8	1	0	2	- 0	18
	Team					- 1	3	- 4							
	Totals		28-62	7-21	17-24	8	32	40	9	80	16	9	7	7	200
3FG % 1st Half: 4-11 36.4% 2nd half: 3-10 30.0% Game: 7-21 33.3% Rebound													Deadball Rebounds		

Score by periods	1st	2nd	Total
Valparaiso	16	34	50
#21/21 Pundue	36	44	80

| In Off 2nd Fast | Points | Points | Points | T/O | Chance | Break | Bench | VALPO | 32 | 10 | 11 | 2 | 14 | PURDUE | 34 | 18 | 13 | 8 | 25 |

Game #7 Saturday, Nov. 25, 2017 **Valpo 79, UNCW 70**

UNCW 70 • 2-3

			LOUR	3-1-11			noun	us							
44	Player		FG-FGA	FG-FGA	FT-FTA	Off	Def	Tot	PF	TP	A	TO	Blk	Stl	Mir
15	Cacok, Devontae	f	2-6	0-0	8-12	3	7	10	5	12	1	3	2	- 0	24
30	Bryan, Marcus	f	4-9	0-0	0-2	2	8	10	5	8	2	3	0	0	26
00	Fornes, Jaylen		2-6	1-4	4-7	1	1	2	3	9	2	- 0	0	- 0	27
04	Talley, Jordon		4-18	1-7	4-4	1	1	2	3	13	5	5	0	1	30
21	Taylor, Ty		4-9	2-4	3-5	3	- 0	3	2	13	1	- 1	0	1	21
03	Richmond, Jaquel		2-6	0-2	0.0	- 0	1	1	- 4	- 4	2	2	0	1	25
05	Gary, Jeffrey		0.0	0-0	0.0	- 0	2	2	- 1	0	1	- 0	0	- 0	11
12	Estime, Jay		4-6	1-3	2-2	- 0	3	3	3	11	0	1	0	1	23
14	Powell, Nick		0-1	0-1	0.0	- 0	- 0	- 0	- 0	0	- 0	- 1	0	- 0	- 8
33	Kalina, Trey		0-4	0-0	0.0	1	1	2	0	0	0	0	1	0	5
	Team					2	- 4	6							
Ξ	Totals		22-65	5-21	21-32	13	28	41	26	70	14	16	3	4	200
	FG % 1st Half: 10-28 35.7%		nd half: 12-				2-65		8%						Deadba
	3FG % 1st Half: 3-9 33.3%		nd half: 2-				5-21		8%					- 1	leboun
	FT % 1st Half: 12-18 66.7%	2:	nd half: 9-1	14 64.35	6 Ga	mc: 2	1-32	65.	6%						4

			Total	3-Ptr		Rel	bouni	ls							
44	Player		FG-FGA	FG-FGA	FT-FTA	Off	Def	Tot	PF	TP	Α	то	Blk	Stl	Mir
00	Hazen, Parker	f	0.3	0-1	0.0	1	1	2	3	0	0	1	- 0	- 0	13
00	Burton, Joe	f	0.5	0-2	1-2	1	3	4	- 4	1	0	2	0	1	21
4	Sorolla, Jaume	c	4-8	0-0	0.0	2	6	8	3	8	1	- 1	2	- 0	27
2	Walker, Tevonn		3-11	0-2	10-12	2	- 4	6	3	16	0	2	0	1	24
14	Evelyn, Bakari		8-11	3-4	11-12	- 0	- 8	8	- 1	30	1	1	0	- 0	32
10	Bradford, Micah		2-4	1-2	0.0	0	0	0	0	5	0	1	0	0	10
в	Joseph, Max		2-3	0-0	0-1	- 0	- 4	4	- 1	4	0	1	0	2	16
6	Golder, Markus		1-5	1-1	2-2	1	2	3	1	5	1	1	1	- 0	21
2	Linssen, Marten		0.0	0-0	0.2	- 0	1	1	- 1	0	0	- 0	0	- 0	- 3
H	Smits, Derrik		2-3	0-0	1-2	0	1	1	- 4	5	0	2	1	- 0	10
13	McMillan, Mileek		1-2	0-0	0.0	2	0	2	- 1	2	0	2	0	- 0	- 4
13	Kiser, John		0.0	0-0	3-4	0	- 4	4	2	3	0	1	0	0	15
	Team					1	2	3				1			
	Totals		23-55	5-12	28-37	10	36	46	24	79	3	16	4	- 4	200
	FG % 1st Half: 14-34	11.2% 2s	nd half: 9-3	21 42.99	i Ga	mc 2	3-55	41.	8%						Deadho
3		50.0% 2s	nd half: 1-		6 Ga	mc: 5	-12		7%					1	leboun
									7%						

Score by periods	1st	2nd	Total
UNCW	35	35	70
Valgaraiso	35	44	79

Points	In Paint	Off T/O	2nd Chance	Fast Break	Bench
UNCW	24	11	5	14	15
VALPO	26	15	6	0	24

Game #10 Saturday, Dec. 9, 2017 Ball State 71, Valpo 70

Official Basketball Box Score — Game Totals — Final Statistics Valparaiso vs Ball State 12/9/17 2 p.m. at Muncie, Ind. (Worthen Arena)

Valparaiso 70 • 8-2

22	Player		FG-FGA	FG-FGA	FT-FTA	Off	Def	Tot	PF	TP	A	TO	Blk	Stl	Min
00	Hazen, Parker	f	0-0	0-0	0-0	1	1	2	2	0	0	2	0	0	12
14	Sorolla, Jaume	c	2-3	0-1	0-0	1	1	2	2	4	1	0	- 1	0	9
64	Evelyn, Bakari	8	5-10	2-5	2-2	1	4	5	2	14	6	4	0	2	36
05	Golder, Markus	8	3-8	1-1	1-2	- 0	7	7	2	8	1	2	- 1	0	26
10	Burton, Joe	8	6-11	4-8	1-1	0	3	3	2	17	0	2	2	0	26
00	Bradford, Micah		1-4	1-3	0-0	- 0	1	1	-1	3	2	0	0	1	12
03	Joseph, Max		3-6	0-0	2-3	4	7	11	2	8	3	3	0	2	32
12	Linssen, Marten		0-1	0-0	0-0	- 0	0	0	-1	0	1	0	- 1	0	3
21	Smits, Derrik		3-4	0-0	6-8	1	5	6	2	12	1	4	0	0	22
23	McMillan, Mileek		1-3	1-2	0-0	- 0	1	1	2	3	0	1	0	0	9
33	Kiser, John		0-3	0-2	1-2	1	0	- 1	0	1	1	0	0	0	13
	Team					- 0	0	0							
	Totals		24-53	9-22	13-18	9	30	39	18	70	16	18	5	5	200
	FG % 1st Half: 11-27 40.75		nd half: 13-				4-53		3%						Deadbal
	3FG % 1st Half: 5-13 38.59		nd half: 4			me: 5	1-22		.9%					-	Rebound

Ball State 71 • 6-4

Da	Dan State /1 - 0-4														
			Total	3-Ptr		Re	bouni	ls							
22	Player		FG-FGA	FG-FGA	FT-FTA	Off	Def	Tot	PF	TP	A	TO	Blk	Stl	Min
14	MALLERS, Kyle	f	3-8	0-3	4-5	4	2	6	- 1	10	2	0	1	1	31
25	TEAGUE, Tahjai	f	2-5	0-1	0-0	0	2	2	4	4	0	2	- 1	1	14
00	WALKER, Jontrell	8	2-5	2-5	2-2	0	0	0	-1	8	0	0	0	0	24
02	PERSONS, Tayler	8	9-17	3-4	2-2	- 1	4	5	3	23	5	4	0	1	30
34	SELLERS, Sean	8	2-7	0-3	2-4	0	5	5	3	6	1	0	0	1	27
05	EL-AMIN, Ishmael		0-1	0-1	0-0	- 0	0	0	- 1	0	3	1	0	0	14
15	GUNN, Zach		0-1	0-1	0-0	1	2	3	- 1	0	0	2	0	0	9
22	TYLER, Jeremie		4-6	2-4	0-1	- 0	3	3	-1	10	1	1	- 1	3	25
24	MOSES, Trey		5-10	0-0	0-4	2	5	7	3	10	6	1	2	0	26
	Team					- 0	2	2							
	Totals		27-60	7-22	10-18	8	25	33	18	71	18	11	5	7	200
	FG % 1st Half: 9-27 33.3% 3FG % 1st Half: 2-9 22.2% FT % 1st Half: 9-13 69.2%	2	nd half: 18- nd half: 5- nd half: 1-	13 38.55	% Ga	me:	7-60 7-22 0-18	31.	0% 8% 6%						Deadball Rebounds 3

Score by periods	İst	2nd	Total
Valparaiso	31	39	70
Ball State	29	42	71





Contact: AARON LEAVITT Aaron.Leavitt@valpo.edu

Office: 219.464.6953 Cell: 219.476.6680 www.valpoathletics.com

Valpo Sports Media Relations Athletics-Recreation Center 1009 Union Street Valparaiso IN 46383

Game #11 Thursday, Dec. 14, 2017 Northwestern 84, Valpo 50

Official Basketball Box Score -- Game Totals -- Final Statistics Valparaiso vs Northwestern 12/14/17 7:00 p.m. at Rosemont, Ill. (Allstate Arena)

				Total	3-Ptr		Ro	boun	ds							
**	Player			FG-FGA	FG-FGA	FT-FTA	Off	Def	Tot	PF	TP	A	TO	Blk	Stl	Min
05	Golder, Markus		f	3-6	2-2	2-2	1	5	6	5	10	- 1	3	0	1	27
10	Burton, Joe		£	3-6	3.5	7-10	- 0	1	1	2	16	2	2	1	0	30
14	Sorolla, Jaume		c	2-4	0.0	0-0	1	1	2	2	- 4	0	3	1	0	18
04	Evelyn, Bakari		8	1-5	0.2	0.0	- 0	1	1	2	2	2	4	0	1	26
33	Kiser, John		8	1-2	0-1	0-0	1	5	6	3	2	-0	0	0	- 0	24
00	Hazen, Parker			0-1	0.0	0.0	- 0	0	- 0	0	0	0	1	0	0	4
01	Bradford, Micah			3-6	2-4	1-5	- 0	- 4	- 4	0	9	3	0	0	1	26
03	Joseph, Max			0-2	0-1	2-2	0	2	2	0	2	0	0	0	0	16
12	Linssen, Marten			0-2	0.0	0-2	1	- 4	5	4	- 0	-0	1	1	1	11
21	Smits, Derrik			1-2	0.0	1-2	1	1	2	2	3	0	3	1	0	10
23	McMillan, Mileek			1-3	0-2	0-0	0	0	0	3	2	0	4	0	0	8
	Team						0	0	0							
	Totals			15-39	7-17	13-23	5	24	29	23	50	- 8	21	- 4	4	200
	PG % Ist Half: 9-21	42.9%	2:	ad half: 6-1	18 33.31	6 Ga	mc:	5-39	38.	5%						Deadhal
3	FG % 1st Half: 4-10	40.0%	21	nd half: 3-	7 42.99	6 Ga	mc:	7-17	41.	2%					3	Rebound
	FT % 1st Half: 4-6	66.7%	2.	ad half: 9-1	7 52.99	6 Ga	-	3-23	56	5%						4

4 Vi 5 De	ayer ic Law		FG-FGA												
6 De				FG-FGA	FT-FTA	Off	Def	Tot	PF	TP	A	TO	Blk	Stl	Min
		f	5-9	5-7	3-3	- 0	- 4	- 4	3	18	3	- 0	0	1	25
n So	ererk Pardon	c	2-7	0.0	5-6	2	4	6	3	9	3	1	0	- 0	20
	ottie Lindsey	8	5-10	2-5	1-2	- 0	1	1	0	13	3	0	0	1	29
00 Br	ryant McIntosh	8	4-7	0.2	0-0	- 0	2	2	1	8	5	1	0	2	25
	aron Falzon	8	2-4	2-2	0-0	- 0	1	1	0	6	2	- 0	2	- 0	15
to Ch	harlie Hall		0-0	0.0	0.0	- 0	0	- 0	0	- 0	0	0	1	0	- 4
	nthony Gaines		2-4	0-0	2-2	- 0	2	2	2	6	2	1	1	2	22
12 Isi	iah Brown		1-1	0-0	2-2	- 0	0	- 0	2	- 4	0	0	0	- 0	11
	rdan Ash		2-5	1-2	0-0	- 1	0	1	1	5	0	0	0	- 0	11
25 Ba	arret Benson		1-3	0-0	1-2	- 1	1	2	5	3	0	1	0	1	11
33 Ti	no Malnati		0-0	0-0	0-0	- 0	2	2	0	0	0	1	0	- 0	3
4 G:	avin Skelly		4-11	2-4	2-4	5	5	10	0	12	- 1	2	1	2	24
Te	cam					- 1	2	3							
Te	otals		28-61	12-22	16-21	10	24	34	17	84	19	7	5	9	200

Officials: Gene Steratore, D.J. Carstensen, Rob Riley Technical fouls: Valparaiso-None. Northwestern-None.

Score by periods	1st	2nd	Total	1
Valparaiso	26	24	50	Points VALP
Northwestern	43	41	84	NU NU

Last FG - VALIFO 2nd-03:15, NU 2nd-01:30. Largott lead - VALIFO by 41st-1827, NU by 39 2nd-06:41.

Points VALPO	In Paint 10	Off T/O 4	2nd Chance 1	Fast Break 5	Bench 16
NU	28	30	17	15	30

Game #14 Thursday, Dec. 28, 2017 Indiana State 73, Valpo 64

Official Basketball Box Score - Game Totals -- Final Statistics

Indiana State 73 • 6-7, 1-0 MVC

V.	paraiso vs indiana State
12	28-17 7:07 pm (ET) at Hulman Center (Terre Haute, Ind.)

			Total	3-Ptr		Re	boune	ls							
ΑW	Player		FG-FGA	FG-FGA	FT-FTA	Off	Def	Tot	PF	TP	A	TO	Blk	Stl	Min
00	Hazen, Parker	×	0-1	0-1	0-0	0	0	- 0	1	- 0	0	1	0	0	9
02	Walker, Tevonn	×	6-17	2-10	5-8	1	4	5	3	19	1	2	0	1	25
04	Evelyn, Bakari	*	7-8	5-6	0-0	- 0	1	1	2	19	- 1	- 4	0	0	37
05	Golder, Markus	×	0-3	0-2	0-0	0	0	0	3	0	0	3	0	2	12
14	Sorolla, Jaume	*	1-1	0-0	0-0	2	0	2	2	2	0	1	0	1	12
01	Bradford, Micah		1-4	1-4	0-0	0	2	2	1	3	1	2	0	0	18
03	Joseph, Max		4-6	0-0	5-7	2	5	7	4	13	- 1	3	0	2	32
12	Linssen, Marten		1-2	0-0	0-0	1	4	5	2	2	2	2	0	1	18
21	Smits, Derrik		0-1	0-0	0-2	- 0	1	1	2	- 0	0	3	0	0	7
23	McMillan, Mileek		2-4	0-2	0-0	0	1	1	2	4	- 1	0	0	0	11
33	Kiser, John		1-1	0-0	0-0	- 0	0	0	1	2	- 1	0	0	1	19
	Team					0	1	1				-1			
	Totals		23-48	8-25	10-17	6	19	25	23	64	8	22	0	8	200
	FG % 1st Half: 11-19 57.9%	2	nd half: 13	2-29 41.	4% Ga	ime:	23-48		47.9%						Deadbal
	3FG % 1st Half: 4-9 44.4%						8-25		32.0%						Rebound
	FT% 1st Half: 4-6 66.7%	2	nd half: 6	-11 54.	5% Ga	ime:	10-17		58.8%						3

			Total	3-Ptr		Re	boun	ds							
AW	Player		FG-FGA	FG-FGA	FT-FTA	Off	Def	Tot	PF	TP	A	TO	Blk	Stl	Min
02	Barnes, Jordan	*	5-7	4-5	4-7	- 0	5	5	2	18	3	8	- 0	2	32
04	Scott, Brenton	*	5-7	2-3	3-4	-0	4	4	3	15	0	3	0	2	29
13	Hughes, Clayton		2-6	1-5	0-2	0	1	1	3	5	- 1	0	0	2	27
25	Davis, Qiydar		3-3	1-1	4-4	1	4	5	3	11	3	- 1	0	3	29
34	Murphy, Brandon		0-2	0-0	2-4	1	2	3	2	2	0	- 4	0	1	20
05	Kessinger, Bronson		3-4	0-0	2-2	2	0	2	0	8	0	- 1	0	0	14
11	Key, Tyreke		2-8	1-3	4-4	1	3	4	1	9	2	1	0	1	26
24	Deady, Matt		0-0	0-0	0-0	-0	0	0	1	0	0	- 1	0	0	3
35	Thomas, Devin		1-2	1-1	0-0	- 0	0	0	4	3	- 1	1	0	1	8
41	Rickman, Emondre		1-3	0-0	0-2	1	2	3	0	2	0	0	1	0	12
	Team					- 0	2	2							
	Totals		22-42	10-18	19-29	6	23	29	19	73	10	20	1	12	200
							22-42		52.4%						Deadbal
	3FG % 1st Half: 5-10			5-8 62.			10-18		55.6%						Rebound

Score by periods	1st	2nd	Total	
Valparaiso	30	34	64	Points
Indiana State	27	46	73	VALP



Game #12 Monday, Dec. 18, 2017 Valpo 76, Santa Clara 68

Valparaiso vs Santa Clara 12/18/177 p.m. at Leavey Center (Santa Clara, Calif.)

				Total	3-Ptr		Re	boun	ds							
w	Player			FG-FGA	FG-FGA	FT-FTA	Off	Def	Tot	$_{\mathrm{PF}}$	TP	A	то	Blk	Stl	Mir
5	Golder, Markus		f	4-7	2-3	2-2	- 0	5	5	3	12	- 4	2	1	1	25
0	Burton, Joe		£	5-9	3-6	1-2	- 1	3	- 4	1	14	1	1	0	0	28
4	Sorolla, Jaume		c	2-7	0-0	0-1	3	- 1	- 4	3	4	- 0	- 0	1	- 0	18
	Evelyn, Bakari		g	2-5	1-3	6-7	0	2	2	3	11	4	5	0	2	34
3	Kiser, John		g	2-3	1-2	1-3	0	6	6	2	6	2	- 1	1	1	16
0	Hazen, Parker			1-1	0-0	1-2	1	3	- 4	1	3	0	0	0	1	15
	Bradford, Micah			3-6	2-4	0-0	0	0	0	3	8	1	- 1	0	0	12
3	Joseph, Max			4-6	0-0	0-4	1	1	2	4	8	4	1	0	4	26
2	Linssen, Marten			1-1	0-0	2-2	0	0	0	2	4	- 0	2	0	1	
1	Smits, Derrik			3-3	0-0	0-1	2	0	2	4	6	4	0	0	1	14
3	McMillan, Mileek			0-0	0-0	0-0	0	2	2	1	0	1	1	0	0	7
	Team						0	2	2							
	Totals			27-48	9-18	13-24	8	25	33	27	76	21	14	3	11	200
	PG % for Half 13.24	54.2%		ud half: 14	24 58.35	i Go	٠.	7-48		3%						Sendler
	FG % 1st Half: 13-24	55.6%		nd half: 14 nd half: 4				9.18		3% 0%						Acadbu abound
	FT% Ist Half: 8-11	72.7%		ad half: 5-				13-24		2%						4

S	anta Clara 68 • 3-8														
			Total	3-Ptr		Re	bouna	ds							
ac	Player		FG-FGA	FG-FGA	FT-FTA	Off	Def	Tot	PF	TP	A	TO	Blk	Stl	Min
04	PUGH, Jarvis	f	1-3	0-1	0-0	1	2	3	0	2	1	2	1	- 0	23
13	VRANKIC, Josip	f	3-8	1-4	2-5	- 1	1	2	4	9	2	4	0	2	23
21	CARUSO, Henry	f	6-8	1-1	9-10	- 1	6	7	1	22	- 0	2	0	1	38
10	FEAGIN, KJ	g	8-15	4-7	4-5	- 0	1	1	3	24	1	4	0	1	33
12	HAUSER, Matt	g	1-4	1-4	1-2	- 0	1	1	1	- 4	8	1	0	- 0	36
01	TURNER, Matt		1-3	1-2	0-0	- 0	0	0	3	3	- 0	0	0	0	10
03	JADERSTEN, Henrik		0-2	0-2	2-4	2	5	7	- 4	2	- 0	0	1	- 0	8
22	WALTERS, Shaquille		0-1	0-0	0-0	- 0	0	0	3	0	2	0	0	0	19
25	HEALY, Kai		0-1	0-0	0-0	- 0	0	- 0	0	0	- 0	0	0	- 0	1
50	NDUMANYA, Emmanuel		0-0	0-0	2-4	- 0	1	1	4	2	- 0	0	0	0	9
_	Team					1	2	3							
	Totals		20-45	8-21	20-30	6	19	25	23	68	14	13	2	4	200
	FG % 1st Half: 9-20 45.0%		d half: 11-				0.45	44.							Deadball
	3FG % 1st Half: 2-6 33.3%		nd half: 6-			nc:	8-21	38.						3	acbounds 4.1

Score by periods	1st	2nd	Total
Valparaiso	39	37	76
Santa Clara	26	42	68

Last FG - VA	LPO 2nd-00:55, SCU 2nd-01:55.
Largest lead -	VALPO by 17 2nd-17:16, SCU by 2 1st-17:51.
VALPO led 6	or 35:19. SCU led for 00:20. Game was tied for 04:21.

Points	In Paint	Off T/O	2nd Chance	Fast Break	Bench
VALPO	34	20	12	6	29
SCU	24	14	6	4	7
		ec tied - 3 d chanced			

Game #15 Sunday, Dec. 31, 2017 Missouri State 67, Valpo 50

Official Basketball Box Score -- Game Totals -- Final Statistics

Missouri State vs Valparaiso 12-31-17 3:00 p.m. at Valparaiso, Ind. (ARC)

Missouri State 67 • 12-3 (2-0 MVC)

пп	Player		FG-FGA	FG-FGA	FT-FTA	Off	Def	Tot	PF	TP	A	то	Blk	Stl	Min
(6	Obediah Church	£	5-7	0-0	0-0	- 1	3	- 4	0	10	- 1	3	4	1	29
15	Jarrid Rhodes	£	5-9	5-9	0-0	- 0	- 1	1	4	15	0	0	- 1	-1	28
24	Alize Johnson	£	3-8	1-4	4-4	2	10	12	2	11	4	2	0	1	26
11	Jarred Dixon	g	5-10	0-1	0-0	- 1	3	- 4	3	10	3	- 1	- 1	0	28
20	Ryan Kreklow	g	1-6	1-4	0-0	3	0	3	2	3	2	- 1	0	2	24
00	Abdul Fofana		0-0	0-0	0-0	- 0	0	0	0	0	0	- 1	0	1	4
01	Mustafa Lawrence		0-1	0-1	0-0	- 1	0	1	0	0	0	- 0	0	0	1
((2	Reggie Scurry		1-6	0-1	7-8	2	4	6	4	9	0	0	0	0	15
14	Ronnie Rousseau III		1-9	0-6	0-1	- 1	- 1	2	2	2	3	- 0	0	0	27
21	Ross Owens		0-0	0-0	0-0	- 0	0	0	0	0	0	0	0	0	1
23	J.T. Miller		2-3	1-2	2-2	- 0	2	2	3	7	0	- 1	0	2	17
	Team					- 1	4	5							
	Totals		23-59	8-28	13-15	12	28	40	20	67	13	9	6	8	200
	FG % 1st Half: 13-31 41.9% 3FG % 1st Half: 4-15 26.7% FT % 1st Half: 7-8 87.5%	20	d half: 10- d half: 4-1 d half: 6-	3 30.89	6 Gar	me:	3-59 3-28 3-15		0% 6% 7%						Deadball Rebounds 1

пп	Player		FG-FGA	FG-FGA	FT-FTA	Off	Def	Tot	$_{\mathrm{PF}}$	TP	A	TO	Blk	Stl	Min
23	McMillan, Mileek	f	2-6	1-2	1-2	- 1	2	3	3	6	0	3	- 0	0	30
14	Sorolla, Jaume	c	1-2	0-0	1-2	- 0	- 1	1	1	3	0	- 1	- 1	0	18
((2	Walker, Tevonn	g	3-9	2-7	3-5	- 1	3	- 4	4	11	0	2	0	2	28
03	Joseph, Max	g	4-7	2-3	3-3	- 1	4	5	1	13	2	- 1	0	2	31
04	Evelyn, Bakari	g	0-2	0-1	0-1	- 0	2	2	1	0	1	3	- 1	0	19
00	Hazen, Parker		0-0	0-0	0-0	- 0	0	0	0	0	0	0	0	0	0+
01	Bradford, Micah		1-6	0-4	0-1	0	2	2	2	2	1	0	0	0	22
(6	Golder, Markus		1-5	0-2	0-0	- 0	3	3	0	2	0	2	0	- 1	21
12	Linssen, Marten		1-3	0-0	1-2	- 1	- 1	2	3	3	0	3	0	- 1	12
21	Smits, Derrik		3-6	0-0	4-4	- 1	- 1	2	3	10	- 1	- 1	0	0	19
	Team					2	5	7							
_	Totals		16-46	5-19	13-20	7	24	31	18	50	5	16	2	6	200
	FG % 1st Half: 8-25 32.0% 3FG % 1st Half: 2-12 16.7%	2	nd half: 8-2 nd half: 3-	7 42.95	% Gar	mc:	6-46 5-19		8% 3%						Deadball Rebounds

Score by periods	1st	2nd	Total
Missouri State	37	30	67
Valparaiso	21	29	50



Game #13 Wednesday, Dec. 20, 2017 UC Riverside 73, Valpo 60

Official Basketball Box Score — Game Totals — Final Statistics Valparaiso vs UC Riverside 12/20/17 7:00 pm at Riverside, CA (SRC Arena)

			Total	3-Ptr		Ro	bound	ds							
NN.	Player		FG-FGA	FG-FGA	FT-FTA	Off	Def	Tot	PF	TP	A	TO	Bk	Stl	Min
05	Golder, Markus	ſ	1-9	0-4	3-4	2	- 4	6	5	5	0	1	- 0	3	26
33	Kiser, John	f	0-3	0-0	0-0	2	2	4	3	0	0	2	0	0	15
14	Sorolla, Jaume	c	2-3	0-0	2-2	3	1	4	2	6	1	2	- 0	0	17
03	Joseph, Max	8	5-9	2-6	3-4	- 1	2	3	3	15	3	3	0	3	35
04	Evelyn, Bakari	8	6-17	1-10	0-0	1	1	2	4	13	3	3	- 0	3	32
00	Hazen, Parker		0-0	0-0	1-2	0	0	0	0	1	0	0	0	0	3
00	Bradford, Micah		1-11	0-10	1-2	1	3	4	5	3	1	1	- 1	2	26
12	Linssen, Marten		1-1	0-0	2-2	2	1	3	5	- 4	0	2	0	- 1	8
21	Smits, Derrik		3-5	0-0	1-1	2	5	7	4	7	2	4	- 0	0	23
23	McMillan, Mileek		2-5	1-2	1-2	- 1	1	2	0	6	0	0	0	- 1	15
	Team					3	1	4							
	Totals		21-63	4-32	14-19	18	21	39	31	60	10	18	- 1	13	200
	FG % 1st Half: 6-28 21.49	. 2	ind half: 15	i-35 42	9% Ga	inc	21-63		33.3%						Deadbul
	3FG % 1st Half: 1-16 6.39		nd half: 3	-16 18.	8% Gs	enec	4-32		12.5%						Rebound

				Total	3-Ptr		Ro	bound	ls							
NIN.	Player			FG-FGA	FG-FGA	FT-FTA	Off	Def	Tot	PF	TP	A	ТО	$\operatorname{Bl\!k}$	Stl	Min
14	Rosser, Brandon		f	1-3	0-1	3-3	2	0	2	2	5	1	1	2	0	29
21	Larsson, Alex		f	1-5	0-0	3-4	- 0	1	1	3	5	0	4	0	- 1	14
32	Dijkstra, Menno		с	2-2	0-0	2-2	1	3	4	- 1	6	1	2	0	- 1	27
13	Murray, Chance		g	5-12	2-4	4-5	2	3	5	0	16	3	1	0	3	39
15	Martin, Dikymbe		g	7-12	2-4	14-16	- 0	6	6	3	30	4	4	0	- 4	40
10	Sylvester, DJ			2-7	0-3	3-8	- 1	1	2	4	7	0	2	0	- 1	22
12	Diallo, Idy			0-1	0-0	2-2	1	3	4	4	2	0	3	- 1	- 1	16
25	Jackson, James			1-2	0-0	0-2	- 1	3	4	0	2	0	2	0	0	13
	Team						- 0	3	3							
	Totals			19-44	4-12	31-42	8	23	31	17	73	9	19	3	11	200
	FG % 1st Half: 13-25	52.0%	2	nd half: 6	-19 31.	6% Gs	inc	19-44		43.2%						Deadbal
	3FG % 1st Half: 3-7	42.9%					inc	4-12		33.3%						Rebound
	FT % 1st Half: 8-14	57.1%	2	nd half: 23	3-28 82	1% Gs	inc	31-42		73.8%						7,2

Officials: David Hall, Bob Staffen, Rob Rorke Technical fouls: Valparaiso-None. UC Riverside-None Attendance: 454

naraiso	19	41	60	Points	Paint	T/O	Chance	Break	Bench
Riverside	37	36	73	VALPO	D 28 28	23 19	12 8	6	21 11
FG - VALPO 2nd-00:07, UCR 2nd-09:05 st lead - VALPO None, UCR by 23 2nd-						ore tied - 1 ad changed			

Game #16 Wednesday, Jan. 3, 2018 Bradley 80, Valpo 71

Official Basketball Box Score — Game Totals — Final Statistics Valparaiso vs Bradley 01-03-18 7:02 p.m. at Peoria, III. (Carver Arena)

Valnaraiso 71 • 9-7. 0-3 MVC

			Total	3-Ptr		Re	:boun	ds							
27.7	# Player		FG-FGA	FG-FGA	FT-FTA	Off	Def	Tot	PF	TP	A	ТО	Blk	Stl	Min
23	McMillan, Mileek	f	0-3	0-1	0-0	- 0	4	4	4	0	0	2	0	0	14
14	Sorolla, Jaume	с	0-2	0-0	3-4	2	0	2	2	3	0	0	0	1	12
02	Walker, Tevonn	g	6-16	3-8	10-10	- 1	6	- 7	3	25	2	2	0	2	37
03	Joseph, Max	g	2-7	0-0	0-1	- 1	4	5	4	4	1	1	0	1	26
64	Evelyn, Bakari	g	3-6	2-4	1-2	- 0	- 1	- 1	2	9	0	1	0	0	30
00	Hazen, Parker		0-0	0-0	0-0	- 0	0	0	2	0	0	0	0	0	5
00	Bradford, Micah		2-11	2-6	2-4	- 1	1	2	4	8	3	1	0	2	28
05	Golder, Markus		4-9	1-3	2-2	- 1	2	3	5	11	3	3	1	1	19
12	Linssen, Marten		1-2	0-0	1-2	- 1	0	- 1	0	3	0	0	1	0	15
21	Smits, Derrik		2-5	0-0	4-6	- 1	1	2	4	8	0	1	0	0	14
	Team					2	- 1	3							
_	Totals		20-61	8-22	23-31	10	20	30	30	71	9	11	2	7	200
	FG % 1st Half: 11-30 36.7% 3FG % 1st Half: 6-14 42.9%		d half: 9-3				20-61 8-22		8% 4%						Desdball lebounds
	FT % 1st Half: 5-8 62.5%		id half: 18-				23-31		2%						4

			Total	3-Ptr		Re	boun	ds							
22	Player		FG-FGA	FG-FGA	FT-FTA	Off	Def	Tot	PF	TP	A	TO	Blk	Stl	Min
00	Thomas, Donte	f	6-9	0-1	7-8	3	9	12	4	19	1	2	2	0	29
12	Bar, Koch	с	4-6	0-0	6-6	- 0	7	7	3	14	0	2	2	1	22
05	Brown, Darrell	g	4-12	1-5	3-4	- 0	2	2	4	12	7	3	0	- 1	34
23	Lautier-Ogunleye, D.	g	2-3	0-1	2-6	2	12	14	4	6	5	3	0	1	37
35	Hodgson, Jayden	g	0-2	0-1	2-3	2	1	3	3	2	1	4	0	- 0	24
10	Childs, Elijah		4-9	0-1	0-0	2	1	3	2	8	1	0	2	1	20
13	van Bree, Luuk		2-3	1-2	0-0	- 0	1	- 1	0	5	0	0	0	- 0	9
21	Stipanovich, Ryan		0-0	0-0	0-0	- 0	0	0	-1	0	0	1	0	0	4
25	Kennell, Nate		3-5	2-3	6-9	- 1	1	2	4	14	1	3	0	- 0	21
	Team					- 0	1	- 1							
	Totals		25-49	4-14	26-36	10	35	45	25	80	16	18	6	4	200
	FG % 1st Half: 13-27 48.1%		d half: 12-				5-49		0%						Deadball
	3FG % 1st Half: 3-8 37.5%		d half: 1-				4-14		6%					1	Rebounds
	FT % 1st Half: 4-9 44.4%	20	d half: 22-	27 81.59	i Ga	me: 2	56-36	72	2%						4

Score by periods	1st	2nd	Total
/alparaiso	33	38	71
Beadley	33	47	80





Contact: AARON LEAVITT Aaron.Leavitt@valpo.edu

Office: 219.464.6953 Cell: 219.476.6680 www.valpoathletics.com Valpo Sports Media Relations Athletics-Recreation Center 1009 Union Street Valparaiso IN 46383

Game #17 Saturday, Jan. 6, 2018 Valpo 83, Southern Illinois 72

Official Basketball Box Score – Game Totals – Final Statistics Southern Illinois vs Valparaiso 01-06-18 3:00 p.m. at Valparaiso, Ind. (ARC)

Southern Illinois 72 • 10-7 (2-2 MVC)

		Total	3-Ptr		Re	boun	ds							
nn.	Player	FG-FGA	FG-FGA	FT-FTA	Off	Def	Tot	PF	TP	A	TO	Blk	Stl	Min
33	Pippen,Kavion	7-15	0-0	0-0	- 1	- 0	- 1	5	14	2	1	- 0	0	22
03	Bartley, Marcus	2-5	1-3	2-2	- 0	2	2	4	- 7	6	2	1	2	25
10	Cook,Aaron	1-5	1-3	0-0	1	0	1	2	3	2	4	0	2	23
13	Lloyd,Sean	1-3	1-1	1-2	1	2	3	1	4	3	1	2	2	34
22	Fletcher, Armon	11-19	2-5	8-11	5	9	14	2	32	4	2	0	1	37
11	Smithpeters, Tyler	4-7	2-4	0-1	- 1	3	4	3	10	- 1	1	0	3	31
15	Weiher, Austin	0-3	0-0	0-0	- 0	2	2	2	- 0	0	1	0	0	8
24	Stradnieks,Rudy	0-3	0-2	2-2	- 0	1	1	3	2	2	1	0	0	11
25	Gooch,Brendon	0-1	0-1	0-0	- 0	2	2	0	- 0	- 1	0	1	0	9
	Team				2	1	3							
	Totals	26-61	7-19	13-18	11	22	33	22	72	21	13	4	10	200
	FG % 1st Half: 10-28 35.7	2nd half: 16				56-61		.6%						Deadhal
	3FG % 1st Half: 3-11 27.3 FT % 1st Half: 6-8 75.0	2nd half: 4 2nd half: 7-				7-19 3-18		.8% .2%						Rebound 0

Valparaiso 83 • 10-7 (1-3 MVC)

			Total	3-Ptr		Re	boun	ds							
ar a	Player		FG-FGA	FG-FGA	FT-FTA	Off	Def	Tot	PF	TP	A	TO	Blk	Stl	Min
23	McMillan, Mileek	ſ	0-2	0-0	0-0	- 0	1	- 1	2	0	- 1	- 0	0	0	12
21	Smits, Derrik	c	4-7	0-0	3-6	2	3	5	1	11	- 1	2	2	1	26
02	Walker, Tevonn		1-10	1-4	0-0	- 1	7	8	4	3	2	2	0	2	27
03	Joseph, Max	5	6-9	3-5	2-3	- 0	7	7	1	17	4	5	0	1	35
04	Evelyn, Bakari		5-7	4-5	0-0	- 0	1	- 1	2	14	4	3	0	1	30
00	Hazen, Parker		0-0	0-0	0-0	- 0	0	0	0	0	- 0	0	0	0	0+
01	Bradford, Micah		2-8	2-4	2-3	- 1	4	5	3	8	6	1	0	0	23
05	Golder, Markus		4-5	0-0	5-5	-1	3	4	2	13	4	2	1	2	32
12	Linssen, Marten		0-1	0-0	0-0	0	0	0	1	0	0	0	0	0	3
14	Sorolla, Jaume		5-6	0-0	7-8	3	2	5	2	17	- 0	1	0	0	12
	Team					2	1	3							
_	Totals		27-55	10-18	19-25	10	29	39	18	83	22	16	3	7	200
	FG % 1st Half: 13-29 44.8		nd half: 14				27-55		.1%						Deadhall
	3FG % 1st Half: 6-11 54.5		nd half: 4				10-18		.6%						Rebound
	FT % 1st Half: 11-15 73.3	76 2	nd half: 8-	10 80.05	6 Ga	mc: 1	19-25	76	.0%						2

Score by periods	İst	2nd	Total
Southern Illinois	29	43	72
Valparaiso	43	40	83

Last FG - SIU 2nd-00:08, VALPO 2nd-03:17.

Largest lead - SIU by 9 1st-12:52, VALPO by 22 2nd-04:47.

SIU 1nd for 13:12. VALBO 1nd for 25:56. Communication for 60:52.

Points	Paint	T/O	Chance	Becak	Bench	
SIU	34	12	7	6	12	
VALPO	30	13	10	9	38	
		ne tied - 1				

Game #20 Wednesday, Jan. 17, 2018 Missouri State 64, Valpo 57

Official Basketball Box Score -- Game Totals -- Final Statistics Valparaiso vs Missouri State 01/17/18 7:02 p.m. at JQH Arena, Springfield, Mo.

Valparaiso 57 • 11-9 (2-5 MVC)

			Total	3-Ptr		Rel	bounds								
**	Player		FG-FGA	FG-FGA	FT-FTA	Off	Def '	Γot	PF	TP	Α	TO	Blk	Stl	Min
23	McMillan, Mileek	- (1-2	1-2	0-0	-0	0	0	- 1	3	- 1	2	- 0	0	12
21	Smits, Derrik	c	4-9	0-0	0-0	2	1	3	3	8	0	0	1	0	20
()2	Walker, Tevonn	8	4-15	0-6	2-3	3	2	5	2	10	- 1	3	0	1	31
03	Joseph, Max	8	2-7	1-4	4-6	1	6	7	3	9	0	0	1	3	30
04	Evelyn, Bakari	8	4-10	1-4	0-1	1	4	5	2	9	2	1	0	3	35
01	Bradford, Micah		2-5	1-3	0-0	-0	3	3	3	5	3	3	1	0	25
05	Golder, Markus		5-11	0-2	2-3	3	2	5	1	12	- 1	1	0	3	28
14	Sorolla, Jaume		0-3	0-0	1-2	1	3	4	4	- 1	0	1	1	0	19
	Team					2	3	5							
	Totals		22-62	4-21	9-15	13	24	37	19	57	8	11	4	10	200
	FG % 1st Half: 13-31 41.95	i 21	nd half: 9-				2-62		5%						Deadhall
	3FG % 1st Half: 2-10 20.05		nd half: 2-				-21		0%					1	Rebound
															2

Missouri State 64 • 15-5 (5-2 MVC)

			Total	3-Ptr		Re	boun	ds							
**	Player		FG-FGA	FG-FGA	FT-FTA	Off	Def	Tot	PF	TP	Α	TO	Blk	Stl	Min
05	Obediah Church	- (4-7	0-0	0-0	3	3	6	2	8	1	2	2	1	19
15	Jarrid Rhodes	- (2-6	1-4	0-0	3	3	6	2	5	3	1	0	1	32
24	Alize Johnson	- 1	9-14	3-6	3-6	5	12	17	2	24	2	3	1	1	32
11	Jarred Dixon	8	3-8	0-1	6-7	- 0	3	3	3	12	0	2	1	2	35
14	Ronnie Rousseau III	8	2-6	0-3	0-1	-0	- 1	1	- 0	4	- 0	2	0	0	25
02	Reggie Scurry		3-9	0-1	1-3	- 0	5	5	1	7	1	0	0	0	19
20	Ryan Kreklow		1-5	1-5	0-0	- 0	3	3	4	3	- 1	1	0	0	25
21	Ross Owens		0-0	0-0	0-0	- 0	0	0	1	0	0	1	0	0	3
23	J.T. Miller		0-1	0-1	1-2	- 0	1	1	- 0	- 1	- 1	3	0	1	10
	Team					1	0	1							
	Totals		24-56	5-21	11-19	12	31	43	15	64	9	15	4	6	200
	FG % 1st Half: 12-29 41.4%		d half: 12				4-56		.9%						Deadhal
	3FG % 1st Half: 1-12 8.3%		d half: 4				5-21		.8%						Rebound
	FT % 1st Half: 1-4 25.0%	24	d half: 10-	15 66.73	6 Ga	me: 1	1-19	57	.9%						4

Score by periods	1st	2nd	Total
Valparaiso	31	26	57
Missouri State	26	38	64



Game #18 Wednesday, Jan. 10, 2018 Valpo 77, Drake 60

Official Basketball Box Score - Game Totals -- Final Statistics Drake vs Valparaiso 01-10-18 7:00 p.m. at Valparaiso, Ind. (ARC)

Dr	ake 60 • 10-8 (4-1 MVC)														
			Total	3-Ptr		Ro	boun	ds							
aα	Player		FG-FGA	FG-FGA	FT-FTA	Off	Def	Tot	PF	TP	A	TO	Blk	Stl	Min
35	McGlynn, Nick	f	4-9	0-2	3-4	- 0	- 1	1	- 4	11	3	2	- 1	1	17
00	Rivers, C.J.	g	2-4	0-0	1-2	- 1	2	3	0	5	4	2	0	2	26
04	McMurray, De'Antae	g	3-10	1-5	1-1	- 0	2	2	1	8	2	4	0	1	30
12	Timmer, Reed	g	3-7	1-4	0-0	- 0	2	2	1	7	1	2	0	2	28
23	Arogundade, Ore	g	1-4	1-3	0-1	- 0	2	2	2	3	2	1	0	1	25
01	Jones, Samm		0.0	0-0	0-0	- 0	0	0	- 0	0	0	0	0	0	1
((2	Gibbs, Jalen		1-1	0-0	0-0	- 0	0	- 0	- 0	2	0	- 0	0	1	7
03	Woodward, Graham		5-10	2-3	3-3	- 0	3	3	1	15	2	1	0	0	28
14	Thomas, Noah		2-2	1-1	0-0	- 0	0	- 0	- 0	5	2	3	0	0	15
22	Schlatter, Casey		0-1	0-1	0-0	- 0	3	3	1	0	2	1	0	0	9
32	Kuenstling, Kory		2-3	0-0	0-0	- 1	- 1	2	1	4	2	- 0	- 1	0	14
	Team			l		2	1	3							

FG % 1st Half: 3FG % 1st Half:	52.0%	2nd half: 2nd half:	10-26 2-10	38.5%	Game	6-19	45.1%
FT% 1st Half:	100.0%	2nd half:	3-6	50.0%	Game	8-11	72.7%

			Total	3-Ptr		Re	boun	ds							
$\alpha\alpha$	Player		FG-FGA	FG-FGA	FT-FTA	Off	Def	Tot	$_{\mathrm{PF}}$	TP	A	то	Blk	Stl	Min
23	McMillan, Mileek	f	1-3	1-3	0-0	- 0	1	1	1	3	0	- 0	- 0	3	15
21	Smits, Derrik	c	4-7	0-0	2-2	- 1	3	- 4	3	10	2	4	0	0	22
((2	Walker, Tevonn	g	10-16	5-8	1-1	2	4	6	1	26	3	5	0	2	35
03	Joseph, Max	g	6-7	3-3	1-2	- 0	4	- 4	3	16	8	1	0	- 1	36
04	Evelyn, Bakari	g	3-5	3-5	0-0	- 0	4	- 4	3	9	3	2	1	1	34
00	Hazen, Parker		0.0	0-0	0-0	- 0	0	0	0	0	0	1	0	0	1
01	Bradford, Micah		1-6	0-4	0-0	- 0	2	2	0	2	7	2	0	2	21
(6	Golder, Markus		1-3	0-1	0-0	- 0	4	- 4	3	2	1	1	0	0	18
12	Linssen, Marten		0-0	0-0	0-0	- 0	1	1	0	0	0	0	0	- 0	1
14	Sorolla, Jaume		3-5	0-0	3-4	- 1	1	2	1	9	1	0	1	- 1	17
	Team					- 1	- 1	2				- 1			
	Totals		29-52	12-24	7-9	5	25	30	15	77	25	17	2	10	200
	FG % 1st Half: 18-28 64.3%		nd half: 11-				9-52		8%						Deadball Rebounds
-	FG % 1st Half: 8-15 53.3%		nd half: 4				12-24		0%						Actionalia 2

Officials: Joe DeRosa, Antinio Petty, Rick Randall Technical fouls: Drake-None. Valparaiso-None.

Score by periods	1st	2nd	Total
Drake	35	25	60
Valparaiso	46	31	77

Points DU	In Paint 24	Off T/O 15	2nd Chance 2	Fast Break 7	Bench 26
VALPO	28	10	6	8	13
		ec tied - 0			

Game #21 Sunday, Jan. 21, 2018 Loyola 70, Valpo 54

Official Basketball Box Score - Game Totals - Final Statistics Loyola Chicago vs Valparaiso 01-21-18 3:00 p.m. at Valparaiso, Ind. (ARC)

Loyola Chicago 70 • 16-4 (6-2 MVC) Total 3-Ptr

		1 0031	3-Ptr		PU	cooun	as.							
пп	Player	FG-FGA	FG-FGA	FT-FTA	Off	Def	Tot	PF	TP	A	ТО	Blk	Stl	Min
(0)	Ingram, Donte	5-9	1-3	0-1	1	6	- 7	- 0	11	2	2	0	0	28
25	Krutwig, Cameron	5-9	0-0	0-0	2	5	7	2	10	0	- 1	0	0	19
05	Townes, Marques	3-6	0-1	2-2	0	4	4	-1	8	2	- 1	- 1	1	31
13	Custer, Clayton	6-12	3-3	3-4	1	- 1	2	2	18	5	0	0	4	31
14	Richardson, Ben	2-3	0-0	4-5	0	1	1	2	8	2	2	0	2	35
01	Williamson, Lucas	1-3	1-3	0-0	0	4	4	3	3	1	0	0	0	16
04	Skokna, Bruno	0-1	0-0	0-0	0	0	0	-1	0	1	0	0	0	6
23	Satterwhite, Cameron	0-1	0-1	0-0	0	- 1	1	0	0	2	- 1	0	0	15
24	Jackson, Aundre	5-11	1-3	1-2	2	2	4	4	12	-1	- 1	0	1	19
	Team				3	- 1	4							
_	Totals	27-55	6-14	10-14	9	25	34	15	70	16	8	1	8	200
	FG % 1st Half: 11-28 39.3%	2nd half: 16	-27 59.35		me: 1	27-55		11%						Deadball
	3FG % 1st Half: 2-7 28.6%	2nd half: 4	-7 57.15	6 Ga	me:	6-14	42	19%						Rebounds

Valparaiso 54 • 11-10 (2-6 MVC)

пп	Player		FG-FGA	FG-FGA	FT-FTA	Off	Def	Tot	PF	TP	Α	TO	Blk	Stl	Min
23	McMillan, Mileek	f	1-1	0-0	0-0	-0	0	0	1	2	1	- 1	0	-0	- 8
21	Smits, Derrik	c	4-6	0-0	6-8	2	4	6	2	14	1	2	2	1	31
02	Walker, Tevonn	8	6-15	2-6	0-1	-1	3	4	4	14	- 1	2	0	- 0	37
03	Joseph, Max	g	1-4	0-1	0-0	-1	0	- 1	2	2	0	- 1	0	0	26
04	Evelyn, Bakari	g	8-14	1-4	2-4	0	0	0	2	19	2	- 1	0	3	35
01	Bradford, Micah		1-4	0-2	1-1	0	- 1	1	3	3	1	3	0	0	18
05	Golder, Markus		0-1	0-0	0-0	-0	4	4	1	0	0	2	2	- 0	21
14	Sorolla, Jaume		0-1	0-0	0-0	-1	- 1	2	0	0	0	0	0	0	6
33	Kiser, John		0-1	0-1	0-0	0	6	6	1	0	0	- 1	0	0	18
	Team					1	2	3							
	Totals		21-47	3-14	9-14	6	21	27	16	54	6	13	4	4	200
	FG % 1st Half: 9-25 36.0% 3FG % 1st Half: 1-8 12.5%		nd half: 12- nd half: 2-			me: 2	1-47	44							Deadball Rebounds
	ETTER A . ET M. A A AND DAY	2.	11 10 00						201						0.1

Score by periods	1st	2nd	Total
Loyola Chicago	27	43	70
Valparaiso	23	31	54



Game #19 Saturday, Jan. 13, 2018 **UNI 81, Valpo 76**

Official Basketball Box Score -- Game Totals -- Final Statistics Valparaiso vs UNI Valparaiso vs UNI 01/13/187:10 p.m. at Cedar Falls, Iowa (McLeod Center)

			Total	3-Ptr		Re	boun	ds							
21	Player		FG-FGA	FG-FGA	FT-FTA	Off	Def	Tot	PF	TP	A	TO	Blk	Stl	Min
02	Walker, Tevonn	*	2-8	0-2	2-4	- 0	3	3	4	6	2	2	0	5	30
03	Joseph, Max	*	3-7	0-2	4-4	2	3	5	5	10	0	2	0	2	32
04	Evelyn, Bakari		7-15	4-9	1-1	- 1	1	2	3	19	1	2	0	4	38
21	Smits, Derrik		1-4	0-0	0-0	- 1	2	3	3	2	1	1	0	0	12
23	McMillan, Mileek		1-4	0-2	0-0	0	- 1	- 1	2	2	0	2	0	- 0	9
00	Bradford, Micah		4-12	0-3	0-5	- 0	1	- 1	2	8	9	1	0	1	28
05	Golder, Markus		7-11	3-5	1-1	2	4	6	4	18	1	0	1	- 1	28
12	Linssen, Marten		1-1	0-0	0-0	- 1	1	2	0	2	0	0	1	0	8
14	Sorolla, Jaume		4-4	0-0	1-1	- 0	3	3	4	9	0	0	1	- 0	15
	Team					- 1	0	- 1							
	Totals		30-66	7-23	9-16	8	19	27	27	76	14	10	3	13	200
	FG % 1st Half: 7-26 2	6.9% 2	nd half: 23-				10-66	45	.5%						Deadbal
			nd half: 5-1			me:	7-23		4%					1	Rebound

UNI 81 • 9-9. 1-5 MVC

			Total	3-Ptr		Rel	boun	ds							
22	Player		FG-FGA	FG-FGA	FT-FTA	Off	Def	Tot	PF	TP	A	ТО	Blk	Stl	Min
02	Carlson, Klint	*	3-10	1-3	4-6	0	4	4	- 1	- 11	3	3	0	0	36
04	Pickford, Tywhon	*	6-6	4-4	7-8	1	8	9	2	23	2	5	0	1	35
13	McCloud, Juwan	*	2-4	0-1	1-2	1	2	3	4	5	- 4	2	0	2	28
24	Brown, Isaiah	*	2-8	0-1	3-4	2	5	7	- 1	7	1	2	0	0	32
50	Phyfe, Austin	*	6-7	0-0	8-8	4	4	8	4	20	0	3	0	0	23
21	Rhodes, Hunter		0-1	0-1	0-0	0	0	0	-1	0	0	0	0	0	5
25	Koch, Bennett		1-5	0-0	0-0	0	1	- 1	0	2	0	0	0	0	9
30	Haldeman, Spencer		2-3	1-2	0-0	0	2	2	2	5	2	2	0	0	12
33	Lohaus, Wyatt		0-2	0-1	8-10	0	4	4	3	8	0	0	0	0	20
	Team					0	2	2							
Т	Totals		22-46	6-13	31-38	8	32	40	18	81	12	17	0	3	200
	FG % 1st Half: 9-26 34.6% FG % 1st Half: 3-8 37.5%		d half: 13-				2-46		8% 2%						Deadball Rebounds
	FT % 1st Half: 11-12 91.7%		id half: 20-				1-38		6%						4

Score by periods	1st	2nd	Total		In	Off	2nd
Valparaiso	21	55	76	Points	Paint	T/O	Chance
UNI	32	49	81	VALPO UNI	42 28	24	8 10

Game #22 Wednesday, Jan. 24, 2018 Evansville 75, Valpo 65

Official Basketball Box Score -- Game Totals -- Final Statistics Evansville vs Valparaiso 01-24-18 7:00 p.m. at Valparaiso, Ind. (ARC)

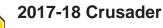
Evansville 75 • 13-9 (3-6 MVC)

			Total	3-Ptr		Re	boun	ds							
22	Player		FG-FGA	FG-FGA	FT-FTA	Off	Def	Tot	PF	TP	A	TO	Blk	Stl	Min
14	Chatkevicius, Dainiu	f	1-4	0-0	0-0	2	5	- 7	4	2	0	1	0	- 1	22
50	Simmons, Blake	f	4-8	0-1	0-0	2	3	5	0	8	2	1	0	0	38
00	Taylor, Ryan	g	8-19	1-2	5-6	0	5	5	4	22	2	1	0	2	30
12	Smith, Dru	g	5-10	1-1	12-13	2	4	6	2	23	4	3	2	2	40-
33	Riley, K.J.	g	2-8	0-1	6-6	1	2	3	4	10	0	1	0	2	22
10	Kuhlman, Evan		0-1	0-0	0-0	0	0	0	-1	0	0	1	0	0	8
15	Traore, Dalen		0-1	0-0	0-0	0	3	3	5	0	0	1	0	0	10
30	Frederking, Noah		2-2	0-0	2-2	-1	2	3	0	6	0	1	0	1	20
35	Hall, John		0-3	0-0	4-4	0	5	5	3	4	0	1	0	0	10
	Team					3	2	5				2			
	Totals	Т	22-56	2-5	29-31	11	31	42	23	75	8	13	2	8	200
3	FG % 1st Half: 13-27 48.1% FG % 1st Half: 1-1 100.0% FT % 1st Half: 11-11 100.0%	20	nd half: 9-3 nd half: 1- nd half: 18-	4 25.09	6 Gas	ne:	2-56 2-5 9-31	40	3% 0% 5%						Deadball Icbounds

Valparaiso 65 • 11-11 (2-7 MVC)

				LOCAL	3-PTF		RC	:DOUD	cas							
22	Player			FG-FGA	FG-FGA	FT-FTA	Off	Def	Tot	PF	TP	A	TO	Blk	Stl	Min
23	McMillan, Miles	ek	f	4-5	4-5	0-0	0	2	2	1	12	0	0	0	0	12
21	Smits, Derrik		c	4-5	0-0	1-3	0	2	2	2	9	1	5	2	0	21
02	Walker, Tevons	n	8	3-12	2-7	6-7	2	4	6	5	14	2	3	1	2	36
03	Joseph, Max		8	2-5	2-3	1-3	2	4	6	5	7	2	1	0	1	25
04	Evelyn, Bakari		8	6-17	3-7	2-3	- 0	4	4	3	17	- 4	3	0	2	30
00	Bradford, Mical	h		0-2	0-1	0-3	0	1	- 1	4	0	1	1	0	0	- 11
05	Golder, Markus	s		2-9	0-3	0-0	- 1	5	6	3	4	2	2	1	- 0	21
12	Linssen, Marter	1		0-0	0-0	0-0	0	0	0	2	0	0	0	0	0	- 1
14	Sorolla, Jaume			0-1	0-0	2-2	3	0	3	1	2	0	1	3	- 0	17
33	Kiser, John			0-1	0-1	0-0	0	2	2	1	0	1	0	0	0	26
	Team						2	0	2							
_	Totals			21-57	11-27	12-21	10	24	34	27	65	13	16	7	5	200
	FG % 1st Half: 9-2			nd half: 12-			me: 2	1-57	36	.8%						Deadball
	FG % 1st Half: 5-1			nd half: 6-1		6 Ga		1-27		17%					- 1	Rebounds
	FT % 1st Half: 7-1	12 58.35	6 2s	nd half: 5-	9 55.65	6 Ga	me: 1	2-21	57	.1%						4

Score by periods	İst	2nd	Total
Evansville	38	37	75
Valparaiso	30	35	65



Men's Basketball Game Notes

Contact: AARON LEAVITT Aaron.Leavitt@valpo.edu

Office: 219.464.6953 Cell: 219.476.6680 www.valpoathletics.com Valpo Sports Media Relations Athletics-Recreation Center 1009 Union Street Valparaiso IN 46383

Game #23 Saturday, Jan. 27, 2018 Illinois State 76, Valpo 65

Official Basketball Box Score -- Game Totals -- Final Statistics Valparaiso vs Illinois State 01/27/18 9 p.m. at Doug Collins Court at Redbird Arena

Valparaiso 65 • 11-12, 2-8 MVC

			Total	3-Ptr		Re	bouni	İs							
NA	Player		FG-FGA	FG-FGA	FT-FTA	Off	Def	Tot	PF	TP	A	ТО	Blk	Stl	Min
23	McMillan, Mileek	f	0-4	0-2	0-0	- 0	0	- 0	1	- 0	1	1	- 0	0	12
21	Smits, Derrik	c	7-13	0.0	3-4	2	3	5	1	17	0	1	0	1	29
02	Walker, Tevonn		4-13	0-5	8-9	1	- 4	5	- 4	16	0	0	0	0	33
03	Joseph, Max	5	2-3	1-1	1-2	2	1	3	3	6	3	0	1	2	27
04	Evelyn, Bakari		7-18	2-8	4-6	- 0	3	3	3	20	4	6	0	4	37
01	Bradford, Micah		1-3	0.0	0-0	- 0	0	0	0	2	0	0	0	0	11
05	Golder, Markus		2-3	0-1	0-0	1	3	4	3	4	- 0	2	0	1	14
14	Sorolla, Jaume		0-2	0.0	0-0	1	0	1	2	0	0	2	0	0	10
33	Kiser, John		0-2	0-2	0-0	1	- 6	7	4	- 0	- 1	- 0	0	1	27
	Team					- 0	1	- 1							
	Totals		23-61	3-19	16-21	8	21	29	21	65	9	12	1	9	200
	FG % 1st Half: 10-29 34.5% 3FG % 1st Half: 0-8 0.0%		nd half: 13- nd half: 3-				3-61 5-19		.7% .8%						Deadhall Rebound
	FT % 1st Half: 3-4 75.0%	21	nd half: 13	17 76.59	6 Ga	me: 1	6-21	76	2%						3

			Total	3-Ptr		Re	boun	ds							
MM	Player		FG-FGA	FG-FGA	FT-FTA	Off	Def	Tot	PF	TP	A	TO	Blk	Stl	Min
10	Fayne, Phil	f	11-12	0.0	2-5	- 4	5	9	3	24	- 0	1	- 0	- 0	28
52	Yarbrough, Milik	f	7-12	0-2	3-4	1	7	8	5	17	7	5	0	3	26
04	Ndiaye, Daouda	c	0-0	0.0	0-0	- 0	1	1	- 4	- 0	- 0	0	1	- 0	18
03	Evans, Keyshawn	8	3-11	3.9	8-9	1	3	4	2	17	2	3	0	- 0	32
25	Williams, Madison	5	3-8	1-5	0-0	1	6	7	2	7	2	0	1	1	29
00	Gassman, Isaac		0-1	0-0	1-2	- 0	2	2	0	- 1	- 0	1	0	- 0	4
01	Clarance, Elijah		1-4	0-2	0-0	1	1	2	2	2	- 0	3	0	2	12
05	Hein, Matt		0-4	0-3	2-2	- 0	2	2	1	2	2	1	0	2	22
23	Tinsley, William		3-6	0-2	0-1	3	- 4	7	1	6	- 1	0	1	- 0	29
	Team					1	1	2				1			
	Totals		28-58	4-23	16-23	12	32	44	20	76	14	15	3	8	200
3	FG % 1st Half: 15-32 46.9% FG % 1st Half: 2-13 15.4% FT % 1st Half: 2-2 100.0%	21	nd half: 13 nd half: 2- nd half: 14	10 20.05	6 Ga	mc:	28-58 4-23 16-23	17	3% 4% 6%						Deadhall Rebounds 4

Officials: Tom O'Neill, Ray Natali, K.B. Burdett Jr. Technical fouls: Valparaiso-None. Illinois State-Williams, Madison. Attendance: 9024

Score by periods	İst	2nd	Total
Valparaiso	23	42	65
Illinois State	34	42	76

Points	Paint	T/O	Chance	Becak	Benel
VALPO	32	9	7	2	6
ILS	36	7	10	7	11

Game #26 Wednesday, Feb. 7, 2018 Evansville 63, Valpo 59

Official Basketball Box Score -- Game Totals -- Final Statistics

Valparaiso vs Evansville 2/7/18 7 p.m. at Ford Center, Evansville, Ind.

Valparaiso 59 • 12-14, 3-10 MVC

			Lotal	5-Ptr		Ke	boun	ds							
**	Player		FG-FGA	FG-FGA	FT-FTA	Off	Def	Tot	PF	TP	A	TO	Blk	Stl	Min
23	McMillan, Mileek	ſ	2-5	1-4	0-0	0	2	2	2	5	0	0	1	0	13
21	Smits, Derrik	c	0-3	0-0	0-0	- 1	0	1	2	0	- 1	1	0	0	9
02	Walker, Tevonn	8	1-4	0-3	0-0	0	1	1	4	2	- 1	2	0	0	23
03	Joseph, Max	8	2-5	1-2	0-0	- 1	4	5	3	5	0	3	0	1	28
04	Evelyn, Bakari	8	7-15	0-4	1-1	0	4	4	2	15	4	4	0	2	39
01	Bradford, Micah		2-2	1-1	0-0	0	0	0	2	5	2	3	0	0	15
05	Golder, Markus		6-10	3-7	0-0	- 0	1	1	3	15	- 1	2	0	1	19
12	Linssen, Marten		0-0	0-0	0-0	0	0	0	0	0	0	0	0	0	0+
14	Sorolla, Jaume		1-3	0-0	2-2	- 0	- 4	4	2	4	0	1	4	3	30
33	Kiser, John		2-5	2-5	2-2	3	3	6	2	8	0	2	0	0	24
	Team					- 0	2	2							
	Totals		23-52	8-26	5-5	5	21	26	22	59	9	18	5	7	200
	FG % 1st Half: 12-25 48.0%	20	d half: 11-	27 40.75	6 Ga	nc 2	3-52	44.	2%						Deadhall
	3FG % 1st Half: 6-13 46.2%		d half: 2-1				8-26		.8%						Rebounds
	FT % 1st Half: 2-2 100.0%	20	d half: 3-	3 100.05	6 Ga	nc	5-5	100.	.0%						0

			Total	3-Ptr		Re	bounc	łs							
**	Player		FG-FGA	FG-FGA	FT-FTA	Off	Def	Tot	PF	TP	A	TO	Blk	Stl	Min
35	Hall, John	ſ	1-6	0-0	2-4	1	2	3	1	4	0	2	0	1	17
50	Simmons, Blake	ſ	2-5	0-2	0-0	1	4	5	1	4	4	2	0	1	39
14	Chatkevicius, Dainiu	c	3-3	0-0	1-2	-0	4	4	3	- 7	-1	2	0	0	23
00	Taylor, Ryan	8	10-23	2-3	9-10	2	5	7	1	31	2	4	1	1	40
33	Riley, K.J.	8	3-5	1-1	2-2	2	4	6	1	9	2	2	0	2	31
10	Kuhlman, Evan		0-0	0-0	0-0	- 0	0	0	0	0	0	0	0	1	5
15	Traore, Dalen		1-1	0-0	0-0	1	0	1	0	2	0	0	0	0	11
25	Gibson, Duane		1-2	0-0	0-0	1	0	1	1	2	- 1	2	0	1	9
30	Frederking, Noah		1-2	0-0	2-5	-0	4	4	3	4	2	1	0	0	25
	Team					-0	1	1				1			
Π	Totals		22-47	3-6	16-23	8	24	32	11	63	12	16	1	7	200
	FG % 1st Half: 12-23 52.2% 3FG % 1st Half: 1-3 33.3%		nd half: 10- nd half: 2				2-47 3-6		.8% .0%						Deadhal Rebound

Score by periods	İst	2nd	Total
Valparaiso	32	27	59
Evansville	31	32	63

Game #24 Wednesday, Jan. 31, 2018 Valpo 69, Indiana State 63

Official Basketball Box Score - Game Totals -- Final Statistics Indiana State vs Valparaiso 01-31-18 7:00 p.m. at Valparaiso, Ind. (ARC)

Indiana	State	63 •	10-13	(5-6)	ΜV	C

			Total	3-Ptr		Re	boun	ds							
aa	Player		FG-FGA	FG-FGA	FT-FTA	Off	Def	Tot	PF	TP	A	TO	Blk	Stl	Min
35	Thomas, Devin	f	2-2	0-0	0-2	2	4	6	1	4	0	- 0	0	1	15
34	Murphy, Brandon	c	2-8	0-0	4-7	- 4	3	7	2	8	0	3	0	1	22
((2	Barnes, Jordan	g	8-16	2-8	5-5	- 0	0	0	3	23	0	4	0	0	33
04	Scott, Brenton	g	2-5	0-1	5-7	- 1	4	5	5	9	2	3	0	0	23
25	Davis, Qiydar	g	3-4	1-1	0-0	- 0	4	- 4	5	7	1	2	0	5	30
01	Ojinnaka, Demonte		0.0	0-0	0-0	- 0	1	1	0	- 0	1	0	0	0	5
(6	Kessinger, Bronson		0-1	0-0	0-0	- 0	- 0	- 0	-0	- 0	0	0	0	- 0	4
11	Key, Tyreke		1-7	0-2	0-0	- 1	5	6	3	2	3	3	1	1	24
13	Hughes, Clayton		0-1	0-0	0-1	- 0	- 0	0	2	- 0	1	- 1	0	- 0	15
24	Deady, Matt		3-3	0-0	0-1	- 1	2	3	3	6	0	2	0	2	15
41	Rickman, Emondre		2-3	0-0	0-0	- 1	2	3	0	4	0	3	0	1	14
	Team					- 1	- 1	2				- 1			
	Totals		23-50	3-12	14-23	11	26	37	24	63	8	22	1	11	200
	FG % 1st Half: 10-23 43.5% 3FG % 1st Half: 1-4 25.0% FT % 1st Half: 9-13 69.2%	21	nd half: 13- nd half: 2- nd half: 5-1	8 25.05	i Ga	mc:	23-50 3-12 14-23	25	.0% .0% .9%						Deadball Rebounds 1,1

Valparaiso 69 • 12-12 (3-8 MVC)

			Total	3-Ptr		Re	boun	ds							
$\alpha \alpha$	Player		FG-FGA	FG-FGA	FT-FTA	Off	Def	Tot	$_{\mathrm{PF}}$	TP	A	то	Blk	Stl	Min
23	McMillan, Mileek	f	0-0	0-0	0-0	- 0	- 0	0	0	0	0	- 1	- 0	- 0	- 4
21	Smits, Derrik	c	3-6	0-0	1-2	- 4	2	6	2	7	0	3	3	- 0	22
((2	Walker, Tevonn	g	4-8	0-3	6-10	- 0	3	3	2	14	2	2	0	- 4	30
03	Joseph, Max	g	1-6	0-1	0-2	- 0	3	3	4	2	2	2	0	- 4	27
04	Evelyn, Bakari	g	6-12	3-7	5-6	- 0	2	2	3	20	2	0	0	1	32
01	Bradford, Micah		4-7	0-1	1-2	- 0	2	2	2	9	0	2	0	2	19
(6	Golder, Markus		2-4	1-1	4-4	- 1	4	5	2	9	0	2	0	1	27
12	Linssen, Marten		0-1	0-0	2-2	- 0	1	1	2	2	0	0	0	- 0	2
14	Sorolla, Jaume		0-0	0-0	1-2	- 0	5	5	3	1	1	0	0	- 0	16
33	Kiser, John		1-4	1-3	2-2	2	1	3	2	5	0	1	0	1	21
	Team					- 0	1	1				- 1			
	Totals		21-48	5-16	22-32	7	24	31	22	69	7	14	3	13	200
			id half: 10-				21-48		8%						Deadball
3			nd half: 3-1				5-16		3%					1	Rebounds
	ET % for Helf 10.14 71	4% 24	ul holf: 12.	18 66.75		mer 1	22.32		8%						

Score by periods	1st	2nd	Total
Indiana State	30	33	63
Valnaraiso	34	35	69

Points	In Paint	Off T/O	2nd Chance	Fast Break	Bench
INS	28	13	10	9	12
VALPO	26	14	1	12	26

Game #27

Sunday, Feb. 11, 2018 Valpo 74, Illinois State 58

Official Basketball Box Score - Game Totals -- Final Statistics

Illinois State vs Valparaiso 02-11-18 3:00 p.m. at Valparaiso, Ind. (ARC)

Illinois State 58 • 14-12 (8-6 MVC)

пп	Player		FG-FGA	FG-FGA	FT-FTA	Off	Def	Tot	PF	TP	A	TO	Blk	Stl	Min
52	Yarbrough, Milik	f	4-13	0-4	2-2	2	8	10	0	10	5	5	0	-0	31
04	Ndiaye, Daouda	c	2-4	0-0	2-5	-1	- 1	2	4	6	0	2	-1	0	18
(6	Hein, Matt	g	1-5	1-5	0-0	- 1	- 1	2	3	3	1	2	0	1	24
23	Tinsley, William	2	5-10	3-8	0-0	0	6	6	2	13	0	3	2	3	35
25	Williams, Madison	g	3-6	2-4	0-0	-0	3	3	2	8	4	2	-1	3	29
00	Gassman, Isaac		1-4	0-2	0-0	-1	0	1	2	2	0	- 1	0	0	14
01	Clarance, Elijah		3-9	0-2	2-2	- 0	3	3	2	8	3	3	0	1	25
30	Litwiller, Luke		0-0	0-0	0-0	- 0	0	0	0	0	0	0	0	0	2
32	Bruninga, Taylor		3-7	2-5	0-0	- 0	- 1	- 1	2	8	1	- 0	0	1	22
	Team					2	2	- 4							
	Totals		22-58	8-30	6-9	7	25	32	17	58	14	18	4	9	200
	FG % 1st Half: 14-26 53.89 FG % 1st Half: 5-12 41.79		nd half: 8- nd half: 3-				22-58 8-30		9% 7%						Deadball
	FT% for Half 2.4 50.05	6 2	nd holf 4.	5 80.05	Go Go	mer	6.9	66	7%						2

Valparaiso 74 • 13-14 (4-10 MVC)

пп	Player		FG-FGA	FG-FGA	FT-FTA	Off	Def	Tot	PF	TP	A	TO	Blk	Stl	Min
23	McMillan, Mileek	f	0-0	0-0	0-0	- 0	- 0	0	2	0	0	- 1	0	- 0	2
21	Smits, Derrik	c	1-3	0-0	3-3	1	- 1	2	0	5	0	2	-1	0	13
((2	Walker, Tevonn	g	6-15	1-6	1-2	2	4	6	0	14	5	2	0	3	37
03	Joseph, Max	g	5-8	2-2	0-0	1	4	5	1	12	5	0	0	3	30
04	Evelyn, Bakari	g	7-13	4-7	4-4	- 0	- 1	1	0	22	3	4	0	1	35
00	Hazen, Parker		0-0	0-0	0-0	- 0	0	0	0	0	0	0	0	0	2
01	Bradford, Micah		0-3	0-1	2-2	0	0	0	1	2	2	- 1	0	2	16
(6	Golder, Markus		7-10	1-3	1-3	- 0	4	- 4	2	16	1	3	0	0	27
14	Sorolla, Jaume		0-1	0-0	0-1	0	- 1	1	2	0	0	- 1	- 1	0	8
33	Kiser, John		1-2	1-1	0-0	0	9	9	2	3	2	0	2	1	30
	Team					2	6	8				- 1			
	Totals		27-55	9-20	11-15	6	30	36	10	74	18	15	4	10	200
	FG % 1st Half: 13-26 50.0%	2	nd half: 14	29 48.35	6 Ga	ne: 2	7-55	49.	1%						Deadball
3	FG % 1st Half: 4-10 40.0%	2	nd half: 5-	10 50.05	6 Gar	ne:	9-20		0%					3	lebounds
	FT% 1st Half: 7-7 100.0%	2	nd half: 4	8 50.05	6 Gar	ne: 1	1-15	73.	3%						1

Score by periods	1st	2nd	Total
Illinois State	35	23	58



Game #25 Saturday, Feb. 3, 2018 Southern Illinois 65, Valpo 59

Valparaiso vs Southern Illinois 2/3/187:00 PM at Carbondale, IL

Valparaiso 59 • 12-13, (3-9)

		Lotai	3-Ptr		RC	poun	as							
22.2	# Player	FG-FGA	FG-FGA	FT-FTA	Off	Def	Tot	PF	TP	A	TO	Blk	Stl	Mir
23	McMillan, Mileek	f 0-0	0-0	0-0	- 0	0	0	3	0	1	- 1	0	0	8
21	Smits, Derrik	c 3-3	0-0	1-4	0	0	0	4	7	1	2	- 1	0	21
02	Walker, Tevonn	6-12	1-3	3-6	- 1	- 4	5	3	16	2	2	0	0	37
03	Joseph, Max	2-6	0-1	0-0	0	0	0	-1	4	0	3	0	2	27
04	Evelyn, Bakari	5-14	2-8	1-1	1	8	9	3	13	3	5	0	0	36
05	Golder, Markus	5-9	3-5	0-0	-1	5	6	3	13	5	1	0	1	31
12	Linssen, Marten	0-0	0-0	0-0	0	0	0	2	0	0	0	0	0	- 1
14	Sorolla, Jaume	3-3	0-0	0-0	2	2	4	4	6	0	2	- 1	0	18
33	Kiser, John	0-2	0-2	0-0	0	0	0	0	0	1	0	0	1	21
	Team				2	3	5				1			
	Totals	24-49	6-19	5-11	7	22	29	23	59	13	17	2	4	200
	FG % 1st Half: 13-23 56.5%		-26 42.35			4-49		0%						Deadba
	3FG % 1st Half: 3-8 37.5%		11 27.35			6-19		6%					-	leboun

Southern Illinois 65 • 16-9, (8-4)

-	diliciii Illinois 05 10-7; (0-1)														
			Total	3-Ptr		Ro	boun	ds							
22	Player		FG-FGA	FG-FGA	FT-FTA	Off	Def	Tot	PF	TP	A	TO	Blk	Stl	Min
33	Pippen,Kavion	с	9-11	0-0	3-5	1	5	6	4	21	1	1	- 1	4	29
03	Bartley, Marcus	8	3-8	1-3	0-0	0	1	1	5	7	2	1	0	0	31
10	Cook,Aaron	8	2-7	0-2	3-4	0	3	3	1	7	1	- 0	- 0	0	32
13	Lloyd,Sean	8	3-7	0-2	1-2	1	7	8	2	7	1	6	0	2	37
22	Fletcher, Armon	8	4-8	1-3	3-6	0	1	1	3	12	1	- 1	- 0	2	34
11	Smithpeters, Tyler		2-5	1-4	3-4	1	3	4	2	8	1	1	0	2	27
24	Stradnieks,Rudy		1-2	0-0	1-2	- 0	0	0	0	3	0	1	0	0	8
25	Gooch,Brendon		0-1	0-1	0-1	1	1	2	0	0	0	0	0	0	2
	Team					4	1	5							
	Totals		24-49	3-15	14-24	8	22	30	17	65	7	11	- 1	10	200
	FG % 1st Half: 11-26 42.3%		nd half: 13				24-49		.0%						Deadball
	3FG % 1st Half: 1-10 10.0%		nd half: 2				3-15		.0%					- 1	Rebounds
	FT % 1st Half: 2-5 40.0%	2:	nd half: 12	.19 63.29	6 Ga	me: 1	4-24	58	3%						5

Score by periods	1st	2nd	Total
Valparaiso	31	28	59
Southern Illinois	25	40	65

Points	In Paint	Off T/O	2nd Chance	Fast Break	Bench
VALPO	28	13	7	0	19
SIU	38	11	7	0	11

Game #28 Wednesday, Feb. 14, 2018

Official Basketball Box Score -- Game Totals -- Final Statistics Valparaiso vs Loyola Chicago 02/14/187:00 p.m. at Gentile Arena - Chicago, Ill.

Valparaiso 71 • 13-15 (4-11 MVC)

			10tai 3-Ptr Repound												
ππ	Player		FG-FGA	FG-FGA	FT-FTA	Off	Def	Tot	PF	TP	A	TO	Blk	Stl	Min
23	McMillan, Mileek	f	2-4	0-2	3-3	- 0	2	2	0	7	- 0	1	0	- 0	9
21	Smits, Derrik	с	1-4	0-0	0-0	- 0	3	3	1	2	1	1	- 1	0	13
((2	Walker, Tevonn	g	5-15	2-6	6-8	- 0	3	3	2	18	5	0	0	- 1	39
03	Joseph, Max	g	2-3	0-1	2-2	- 1	1	2	0	6	2	2	0	- 1	18
04	Evelyn, Bakari	g	4-12	1-3	2-2	1	3	- 4	4	11	3	4	0	- 1	35
01	Bradford, Micah		0-1	0-0	0-0	1	0	1	0	0	1	0	0	0	6
(6	Golder, Markus		3-8	2-4	4-4	- 0	2	2	2	12	0	2	0	- 0	29
14	Sorolla, Jaume		6-7	0-0	0-0	2	3	5	5	12	0	0	3	0	25
33	Kiser, John		1-1	0-0	1-1	4	- 4	8	2	3	2	0	- 1	- 0	26
	Team					3	1	- 4				2			
Т	Totals		24-55	5-16	18-20	12	22	34	16	71	14	12	5	3	200
	FG % 1st Half: 6-24		nd half: 18				4-55		.6%						Ocadball
	3FG % 1st Half: 2-8		ind half: 3				5-16		3%					1	cbounds
	FT % 1st Half: 7-9	77.8% 2	nd half: 11-	11 100.05	6 Ga	me: 1	8-2)	90.	.0%						1

Loyola 80, Valpo 71

Loyola Chicago 80 • 22-5 (12-3 MVC) Total 3-Ptr

пп	Player		FG-FGA	FG-FGA	FT-FTA	Off	Def	Tot	PF	TP	A	ТО	Blk	Stl	Min
00	Ingram, Donte	f	4-10	0-4	8-8	- 1	5	6	3	16	- 4	1	0	2	30
25	Krutwig, Cameron	f	8-12	0-0	2-4	- 4	3	7	2	18	0	1	0	0	26
(6	Townes, Marques	g	4-8	1-1	1-1	- 0	1	1	3	10	- 1	1	0	0	29
13	Custer, Clayton	g	8-11	2-3	2-2	- 0	1	- 1	1	20	3	1	0	- 1	37
14	Richardson, Ben	g	1-2	1-1	1-2	- 0	7	7	2	4	3	1	- 1	- 1	32
01	Williamson, Lucas		1-2	1-2	0-0	- 0	0	0	3	3	2	0	- 1	- 1	19
04	Skokna, Bruno		0-2	0-2	0-0	0	0	0	0	0	- 1	0	0	0	8
10	Avery, Adarius		0-0	0-0	1-2	- 0	2	2	0	1	0	0	0	0	5
24	Jackson, Aundre		4-9	0-2	0-0	2	1	3	2	8	0	0	0	0	14
31	Boehm, Dylan		0-0	0-0	0-0	- 0	0	0	0	0	0	0	0	0	0+
32	Shanks, Carson		0-0	0-0	0-0	- 0	0	0	0	0	0	0	0	0	0+
44	DiNardi, Nick		0-0	0-0	0-0	0	0	0	0	0	0	0	0	0	0+
	Team					- 0	0	0				1			
_	Totals		30-56	5-15	15-19	7	20	27	16	80	14	6	2	5	200
	FG % 1st Half: 13-28 46.4% 3FG % 1st Half: 2-8 25.0% FT % 1st Half: 0-0 0.0%	2e	nd half: 17- nd half: 3- nd half: 15-	7 42.95	6 Ga	nc 5	0-56 5-15 5-19	33	6% 3% 9%						Deadbal Rebound

Score by periods	İst	2nd	Total
Valparaiso	21	50	71
Loyola Chicago	28	52	80



2017-2018 Valparaiso Men's Basketball Valparaiso Combined Team Statistics (as of Feb 14, 2018) All games

RECORD:	OVERALL	HOME	AWAY	NEUTRAL
ALL GAMES	13-15	9-3	2-12	2-0
CONFERENCE	4-11	4-3	0-8	0-0
NON-CONFERENCE	9-4	5-0	2-4	2-0

					Total		3-Poir	nt	F-Thro	W		Rebou	ınds									
##	Player	gp-gs	min	avg	fg-fga	fg%	3fg-fga	3fg%	ft-fta	ft%	off	def	tot	avg	pf	dq	a	to	blk	stl	pts	avg
02	Walker, Tevonn	24-24	721	30.0	116-298	.389	34-124	.274	90-120	.750	27	87	114	4.8	57	1	43	43	1	45	356	14.8
04	Evelyn, Bakari	28-28	861	30.8	122-271	.450	48-128	.375	59-75	.787	8	77	85	3.0	60	0	83	80	3	40	351	12.5
10	x-Burton, Joe	10-10	251	25.1	39-81	.481	17-45	.378	20-26	.769	8	26	34	3.4	14	0	8	16	6	1	115	11.5
05	Golder, Markus	28-5	618	22.1	88-189	.466	26-66	.394	47-57	.825	24	90	114	4.1	68	3	35	44	14	25	249	8.9
03	Joseph, Max	28-17	728	26.0	74-153	.484	17-45	.378	41-68	.603	27	92	119	4.3	63	2	56	43	2	44	206	7.4
21	Smits, Derrik	28-14	494	17.6	77-134	.575	0-0	.000	47-74	.635	40	60	100	3.6	65	1	23	58	18	6	201	7.2
01	Bradford, Micah	27-0	439	16.3	47-144	.326	21-82	.256	20-45	.444	4	36	40	1.5	53	1	55	31	2	17	135	5.0
14	Sorolla, Jaume	26-14	420	16.2	49-89	.551	0-1	.000	29-38	.763	39	49	88	3.4	58	1	6	21	25	9	127	4.9
33	Kiser, John	22-3	430	19.5	19-47	.404	9-26	.346	23-31	.742	26	65	91	4.1	36	0	20	12	5	12	70	3.2
23	McMillan, Mileek	28-14	303	10.8	32-79	.405	13-37	.351	12-16	.750	7	33	40	1.4	56	2	11	32	5	5	89	3.2
12	Linssen, Marten	22-0	163	7.4	13-30	.433	0-0	.000	19-33	.576	15	29	44	2.0	39	2	6	15	7	12	45	2.0
00	Hazen, Parker	19-11	172	9.1	6-20	.300	0-6	.000	8-14	.571	8	16	24	1.3	21	0	4	17	1	1	20	1.1
	Team										35	57	92					11				
	Total	28	5600		682-1535	.444	185-560	.330	415-597	.695	268	717	985	35.2	590	13	350	423	89	217	1964	70.1
	Opponents	28	5600		643-1526	.421	167-546	.306	450-635	.709	268	680	948	33.9	544	14	358	417	73	187	1903	68.0

x-Inactive player

TEAM STATISTICS	VALPO	OPP	_	Date	Opponent		Score	Att.
SCORING	1964	1903		11-10-17	NORTH PARK	W	88-46	2682
Points per game	70.1	68.0		11-13-17	TRINITYCHRISTIAN	W	83-46	2545
Scoring margin	+2.2	-		11/15/17	at SIUE	W	94-69	1353
FIELDGOALS-ATT	682-1535	643-1526	į.	11-19-17	SELOUISIANA	W	83-50	2651
Field goal pct	.444	.421	į.	11-21-17	SAMFORD	W	88-67	2259
3 POINT FG-ATT	185-560	167-546	į.	11/24/17	vs Kent State	W	77-67	485
3-point FG pct	.330	.306	į.	11/25/17	vs UNCW	W	79-70	547
3-pt FG made per game	6.6	6.0		11-28-17	UTAHSTATE	W	72-65	2949
FREE THROWS-ATT	415-597	450-635		12/07/17	at #21/21 Purdue	L	50-80	14232
Free throw pct	.695	.709		12/9/17	at Ball State	L	70-71	5009
F-Throws made per game	14.8	16.1		12/14/17	at Northwestern	L	50-84	5299
REBOUNDS	985	948		12/18/17	at Santa Clara	W	76-68	1305
Rebounds per game	35.2	33.9		12/20/17	at UC Riverside	L	60-73	454
Rebounding margin	+1.3	-	*	12-28-17	at Indiana State	L	64-73	3269
ASSISTS	350	358	*	12-31-17	MISSOURISTATE	L	50-67	2440
Assists per game	12.5	12.8	*	01-03-18	at Bradley	L	71-80	5294
TURNOVERS	423	417	*	01-06-18	SOUTHERNILLINOIS	W	83-72	2966
Turnovers per game	15.1	14.9	*	01-10-18	DRAKE	W	77-60	2710
Turnover margin	-0.2	-	*	01/13/18	at UNI	L	76-81	4707
Assist/turnover ratio	0.8	0.9	*	01/17/18	at Missouri State	L	57-64	4876
STEALS	217	187	*	01-21-18	LOYOLACHICAGO	L	54-70	4040
Steals per game	7.8	6.7	*	01-24-18	EVANSVILLE	L	65-75	2219
BLOCKS	89	73	*	01/27/18	at Illinois State	L	65-76	5024
Blocks per game	3.2	2.6	*	01-31-18	INDIANASTATE	W	69-63	2228
ATTENDANCE	33019	63064	*	2/3/18	at Southern Illinois	L	59-65	5694
Home games-Avg/Game	12-2752	14-4431	*	2/7/18	at Evansville	L	59-63	3425
Neutral site-Avg/Game	-	2-516	*	02-11-18	ILLINOISSTATE	W	74-58	3330
			*	02/14/18	at Loyola Chicago	L	71-80	2091
Score by Dorinde 1et	2nd Totals				· · · · · · · · · · · · · · · · · · ·	-		

Score by Periods	1st 2nd	lotals
Valparaiso	883 1081	1964
Opponents	858 1045	1903

^{! =} Savannah Invitational (Campus sites/Savannah, Ga.)

^{* =} Conference game

2017-2018 Valparaiso Men's Basketball Valparaiso Combined Team Statistics (as of Feb 14, 2018) Conference games only

RECORD:	OVERALL	HOME	AWAY	NEUTRAL
ALL GAMES	4-11	4-3	0-8	0-0
CONFERENCE	4-11	4-3	0-8	0-0
NON-CONFERENCE	0-0	0-0	0-0	0-0

					Total		3-Poir	nt	F-Thro	W		Rebou	ınds									
##	Player	gp-gs	min	avg	fg-fga	fg%	3fg-fga	3fg%	ft-fta	ft%	off	def	tot	avg	pf	dq	a	to	blk	stl	pts	avg
04	Evelyn, Bakari	15-15	502	33.5	79-168	.470	35-82	.427	23-32	.719	4	39	43	2.9	35	0	37	43	2	23	216	14.4
02	Walker, Tevonn	15-15	485	32.3	67-185	.362	21-84	.250	53-74	.716	16	55	71	4.7	45	1	29	31	1	25	208	13.9
05	Golder, Markus	15-1	347	23.1	49-101	.485	14-39	.359	19-22	.864	11	46	57	3.8	37	1	19	28	6	14	131	8.7
03	Joseph, Max	15-14	430	28.7	44-90	.489	15-29	.517	23-35	.657	15	50	65	4.3	40	2	30	25	2	26	126	8.4
21	Smits, Derrik	15-12	279	18.6	41-82	.500	0-0	.000	28-44	.636	18	27	45	3.0	33	0	10	29	13	3	110	7.3
14	Sorolla, Jaume	15-3	235	15.7	24-41	.585	0-0	.000	21-28	.750	18	26	44	2.9	35	1	2	11	16	6	69	4.6
01	Bradford, Micah	14-0	261	18.6	21-74	.284	7-34	.206	8-21	.381	3	19	22	1.6	27	0	37	20	1	9	57	4.1
23	McMillan, Mileek	15-14	171	11.4	16-43	.372	8-25	.320	4-5	.800	1	16	17	1.1	25	0	6	15	1	3	44	2.9
33	Kiser, John	9-0	212	23.6	6-19	.316	4-15	.267	5-5	1.000	10	31	41	4.6	15	0	8	4	3	5	21	2.3
12	Linssen, Marten	10-0	61	6.1	4-10	.400	0-0	.000	4-6	.667	4	8	12	1.2	12	0	2	5	2	2	12	1.2
00	Hazen, Parker	6-1	17	2.8	0-1	.000	0-1	.000	0-0	.000	0	0	0	0.0	3	0	0	2	0	0	0	0.0
	Team										20	28	48					7				
	Total	15	3000		351-814	.431	104-309	.337	188-272	.691	120	345	465	31.0	307	5	180	220	47	116	994	66.3
	Opponents	15	3000		363-793	.458	80-252	.317	241-332	.726	136	393	529	35.3	273	6	194	217	38	117	1047	69.8

x-Inactive player

TEAM STATISTICS	VALPO	OPP
SCORING	994	1047
Points per game	66.3	69.8
Scoring margin	-3.5	-
FIELDGOALS-ATT	351-814	363-793
Field goal pct	.431	.458
3 POINT FG-ATT	104-309	80-252
3-point FG pct	.337	.317
3-pt FG made per game	6.9	5.3
FREE THROWS-ATT	188-272	241-332
Free throw pct	.691	.726
F-Throws made per game	12.5	16.1
REBOUNDS	465	529
Rebounds per game	31.0	35.3
Rebounding margin	-4.3	-
ASSISTS	180	194
Assists per game	12.0	12.9
TURNOVERS	220	217
Turnovers per game	14.7	14.5
Turnover margin	-0.2	
Assist/turnover ratio	0.8	0.9
STEALS	116	117
Steals per game	7.7	7.8
BLOCKS	47	38
	3.1	2.5
Blocks per game ATTENDANCE	ا ع 19933	34380
71112113711102		
Home games-Avg/Game	7-2848	8-4298
Neutral site-Avg/Game	-	0-0

Score by Periods	1st	2nd	Totals
Valparaiso	456	538	994
Opponents	467	580	1047

	Date	Opponent		Score	Att.
*	12-28-17	at Indiana State	L	64-73	3269
*	12-31-17	MISSOURISTATE	L	50-67	2440
*	01-03-18	at Bradley	L	71-80	5294
*	01-06-18	SOUTHERNILLINOIS	W	83-72	2966
*	01-10-18	DRAKE	W	77-60	2710
*	01/13/18	at UNI	L	76-81	4707
*	01/17/18	at Missouri State	L	57-64	4876
*	01-21-18	LOYOLACHICAGO	L	54-70	4040
*	01-24-18	EVANSVILLE	L	65-75	2219
*	01/27/18	at Illinois State	L	65-76	5024
*	01-31-18	INDIANASTATE	W	69-63	2228
*	2/3/18	at Southern Illinois	L	59-65	5694
*	2/7/18	at Evansville	L	59-63	3425
*	02-11-18	ILLINOISSTATE	W	74-58	3330
*	02/14/18	at Loyola Chicago	L	71-80	2091

^{! =} Savannah Invitational (Campus sites/Savannah, Ga.) * = Conference game

2017-2018 Valparaiso Men's Basketball Valparaiso Team Game-by-Game (as of Feb 16, 2018) All games

TEAM STATISTICS

				Total		3-Pointers		Free throws		Rebounds										
Opponent	Date	Score		fg-fga	pct	3fg-fga	pct	ft-fta	pct	off	def	tot	avg	pf	a	t/o	blk	stl	pts	avg
NORTH PARK	11-10-1	88-46	W	27-56	.482	5-15	.333	29-46	.630	13	37	50	50.0	18	12	11	3	7	88	0.88
TRINITYCHRISTIAN	11-13-1	83-46	W	27-55	.491	7-20	.350	22-30	.733	16	29	45	47.5	17	14	16	6	16	83	85.5
at SIUE	11/15/1	94-69	W	29-55	.527	9-16	.563	27-37	.730	6	30	36	43.7	24	20	13	2	10	94	88.3
SELOUISIANA	11-19-1	83-50	W	32-58	.552	10-28	.357	9-10	.900	9	24	33	41.0	20	19	15	2	9	83	87.0
SAMFORD	11-21-1	88-67	W	34-65	.523	8-27	.296	12-16	.750	20	30	50	42.8	15	21	13	4	4	88	87.2
vs Kent State	11/24/1	77-67	W	26-53	.491	3-15	.200	22-28	.786	8	25	33	41.2	21	12	16	3	6	77	85.5
vs UNCW	11/25/1	79-70	W	23-55	.418	5-12	.417	28-37	.757	10	36	46	41.9	24	3	16	4	4	79	84.6
UTAHSTATE	11-28-1	72-65	W	26-61	.426	2-13	.154	18-25	.720	16	33	49	42.8	22	10	14	2	8	72	83.0
at #21/21 Purdue	12/07/1	50-80	L	20-60	.333	3-16	.188	7-12	.583	10	28	38	42.2	23	4	18	3	4	50	79.3
at Ball State	12/9/17	70-71	L	24-53	.453	9-22	.409	13-18	.722	9	30	39	41.9	18	16	18	5	5	70	78.4
at Northwestern	12/14/1	50-84	L	15-39	.385	7-17	.412	13-23	.565	5	24	29	40.7	23	8	21	4	4	50	75.8
at Santa Clara	12/18/1	76-68	W	27-48	.563	9-18	.500	13-24	.542	8	25	33	40.1	27	21	14	3	11	76	75.8
at UC Riverside	12/20/1	60-73	L	21-63	.333	4-32	.125	14-19	.737	18	21	39	40.0	31	10	18	1	13	60	74.6
at Indiana State	12-28-1	64-73	L	23-48	.479	8-25	.320	10-17	.588	6	19	25	38.9	23	8	22	0	8	64	73.9
MISSOURISTATE	12-31-1	50-67	L	16-46	.348	5-19	.263	13-20	.650	7	24	31	38.4	18	5	16	2	6	50	72.3
at Bradley	01-03-1	71-80	L	20-61	.328	8-22	.364	23-31	.742	10	20	30	37.9	30	9	11	2	7	71	72.2
SOUTHERNILLINOIS	01-06-1	83-72	W	27-55	.491	10-18	.556	19-25	.760	10	29	39	37.9	18	22	16	3	7	83	72.8
DRAKE	01-10-1	77-60	W	29-52	.558	12-24	.500	7-9	.778	5	25	30	37.5	15	25	17	2	10	77	73.1
at UNI	01/13/1	76-81	L	30-66	.455	7-23	.304	9-16	.563	8	19	27	36.9	27	14	10	3	13	76	73.2
at Missouri State	01/17/1	57-64	L	22-62	.355	4-21	.190	9-15	.600	13	24	37	37.0	19	8	11	4	10	57	72.4
LOYOLACHICAGO	01-21-1	54-70	L	21-47	.447	3-14	.214	9-14	.643	6	21	27	36.5	16	6	13	4	4	54	71.5
EVANSVILLE	01-24-1	65-75	L	21-57	.368	11-27	.407	12-21	.571	10	24	34	36.4	27	13	16	7	5	65	71.2
at Illinois State	01/27/1	65-76	L	23-61	.377	3-19	.158	16-21	.762	8	21	29	36.0	21	9	12	1	9	65	71.0
INDIANASTATE	01-31-1	69-63	W	21-48	.438	5-16	.313	22-32	.688	7	24	31	35.8	22	7	14	3	13	69	70.9
at Southern Illinois	2/3/18	59-65	L	24-49	.490	6-19	.316	5-11	.455	7	22	29	35.6	23	13	17	2	4	59	70.4
at Evansville	2/7/18	59-63	L	23-52	.442	8-26	.308	5-5	1.00	5	21	26	35.2	22	9	18	5	7	59	70.0
ILLINOISSTATE	02-11-1	74-58	W	27-55	.491	9-20	.450	11-15	.733	6	30	36	35.2	10	18	15	4	10	74	70.1
at Loyola Chicago	02/14/1	71-80	L	24-55	.436	5-16	.313	18-20	.900	12	22	34	35.2	16	14	12	5	3	71	70.1
Valparaiso		1964		682-1535	.444	185-560	.330	415-597	.695	268	717	985	35.2	590	350	423	89	217	1964	70.1
Opponents		1903		643-1526	.421	167-546	.306	450-635	.709	268	680	948	33.9	544	358	417	73	187	1903	68.0

Games played: 28 Points/game: 70.1 FG Pct: 44.4 3FG Pct: 33.0 FT Pct: 69.5 Rebounds/game: 35.2 Assists/game: 12.5 Turnovers/game: 15.1 Assist/turnover ratio: 0.8 Steals/game: 7.8 Blocks/game: 3.2

2017-2018 Valparaiso Men's Basketball Valparaiso Points-Rebounds-Assists (as of Feb 16, 2018) All games

			00	01	02	03	04	05	12
Opponent	Date	Score	HAZEN,PARK	BRADFORD,	WALKER,TEV	JOSEPH,MAX	EVELYN,BAK	GOLDER,MA	LINSSEN,MA
NORTH PARK	11-10-17	88-46 \	N 2-2-1	20-1-2	7-4-3	10-1-2	4-7-1	12-10-0	3-5-0
TRINITYCHRISTIAN	11-13-17	83-46 \	N 8-1-0	5-0-1	18-3-1	4-5-1	6-3-4	17-4-3	1-6-2
at SIUE	11/15/17	94-69 \	N 0-1-0	8-0-2	22-4-3	5-6-1	14-3-7	10-5-2	3-3-0
SELOUISIANA	11-19-17	83-50 N	N 0-3-1	8-2-1	7-2-1	2-4-2	14-2-4	8-1-1	1-0-1
SAMFORD	11-21-17	88-67 N	N 2-0-1	8-4-1	26-9-5	6-5-6	1-1-3	11-6-0	DNP
vs Kent State	11/24/17		N 4-2-0	0-0-1	17-4-1	4-3-2	13-1-6	15-3-1	12-7-0
vs UNCW	11/25/17	79-70 \	N 0-2-0	5-0-0	16-6-0	4-4-0	30-8-1	5-3-1	0-1-0
UTAHSTATE	11-28-17	72-65 N	N 0-4-1	1-0-1	25-9-0	6-6-1	10-2-4	5-1-2	3-2-0
at #21/21 Purdue	12/07/17	50-80	L 0-3-0	0-2-2	10-2-0	6-2-1	3-5-1	0-0-0	2-0-0
at Ball State	12/9/17	70-71	L 0-2-0	3-1-2	DNP	8-11-3	14-5-6	8-7-1	0-0-1
at Northwestern	12/14/17		L 0-0-0	9-4-3	DNP	2-2-0	2-1-2	10-6-1	0-5-0
at Santa Clara	12/18/17	76-68 N	N 3-4-0	8-0-1	DNP	8-2-4	11-2-4	12-5-4	4-0-0
at UC Riverside	12/20/17	60-73	L 1-0-0	3-4-1	DNP	15-3-3	13-2-3	5-6-0	4-3-0
at Indiana State	12-28-17	64-73	L 0-0-0	3-2-1	19-5-1	13-7-1	19-1-1	0-0-0	2-5-2
MISSOURISTATE	12-31-17	50-67	L 0-0-0	2-2-1	11-4-0	13-5-2	0-2-1	2-3-0	3-2-0
at Bradley	01-03-18	, , , ,	L 0-0-0	8-2-3	25-7-2	4-5-1	9-1-0	11-3-3	3-1-0
SOUTHERNILLINOIS	01-06-18		N 0-0-0	8-5-6	3-8-2	17-7-4	14-1-4	13-4-4	0-0-0
DRAKE	01-10-18		N 0-0-0	2-2-7	26-6-3	16-4-8	9-4-3	2-4-1	0-1-0
at UNI	01/13/18		L DNP	8-1-9	6-3-2	10-5-0	19-2-1	18-6-1	2-2-0
at Missouri State	01/17/18	0, 0,	L DNP	5-3-3	10-5-1	9-7-0	9-5-2	12-5-1	DNP
LOYOLACHICAGO	01-21-18		L DNP	3-1-1	14-4-1	2-1-0	19-0-2	0-4-0	DNP
EVANSVILLE	01-24-18	65-75	L DNP	0-1-1	14-6-2	7-6-2	17-4-4	4-6-2	0-0-0
at Illinois State	01/27/18		L DNP	2-0-0	16-5-0	6-3-3	20-3-4	4-4-0	DNP
INDIANASTATE	01-31-18		w DNP	9-2-0	14-3-2	2-3-2	20-2-2	9-5-0	2-1-0
at Southern Illinois	2/3/18	59-65	L DNP	DNP	16-5-2	4-0-0	13-9-3	13-6-5	0-0-0
at Evansville	2/7/18	59-63	L DNP	5-0-2	2-1-1	5-5-0	15-4-4	15-1-1	0-0-0
ILLINOISSTATE	02-11-18		N 0-0-0	2-0-2	14-6-5	12-5-5	22-1-3	16-4-1	DNP
at Loyola Chicago	02/14/18	71-80	L DNP	0-1-1	18-3-5	6-2-2	11-4-3	12-2-0	DNP
			14	21	23	33			
	- .	_							

				17	21	23	33
Opponent	Date	Score		SOROLLA,JA	SMITS,DERR	MCMILLAN,M	KISER,JOHN
NORTH PARK	11-10-17	88-46	W	DNP	14-5-0	8-7-1	8-4-2
TRINITYCHRISTIAN	11-13-17	83-46	W	DNP	10-8-0	5-3-2	9-9-0
at SIUE	11/15/17	94-69	W	8-1-0	7-4-2	3-0-1	7-1-2
SELOUISIANA	11-19-17	83-50	W	2-2-0	12-6-3	5-0-0	6-3-2
SAMFORD	11-21-17	88-67	W	2-3-1	4-6-0	7-0-0	5-6-3
vs Kent State	11/24/17	77-67	W	0-0-0	5-3-1	2-2-0	0-0-0
vs UNCW	11/25/17	79-70	W	8-8-1	5-1-0	2-2-0	3-4-0
UTAHSTATE	11-28-17	72-65	W	16-8-0	2-2-0	0-2-0	2-4-0
at #21/21 Purdue	12/07/17	50-80	L	4-10-0	4-3-0	2-2-0	0-2-0
at Ball State	12/9/17	70-71	L	4-2-1	12-6-1	3-1-0	1-1-1
at Northwestern	12/14/17	50-84	L	4-2-0	3-2-0	2-0-0	2-6-0
at Santa Clara	12/18/17	76-68	W	4-4-0	6-2-4	0-2-1	6-6-2
at UC Riverside	12/20/17	60-73	L	6-4-1	7-7-2	6-2-0	0-4-0
at Indiana State	12-28-17	64-73	L	2-2-0	0-1-0	4-1-1	2-0-1
MISSOURISTATE	12-31-17	50-67	L	3-1-0	10-2-1	6-3-0	DNP
at Bradley	01-03-18	71-80	L	3-2-0	8-2-0	0-4-0	DNP
SOUTHERNILLINOIS	01-06-18	83-72	W	17-5-0	11-5-1	0-1-1	DNP
DRAKE	01-10-18	77-60	W	9-2-1	10-4-2	3-1-0	DNP
at UNI	01/13/18	76-81	L	9-3-0	2-3-1	2-1-0	DNP
at Missouri State	01/17/18	57-64	L		8-3-0	3-0-1	DNP
LOYOLACHICAGO	01-21-18	54-70	L	0-2-0	14-6-1	2-0-1	0-6-0
EVANSVILLE	01-24-18	65-75	L	2-3-0	9-2-1	12-2-0	0-2-1
at Illinois State	01/27/18	65-76	L	0-1-0	17-5-0	0-0-1	0-7-1
INDIANASTATE	01-31-18	69-63	W	1-5-1	7-6-0	0-0-0	5-3-0
at Southern Illinois	2/3/18	59-65	L	6-4-0	7-0-1	0-0-1	0-0-1
at Evansville	2/7/18	59-63	L	4-4-0	0-1-1	5-2-0	8-6-0
ILLINOISSTATE	02-11-18	74-58	W	0-1-0	5-2-0	0-0-0	3-9-2
at Loyola Chicago	02/14/18	71-80	L	12-5-0	2-3-1	7-2-0	3-8-2

2017-2018 Valparaiso Men's Basketball Valparaiso Game-by-Game Highs (as of Feb 16, 2018) All games

Opponent	Date	Score	Points	Rebounds	Assists	Steals	Blocked shots
NORTH PARK	11-10-17	88-46	20-Bradford, Micah	10-Golder, Markus	3-Walker, Tevonn	2-Golder, Markus	1-McMillan, Mileek Kiser, John Linssen, Marten
TRINITYCHRISTIAN	11-13-17	83-46	18-Walker, Tevonn	9-Kiser, John	4-Evelyn, Bakari	4-Walker, Tevonn	3-Golder, Markus
at SIUE	11/15/17	94-69	·	6-Joseph, Max	7-Evelyn, Bakari	4-Walker, Tevonn	1-Golder, Markus McMillan, Mileek
SELOUISIANA	11-19-17	83-50	18-Burton, Joe	6-Smits, Derrik	4-Evelyn, Bakari	2-Evelyn, Bakari Walker, Tevonn	1-Evelyn, Bakari Sorolla, Jaume
SAMFORD	11-21-17	88-67	26-Walker, Tevonn	9-Walker, Tevonn	6-Joseph, Max	3-Walker, Tevonn	1-Burton, Joe McMillan, Mileek Golder, Markus Sorolla, Jaume
vs Kent State	11/24/17	77-67	17-Walker, Tevonn	7-Linssen, Marten	6-Evelyn, Bakari	2-Linssen, Marten Evelyn, Bakari	2-Burton, Joe
vs UNCW	11/25/17	79-70	30-Evelyn, Bakari	8-Sorolla, Jaume Evelyn, Bakari	1-Evelyn, Bakari Golder, Markus Sorolla, Jaume	2-Joseph, Max	2-Sorolla, Jaume
UTAHSTATE	11-28-17	72-65		9-Walker, Tevonn	4-Evelyn, Bakari	2-Walker, Tevonn	2-Sorolla, Jaume
at #21/21 Purdue	12/07/17	50-80	19-Burton, Joe	10-Sorolla, Jaume	2-Bradford, Micah	2-Walker, Tevonn	2-Smits, Derrik
at Ball State	12/9/17	70-71	17-Burton, Joe	11-Joseph, Max	6-Evelyn, Bakari	2-Evelyn, Bakari Joseph, Max	2-Burton, Joe
at Northwestern	12/14/17	50-84	16-Burton, Joe	6-Kiser, John Golder, Markus	3-Bradford, Micah	1-Evelyn, Bakari Linssen, Marten Bradford, Micah Golder, Markus	1-Linssen, Marten Smits, Derrik Burton, Joe Sorolla, Jaume
at Santa Clara	12/18/17	76-68	14-Burton, Joe	6-Kiser, John	4-Joseph, Max Evelyn, Bakari Golder, Markus Smits, Derrik	4-Joseph, Max	1-Sorolla, Jaume Kiser, John Golder, Markus
at UC Riverside	12/20/17	60-73	15-Joseph, Max	7-Smits, Derrik	3-Joseph, Max Evelyn, Bakari	3-Evelyn, Bakari Golder, Markus Joseph, Max	1-Bradford, Micah
at Indiana State	12-28-17	64-73	19-Evelyn, Bakari Walker, Tevonn	7-Joseph, Max	2-Linssen, Marten	2-Joseph, Max Golder, Markus	None
MISSOURISTATE	12-31-17	50-67	13-Joseph, Max	5-Joseph, Max	2-Joseph, Max	2-Joseph, Max Walker, Tevonn	1-Evelyn, Bakari Sorolla, Jaume
at Bradley	01-03-18	71-80	25-Walker, Tevonn	7-Walker, Tevonn	3-Golder, Markus Bradford, Micah	2-Bradford, Micah Walker, Tevonn	1-Linssen, Marten Golder, Markus
SOUTHERNILLINOIS	01-06-18	83-72	17-Sorolla, Jaume Joseph, Max	8-Walker, Tevonn	6-Bradford, Micah	2-Golder, Markus Walker, Tevonn	2-Smits, Derrik
DRAKE	01-10-18	77-60	26-Walker, Tevonn	6-Walker, Tevonn	8-Joseph, Max	3-McMillan, Mileek	1-Evelyn, Bakari Sorolla, Jaume
at UNI	01/13/18	76-81	19-Evelyn, Bakari	6-Golder, Markus	9-Bradford, Micah	5-Walker, Tevonn	1-Golder, Markus Sorolla, Jaume Linssen, Marten
at Missouri State	01/17/18	57-64	12-Golder, Markus	7-Joseph, Max	3-Bradford, Micah	3-Joseph, Max Evelyn, Bakari Golder, Markus	1-Joseph, Max Smits, Derrik Sorolla, Jaume Bradford, Micah
LOYOLACHICAGO	01-21-18	54-70	19-Evelyn, Bakari	6-Smits, Derrik Kiser, John	2-Evelyn, Bakari	3-Evelyn, Bakari	2-Golder, Markus Smits, Derrik
EVANSVILLE	01-24-18	65-75	17-Evelyn, Bakari	6-Golder, Markus Joseph, Max	4-Evelyn, Bakari	2-Evelyn, Bakari Walker, Tevonn	3-Sorolla, Jaume

2017-2018 Valparaiso Men's Basketball Valparaiso Game-by-Game Highs (as of Feb 16, 2018) All games

Opponent	Date	Score	Points	Rebounds	Assists	Steals	Blocked shots
				Walker, Tevonn			
at Illinois State	01/27/18	65-76	20-Evelyn, Bakari	7-Kiser, John	4-Evelyn, Bakari	4-Evelyn, Bakari	1-Joseph, Max
INDIANASTATE	01-31-18	69-63	20-Evelyn, Bakari	6-Smits, Derrik	2-Evelyn, Bakari Walker, Tevonn Joseph, Max	4-Walker, Tevonn Joseph, Max	3-Smits, Derrik
at Southern Illinois	2/3/18	59-65	16-Walker, Tevonn	9-Evelyn, Bakari	5-Golder, Markus	2-Joseph, Max	1-Smits, Derrik Sorolla, Jaume
at Evansville	2/7/18	59-63	15-Evelyn, Bakari Golder, Markus	6-Kiser, John	4-Evelyn, Bakari	3-Sorolla, Jaume	4-Sorolla, Jaume
ILLINOISSTATE	02-11-18	74-58	22-Evelyn, Bakari	9-Kiser, John	5-Joseph, Max Walker, Tevonn	3-Joseph, Max Walker, Tevonn	2-Kiser, John
at Loyola Chicago	02/14/18	71-80	18-Walker, Tevonn	8-Kiser, John	5-Walker, Tevonn	1-Walker, Tevonn Evelyn, Bakari Joseph, Max	3-Sorolla, Jaume

Individual Career History

Bradford, Micah																			
		1	Total	1	3-Point	1	F-Throws	,		Rebo	unds	1						- 1	Scoring
Season	gp-gs	min/avg	fg-fga	pct	fg-fga	pct	ft-fta	pct	off	def	tot	avg	pf	fo	ast	to	blk	stl	pts avg
2016-17	33-11	461/14.0	46-149	.309	25-85	.294	14-25	.560	5	42	47	1.4	48	0	26	38	0	12	131 4.0
2017-18	27-0	439/16.3	47-144	.326	21-82	.256	20-45	.444	4	36	40	1.5	53	1	55	31	2	17	135 5.0
TOTAL	60-11	900/15.0	93-293	.317	46-167	.275	34-70	.486	9	78	87	1.5	101	1	81	69	2	29	266 4.4
							Evelyn, B	Bakari											
			Total		3-Point		F-Throws	s		Rebo	unds							- 1	Scoring
Season	gp-gs	min/avg	fg-fga	pct	fg-fga	pct	ft-fta	pct	off	def	tot	avg	pf	fo	ast	to	blk	stl	pts avg
2015-16*	18-0	88/4.9	7-23	.304	2-15	.133		1.000	2	7	9	0.5	14	0	4	8	0	0	24 1.3
2017-18 TOTAL	28-28 28-28	861/30.8 861/30.8	122-271 122-271	.450 .450	48-128 48-128	.375 .375	59-75 59-75	.787 .787	8 8	77 77	85 85	3.0	60 60	0	83 83	80 80	3	40 40	351 12.5 351 12.5
All*	46-28	949/20.6	129-294	.439	50-143	.350	67-83	.807	10	84	94	2.0	74	0	87	88	3	40	375 8.2
'		•										1						1	
* Statistics from prior team/school Golder, Markus																			
							Golder, M	iarkus											
			Total		3-Point		F-Throws	s		Rebo	unds								Scoring
Season	gp-gs	min/avg	fg-fga	pct	fg-fga	pct	ft-fta	pct	off	def	tot	avg	pf	fo	ast	to	blk	stl	pts avg
2017-18	28-5	618/22.1	88-189	.466	26-66	.394	47-57	.825	24	90	114	4.1	68	3	35	44	14	25	249 8.9
TOTAL	28-5	618/22.1	88-189	.466	26-66	.394	47-57	.825	24	90	114	4.1	68	3	35	44	14	25	249 8.9
Hazen, Parker																			
			Total		3-Point		F-Throws	s		Rebo	unds								Scoring
Season	gp-gs	min/avg	fg-fga	pct	fg-fga	pct	ft-fta	pct	off	def	tot	avg	pf	fo	ast	to	blk	stl	pts avg
2017-18	19-11	172/9.1	6-20 6-20	.300 .300	0-6	.000	8-14 8-14	.571 .571	8 8	16 16	24 24	1.3 1.3	21 21	0	4	17 17	1 1	1	20 1.1 20 1.1
TOTAL	19-11	172/9.1	0-20	.300	0-6	.0001		Į.	0	10		1.3	21	U	4	17	ı	1	20 1.1
							Joseph,	Max											
			Total		3-Point		F-Throws	s		Rebo	unds								Scoring
Season	gp-gs	min/avg	fg-fga	pct	fg-fga	pct	ft-fta	pct	off	def	tot	avg	pf	fo	ast	to	blk	stl	pts avg
2014-15	28-0	306/10.9	16-37	.432	4-12	.333	15-28	.536	9	19	28	1.0	31	1	31	27	3	8	51 1.8
2015-16	24-1	178/7.4	9-34	.265 .414	2-14	.143	15-23	.652 .719	8 28	15 65	23 93	1.0 2.9	18 77	0	18 57	11	10	12 27	35 1.5 182 5.7
2016-17 2017-18	32-3 28-17	705/22.0 728/26.0	60-145 74-153	.414	21-63 17-45	.333	41-57 41-68	.603	20 27	92	93 119	4.3	63	2	56	32 43	10 2	44	182 5.7 206 7.4
TOTAL		1917/17.1	159-369		44-134	.328	112-176				263		189		162		15	91	474 4.2
							Kiser, J	ohn											
		1	Total	1	3-Point		F-Throws			Rebo	unds	I						1	Scoring
Season	gp-gs	min/avg	fg-fga	pct	fg-fga	pct	ft-fta	pct	off	def	tot	avg	pf	fo	ast	to	blk	stl	pts avg
2016-17	25-1	245/9.8	18-32	.563	1-9	.111	8-10	.800	17	36	53	2.1	27	0	16	6	6	4	45 1.8
2017-18	22-3	430/19.5	19-47	.404	9-26	.346	23-31	.742	26	65	91	4.1	36	0	20	12	5	12	70 3.2
TOTAL	47-4	675/14.4	37-79	.468	10-35	.286	31-41	.756	43	101	144	3.1	63	0	36	18	11	16	115 2.4
							Linssen, N	Marter	1										
			Total		3-Point		F-Throws	s		Rebo	unds								Scoring
Season	gp-gs	min/avg	fg-fga	pct	fg-fga	pct	ft-fta	pct	off	def	tot	avg	pf	fo	ast	to	blk	stl	pts avg
2017-18	22-0	163/7.4	13-30	.433	0-0	.000	19-33	.576	15	29	44	2.0	39	2	6	15	7	12	45 2.0
TOTAL	22-0	163/7.4	13-30	.433	0-0	.000	19-33	.576	15	29	44	2.0	39	2	6	15	7	12	45 2.0
							McMillan,	Mileel	k										
		1	Total		3-Point		F-Throws	s		Rebo	unds								Scoring
Season	gp-gs	min/avg	fg-fga	pct	fg-fga	pct	ft-fta	pct	off	def	tot	avg	pf	fo	ast	to	blk	stl	pts avg
2017-18	28-14	303/10.8	32-79	.405	13-37	.351	12-16	.750	7	33	40	1.4	56	2	11	32	5	5	89 3.2
TOTAL	28-14	303/10.8	32-79	.405	13-37	.351	12-16	.750	7	33	40	1.4	56	2	11	32	5	5	89 3.2

Individual Career History

					Smits, Derrik														
		1	Total		3-Point	- 1	F-Throw	s	Rebounds									1	Scoring
Season	gp-gs	min/avg	fg-fga	pct	fg-fga	pct	ft-fta	pct	off	def	tot	avg	pf	fo	ast	to	blk	stl	pts avg
2016-17	33-15	424/12.8	48-100	.480	0-3	.000	16-38	.421	24	47	71	2.2	75	2	25	36	17	4	112 3.4
2017-18	28-14	494/17.6	77-134	.575	0-0	.000	47-74	.635	40	60	100	3.6	65	1	23	58	18	6	201 7.2
TOTAL	61-29	918/15.0	125-234	.534	0-3	.000	63-112	.563	64	107	171	2.8	140	3	48	94	35	10	313 5.1
Corollo Journo																			
Sorolla, Jaume																			
			Total		3-Point		F-Throw	s		Rebo	unds								Scoring
Season	gp-gs	min/avg	fg-fga	pct	fg-fga	pct	ft-fta	pct	off	def	tot	avg	pf	fo	ast	to	blk	stl	pts avg
2016-17	32-9	611/19.1	65-136	.478	0-1	.000	35-50	.700	51	89	140	4.4	63	1	21	26	30	5	165 5.2
2017-18	26-14	420/16.2	49-89	.551	0-1	.000	29-38	.763	39	49	88	3.4	58	1	6	21	25	9	127 4.9
TOTAL	58-23	1031/17.8	114-225	.507	0-2	.000	64-88	.727	90	138	228	3.9	121	2	27	47	55	14	292 5.0
							M/- II T												
							Walker, T	evonn											
		1	Total		3-Point		F-Throw	s		Rebo	unds								Scoring
Season	gp-gs	min/avg	fg-fga	pct	fg-fga	pct	ft-fta	pct	off	def	tot	avg	pf	fo	ast	to	blk	stl	pts avg
2014-15	34-33	920/27.1	119-268	.444	27-79	.342	84-117	.718	37	78	115	3.4	62	0	57	52	3	37	349 10.3
2015-16	31-26	698/22.5	97-245	.396	28-92	.304	52-80	.650	28	76	104	3.4	75	2	50	41	3	24	274 8.8
2016-17	31-31	889/28.7	120-282	.426	29-100	.290	100-125	.800	45	130	175	5.6	91	2	40	41	1	41	369 11.9
2017-18	24-24	721/30.0	116-298	.389	34-124	.274	90-120	.750	27	87	114	4.8	57	1	43	43	1	45	356 14.8
TOTAL	120-114	3228/26.9	452-1093	.414	118-395	.299	326-442	.738	137	371	508	4.2	285	5	190	177	8	147	1348 11.2