

Contact: AARON LEAVITT Aaron.Leavitt@valpo.edu **Office:** 219.464.6953 **Cell:** 219.476.6680 www.valpoathletics.com Valpo Sports Media Relations Athletics-Recreation Center 1009 Union Street Valparaiso IN 46383

2017-18 Schedule and Results

| Date | Opponent T | 'ime/Result |
|----------|-------------------------------|-----------------|
| Nov. 2 | Robert Morris [exhibition] | W 117-69 |
| Nov. 4 | at Chicago State [exhibition] | W 77-42 |
| Nov. 10 | North Park | W 88-46 |
| Nov. 13 | Trinity Christian | W 83-46 |
| Nov. 15 | at SIUE | W 94-69 |
| Nov. 19 | Southeastern Louisiana ! | W 83-50 |
| Nov. 21 | Samford ! | W 88-67 |
| Nov. 24 | vs. Kent State ! | W 77-67 |
| Nov. 25 | vs. UNCW ! | W 79-70 |
| Nov. 28 | Utah State # | W 72-65 |
| Dec. 7 | at #21/21 Purdue | L 80-50 |
| Dec. 9 | at Ball State | L 71-70 |
| Dec. 14 | at Northwestern \$ | L 84-50 |
| Dec. 18 | at Santa Clara | W 76-68 |
| Dec. 20 | at UC Riverside | L 73-60 |
| Dec. 28 | at Indiana State * | L 73-64 |
| Dec. 31 | Missouri State * | L 67-50 |
| Jan. 3 | at Bradley * | L 80-71 |
| Jan. 6 | Southern Illinois * | W 83-72 |
| Jan. 10 | Drake * | W 77-60 |
| Jan. 13 | at UNI * | L 81-76 |
| Jan. 17 | at Missouri State * | L 64-57 |
| Jan. 21 | Loyola * | L 70-54 |
| Jan. 24 | Evansville * | L 75-65 |
| Jan. 27 | at Illinois State * | L 76-65 |
| Jan. 31 | Indiana State * | W 69-63 |
| Feb. 3 | at Southern Illinois * | L 65-59 |
| Feb. 7 | at Evansville * | 7 p.m. |
| Feb. 11 | Illinois State * | 3 p.m. |
| Feb. 14 | at Loyola * | 7 p.m. |
| Feb. 17 | Bradley * | 8 p.m. |
| Feb. 20 | UNI * | 8 p.m. |
| Feb. 24 | at Drake * | TBD |
| Mar. 1-4 | State Farm MVC Tournament (S | St. Louis, Mo.) |

All times Central. Home games in bold and played at Athletics-Recreation Center. !– Savannah Invitational (Campus sites/Savannah, Ga.) # - Mountain West/Missouri Valley Challenge

- \$ Game played at Allstate Arena (Rosemont, Ill.)
- * indicates Missouri Valley Conference game



@ValpoBasketball

Valparaiso (12-13, 3-9 MVC) Game #26 - Wednesday, February 7 - 7 p.m. at Evansville (15-10, 5-7 MVC) Ford Center (10,000) - Evansville, Ind.

Next Up in Crusader Basketball: The Valparaiso University men's basketball team faces another hostile road environment on Wednesday night, as the Crusaders play at in-state foe Evansville. Valpo is looking to snap a 20-game losing streak at Evansville which dates back to 1969.

Last Time Out: In a back-and-forth battle Saturday night at Southern Illinois, Valpo led by three points with 2:21 to play, but the Salukis scored the game's final nine points as the Crusaders fell by a 65-59 final. Tevonn Walker paced three Crusaders in double figures with 16 points, while Bakari Evelyn grabbed a career-high nine rebounds and Markus Golder handed out a career-best five assists.

Following the Crusaders: Video - The Valley on ESPN3

Radio – WVUR (95.1 FM, Valparaiso) - Todd Ickow (PxP) and Aaron Leavitt (Analyst)

Links for the live coverage will be available at ValpoAthletics.com.

Head Coach Matt Lottich: Matt Lottich (36-22) continued the Valparaiso University men's basketball program's run of success in his first season as head coach of the Crusaders, and is poised to keep the program at a high level as he enters his second season in charge in 2017-2018. In his first season at the helm, Lottich guided Valpo to its fifth Horizon League regular season championship in the last six years as he led the Crusaders to 24 wins and an at-large berth into the NIT.

Series Notes: Two programs with a long history, Valpo and Evansville will meet on the hardwood for the 85th time on Wednesday - making the Purple Aces the Crusaders' third-most common opponent of all time. Evansville holds a 67-17 advantage in the series, including a 75-65 win in the two teams' first meeting in MVC action at the ARC on Jan. 24. Bakari Evelyn paced Valpo in that contest with 17 points. The Crusaders are looking for their first win in Evansville since Gene Bartow led the 1968-69 Valpo squad to a 101-95 road victory over the Purple Aces.



Valpo Men's Basketball

#ValpoInTheValley #GoValpo



Contact: AARON LEAVITT Aaron.Leavitt@valpo.edu **Office:** 219.464.6953 **Cell:** 219.476.6680 www.valpoathletics.com

Valpo Sports Media Relations Athletics-Recreation Center 1009 Union Street Valparaiso IN 46383

@ValpoBasketball...

...and @ValleyHoops

- Valpo was selected to finish in sixth place in the MVC preseason poll, finishing just 12 points behind Southern Illinois for fifth place.

- Valpo has not finished worse in the final standings than its preseason projection in the last seven years.

- Senior Tevonn Walker represented the Crusaders among the preseason All-Conference honorees, earning Second Team accolades.

...looking back at last year

- The Crusaders are coming off of their third consecutive Horizon League regular season title and their fifth in the last six years, posting a 14-4 mark within league play and a 24-9 record overall.

The regular season was highlighted by a win over #21 Rhode Island at the ARC - the program's first win over a ranked opponent since 1998 - and wins in Las Vegas over Alabama and BYU to earn the MGM Grand Main Event title.
Valpo earned an at-large bid into the Postseason NIT for the second time in program history, falling at Illinois in a first-round matchup. The NIT berth extended the Crusaders' string of postseason appearances to seven straight seasons.
Alec Peters was named an NABC Third Team All-American and an AP

Honorable Mention All-American and claimed the Horizon League Player of the Year award.

- Peters closed out his career as the Crusaders' all-time leading scorer and rebounder.

- Shane Hammink was a Second Team All-League selection, while Tevonn Walker was named to the league's All-Defensive Team.

...notes from Southern Illinois

- Valpo led 31-25 at the half and held as much as an eight-point advantage early in the second half.

- Tevonn Walker made a pair of free throws with 2:05 to play to give Valpo a 59-56 lead, but the Salukis would score the game's final nine points, going ahead for good on an Armon Fletcher 3-pointer with 44 seconds remaining.

- Walker paced Valpo with 16 points, while Bakari Evelyn and Markus Golder scored 13 points apiece. Evelyn added a career-best nine rebounds, while Golder set a new career high with five assists.

- Both Valpo and SIU shot 49% (24-of-49) from the field for the game, but the Crusaders couldn't overcome the difference at the free throw line, as SIU went 14-of-24 from the charity stripe, while Valpo made just 11 trips and was just 5-for-11.

- Valpo was also undone by 17 turnovers – 14 of which were committed in the first half. Despite turning the ball over six more times than SIU, the Crusaders actually held a 13-11 advantage in points off turnovers.

...notes from Indiana State

- A tight game throughout, the contest saw neither team gain more than a three-point advantage for a stretch of nearly 12 minutes in the second half. - The Sycamores led 54-51 with 5:14 to play, but Valpo answered with eight straight points over a two-minute span as part of a larger 12-2 run which gave the Crusaders control.

- Valpo scored on six out of eight possessions during the run, highlighted by a key 3-pointer from Markus Golder with 4:38 remaining which gave the Crusaders the lead for good.

- Evelyn paced the Crusaders with 20 points – his fourth straight game leading Valpo in the scoring column and his second consecutive 20-point effort. - Valpo forced 22 Indiana State turnovers, 13 of which were Crusader steals to match their season best against a D-I opponent. Joseph and Walker each tallied four steals apiece to lead the way.

...looking ahead

- Valpo returns home to the ARC for a nationally-televised game against Illinois State this Sunday.

- The Crusaders then make the short trip to the north side of Chicago to take on Loyola next Wednesday.

... on the road

- The Crusaders sit at 2-10 in true road games this year following their loss at Southern Illinois last Saturday.

- Valpo had finished above .500 in true road games in four of the last five seasons, including a 7-6 mark in such games last year.

- Prior to this stretch, the Crusaders had not finished above .500 on the road in the previous 10 years.

@UEAthletics_MBB

- Evansville enters Wednesday's game at 15-10 overall and sits at 5-7 in MVC action.

- The Purple Aces had won three in a row prior to losing last time out at Illinois State.

- Ryan Taylor shared MVC Player of the Week honors last week and leads Evansville, averaging a conference-best 21.1 ppg.

Strength of The Valley

- This season's iteration of the Missouri Valley Conference has proven to be the Crusaders' most challenging conference slate in recent history.

- The MVC is currently ranked eighth in conference RPI and ninth in KenPom this season.

- Each of the other nine MVC programs is ranked 162nd or better in RPI and 165th or better in KenPom.

- Last year, six of Valpo's nine league opponents ranked lower than the lowest MVC opponent this season in both RPI and KenPom.

Thievery

- One area where this year's Crusader squad has excelled is in the steals category, as Valpo is averaging an MVC-best 7.9 steals/game - a mark which ranks 24th nationally.

- The Crusaders are on pace for their highest steals/game average for a single season since the 2002-03 squad recorded 8.8 steals/game.

- Leading the way in the steals department is Tevonn Walker, who ranks second in the Valley with 2.0 steals/game and is on pace to crack Valpo's single-season chart in the category.

- Walker has 41 total steals this year, while Max Joseph has 39 and Bakari Evelyn 36 - the Crusaders have not had three players tally 40+ steals in a season since the aforementioned 2002-03 campaign (Ali Berdiel-57; Stalin Ortiz-56; Greg Tonagel-41).

On the Brink

- While the Crusaders are still looking for their first road win in MVC play, they have been highly competitive in most of their road contests.

- Valpo held a six-point halftime lead at SIU last time out and led by as many as eight points in the second half.



Contact: AARON LEAVITT Aaron.Leavitt@valpo.edu **Office:** 219.464.6953 **Cell:** 219.476.6680 www.valpoathletics.com Valpo Sports Media Relations Athletics-Recreation Center 1009 Union Street Valparaiso IN 46383

MVC Standings (As of February 5) MVC Overall W-L Team Pct W-L Pct. Loyola 9-3 .750 19-5 .792 Southern Illinois 8-4 .667 16-9 .640 7-5 Bradley .583 17-8 .680 .542 **Illinois State** 7-5 .583 13-11 7-5 .583 .520 Drake 13-12 Indiana State 6-6 .500 11-13 .458 15-10 Evansville 5-7 .417 .600 Missouri State 5-7 .417 15-10 .600 Valparaiso .250 .480 3-9 12-13 .458 UNI 3-9 .250 11-13

MVC Schedule

Tuesday, February 6 *Missouri State at Indiana State, 6 p.m.

Wednesday, February 7

*Bradley at UNI, 7 p.m. *Drake at Loyola, 7 p.m. *Valparaiso at Evansville, 7 p.m.

Saturday, February 10

*Loyola at Indiana State, 1 p.m. *Evansville at Missouri State, 2 p.m. *UNI at Drake, 3 p.m.

Sunday, February 11 *Illinois State at Valparaiso, 3 p.m. *Bradley at Southern Illinois, 3 p.m.

Tuesday, February 13 *Evansville at UNI, 7 p.m.

Wednesday, February 14 *Indiana State at Drake, 7 p.m. *Illinois State at Bradley, 7 p.m. *Missouri State at Southern Illinois, 7 p.m. *Valparaiso at Loyola, 7 p.m.

Saturday, February 17 *Southern Illinois at Indiana State, 1 p.m. *UNI at Illinois State, 5 p.m. *Bradley at Valparaiso, 8 p.m.

Sunday, February 18 *Loyola at Evansville, 3 p.m. *Drake at Missouri State, 3 p.m. - The Crusaders have now been tied or led at hafftime in four of their six MVC road games this season.

- Overall within MVC play, home teams have won at a 70% clip - the second-highest percentage of home victories within conference play, trailing only the Ivy League.

Moving Up the Charts

Tevonn Walker moved into Valpo's career top-20 in scoring in early January.
Walker surpassed Chuck Kriston (1960-63) for 17th position in the win over Indiana State last Wednesday and now has scored 1,314 career points.
Next up for Walker is Milo Stovall (1998-2002) in 16th position, who finished his career with 1,345 career points.

- Walker also moved into Valpo's career top-10 in steals versus Indiana State as well, passing Raitis Grafs - he owns 143 career steals, just two shy of Howard Little for ninth position.

Defending the 3-Point Line

- Valpo has been strong in defending the 3-point line this season, as its opponents have connected at just a 30.5% clip from distance - a mark which ranks 12th nationally.

- Eight times this year, Crusader opponents have shot 25% or worse from 3-point range, including each of Valpo's last three outings.

- Valpo has held its opponents to six or fewer 3-pointers in each of the last eight games.

We Are Young

- The Crusaders feature nine underclassmen on their roster.
- The active squad boasts two seniors, six sophomores and three freshmen.

- Valpo ranks 253rd nationally in Ken Pomeroy's experience metric, which weights the experience of each player based on minutes played - the Crusaders' ranking is the lowest in The Valley.

Valpo in the Valley

- A new era begins this year for Valpo men's basketball and the athletics department and University as a whole, as the 2017-18 year is Valpo's first as a member of the Missouri Valley Conference.

- The Valley is renowned for its men's basketball success on the national stage. Since the year 2000, The Valley has earned 33 bids to the NCAA Tournament – 18 automatic bids and 15 at-large berths – and has posted 27 tournament victories. - Since 2010, 12 MVC programs in the NCAA Tournament have combined for 16 victories.

- The Crusaders are looking to carry over the success they've had in the past two-plus decades into The Valley.

Over its last 13 years as a member of the Mid-Continent Conference (1994-2007), Valpo claimed nine regular season and eight tournament championships.
Then, in a decade as a Horizon League member (2007-2017), the Crusaders won five regular season and two tournament titles.

Media Relations Information

Requests to cover home men's basketball games should be made through Aaron Leavitt, Assistant Director of Athletics for Media Relations, by contacting 219.464.6953 or Aaron.Leavitt@valpo.edu . Credentials and media seating are available at the ARC for working media only. Updated statistics and notes from both schools will be available in the media room.

During the week, all player and coach interview requests should be directed to Aaron Leavitt. Media planning to attend practice should call ahead to confirm practice time. Game-day interviews prior to the contest are not permitted. Coach Lottich and requested players will be available following the game in the media room.



Valparaiso University Men's Basketball

Contact: AARON LEAVITT Aaron.Leavitt@valpo.edu Office: 219.464.6953 Cell: 219.476.6680 www.valpoathletics.com Valpo Sports Media Relations Athletics-Recreation Center 1009 Union Street Valparaiso IN 46383

Non-Conference Success

- The Crusaders ended non-conference play with nine wins, missing out on double-figure victories in non-conference action for just the second time in the last six years.

- Valpo owns a 60-23 (.723) record in pre-league action over the last six years.

Third-Best Start

- The loss to Purdue capped the Crusaders' open to the 2017-18 season as the third best in program history.

Valpo ended up 8-0 to start this season - the only two starts in program history better than 8-0 both came from teams which boast renowned monikers.
The World's Tallest Team (1944-45) won 11 straight contests to open that season en route to a 21-3 record.

- The best start all-time by a Crusader squad came from the Victory Five (1923-24), which won its first 22 games of the year and finished the season 24-4.

Perfect Month

- With its win over Utah State, Valpo secured a perfect record in the month of November, finishing the month 8-0.

- It marked just the second perfect month for the Crusaders over the last 70 years (minimum three games played).

- The only other month where Valpo posted an undefeated mark came in February of 1998, as the Crusaders went 7-0 - a streak which eventually extended to a total of 13 straight wins as Valpo advanced to the Sweet 16.

Winning Big

The first five of the Crusaders' wins this season all came by at least 20 points, the first time in program history that Valpo has won five straight by 20+ points.
The Crusaders' first four wins of the year all came by at least 25 points, the first fourgame winning streak in program history where all four wins came by 25+ points.
The 25-point win at SIUE marked Valpo's largest known margin of victory in a road opener (dating back to the mid-1940s when sites are denoted within the all-time results).

Developing Pros

- Valpo has had an entire team's worth of talent from the past five years go on to professional basketball careers.

- Most notably, Alec Peters was selected by the Phoenix Suns with the 54th pick in the 2017 NBA Draft and is currently on a two-way contract with Phoenix and the Northern Arizona Suns of the G-League.

Peters is currently averaging 18.3 points and 8.1 rebounds per game for the NAZ Suns and has appeared in seven games, scoring 14 points, for the Phoenix Suns.
E. Victor Nickerson (2016) has also seen time in the G-League with the Fort Wayne Mad Ants.

- Ryan Broekhoff (2013) highlights the Crusaders' international pros who have graduated in the last five years, as he currently stars for Lokomotiv in Russia's VTB United League and the EuroCup.

- Shane Hammink (2017) is playing for Bilbao Basket of Liga ACB in Spain - the top division - while Jubril Adekoya (2017), Vashil Fernandez (2016) and Kevin Van Wijk (2013) are all playing for CB Peñas Huesca of LEB Oro - Spain's second division.

- Lavonte Dority (2014) is playing for Den Helder Suns in the top division in the Netherlands, while Jordan Coleman (2014) has played for Omnia Basket in Italy's second division.

The International Flavor

- This year's squad continues the international pipeline that Valpo has cultivated over the past two decades.

- The Crusaders boast four international players on this year's roster from three different countries.

- Represented are Canada (Joseph and Walker), Spain (Sorolla) and Germany (Linssen).

- Over the past 21 years, the Crusaders have welcomed 33 international players from 19 different countries.

Crusaders Sign Javon Freeman-Liberty

- One of the top prospects in the Class of 2018 in the state of Illinois, Javon Freeman-Liberty signed a National Letter of Intent during the early signing period and will join Valpo as a freshman for the 2018-19 season.

- Freeman-Liberty helped lead Whitney Young H.S. to the Illinois Class 4A state title last year as a junior, averaging 13.6 points, 5.2 rebounds and 2.1 assists per game.
- The 6'4" Chicago native is a consensus top-10 prospect in his class in Illinois and is ranked fifth overall in the state and 37th nationally among shooting guards by ESPN. He played his AAU basketball last summer for Meanstreets.

Tevonn Walker

- Walker paced the Crusaders last time out with 16 points at Southern Illinois.

- Walker registered 14 points and four steals in the win over Indiana State, moving into the Crusaders' top-10 in career steals.

- Walker matched his career high with 26 points (10-16 FG; 5-8 3PT) in the win over Drake, adding a team-high six rebounds as well.

- Walker moved into Valpo's top-20 in career scoring at Bradley, leading all players with 25 points and pacing the Crusaders with seven rebounds.

- Walker returned from a four-game absence due to illness at Indiana State, tying for team-high honors with 19 points.

- Walker narrowly missed a double-double, leading the Crusaders with 25 points and nine rebounds in the win over Utah State.

- Walker was named to the All-Tournament Team at the Savannah Invitational.

- Walker led Valpo with 17 points in the win over Kent State and followed with 16 points and six rebounds in the victory against UNCW.

- Walker set a new career high with 26 points in the win over Samford, adding nine rebounds, a career-best five assists and three steals.

- Walker scored 18 of his game-high 22 points in the first half in the win at SIUE while also picking up four steals.

- Walker tallied a game-high 18 points and four steals in the win over Trinity Christian, surpassing the 1,000-point milestone for his career with his first basket.

- Walker is the Crusaders' leading returning scorer, as he averaged 11.9 points and 5.6 rebounds last season as a junior.

- Walker was named to the Horizon League All-Defensive Team last year.

Walker scored in double figures 19 times in 2016-17, including five 20+ point games.
Walker declared for the 2017 NBA Draft on April 13 and later withdrew his name from consideration on May 3.

Max Joseph

- Joseph finished with 10 points and five rebounds at UNI.

- Joseph tallied 16 points (6-7 FG; 3-3 3PT), tied his career best for 3-pointers and set a new career high wtih eight assists in the win over Drake.

- Joseph set a new career best with 17 points, including a career-high three 3-pointers, and also grabbed seven rebounds and handed out four assists in the win over SIU.

Joseph led the Crusaders in scoring (13) and rebounding (five) against Missouri State.
Joseph scored 13 points in 32 minutes off the bench and pulled down a team-best seven rebounds at Indiana State.

- Joseph tied his career best with 15 points (5-9 FG) at UC Riverside.

- Joseph matched his career high with four steals to go with eight points and four assists in the win over Santa Clara.



Contact: AARON LEAVITT Aaron.Leavitt@valpo.edu **Office:** 219.464.6953 **Cell:** 219.476.6680 www.valpoathletics.com Valpo Sports Media Relations Athletics-Recreation Center 1009 Union Street Valparaiso IN 46383

- Joseph pulled down a career-best 11 rebounds and added eight points at Ball State. - Joseph finished with six points, five rebounds and a career-high six assists in the win over Samford.
- Joseph played in 32 games for the Crusaders last year as a junior, starting three times. - Joseph averaged 5.7 points and 2.9 rebounds per game while playing an average of 22 minutes per contest.

- Joseph recorded 1.1 steals/game within Horizon League play, good for 12th in the league.

Micah Bradford

- Bradford recorded nine points and a pair of steals in the win over Indiana State.
- Bradford set a new career best for the third straight game, finishing with a Valpo season-best nine assists at UNI to go with eight points.
- Bradford broke his then-career high with seven assists in the win over Drake.
- Bradford set a then-career high with six assists, matched his career high with five rebounds and scored eight points in the win over SIU.
- Bradford recorded eight points, three assists and a pair of steals at Bradley.
- Bradford tallied nine points, four rebounds and three assists without comitting a turnover at Northwestern.
- Bradford scored eight points apiece in three consecutive games against SIUE, Southeastern Louisiana and Samford.
- Bradford led all players and set a new career high with 20 points (8-12 FG) in the season-opening victory over North Park.
- Bradford appeared in all 33 games for the Crusaders as a freshman, averaging 4.0 points in 14 minutes per game.
- Bradford started 11 consecutive Horizon League contests for Valpo Jan. 12-Feb. 17, a stretch during which the Crusaders went 9-2.

John Kiser

- Kiser paced the Crusaders at Illinois State with seven rebounds.
- Kiser returned to action versus Loyola after missing six games due to injury, tying for team-high honors with six rebounds.
- Kiser scored six points and grabbed a team-best six rebounds in the win at Santa Clara.
- Kiser made his first start of the season at Northwestern.
- Kiser tallied five points and six rebounds in the win over Samford.
- Kiser narrowly missed a double-double against Trinity Christian, setting new career highs with nine points and nine rebounds.
- Kiser matched his then-career best in the season opener against North Park, scoring eight points off the bench while adding four rebounds.
- Kiser, a walk-on last year as a freshman, received a scholarship prior to this season.
- Kiser saw action in 25 games in his first season with the Crusaders.
- Kiser played an average of 9.8 minutes/game, a mark which increased to 15.4 minutes/game over the season's final 10 games.

Derrik Smits

- Smits set a new career best at Illinois State, going 7-of-13 from the field for 17 points.
- Smits tied his then-career high with 14 points (4-6 FG; 6-8 FT) versus Loyola.
- Smits reached double figures for the third time in a four-game stretch versus Drake, recording 10 points and four rebounds in the victory.
- Smits finished with 11 points and five rebounds in the win over SIU.
- Smits tallied 10 points in 19 minutes off the bench versus Missouri State.
- Smits led all players with seven rebounds and scored seven points at UC Riverside.
- Smits set a new career best with six made free throws and finished with 12 points and six rebounds at Ball State.
- Smits went 6-for-6 from the floor, setting a new career high with six made field goals, and finished with 12 points and six rebounds versus SE LA.
- Smits was a perfect 5-of-5 from the field for 10 points and set a new career high with eight rebounds in the win over Trinity Christian.
- Smits set a new career best in the win over North Park in the season opener with 14 points.
 Smits appeared in all 33 games for the Crusaders during his first season of action, starting 15 consecutive games Dec. 28-Feb. 17.
- Smits averaged 3.4 points and 2.2 rebounds per game in 12.8 minutes per game.

Jaume Sorolla

- Sorolla hit all four of his field goal attempts for nine points at UNI.
- Sorolla tallied nine points in 17 minutes off the bench in the win over Drake.
- Sorolla set a new career high with 17 points (5-6 FG; 7-8 FT) in just 12 minutes of action in the win over SIU.
- Sorolla set a season high, leading all players with 10 rebounds at #21/21 Purdue.
- Sorolla recorded a then-career high with 16 points (5-6 FG; 6-7 FT) and also grabbed eight boards in the win over Utah State.
- Sorolla tallied eight points and tied for team-high honors with eight rebounds in the win over UNCW.
- Sorolla played in 32 games, making nine starts, for the Crusaders during his freshman season.
- Sorolla scored in double figures five times and grabbed at least 10 rebounds twice. - Sorolla stepped up his game within Horizon League play, averaging 6.9 points and 4.9 rebounds per game on 54.8% shooting.

Bakari Evelyn

- Evelyn narrowly missed a double-double last time out at SIU, finishing with 13 points and a career-best nine rebounds.

- Evelyn scored 20 points for the second straight contest, leading Valpo for a fourth straight game in the win over Indiana State.

- Evelyn led the Crusaders for a third consecutive game, posting 20 points at Illinois State.
- Evelyn scored 17 of his game-high 19 points in the second half against Loyola.
- Evelyn hit four 3-pointers en route to a team-high 19 points and also set a season high with four steals at UNI.

- Evelyn went 4-for-5 from 3-point range and finished with 14 points and four assists in the home win over SIU.

- Evelyn set a career best by making his first five 3-point attempts, ultimately going 7-of-8 from the field and tying for team-high honors with 19 points at Indiana State-Evelyn posted 14 points, five rebounds and six assists at Ball State.

- Evelyn was named co-MVP of the Savannah Invitational.

- Evelyn recorded 13 points and six assists in the victory over Kent State, and then smashed his career high with 30 points (8-11 FG; 3-4 3PT; 11-12 FT) in the win over UNCW, while also grabbing eight rebounds.

- Evelyn tallied 14 points and seven assists in the win at SIUE - the first Crusader to reach those marks in the same game since 2010.

- Evelyn is eligible for the first time for the Crusaders this year after sitting out last year following his transfer from Nebraska.

- Evelyn appeared in 18 games as a freshman for the Cornhuskers.
- Evelyn played as a high school senior for Hillcrest (Ariz.) Academy, averaging 25.4 points, 5.3 rebounds and 4.3 assists per game.

.5.4 points, 5.5 rebounds and 4.5 as

Markus Golder

- Golder posted 13 points, six rebounds and a career-best five assists last time out at SIU. - Golder finished with a season-best 18 points at UNI (7-11 FG; 3-5 3PT) and also paced the Crusaders with six rebounds.
- Golder went 4-of-5 from the field and 5-of-5 from the foul line in a season-high
- 32 minutes versus SIU, finishing with 13 points, four rebounds and four assists.
- Golder reached double figures for the first time in MVC play at Bradley, recording 11 points to go with three rebounds and three assists.
- Golder registered 12 points, five rebounds and four assists in the win at Santa Clara.
- Golder finished with 10 points and six rebounds at Northwestern.
- Golder finished with eight points and seven rebounds in his first career start at Ball State.
- Golder hit 5-of-7 from the field in a 15-point effort in the victory over Kent State.
- Golder finished with 11 points and six rebounds in the win over Samford.
- Golder posted 10 points and five rebounds in the win at SIUE, becoming the first Crusader since 2009 to open his Valpo career with three straight double-figure games.
- Golder scored 17 points on 6-of-9 shooting and added three assists and three blocks in the victory over Trinity Christian.
- Golder debuted for the Crusaders with a 12-point, 10-rebound double-double in the win over North Park.
- Golder comes to Valpo after playing last season at North Idaho College.
- Golder averaged 18.9 points per game on 55%/39%/81% shooting and 6.6 rebounds per game last season for NIC.



2017-18 Valparaiso University Men's Basketball

Contact: AARON LEAVITT Aaron.Leavitt@valpo.edu

Office: 219.464.6953 Cell: 219.476.6680 www.valpoathletics.com

Valpo Sports Media Relations Athletics-Recreation Center 1009 Union Street Valparaiso IN 46383

Parker Hazen

- Hazen knocked down both of his field goal attempts in the win over Kent State.
- Hazen scored eight points in the victory over Trinity Christian.
- Hazen was ranked seventh in his class in the state of Indiana by ESPN. - Hazen was named an Indiana Junior All-Star following his stellar 2015-16 season for Columbia City.
- Marten Linssen
- Linssen pulled down five rebounds apiece in 11 minutes at Northwestern and in 18 minutes at Indiana State.
- Linssen played a key 21 minutes off the bench in the win over Kent State, posting 12 points (5-5 FG) and seven rebounds.
- Linssen pulled down 14 rebounds over his first three games as a Crusader.
- Linssen played previously for Bayer Giants Leverkusen, splitting time between their Pro B squad and their NBBL youth team.
 Linssen was a member of the 2017 NBBL All-Star Team, averaging 12.8 points and 8.9 rebounds per game.
- Linssen was a member of the fourth-place u18 German national team at the 2016 u18 European Championships.
- Mileek McMillan
- McMillan went 4-for-5 from 3-point range for a career-best 12 points at home versus Evansville.
- McMillan made his first career start versus Missouri State, finishing with six points and three rebounds.
- McMillan tallied six points at UC Riverside.

- McMillan scored all seven of his points in the second half and came up with a key block versus Samford.

- McMillan was a key contributor to Merrillville's success as a junior, averaging nearly seven rebounds per game for the Pirates as they finished the year with a 22-2 record.

- McMillan stood out at the Indiana Top 80 camp last October, being named the camp's Mr. Defender.

Rvan Fazekas

- Fazekas is a transfer from Providence who will sit out this season and have two years of eligibility remaining.
- Fazekas appeared in 58 games in his two years with the Friars, making 19 starts.
 Fazekas was named an Indiana All-Star following his senior year at Marquette Catholic H.S., as well as a Indiana Junior All-Star after junior campaign.

Steven Helm

- Helm is a transfer from Carroll College who will sit out this season and have three years of eligibility remaining.
- Helm averaged 6.3 points per game in 17.8 minutes per game as a freshman for Carroll in 2016-17.
 Helm led the state in free throw shooting as a senior at Valparaiso H.S. and averaged a team-high 16.1 ppg.

Superlatives

Double-Digit Scoring:

Valpo - 72. (Walker-17; Evelyn-16; Golder-12; Smits-9; Joseph-7; Burton-6; Sorolla-2; Bradford-1; Linssen-1; McMillan-1) Opponents - 66.

Double-Digit Rebounding:

Valpo - 3. (Golder-1; Joseph-1; Sorolla-1) Opponents - 8.

Double Doubles:

Valpo - 1. (Golder-1) Opponents - 6.

Dunks:

Valpo - 47. (Golder-17; Sorolla-8; Smits-6; Walker-5; Burton-3; Hazen-3; Kiser-2; McMillan-2; Joseph-1) Opponents - 29.

Valpo When...

| 20 | 17-18 | Under Lottich | | 2017-18 | Under Lettich |
|--|-------|---------------|--|------------------------|-----------------------|
| Playing at home | 8-3 | 23-5 | Outrabounding opponents | 2017-18 10-2 | Under Lottich 32-4 |
| | 2-10 | 23-3 9-16 | Outrebounding opponents Outrebounded by opponents | 2-11 | 52-4 4-17 |
| Playing on the road | | | Our counded by opponents | 2-11 | 7-17 |
| Playing at a neutral site | 2-0 | 4-1 | Outscoring opponents | 12-0 | 36-0 |
| | | | Outscored by opponents | 0-13 | 0-22 |
| | 10-10 | 27-17 | outsected of opponents | 0 10 | • == |
| Playing during the day (noon-4:59 p.m.) | 2-3 | 9-5 | Better FG% than opponents | 11-1 | 31-4 |
| Playing during the morning (before noon) | 0-0 | 0-0 | Worse FG% than opponents | 1-11 | 5-17 |
| | | a a (| | | |
| Leading at halftime | 11-4 | 30-4 | Better FT% than opponents | 9-4 | 26-8 |
| Tied at halftime | 1-1 | 1-1 | Worse FT% than opponents | 3-9 | 10-14 |
| Trailing at halftime | 0-8 | 5-17 | | <i></i> | 17.0 |
| Playing overtime | 0-0 | 0-1 | Fewer turnovers than opponents | 6-5 | 17-9 |
| | | | More turnovers than opponents | 5-8 | 18-13 |
| Playing in November | 8-0 | 15-1 | Scoring 80 or more points | 6-0 | 17-1 |
| Playing in December | 1-6 | 5-8 | Scoring 80 or more points Scoring 70-79 points | 5-3 | 14-5 |
| Playing in January | 3-6 | 10-7 | Scoring 60-69 points | 1-4 | 5-7 |
| Playing in February | 0-1 | 6-4 | Scoring less than 60 points | 0-6 | 0-9 |
| Playing in March | 0-0 | 0-2 | 0 1 | | |
| ;8 | | | Opponents score 80 or more points | 0-4 | 2-10 |
| Playing on Sunday | 1-2 | 6-3 | Opponents score 70-79 points | 2-6 | 8-8 |
| Playing on Monday | 2-0 | 5-0 | Opponents score 60-69 points | 7-3 | 16-3 |
| | | | Opponents score less than 60 points | 3-0 | 10-1 |
| Playing on Tuesday | 2-0 | 4-1 | | | |
| Playing on Wednesday | 3-4 | 5-5 | Game decided by 5 points or less | 0-2 | 3-4 |
| Playing on Thursday | 0-3 | 3-5 | Game decided by 6-10 points | 5-5 | 12-6 |
| Playing on Friday | 2-0 | 6-2 | Game decided by 11-15 points | 1-2 | 6-4 |
| Playing on Saturday | 2-4 | 7-6 | Game decided by more than 15 points | 6-4 | 15-8 |
| | | | | | |



2017-18 Valparaiso University Men's Basketball

Contact: AARON LEAVITT Aaron.Leavitt@valpo.edu

Office: 219.464.6953 Cell: 219.476.6680 www.valpoathletics.com

Valpo Sports Media Relations Athletics-Recreation Center 1009 Union Street Valparaiso IN 46383

2017-18 Valparaiso Men's Basketball Roster

| # | Name | Pos. | Ht. | Wt. | Yr. | Hometown/High School [Prev. School] |
|----|----------------------|-------------|-----------|--------------|------------|--|
| 0 | Parker Hazen | F | 6-7 | 210 | Fr. | Columbia City, Ind./Columbia City |
| 1 | Micah Bradford | G | 6-2 | 155 | So. | Bourbonnais, Ill./Bradley-Bourbonnais |
| 2 | Tevonn Walker | G | 6-2 | 210 | Sr. | Montreal, Quebec/Vanier College |
| 3 | Max Joseph | G | 6-2 | 210 | Sr. | Montreal, Quebec/Vanier College |
| 4 | Bakari Evelyn | G | 6-2 | 180 | R-So. | Detroit, Mich./Hillcrest [Ariz.] Academy/Southfield Christian [Nebraska] |
| 5 | Markus Golder | G/F | 6-6 | 195 | R-So. | Portland, Ore./Clackamas [North Idaho] |
| 12 | Marten Linssen | F | 6-8 | 240 | Fr. | Dusseldorf, Germany/Schloss-Gymnasium Benrath |
| 14 | Jaume Sorolla | С | 7-0 | 245 | So. | Tortosa, Spain/Sunrise Christian [Kan.] Academy |
| 15 | Steven Helm | G | 6-2 | 180 | So.* | Valparaiso, Ind./Valparaiso [Carroll] |
| 21 | Derrik Smits | С | 7-2 | 240 | R-So. | Zionsville, Ind./Zionsville |
| 23 | Mileek McMillan | F | 6-8 | 220 | Fr. | Merrillville, Ind./Merrillville |
| 33 | John Kiser | G/F | 6-5 | 205 | So. | Noblesville, Ind./Noblesville |
| 35 | Ryan Fazekas | G/F | 6-8 | 215 | Jr.* | Chesterton, Ind./Marquette Catholic [Providence] |
| | * - in | dicates pla | iver musi | t sit out th | ne 2017-18 | 8 season due to NCAA transfer regulations |

indicates player must sit out the 2017-18 season due to NCAA transfer regulations

Coaching Staff

Head Coach: Matt Lottich (Stanford, 2004) – 2nd season Associate Head Coach: Luke Gore – 16th season Assistant Coaches: **David Ragland** – 2nd season; **Emanuel Dildy** -1^{st} season Director of Basketball Operations: **Joel Zimba** – 2nd season Strength and Conditioning Coach: **Derek Bol** – 6th season

Among the Missouri Valley **Conference Leaders**

| Individual Leaders (among top 5) | | | | |
|----------------------------------|---------------------------|-------------------------------|-------------|--|
| Derrik Smits | Field Goal Pct. | 1st | .605 | |
| Tevonn Walker | Steals | 2nd | 2.0 | |
| Te 3-Point Pct. Def Steals | am Leaders (among ense | g top 3) 1st 1st | .305 7.9 | |

Pronunciation Guide

Bakari Evelyn - buh-KAR-ee EE-vuh-lynn John Kiser - KY-zer Marten Linssen – LYNN-sen Matt Lottich - lot-ICK Mileek McMillan - muh-LEEK

Jaume Sorolla - HAO-may [or goes by Jay] suh-ROY-uh Tevonn Walker - tuh-VONN (First syllable sounds like the Le in LeBron)

Valpo Versus Evansville

All-time series: Evansville leads 67-17 At Valpo: Evansville leads 27-12 At Evansville: Evansville leads 39-5 At neutral site: Evansville leads 1-0 Current streak: Evansville W2 Current streak at Valpo: Evansville W1 Current streak at Evansville: Evansville W20 Last 10 meetings: Evansville leads 9-1

| 0 | |
|---------|----------|
| Last 10 | Meetings |

| Date | Site | W/L | Score |
|---------------|------------------|-----|--------|
| Jan. 24, 2018 | Valparaiso, Ind. | L | 75-65 |
| Nov. 20, 2013 | Evansville, Ind. | L | 100-92 |
| Dec. 11, 2007 | Valparaiso, Ind. | W | 75-67 |
| Dec. 5, 2006 | Evansville, Ind. | L | 69-64 |
| Nov. 28, 1999 | St. Charles, Mo. | L | 71-66 |
| Dec. 11, 1993 | Evansville, Ind. | L | 77-69 |
| Dec. 9, 1992 | Valparaiso, Ind. | L | 84-77 |
| Feb. 5, 1992 | Evansville, Ind. | L | 87-65 |
| Dec. 1, 1990 | Evansville, Ind. | L | 77-51 |
| Nov. 27, 1988 | Valparaiso, Ind. | L | 75-56 |
| | | | |



Contact: AARON LEAVITT Aaron.Leavitt@valpo.edu **Office:** 219.464.6953 **Cell:** 219.476.6680 www.valpoathletics.com Valpo Sports Media Relations Athletics-Recreation Center 1009 Union Street Valparaiso IN 46383



Matt Lottich Head Coach 2nd Season * Stanford, 2004 36-22 Overall and at Valpo

Matt Lottich continued the Valparaiso University men's basketball program's run of success in his first season as head coach of the Crusaders, and is poised to keep the program at a high level as he enters his second season in charge in 2017-2018.

In his first season at the helm of the Crusader men's basketball program, Lottich guided Valpo to its fifth Horizon League regular season championship in the last six years as he led the Crusaders to 24 wins and

an at-large berth into the NIT. Lottich's inaugural season as head coach was highlighted by a home win over a nationally-ranked Rhode Island squad, as well as neutral-site wins over Alabama and BYU to capture the MGM Grand Main Event.

Lottich coached the Horizon League Player of the Year and an NABC Third Team All-American in Alec Peters, guiding the senior as he closed out one of the top careers in program history. Peters enjoyed his finest season as a senior, ranking among the top-20 in the nation in both scoring and rebounding and breaking five of Valpo's career records.

Lottich was hired as the 22nd head coach in the history of the Valpo men's basketball program in April of 2016. Lottich, who had served the previous three seasons as an assistant coach on the Crusaders' staff, became just the program's fifth head coach in the last 36 years.

Lottich arrived at Valparaiso University in summer 2013 and helped guide the Crusaders to 78 victories over his three seasons as an assistant. Valpo won two Horizon League regular season championships and one league tournament title over those three years.

The Crusaders recorded the top two victory totals in program history over Lottich's final two years as an assistant. Valpo broke the previous school record for wins in a season during the 2014-2015 campaign, winning 28 games and earning a berth in the NCAA Tournament. Then, the 2015-2016 season saw Valpo win a program-record 30 games and advance to the NIT championship game at Madison Square Garden.

Lottich brings nearly a decade of professional playing experience to the head coaching position at Valparaiso University. Lottich spent eight years playing professionally in Japan for the Oita Heat Devils and the Osaka Evessa, earning All-Star recognition four times. He also played one season in Germany in the Bundesliga for the Dusseldorf Giants, played one season in New Zealand in the NBL for the Harbor Heat and was a member of the New Jersey Nets' summer league team in 2004.

Lottich played collegiately at Stanford University from 2000 through 2004. As a senior in 2003-2004, he helped lead the Cardinal to the Pac-10 title while earning NABC All-Star plaudits, awarded to the top-15 seniors in college basketball. He was also a member of the Wooden Award midseason watch list and was an Honorable Mention All Pac-10 selection as a senior. Lottich was also a member of the program's conference championship squad as a freshman in 2000-2001 and still ranks among Stanford's single-season and career leaders in 3-pointers made.

Off the court, Lottich came to Valpo from the National Collegiate Scouting Association, where he started in January 2013. Lottich ascended to the position of head scout during his time with the NCSA, which helps high school athletes navigate the world of college recruiting. Lottich also co-founded the TEAM Life Skills basketball camp in 2004 and spent nine years managing and developing the camp.

Lottich played his prep basketball at New Trier [III.] H.S., where he was named the Chicago Tribune Athlete of the Year in 2000 and holds the distinction of being the program's all-time leading scorer. Lottich graduated from Stanford University in 2004 and currently resides in Valparaiso with his wife, Kylan, and their four children: Grace, Matthan, Christian and Landon.

Valparaiso University Men's Basketball

Contact: AARON LEAVITT Aaron.Leavitt@valpo.edu **Office:** 219.464.6953 **Cell:** 219.476.6680 www.valpoathletics.com Valpo Sports Media Relations Athletics-Recreation Center 1009 Union Street Valparaiso IN 46383

#0 Parker Hazen Forward * 6'7" * 210 lbs. * Freshman Columbia City, Ind. Columbia City H.S.



2017-18: Earned starting assingment in his first career game Nov. 10 against North Park, tallying two points and two rebounds ... went on to start each of his first 10 games ... hit both of his field goal attempts in finishing with eight points in Nov. 13 win over Trinity Christian ... grabbed three rebounds in Nov. 19

win over Southeastern Louisiana ... knocked down both of his field goal attempts to finish with four points Nov. 24 in win against Kent State ... pulled down four rebounds in Nov. 28 win over Utah State ... tallied three points and four rebounds off the bench in Dec. 18 win over Santa Clara.

Prep: Ranked seventh in his class in the state of Indiana by ESPN ... named an Indiana Junior All-Star following his stellar 2015-16 season for Columbia City ... averaged 15.8 points and 6.6 rebounds per game as a junior, helping to lead Columbia City to its second consecutive sectional title ... played Spiece Indy Heat program in the Nike EYBL.


Personal: Son of Dave and Kathleen Hazen ... major is exercise science.

| Points | 8, Trinity Christian (11/13/17) |
|----------|---------------------------------|
| Rebounds | 4, twice (M.R. 12/18/17) |
| Assists | 1, four times (M.R. 11/28/17) |
| Steals | 1, at Santa Clara (12/18/17) |
| Blocks | 1, at #21/21 Purdue (12/7/17) |
| FG Made | 2, twice (M.R. 11/24/17) |
| 3PT Made | |
| FT Made | 4, Trinity Christian (11/13/17) |

Valparaiso University Men's Basketball

Contact: AARON LEAVITT Aaron.Leavitt@valpo.edu **Office:** 219.464.6953 **Cell:** 219.476.6680 www.valpoathletics.com Valpo Sports Media Relations Athletics-Recreation Center 1009 Union Street Valparaiso IN 46383

#1 Micah Bradford Guard * 6'2" * 155 lbs. * Sophomore Bourbonnais, III. Bradley-Bourbonnais H.S.



2017-18: Opened season Nov. 10 against North Park with a career-high 20 points off the bench to lead the Crusaders ... also set new career best by hitting eight field goals (8-12) in just 16 minutes of action ... tallied five points and two steals in Nov. 13 win over Trinity Christian ... finished with eight points and a pair of

assists in win at SIUE Nov. 15 ... scored eight points - including two 3-pointers - in Nov. 19 victory over Southeastern Louisiana ... tallied eight points and four rebounds in win over Samford Nov. 21 ... scored five key points late in the first half of Nov. 25 win over UNCW ... finished with nine points, four rebounds and three assists without committing a turnover Dec. 14 at Northwestern ... knocked down pair of 3-pointers in eight-point effort in win at Santa Clara Dec. 18 ... scored eight points while also tallying three assists and two steals Jan. 3 at Bradley ... scored eight points, set a new career high with six assists and matched his career best with five rebounds in Jan. 6 win over Southern Illinois ... surpassed career high in the assist column the next time out, handing out seven assists - six of which came in the first half - of Jan. 10 win over Drake ... again broke his career high mark for assists for a third straight game Jan. 13 at UNI, dishing out a game-high nine assists to go with eight points ... tallied five points, three rebounds and three assists at Missouri State Jan. 17 ... finished with nine points and a pair of steals in Jan. 31 win over Indiana State ... missed Feb. 3 game at Southern Illinois due to illness.

2016-17: Appeared in all 33 games for the Crusaders as a freshman, starting on 11 occasions ... averaged 4.0 points in 14 minutes per game ... scored in double figures three times ... started 11 consecutive Horizon League contests for Valpo Jan. 12-Feb. 17, a stretch during which the Crusaders went 9-2 ... opened career with seven points in 14 minutes of run Nov. 11 versus Southern Utah ... tallied 12 points in Nov. 14 win over Coppin State, including a 4-for-4 effort from the foul line ... also grabbed a season-high five rebounds in the win over the Eagles, a mark he would match Feb. 2 at Milwaukee ... scored eight points apiece in wins over Indiana State (Dec. 17) and Chicago State (Dec. 28) ... made first career start at Youngstown State Jan. 12 ... poured in 11 points in Jan. 16 victory over Green Bay ... knocked down a trio of 3-pointers in win against Northern Kentucky Jan. 29 ... scored season-high 14 points in Feb. 2 victory at Milwaukee, going 5-of-8 from the field - including 3-for-4 from 3-point range - in a season-high 32 minutes of action ... handed out season-best four assists and tallied a pair of steals in Feb. 19 win at Detroit Mercy, as well as recording his first career dunk ... came up with highlight reel play against the Titans as well, hitting a 65-footer that didn't count at halftime buzzer as it ricocheted off of the shot clock before falling through the basket.

Prep: A four-year letterwinner for the Boilermakers ... All-Area choice as a senior, averaged 19.2 points, 5.2 rebounds, 3.9 assists and 3 steals per game ... two-time All-Conference selection ... averaged 21 points per game as a junior ... ranked among the top-20 prospects in the Illinois Class of 2016 ... finished career as Bradley-Bourbonnais' all-time leading scorer.

Personal: Son of Barry and Aisha Bradford ... undecided upon major.

CAREER HIGHS

| Points | 20, North Park (11/10/17) |
|----------|------------------------------|
| Rebounds | 5, three times (M.R. 1/6/18) |
| Assists | 9, at UNI (1/13/18) |
| Steals | 2, six times (M.R. 1/31/18) |
| Blocks | 1, twice (M.R. 1/17/18) |
| FG Made | 8, North Park (11/10/17) |
| 3PT Made | 3, twice (M.R. 2/2/17) |
| FT Made | 4, Coppin St. (11/14/16) |

| Points | 20, North Park (11/10/17) |
|----------|-------------------------------|
| Rebounds | 5, Southern Illinois (1/6/18) |
| Assists | 9, at UNI (1/13/18) |
| Steals | 2, five times (M.R. 1/31/18) |
| Blocks | 1, twice (M.R. 1/17/18) |
| FG Made | 8, North Park (11/10/17) |
| 3PT Made | 2, seven times (M.R. 1/6/18) |
| FT Made | 3, at SIUE (11/15/17) |

Valparaiso University Men's Basketball

Contact: AARON LEAVITT Aaron.Leavitt@valpo.edu **Office:** 219.464.6953 **Cell:** 219.476.6680 www.valpoathletics.com Valpo Sports Media Relations Athletics-Recreation Center 1009 Union Street Valparaiso IN 46383

#2 Tevonn Walker Guard * 6'2" * 210 lbs. * Senior Montreal, Quebec, Canada Vanier College



2017-18: Opened season with seven points, four rebounds and three assists in Nov. 10 win over North Park ... led Crusaders with 18 points and four steals in Nov. 13 victory against Trinity Christian ... surpassed 1,000-point milestone for his career against the Trolls with first basket, a fast-break dunk nine minutes into the game ... scored 18 of his game-high 22 points in the first half of Nov. 15 win at SIUE ... also picked up four rebounds, three assists and four steals in the win over the Cougars ... set new career highs for both points (26) and assists (5) in Nov. 21 victory over Samford

three assists and rour steals in the win over the Cougars ... set new career highs for both points (26) and assists (5) in Nov. 21 victory over Samford ... also pulled down nine rebounds and recorded three steals against the Bulldogs ... earned All-Tournament Team honors at the Savannah Invitational ... led Crusaders with 17 points in Nov. 24 win over Kent State ... went 10-of-12 from foul line in 16-point, six-rebound effort in win over UNCW Nov. 25 ... set new career high with 10 made field goals (10-17) in finishing with 25 points and nine rebounds in Nov. 28 win over Utah State ... missed four games (Dec. 9-20) due to illness ... returned to lineup at Indiana State Dec. 28, tying for team-high honors with 19 points and adding five boards ... tallied 11 points and four rebounds Dec. 31 versus Missouri State ... came up one point shy of his career high with a 25-point effort at Bradley Jan. 3, including a 10-for-10 performance from the foul line ... also totaled a team-high seven rebounds against the Braves ... matched career best with 26 points in Jan. 10 win over Drake, going 10-of-16 from the floor - including 5-of-8 from the 3-point line - while also grabbing a team-best six boards ... teaching with 14 points and six rebounds Jan. 24 versus Evansville ... scored 16 points Jan. 27 at Illinois State ... recorded 14 points and four steals in Jan. 31 win over Indiana State, breaking into Valpo's career top-10 in steals ... paced Valpo with 16 points and added five rebounds Feb. 3 at Southern Illinois.

2016-17: Started all 31 games he appeared in for the Crusaders as a junior ... named to the Horizon League All-Defensive Team ... averaged 11.9 points and 5.6 rebounds per game in 28.7 minutes per game of action ... ranked third on the team in scoring, second in rebounding and second in steals (41) ... ranked fifth in the Horizon League in steals, 12th in free throw percentage (.800) and 14th in rebounding ... moved up to third, sixth and 11th, respectively, in those three categories in league-only action ... scored in double figures 19 times on the year, including five efforts of at least 20 points ... scored 12 points and tied for team-high honors with six rebounds Nov. 17 at #4/4 Oregon ... knocked down four 3-pointers in 21-point effort in Dec. 10 win at Missouri State ... enjoyed a nearly perfect game to open Horizon League play Dec. 30 in a win at UIC, going 8-of-9 from the floor (2-2 3PT) and 5-of-5 from the foul line for a team-best 23 points ... scored 17 of his points in the win over the Flames in the second half ... registered double-double with 21 points and 10 rebounds in Jan. 8 victory over Detroit Mercy ... set a new career best with 12 free throws made (12-14) against the Titans and also recorded a career-high five steals ... tallied 14 points and a team-high nine rebounds in Jan. 14 win at Cleveland State, going 10-of-10 from the folul line ... recorded double-double with 13 points and 10 rebounds Jan. 16 in win over Green Bay ... ripped down 11 rebounds in victory over Northern Kentucky Jan. 29 ... registered another double-double with 11 points and a team-best 25 points at the Northern Kentucky Feb. 26, including four 3-pointers ... also matched career high against the Norse with four assists and tallied three steals ... matched career high with a team-best 25 points in NIT game at Illinois Mar. 14, going 9-of-14 from the floor while also grabbing eight rebounds.

2015-16: Played in 31 games during his sophomore campaign, starting on 26 occasions ... averaged 8.8 points and 3.4 rebounds per game ... tallied 50 assists on the season, third-most on the team ... scored in double figures on 13 occasions ... led Valpo in scoring four times ... paced Crusaders with 17 points in rout of Iona Nov. 15, going 5-of-8 from the field and a perfect 6-of-6 from the foul line ... knocked down 6-of-11 from the floor in 12-point, five-rebound effort in nationally-televised win at Rhode Island Nov. 17 ... led Valpo with 14 points at #25 Oregon Nov. 22 ... tied for team-high honors two nights later in win at Oregon State, finishing with 15 points ... after missing nearly a month due to injury, returned to lineup Dec. 19 in win over Missouri State with 18 points to 1-of-13 shooting and six rebounds ... set new career best with five assists and also pulled down six rebounds in therizon League opener Jan. 2 versus UIC ... poured in a career-high 24 points to lead the Crusaders to win at Oakland Jan. 8 ... knocked down career-best six 3-pointers (6-of-8) against the Golden Grizzlies and also grabbed seven rebounds ... followed two days later with 21-point effort at Detroit, including an 8-of-10 mark from the foul line ... grabbed season-high nine rebounds in just 18 minutes of play in Jan. 18 win at Youngstown State ... scored 13 points at Quicken Loans Arena in win over Cleveland State Feb. 16.

2014-15: Appeared in all 34 games in his freshman season at Valpo, making 33 starts ... named to the Horizon League All-Freshman Team ... averaged 10.3 points and 3.4 rebounds per game ... ranked third on the team in scoring and led the Crusaders with 37 steals ... finished the season 14th in the league in steals, 15th in free throw percentage and 20th in scoring ... scored in double figures 19 times ... led Valpo in scoring three times and in assists on seven occasions ... opened career with 16-point effort in win over East Tennessee State Nov. 14, going 8-of-8 from the free throw line ... posted season-high four steals Nov. 21 against Arkansas-Pine Bluff, a mark he matched Feb. 15 at Milwaukee ... scored 16 points in just 17 minutes of action in win over Maine Nov. 23 ... recorded season-best four assists in back-to-back games Dec. 20 at IPFW and Dec. 21 versus Goshen ... poured in season-high 22 points at 0akland in Horizon League opener Jan. 2, going 8-of-13 from the field ... named Horizon League Freshman of the Week Jan. 5 ... pulled down a Valpo season-best 10 points in back-to-back games Dec. 20 at IPFW and Dec. 21 versus Goshen ... poured in season-high 22 points at Green Bay Jan. 23 ... scored in double figures in six consecutive games Jan. 26-Feb. 15 ... scored 19 points in league win over Detroit Feb. 4 ... led Valpo with 20 points in home win over Green Bay Feb. 13 ... capped streak of six straight games in double figures Feb. 15 at Milwaukee with 12 points and six rebounds ... two of his points against the Panthers came on a fast-break dunk over Milwaukee's 6'10" JJ Panoske, a play which ranked #9 on SportsCenter's Top 10 Plays of the Day ... named league Freshman of the Week for a second time Feb. 16, as well as the Lou Henson Award National Player of the Week ... closed the regular season by scoring 11 points, hitting all four of his field goal attempts in regular season title-clinching win at Cleveland State Feb. 27 ... matched season high with three 3-pointers in the NCAA Tournament against

Prep: One of just ten players named to the CCAA All-Canadian Team in 2013-14 ... ranked eighth in his class by Hoopstars Canada and tenth by North Pole Hoops ... named RSEQ Player

CAREER HIGHS

| - | |
|----------|-------------------------------|
| Points | 26, twice (M.R. 1/10/18) |
| Rebounds | 13, at Green Bay (1/23/15) |
| Assists | 5, Samford (11/21/17) |
| Steals | 5, twice (M.R. 1/13/18) |
| Blocks | 1, eight times (M.R. 1/24/18) |
| FG Made | 10, twice (M.R. 1/10/18) |
| 3PT Made | 6, at Oakland (1/8/16) |
| FT Made | 12, Detroit Mercy (1/8/17) |
| | |

earn in 2013-14 ... ranked eignin in nis class by Hoopsta of the Year as a senior and repeated as a member of the RSEQ First Team All-Star squad ... teamed up with fellow Crusader Max Joseph to lead 2013-14 Cheetahs to a 16-2 record in the regular season and the RSEQ league championship ... Vanier went on to win Provincial Championship as well and advanced to bronze medal match at CCAA National Championship ... led the league and ranked 14th nationally, averaging 20.8 points per game ... also played football, where he was an All-League running back ... played AAU for Brookwood Elite (2012-2013) and Red Rush (2009-2011).

Personal: Tevonn is the son of Alicea Walker ... major is marketing with a computer science minor.

| 2017-18 SEASON HIGHS | | |
|----------------------|--------------------------|--|
| Points | 26, twice (M.R. 1/10/18) | |
| Rebounds | 9, twice (M.R. 11/28/17) | |
| Assists | 5, Samford (11/21/17) | |
| Steals | 5, at UNI (1/13/18) | |
| Blocks | 1, Evansville (1/24/18) | |
| FG Made | 10, twice (M.R. 1/10/18) | |
| 3PT Made | 5, Drake (1/10/18) | |
| FT Made | 10, twice (M.R. 1/3/18) | |

Valparaiso University Men's Basketball

Contact: AARON LEAVITT Aaron.Leavitt@valpo.edu **Office:** 219.464.6953 **Cell:** 219.476.6680 www.valpoathletics.com Valpo Sports Media Relations Athletics-Recreation Center 1009 Union Street Valparaiso IN 46383

#3 Max Joseph Guard * 6'2" * 210 lbs. * Senior Montreal, Quebec, Canada Vanier College



2017-18: Went 3-of-4 from the field in scoring 10 points in season-opening win over North Park Nov. 10 ... tallied four points and five rebounds in win over Trinity Christian Nov. 13 ... scored five points and grabbed a team-best six rebounds Nov. 15 in win at SIUE ... pulled down four rebounds and handed out two assists Nov. 19 in win over Southeastern Louisiana ... filled stat sheet with six points, five rebounds and a career-best six assists while committing just one turnover in win over Samford Nov. 21 ... scored four points,

grabbed three boards and handed out two assists in Nov. 24 win over Kent State ... finished with four points, four rebounds and two steals the next night as Crusaders beat UNCW ... posted six points and six rebounds off the bench in Nov. 28 win against Utah State ... tallied six points Dec. 7 at #21/21 Purdue ... set new career high with game-high 11 rebounds Dec. 9 at Ball State ... also contributed eight points and three assists in 32 minutes off the bench against the Cardinals ... posted eight points and four assists while matching his career best with four steals in win at Santa Clara Dec. 18 ... matched then-career high with 15 points on 5-of-9 shooting from the floor Dec. 20 at UC Riverside, adding three rebounds, three assists and three steals ... recorded 13 points (4-6 FG) and a team-best seven rebounds off the bench Dec. 28 at Indiana State ... followed with another 13-point effort in Dec. 31 start against Missouri State, going 4-of-7 from the field with two 3-pointers and leading the Crusaders with five rebounds ... notched four points and five rebounds Jan. 3 at Bradley ... set a new career high with 17 points in Jan. 6 win over Southern Illinois, going 6-of-9 from the field and hitting a career-best three 3-pointers ... also pulled down seven rebounds and handed out four assists against the Salukis ... followed with 16 points in Jan. 10 win against Drake, going 6-of-7 from the floor and hitting all three of his 3-point attempts to match career highs in both categories ... also set a new career high against the Bulldogs with eight assists ... tallied 10 points and grabbed five rebounds Jan. 13 at UNI ... recorded nine points and team-high seven rebounds Jan. 17 at Missouri State ... tied for team-high honors with six rebounds while also scoring seven points Jan. 24 versus Evansville.

2016-17: Played in 32 games for the Crusaders as a junior, starting three times ... averaged 5.7 points and 2.9 rebounds per game while playing an average of 22 minutes per contest ... averaged 1.1 steals/game within Horizon League play, good for 12th in the league ... opened season Nov. 11 in win over Southern Utah with 13 points and six rebounds, including a career-best 6-for-6 effort from the foul line ... set a new career high with 15 points on Nov. 14 in victory over Coppin State, going 6-for-7 from the floor ... filled up the stat sheet in Nov. 23 victory over BYU to win the MGM Grand Main Event, finishing with six points, eight rebounds and five assists ... set then-career best in the rebounding column and matched career high for assists against the Cougars ... registered eight points, four assists and three steals in Jan. 14 win at Cleveland State ... again matched career high with five assists and knocked down a pair of 3-pointers Jan. 16 in victory over Green Bay ... connected on all three of his field goal attempts, including two triples, in a 10-point effort in win over UIC Jan. 22 ... averaged 8.7 points per game over the season's final seven games, scoring at least seven points in all seven contests ... registered nine points and six rebounds in win over Milwaukee Feb. 21 ... closed regular season with 12-point effort at Northern Kentucky Feb. 26 ... set new career high with nine rebounds while also scoring seven points against Milwaukee at the Horizon League Championship Mar. 4 ... earned start in NIT game at Illinois Mar. 14, finishing with nine points and five rebounds.

2015-16: Saw action in 24 games in his sophomore year at Valpo, averaging 7.4 minutes/game ... made first career start Nov. 18 agianst IU Kokomo ... set new career bests with five rebounds and five assists while also recording three steals in Nov. 15 rout of Iona ... surpassed career high for rebounds with seven versus IU Kokomo, while matching career best with five assists and scoring six points ... tied career high by scoring nine points in Nov. 19 win over Trinity Christian ... hit all four of his free throw attempts in the victory over the Trolls to set new career best ... scored two points and handed out two assists in Jan. 18 victory at Youngstown State ... grabbed two rebounds Jan. 28 against Cleveland State ... matched career high with four free throws in six-point effort against Youngstown State Jan. 30.

2014-15: Appeared in 28 games in his first season as a Crusader ... averaged 10.9 minutes per game off the bench ... debuted Nov. 14 against East Tennessee State with three points in 14 minutes ... played 22 minutes against IU South Bend Nov. 19, grabbing four rebounds and handing out three assists ... scored seven points, grabbed four rebounds and tallied four steals - the latter two season highs - in win over Trinity International Dec. 10 ... stepped up as the backup point guard following Keith Carter's injury, averaging 16.4 minutes per game in the 10 games Carter missed, nine of which were Valpo wins ... had assist-to-turnover ratio of better than 2-to-1, committing just nine turnovers in 164 minutes, during that stretch ... had season-best nine points in season-high 26 minutes of playing time in win over UIC Jan. 8, going a perfect 3-of-3 from the field, including two 3-pointers ... also grabbed three rebounds and dished out three assists against the Flames ... also had three assists Jan. 10 versus Cleveland State, Jan. 20 at Youngstown State and Jan. 31 at UIC ... went on Athletes in Action trip to Poland during summer of 2015.

Prep: Joined forces with fellow Crusader Tevonn Walker at Vanier College last year ... helped Cheetahs to a 16-2 record in the regular season and the RSEQ league championship ... Vanier went on to win Provincial Championship as well and advanced to bronze medal match at CCAA National Championship ... earned First Team All-Star honors at the national tournament ... a RSEQ Second Team All-Star ... averaged 10 points, 5.9 rebounds and 3.4 assists per game, the latter mark ranking fifth in

| CAREER HIGHS |
|--------------------------------|
| 17, Southern Illinois (1/6/18) |
| 11, at Ball St. (12/9/17) |
| 6, Samford (11/21/17) |
| 4, three times (M.R. 1/31/18) |
| 2, twice (M.R. 12/28/16) |
| 6, three times (M.R. 1/10/18) |
| 3, twice (M.R. 1/10/18) |
| 6, Southern Utah (11/11/16) |
| |

the league ... led league in assist/turnover ratio and ranked second in free throw percentage (76.4%) ... won Provincial title as well in 2012 while at Ahuntsic and helped squad to fifth-place finish nationally ... previously played for the Parc Ex Knights ... ranked 22nd in his class nationally by North Pole Hoops ... played AAU basketball for Brookwood Elite.

Personal: Max is the son of Nadege Joseph ... major is international business.

| 2017-18 SEASON HIGHS | | |
|----------------------|--------------------------------|--|
| Points | 17, Southern Illinois (1/6/18) | |
| Rebounds | 11, at Ball St. (12/9/17) | |
| Assists | 8, Drake (1/10/18) | |
| Steals | 4, twice (M.R. 1/31/18) | |
| Blocks | 1, twice (M.R. 1/29/18) | |
| FG Made | 6, twice (M.R. 1/10/18) | |
| 3PT Made | 3, twice (M.R. 1/10/18) | |
| FT Made | 5, at Indiana St. (12/28/17) | |

Valparaiso University Men's Basketball

Contact: AARON LEAVITT Aaron.Leavitt@valpo.edu **Office:** 219.464.6953 **Cell:** 219.476.6680 www.valpoathletics.com Valpo Sports Media Relations Athletics-Recreation Center 1009 Union Street Valparaiso IN 46383

#4 Bakari Evelyn Guard * 6'2" * 180 lbs. * R-Sophomore Detroit, Mich./Hillcrest Academy/ Southfield Christian H.S. [Nebraska]



2017-18: Made Crusader debut Nov. 10 versus North Park with four points and seven rebounds ... knocked down pair of 3-pointers as he finished with six points and four assists Nov. 13 in victory over Trinity Christian ... handed out seven assists and scored 14 points on 6-of-10 shooting in win at SIUE Nov. 15 ... became first

Crusader since November of 2010 to score at least 14 points and dish out at least seven assists in the same game ... followed with another 14-point effort in win over Southeastern Louisiana Nov. 19, dishing out four assists as well ... named co-MVP of Savannah Invitational following pair of standout efforts in Georgia ... finished with 13 points and six assists in Nov. 24 win over Kent State ... exploded for career-best game in tournament finale against UNCW the next night, hitting 8-of-11 from the floor - including three 3-pointers - and 11-of-12 from the foul line for a career-high 30 points ... also set a new career best with eight rebounds against the Seahawks ... tallied 10 points and four assists in win over Utah State Nov. 28 ... filled up the stat sheet Dec. 9 at Ball State, finishing with 14 points, five rebounds, six assists and two steals ... went 6-of-7 from the foul line as he totaled 11 points to go with four assists and two steals in Dec. 18 win at Santa Clara ... registered 13 points, three assists and three steals at UC Riverside Dec. 20 ... hit his first five 3-point attempts and finished 7-8 FG (5-6 3PT) in tying for team-high honors with 19 points Dec. 28 at Indiana State ... finished with nine points, including a pair of 3-pointers, at Bradley Jan. 3 ... registered 14 points, including a 4-of-5 effort from 3-point range, and handed out four assists Jan. 8 in win over Southern Illinois ... hit a trio of 3-pointers, finishing with nine points and four rebounds in win over Drake Jan. 10 ... knocked down 4-of-9 from 3-point range and finished with a team-high 19 points to go with a season-best four steals Jan. 13 at UNI ... finished with nine points, five rebounds and three steals at Missouri State Jan. 17 ... led all players with 19 points, 17 of which came in the second half, and tallied three steals Jan. 21 versus Loyola ... paced Valpo with 17 points while also registering four rebounds and four assists Jan. 24 against Evansville ... led Crusaders with 20 points while also tallying four assists and four steals Jan. 27 at Illinois State ... led Valpo for the fourth straight game with 20 points, including three 3-pointers, in Jan. 31 win over Indiana State ... narrowly missed double-double Feb. 3 at Southern Illinois, tallying 13 points and a career-best nine rebounds.

2016-17: Sat out season due to NCAA transfer regulations ... retained three seasons of eligibility.

2015-16 (Nebraska): Appeared in 18 games as a freshman for the Cornhuskers ... scored 24 points and grabbed nine rebounds ... knocked down all eight of his free throw attempts ... scored season-best seven points in win over Mississippi Valley State ... scored four points and grabbed two rebounds in Big Ten victory over Rutgers.

Prep: Played as a senior for Hillcrest (Ariz.) Academy, averaging 25.4 points, 5.3 rebounds and 4.3 assists per game ... scored 30 or more points on three occasions ... spent first three seasons at Southfield (Mich.) Christian, helping team to 73-7 record and three conseuctive Class D state titles ... averaged 17.4 points and 4.4 assists per game as a junior ... First Team All-State as a sophomore.

Personal: Son of Gerald Evelyn and Sandee Stone ... major is sports management, with a business minor.

| Points | 30, vs. UNCW (11/25/17) |
|----------|----------------------------------|
| Rebounds | 9, at Southern Illinois (2/3/18) |
| Assists | 7, at SIUE (11/15/17) |
| Steals | 4, twice (M.R. 1/27/18) |
| Blocks | 1, three times (M.R. 1/10/18) |
| FG Made | 8, twice (M.R. 1/21/18) |
| 3PT Made | 5, at Indiana St. (12/28/17) |
| FT Made | 11, vs. UNCW (11/25/17) |

Valparaiso University Men's Basketball

Contact: AARON LEAVITT Aaron.Leavitt@valpo.edu **Office:** 219.464.6953 **Cell:** 219.476.6680 www.valpoathletics.com Valpo Sports Media Relations Athletics-Recreation Center 1009 Union Street Valparaiso IN 46383

#5 Markus Golder

Guard/Forward * 6'6" * 195 lbs. * R-Sophomore Portland, Ore. Clackamas H.S. [North Idaho]



2017-18: Recorded double-double in first regular season action with the Crusaders, posting 12 points and a game-high 10 rebounds in Nov. 10 win over North Park ... became first player to register a double-double in his Valpo debut since 2005 ... stuffed stat sheet in Nov. 13 win over Trinity Christian, finishing with 17

points - 15 of which came in the second half - four rebounds, three assists, three blocked shots and two steals ... chipped in 10 points and five rebounds in 18 minutes of action Nov. 15 in win at SIUE ... capped victory against the Cougars with emphatic two-handed slam on a fast-break alley oop in the final minute ... is the first Valpo player to debut for the Crusaders with double-figure scoring efforts in his first three games since 2009 ... scored eight points Nov. 19 in win over Southeastern Louisiana ... finished with 10 points and six rebounds - including five offensive - in Nov. 21 win over Samford ... went 5-of-7 from the field, including pair of 3-pointers, in 15-point effort in win versus Kent State Nov. 24 ... earned first career start Dec. 9 at Ball State, finishing with eight points and seven rebounds ... tallied 10 points and six rebounds Dec. 14 at Northwestern ... registered 12 points, five rebounds and four assists in win at Santa Clara Dec. 18 ... recorded six rebounds and a season-best three steals Dec. 20 at UC Riverside ... scored 11 points in 19 minutes off the bench Jan. 3 at Bradley while also adding three rebounds and three assists ... played a season-high 32 minutes in Jan. 6 win over Southern Illinois, going 4-of-5 from the field and 5-of-5 from the foul line for 13 points to go with four rebounds, four assists and two steals ... set new season high with 18 points Jan. 13 at UNI, connecting on 7-of-11 from the floor - including 3-of-5 from 3-point range ... led Crusaders against the Panthers as well with six rebounds ... paced Valpo at Missouri State Jan. 17 with 12 points off the bench, including highlight-reel put-back dunk late in the first half, and added five rebounds and three steals ... tallied nine points and five rebounds in Jan. 31 victory over Indiana State ... finished with 13 points - including three 3-pointers - six rebounds and a career-best five assists Feb. 3 at Southern Illinois.

North Idaho College: Led the team as he averaged 18.9 points per game on 55% shooting from the floor as a redshirt freshman in 2016-17 ... also hit at a 39% clip from 3-point range and 81% from the foul line ... registered 6.6 rebounds per game ... helped lead the way as North Idaho finished the season with a 25-5 record, including a 13-3 mark in Northwest Athletic Conference play, and earned the NWAC East Region title ... redshirted as a freshman in 2015-16.

Prep: A three-year letterwinner for the Cavaliers ... earned First Team All-State and All-League accolades as a senior, leading Clackamas in scoring and rebounding ... helped the Cavaliers to back-to-back appearances in the state playoffs.

Personal: Son of Jessicah Golder ... major is communication.

| Points | 18, at UNI (1/13/18) |
|----------|----------------------------------|
| Rebounds | 10, North Park (11/10/17) |
| Assists | 5, at Southern Illinois (2/3/18) |
| Steals | 3, twice (M.R. 1/17/18) |
| Blocks | 3, Trinity Christian (11/13/17) |
| FG Made | 7, at UNI (1/13/18) |
| 3PT Made | 3, twice (M.R. 2/3/18) |
| FT Made | 5, Southern Illinois (1/6/18) |
| | |



Valparaiso University Men's Basketball

Contact: AARON LEAVITT Aaron.Leavitt@valpo.edu **Office:** 219.464.6953 **Cell:** 219.476.6680 www.valpoathletics.com Valpo Sports Media Relations Athletics-Recreation Center 1009 Union Street Valparaiso IN 46383

#12 Marten Linssen Forward * 6'8" * 240 lbs. * Freshman Dusseldorf, Germany Schloss-Gymnasium Benrath



2017-18: Made collegiate debut in season opener Nov. 10 versus North Park with three points and five rebounds in 12 minutes of action ... recorded six rebounds, three steals and two assists in Nov. 13 victory over Trinity Christian ... went 3-for-4 from the foul line for three points and three rebounds Nov. 15 in win

at SIUE ... enjoyed breakout game in Nov. 24 win over Kent State, when called upon due to foul trouble ... played 21 minutes and went a perfect 5-of-5 from the field to finish with 12 points and seven rebounds against the Golden Flashes ... grabbed five rebounds in 11 minutes Dec. 14 at Northwestern ... scored four points in five minutes of action in Dec. 18 win at Santa Clara ... notched four points and three rebounds Dec. 20 at UC Riverside ... tallied two points, five rebounds and two assists at Indiana State Dec. 28.

Germany: Most recently played for Bayer Giants Leverkusen, splitting time between their Pro B league squad and their youth team in the NBBL ... member of the 2017 NBBL All-Star Team, averaging 12.8 points and 8.9 rebounds per game ... posted 4.4 points and 3.5 rebounds per game in action with the Pro B team ... played for head coach Achim Kuczmann, who coached Valpo head coach Matt Lottich when he played in Germany for Giants Dusseldorf ... member of the u18 German national team at the 2016 u18 European Championships, joining a talented frontcourt to help Germany place fourth.

Personal: Son of Odilo and Helga Linssen ... major is international business.

| Points | 12, vs. Kent St. (11/24/17) |
|----------|---------------------------------|
| Rebounds | 7, vs. Kent St. (11/24/17) |
| Assists | 2, twice (M.R. 12/28/17) |
| Steals | 3, Trinity Christian (11/13/17) |
| Blocks | 1, seven times (M.R. 1/13/18) |
| FG Made | 5, vs. Kent St. (11/24/17) |
| 3PT Made | |
| FT Made | 3, twice (M.R. 11/15/17) |

Valparaiso University Men's Basketball

Contact: AARON LEAVITT Aaron.Leavitt@valpo.edu **Office:** 219.464.6953 **Cell:** 219.476.6680 www.valpoathletics.com Valpo Sports Media Relations Athletics-Recreation Center 1009 Union Street Valparaiso IN 46383

#14 Jaume Sorolla Center * 7'0" * 245 lbs. * Sophomore Tortosa, Spain Sunrise Christian [Kan.] Academy



2017-18: Made season debut Nov. 15 at SIUE after missing first two games, going 4-of-6 from the field for eight points ... knocked down four shots from the field for eight points in Nov. 25 victory over UNCW and also tied for team-high honors with eight rebounds while blocking two shots as well ... set then-career high

in Nov. 28 win over Utah State with 16 points, going 5-of-6 from the floor and a career-best 6-of-7 from the foul line ... also grabbed eight rebounds in the win over the Aggies ... led all players with 10 rebounds - his first double-digit effort of the year in the category - in just 21 minutes of action Dec. 7 at #21/21 Purdue ... recorded four points and four rebounds in win at Santa Clara Dec. 18 ... finished with six points and four rebounds at UC Riverside Dec. 20 ... set a new career best with 17 points in just 12 minutes in Jan. 6 win over Southern Illinois, going 5-of-6 from the floor and 7-of-8 from the foul line ... first Crusader in at least 30 years to score 17 or more points in 12 or fewer minutes against a Division I opponent ... tallied nine points (3-5 FG; 3-4 FT) in 17 minutes in Jan. 10 win over Drake ... connected on all four of his field goal attempts in a nine-point outing Jan. 13 at UNI ... blocked season-best three shots Jan. 24 against Evansville ... made all three of his field goal attempts in six-point, four-rebound effort at Southern Illinois Feb. 3.

2016-17: Played in 32 games for the Crusaders during his freshman season, starting on nine occasions ... averaged 5.2 points and 4.4 rebounds per game while playing an average of 19.1 minutes per contest ... scored in double figures five times and grabbed at least 10 rebounds twice ... stepped up game within Horizon League play, averaging 6.9 points and 4.9 rebounds per game on 54.8% shooting (2.9 points and 3.6 rebounds per game on 32.6% shooting in non-league play) ... led Crusaders with 30 blocked shots ... finished year tied for sixth in the Horizon League overall and tied for fifth within league play in blocked shots/game ... debuted against Southern Utah Nov. 11 with two points and three rebounds in eight minutes of action ... enjoyed best game of season to that point Dec. 7 at #6/7 Kentucky, coming off the bench to approach a double-double with eight points and nine rebounds ... stodd out in post Dec. 17 in win over Indiana State with eight points and season-high 12 rebounds ... picked up double-double versus Oakland on Jan. 6, finishing with 11 points and 10 rebounds to go with three blocked shots ... scored 12 points on three occasions within league play - Jan. 12 at Youngstown State (6-11 FG), Jan. 22 versus UIC (5-8 FG) and Feb. 9 versus Cleveland State (5-7 FG), all three of which were Valpo wins ... blocked three shots to match season best Jan. 27 against Wright State and Feb. 11 versus Youngstown State ... set new career best at Oakland on Feb. 17 with 14 points on 5-of-6 shooting from the field and 4-of-4 from the foul line ... also tallied nine rebounds against the Golden Grizzlies.

Prep: Spent 2015-16 season in the United States, playing at Sunrise Christian Academy in Wichita, Kansas ... has represented his native Spain in a number of FIBA competitions, including U16 and U18 European Championships ... most recently, was a member of Spain's gold-medal winning U20 European Championship gold medalist squad in July of 2016, averaging 4.7 points and 2.1 rebounds per game ... was a member of Spain's team at the 2014 U17 World Championships, averaging 7.3 points and 4.6 rebounds per game as the team came in fourth place ... started playing basketball for CB Cantaires ... spent six years playing in the FC Barcelona program.

| CΑ | RF | EER | G | HS |
|----|----|-----|---|----|

| Points | 17, Southern Illinois (1/6/18) |
|----------|--------------------------------|
| Rebounds | 12, Indiana St. (12/17/16) |
| Assists | 3, Cleveland St. (2/9/17) |
| Steals | 2, Youngstown St. (2/11/17) |
| Blocks | 3, four times (M.R. 1/24/18) |
| FG Made | 6, at Youngstown St. (1/12/17) |
| 3PT Made | |
| FT Made | 7, Southern Illinois (1/6/18) |
| | |

Personal: Son of Paco Sorolla and Ada Menasanch ... major is international business.

| Points | 17, Southern Illinois (1/6/18) |
|-----------------|--------------------------------|
| Rebounds | 10, at #21/21 Purdue (12/7/17) |
| Assists | 1, six times (M.R. 1/31/18) |
| Steals | 1, six times (M.R. 1/10/18) |
| Blocks | 3, Evansville (1/24/18) |
| FG Made | 5, twice (M.R. 1/6/18) |
| 3PT Made | |
| FT Made | 7, Southern Illinois (1/6/18) |

Valparaiso University Men's Basketball

Contact: AARON LEAVITT Aaron.Leavitt@valpo.edu **Office:** 219.464.6953 **Cell:** 219.476.6680 www.valpoathletics.com Valpo Sports Media Relations Athletics-Recreation Center 1009 Union Street Valparaiso IN 46383

#21 Derrik Smits Center * 7'2" * 240 lbs. * R-Sophomore Zionsville, Ind. Zionsville H.S.



2017-18: Set new career high in season-opening win Nov. 10 over North Park with 14 points while also grabbing five rebounds ... hit all five of his field goal attempts in finishing with 10 points Nov. 13 in victory over Trinity Christian, while also grabbing a career-best eight rebounds - five of which came on the

offensive end ... tallied seven points and four rebounds in Nov. 15 victory at SIUE, hitting a career-best five free throws (5-6) ... went a perfect 6-for-6 from the floor to set a new career best for field goals made, finishing with 12 points, six rebounds and three assists in Nov. 19 win over Southeastern Louisiana ... pulled down six rebounds Nov. 21 in victory over Samford ... chipped in five points apiece in the Crusaders' two victories in Savannah - Nov. 24 over Kent State and Nov. 25 versus UNCW ... tallied four points, three rebounds and two blocked shots at #21/21 Purdue Dec. 7 ... finished two points off his career high Dec. 9 at Ball State, registering 12 points (3-4 FG; 6-8 FT) and six rebounds ... set new career high with his six made free throws against the Cardinals ... connected on all three of his shots from the floor for six points and handed out four assists Dec. 18 in win at Santa Clara ... recorded seven points and a team-high seven rebounds at UC Riverside Dec. 20 ... scored 10 points, including a perfect 4-of-4 from the foul line, in 19 minutes off the bench Dec. 31 versus Missouri State ... finished with eight points Jan. 3 at Bradley ... tallied 11 points, five rebounds and a pair of blocked shots in win over Southern Illinois Jan. 6 ... registered 10 points and four rebounds Jan. 10 in victory over Drake ... matched career high with 14 points (4-6 FG; 6-8 FT) Jan. 21 against Loyola while also tying for team-high honors with six rebounds ... scored nine points and blocked two shots Jan. 24 versus Evansville ... set new career best by knocking down seven shots from the field (7-of-13) for a career-high 17 points Jan. 27 at Illinois State ... led Valpo with six rebounds and tied career high with three blocked shots in Jan. 31 win over Indiana State.

2016-17: Appeared in all 33 games for the Crusaders during his first season of action, starting 15 consecutive games Dec. 28-Feb. 17 ... averaged 3.4 points and 2.2 rebounds per game in 12.8 minutes per game of play ... finished second on the team with 17 blocked shots on the year ... scored first career points in nine-point effort in win over Ball State Nov. 27 ... posted strong game to open Horizon League play at UIC Dec. 30, finishing with 11 points on 5-of-8 shooting and six rebounds - both of which were season highs ... would go on to grab six rebounds in a game four more times over the last two-plus months of the season ... hit all three of his field goal attempts to finish with eight points in Jan. 8 win over Detroit Mercy ... tallied nine points in win at Cleveland State Jan. 14 ... blocked season-high three shots in victory over UIC Jan. 22 ... went 5-of-7 from the floor for 10 points and recorded a season-best five assists in Feb. 9 win against Cleveland State ... went 4-for-5 from the field to finish with eight points at Detroit Mercy Feb. 19.

2015-16: Sat out season due to injury ... awarded medical redshirt and maintained four seasons of eligibility.

Prep: Named an Indiana All-Star following his senior year at Zionsville H.S. ... had eight points, five rebounds and three blocks in Indiana's win over Kentucky to clinch two-game series sweep ... averaged 14.9 points, 5.8 rebounds and 2.6 blocks per game as a senior, helping lead Zionsville to 19 wins ... scored 10.6 points per game as a junior ... a two-time All-Conference honoree ... played AAU for


| | | Spiece Indy Heat. | |
|-----------------|---------------------------------|---------------------------------------|-----------------|
| | CAREER HIGHS | Spiece may meat. | 2017 |
| Points | 17, at Illinois St. (1/27/18) | Personal: Son of Rik and Candice | Points |
| Rebounds | 8, Trinity Christian (11/13/17) | Smits father played 12 seasons in the | Rebounds |
| Assists | 5, Cleveland St. (2/9/17) | 1 0 | Assists |
| Steals | 1, 10 times (M.R. 1/27/18) | NBA for the Indiana Pacers and was an | Steals |
| Blocks | 3, twice (M.R. 1/31/18) | NBA All-Star in 1998 major is com- | Blocks |
| FG Made | 7, at Illinois St. (1/27/18) | munication, with a minor in business | FG Made |
| 3PT Made | | administration. | 3PT Made |
| FT Made | 6, twice (M.R. 1/21/18) | | FT Made |
| | | | |

| oints | 17, at Illinois St. (1/27/18) |
|---------|---------------------------------|
| ebounds | 8, Trinity Christian (11/13/17) |
| ssists | 4, at Santa Clara (12/18/17) |
| teals | 1, six times (M.R. 1/27/18) |
| locks | 3, Indiana St. (1/31/18) |
| G Made | 7, at Illinois St. (1/27/18) |
| PT Made | |
| T Made | 6, twice (M.R. 1/21/18) |

Valparaiso University Men's Basketball

Contact: AARON LEAVITT Aaron.Leavitt@valpo.edu **Office:** 219.464.6953 **Cell:** 219.476.6680 www.valpoathletics.com Valpo Sports Media Relations Athletics-Recreation Center 1009 Union Street Valparaiso IN 46383

#23 Mileek McMillan Forward * 6'8" * 220 lbs. * Freshman Merrillville, Ind. Merrillville H.S.



2017-18: Debuted Nov. 10 in win over North Park, tallying eight points and seven rebounds off the bench ... registered five points and three rebounds in Nov. 13 victory over Trinity Christian ... knocked down first career 3-pointer Nov. 15 in win at SIUE ... scored five points, including a 3-pointer, in win over Southeast-

ern Louisiana Nov. 19 ... scored seven second-half points in Crusader win over Samford Nov. 21 ... tallied six points in 15 minutes off the bench Dec. 20 at UC Riverside ... made first career start Dec. 31 against Missouri State, finishing with six points and three rebounds ... grabbed four rebounds at Bradley Jan. 3 ... set new career high with 12 points as he connected on 4-of-5 attempts from 3-point range Jan. 24 against Evansville.

Prep: Played AAU for Indiana Elite ... key contributor to Merrillville's success as a junior, averaging nearly seven rebounds per game for the Pirates as they finished the year with a 22-2 record ... stood out at the Indiana Top 80 camp last October, being named the camp's Mr. Defender.

Personal: Son of Greg Lewis and Latina Cross ... major is sports management.

| Points | 12, Evansville (1/24/18) |
|----------|---------------------------------|
| Rebounds | 7, North Park (11/10/17) |
| Assists | 2, Trinity Christian (11/13/17) |
| Steals | 3, Drake (1/10/18) |
| Blocks | 1, four times (M.R. 11/21/17) |
| FG Made | 4, Evansville (1/24/18) |
| 3PT Made | 4, Evansville (1/24/18) |
| FT Made | 4, North Park (11/10/17) |

Valparaiso University Men's Basketball

Contact: AARON LEAVITT Aaron.Leavitt@valpo.edu **Office:** 219.464.6953 **Cell:** 219.476.6680 www.valpoathletics.com Valpo Sports Media Relations Athletics-Recreation Center 1009 Union Street Valparaiso IN 46383

#33 John Kiser Guard/Forward * 6'5" * 205 lbs. * Sophomore Noblesville, Ind. Noblesville H.S.



2017-18: Received scholarship following freshman year ... opened season - after missing exhibition action due to pair of facial injuries - with eight points and four rebounds Nov. 10 in season opener versus North Park ... narrowly missed a double-double in Nov. 13 victory over Trinity Christian, posting career highs

with nine points and nine rebounds ... totaled seven points and handed out two assists Nov. 15 in win at SIUE ... knocked down pair of 3-pointers and finished with six points, three rebounds and two assists in Nov. 19 victory against Southeastern Louisiana ... tallied five points, six rebounds and a career-best three assists in Nov. 21 win over Samford ... finished with three points and four rebounds in 19 minutes of action in Nov. 25 win over UNCW ... tied for team-high honors with six rebounds while making his first start of the year Dec. 14 at Northwestern ... posted six points and six rebounds in start in victory at Santa Clara Dec. 18 ... missed six games Dec. 31-Jan. 17 due to ankle injury ... returned to action Jan. 21 against Loyola and tied for team-high honors with six rebounds ... paced Valpo at Illinois State Jan. 27 with seven rebounds ... recorded five points and three rebounds in Jan. 31 win over Indiana State.

2016-17: Walk-on saw action in 25 games in his first season with the Crusaders, earning a start Mar. 4 against Milwaukee at the Horizon League Championship ... played an average of 9.8 minutes/game, a mark which increased to 15.4 minutes/game over the season's final 10 games ... finished freshman year with 45 points scored and 53 rebounds, shooting 56.3% from the field ... debuted for Valpo with an assist Nov. 12 in win over Trinity Christian ... not only scored first career basket, but went 4-for-4 from the floor for eight points in Dec. 28 victory over Chicago State ... would match season high with eight points in the Horizon League Championship against Milwaukee Mar. 4 - leading the Crusaders in scoring - and in NIT action at Illinois on Mar. 14, where he went 4-for-6 from the field ... scored four points and grabbed five rebounds in Jan. 12 win at Youngstown State ... pulled down five boards and recorded a pair of steals at Green Bay Feb. 4 ... registered six rebounds in season-high 26 minutes of play in regular season finale at Northern Kentucky Feb. 26 ... totaled a season-best seven rebounds to go with his team-high eight points in league tournament play versus Milwaukee.

Prep: Averaged 21.2 points per game as a senior for the Millers, helping lead the team to a 14-9 record ... also averaged 6.9 rebounds and 3.3 assists per game ... played in the Hoosier Reunion Classic All-Star Game ... named an Indiana Junior All-Star following his junior season.

Personal: Son of Brian and Christina Kiser ... major is mechanical engineering.

CAREER HIGHS

| Points | 9, Trinity Christian (11/13/17) |
|----------|---------------------------------|
| Rebounds | 9, Trinity Christian (11/13/17) |
| Assists | 3, Samford (11/21/17) |
| Steals | 2, twice (M.R. 11/13/17) |
| Blocks | 1, eight times (M.R. 12/18/17) |
| FG Made | 4, twice (M.R. 3/14/17) |
| 3PT Made | 2, SE Louisiana (11/19/17) |
| FT Made | 4, twice (M.R. 11/13/17) |

| Points | 9, Trinity Christian (11/13/17) |
|----------|---------------------------------|
| Rebounds | 9, Trinity Christian (11/13/17) |
| Assists | 3, Samford (11/21/17) |
| Steals | 2, Trinity Christian (11/13/17) |
| Blocks | 1, twice (M.R. 12/18/17) |
| FG Made | 2, five times (M.R. 12/18/17) |
| 3PT Made | 2, SE Louisiana (11/19/17) |
| FT Made | 4, twice (M.R. 11/13/17) |



Men's Basketball Game Notes

Contact: AARON LEAVITT Aaron.Leavitt@valpo.edu

Office: 219.464.6953 Cell: 219.476.6680 www.valpoathletics.com

Valpo Sports Media Relations Athletics-Recreation Center 1009 Union Street Valparaiso IN 46383

Exhibition Game #1 Thursday, Nov. 2, 2017 Valpo 117, Robert Morris [III.] 69


| Ro | bert Morris 69 | | | | | | | | | | | | | | |
|---|--|--|---|--|--|---|---|---|---|---|--|--|---|---|---|
| | | | Total | 3-Ptr | | | bound | | | | | | | | |
| ** | Player | | FG-FGA | FG-FGA | FT-FTA | Off | Def | Tot | PF | TP | A | TO | Blk | Stl | Mir |
| 01 | Frazier, Chelby | 8 | 3-12 | 2-6 | 2-2 | 1 | 0 | 1 | - 4 | 10 | - 4 | 3 | 0 | 1 | 2 |
| 05 | | 8 | 3-6 | 0-1 | 2-4 | 0 | 2 | 2 | 4 | 8 | 2 | 1 | 0 | 1 | 1 |
| 10 | Cadzow, Luke | 8 | 4-9 | 3-8 | 0-0 | 2 | 0 | 2 | 4 | 11 | 2 | 2 | 0 | 0 | 23 |
| 12 | Katumbusi, Rahaman | | 5-12 | 2-4 | 0-0 | 2 | 2 | - 4 | 3 | 12 | 2 | - 4 | 0 | 1 | 2 |
| 15 | Williams, Caleb | 8 | 0-3 | 0-2 | 1-2 | - 0 | 1 | 1 | 4 | - 1 | 0 | 1 | 1 | - 0 | 1 |
| 2) | Hardville, Drew | | 0-0 | 0-0 | 0-0 | 0 | 0 | - 0 | 1 | - 0 | 0 | 0 | 0 | 0 | |
| 22 | Biggins, Jacqui | | 2-5 | 1-4 | 0-0 | 1 | 2 | 3 | 1 | 5 | 0 | 2 | 0 | 0 | 1 |
| 23 | Murphy, Marquel | £ | 5-14 | 1-5 | 1-3 | 1 | - 4 | 5 | 3 | 12 | 1 | 5 | 1 | 1 | 2 |
| 24 | Holiday, Aaron | | 0-1 | 0-0 | 1.2 | 1 | 1 | 2 | 2 | 1 | 1 | 2 | 0 | 1 | 1 |
| 33 | McCraney, Dorian | | 1-4 | 1-3 | 0-0 | - 0 | 0 | - 0 | 1 | 3 | 0 | 0 | 0 | 1 | |
| 34 | Leddy, Matthew | | 2-5 | 2-5 | 0-0 | - 0 | 5 | 5 | 4 | 6 | 0 | 3 | 1 | 0 | 13 |
| 42 | Longfield, Kyle | | 0-4 | 0.2 | 0-0 | 1 | 2 | 3 | 1 | 0 | 3 | 0 | 0 | 1 | 1 |
| | Team | | | | | - 4 | 1 | 5 | | | | | | | |
| | Totals | | 25-75 | 12-40 | 7-13 | 13 | 20 | 33 | 32 | 69 | 15 | 23 | 3 | 7 | - 20 |
| | FG % 1st Half: 13-33 39.4% | | d half: 12- | 42 28.63 | | nc: 2 | | 33. | | | | | | | Deadh |
| | FG % 1st Half 6-18 33.3% | | d half: 6-3 | | | | 2-73 2-40 | 30. | | | | | | | Reberry |
| | FT% 1st Half 4-6 66.7% | | d half: 3- | | | | -13 | 53. | | | | | | | 1 |
| *** | Iparaiso 117 Player | | Total FG-FGA | 3-Ptr FG-FGA | FT-FTA | Re Off | Def | is Tot | PF | TP | A | TO | Blk | Stl | |
| ** | Iparaiso 117 Player Hazen, Parker | f | Total FG-FGA 0-4 | 3-Ptr FG-FGA 0-1 | FT-FTA 3-4 | Re Off 4 | Def 6 | ls Tot 10 | PF 1 | 3 | 2 | 4 | 0 | 1 | 2 |
| ## 00 | lparaiso 117 Player Hazen, Parker Bradford, Micah | ſ | Total FG-FGA 0-4 7-14 | 3-Ptr FG-FGA 0-1 2-4 | FT-FTA 3-4 1-2 | Re Off 4 0 | Def 6 5 | ls Tot 10 5 | PF 1 2 | 3 17 | 2 | 4 | 0 | 1 | 2 |
| ## 00 01 02 | Iparaiso 117 Player Hazen, Parker Bradford, Micah Walker, Tevonn | | Total FG-FGA 0-4 7-14 4-7 | 3-Ptr FG-FGA 0-1 2-4 3-4 | FT-FTA 3-4 1-2 5-6 | Rc Off 4 0 | Def 6 5 7 | ds Tot 10 5 7 | PF 1 2 1 | 3 17 16 | 2 2 3 | 4 2 2 | 0 1 0 | 1 2 4 | 2 2 1 |
| ## 00 01 02 03 | Player Hazen, Parker Bradford, Micah Walker, Tevonn Joseph, Max | f | Total FG-FGA 0-4 7-14 4-7 2-5 | 3-Ptr FG-FGA 0-1 2-4 3-4 0-0 | FT-FTA 3-4 1-2 5-6 7-7 | Re Off 4 0 1 | Def 6 5 7 3 | ls Tot 10 5 7 4 | PF 1 2 1 1 | 3 17 16 11 | 2 2 3 6 | 4 2 2 1 | 0 1 0 0 | 1 2 4 1 | 2 2 1 2 |
| ## 00 01 02 03 04 | Iparaiso 117 Player Hazen, Parker Bradford, Micah Walker, Tevonn Joseph, Max Evelyn, Bakari | ſ | Total FG-FGA 0-4 7-14 4-7 2-5 3-5 | 3-Ptr FG-FGA 0-1 2-4 3-4 0-0 0-2 | FT-FTA 3-4 1-2 5-6 7-7 1-1 | Re Off 4 0 0 1 0 | Def 6 5 7 3 4 | ls Tot 10 5 7 4 4 | PF 1 2 1 1 0 | 3 17 16 11 7 | 2 2 3 6 5 | 4 2 2 1 4 | 0 1 0 0 | 1 2 4 1 0 | 2 2 1 2 2 2 |
| ## 00 01 02 03 04 05 | Iparaiso 117 Player Hazen, Parker Bradford, Micah Walker, Tevonn Joseph, Max Evelyn, Bakari Golder, Markus | f g | Total FG-FGA 0-4 7-14 4-7 2-5 3-5 8-11 | 3-Prr FG-FGA 0-1 2-4 3-4 0-0 0-2 1-1 | FT-FTA 3-4 1-2 5-6 7-7 1-1 0-1 | Re Off 4 0 1 0 0 | Def 6 5 7 3 4 4 | 10 10 5 7 4 4 4 | PF 1 2 1 1 0 4 | 3 17 16 11 7 17 | 2 2 3 6 5 2 | 4 2 2 1 4 2 | 0 1 0 0 0 0 | 1 2 4 1 0 2 | 2 2 1 2 2 2 2 2 |
| ## 00 01 02 03 04 05 10 | Iparaiso 117 Player Hazen, Parker Bradford, Micah Walker, Tevonn Joseph, Max Evelyn, Balari Golder, Markus Burton, Joe | f | Total FG-FGA 0-4 7-14 4-7 2-5 3-5 8-11 3-3 | 3-Prr FG-FGA 0-1 2-4 3-4 0-0 0-2 1-1 2-2 | FT-FTA 3-4 1-2 5-6 7-7 1-1 0-1 3-3 | Re Off 4 0 1 0 0 1 | Def 6 5 7 3 4 4 4 | ds Tot 10 5 7 4 4 4 4 2 | PF 1 2 1 1 0 4 0 | 3 17 16 11 7 17 11 | 2 2 3 6 5 2 1 | 4 2 2 1 4 2 2 2 2 | 0 1 0 0 0 0 0 | 1 2 4 1 0 2 0 | 2 2 1 2 2 2 2 2 2 2 1 1 1 |
| ## 00 01 02 03 04 05 10 12 | paraiso 117 Player Hazen, Parker Braidord, Micah Walker, Tevonn Joseph, Max Evelyn, Bakari Golder, Markus Burton, Joe Linssen, Marten | f s | Total FG-FGA 0-4 7-14 4-7 2-5 3-5 8-11 3-3 1-3 | 3-Ptr FG-FGA 0-1 2-4 3-4 0-0 0-2 1-1 2-2 0-0 | FT-FTA 3-4 1-2 5-6 7-7 1-1 0-1 3-3 3-4 | Re Off 4 0 1 0 0 1 2 | Def 6 5 7 3 4 4 4 1 3 | ls Tot 10 5 7 4 4 4 4 2 5 | PF 1 2 1 1 0 4 0 3 | 3 17 16 11 7 17 17 11 5 | 2 3 6 5 2 1 | 4 2 2 1 4 2 2 2 2 2 | 0 1 0 0 0 0 0 1 | 1 2 4 1 0 2 0 0 | 2 2 1 2 2 2 2 2 1 1 1 2 1 1 1 1 1 |
| ## 00 01 02 03 04 05 10 12 14 | Iparaiso 117 Player Haren, Parher Bradford, Micash Walker, Tevonn Joseph, Max Fvelyn, Bakari Golder, Markus Burton, Joe Linssen, Marten Sorolla, Jaume | f g | Total PG-FGA 0-4 7-14 4-7 2-5 3-5 8-11 3-3 1-3 5-7 | 3-Ptr FG-FGA 0-1 2-4 3-4 0-0 0-2 1-1 2-2 0-0 0-0 | FT-FTA 3-4 1-2 5-6 7-7 1-1 0-1 3-3 3-4 1-2 | Re Off 4 0 0 1 0 0 1 2 3 | Def 6 5 7 3 4 4 1 3 2 | ds Tot 10 5 7 4 4 4 4 2 5 5 | PF 1 2 1 1 0 4 0 3 1 | 3 17 16 11 7 17 17 11 5 11 | 2 3 6 5 2 1 1 0 | 4 2 2 1 4 2 2 2 2 1 | 0 1 0 0 0 0 0 1 0 | 1 2 4 1 0 2 0 0 0 0 | Min 2: 2: 2: 2: 2: 2: 2: 2: 2: 1: 1: 1: 1: 1: 1: 1: 1: 1: 1: 1: 1: 1: |
| ## 00 01 02 03 04 05 10 12 14 21 | Payer Player Player, Paker Bradford, Micah Walker, Tevonn Joseph, Ma Evelyn, Bakari Golder, Markus Burton, Joe Linssen, Marten Sorolla, Jaume Sorolla, Jaume | f s | Total FG-FGA 0-4 7-14 4-7 2-5 3-5 8-11 3-3 1-3 5-7 3-5 | 3-Ptr FG-FGA 0-1 2-4 3-4 0-0 0-2 1-1 2-2 0-0 0-0 0-0 0-0 | FT-FTA 3-4 1-2 5-6 7-7 1-1 0-1 3-3 3-4 1-2 1-4 | Re Off 4 0 0 1 0 0 1 2 3 2 | bound Def 5 7 3 4 4 1 3 2 2 | ds Tot 10 5 7 4 4 4 4 2 5 5 5 4 | PF 1 2 1 1 0 4 0 3 1 0 | 3 17 16 11 7 17 17 11 5 11 7 | 2 3 6 5 2 1 1 0 0 | 4 2 2 1 4 2 2 2 2 1 1 | 0 1 0 0 0 0 0 1 0 2 | 1 2 4 1 0 2 0 0 0 0 0 0 | 2 2 1 2 2 2 2 1 1 1 1 1 1 1 1 1 1 1 1 |
| *** 00 01 02 03 04 05 10 12 14 21 | Iparaiso 117 Player Player, Player Bradford, Miech Walker, Tevonn Joseph, Max Evelyn, Bakari Gölder, Markus Burton, Joe Linssen, Marten Sorolla, Jaume Smits, Derrik McMillan, Mileck | f s | Total PG-FGA 0-4 7-14 4-7 2-5 3-5 8-11 3-3 1-3 5-7 | 3-Ptr FG-FGA 0-1 2-4 3-4 0-0 0-2 1-1 2-2 0-0 0-0 | FT-FTA 3-4 1-2 5-6 7-7 1-1 0-1 3-3 3-4 1-2 | Rc Off 4 0 0 1 0 0 1 2 3 2 2 | bound Def 5 7 3 4 4 1 3 2 2 2 2 | ds Tot 10 5 7 4 4 4 4 2 5 5 5 4 4 4 | PF 1 2 1 1 0 4 0 3 1 | 3 17 16 11 7 17 17 11 5 11 | 2 3 6 5 2 1 1 0 | 4 2 2 1 4 2 2 2 2 1 | 0 1 0 0 0 0 0 1 0 | 1 2 4 1 0 2 0 0 0 0 | 2 2 1 2 2 2 2 2 1 1 1 2 1 1 1 1 1 |
| *** 00 01 02 03 04 05 10 12 14 21 | paratise 117 Player Hazen, Parker Bradford, Mitcheh Walker, Teronon Joseph, Max Evelyn, Balari Golder, Markus Barron, Joe Linseen, Marten Sorolla, Jaume Sorolla, Jaume Michillen, Mieck Team | f s | Total FG-FGA 0-4 7-14 4-7 2-5 3-5 8-11 3-3 1-3 5-7 3-5 4-5 | 3-Prr FG-FGA 0-1 2-4 3-4 0-0 0-2 1-1 2-2 0-0 0-0 0-0 0-0 1-2 | FT-FTA 3-4 1-2 5-6 7-7 1-1 0-1 3-3 3-4 1-2 1-4 3-4 | Re Off 4 0 0 1 0 0 1 2 3 2 2 2 2 | bounc Def 6 5 7 3 4 4 1 3 2 2 2 2 3 | ds Tot 10 5 7 4 4 4 4 2 5 5 5 4 4 5 5 | PF 1 2 1 1 0 4 0 3 1 0 3 | 3 17 16 11 7 17 17 11 5 11 7 12 | 2 3 6 5 2 1 1 0 0 1 | 4 2 2 1 4 2 2 2 1 1 1 1 | 0 1 0 0 0 0 1 0 2 0 | 1 2 4 1 0 2 0 0 0 0 0 0 0 0 0 | 2 2 2 2 2 1 1 1 1 1 1 1 1 1 1 1 |
| ## 00 01 02 03 04 05 10 12 14 21 23 | Jparaiso 117 Tiazen, Parker Hazen, Parker Hazen, Parker Haraison, Maren Großler, Markus Harron, Joe Linssen, Marten Smith, Derrik Markus Heihlin, Malek Team Team Team Toatis | f s s f c | Total PG-FGA 0-4 7-14 4-7 2-5 3-5 8-11 3-3 5-7 3-5 4-5 40-69 | 3-Ptr <u>FG-FGA</u> 0-1 2-4 3-4 0-0 0-2 1-1 2-2 0-0 0-0 0-0 1-2 9-16 | FT-FTA 3-4 1-2 5-6 7-7 1-1 0-1 3-3 3-4 1-2 1-4 3-4 28-38 | Re Off 4 0 0 1 0 0 1 2 3 2 2 2 2 17 | bound Def 6 5 7 3 4 4 4 1 3 2 2 2 2 3 4 2 2 3 | ds Tot 10 5 7 4 4 4 4 4 2 5 5 5 4 4 4 5 59 | PF 1 2 1 1 0 4 0 3 1 0 3 16 | 3 17 16 11 7 17 17 11 5 11 7 | 2 3 6 5 2 1 1 0 0 | 4 2 2 1 4 2 2 2 2 1 1 | 0 1 0 0 0 0 0 1 0 2 | 1 2 4 1 0 2 0 0 0 0 0 0 0 0 0 10 | 2 2 2 2 2 2 2 2 1 1 1 1 1 1 1 1 1 1 2 0 20 |
| ## 00 01 02 03 04 05 10 12 14 21 23 | Japaniao 117 Person Per | f g f c 2r | Total FG-FGA 0-4 7-14 4-7 2-5 3-5 8-11 3-3 1-3 5-7 3-5 4-5 40-69 dhalf 22- | 3-Ptr FG-FGA 0-1 2-4 3-4 0-0 0-2 1-1 2-2 0-0 0-0 1-2 9-16 38 57.91 | FT-FTA 3-4 1-2 5-6 7-7 1-1 0-1 3-3 3-4 1-2 1-4 3-4 28-38 6 Gm | Re Off 4 0 0 1 0 0 1 2 3 2 2 2 2 17 m: 4 | bound Def 6 5 7 3 4 4 1 3 2 2 2 2 3 4 2 3 4 2 9 6 | ds Tot 10 5 7 4 4 4 4 2 5 5 5 4 4 4 5 5 9 58 | PF 1 2 1 1 0 4 0 3 1 0 3 16 0% | 3 17 16 11 7 17 17 11 5 11 7 12 | 2 3 6 5 2 1 1 0 0 1 | 4 2 2 1 4 2 2 2 1 1 1 1 | 0 1 0 0 0 0 1 0 2 0 | 1 2 4 1 0 2 0 0 0 0 0 0 0 0 0 10 | 2 2 2 2 2 2 2 1 1 1 1 1 1 1 1 1 1 1 1 1 |
| ## 00 01 02 03 04 05 10 12 14 21 23 | Pagar Pagar Hazen, Parker Baddord, Micah Walker, Teroam Jooph, Max Evohn, Nakari Evohn, Nakari Kathan Samia, Darne Samia, Darne Samia, Darne Marken Samia, Darne Marken Samia, Darne Marken Samia, Darne Samia, Darne, Darne Samia, Darne | f g f c | Total FG-FGA 0-4 7-14 4-7 2-5 8-11 3-3 5-7 3-5 4-5 40-69 dhalf 42- dhalf 22- dhalf 22- | 3-Ptr FG-FGA 0-1 2-4 3-4 0-0 0-2 1-1 2-2 0-0 0-0 0-0 1-2 9-16 38 \$79.97 7 \$7.19 | FT-FTA 3-4 1-2 5-6 7-7 1-1 0-1 3-3 3-4 1-2 1-4 3-4 28-38 6 Gan 6 Gan | Re Off 4 0 0 1 0 0 1 2 3 2 2 2 2 17 me: 4 | bound Def 6 5 7 3 4 4 1 3 2 2 2 2 3 4 2 2 3 4 2 2 3 4 2 2 3 4 2 2 3 4 2 2 3 4 2 2 2 3 4 2 2 2 3 4 2 5 5 5 5 5 5 5 5 5 5 5 5 5 5 5 5 5 5 | ds Tot 10 5 7 4 4 4 4 2 5 5 5 4 4 4 5 5 5 5 88 56 | PF 1 2 1 1 0 4 0 3 1 0 3 16 0% | 3 17 16 11 7 17 17 11 5 11 7 12 | 2 3 6 5 2 1 1 0 0 1 | 4 2 2 1 4 2 2 2 1 1 1 1 | 0 1 0 0 0 0 1 0 2 0 | 1 2 4 1 0 2 0 0 0 0 0 0 0 0 0 10 | 2 2 2 2 2 2 2 1 1 1 1 1 1 1 1 1 1 1 1 1 |
| ## 00 01 02 03 04 05 10 12 14 23 | Journal 117 Tener Understein 117 Teacher Verker, Balani Gröker, Markus Freihn, Balani Gröker, Markus Harton, Joe Linnsen, Markus Linnsen, Markus Linnsen, Markus Linnsen, Markus Linnsen, Markus Torali Torali Torali Torali Torali Statistic 529 Statistic 52 | f g f c 2t 2t 2t | Total FG-FGA 0-4 7-14 4-7 2-5 3-5 8-11 3-3 1-3 5-7 3-5 4-5 4-5 40-69 d halfe 22- d halfe 15- | 3-Ptr FG-FGA 0-1 2-4 3-4 0-0 0-2 1-1 2-2 0-0 0-0 0-0 1-2 9-16 38 \$79.97 7 \$7.19 | FT-FTA 3-4 1-2 5-6 7-7 1-1 0-1 3-3 3-4 1-2 1-4 3-4 28-38 6 Gan 6 Gan | Re Off 4 0 0 1 0 0 1 2 3 2 2 2 2 17 m: 4 | bound Def 6 5 7 3 4 4 1 3 2 2 2 2 3 4 2 2 3 4 2 2 3 4 2 2 3 4 2 2 3 4 2 2 3 4 2 2 2 3 4 2 2 2 3 4 2 5 5 5 5 5 5 5 5 5 5 5 5 5 5 5 5 5 5 | ds Tot 10 5 7 4 4 4 4 2 5 5 5 4 4 4 5 5 9 58 | PF 1 2 1 1 0 4 0 3 1 0 3 16 0% | 3 17 16 11 7 17 17 11 5 11 7 12 | 2 3 6 5 2 1 1 0 0 1 | 4 2 2 1 4 2 2 2 1 1 1 1 | 0 1 0 0 0 0 1 0 2 0 | 1 2 4 1 0 2 0 0 0 0 0 0 0 0 0 10 | 2 2 2 2 2 2 2 1 1 1 1 1 1 1 1 1 1 1 1 1 |
| 00 01 02 03 04 05 10 12 14 21 23 0ff5 | Ipanito 117 Figure Information Informatio Information Information Information Information Information | f g f c 2r 2r 2r 2r | Total FG-FGA 0-4 7-14 4-7 2-5 3-5 8-11 3-3 5-7 3-5 4-5 4-0-69 d halfe 22- d halfe 15- ww | 3-Ptr FG-FGA 0-1 2-4 3-4 0-0 0-2 1-1 2-2 0-0 0-0 0-0 1-2 9-16 38 \$79.97 7 \$7.19 | FT-FTA 3-4 1-2 5-6 7-7 1-1 0-1 3-3 3-4 1-2 1-4 3-4 28-38 6 Gan 6 Gan | Re Off 4 0 0 1 0 0 1 2 3 2 2 2 2 17 me: 4 | bound Def 6 5 7 3 4 4 1 3 2 2 2 2 3 4 2 2 3 4 2 2 3 4 2 2 3 4 2 2 3 4 2 2 3 4 2 2 2 3 4 2 2 2 3 4 2 5 5 5 5 5 5 5 5 5 5 5 5 5 5 5 5 5 5 | ds Tot 10 5 7 4 4 4 4 2 5 5 5 4 4 4 5 5 5 5 88 56 | PF 1 2 1 1 0 4 0 3 1 0 3 16 0% | 3 17 16 11 7 17 17 11 5 11 7 12 | 2 3 6 5 2 1 1 0 0 1 | 4 2 2 1 4 2 2 2 1 1 1 1 | 0 1 0 0 0 0 1 0 2 0 | 1 2 4 1 0 2 0 0 0 0 0 0 0 0 0 10 | 2: 22 21 20 20 10 10 10 10 10 10 10 200 Deadh Rebour |
| ### 00 01 02 03 04 05 10 12 14 21 23 0ff5 Teef | Internation 117 Targent Paralitorial, Marcaha Barandord, Marcaha Barandord, Marcaha Barandord, Marcaha Baranon, Joseph Maran Everyehn, Baharai Großker, Markana Saronda, Jamme Saronda, Jamme Markana, Markena Markana, Markena Markana, Markena Markana, Markana Markana, Markana Markana, Markana Markana, Markana | f g f c 2r 2r 2r 2r | Total FG-FGA 0-4 7-14 4-7 2-5 3-5 8-11 3-3 5-7 3-5 4-5 4-0-69 d halfe 22- d halfe 15- ww | 3-Ptr FG-FGA 0-1 2-4 3-4 0-0 0-2 1-1 2-2 0-0 0-0 0-0 1-2 9-16 38 \$799 7 \$7.15 | FT-FTA 3-4 1-2 5-6 7-7 1-1 0-1 3-3 3-4 1-2 1-4 3-4 28-38 6 Gan 6 Gan | Re Off 4 0 0 1 0 0 1 2 3 2 2 2 2 17 me: 4 | bound Def 6 5 7 3 4 4 1 3 2 2 2 2 3 4 2 2 3 4 2 2 3 4 2 2 3 4 2 2 3 4 2 2 3 4 2 2 2 3 4 2 2 2 3 4 2 5 5 5 5 5 5 5 5 5 5 5 5 5 5 5 5 5 5 | ds Tot 10 5 7 4 4 4 4 2 5 5 5 4 4 4 5 5 5 5 88 56 | PF 1 2 1 1 0 4 0 3 1 0 3 16 0% | 3 17 16 11 7 17 17 11 5 11 7 12 | 2 3 6 5 2 1 1 0 0 1 | 4 2 2 1 4 2 2 2 1 1 1 1 | 0 1 0 0 0 0 1 0 2 0 | 1 2 4 1 0 2 0 0 0 0 0 0 0 0 0 10 | 2: 22 21 20 20 10 10 10 10 10 10 10 200 Deadh Rebour |
| 999 00 01 02 03 04 05 10 12 14 21 23 0ff5 Teel Ance | Ipanito 117 Figure Information Informatio Information Information Information Information Information | f g f c 2r 2r 2r 2r | Total FG-FGA 0-4 7-14 4-7 2-5 3-5 8-11 3-3 5-7 3-5 4-5 4-0-69 d halfe 22- d halfe 15- ww | 3-Ptr FG-FGA 0-1 2-4 3-4 0-0 0-2 1-1 2-2 0-0 0-0 0-0 1-2 9-16 38 \$799 7 \$7.15 | FT-FTA 3-4 1-2 5-6 7-7 1-1 0-1 3-3 3-4 1-2 1-4 3-4 28-38 6 Gan 6 Gan | Re Off 4 0 0 1 0 0 1 2 3 2 2 2 2 17 me: 4 | bound Def 6 5 7 3 4 4 1 3 2 2 2 2 3 4 2 2 3 4 2 2 3 4 2 2 3 4 2 2 3 4 2 2 3 4 2 2 2 3 4 2 2 2 3 4 2 5 5 5 5 5 5 5 5 5 5 5 5 5 5 5 5 5 5 | ds Tot 10 5 7 4 4 4 4 2 5 5 5 4 4 4 5 5 5 5 88 56 | PF 1 2 1 1 0 4 0 3 1 0 3 16 0% | 3 17 16 11 7 17 17 11 5 11 7 12 | 2 3 6 5 2 1 1 0 0 1 | 4 2 2 1 4 2 2 2 1 1 1 1 | 0 1 0 0 0 0 1 0 2 0 | 1 2 4 1 0 2 0 0 0 0 0 0 0 0 0 10 | 2: 22 21 20 20 10 10 10 10 10 10 10 200 Deadh Rebour |
| // 00 01 02 03 04 05 10 12 14 23 04 05 12 14 23 04 05 12 14 23 | Paration 117 Pager Hazen, Paker Hazen, Paker Hazen, Paker Harmon, Joe Harmon | f g f c 2r 2r 2r 2r 2r sh | Total FG-FGA 0.4 7-14 4-7 2-5 3-5 8-11 3-3 1-3 5-7 3-5 4-5 40-69 dhalf 15- rw ione. | 3-Prr FG-FGA 0-1 2-4 0-0 0-2 1-1 2-2 0-0 0-0 0-0 1-2 9-16 38 57.9 7 57.15 19 78.99 | FT-FTA 3-4 1-2 5-6 7-7 1-1 0-1 3-3 3-4 1-2 1-4 3-4 28-38 6 Gan 6 Gan | Re Off 4 0 0 1 0 0 1 2 3 2 2 2 2 17 me: 4 | bound Def 6 5 7 3 4 4 1 3 2 2 2 2 3 4 2 2 3 4 2 2 3 4 2 2 3 4 2 2 3 4 2 2 3 4 2 2 2 3 4 2 2 2 3 4 2 5 5 5 5 5 5 5 5 5 5 5 5 5 5 5 5 5 5 | ds Tot 10 5 7 4 4 4 4 2 5 5 5 4 4 4 5 5 5 5 88 56 | PF 1 2 1 1 0 4 0 3 1 0 3 1 1 0 3 1 1 0 3 1 1 0 0 3 1 1 0 0 3 1 1 0 0 3 1 1 0 0 1 1 1 1 1 1 1 1 1 1 1 1 1 | 3 17 16 11 7 17 17 17 11 5 11 7 12 117 | 2 3 6 5 2 1 1 0 0 1 23 | 4 2 2 1 4 2 2 2 2 1 1 1 1 2 2 2 2 2 2 2 | 0 1 0 0 0 0 0 0 1 0 2 0 4 | 1 2 4 1 0 2 0 0 0 0 0 0 0 0 0 0 0 | 2: 22 21 20 20 10 10 10 10 10 10 10 200 Deadh Rebour |
| *** 00 01 02 03 04 05 10 12 14 21 23 0fB Teel Ance Exhi Sco | Interest 117 Terrer Indexes, Parker Indexes, | f g f f 2r 2r 2r 2r 2r 3r 3r 3r 3r 3r 3r 3r 3r 3r 3r 3r 3r 3r | Total FG-FGA 0.4 7-14 4-7 2.5 3-5 8-11 3-3 1-3 3-5 4-5 4-5 40-69 d half: 22- d half: 15- re- re- re- re- 2nd 1-3 3-5 4-5 -1-3 -1-4 -1-3 | 3-Prr PG-FGA 0-1 2-4 3-4 0-0 0-2 1-1 2-2 0-0 0-0 1-2 9-16 38 57.99 7 57.19 19 78.99 otal | FT-FTA 3-4 1-2 5-6 7-7 1-1 0-1 3-3 3-4 1-2 1-4 3-4 28-38 6 Gan 6 Gan | Re Off 4 0 0 1 0 0 1 2 3 2 2 2 2 17 me: 4 | bound Def 6 5 7 3 4 4 1 3 2 2 3 4 4 1 3 2 2 3 4 4 2 3 4 4 2 3 4 2 3 4 4 2 3 3 4 2 3 3 4 2 3 3 4 2 5 5 5 5 5 5 5 5 5 5 5 5 5 5 5 5 5 5 | ds Tot 10 5 7 4 4 4 2 5 5 4 4 4 5 5 5 5 5 5 5 5 5 5 5 5 5 | PF 1 2 1 1 0 4 0 3 1 0 3 16 0% 3% 7% | 3 17 16 11 7 17 17 11 5 11 7 12 117 | 2 2 3 6 5 2 1 1 0 0 1 2 3 | 4 2 2 1 4 2 2 2 1 1 1 1 1 2 2 2 2 1 1 1 2 2 2 2 | 0 1 0 0 0 0 0 1 0 2 0 4 | 1 2 4 1 0 2 0 0 0 0 0 0 0 0 0 0 0 0 0 0 0 0 | 2: 2: 2: 2: 2: 2: 2: 2: 2: 2: 2: 2: 2: 2 |
| ## 00 01 02 03 04 05 10 12 14 23 23 04 5 23 04 5 7 23 | Paration 117 Pager Hazen, Paker Hazen, Paker Hazen, Paker Harmon, Joe Harmon | f f f f f f 2r 2r 2r 2r sh | Total FG-FGA 0-4 7-14 4-7 2-5 8-11 3-3 1-3 5-7 3-5 4-5 4-5 4-69 dhalf 4- 1-69 dhalf 2- dhalf 2- 1-1- 4-7 2-5 3-5 3-5 3-5 4-5 4-7 2-7 3-5 4-5 3-5 3-5 3-5 4-5 4-7 2-7 3-5 3-5 3-5 4-5 4-7 2-7 3-5 3-5 3-5 3-5 3-5 3-5 3-5 3-5 | 3-Prr FG-FGA 0-1 2-4 0-0 0-2 1-1 2-2 0-0 0-0 0-0 1-2 9-16 38 57.9 7 57.15 19 78.99 | FT-FTA 3-4 1-2 5-6 7-7 1-1 0-1 3-3 3-4 1-2 1-4 3-4 28-38 6 Gan 6 Gan | Re Off 4 0 0 1 0 0 1 2 3 2 2 2 2 17 me: 4 | bound Def 6 5 7 3 4 4 1 3 2 2 2 2 3 4 2 2 3 4 2 2 3 4 2 2 3 4 2 2 3 4 2 2 3 4 2 2 2 3 4 2 2 2 3 4 2 5 5 5 5 5 5 5 5 5 5 5 5 5 5 5 5 5 5 | ds Tot 10 5 7 4 4 4 2 5 5 4 4 4 5 5 5 5 5 5 5 5 5 5 5 5 5 | PF 1 2 1 1 0 4 0 3 1 0 3 1 1 0 3 1 1 0 3 1 1 0 0 3 1 1 0 0 3 1 1 0 0 3 1 1 0 0 1 1 1 1 1 1 1 1 1 1 1 1 1 | 3 17 16 11 7 17 17 17 11 5 11 7 12 117 | 2 2 3 6 5 2 1 1 0 0 1 1 2 3 | 4 2 2 1 4 2 2 2 2 1 1 1 1 2 2 2 2 2 2 2 | 0 1 0 0 0 0 0 0 1 0 2 0 4 | 1 2 4 1 0 2 0 0 0 0 0 0 0 0 0 0 0 0 0 0 0 0 0 | 2: 22 21 20 20 10 10 10 10 10 10 10 200 Deadh Rebour |

Game #2 Monday, Nov. 13, 2017 Valpo 83, Trinity Christian 46

| Tri | nity Christian 46 | | | | | | | | | | | | | | |
|-----|--|-----------------------|------------------------------------|----------|--------|--------|-------------|-----|----------------|----------------------|-----|---------|-----|-----|-----------------|
| | | | Total | 3-Ptr | | | ound | | | | | | | | |
| ** | Player | | FG-FGA | FG-FGA | FT-FTA | Off | Def | Tot | PF | TP | | TO | Blk | Stl | Mi |
| 03 | Balciunas, Juozas | f | 3-12 | 2-6 | 1-2 | - 0 | 1 | - 1 | 2 | 9 | 3 | 4 | 0 | 1 | - 3 |
| 32 | Brinks, Ben | f | 0-3 | 0-0 | 1-2 | 1 | 2 | 3 | 5 | - 1 | 0 | 1 | 1 | 1 | - 3 |
| 50 | Garrett, Nari | с | 4-9 | 0-0 | 0-0 | 3 | 1 | 4 | 4 | 8 | 0 | 7 | 0 | 1 | 2 |
| 15 | Hurt, Nate | g | 1-3 | 1-3 | 1-2 | 0 | 1 | - 1 | 1 | 4 | - 1 | - 4 | 0 | - 0 | 2 |
| 22 | Jonkman, Caleb | 8 | 4-13 | 3-11 | 2-2 | 1 | 1 | 2 | 0 | 13 | - 3 | 2 | 0 | - 1 | - 3 |
| 10 | Lacey, Terrance | | 1-3 | 0-1 | 0-0 | 0 | 1 | 1 | 1 | 2 | 1 | 4 | 0 | 0 | 1 |
| 24 | Clark, Jalyn | | 1-2 | 1-1 | 2-2 | 0 | 0 | 0 | 5 | 5 | 0 | 1 | 0 | 0 | 1 |
| 34 | Dolishniy, Oleksandr | | 1-2 | 1-2 | 0-0 | 0 | 1 | 1 | 2 | 3 | - 1 | 1 | 0 | - 0 | 1 |
| 40 | Jonkman, Jared | | 0-1 | 0-0 | 1-2 | - 0 | 3 | 3 | 3 | - 1 | 0 | 1 | 0 | 0 | 1 |
| | Team | | | | | 3 | 4 | 7 | | _ | | | | | |
| | Totals | | 15-48 | 8-24 | 8-12 | 8 | 15 | 23 | 23 | 46 | 9 | 25 | 1 | 4 | 20 |
| | FG % 1st Half: 8-27 29.6% | 24 | ad half: 7- | 21 33.39 | % Gai | ne: 15 | -48 | | 3% | | | | | | Deadb |
| | FG % 1st Half: 4-14 28.6% | | ad half: 4- | | | | 24 | | 3% | | | | | | Rebour |
| | FT % 1st Half: 1-1 100.0% | 24 | ad half: 7- | 11 63.63 | % Gat | nc: 8 | -12 | 66. | 7% | | | | | | 0 |
| Va | paraiso 83 • 2-0 | | | | | | | | | | | | | | |
| | | | Total | 3.Prr | | Rel | ound | k | | | | | | | |
| | Player | | | FG.FGA | FT-FTA | | | Tot | PF | TP | А | то | Blk | Stl | Mi |
| m | Hazen, Parker | ſ | 2-2 | 0-0 | 4-6 | 0 | 1 | 1 | 1 | 8 | 0 | 0 | 0 | 0 | 1 |
| 21 | Smits, Derrik | c | 5-5 | 0-0 | 0-0 | 5 | 3 | 8 | 1 | 10 | 0 | 2 | 1 | 0 | 1 |
| 02 | Walker, Tevonn | | 7-15 | 2-5 | 2-2 | 2 | 1 | 3 | 1 | 18 | 1 | 1 | 0 | 4 | 2 |
| 02 | Joseph, Max | g g | 1-5 | 0-3 | 2-4 | 2 | 3 | 5 | 2 | 4 | 1 | 2 | 0 | 1 | 2 |
| 34 | Evelyn, Bakari | | 2-3 | 2-3 | 0-0 | 1 | 2 | 3 | 1 | 6 | 4 | 3 | 0 | 1 | 2 |
| 04 | Bradford, Micah | 8 | 1-6 | 1-4 | 2-4 | 0 | 0 | 0 | 3 | 5 | 1 | 1 | 0 | 2 | 1 |
| 05 | Golder, Markus | | 6-9 | 1-2 | 4-4 | 2 | 2 | 4 | 2 | 17 | 3 | 1 | 3 | 2 | 2 |
| 12 | Linssen, Marten | | 0-1 | 0-0 | 1-2 | 2 | 4 | 6 | 1 | 1 | 2 | 1 | 1 | 3 | 2 |
| 23 | McMillan, Mileek | | 1-6 | 0-0 | 3-3 | 0 | 3 | 3 | 3 | 5 | 2 | 3 | 1 | 1 | 1 |
| 33 | Kiser, John | | 2-3 | 1-2 | 4-5 | 2 | 7 | 9 | 2 | 9 | 0 | 1 | 0 | 2 | 1 |
| | Team | | | | | 0 | 3 | 3 | - | 1 | | 1 | | - | |
| _ | Totals | | 27-55 | 7-20 | 22-30 | 16 | 29 | 45 | 17 | 83 | 14 | 16 | 6 | 16 | 20 |
| | | | | | | | | | | ~1 | | | 0 | 10 | 20 |
| | FG % 1st Half: 13-23 56.5% | | ad half: 14 | 32 43.85 | | | -55 | | 1% | | | | | | Deadb Rebour |
| | | | | | | | | | | | | | | | 6 6 |
| 066 | FG % 1st Half: 13-23 56.3% FG % 1st Half: 2-7 28.6% FT % 1st Half: 12-16 75.0% ials: Bill Jacobson, Bead Yorkovich, nical fouls: Trinity Christian-None. | 2i 2i , Bobby D | ad half: 5- ad half: 10- taw | 13 38.5% | % Gai | | -20 | 35. | 1% 0% 3% | | | | | | D & |
| | adance: 2545 | | | | | | | | | | | | | | |
| Sco | re by periods | İst | 2nd T | otal | | | | | In | Of | | 2nd | Fa | st | |
| | ity Christian | 21 | | 46 | | | Points | | Paint | T/0 | | Chance | Bec | | Bend |
| | uraiso | 40 | | 83 | | | TCC VALP | 0 | 6 36 | 2 | | 0 18 | 1 | | 11 37 |
| arp | 'G - TCC 2nd-00:04, VALPO 2nd-00:1' st lead - TCC by 2 1st-17:30, VALPO b led for (02:34. VALPO led for 34:20. Ga | y 40 2nd-00 | | | | | | | | ore tied ad charg | | | | | |

Exhibition Game #2 Saturday, Nov. 4, 2017 Valpo 77, Chicago State 42

Official Basketball Box Score – Game Totals – Final Statistics Valparaiso vs Chicago State 11/4/17 3 p.m. at Jones Convocation Center - Chicago, IL





FG % 1st Half: 9-29 31.0% 3FG % 1st Half: 3-11 27.3% FT % 1st Half: 6-6 100.0%
 2nd half
 5-29
 17.2%
 Game:
 14-58
 24.1%

 2nd half
 0-9
 0.0%
 Game:
 3-20
 15.0%

 2nd half
 5-6
 83.3%
 Game:
 11-12
 91.7%
 -None. Chicago

 ist
 2nd
 Total

 39
 38
 77

 27
 15
 42

Last FG - VALPO 2nd-0227, CSU 2nd-0296. Largest lead - VALPO by 39 2nd-0227, CSU by 2 1st-18:31. VALPO led for \$800 CSU led for 00:17. Game was ited for

Game #3 Wednesday, Nov. 15, 2017 Valpo 94, SIUE 69

In Off 2nd Fast Paint T/O Chance Break Bench 44 19 25 4 27 16 12 4 10 16

0

0

In Off 2nd Fast Paint T/O Chance Break Bench 36 31 3 8 43 20 8 18 7 35

Score tied - 3 times. Lead channed - 5 times

Points VALPO SIUE

24 2 23

200

Score tied - 2 times.

Points VALPO

Official Basketball Box Score – Game Totals – Final Statistics Valparaiso vs SIUE 11/15/177 pm at Edwardsville, III./Vadalabene Center

| | | | Total | 3-Ptr | | Ro | boun | ds | | | | | | | |
|------------|--|---------|-----------------------------|----------|--------|------|-------|------|-----|------|-----|----|-----|-----|--------------------|
| <i>a a</i> | Player | | FG-FGA | FG-FGA | FT-FTA | Off | Def | Tot | PF | TP | Α | то | Blk | Stl | Min |
| 00 | Hazen, Parker | | 0-0 | 0-0 | 0-0 | - 0 | 1 | 1 | 1 | 0 | - 0 | 2 | - 0 | 0 | 12 |
| (2 | Walker, Tevonn | | 6-11 | 3-4 | 7-10 | - 0 | - 4 | - 4 | 1 | 22 | 3 | 0 | 0 | - 4 | 26 |
| 04 | Evelyn, Bakari | | 6-10 | 1-2 | 1-2 | - 0 | 3 | 3 | 3 | 14 | 7 | 2 | 0 | 2 | 22 |
| 10 | Burton, Joe | | 2-4 | 1-3 | 2-2 | 0 | 3 | 3 | 1 | 7 | 0 | 1 | 0 | 0 | 21 |
| 14 | Sorolla, Jaume | | 4-6 | 0-0 | 0-0 | - 0 | 1 | 1 | 0 | 8 | - 0 | 1 | 0 | 1 | 15 |
| 10 | Bradford, Micah | | 2-3 | 1-1 | 3-5 | 0 | - 0 | 0 | 3 | 8 | 2 | 1 | 0 | 0 | 13 |
| 18 | Joseph, Max | | 2-4 | 0-0 | 1-2 | 2 | - 4 | 6 | 2 | 5 | 1 | 2 | 0 | 2 | 19 |
| (6 | Golder, Markus | | 3-6 | 1-2 | 3-4 | 0 | 5 | 5 | 2 | 10 | 2 | 1 | 1 | 0 | 18 |
| 12 | Linssen, Marten | | 0-3 | 0-0 | 3-4 | 2 | 1 | 3 | 2 | 3 | - 0 | 0 | 0 | 0 | 5 |
| 21 | Smits, Derrik | | 1-2 | 0-0 | 5-6 | 0 | - 4 | - 4 | 2 | 7 | 2 | 3 | 0 | 0 | 20 |
| 23 | McMillan, Mileek | | 1-3 | 1-2 | 0-0 | - 0 | 0 | 0 | 5 | 3 | 1 | 0 | 1 | 0 | 11 |
| 33 | Kiser, John | | 2-3 | 1-2 | 2-2 | 0 | 1 | 1 | 2 | 7 | 2 | 0 | 0 | 1 | 18 |
| | Team | | | | | 2 | 3 | 5 | | | | | | | |
| | Totals | | 29-55 | 9-16 | 27-37 | 6 | - 30 | - 36 | 24 | - 94 | 20 | 13 | 2 | 10 | 200 |
| | FG % 1st Half: 14-28 | 50.0% 7 | nd half: 15- | 27 55.61 | 6 Ga | | 9-55 | 52 | 78/ | | | | | | Deadhal |
| | FG % 1st Halt: 14-28 FG % 1st Halt: 4-9 | | nd half: 15- nd half: 5- | | | | 9-16 | 56 | | | | | | | Deadbal Rebound |
| | FT% 1st Half: 10-12 | 83.3% 2 | nd half: 17- | 25 68.0 | Ga | nc 2 | 27-37 | 73 | | | | | | | 3 |

SIUE 69 • 0-2
 #
 Piner

 05
 KINCHEN, Daniel

 13
 ELLIS, Christian

 14
 TORRIS, Julian

 14
 TORRIS, Julian

 16
 SIMAIONS, Keenn

 16
 SIMAIONS, Keenn

 17
 ACKSON, D.J.

 16
 STEWART, Keevin

 2
 BENTON, Justin

 24
 MCCOY, Jiylen

 25
 MCCOY, Jiylen

 7
 Term
 FG-FGA FG-FGA FT-FTA Off Def Tot 0-0 0-3 0-3 1-2 0-0 4-4 0-0 2-2 0-0 0-0 0-0 0-2 0-0 1-8 0-5 2-4 0-0 0-2 4-10 8-13 0-0 2-5 2 0 0-0 0-0 0-1 0-2 0-0 0-0 5-7 0-0 2-4 0
 2nd half:
 11-28
 39.3%
 Game:
 22-60
 36.7%

 2nd half:
 1-9
 11.1%
 Game:
 3-18
 16.7%

 2nd half:
 15-18
 83.3%
 Game:
 22-29
 75.9%
 FG % 1st Half: 11-32 34.4% 3FG % 1st Half: 2-9 22.2% FT % 1st Half: 7-11 63.6%

Officials: Ed Crenshaw, Ford Branch Jr., Mike O'Nei Technical fouls: Valparaiso-None. SIUE-None.

icore by periods
 1st
 2nd
 Total

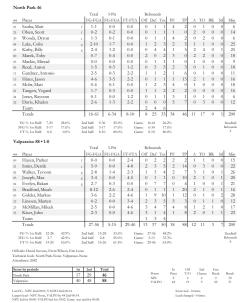
 42
 52
 94

 31
 38
 69

Last FG - VALPO 2nd-00:57, SIUE 2nd-01:42. Largest lead - VALPO by 27 2nd-00:57, SIUE by 2 1st-19509. VALPO below for 46:07. SIUE below 00:07. Comes may field for 02:41

Game #1 Friday, Nov. 10, 2017 Valpo 88, North Park 46

Official Basketball Box Score -- Game Totals -North Park vs Valparaiso 11-10-17 7:00 p.m. at Valparaiso, Ind. (ARC)



Game #4 Sunday, Nov. 19, 2017 Valpo 83, SE Louisiana 50

Official Basketball Box Score – Game Totals – Final Statistics SE Louisiana vs Valparaiso 11-19-17 3:00 pm at Valparaiso, Ind. (ARC) SE Louisiana 50 • 1-3 FG-FGA FT-FTA ## Player Off Def Tot Player Greenwood, Moses Currington, James Veal, Marlain Singleton, Jabbar Charleston, Keith Thomas, Quinton West, D'Angelo Polanco, Eddy Consule Reaches 5-13 3-8 2-6 2-7 1-2 0-1 0-1 3-8 1-1 0-5 1-3 1-4 4-5 2-2 2-2 0-0 0-0 3-5 0-0 2-2 29 22 0-2 0-1 0-0 0-4 0-1 0-1 0-1 1-4 4 3 0 3 0 0 0 1 0 2 31 33 27 6 4 0 2 1 2 1 0 4
1 21 0-0 0-1 Gonzalez, Bra Capps, Jordan 1
2 0 6 0 21 0 1 0 3 0 Team 17.52 1.15 15-23 200
 FG % 1st Half:
 8-22
 36.4%

 3FG % 1st Half:
 0-5
 0.0%

 FT % 1st Half:
 6-8
 75.0%

 2nd half:
 9-30
 30.0%

 2nd half:
 1-10
 10.0%

 2nd half:
 9-15
 60.0%
 Game: Game: Game: 17-52 1-15 15-23 Deadball Rebounds Valparaiso 83 • 4-0 Hayer Hazen, Parker Burton, Joe Sorolla, Jaume Walker, Tevonn Evelyn, Bakari Bradford, Micah Joseph, Max Golder, Markus 13 24 0-1 8-11 1-3 3-9 4-8 2-5 1-5 3-5 0-0 6-6 2-3 2-2 0 0-1 2-5 0-0 1-5 2-5 2-5 2-5 0-2 0-2 0-0 0-0 0-0 4-4 2-2 0-0 2-2 14 23 25 13 20 0 0 2 4 1 4 2 1 1 2 1 1 1 0 2 4 1 1 20 0 16 1 0-2 0-0 0-0 1-1 2-2 1-2 0-0 0-0 0-0 Linssen, Marten Smits, Derrik McMillan, Milee 0 0 0 2 1 3 3 6 3 12 1 4 1 Kiser, John 2 1 21 Team Totals 32-58 10-28 200 9-10 FG % 1st Half: 14-30 46.7% 2nd half: 18-28 64.3% Game: 32-58 55.2% 3FG % 1st Half: 4-14 28.6% 2nd half: 6-14 42.9% Game: 10-28 35.7% FT % 1st Half: 6-40 0.0% 2nd half: 9-10 90.0% Game: 9-10 90.0% Deadball Rebounds Officials: Jeff Campbell, Bead Gaston, Tyler Kampf Technical fouls: SE Louisiana-None. Valpaniso-None Attendance: 2651 Score h

| core by periods | İst | 2nd | Total |
|--|-----|-----|-------|
| SE Louisiana | 22 | 28 | 50 |
| Valparaiso | 32 | 51 | 83 |
| ast FG - SLU 2nd-04/02, VALPC arrest lead - SLU by 6 1st-17/24. | | | |



Men's Basketball Game Notes

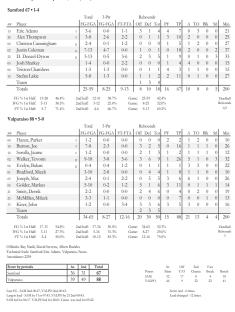
Contact: AARON LEAVITT Aaron.Leavitt@valpo.edu

Office: 219.464.6953 Cell: 219.476.6680 www.valpoathletics.com

Valpo Sports Media Relations Athletics-Recreation Center 1009 Union Street Valparaiso IN 46383

Game #5 Tuesday, Nov. 21, 2017 Valpo 88, Samford 67

Official Basketball Box Score – Game Totals – Final Statistics Samford vs Valparaiso 11-21-17 7:00 p.m. at Valparaiso, Ind. (ARC)



Game #8 Tuesday, Nov. 28, 2017 Valpo 72, Utah State 65

Official Basketball Box Score -- Game Totals -- Final Statistic Utah State vs Valparaiso 11-28-17 7:00 pm at Valparaiso, Ind. (ARC)

Utah State 65 • 4-4
 Player

 11
 DARGENTON, 4

 25
 BROWN JR., Dw

 03
 MERRILL, Sam

 24
 BRITO, Diogo

 30
 PORTER, Abel

 00
 ISBY, DeAngelo
 FG-FG 3-8 1-4
 Pro-Prov
 Pri-PriA

 0-0
 1-3

 0-1
 1-2

 3-11
 4-4

 1-3
 1-2

 0-1
 2-2

 1-10
 2-2

 1-10
 2-2

 0-0
 4-8

 0-1
 0-1

 1-1
 0-0

 3-5
 1-3
 6-16 3-6 0-1 2-16 ISHT, Deringelo
 STALL, Klay
 AINGE, Crew
 TAYLOR, Quinn
 HENSON, Daron 1-2 0-1 1-3 3-5 Team Totals 20-62 9-33 16-27 17 23 40 26 65 12 13 4 8 200 FG % 1st Half: 10-26 38.5% 3FG % 1st Half: 5-13 38.5% FT % 1st Half: 6-9 66.7% Game: 20-62 32.3% Game: 9-33 27.3% Game: 16-27 59.3% 2nd half: 10-36 27.8% 2nd half: 4-20 20.0% 2nd half: 10-18 55.6% Valparaiso 72 • 8-0
 ##
 Player

 00
 Hazen, Parker

 10
 Burton, Joe

 14
 Sorolla, Jaume

 02
 Walker, Tevonn
 Walker, Tevonn Evelyn, Bakari Bradford, Micah Joseph, Max Golder, Markus Linssen, Marten Smits, Derrik McMillan, Mileek 3-3 4-6 1-2 2-3 1-2 1-2 3-8 0-1 2-6 2-8 1-1 1-3 0-0 1-3 0-1 0-0 0-1 0-3 0-0 0-0 0-0 0-0 0-0 12 7 0-0 0-0 0-0 Kiser, John 18 26-61 2-13 18-25 49 22 8 200 72 10 FG % 1st Half: 12-32 37.5% 2nd half: 14-29 48.3% Game: 26-61 42.6% %G % 1st Half: 1-8 12.5% 2nd half: 1-5 20.0% Game: 2-13 15.4% FT % 1st Half: 9-12 75.0% 2nd half: 9-13 60.2% Game: 18-25 75.4% Deadball Rebounds ls: John Higgins, Eric Carry, David Hall Score by periods
 ist
 2nd
 Total

 31
 34
 65

 34
 38
 72

 In
 Off
 2nd
 Fast


 Points
 Paint
 T/O
 Chance
 Beack
 Bench

 USU
 18
 15
 18
 3
 26

 VALPO
 42
 21
 18
 8
 19
 Score tied - 3 times. Lead charged - 6 times Largest lead - USU by 4 1st-17:45, VALPO by 9 2nd-02:44.

Game #6 Friday, Nov. 24, 2017 Valpo 77, Kent State 67

Official Basketball Box Score -- Game Totals -- Final Statistics Kent State vs Valparaiso 11/24/17 7:30 p.m. at Savannah, Ga. - Savannah Civic Center



| | | | Total | 3-Ptr | | Rc | bound | ds . | | | | | | | |
|----|--|---|-----------------------------|--------|--------|-----|--------------|-----------|----|-----|-----|-----|-----|-----|--------|
| ** | Player | | FG-FGA | FG-FGA | FT-FTA | Off | Def | Tot | PF | TP | Α | то | Blk | Stl | Min |
| 10 | Hazen, Parker | f | 2-2 | 0-0 | 0-0 | 2 | 0 | 2 | 1 | - 4 | 0 | 2 | 0 | 0 | 10 |
| 10 | Burton, Joe | f | 1-7 | 1-5 | 2-2 | - 0 | 5 | 5 | 2 | 5 | - 0 | 2 | 2 | - 0 | 25 |
| 4 | Sorolla, Jaume | c | 0-0 | 0-0 | 0-0 | - 0 | - 0 | - 0 | 2 | - 0 | - 0 | - 0 | - 0 | - 0 | 5 |
| 2 | Walker, Tevonn | g | 5-12 | 0-4 | 7-8 | 1 | 3 | - 4 | 2 | 17 | 1 | 3 | 0 | 1 | - 28 |
| 14 | Evelyn, Bakari | g | 3-10 | 0-1 | 7-8 | 1 | - 0 | 1 | 1 | 13 | 6 | 2 | - 0 | 2 | - 30 |
| 10 | Bradford, Micah | | 0-0 | 0-0 | 0-0 | - 0 | 0 | 0 | 1 | - 0 | 1 | - 0 | 0 | 0 | 6 |
| 18 | Joseph, Max | | 2-4 | 0-1 | 0-0 | 1 | 2 | 3 | 0 | - 4 | 2 | 1 | - 0 | - 0 | 22 |
| 6 | Golder, Markus | | 5-7 | 2-3 | 3-3 | - 0 | 3 | 3 | 0 | 15 | 1 | 2 | 0 | 1 | - 15 |
| 12 | Linssen, Marten | | 5-5 | 0-0 | 2-5 | 1 | 6 | 7 | 3 | 12 | - 0 | - 0 | 1 | 2 | 21 |
| 21 | Smits, Derrik | | 2-3 | 0-0 | 1-2 | 2 | 1 | 3 | 5 | 5 | 1 | 1 | 0 | - 0 | 5 |
| 23 | McMillan, Mileek | | 1-2 | 0-1 | 0-0 | - 0 | 2 | 2 | 4 | 2 | - 0 | 2 | - 0 | - 0 | 12 |
| 33 | Kiser, John | | 0-1 | 0-0 | 0-0 | - 0 | 0 | 0 | 0 | - 0 | - 0 | - 0 | 0 | 0 | - 10 |
| | Team | | | | | - 0 | 3 | 3 | | | | 1 | | | |
| | Totals | | 26-53 | 3-15 | 22-28 | 8 | 25 | 33 | 21 | 77 | 12 | 16 | 3 | 6 | 200 |
| | FG % 1st Half: 14-25 56.0% FG % 1st Half: 1-9 11.1% | | sd half: 12- sd half: 2- | | | | 6-53 5-15 | 49. 20 | 1% | | | | | | Deadlo |

Blake Harris, Kevin Driver, Nick Meyer I fouls: Kent State-TEAM. Valparaiso-Burton, Joe

 1st
 2nd
 Total

 27
 40
 67

 34
 43
 77

Score by period

#21/21 Purdue 80 • 9-2

Last FG - VALPO 2nd-02:18, PURDUE 2nd-00:49. Largest lead - VALPO by 2 1st-19:38, PURDUE by 32 2nd-06:24. VALPO-bal Ga-02:02, PURDUE bal Ga-22:06, Comp. and Ga-02:25.

Game #9 Thursday, Dec. 7, 2017 #21/21 Purdue 80, Valpo 50

In Off 2nd Fast Points Paint T/O Chance Break Bench KENTST 25 10 9 9 19 VALPO 38 25 11 8 38

Score tied - 1 time.

Score tied - 4 times. Lead changed - 1 time

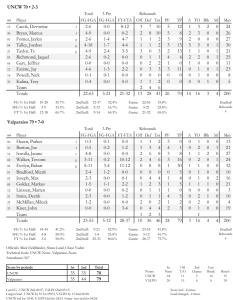
Official Basketball Box Score – Game Totals – Final Statistic Valparaiso vs #21/21 Purdue 12/07/17 6:30 PM ET at West Lafayette, Ind. / Mackey Arena

| | | | Total | 3-Ptr | | Ro | bound | ds | | | | | | | |
|-----------|--|---|---------------------------|--------|--------|-----|---------------|-----|----------|-----|-----|-----|-----|-----|--------|
| <i>aa</i> | Player | | FG-FGA | FG-FGA | FT-FTA | Off | Def | Tot | PF | TP | Α | то | Blk | Stl | Mir |
| 00 | Hazen, Parker | f | 0-3 | 0-2 | 0-0 | - 0 | 3 | 3 | 2 | 0 | - 0 | 2 | 1 | 0 | 15 |
| 14 | Sorolla, Jaume | с | 2-6 | 0-0 | 0-0 | 4 | 6 | 10 | 2 | - 4 | - 0 | - 0 | 0 | 1 | 21 |
| (2 | Walker, Tevonn | g | 4-12 | 1-3 | 1-2 | - 0 | 2 | 2 | 1 | 10 | - 0 | 1 | 0 | 2 | 23 |
| 04 | Evelyn, Bakari | g | 1-5 | 1-3 | 0-0 | 0 | 5 | 5 | 2 | 3 | 1 | - 4 | 0 | - 0 | 27 |
| 10 | Burton, Joe | g | 6-16 | 1-6 | 6-7 | 2 | 1 | 3 | 0 | 19 | - 0 | 2 | 0 | - 0 | 31 |
| 01 | Bradford, Micah | | 0-2 | 0-1 | 0-0 | 0 | 2 | 2 | 2 | 0 | 2 | 1 | 0 | 0 | - 10 |
| 03 | Joseph, Max | | 3-5 | 0-1 | 0.3 | - 0 | 2 | 2 | 3 | 6 | 1 | 1 | 0 | 1 | 22 |
| (6 | Golder, Markus | | 0-2 | 0-0 | 0-0 | 0 | 0 | - 0 | 2 | - 0 | - 0 | - 0 | 0 | - 0 | 12 |
| 12 | Linssen, Marten | | 1-3 | 0-0 | 0-0 | - 0 | 0 | - 0 | 1 | 2 | - 0 | 2 | 0 | - 0 | 5 |
| 21 | Smits, Derrik | | 2-5 | 0-0 | 0-0 | 2 | 1 | 3 | 1 | - 4 | - 0 | 3 | 2 | - 0 | 14 |
| 23 | McMillan, Mileek | | 1-1 | 0-0 | 0-0 | 0 | 2 | 2 | 5 | 2 | - 0 | 1 | 0 | - 0 | 10 |
| 33 | Kiser, John | | 0-0 | 0-0 | 0-0 | 0 | 2 | 2 | 2 | 0 | - 0 | - 0 | 0 | 0 | - 10 |
| | Team | | | | | 2 | 2 | - 4 | | | | 1 | | | |
| | Totals | | 20-60 | 3-16 | 7-12 | 10 | 28 | 38 | 23 | 50 | - 4 | 18 | 3 | - 4 | 200 |
| | FG % 1st Half: 8-26 30.8% FG % 1st Half: 0-7 0.0% | | d half: 12- d half: 3- | | | | 10-60 3-16 | | 3% 8% | | | | | | Deadlo |

| | | | Total | 3-Ptr | | Rc | boun | ds . | | | | | | | |
|---------------|--|------|--|------------|--------|-----|----------------------|------|----------------|------|-----|---------------|-----|-----|------------------------|
| <i>aa</i> | Player | | FG-FGA | FG-FGA | FT-FTA | Off | Def | Tot | PF | TP | Λ | то | Blk | Stl | Mi |
| 12 | Edwards, Vincent | f | 6-12 | 1-4 | 2-2 | 1 | 8 | 9 | 0 | 15 | - 3 | 2 | - 0 | 2 | 2 |
| 44 | Haas, Isaac | с | 2-6 | 0-0 | 6-6 | 1 | 3 | - 4 | 0 | 10 | 2 | - 0 | 2 | - 0 | 2 |
| 63 | Edwards, Carsen | g | 5-11 | 0-3 | 4-6 | - 0 | - 4 | - 4 | 2 | 14 | 1 | 3 | 0 | - 0 | 2 |
| 11 | Thompson, P.J. | g | 3-5 | 2-4 | 0-0 | - 0 | 1 | 1 | 1 | 8 | - 0 | 1 | 0 | 1 | 2 |
| 31 | Mathias, Dakota | g | 3-8 | 2-6 | 0-0 | - 0 | 1 | 1 | 2 | 8 | - 3 | 1 | 0 | 1 | 2 |
| (6 | Ewing, Eden | | 2-3 | 0-0 | 0-0 | - 0 | 0 | 0 | 0 | - 4 | - 0 | - 0 | 0 | 0 | |
| 14 | Cline, Ryan | | 2-4 | 2-3 | 0-0 | - 0 | - 4 | - 4 | 1 | 6 | 2 | 1 | 0 | - 0 | 1 |
| 15 | Luce, Tommy | | 0-0 | 0-0 | 1-2 | - 0 | 0 | - 0 | 0 | 1 | 1 | - 0 | 0 | - 0 | |
| 20 | Eastern, Nojel | | 1-4 | 0-0 | 1-3 | 2 | 2 | - 4 | 2 | 3 | - 3 | 1 | 1 | 2 | 2 |
| 23 | Taylor, Jacquil | | 1-3 | 0-1 | 1-2 | - 0 | 2 | 2 | 0 | 3 | - 0 | - 0 | 2 | 1 | |
| 24 | Eifert, Grady | | 0-0 | 0-0 | 0-0 | 1 | - 0 | 1 | 0 | - 0 | - 0 | - 0 | 0 | - 0 | |
| 32 | Haarms, Matt | | 3-6 | 0-0 | 2-3 | 2 | - 4 | 6 | 1 | 8 | 1 | - 0 | 2 | 0 | 1 |
| | Team | | | | | 1 | 3 | - 4 | | | | | | | |
| | Totals | | 28-62 | 7-21 | 17-24 | 8 | 32 | 40 | 9 | 80 | 16 | 9 | 7 | 7 | 20 |
| 3 | FG % 1st Half: 14-30 46.7% FG % 1st Half: 4-11 36.4% FT % 1st Half: 4-6 66.7% | 21 | d half: 14- d half: 3- d half: 13- | 10 30.05 | Ga | nc: | 8-62 7-21 7-24 | 33. | 2% 3% 8% | | | | | | Dendk kebour 3,1 |
| Tech Atter | ials: Terry Wymer, Paul Szele, Donnie Ep nical foals: Valparaiso-None. #21/21 Pa ulance: 14232 | rduc | None. | | | | | | In | 0 | | 2nd | F | | |
| | te by periods 10 | | | otal 50 | | | Print | | In | - T/ | | 2nd Chance | | | Bene |
| | uraiso 1 | | | | | | VAL | 20 | 32 | 10 | | 11 | | | 14 |
| #21 | /21 Pundue 3 | 6 I | 44 : | 80 | | | PIRI | | 3.4 | 11 | | 15 | | | 25 |

Game #7 Saturday, Nov. 25, 2017 Valpo 79, UNCW 70

Official Basketball Box Score -- Game Totals -- Final Statistics UNCW vs Valparaiso 11/25/17 7:30 p.m. at Savannah, Ga. - Savannah Civic Center



Game #10 Saturday, Dec. 9, 2017 Ball State 71, Valpo 70

Official Basketball Box Score -- Game Totals -- Final Statistics Valparaiso vs Ball State 12/9/17 2 p.m. at Muncie, Ind. (Worthen Arena)

Valparaiso 70 • 8-2

| | | | Total | 3-Ptr | | Re | boun | ls | | | | | | | |
|-------|--|-----------|--------------|----------|--------|------------|-------|-----|-------------|----------|---------|---------------|----------|-----|----------|
| 22 | Player | | FG-FGA | FG-FGA | FT-FTA | Off | Def | Tot | PF | TP | Α | то | Blk | Stl | Min |
| 00 | Hazen, Parker | f | 0-0 | 0-0 | 0-0 | 1 | 1 | 2 | 2 | 0 | 0 | 2 | 0 | 0 | 12 |
| 14 | Sorolla, Jaume | с | 2-3 | 0-1 | 0-0 | 1 | 1 | 2 | 2 | - 4 | 1 | 0 | 1 | - 0 | 9 |
| 04 | Evelyn, Bakari | 5 | 5-10 | 2-5 | 2-2 | 1 | - 4 | 5 | 2 | 14 | 6 | 4 | 0 | 2 | 36 |
| 05 | Golder, Markus | 8 | 3-8 | 1-1 | 1-2 | - 0 | 7 | 7 | 2 | 8 | 1 | 2 | 1 | - 0 | 26 |
| 10 | Burton, Joe | 8 | 6-11 | 4-8 | 1-1 | - 0 | 3 | - 3 | 2 | 17 | - 0 | 2 | 2 | - 0 | 26 |
| 00 | Bradford, Micah | | 1-4 | 1-3 | 0-0 | - 0 | 1 | 1 | 1 | 3 | 2 | 0 | 0 | 1 | 12 |
| 03 | Joseph, Max | | 3-6 | 0-0 | 2-3 | 4 | 7 | 11 | 2 | 8 | 3 | 3 | 0 | 2 | 32 |
| 12 | Linssen, Marten | | 0-1 | 0-0 | 0-0 | - 0 | 0 | - 0 | 1 | 0 | 1 | - 0 | 1 | - 0 | 3 |
| 21 | Smits, Derrik | | 3-4 | 0-0 | 6-8 | 1 | 5 | 6 | 2 | 12 | 1 | 4 | 0 | - 0 | 22 |
| 23 | McMillan, Mileek | | 1-3 | 1-2 | 0-0 | - 0 | 1 | 1 | 2 | 3 | 0 | 1 | 0 | - 0 | 9 |
| 33 | Kiser, John | | 0-3 | 0-2 | 1-2 | 1 | - 0 | - 1 | 0 | 1 | 1 | - 0 | 0 | - 0 | 13 |
| _ | Team | | | | | 0 | - 0 | - 0 | | | | | | | |
| | Totals | | 24-53 | 9-22 | 13-18 | 9 | 30 | 39 | 18 | 70 | 16 | 18 | 5 | 5 | 200 |
| | FG % 1st Half: 11-27 40.7% | 2 | ad half: 13- | 26 50.01 | Ga | mc 2 | 4-53 | 45 | 3% | | | | | | Deadball |
| | FG % 1st Half: 5-13 38.5% | | ad half: 4 | | | | -22 | | 9% | | | | | | Rebounds |
| | FT % 1st Half: 4-5 80.0% | 21 | ad half: 9-1 | 3 69.29 | 6 Ga | me: 1 | 3-18 | 72 | 2% | | | | | | 0 |
| Bai | ll State 71 • 6-4 | | | | | | | | | | | | | | |
| | | | Total | 3.Ptr | | Re | hours | k | | | | | | | |
| | Player | | EC ECA | FG-FGA | FLETA | Off | Def | Tot | PF | TP | Δ | то | Blk | Stl | Min |
| 14 | MALLERS, Kyle | f | 3-8 | 0-3 | 4-5 | 4 | 2 | 6 | 1 | 10 | 2 | 0 | 1 | 1 | 31 |
| 25 | TEAGUE, Tahjai | f | 2-5 | 0-1 | 0-0 | 0 | 2 | 2 | 4 | 4 | 0 | 2 | 1 | 1 | 14 |
| 25 | WALKER, Jontrell | 5 | 2-5 | 2-5 | 2-2 | 0 | 0 | 0 | 1 | 8 | 0 | 0 | 0 | 0 | 24 |
| 62 | PERSONS, Tayler | 5 | 9-17 | 3-4 | 2-2 | 1 | 4 | 5 | 3 | 23 | 5 | 4 | 0 | 1 | 30 |
| 34 | SELLERS, Sean | 5 | 2.7 | 0-3 | 2-4 | 0 | 5 | 5 | 3 | 6 | 1 | 0 | 0 | 1 | 27 |
| 05 | EL-AMIN, Ishmael | 5 | 0-1 | 0-1 | 0-0 | 0 | 0 | 0 | 1 | 0 | 3 | 1 | 0 | 0 | 14 |
| 15 | GUNN, Zach | | 0-1 | 0-1 | 0-0 | 1 | 2 | 3 | 1 | 0 | 0 | 2 | 0 | 0 | 9 |
| 22 | TYLER, Jeremie | | 4-6 | 2-4 | 0-1 | 0 | 3 | 3 | 1 | 10 | 1 | 1 | 1 | 3 | 25 |
| 24 | MOSES, Trey | | 5-10 | 0-0 | 0-4 | 2 | 5 | 7 | 3 | 10 | 6 | 1 | 2 | 0 | 26 |
| | Team | | | | | 0 | 2 | 2 | | | | | - | | |
| _ | Totals | | 27-60 | 7-22 | 10-18 | 8 | 25 | 33 | 18 | 71 | 18 | 11 | 5 | 7 | 200 |
| | FG % 1st Half: 9-27 33.3% | | d half: 18- | 33 54.59 | | , mc: 2 | 7-60 | | 0% | | | | | | Deadball |
| | FG % 1st Half 2.9 22.2% | | ad half 5. | | | | 1.22 | | 8% | | | | | | Reboards |
| | FT % 1st Half: 9-13 (9.2% | 2 | ad half: 1- | 5 20.09 | 6 Ga | me: 1 | 0-18 | 55 | 6% | | | | | | 3 |
| ~~ | | | | | | | | | | | | | | | |
| | tials: Glen Mayborg, Frank Spencer, T nical fouls: Valparaiso-None. Ball Stat | | | | | | | | | | | | | | |
| | adance: 5009 | | | | | | | | | | | | | | |
| 0 | | | 2nd T | otal | | | | | | | | | | | |
| | re by periods | 1st 31 | | 70 | | | Point | | In Paint | 01 T/ | | 2nd Thance | F: Br | | Bench |
| | state | 29 | | 71 | | | VAL | 0 | 26 | 8 | | 9 | 6 | | 27 |
| DGI | Sale | 2) | 74 | /1 | | | BSU | | 34 | 13 | | 15 | 1 | | 20 |
| Last | FG - VALPO 2nd-03:38, BSU 2nd-00:03. | | | | | | | | Se | ore tied | - 6 tim | es. | | | |
| Large | st lead - VALPO by 7 2nd-06:37, BSU by 1 | | | | | | | | L | ad chan | ged - 1 | 2 times | | | |
| VAL | PO led for 23:10. BSU led for 11:17. Game | was be | d for 05:33. | | | | | | | | | | | | |
| | | | | | | | | | | | | | | | |



Men's Basketball Game Notes

Contact: AARON LEAVITT Aaron.Leavitt@valpo.edu

Office: 219.464.6953 Cell: 219.476.6680 www.valpoathletics.com

Valpo Sports Media Relations Athletics-Recreation Center 1009 Union Street Valparaiso IN 46383

Game #11 Thursday, Dec. 14, 2017 Northwestern 84, Valpo 50

| | lparaiso 50 • 8-3 | | | | | | | | | | | | | | |
|--|---|---|---|--|---|--|--|---|---|-----------------------------------|-----------------------------|--------------------------------------|----------------------------|--------------------------------------|--|
| | | | Total | 3-Ptr | | Rel | bound | ls | | | | | | | |
| ** | Player | | FG-FGA | FG-FGA | FT-FTA | Off | Def | Tot | PF | TP | Α | то | Blk | Stl | Min |
| 05 | Golder, Markus | f | 3-6 | 2-2 | 2-2 | 1 | 5 | 6 | 5 | 10 | 1 | 3 | 0 | 1 | 27 |
| 10 | Burton, Joe | £ | 3-6 | 3.5 | 7-10 | 0 | 1 | 1 | 2 | 16 | 2 | 2 | 1 | 0 | 30 |
| 14 | Sorolla, Jaume | c | 2-4 | 0.0 | 0-0 | 1 | 1 | 2 | 2 | - 4 | 0 | 3 | 1 | 0 | 18 |
| 04 | Evelyn, Bakari | 5 | 1-5 | 0.2 | 0-0 | 0 | 1 | 1 | 2 | 2 | 2 | - 4 | 0 | 1 | 26 |
| 33 | Kiser, John | | 1-2 | 0-1 | 0-0 | 1 | 5 | 6 | 3 | 2 | 0 | 0 | 0 | 0 | 24 |
| 00 | Hazen, Parker | | 0-1 | 0-0 | 0-0 | 0 | 0 | 0 | 0 | 0 | 0 | 1 | 0 | 0 | 4 |
| 01 | Bradford, Micah | | 3-6 | 2.4 | 1-5 | 0 | -4 | - 4 | 0 | - 9 | 3 | 0 | 0 | 1 | 26 |
| 03 | Joseph, Max | | 0-2 | 0-1 | 2-2 | 0 | 2 | 2 | 0 | 2 | 0 | 0 | 0 | 0 | 16 |
| 12 | Linssen, Marten | | 0-2 | 0.0 | 0-2 | 1 | -4 | 5 | 4 | - 0 | 0 | 1 | 1 | 1 | 11 |
| 21 | Smits, Derrik | | 1-2 | 0-0 | 1-2 | 1 | 1 | 2 | 2 | 3 | 0 | 3 | 1 | 0 | 10 |
| 23 | McMillan, Mileek | | 1-3 | 0.2 | 0-0 | 0 | 0 | 0 | 3 | 2 | 0 | 4 | 0 | 0 | 8 |
| | Team | | | | | 0 | 0 | 0 | | | | | | | |
| | Totals | | 15-39 | 7-17 | 13-23 | 5 | 24 | 29 | 23 | 50 | 8 | 21 | 4 | 4 | 200 |
| | FG % 1st Half 9-21 42.97 FG % 1st Half 4-10 40.07 FT % 1st Half 4-6 66.77 | 6 2 | ud half: 6- ud half: 3 ud half: 9, | 7 42.95 | 6 Ga | | 5-39 -17 | | 5% 2% | | | | | 3 | Deadha Ieboura 4 |
| ** | Player | | Total FG-FGA | 3-Ptr FG-FGA | FT-FTA | Rel Off | bound Def | ls Tot | PF | TP | А | то | Blk | Stl | Min |
| 04 | Vic Law | ſ | 5.9 | 5.7 | 3-3 | 0 | - 4 | 4 | 3 | 18 | 3 | 0 | 0 | 1 | 25 |
| 05 | Dererk Pardon | c | 2.7 | 0.0 | 5-6 | 2 | -4 | 6 | 3 | 9 | 3 | 1 | 0 | 0 | 20 |
| 2) | Scottie Lindsey | 5 | 5-10 | 2-5 | 1-2 | 0 | 1 | 1 | 0 | 13 | 3 | 0 | 0 | 1 | 29 |
| 30 | Bryant McIntosh | 5 | 4-7 | 0.2 | 0-0 | 0 | 2 | 2 | 1 | 8 | 5 | 1 | 0 | 2 | 25 |
| 35 | Aaron Falzon | 5 | 2-4 | 2-2 | 0-0 | 0 | 1 | 1 | 0 | 6 | 2 | - 0 | 2 | - 0 | 15 |
| | | | | | | | | | | | | | | | 4 |
| | Charlie Hall | | 0-0 | 0-0 | 0-0 | 0 | 0 | - 0 | 0 | - 0 | - 0 | - 0 | 1 | - 0 | |
| 10 | Anthony Gaines | | 0-0 2-4 | 0-0 | 0.0 2.2 | 0 | 2 | 2 | 2 | 6 | 2 | 1 | 1 | 2 | 22 |
| 10 11 | Anthony Gaines Isiah Brown | | 2-4 1-1 | | 2-2 2-2 | 0 | | | 2 2 | 6 4 | 2 | | 1 | | |
| 10 11 12 | Anthony Gaines Isiah Brown Jordan Ash | | 2-4 | 0-0 | 2-2 | 0 | 2 | 2 0 1 | 2 2 1 | 6 4 5 | 2 | 1 | 1 | 2 0 0 | 22 |
| 10 11 12 23 | Anthony Gaines Isiah Brown Jordan Ash Barret Benson | | 2-4 1-1 | 0-0 | 2-2 2-2 | 0 0 1 1 | 2 0 0 | 2 0 1 2 | 2 2 1 5 | 6 4 5 3 | 2 | 1 | 1 0 0 | 2 | 22 11 11 11 |
| 10 11 12 23 25 | Anthony Gaines Isiah Brown Jordan Ash Barret Benson Tino Malnati | | 2-4 1-1 2-5 | 0-0 0-0 1-2 | 2-2 2-2 0-0 | 0 0 1 0 0 | 2 0 0 1 2 | 2 0 1 | 2 2 1 5 0 | 6 4 5 3 0 | 2 0 0 | 1 0 0 1 | 1 0 0 | 2 0 0 1 0 | 22 11 11 |
| 10 11 12 23 25 33 | Anthony Gaines Isiah Brown Jordan Ash Barret Benson | | 2-4 1-1 2-5 1-3 | 0-0 0-0 1-2 0-0 | 2-2 2-2 0-0 1-2 | 0 0 1 1 | 2 0 0 1 2 5 | 2 0 1 2 | 2 2 1 5 | 6 4 5 3 | 2 0 0 0 0 | 1 0 0 | 1 0 0 | 2 0 0 | 22 11 11 11 |
| 10 11 12 23 25 33 | Anthony Gaines Isiah Brown Jordan Ash Barret Benson Tino Malnati Gavin Skelly Team | | 2-4 1-1 2-5 1-3 0-0 4-11 | 0-0 0-0 1-2 0-0 0-0 2-4 | 2-2 2-2 0-0 1-2 0-0 2-4 | 0 0 1 1 0 5 1 | 2 0 0 1 2 5 2 | 2 0 1 2 2 10 3 | 2 2 1 5 0 0 | 6 4 5 3 0 12 | 2 0 0 0 0 | 1 0 0 1 1 2 | 1 0 0 0 1 | 2 0 1 0 2 | 22 11 11 11 3 24 |
| 10 11 12 23 25 33 | Anthony Gaines Isiah Brown Jordan Ash Barret Benson Tino Malnati Gavin Skelly | | 2-4 1-1 2-5 1-3 0-0 | 0-0 0-0 1-2 0-0 0-0 | 2-2 2-2 0-0 1-2 0-0 | 0 0 1 1 0 5 | 2 0 0 1 2 5 | 2 0 1 2 2 10 | 2 2 1 5 0 | 6 4 5 3 0 | 2 0 0 0 0 | 1 0 0 1 | 1 0 0 0 | 2 0 0 1 0 | 22 11 11 11 3 24 |
| 10 11 12 23 25 33 | Anthony Gaines Isiah Brown Jordan Ash Barret Benson Tino Mahati Gavin Skelly Team Totals | 6 2 | 2-4 1-1 2-5 1-3 0-0 4-11 28-61 | 0-0 0-0 1-2 0-0 0-0 2-4 12-22 | 2-2 2-2 0-0 1-2 0-0 2-4 16-21 | 0 0 1 1 0 5 1 10 | 2 0 1 2 5 2 24 | 2 0 1 2 10 3 34 | 2 2 1 5 0 0 17 | 6 4 5 3 0 12 | 2 0 0 0 0 | 1 0 0 1 1 2 | 1 0 0 0 1 | 2 0 1 0 2 9 | 22 11 11 11 3 24 200 |
| 10 11 12 23 25 33 44 | Anthony Gaines Isiah Brown Jordan Ash Barret Benson Tino Malnati Gavin Skelly Team | | 2-4 1-1 2-5 1-3 0-0 4-11 | 0-0 0-0 1-2 0-0 0-0 2-4 12-22 26 46.2 | 2-2 2-2 0-0 1-2 0-0 2-4 16-21 | 0 0 1 1 0 5 1 | 2 0 1 2 5 2 24 8-61 | 2 0 1 2 2 10 3 34 45 | 2 2 1 5 0 0 17 | 6 4 5 3 0 12 | 2 0 0 0 0 | 1 0 0 1 1 2 | 1 0 0 0 1 | 2 0 1 0 2 9 | 22 11 11 11 3 24 200 Deadba |
| 10 11 12 23 25 33 44 | Anthony Gaines Isiah Brown Jordan Ash Barret Benson Tino Malnati Gavin Skelly Team Totals FG % Is Half 16-35 45.77 | 6 2 | 2-4 1-1 2-5 1-3 0-0 4-11 28-61 ad half 12 | 0-0 0-0 1-2 0-0 0-0 2-4 12-22 26 46.29 8 62.59 | 2-2 2-2 0-0 1-2 0-0 2-4 16-21 | 0 0 1 1 0 5 1 10 mc 2 | 2 0 1 2 5 2 24 8-61 2-22 | 2 0 1 2 2 10 3 34 45 54 | 2 2 1 5 0 0 0 17 9% | 6 4 5 3 0 12 | 2 0 0 0 0 | 1 0 0 1 1 2 | 1 0 0 0 1 | 2 0 1 0 2 9 | 22 11 11 3 24 200 |
| 10 11 12 23 25 33 44 00f6 Tech | Anthony Gaines Isiah Brown Jordan Ash Barret Benson Tino Malnati Gavin Skelly Team Totals RG % 1st Hafi 16-35 845 % 1st Hafi 16-35 850 | 6 2 6 2 en, Rob Ri | 2-4 1-1 2-5 1-3 0-0 4-11 28-61 d half: 12 d half: 12 sy | 0-0 0-0 1-2 0-0 0-0 2-4 12-22 26 46.29 8 62.59 | 2-2 2-2 0-0 1-2 0-0 2-4 16-21 | 0 0 1 1 0 5 1 10 mc 2 mc 1 | 2 0 1 2 5 2 24 8-61 2-22 | 2 0 1 2 2 10 3 34 45 54 | 2 2 1 5 0 0 0 17 9% 5% | 6 4 5 3 0 12 | 2 0 0 0 0 | 1 0 0 1 1 2 | 1 0 0 0 1 | 2 0 1 0 2 9 | 22 11 11 11 3 24 200 Deadba |
| 10 11 12 23 25 33 44 Offic Tech | Anthony Gaines Isiah Brown Jordan Ash Barret Benson Timo Malnai Gavin Skelly Team Totals Kö % In Half 6-35 Kö % In Half 6-35 Kö % In Half 6-35 Triff % In Half 4-5 Bornei fuld: 7-14 Triff % In Half 4-5 Bornei fuld: 7-14 Bornei fuld: 7-14 Bornei fuld: 7-14 Bornei fuld: 7-14 Statistic 8-30 | 6 2 6 2 en, Rob Ri | 2-4 1-1 2-5 1-3 0-0 4-11 28-61 ad half: 12 ad half: 12 cy ione. | 0-0 0-0 1-2 0-0 0-0 2-4 12-22 26 46.29 8 62.59 | 2-2 2-2 0-0 1-2 0-0 2-4 16-21 | 0 0 1 1 0 5 1 10 mc 2 mc 1 | 2 0 1 2 5 2 24 8-61 2-22 | 2 0 1 2 2 10 3 34 45 54 | 2 2 1 5 0 0 0 17 9% 5% | 6 4 5 3 0 12 | 2 0 0 0 0 1 | 1 0 0 1 1 2 | 1 0 0 0 1 | 2 0 0 1 0 2 9 | 22 11 11 11 3 24 200 Deadba |
| 10 11 12 23 25 33 44 0.0ffb Tech Anne Scor | Anthony Gaines Isiah Brown Jordan Ash Barret Benson Timo Malnai Gavin Skelly Team Totals Kt % Is Haff 16-35 45.7 Totals Kt % Isi Haff 4-3 80.07 FT% Isi Haff 4-3 80.07 FT% Isi Haff 4-3 80.07 | 6 2 6 2 en, Rob Ri Investern-? | 2-4 1-1 2-5 1-3 0-0 4-11 28-61 ad half: 12 ad half: 12 so that 12 cy tone. 2nd 1 | 0.0 0.0 1.2 0.0 0.0 2.4 12.22 26 46.25 8 62.55 16 75.05 | 2-2 2-2 0-0 1-2 0-0 2-4 16-21 | 0 0 1 1 0 5 1 10 mc 1 mc 10 | 2 0 0 1 2 5 2 2 2 4 6-61 2-22 5-21 Points | 2 0 1 2 2 10 3 4 5 4 5 4 76 | 2 2 1 5 0 0 0 17 9% 5% 2% | 6 4 5 3 0 12 84 | 2 0 0 0 1 19 | 1 0 0 1 1 2 7 7 | 1 0 0 0 1 5 | 2 0 0 1 0 2 9 9 | 22 11 11 11 3 24 200 Deadba 4,1 Bench |
| 10 11 12 23 25 33 44 01f6 Tech Ante Son | Anthony Gaines Isiah Brown Jordan Ash Barret Benson Timo Mahaai Gavin Skelly Team Totals RC% Isia Hafi. 16-35. 45:77 RC% Isia Hafi. 16:45. 45:70 RC% Isia Hafi. 16:70 RC% | 6 2 6 2 en, Rob Ri Investern-3 | 2.4 1-1 2.5 1-3 0.0 4-11 28-61 ad half: 12 ad half: 12 ad half: 12 so that 12 cy conc. 2nd 1 24 | 0.0 0.0 1-2 0.0 0.0 2.4 12-22 26 46.29 8 62.3 16 75.09 ostal | 2-2 2-2 0-0 1-2 0-0 2-4 16-21 | 0 0 1 1 0 5 1 10 mc 1 mc 10 | 2 0 0 1 2 5 2 2 4 4-61 2-22 5-21 | 2 0 1 2 2 10 3 4 5 4 5 4 76 | 2 2 1 5 0 0 0 17 5% 2% | 6 4 5 0 12 84 | 2 0 0 0 1 19 | 1 0 0 1 1 2 7 | 1 0 0 0 1 5 | 2 0 0 1 0 2 9 | 22 11 11 11 3 24 200 Deadba 4,1 |

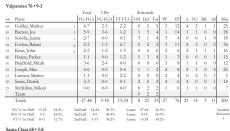
Game #14 Thursday, Dec. 28, 2017 Indiana State 73, Valpo 64

Official Basketball Box Score -- Game Totals -- Final Statistics Valparaiso vs Indiana State

| ¥., | | ~ | | | | | | | | | | | | | |
|-----------|---|---------------|---------------|----------|--------|------|----------|-----|-------------|---------------------|--------|--------------|----------|----------|-------|
| vai | paraiso 64 • 9-5, 0-1 MV | C | Total | 3-Ptr | | | bound | | | | | | | | |
| | ni | | FG-FGA | | FT-FTA | | Def | | PF | TP | Λ | то | Blk | Stl | Mi |
| aur. | Player | | | | | | | | PT 1 | | 0 | | | | M |
| 00 | Hazen, Parker | | 0-1 | 0-1 | 0-0 | 0 | 0 | 0 | | 0 | | 1 | 0 | 0 | |
| 02 | Walker, Tevonn | * | 6-17 | 2-10 | 5-8 | 1 | 4 | 5 | 3 | 19 | 1 | 2 | 0 | 1 | 2 |
| 04 | Evelyn, Bakari | | | 5-6 | | | | 1 | 2 | 19 | | 4 | 0 | 0 | 3 |
| 05 | Golder, Markus | | 0-3 | 0-2 | 0-0 | 0 | 0 | 0 | 3 | 0 | 0 | 3 | 0 | 2 | 1 |
| 14 | Sorolla, Jaume | | 1-1 | 0-0 | 0-0 | 2 | 0 | 2 | 2 | 2 | 0 | 1 | 0 | 1 | 1 |
| 01 | Bradford, Micah | | 1-4 | 1-4 | 0-0 | 0 | 2 | 2 | 1 | 3 | 1 | 2 | 0 | 0 | 1 |
| 03 | Joseph, Max | | 4-6 | 0-0 | 5+7 | 2 | 5 | | 4 | 13 | 1 | 3 | 0 | 2 | 3 |
| 12 | Linssen, Marten | | 1-2 | 0-0 | 0-0 | 1 | - 4 | 5 | 2 | 2 | 2 | 2 | 0 | 1 | 1 |
| 21 | Smits, Derrik | | 0-1 | 0-0 | 0-2 | - 0 | 1 | 1 | 2 | - 0 | 0 | 3 | 0 | 0 | |
| 23 | McMillan, Mileek | | 2-4 | 0-2 | 0-0 | - 0 | 1 | 1 | 2 | 4 | 1 | - 0 | - 0 | - 0 | 1 |
| 33 | Kiser, John | | 1-1 | 0-0 | 0-0 | - 0 | 0 | - 0 | 1 | 2 | 1 | 0 | 0 | 1 | 1 |
| | Team | | | | | - 0 | 1 | - 1 | | | | - 1 | | _ | |
| | Totals | | 23-48 | 8-25 | 10-17 | 6 | 19 | 25 | 23 | 64 | 8 | 22 | 0 | 8 | 20 |
| | FG % 1st Half: 11-19 | 57.9% | 2nd half: 1 | 12-29 41 | 4% Ga | ime: | 23-48 | | \$7.9% | | | | | | Dcad |
| | | | | | | ime: | 8-25 | | 32.0% | | | | | | Rebou |
| | FT% 1st Half: 4-6 | 66.7% | 2nd half: | 6-11 54 | 5% Ga | ime: | 10-17 | | 58.8% | | | | | | 3 |
| 44F 32 | Player Barnes, Jordan | | FG-FGA 5-7 | 4-5 | 4-7 | 0 | Def 5 | 5 | PF 2 | TP 18 | A 3 | TO 8 | Blk 0 | Stl 2 | |
| 02 | Barnes, Jordan | | 5-7 | 4-5 | 4-7 | 0 | 5 | 5 | 2 | 18 | 3 | 8 | 0 | 2 | 3 |
| 04 | Scott, Brenton | | 5-7 | 2-3 | 3-4 | - 0 | - 4 | 4 | 3 | 15 | 0 | 3 | 0 | 2 | 2 |
| 13 | Hughes, Clayton | | 2-6 | 1-5 | 0-2 | - 0 | 1 | 1 | 3 | 5 | 1 | - 0 | 0 | 2 | 2 |
| 25 | Davis, Qiydar | | 3-3 | 1-1 | 4-4 | 1 | - 4 | 5 | 3 | 11 | 3 | 1 | 0 | 3 | - 2 |
| 34 | Murphy, Brandon | | 0-2 | 0-0 | 2-4 | 1 | 2 | - 3 | 2 | 2 | 0 | - 4 | 0 | 1 | - 2 |
| 05 | Kessinger, Bronson | | 3-4 | 0-0 | 2-2 | 2 | 0 | 2 | - 0 | 8 | 0 | 1 | 0 | - 0 | 1 |
| 11 | Key, Tyreke | | 2-8 | 1-3 | 4-4 | 1 | 3 | - 4 | 1 | - 9 | 2 | 1 | 0 | 1 | - 2 |
| 24 | Deady, Matt | | 0-0 | 0-0 | 0-0 | - 0 | 0 | - 0 | 1 | - 0 | 0 | 1 | 0 | - 0 | |
| 35 | Thomas, Devin | | 1-2 | 1-1 | 0-0 | - 0 | 0 | - 0 | 4 | 3 | 1 | 1 | 0 | 1 | |
| 41 | Rickman, Emondre | | 1-3 | 0-0 | 0-2 | 1 | 2 | 3 | 0 | 2 | - 0 | 0 | 1 | - 0 | 1 |
| | Team | | | | | 0 | 2 | 2 | | | | | | | |
| | Totals | | 22-42 | 10-18 | 19-29 | 6 | 23 | 29 | 19 | 73 | 10 | 20 | 1 | 12 | 20 |
| | | | | | | ime: | 22-42 | - 3 | 52.4% | | | | | | Dead |
| | | | | | | | 10-18 | | 55.6% | | | | | | Rebou |
| | FT% 1st Half: 4-9 | 44.4% | 2nd half: 1 | 15-2) 75 | .0% Ga | ime: | 19-29 | | \$5.5% | | | | | | 5 |
| Fech | ials: Ed Crenshaw, Bret Smith, nical fouls: Valparaiso-None. Ir adance: 3269 | | | | | | | | | | | | | | |
| Sco | re by periods | lst | | Total | | | Prints | | In Paint | OF T/I | | 2nd Dance | E Bo | | Bene |
| | varaiso | 30 | 34 | 64 | | | VALE | | Pant 28 | 21 | | ,hance 11 | : 18n | | 24 |
| Inđi | ana State | 27 | 46 | 73 | | | INS | | 20 | 28 | | 13 | è | | 22 |
| large | FG - VALPO 2nd-00:41, INS 2nd- st lead - VALPO by 3 1st-00:55, IN PO led for 0:604, INS led for 31:04 | S by 12 1st-1 | | | | | | | | ore tied ad chan | | | | | |

Game #12 Monday, Dec. 18, 2017 Valpo 76, Santa Clara 68

Official Basketball Box Score -- Game Totals -- Final Statistics Valparaiso vs Santa Clara 12/18/17 7 p.m. at Leavey Center (Santa Clara, Calif.)



| 34 | ina ciara 08 - 5*8 | | | | | | | | | | | | | | |
|----|---------------------------|---|--------------|---------|--------|-----|-------|-----|-----|-----|-----|-----|-----|-----|----------|
| | | | Total | 3-Ptr | | R | boun | ds | | | | | | | |
| пп | Player | | FG-FGA | FG-FGA | FT-FTA | Off | Def | Tot | PF | TP | A | TO | Blk | Stl | Min |
| 04 | PUGH, Jarvis | f | 1-3 | 0-1 | 0-0 | 1 | 2 | 3 | - 0 | 2 | 1 | 2 | 1 | 0 | 23 |
| 13 | VRANKIC, Josip | f | 3-8 | 1-4 | 2-5 | 1 | 1 | 2 | - 4 | 9 | 2 | - 4 | - 0 | 2 | 23 |
| 21 | CARUSO, Henry | f | 6-8 | 1-1 | 9-10 | 1 | 6 | 7 | 1 | 22 | - 0 | 2 | - 0 | 1 | 38 |
| 10 | FEAGIN, KJ | g | 8-15 | 4-7 | 4-5 | 0 | 1 | 1 | 3 | 24 | 1 | - 4 | - 0 | 1 | 33 |
| 12 | HAUSER, Matt | g | 1-4 | 1-4 | 1-2 | - 0 | 1 | 1 | 1 | - 4 | 8 | 1 | - 0 | - 0 | - 36 |
| 01 | TURNER, Matt | | 1-3 | 1-2 | 0-0 | 0 | 0 | - 0 | 3 | 3 | - 0 | - 0 | - 0 | - 0 | 10 |
| 03 | JADERSTEN, Henrik | | 0-2 | 0-2 | 2-4 | 2 | 5 | 7 | - 4 | 2 | - 0 | - 0 | 1 | - 0 | 8 |
| 22 | WALTERS, Shaquille | | 0-1 | 0-0 | 0-0 | 0 | 0 | - 0 | 3 | - 0 | 2 | - 0 | - 0 | - 0 | 19 |
| 25 | HEALY, Kai | | 0-1 | 0-0 | 0-0 | - 0 | - 0 | - 0 | - 0 | - 0 | - 0 | - 0 | - 0 | - 0 | 1 |
| 50 | NDUMANYA, Emmanuel | | 0-0 | 0-0 | 2-4 | 0 | 1 | 1 | - 4 | 2 | - 0 | - 0 | - 0 | - 0 | 9 |
| | Team | | | | | 1 | 2 | 3 | | | | | | | |
| | Totals | | 20-45 | 8-21 | 20-30 | 6 | 19 | 25 | 23 | 68 | 14 | 13 | 2 | - 4 | 200 |
| | FG % 1st Half: 9-20 45.0% | | nd half: 11- | | | | 20-45 | | 4% | | | | | | Deadball |
| | 3FG % 1st Half: 2-6 33.3% | | nd half: 6- | | | | 8-21 | | 1% | | | | | 1 | Rebounds |
| | ET % for Half 6.11 54.5% | | ad balf 14. | 19 73.7 | | | 20.30 | | 7% | | | | | | 4,1 |

PG % 181 Hait: 9-20 40.0% 2nd hait: 11-25 44.0% Game: 20-45 44.4% 3FG % 181 Hait: 2-6 33.3% 2nd hait: 6-15 40.0% Game: 8-21 38.1% FT % 181 Hait: 6-11 54.5% 2nd hait: 14-19 73.7% Game: 20-30 66.7% Officials: Randy McCall, John Higgins, Ben Technical fouls: Valparaiso-None: Santa Ch Armedianese 1205

Score by periods
 1st
 2nd
 Total

 39
 37
 76

 26
 42
 68

Last FG - VALPO 2nd-0055, SCU 2nd-0155. Largest lead - VALPO by 17 2nd-17:16, SCU by 2 1st-17:51. VALPO led for 35:10 SCU led for 00:20. Game was ited for 04?

Game #15 Sunday, Dec. 31, 2017 Missouri State 67, Valpo 50

In Off 2nd Fast Points Paint T/O Chance Break Rench VALPO 34 20 12 6 29 SCU 24 14 6 4 7

Score tied - 3 times.

Score tied - 2 times.

Official Basketball Box Score – Game Totals – Final Statistics Missouri State vs Valparaiso 12 31 17 300 n.m. et Valparaiso

| | | | Total | 3-Ptr | | Rc | boun | ds | | | | | | | |
|-----|---|----|--|---------|--------|-------|----------------------|-------------------|----|-----|-----|-----|-----|-----|---------------------------|
| ππ | Player | | FG-FGA | FG-FGA | FT-FTA | Off | Def | Tot | PF | TP | Α | TO | Blk | Stl | Min |
| (6 | Obediah Church | f | 5-7 | 0-0 | 0-0 | 1 | 3 | 4 | 0 | 10 | 1 | 3 | 4 | 1 | 29 |
| 15 | Jarrid Rhodes | f | 5-9 | 5-9 | 0-0 | - 0 | 1 | - 1 | 4 | 15 | 0 | - 0 | 1 | - 1 | 28 |
| 24 | Alize Johnson | f | 3-8 | 1-4 | 4-4 | 2 | 10 | 12 | 2 | 11 | 4 | 2 | 0 | - 1 | 26 |
| 11 | Jarred Dixon | g | 5-10 | 0-1 | 0-0 | 1 | 3 | - 4 | 3 | 10 | 3 | 1 | 1 | - 0 | 28 |
| 20 | Ryan Kreklow | g | 1-6 | 1-4 | 0-0 | 3 | 0 | - 3 | 2 | 3 | 2 | 1 | 0 | 2 | 24 |
| 00 | Abdul Fofana | | 0-0 | 0-0 | 0-0 | - 0 | 0 | - 0 | 0 | - 0 | - 0 | 1 | 0 | - 1 | 4 |
| 01 | Mustafa Lawrence | | 0-1 | 0-1 | 0-0 | 1 | 0 | 1 | 0 | - 0 | - 0 | - 0 | 0 | - 0 | 1 |
| (2) | Reggie Scurry | | 1-6 | 0-1 | 7-8 | 2 | 4 | 6 | 4 | 9 | - 0 | - 0 | 0 | 0 | 15 |
| 14 | Ronnie Rousseau III | | 1-9 | 0-6 | 0-1 | 1 | 1 | 2 | 2 | 2 | 3 | - 0 | 0 | - 0 | 27 |
| 21 | Ross Owens | | 0-0 | 0-0 | 0-0 | - 0 | 0 | 0 | 0 | 0 | - 0 | - 0 | 0 | 0 | 1 |
| 23 | J.T. Miller | | 2-3 | 1-2 | 2-2 | - 0 | 2 | 2 | 3 | 7 | - 0 | 1 | 0 | 2 | 17 |
| | Team | | | | | 1 | 4 | 5 | | | | | | | |
| | Totals | | 23-59 | 8-28 | 13-15 | 12 | 28 | 40 | 20 | 67 | 13 | 9 | 6 | 8 | 200 |
| | FG % 1st Half: 13-31 41.9% FG % 1st Half: 4-15 26.7% FT % 1st Half: 7-8 87.5% | 24 | d half: 10- d half: 4-1 d half: 6- | 3 30.89 | 6 Ga | ne: 1 | 3-59 8-28 3-15 | 39. 28. 86. | 5% | | | | | | Deadball Rebounds 1 |

Valparaiso 50 • 9-6 (0-2 MVC) McMillan, M
 Sorolla, Jaun
 Walker, Tev 2-6 1-2 3-9 4-7 0-2 0-0 1-6 1-5 1-3 3-6 1-2 1-2 3-5 3-3 0-1 0-0 0-1 0-0 1-2 4-4 30 18 28 31 2-7 2-3 0-1 0-0 0-4 0-2 Warker, Levonn
 Joseph, Max
 Evelyn, Bakari
 Hazen, Parker
 Bradford, Micah
 Golder, Markus 19 0+ 22 21 Linssen, Marte 0-0 12 19 12 21 nits, Derrik Team 16-46 5-19 200
 FG % 1st Half:
 8-25
 32.0%
 2ad half:
 8-21
 38.1%
 Game:
 16-46
 34.8%

 3FG % 1st Half:
 2-12
 16.7%
 2ad half:
 3-7
 42.9%
 Game:
 5-19
 26.3%

 FT% 1st Half:
 3-5
 60.0%
 2ad half:
 10-7
 66.7%
 Game:
 13-20
 63.7%
 Deadball Rebounds 3,1 Officials: Geny Pollard, Randy Heir
 1st
 2nd
 Total

 37
 30
 67

 21
 29
 50
 core by periods
 Off
 2nd
 Fast

 T/O
 Chance
 Break
 Bench

 15
 12
 5
 18

 11
 2
 2
 17
 Paint 26 20 Points MSU VALPO

Game #13 Wednesday, Dec. 20, 2017 UC Riverside 73, Valpo 60

Official Basketball Box Score -- Game Totals -- Final Statistics Valparaiso vs UC Riverside 12/20/17 7:00 pm at Riverside, CA (SRC Arena) Valparaiso 60 • 9-4 Phyer Golder, Markas Golder, Markas Golder, Jahn Sorolla, Junne Joseph, Max Evelyn, Rahari Hazen, Parker Bradford, Micah Inseen, Marten Sorots, Dernik Sorots, Dernik Golder, Mach Team G-FGA FG-FGA FT-FTA Off Def Tot 1-9 0-3 2-3 5-9 6-17 0-0 1-11 1-1 3-5 2-5 0-4 0-0 2-6 1-10 3-4 0-0 2-2 3-4 0-0 1-2 1-2 2-2 1-1 1-2 0 1 0 2 2 6 3 15 4 13 0 1 5 3 3 3 3 3 0-0 0-10 0-0 0-0 1-2 5 5 4 0 21-63 4-32 14-19 3 200 FG % 1st Half: 6-28 21.4% 3FG % 1st Half: 1-16 6.3% FT % 1st Half: 6-10 60.0% 2nd half: 15-35 42.9% Game: 2nd half: 3-16 18.8% Game: 2nd half: 8-9 88.9% Game: 21-63 4-32 33.3% 12.5% UC Riverside 73 • 4-7 FG-FGA FT-FTA Off Def T G-FGA Rosser, Brandon Larsson, Alex Dijkstra, Menno Murray, Chance Martin, Dikymbo 1-3 1-5 2-2 5-12 7-12 2-7 0-1 0-0 2-4 2-4 0-3 Sylvester, DJ Diallo, Idy 0-0 0-0 0-1 1-2 Jackson, James Team Totals 19-44 4-12 200 FG % 1st Half: 13-25 52.0% 3FG % 1st Half: 3-7 42.9% FT % 1st Half: 8-14 57.1% 2nd half: 6-19 31.6% Game: 2nd half: 1-5 20.0% Game: 2nd half: 23-28 82.1% Game: 19-44 4-12 31-42 Deadball Rebounds 7.2 43.2% 33.3% 73.8% Officials: David Hall, Bob Staffen, Rob Rorke Score by periods Off 2nd Fast T/O Chance Break Bench 23 12 6 21 19 8 6 11 Paint 28 28 19 41 60 37 36 73 Points VALPO UCR Score tied - 1 time. Lead changed - 0 times

Last FG - VALPO 2nd-0007, UCR 2nd-0905. Largest lead - VALPO None, UCR by 23 2nd-08:13. VALPO led for 0000. UCR led for 39:01. Game was tied for 00:59.

Game #16 Wednesday, Jan. 3, 2018 Bradley 80, Valpo 71

Official Basketball Box Score – Game Totals – Final Statistics Valparaiso vs Bradley 01-03-18 7:02 p.m. at Peoria, III. (Carver Arena)

Valnaraiso 71 • 9-7, 0-3 MVC

Total 3.Ptr

| | | | Total | 3-Ptr | | Re | bound | ±s ا | | | | | | | |
|------|---|----------|---------------|----------|--------|-------|-------------|------|-----------|----------|---------|---------|-----|-----|----------------------|
| = | Player | | | FG-FGA | FT-FTA | Off | | | | TP | Α | TO | Blk | Stl | Min |
| 23 | McMillan, Mileek | f | 0-3 | 0-1 | 0-0 | - 0 | 4 | 4 | 4 | 0 | - 0 | 2 | 0 | 0 | 14 |
| 14 | Sorolla, Jaume | с | 0-2 | 0-0 | 3-4 | 2 | 0 | 2 | 2 | 3 | - 0 | - 0 | 0 | 1 | 12 |
| 02 | Walker, Tevonn | g | 6-16 | 3-8 | 10-10 | - 1 | 6 | 7 | 3 | 25 | 2 | 2 | 0 | 2 | 37 |
| 03 | Joseph, Max | g | 2-7 | 0-0 | 0-1 | - 1 | 4 | 5 | 4 | 4 | 1 | 1 | 0 | - 1 | 26 |
| 04 | Evelyn, Bakari | g | 3-6 | 2-4 | 1-2 | - 0 | 1 | - 1 | 2 | 9 | - 0 | 1 | 0 | - 0 | 30 |
| 00 | Hazen, Parker | | 0-0 | 0-0 | 0-0 | - 0 | 0 | 0 | 2 | 0 | - 0 | - 0 | 0 | - 0 | 5 |
| 00 | Bradford, Micah | | 2-11 | 2-6 | 2-4 | 1 | 1 | 2 | 4 | 8 | - 3 | 1 | 0 | 2 | 28 |
| 05 | Golder, Markus | | 4-9 | 1-3 | 2-2 | - 1 | 2 | - 3 | 5 | 11 | 3 | 3 | 1 | - 1 | 19 |
| 12 | Linssen, Marten | | 1-2 | 0-0 | 1-2 | 1 | 0 | - 1 | 0 | 3 | 0 | - 0 | 1 | - 0 | 15 |
| 21 | Smits, Derrik | | 2-5 | 0-0 | 4-6 | 1 | 1 | 2 | 4 | 8 | - 0 | 1 | 0 | - 0 | 14 |
| _ | Team | | | | | 2 | 1 | - 3 | | | | | | | |
| | Totals | | 20-61 | 8-22 | 23-31 | 10 | 20 | 30 | 30 | 71 | 9 | 11 | 2 | 7 | 200 |
| | FG % 1st Half: 11-30 36.7% | 2 | ad half: 9-3 | 1 29.00 | 6 Ga | ne: 2 | 0-61 | 32 | 8% | | | | | | Deadball |
| | FG % 1st Half: 6-14 42.9% | | ad half: 2- | | | | 3-22 | | 4% | | | | | F | lebounds |
| | FT % 1st Half: 5-8 62.5% | 21 | ad half: 18- | 23 78.35 | 6 Ga | ne: 2 | 3-31 | 74 | 2% | | | | | | 4 |
| Bes | dley 80 • 12-4, 2-1 MVC | | | | | | | | | | | | | | |
| | ally 00 12-1, 2-1 1110 | | Total | 3-Ptr | | Rel | bound | L. | | | | | | | |
| == | Player | | | FG-FGA | FT-FTA | | Def | Tot | PF | TP | Α | то | Blk | Sd | Min |
| 01 | Thomas, Donte | f | 6.9 | 0-1 | 7-8 | 3 | 9 | 12 | 4 | 19 | 1 | 2 | 2 | 0 | 29 |
| 12 | Bar, Koch | | 4-6 | 0-0 | 6-6 | 0 | 7 | 7 | 3 | 14 | 0 | 2 | 2 | 1 | 22 |
| 15 | Brown, Darrell | g | 4-12 | 1-5 | 3-4 | 0 | 2 | 2 | 4 | 12 | 7 | 3 | 0 | 1 | 34 |
| 23 | Lautier-Ogunleye, D. | s | 2-3 | 0-1 | 2-6 | 2 | 12 | 14 | 4 | 6 | 5 | 3 | 0 | 1 | 37 |
| 35 | Hodgson, Javden | g | 0-2 | 0-1 | 2-3 | 2 | 1 | 3 | 3 | 2 | 1 | 4 | 0 | 0 | 24 |
| 10 | Childs, Elijah | 5 | 4-9 | 0-1 | 0-0 | 2 | 1 | 3 | 2 | 8 | 1 | 0 | 2 | 1 | 20 |
| 13 | van Bree, Luuk | | 2-3 | 1-2 | 0-0 | 0 | 1 | 1 | 0 | 5 | 0 | 0 | 0 | 0 | 9 |
| 21 | Stipanovich, Ryan | | 0-0 | 0-0 | 0-0 | 0 | 0 | 0 | 1 | 0 | 0 | 1 | 0 | 0 | 4 |
| 25 | Kennell, Nate | | 3-5 | 2-3 | 6-9 | 1 | 1 | 2 | 4 | 14 | 1 | 3 | 0 | 0 | 21 |
| | Team | | | | | 0 | 1 | 1 | | | | | | 1 | |
| _ | Totals | | 25-49 | 4-14 | 26-36 | 10 | 35 | 45 | 25 | 80 | 16 | 18 | 6 | 4 | 200 |
| | FG % 1st Half: 13-27 48.1% | | ad half: 12- | 22 54.59 | | · . | 5.49 | | .0% | | | | | | |
| | FG % 1st Half: 13-27 48.1% FG % 1st Half: 3-8 37.5% | | ad half: 12- | | | | 5-49 L14 | | 19% 6% | | | | | | Deadball Ichounds |
| | FT % 1st Half: 4-9 44.4% | | ad half: 22- | | | | 6-36 | | 2% | | | | | | 4 |
| | | | | | | | | | | | | | | | |
| | ials: Tom Eades, Tom O'Neill, Rick nical fouls: Valvaraiso-None. Bradley | | d | | | | | | | | | | | | |
| | idance: 5294 | | | | | | | | | | | | | | |
| VAL | PO # 05 fouls out at 1:56 | | | | | | | | | | | | | | |
| Scot | e by periods | 1st | 2nd T | otal | | | | | In | Of | F | 2nd | Б | | |
| | araiso | 33 | | 71 | | | Points | | Paint | T/0 | | Chance | Bri | sk | Bench |
| Bead | | 33 | | 30 | | | VALF | | 20 30 | 5 | | 10 8 | | | 30 27 |
| | | | | | | | DKAL | , | .50 | 9 | | 6 | | | 21 |
| | G - VALPO 2nd-02:30, BRAD 2nd-05:4 | | | | | | | | | ore tied | | | | | |
| | st lead - VALPO by 4 1st-05/02, BRAD 1 PO led for 08:59. BRAD led for 26:52. G | | | | | | | | Le | ad chan | ged - 6 | times. | | | |
| | CONTRACTOR OF THE PARTY OF THE PARTY OF | ana, 923 | una nu 04027. | | | | | | | | | | | | |



Men's Basketball Game Notes

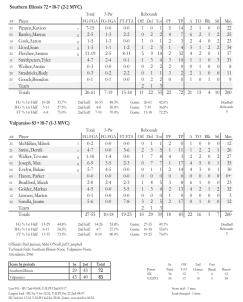
Contact: AARON LEAVITT Aaron.Leavitt@valpo.edu

Office: 219.464.6953 Cell: 219.476.6680 www.valpoathletics.com

Valpo Sports Media Relations Athletics-Recreation Center 1009 Union Street Valparaiso IN 46383

Game #17 Saturday, Jan. 6, 2018 Valpo 83, Southern Illinois 72

| 0 | Official Basketball Box Score Game Totals Final Statistics |
|---|--|
| s | outhern Illinois vs Valparaiso |
| 0 | 1-06-18 3:00 p.m. at Valparaiso, Ind. (ARC) |
| | roo-to stoo pane at varpanaso, ince (rateo) |



Game #20 Wednesday, Jan. 17, 2018 Missouri State 64, Valpo 57

Official Basketball Box Score -- Game Totals -- Final Statistics Valparaiso vs Missouri State 01/17/18 7:02 p.m. at JQH Arena, Springfield, Mo.

Valparaiso 57 • 11-9 (2-5 MVC)

| | | | Total | 3-Ptr | | | boun | | | | | | | | |
|-------|---|-----|-------------|----------|--------|-------|-------------|-----|----------|---------------------|---|--------|-----|-----|-------------|
| *** | Player | | FG-FGA | FG-FGA | FT-FTA | Off | Def | Tot | PF | TP | Λ | TO | Blk | Stl | Mir |
| 3 | McMillan, Mileek | £ | 1-2 | 1-2 | 0-0 | - 0 | - 0 | - 0 | 1 | 3 | 1 | 2 | 0 | 0 | 12 |
| 21 | Smits, Derrik | c | 4-9 | 0-0 | 0-0 | 2 | 1 | 3 | 3 | 8 | 0 | - 0 | 1 | 0 | 20 |
| 12 | Walker, Tevonn | 2 | 4-15 | 0-6 | 2-3 | 3 | 2 | 5 | 2 | 10 | 1 | 3 | 0 | 1 | 3 |
| 15 | Joseph, Max | 2 | 2-7 | 1-4 | 4-6 | 1 | 6 | 7 | 3 | 9 | 0 | - 0 | 1 | 3 | 3 |
|)4 | Evelyn, Bakari | 2 | 4-10 | 1-4 | 0-1 | 1 | 4 | 5 | 2 | 9 | 2 | 1 | 0 | 3 | - 33 |
| 1 | Bradford, Micah | | 2-5 | 1-3 | 0-0 | 0 | 3 | 3 | 3 | 5 | 3 | 3 | 1 | 0 | 2 |
| 15 | Golder, Markus | T | 5-11 | 0-2 | 2-3 | 3 | 2 | 5 | 1 | 12 | 1 | 1 | 0 | 3 | 2 |
| 14 | Sorolla, Jaume | | 0-3 | 0-0 | 1-2 | 1 | 3 | 4 | 4 | 1 | 0 | 1 | 1 | 0 | 15 |
| | Team | | | | | 2 | 3 | 5 | | | | | | | |
| | Totals | Т | 22-62 | 4-21 | 9-15 | 13 | 24 | 37 | 19 | 57 | 8 | 11 | 4 | 10 | 20 |
| | FG % 1st Half: 13-31 41.9% | 2 | i half: 9-3 | 31 29.05 | - Ga | me: 2 | 2-62 | 35 | 5% | | | | | | Deadh |
| | | | d half: 2-1 | | | | 4-21 | | .0% | | | | | | Rebour |
| | FT % 1st Half: 3-5 60.0% | 200 | d half: 6-1 | 10 60.02 | 6 Ga | me: | 9-15 | 60 | .0% | | | | | | 2 |
| | ssouri State 64 • 15-5 (5-2 MVC) | | | | | | | | | | | | | | |
| m | ssouri State 64 • 15-5 (5-2 MVC) | | | | | | | | | | | | | | |
| | | i. | Total | 3-Ptr | | | boun | | | 1 | | | | | |
| # | Player | + | | FG-FGA | _ | | Def | Tot | PF | TP | А | TO | Blk | Stl | Mi |
| 5 | | £ | 4-7 | 0-0 | 0-0 | 3 | 3 | 6 | 2 | 8 | 1 | 2 | 2 | 1 | 1 |
| 5 | | £ | 2-6 | 1-4 | 0-0 | 3 | 3 | 6 | 2 | 5 | 3 | 1 | 0 | 1 | 3 |
| 54 | | £ | 9-14 | 3-6 | 3-6 | 5 | 12 | 17 | 2 | 24 | 2 | 3 | 1 | 1 | 3 |
| 1 | | 8 | 3-8 | 0-1 | 6-7 | 0 | 3 | 3 | 3 | 12 | 0 | 2 | 1 | 2 | 3 |
| 4 | | 8 | 2-6 | 0-3 | 0-1 | 0 | 1 | 1 | 0 | 4 | 0 | 2 | 0 | 0 | 2 |
| 2 | Reggie Scurry | | 3-9 | 0-1 | 1-3 | 0 | 5 | 5 | 1 | 7 | 1 | 0 | 0 | 0 | 1 |
| 3) | Ryan Kreklow | | 1-5 | 1-5 | 0-0 | 0 | 3 | 3 | 4 | 3 | 1 | 1 | 0 | 0 | 2 |
| 1 | Ross Owens | | 0-0 | 0-0 | 0-0 | 0 | 0 | 0 | 1 | 0 | 0 | 1 | 0 | 0 | |
| 23 | J.T. Miller | | 0-1 | 0-1 | 1-2 | 0 | 1 | 1 | - 0 | -1 | 1 | 3 | 0 | 1 | 10 |
| | Team | + | | | | 1 | 0 | 1 | | _ | | | | _ | |
| | Totals | | 24-56 | 5-21 | 11-19 | 12 | 31 | 43 | 15 | 64 | 9 | 15 | 4 | 6 | 200 |
| | FG % 1st Half: 12-29 41.4% | 200 | d half: 12- | 27 44.43 | 6 Ga | me: 2 | 4-56 | 42 | .9% | | | | | | Deadh |
| | | | d half: 4 | | | | 5-21 | | .8% | | | | | | Rebour 4 |
| | FT % 1st Half: 1-4 25.0% | 200 | d half: 10- | 15 66.75 | 6 Ga | me: 1 | 1-19 | 57 | .9% | | | | | | |
| 66 | ials: Rick Crawford, Jeff Malham, Jeff Cam | pbe | :I | | | | | | | | | | | | |
| | nical fouls: Valparaiso-None. Missouri Stati | N | one. | | | | | | | | | | | | |
| Ltter | adance: 4876 | | | | | | | | | | | | | | |
| 5000 | re by periods Ist | Т | 2nd T | otal | | | | | In | Off | | 2nd | E | ыt | |
| | uraiso 31 | T | 26 | 57 | | | Point | | Paint | T/0 |) | Chance | | | Bench |
| MEst | ouri State 26 | Ť | 38 | 64 | | | VALI MSU | 20 | 34 34 | 19 13 | | 13 | 1 | | 18 |
| _ | | | | | | | | | | | | | | | |
| 135 I | G - VALPO 2nd-00:33, MSU 2nd-04:52. st lead - VALPO by 91st-13:04, MSU by 11 2nd | | | | | | | | | we tied ad chang | | | | | |
| | | | | | | | | | | | | | | | |

Game #18 Wednesday, Jan. 10, 2018 Valpo 77, Drake 60

Official Basketball Box Score -- Game Totals -- Final Statistics Drake vs Valparaiso 01-10-18 7:00 p.m. at Valparaiso, Ind. (ARC)

Drake 60 • 10-8 (4-1 MVC)

Player 35 McGlynn, Nick 00 Rivers, C.J. 04 McMurray, De'Ant: 12 Timmer, Reed 12 Answerk de Orie FG-FGA FG-FGA FT-FTA Off Def Tot 3-4 1-2 4-9 2-4 3-10 3-7 1-4 0-0 1-1 5-10 2-2 0-1 2-3 0-2 0-0 1-5 1-4 1-3 0-0 0-0 2-3 1-1 0-1 0-0 17 26 30 28 25 1 1-1 0-0 0-1 0-0 3-3 0-0 0-0 0-0 0-0 Timmer, Reed Arogundade, Ore Jones, Samm Gibbs, Jalen Woodward, Graham 28 15 9 14 Woodward, Grai Thomas, Noah Schlatter, Casey Kuenstling, Kor Team Totals 200 FG % 1st Half: 13-25 52.0% FG % 1st Half: 4-9 44.4% FT % 1st Half: 5-5 100.0% 2nd half 10-26 38.5% Game: 23-51 45.1% 2nd half 2-10 20.0% Game: 6-19 31.6% 2nd half 3-6 50.0% Game: 8-11 72.7% Deadball Rebounds 2.1

| Val | paraiso 77 • 11-7 (2-3 MVC) | | | | | | | | | | | | | | |
|-----------|-----------------------------|---|--------|--------|--------|-----|------|-----|-----|-----|-----|-----|-----|-----|------|
| | | | Total | 3-Ptr | | Rc | boun | ds | | | | | | | |
| <i>aa</i> | Player | | FG-FGA | FG-FGA | FT-FTA | Off | Def | Tot | PF | TP | Α | TO | Blk | Stl | Min |
| 23 | McMillan, Mileek | f | 1-3 | 1-3 | 0-0 | - 0 | 1 | 1 | 1 | 3 | - 0 | - 0 | - 0 | 3 | 15 |
| 21 | Smits, Derrik | с | 4-7 | 0-0 | 2-2 | 1 | - 3 | - 4 | 3 | 10 | 2 | - 4 | 0 | - 0 | 22 |
| (2) | Walker, Tevonn | g | 10-16 | 5-8 | 1-1 | 2 | - 4 | - 6 | 1 | 26 | - 3 | 5 | - 0 | 2 | 35 |
| 03 | Joseph, Max | g | 6-7 | 3-3 | 1-2 | - 0 | - 4 | - 4 | 3 | 16 | 8 | 1 | 0 | - 1 | - 36 |
| 04 | Evelyn, Bakari | g | 3-5 | 3-5 | 0-0 | - 0 | - 4 | - 4 | 3 | - 9 | - 3 | 2 | 1 | - 1 | - 34 |
| 00 | Hazen, Parker | | 0-0 | 0-0 | 0-0 | - 0 | 0 | - 0 | - 0 | - 0 | 0 | 1 | 0 | - 0 | 1 |
| 01 | Bradford, Micah | | 1-6 | 0-4 | 0-0 | - 0 | 2 | 2 | - 0 | 2 | 7 | 2 | - 0 | 2 | 21 |
| (6 | Golder, Markus | | 1-3 | 0-1 | 0-0 | - 0 | - 4 | - 4 | 3 | 2 | 1 | 1 | 0 | - 0 | 18 |
| 12 | Linssen, Marten | | 0-0 | 0-0 | 0-0 | - 0 | 1 | 1 | - 0 | - 0 | - 0 | - 0 | - 0 | - 0 | 1 |
| 14 | Sorolla, Jaume | | 3-5 | 0-0 | 3-4 | 1 | 1 | 2 | 1 | - 9 | 1 | 0 | 1 | 1 | 17 |
| | Team | | | | | 1 | 1 | 2 | | | | 1 | | | |
| | Totals | | 29-52 | 12-24 | 7.9 | 5 | 25 | 30 | 15 | 77 | 25 | 17 | 2 | 10 | 200 |

FG % lar Half: 18-28 64.3% 2ad half: 11-24 45.8% Game: 29.52 55.8% SFG % lst Half: 8-15 53.3% 2ad half: 4-9 44.4% Game: 12-24 50.0% FT% lst Half: 2-3 66.7% 2ad half: 5-6 83.3% Game: 7-9 77.8% Officials: Joe DeRosa, Antinio Petty, Rick Randall Tarbairal fords: Darba Ninea, Valuaterico Ninea

Score by period

 1st
 2nd
 Total

 35
 25
 60

 46
 31
 77
 Last FG - DU 2nd-02:21, VALPO 2nd-01:27. Largest lead - DU by 1 1st-19:07, VALPO by 17 2nd-03:52. DU led for 00:29. VALPO led for 38:57. Game was tied for 00

Game #21 Sunday, Jan. 21, 2018 Loyola 70, Valpo 54

Points DU VALDO

Official Basketball Box Score - Game Totals - Final Statistics Loyola Chicago vs Valparaiso 01-21-18 3:00 p.m. at Valparaiso, Ind. (ARC)

Lovala Chicago 70 • 16 4 (6 2 MVC)

Valparaiso 54 • 11-10 (2-6 MVC)

| | | | Total | 3-Ptr | | Re | boun | ds | | | | | | | |
|----|----------------------------|---|--------------|----------|--------|-------|------|-----|----|-----|-----|-----|-----|-----|---------|
| ππ | Player | | FG-FGA | FG-FGA | FT-FTA | Off | Def | Tot | PF | TP | Λ | TO | Blk | Stl | Min |
| 00 | Ingram, Donte | f | 5-9 | 1-3 | 0-1 | 1 | 6 | 7 | 0 | 11 | 2 | 2 | 0 | - 0 | 28 |
| 25 | Krutwig, Cameron | с | 5-9 | 0-0 | 0-0 | 2 | 5 | 7 | 2 | 10 | - 0 | 1 | 0 | - 0 | 19 |
| 05 | Townes, Marques | 8 | 3-6 | 0-1 | 2-2 | - 0 | 4 | 4 | 1 | 8 | 2 | 1 | 1 | - 1 | - 31 |
| 13 | Custer, Clayton | 8 | 6-12 | 3-3 | 3-4 | 1 | 1 | 2 | 2 | 18 | 5 | - 0 | 0 | 4 | 31 |
| 14 | Richardson, Ben | g | 2-3 | 0-0 | 4-5 | - 0 | 1 | 1 | 2 | 8 | 2 | 2 | 0 | 2 | 35 |
| 01 | Williamson, Lucas | | 1-3 | 1-3 | 0-0 | - 0 | 4 | 4 | 3 | 3 | 1 | - 0 | 0 | - 0 | 16 |
| 04 | Skokna, Bruno | | 0-1 | 0-0 | 0-0 | - 0 | - 0 | - 0 | 1 | - 0 | 1 | - 0 | 0 | - 0 | 6 |
| 23 | Satterwhite, Cameron | | 0-1 | 0-1 | 0-0 | - 0 | 1 | 1 | 0 | 0 | 2 | 1 | 0 | 0 | 15 |
| 24 | Jackson, Aundre | | 5-11 | 1-3 | 1-2 | 2 | 2 | 4 | 4 | 12 | 1 | 1 | 0 | 1 | 19 |
| | Team | | | | | 3 | - 1 | 4 | | | | | | | |
| | Totals | | 27-55 | 6-14 | 10-14 | 9 | 25 | -34 | 15 | 70 | 16 | 8 | 1 | 8 | 200 |
| | FG % 1st Half: 11-28 39.3% | 2 | nd half: 16- | 27 59.39 | 6 Ga | ne: 1 | 7-55 | 49. | 1% | | | | | | Deadbal |
| | 3FG % 1st Half: 2-7 28.6% | | nd half: 4 | | | | ≨-14 | | 9% | | | | | 3 | tebound |
| | FT%1stHalf: 3-5 60.0% | 2 | nd half: 7- | 9 77.89 | 6 Ga | ne: 1 | 0-14 | 71. | 4% | | | | | | 1 |

| | | | | | Total | 3-Ptr | | Re | :boun | ds | | | | | | | |
|------------|----------------|--------|--------|----|--------------|----------|--------|-------|-------|-----|----|-----|-----|----|-----|-----|---------|
| a # | Player | | | | FG-FGA | FG-FGA | FT-FTA | Off | Def | Tot | PF | TP | Λ | то | Blk | Stl | Min |
| 23 | McMillan, N | fileek | | ſ | 1-1 | 0-0 | 0-0 | - 0 | - 0 | - 0 | 1 | 2 | 1 | 1 | 0 | - 0 | 8 |
| 21 | Smits, Derri | k | | с | 4-6 | 0-0 | 6-8 | 2 | 4 | 6 | 2 | 14 | 1 | 2 | 2 | 1 | 31 |
| 02 | Walker, Tev | onn | | g | 6-15 | 2-6 | 0-1 | 1 | 3 | 4 | 4 | 14 | 1 | 2 | 0 | - 0 | 37 |
| 03 | Joseph, Max | | | g | 1-4 | 0-1 | 0-0 | 1 | - 0 | 1 | 2 | 2 | 0 | 1 | 0 | 0 | 26 |
| 04 | Evelyn, Bak | ari | | g | 8-14 | 1-4 | 2-4 | - 0 | - 0 | - 0 | 2 | 19 | 2 | 1 | 0 | 3 | 35 |
| 01 | Bradford, M | licah | | | 1-4 | 0-2 | 1-1 | 0 | 1 | 1 | 3 | 3 | 1 | 3 | 0 | 0 | 18 |
| 05 | Golder, Mar | kus | | | 0-1 | 0-0 | 0-0 | - 0 | 4 | 4 | 1 | - 0 | - 0 | 2 | 2 | - 0 | 21 |
| 14 | Sorolla, Jaur | ne | | | 0-1 | 0-0 | 0-0 | 1 | 1 | 2 | 0 | - 0 | 0 | 0 | 0 | 0 | 6 |
| 33 | Kiser, John | | | | 0-1 | 0-1 | 0-0 | - 0 | 6 | 6 | 1 | - 0 | - 0 | 1 | 0 | 0 | 18 |
| | Team | | | | | | | 1 | 2 | 3 | | | | | | - 1 | |
| | Totals | | | | 21-47 | 3-14 | 9-14 | 6 | 21 | 27 | 16 | 54 | 6 | 13 | 4 | 4 | 200 |
| | FG % 1st Half: | 9-25 | 36.0% | 2 | nd half: 12- | 22 54.59 | 6 Ga | ne: 1 | 21-47 | 44 | 7% | | | | | | Deadbal |
| - 3 | FG % 1st Half: | 1-8 | 12.5% | 24 | id half: 2- | 6 33.39 | 6 Ga | nc: | 3-14 | 21 | 4% | | | | | 3 | lebound |
| | FT% for Half | 4.4 | 100.0% | 2 | d half 5. | 10 50.05 | 6 Ga | nc | 9-14 | 64 | 3% | | | | | | 0,1 |

27 43 70 23 31 54

02 9 by 2 1st-16:20

Game #19 Saturday, Jan. 13, 2018 UNI 81, Valpo 76

Official Basketball Box Score – Game Totals – Final Statistics Valparaiso vs UNI 01/13/18 7:10 p.m. at Cedar Falls, Iowa (McLeod Center)

| | | Tota | 3-Ptr | | Re | boun | ds | | | | | | | |
|--|---|--|--|--|--|---|--|--|------------------------------|-----------------------------|-----------------------------|---|---|-------------------------------------|
| = | Player | FG-FC | A FG-FGA | FT-FTA | Off | Def | Tot | PF | TP | Α | ТО | Blk | Sd | Mi |
| 02 | Walker, Tevonn | 2-8 | 0-2 | 2-4 | 0 | - 3 | 3 | 4 | 6 | 2 | 2 | 0 | 5 | - 3 |
| 05 | Joseph, Max | 3-7 | 0-2 | 4-4 | 2 | 3 | 5 | 5 | 10 | - 0 | 2 | 0 | 2 | 3 |
| 04 | Evelyn, Bakari | 7-15 | 4-9 | 1-1 | 1 | 1 | 2 | 3 | 19 | 1 | 2 | 0 | - 4 | 3 |
| 21 | Smits, Derrik | 1-4 | 0-0 | 0-0 | 1 | 2 | 3 | 3 | 2 | 1 | 1 | 0 | 0 | 1 |
| 23 | McMillan, Mileek | 1-4 | 0-2 | 0-0 | 0 | 1 | 1 | 2 | 2 | - 0 | 2 | 0 | - 0 | |
| 01 | Bradford, Micah | 4-12 | 0-3 | 0-5 | 0 | - 1 | - 1 | 2 | 8 | 9 | 1 | 0 | 1 | 2 |
| 05 | Golder, Markus | 7-11 | 3-5 | 1-1 | 2 | 4 | 6 | 4 | 18 | 1 | 0 | 1 | 1 | 2 |
| 12 | Linssen, Marten | 1-1 | 0-0 | 0-0 | 1 | 1 | 2 | 0 | 2 | 0 | 0 | 1 | 0 | |
| 14 | Sorolla, Jaume | 4-4 | 0-0 | 1-1 | 0 | 3 | 3 | 4 | 9 | 0 | 0 | 1 | - 0 | 1 |
| | Team | | | | 1 | 0 | 1 | | | | | | | |
| | Totals | 30-6 | 5 7-23 | 9-16 | 8 | 19 | 27 | 27 | 76 | 14 | 10 | 3 | 13 | 20 |
| | FG % 1st Half: 7-26 26.9% | 2nd half: | 23-40 57.5% | | me: 3 | 0.66 | | 5% | | | | | | Dead |
| | | 2nd half: | 5.13 38.59 | | | 7-23 | | .3% 4% | | | | | | tebou |
| | | 2nd half: | 4-8 50.02 | | | 9-16 | | 3% | | | | | | 3 |
| 02 | Carlson, Klint | | | 4-6 | 0 | 4 | 4 | 1 | 11 | 3 | 3 | 0 | 0 | 3 |
| | | Tota | | | | boun | | | | | | | | |
| 22 | Player Codeca KEat | | A FG-FGA | | | Def | | PF | TP | A 2 | TO | Blk | St | M |
| 04 | Pickford, Tywhon | | 4-4 | 7-8 | 1 | 8 | 9 | 2 | 23 | 2 | 5 | 0 | 1 | 3 |
| | McCloud, Juwan | | 0-1 | 1-2 | 1 | 2 | 3 | 4 | 5 | 4 | 2 | 0 | 2 | 2 |
| 13 | | | | | | 5 | | 1 | | | | | 0 | 3 |
| 13 24 | Brown Isaiah | 2-8 | 0-1 | 3-4 | 2 | | | | 7 | 1 | 2 | 0 | | |
| 24 | | 2-8 | | 3-4 | - | | 7 | | 7 | | - | | | |
| 24 50 | Phyfe, Austin | 6-7 | 0-0 | 8-8 | 4 | 4 | 8 | 4 | 20 | 0 | 3 | 0 | - 0 | 2 |
| 24 50 21 | Phyfe, Austin Rhodes, Hunter | 6-7 0-1 | 0-0 | 8-8 0-0 | 4 | 4 | 8 | 4 | 20 0 | 0 | 3 0 | 0 | 0 | 2 |
| 24 50 21 25 | Phyfe, Austin Rhodes, Hunter Koch, Bennett | 6-7 0-1 1-5 | 0-0 0-1 0-0 | 8-8 | 4 | 4 | 8 0 1 | 4 | 20 0 2 | 0 | 3 | 0 | - 0 | 2 |
| 24 50 21 25 30 | Phyfe, Austin Rhodes, Hunter Koch, Bennett Haldeman, Spencer | 6-7 0-1 | 0-0 | 8-8 0-0 0-0 | 4 0 0 | 4 0 1 | 8 0 1 2 | 4 1 0 | 20 0 2 5 | 0 0 0 | 3 0 0 | 0 0 0 0 | 0 | 2 |
| 24 50 21 25 30 | Phyfe, Austin Rhodes, Hunter Koch, Bennett Haldeman, Spencer Lohaus, Wyatt | 6-7 0-1 1-5 2-3 | 0-0 0-1 0-0 1-2 | 8-8 0-0 0-0 0-0 | 4 0 0 0 0 | 4 0 1 2 4 | 8 0 1 2 4 | 4 1 0 2 | 20 0 2 | 0 0 0 2 | 3 0 0 2 | 0 0 0 | 000000000000000000000000000000000000000 | 2 |
| 24 50 21 25 30 | Phyfe, Austin Rhodes, Hunter Koch, Bennett Haldeman, Spencer | 6-7 0-1 1-5 2-3 | 0-0 0-1 0-0 1-2 0-1 | 8-8 0-0 0-0 0-0 8-10 | 4 0 0 0 | 4 0 1 2 | 8 0 1 2 4 2 | 4 1 0 2 | 20 0 2 5 8 | 0 0 0 2 0 | 3 0 0 2 | 0 0 0 0 | 0 0 0 0 0 | 2 |
| 24 50 21 25 30 33 | Phyfe, Austin Rhodes, Hunter Koch, Bennett Haldeman, Spencer Lohaus, Wyatt Team Totals | 6-7 0-1 1-5 2-3 0-2 22-4 | 0-0 0-1 0-0 1-2 0-1 5 6-13 | 8-8 0-0 0-0 8-10 31-38 | 4 0 0 0 0 0 8 | 4 0 1 2 4 2 32 | 8 0 1 2 4 2 40 | 4 1 0 2 3 18 | 20 0 2 5 | 0 0 0 2 | 3 0 0 2 0 | 000000000000000000000000000000000000000 | 0 0 0 0 0 3 | 2 1 20 |
| 24 50 21 25 30 33 | Phyfe, Austin Rhodes, Hunter Koch, Bennett Haldeman, Spencer Lohaus, Wyatt Team Totals FG % 1st Half. 9.26 34.0% | 6-7 0-1 1-5 2-3 0-2 22-4 20d half: | 0-0 0-1 0-0 1-2 0-1 5 6-13 13-20 65.09 | 8-8 0-0 0-0 8-10 31-38 6 Ga | 4 0 0 0 0 8 me | 4 0 1 2 4 2 32 12-46 | 8 0 1 2 4 2 40 40 | 4 1 0 2 3 18 8% | 20 0 2 5 8 | 0 0 0 2 0 | 3 0 0 2 0 | 000000000000000000000000000000000000000 | 000000 | 2 1 20 Deadl |
| 24 50 21 25 30 33 | Phyfe, Austin Rhodes, Hunter Koch, Bennett Haldeman, Spencer Lohaus, Wyatt <u>Team</u> Totals FG % tsr Half 9.26 34.0% FG % tsr Half 3.8 37.5% | 6-7 0-1 1-5 2-3 0-2 22-4 22-4 2nd half: 2nd half: | 0-0 0-1 0-0 1-2 0-1 5 6-13 13-20 3-5 0.07 3-5 0.07 0-0 0-1 0-0 0-1 0-0 0-1 0-0 0-1 0-0 0-1 0-0 0-1 0-0 0-1 0-0 0-1 0-0 0-1 0-0 0-1 0-0 0-1 0-0 0-1 0-0 0-1 0-0 0-1 0-0 0-1 0-0 0-1 0-1 | 8-8 0-0 0-0 8-10 31-38 6 Ga | 4 0 0 0 0 8 mc 1 mc | 4 0 1 2 4 2 32 4 22.46 6-13 | 8 0 1 2 4 2 40 40 47 46 | 4 1 0 2 3 18 8% 2% | 20 0 2 5 8 | 0 0 0 2 0 | 3 0 0 2 0 | 000000000000000000000000000000000000000 | 000000 | 2 |
| 24 50 21 25 30 33 | Phyfe, Austin Rhodes, Hunter Koch, Bennett Haldeman, Spencer Lohaus, Wyatt Team Totals RO's tar Halé - 9.26 - 34.0% RO's tar Halé - 3.8 - 37.9% FT% tar Halé - 11-2 - 91.7% | 6-7 0-1 1-5 2-3 0-2 22-4 20-4 22-4 20d half: 20d half: | 0-0 0-1 0-0 1-2 0-1 5 6-13 13-20 3-5 0.07 3-5 0.07 0-0 0-1 0-0 0-1 0-0 0-1 0-0 0-1 0-0 0-1 0-0 0-1 0-0 0-1 0-0 0-1 0-0 0-1 0-0 0-1 0-0 0-1 0-0 0-1 0-0 0-1 0-0 0-1 0-0 0-1 0-0 0-1 0-1 | 8-8 0-0 0-0 8-10 31-38 6 Ga | 4 0 0 0 0 8 me | 4 0 1 2 4 2 32 4 22.46 6-13 | 8 0 1 2 4 2 40 40 47 46 | 4 1 0 2 3 18 8% | 20 0 2 5 8 | 0 0 0 2 0 | 3 0 0 2 0 | 000000000000000000000000000000000000000 | 000000 | 2 1 2(Dead kcbou |
| 24 50 21 25 30 33 | Phrfic, Jussin Rhodes, Hunter Koch, Bennett Haldeman, Spencer Lohaus, Wyatt Team Totals PC % Isr Half: PC % Isr Half: 14.8 PT % Isr Half: 14.2 9.7% Isr Half: Totals | 6-7 0-1 1-5 2-3 0-2 22-4 20-4 22-4 20d half: 20d half: | 0-0 0-1 0-0 1-2 0-1 5 6-13 13-20 3-5 0.07 3-5 0.07 0-0 0-1 0-0 0-1 0-0 0-1 0-0 0-1 0-0 0-1 0-0 0-1 0-0 0-1 0-0 0-1 0-0 0-1 0-0 0-1 0-0 0-1 0-0 0-1 0-0 0-1 0-0 0-1 0-0 0-1 0-0 0-1 0-1 | 8-8 0-0 0-0 8-10 31-38 6 Ga | 4 0 0 0 0 8 mc 1 mc | 4 0 1 2 4 2 32 4 22.46 6-13 | 8 0 1 2 4 2 40 40 47 46 | 4 1 0 2 3 18 8% 2% | 20 0 2 5 8 | 0 0 0 2 0 | 3 0 0 2 0 | 000000000000000000000000000000000000000 | 000000 | 2 1 20 Deadl |
| 24 50 21 25 30 33 33 | Phylic, Aussin Rhodes, Hunter Koch, Bennett Haldeman, Spencer Lohaus, Wystt Team Totals RG % tar Hale 9.26 34.0% RG % tar | 6-7 0-1 1-5 2-3 0-2 22-4 20-4 22-4 20d half: 20d half: | 0-0 0-1 0-0 1-2 0-1 5 6-13 13-20 3-5 0.07 3-5 0.07 0-0 0-1 0-0 0-1 0-0 0-1 0-0 0-1 0-0 0-1 0-0 0-1 0-0 0-1 0-0 0-1 0-0 0-1 0-0 0-1 0-0 0-1 0-0 0-1 0-0 0-1 0-0 0-1 0-0 0-1 0-0 0-1 0-1 | 8-8 0-0 0-0 8-10 31-38 6 Ga | 4 0 0 0 0 8 mc 1 mc | 4 0 1 2 4 2 32 4 22.46 6-13 | 8 0 1 2 4 2 40 40 47 46 | 4 1 0 2 3 18 8% 2% | 20 0 2 5 8 | 0 0 0 2 0 | 3 0 0 2 0 | 000000000000000000000000000000000000000 | 000000 | 2 1 20 Deadl |
| 24 50 21 25 30 33 33 | Phrfic, Jussin Rhodes, Hunter Koch, Bennett Haldeman, Spencer Lohaus, Wyatt Team Totals PC % Isr Half: PC % Isr Half: 14.8 PT % Isr Half: 14.2 9.7% Isr Half: Totals | 6-7 0-1 1-5 2-3 0-2 22-4 20-4 22-4 20d half: 20d half: | 0-0 0-1 0-0 1-2 0-1 5 6-13 13-20 3-5 0.07 3-5 0.07 0-0 0-1 0-0 0-1 0-0 0-1 0-0 0-1 0-0 0-1 0-0 0-1 0-0 0-1 0-0 0-1 0-0 0-1 0-0 0-1 0-0 0-1 0-0 0-1 0-0 0-1 0-0 0-1 0-0 0-1 0-0 0-1 0-1 | 8-8 0-0 0-0 8-10 31-38 6 Ga | 4 0 0 0 0 8 mc 1 mc | 4 0 1 2 4 2 32 4 22.46 6-13 | 8 0 1 2 4 2 40 40 47 46 | 4 1 0 2 3 18 8% 2% | 20 0 2 5 8 | 0 0 0 2 0 | 3 0 0 2 0 | 000000000000000000000000000000000000000 | 000000 | 2 1 20 Deadl |
| 24 50 21 25 30 33 Offie Tech | Phylic, Aussin Rhodes, Hunter Koch, Bennett Haldeman, Spencer Lohaus, Wystt Team Totals RG % tar Hale 9.26 34.0% RG % tar | 6-7 0-1 1-5 2-3 0-2 22-4 20-4 22-4 20d half: 20d half: | 0-0 0-1 0-0 1-2 0-1 5 6-13 13-20 3-5 0.07 3-5 0.07 0-0 0-1 0-0 0-1 0-0 0-1 0-0 0-1 0-0 0-1 0-0 0-1 0-0 0-1 0-0 0-1 0-0 0-1 0-0 0-1 0-0 0-1 0-0 0-1 0-0 0-1 0-0 0-1 0-0 0-1 0-0 0-1 0-1 | 8-8 0-0 0-0 8-10 31-38 6 Ga | 4 0 0 0 0 8 mc 1 mc | 4 0 1 2 4 2 32 32 2 246 6-13 81-38 | 8 0 1 2 4 2 4 2 40 40 47 46 81 | 4 1 0 2 3 3 18 8% 2% 6% | 20 0 2 5 8 81 | 0 0 0 2 0 12 | 3 0 0 2 0 17 | 0 0 0 0 0 0 0 | 0 0 0 0 3 | 2 1 20 Deadl tebou 4 |
| 24 50 21 25 30 33 33 Offici Atter Sco | Phrfc, Jassim Rhodes, Hunter Koch, Bennett Haldenna, Spencer Lohas, Wyatt Team Totals RG % Is Hafe 3.26 M.0% RG % Is Hafe 3.38 37.5% GR % Is Hafe 3.38 37.5% GR % Is Hafe 3.38 37.5% GR % Is Hafe 3.38 37.5% Gr % St % St % St % St % St % St % St % S | 6-7 0-1 1-5 2-3 0-2 22-4 2ad half: 2ad half: 2ad half: 2ad half: 2ad half: | 0-0 0-1 0-0 1-2 0-1 5 6-13 13-20 65.000 20-26 76.99 | 8-8 0-0 0-0 8-10 31-38 6 Ga | 4 0 0 0 0 8 mc 1 mc | 4 0 1 2 4 2 32 4 22.46 6-13 | 8 0 1 2 4 2 4 40 40 47 46 81 | 4 1 0 2 3 18 8% 2% 6% | 20 0 2 5 8 81 | 0 0 2 0 12 | 3 0 2 0 17 | 0 0 0 0 0 0 0 | 0 0 0 0 3 | 2 1 20 Deadl |

Last FG - VALPO 2nd-0002, UNI 2nd-04:51. Langest lead - VALPO None, UNI by 23 2nd-15:05 VALPO led for 00:00. UNI led for 37:54. Game w

Deadball Rebounds

In Off 2nd Fast Paint T/O Chance Break Bench 24 15 2 7 26 28 10 6 8 13

In Off 2nd Fast Paint T/O Chance Break Bench 36 13 11 10 15 34 8 8 2 5

Score tied - 5 times. Lead changed - 8 times

Points LUC VALDO

Score tied - 0 times. Lead changed - 2 times.

Game #22 Wednesday, Jan. 24, 2018 Evansville 75, Valpo 65

Official Basketball Box Score -- Game Totals -- Final Statistics Evansville vs Valparaiso 01-24-18 7:00 p.m. at Valparaiso, Ind. (ARC)

Evansville 75 • 13-9 (3-6 MVC)

| Evansville 75 • 13-9 (3-6 MVC) | | | | | | | | | | | |
|---|-----------------|-----------------------|------------|------------------------|-------|-------------|-----------|---------------------------|------------|-----|---------------|
| | Total | 3-Ptr | | Rebou | | | | | | | |
| ## Player | FG-FGA | FG-FGA | FT-FTA | Off De | f Tot | PF | TP | A T |) Blk | Sd | Min |
| 14 Chatkevicius, Dainiu | í 1-4 | 0-0 | 0-0 | 2 5 | 5 7 | 4 | 2 | 0 | 1 0 | 1 | 22 |
| 50 Simmons, Blake | f 4-8 | 0-1 | 0-0 | 2 3 | 5 5 | 0 | 8 | 2 | 1 0 | - 0 | 38 |
| 00 Taylor, Ryan | g 8-19 | 1-2 | 5-6 | 0 5 | 5 5 | 4 | 22 | 2 | 1 0 | 2 | 30 |
| 12 Smith, Dru | g 5-10 | 1-1 | 12-13 | 2 4 | 6 | 2 | 23 | 4 | 3 2 | 2 | 40- |
| 33 Riley, K.J. | g 2-8 | 0-1 | 6-6 | 1 2 | 2 3 | 4 | 10 | 0 | 1 0 | 2 | 22 |
| 10 Kuhlman, Evan | 0-1 | 0-0 | 0-0 | 0 0 | 0 0 | 1 | 0 | 0 | 1 0 | - 0 | 8 |
| 15 Traore, Dalen | 0-1 | 0-0 | 0-0 | 0 3 | 3 | 5 | 0 | 0 | 1 0 | - 0 | 10 |
| 30 Frederking, Noah | 2-2 | 0-0 | 2-2 | 1 2 | | 0 | 6 | 0 | 1 0 | - 1 | 20 |
| 35 Hall, John | 0-3 | 0-0 | 4-4 | 0 5 | 5 5 | 3 | 4 | 0 | 1 0 | - 0 | 10 |
| Team | | | | 3 2 | 2 5 | | | | 2 | | |
| Totals | 22-56 | 2-5 | 29-31 | 11 31 | 42 | 23 | 75 | 8 1 | 3 2 | 8 | 200 |
| FG % 1st Half: 13-27 48.1% | 2nd half: 9 | -29 31.02 | | me: 22-56 | 10 | 3% | | | | | Deadball |
| 3FG % 1st Half: 1-1 100.0% | | -4 25.05 | | | | .5% 0% | | | | | Rebounds |
| FT % 1st Half: 11-11 100.0% | 2nd half: 18 | -20 90.05 | 6 Ga | me: 29-31 | - 93 | 5% | | | | | 1 |
| N | | | | | | | | | | | |
| Valparaiso 65 • 11-11 (2-7 MVC) | Total | 3.Ptr | | Rebou | | | | | | | |
| 22 Player | | JFG-FGA | FT-FTA | | | PF | TP | A T |) Blk | Sd | Min |
| | | | | | | PT 1 | | | - | | |
| 23 McMillan, Mileek | r 4-5 | 4-5 | 0-0 | 0 2 | | 1 | 12 | | 0 0 5 2 | 0 | 12 |
| 21 Smits, Derrik | | | | | | | 9 | | | 0 | 21 |
| 02 Walker, Tevonn | g 3-12 | 2-7 | 6-7 | 2 4 | | 5 | 14 | | 3 1 1 0 | 2 | 36 |
| 03 Joseph, Max 04 Evelyn Bakari | g 2-5 g 6-17 | 2-3 | 1-3 | 2 4 | | 3 | 7 | | 1 0 3 0 | 2 | 25 30 |
| | P | | | | | 4 | | | | 2 | |
| 01 Bradford, Micah | 0-2 | 0-1 | 0-3 | 0 1 | | 4 | 0 | | 1 0 2 1 | 0 | 11 21 |
| 05 Golder, Markus | | | | | | 2 | 4 | - | | | |
| 12 Linssen, Marten | 0-0 | 0-0 | 0-0 2-2 | 0 0 | | 2 | 2 | | 0 0 | 0 | 1 |
| 14 Sorolla, Jaume | | | | | | 1 | | | | | |
| 33 Kiser, John | 0-1 | 0-1 | 0-0 | | | 1 | 0 | 1 | 0 0 | 0 | 26 |
| Team Totals | 21-57 | 11-27 | 12-21 | 2 (| | 27 | 65 | 13 1 | 6 7 | 5 | 200 |
| 1 otais | 21-3/ | 11-27 | 12-21 | 10 24 | 1 34 | 2/ | 63 | 15 1 | D / | p | 200 |
| FG % 1st Half: 9-26 34.6% | | -31 38.75 | | me: 21-57 | | 8% | | | | | Deadball |
| 3FG % 1st Half: 5-11 45.5% FT % 1st Half: 7-12 58.3% | | -16 37.5% -9 55.6% | | me: 11-27 me: 12-21 | | .7% .1% | | | | | Rebounds 4 |
| F1 % 1st Hale /-12 58.3% | 200 000: 3 | -9 20.07 | 5 G2 | me: 12-21 | 57 | 170 | | | | | |
| Officials: Tom Eades, Gary Maxwell, Bo Bon | | | | | | | | | | | |
| Technical fouls: Evansville-None. Valparaiso- Attendance: 2219 | Joseph, Max. | | | | | | | | | | |
| Attendance: 2219 | | | | | | | | | | | |
| Score by periods 1 | lst 2nd | Fotal | | | | In | Off | | | 197 | |
| Evansville 3 | 38 37 | 75 | | Poir | | Paint 30 | T/C 15 |) Cha 4 | | | Bench 10 |
| Valparaiso | 30 35 | 65 | | | LPO | .50 16 | 15 | 6 | | | 6 |
| | | - | | | | | | | | | |
| Last FG - UE 2nd-05:32, VALPO 2nd-00:16. Largest lead - UE by 11 1st-01:29, VALPO by 8 1st | 10.19 | | | | | | | - 2 times. red - 1 tim | | | |
| UE led for 25:18. VALPO led for 11:11. Game wa | | | | | | | | | | | |



Men's Basketball Game Notes

Contact: AARON LEAVITT Aaron.Leavitt@valpo.edu

Office: 219.464.6953 Cell: 219.476.6680 www.valpoathletics.com Valpo Sports Media Relations Athletics-Recreation Center 1009 Union Street Valparaiso IN 46383

Game #23 Saturday, Jan. 27, 2018 Illinois State 76, Valpo 65

| Val | paraiso 65 • 11-12, 2-8 | MVC | | | | | | | | | | | | | | |
|--|---|---|--|---|---|---|---|--|---|---|--|--|---|--|---|--|
| | | | | Total | 3-Ptr | | | bound | | | | | | | | |
| NN. | Player | | | | FG-FGA | | | Def | | PF | TP | Α | TO | Blk | Stl | Mir |
| 23 | McMillan, Mileek | | £ | 0-4 | 0-2 | 0-0 | - 0 | 0 | - 0 | 1 | - 0 | 1 | 1 | 0 | - 0 | 12 |
| 21 | Smits, Derrik | | с | 7-13 | 0-0 | 3-4 | 2 | 3 | 5 | 1 | 17 | - 0 | 1 | 0 | 1 | 2 |
| 12 | Walker, Tevonn | | 5 | 4-13 | 0.5 | 8-9 | 1 | - 4 | 5 | 4 | 16 | - 0 | 0 | 0 | - 0 | 3 |
| 18 | Joseph, Max | | 5 | 2-3 | 1-1 | 1-2 | 2 | 1 | 3 | 3 | 6 | - 3 | - 0 | 1 | 2 | 2 |
|)4 | Evelyn, Bakari | | 5 | 7-18 | 2-8 | 4-6 | - 0 | 3 | 3 | 3 | 20 | 4 | 6 | 0 | - 4 | 3 |
| 01 | Bradford, Micah | | | 1-3 | 0-0 | 0-0 | - 0 | - 0 | - 0 | 0 | 2 | - 0 | - 0 | 0 | 0 | 1 |
| 15 | Golder, Markus | | | 2-3 | 0-1 | 0-0 | 1 | 3 | - 4 | 3 | - 4 | 0 | 2 | 0 | 1 | 1 |
| 14 | Sorolla, Jaume | | | 0-2 | 0-0 | 0-0 | 1 | - 0 | 1 | 2 | 0 | - 0 | 2 | 0 | 0 | 10 |
| 33 | Kiser, John | | | 0-2 | 0-2 | 0-0 | 1 | 6 | 7 | 4 | 0 | 1 | 0 | 0 | 1 | 2 |
| _ | Team | | _ | | | | 0 | 1 | 1 | | | | | | | |
| | Totals | | | 23-61 | 3-19 | 16-21 | 8 | 21 | 29 | 21 | 65 | 9 | 12 | 1 | 9 | 20 |
| | FG % 1st Half 10-29 | 34.5% | 21 | d half: 13- | 32 40.69 | 6 Gar | nc: 2 | 3-61 | 37. | 7% | | | | | | Deadh |
| | FG % 1st Half 0-8 FT % 1st Half 3-4 | 0.0% | | d half: 3-1 | | | nc: | | 15. | | | | | | 1 | Rebour 3 |
| | FT % 1st Half: 3-4 | 75.0% | 21 | d half: 13- | 17 76.59 | e Ga | nc: 1 | 0-21 | 76. | 278 | | | | | | |
| 14 | Player | -5 MVC | | | 3-Ptr FG-FGA | | Off | bound Def | Tot | PF | TP | | TO | Blk | Stl | |
| | | -5 MVC | | | | FT-FTA | | | | PF | TP | А | то | Blk | Stl | Mi |
| v.v | Player Fayne, Phil | -5 MVC | f | FG-FGA 11-12 | FG-FGA 0-0 | 2-5 | Off 4 | Def 5 | Tot 9 | 3 | 24 | 0 | 1 | 0 | 0 | 21 |
| 0 | Player Fayne, Phil Yarbrough, Milik | -5 MVC | | FG-FGA 11-12 7-12 | FG-FGA 0-0 0-2 | 2-5 3-4 | Off 4 | Def 5 7 | Tot 9 8 | 3 5 | 24 17 | 0 | 1 | 0 | 0 | 2 |
| 9.99 10 52 | Player Fayne, Phil Yarbrough, Milik Ndiaye, Daouda | -5 MVC | f f c | FG-FGA 11-12 7-12 0-0 | FG-FGA 0-0 0-2 0-0 | 2-5 3-4 0-0 | Off 4 1 0 | Def 5 7 | Tot 9 8 1 | 3 5 4 | 24 17 0 | 0 7 0 | 1 5 0 | 0 0 1 | 0 3 0 | 21 20 11 |
| 44 52 54 13 | Player Fayne, Phil Yarbrough, Milik Ndiaye, Daouda Evans, Keyshawn | -5 MVC | f | FG-FGA 11-12 7-12 0-0 3-11 | FG-FGA 0-0 0-2 0-0 3-9 | 2-5 3-4 0-0 8-9 | Off 4 1 0 1 | Def 5 7 1 3 | Tot 9 8 1 4 | 3 5 4 2 | 24 17 0 17 | 0 7 0 2 | 1 5 0 3 | 0 0 1 0 | 0 3 0 0 | 21 21 11 31 |
| 0 2 4 3 5 | Player Fayne, Phil Yarbrough, Milik Ndiaye, Daouda Evans, Keyshawn Williams, Madison | -5 MVC | f f c | FG-FGA 11-12 7-12 0-0 3-11 3-8 | PG-FGA 0-0 0-2 0-0 3-9 1-5 | 2-5 3-4 0-0 8-9 0-0 | Off 4 1 0 1 1 | Def 5 7 1 3 6 | Tot 9 8 1 4 7 | 3 5 4 2 2 | 24 17 0 17 7 | 0 7 0 2 2 | 1 5 0 3 0 | 0 0 1 0 | 0 3 0 0 | 2 2 1 3 2 |
| 10 52 14 13 25 00 | Player Fayne, Phil Yarbrough, Milik Ndiaye, Daouda Evans, Keyshawn Williams, Madison Gassman, Isaac | -5 MVC | f f | FG-FGA 11-12 7-12 0-0 3-11 3-8 0-1 | FG-FGA 0-0 0-2 0-0 3-9 1-5 0-0 | 2-5 3-4 0-0 8-9 0-0 1-2 | Off 4 1 0 1 1 0 | Def 5 7 1 3 6 2 | Tot 9 8 1 4 7 2 | 3 5 4 2 2 0 | 24 17 0 17 7 1 | 0 7 0 2 2 0 | 1 5 0 3 0 1 | 0 0 1 0 1 0 | 0 3 0 0 1 0 | 2 2 1 3 2 |
| 10 52 04 05 00 01 | Player Fayne, Phil Yarbrough, Milik Ndiaye, Daouda Evans, Keyshawn Williams, Madison Gassman, Isaac Clarance, Elijah | -5 MVC | f f | FG-FGA 11-12 7-12 0-0 3-11 3-8 0-1 1-4 | FG-FGA 0-0 0-2 0-0 3-9 1-5 0-0 0-2 | 2-5 3-4 0-0 8-9 0-0 1-2 0-0 | Off 4 1 0 1 1 0 1 | Def 5 7 1 3 6 2 1 | Tot 9 8 1 4 7 2 2 | 3 5 4 2 2 0 2 | 24 17 0 17 7 1 2 | 0 7 0 2 2 0 0 | 1 5 0 3 0 1 3 | 0 0 1 0 1 0 0 0 | 0 3 0 1 0 2 | 2 2 1 3 2 1 |
| 444 10 52 14 13 13 10 11 15 | Player Fayne, Phil Yarbrough, Milik Ndiaye, Daouda Evans, Keyshawn Williams, Madison Gasama, Isaac Clarance, Eljah Hein, Matt | -5 MVC | f f | FG-FGA 11-12 7-12 0-0 3-11 3-8 0-1 1-4 0-4 | FG-FGA 0-0 0-2 0-0 3-9 1-5 0-0 0-2 0-2 0-3 | 2-5 3-4 0-0 8-9 0-0 1-2 0-0 2-2 | Off 4 1 0 1 1 0 1 0 1 0 | Def 5 7 1 3 6 2 1 2 | Tot 9 8 1 4 7 2 2 2 | 3 5 4 2 2 0 2 1 | 24 17 0 17 7 1 2 2 | 0 7 0 2 2 0 0 0 2 | 1 5 0 3 0 1 3 1 | 0 0 1 0 1 0 0 0 0 | 0 3 0 1 0 2 2 | 2 2 1 3 2 1 1 2 1 2 |
| 0 22 14 15 10 11 | Player Fayne, Phil Yarbrough, Milak Ndiaye, Daouda Evans, Keyshawn Williams, Madison Gassman, Isaac Clarance, Elijah Hein, Matt Tinsley, William | -5 MVC | f f | FG-FGA 11-12 7-12 0-0 3-11 3-8 0-1 1-4 | FG-FGA 0-0 0-2 0-0 3-9 1-5 0-0 0-2 | 2-5 3-4 0-0 8-9 0-0 1-2 0-0 | Off 4 1 0 1 1 0 1 0 3 | Def 5 7 1 3 6 2 1 2 4 | Tot 9 8 1 4 7 2 2 2 7 | 3 5 4 2 2 0 2 | 24 17 0 17 7 1 2 | 0 7 0 2 2 0 0 | 1 5 0 3 0 1 3 1 0 | 0 0 1 0 1 0 0 0 | 0 3 0 1 0 2 | 21 26 11 32 29 4 11 21 21 |
| 0 22 14 15 10 11 | Player Fayne, Phil Yarbrough, Milak Ndiaye, Daouda Evans, Keyshawn Williams, Madison Gassman, Isaac Clarance, Elijah Héin, Matt Tinsley, William Team | -5 MVC | f f | FG-FGA 11-12 7-12 0-0 3-11 3-8 0-1 1-4 0-4 3-6 | FG-FGA 0-0 0-2 0-0 3-9 1-5 0-0 0-2 0-3 0-2 0-3 0-2 | 2-5 3-4 0-0 8-9 0-0 1-2 0-0 2-2 0-1 | Off 4 1 0 1 1 0 1 0 3 1 | Def 5 7 1 3 6 2 1 2 4 1 2 4 1 | Tot 9 8 1 4 7 2 2 2 7 2 2 | 3 5 4 2 2 0 2 1 1 | 24 17 0 17 7 1 2 2 6 | 0 7 0 2 2 0 0 2 1 | 1 5 0 3 0 1 3 1 0 1 0 1 | 0 0 1 0 1 0 0 0 1 | 0 3 0 1 0 2 2 0 | 21 21 31 32 4 11 21 21 21 21 21 21 |
| 0 2 4 3 5 10 11 5 3 | Player Fayne, Phil Yarbrough, Milák Ndraye, Daouda Evans, Keyshwn Williams, Madison Gassman, Isaac Clarance, Elipih Hein, Matt Tinsley, William Team Totals | | f f | FG-FGA 11-12 7-12 0-0 3-11 3-8 0-1 1-4 0-4 | FG-FGA 0-0 0-2 0-0 3-9 1-5 0-0 0-2 0-2 0-3 | 2-5 3-4 0-0 8-9 0-0 1-2 0-0 2-2 0-1 16-23 | Off 4 1 0 1 1 0 1 0 3 1 12 | Def 5 7 1 3 6 2 1 2 4 1 2 4 1 32 | Tot 9 8 1 4 7 2 2 2 7 | 3 5 4 2 2 0 2 1 | 24 17 0 17 7 1 2 2 | 0 7 0 2 2 0 0 0 2 | 1 5 0 3 0 1 3 1 0 | 0 0 1 0 1 0 0 0 0 | 0 3 0 1 0 2 2 | 2 2 1 3 2 1 1 2 2 |
| 0 2 4 5 10 11 5 3 | Player Fayne, Phil Yarbrough, Milik Ndiaye, Daouda Evans, Keyshawn Williams, Madison Gassman, Isaac Charance, Elijah Hein, Matt Tinsley, William Team Totals Koʻs ta tilali 15-32 | 46.9% | f f g g 2t | FG-FGA 11-12 7-12 0-0 3-11 3-8 0-1 1-4 0-4 3-6 28-58 dhalf 13- | FG-FGA 0-0 0-2 0-0 3-9 1-5 0-0 0-2 0-3 0-2 4-23 26 500% | 2.5 3.4 0.0 8.9 0.0 1.2 0.0 2.2 0.1 16-23 6 Gar | Off 4 1 0 1 1 0 1 0 3 1 12 nc 2 | Def 5 7 1 3 6 2 1 2 4 1 2 4 1 32 8-58 | Tot 9 8 1 4 7 2 2 2 7 2 2 4 4 4 4 8 | 3 5 4 2 2 0 2 1 1 1 20 3% | 24 17 0 17 7 1 2 2 6 | 0 7 0 2 2 0 0 2 1 | 1 5 0 3 0 1 3 1 0 1 0 1 | 0 0 1 0 1 0 0 0 1 | 0 3 0 1 0 2 2 0 8 | 2 2 1: 3 2 2 1: 2 2 20 20 20 |
| 10 52 04 13 25 00 01 15 23 | Player Playne, Phil Yarbrough, Milik Ndiare, Daouda Evans, Keyshawn Williams, Madison Gassman, Isaac Clarance, Ejiph Hein, Matt Timsley, William Totals RG % Ist Half: 5-52 RG % Ist Half: 2-15 | 46.9% | f f g g 2t 2t 2t | FG-FGA 11-12 7-12 0-0 3-11 3-8 0-1 1-4 0-4 3-6 28-58 d half: 13- d half: 2-1 | FG-FGA 0-0 0-2 0-0 3-9 1-5 0-0 0-2 0-3 0-2 4-23 26 500% 0 200% | 2.5 3.4 0.0 8.9 0.0 1.2 0.0 2.2 0.1 16-23 6 Gas | Off 4 1 0 1 1 0 1 0 3 1 12 12 mc 2 | Def 5 7 1 3 6 2 1 2 4 1 2 4 1 32 8-58 8-58 8-23 | Tot 9 8 1 4 7 2 2 2 7 2 2 7 2 4 4 4 8 17. | 3 5 4 2 0 2 1 1 1 20 3% | 24 17 0 17 7 1 2 2 6 | 0 7 0 2 2 0 0 2 1 | 1 5 0 3 0 1 3 1 0 1 0 1 | 0 0 1 0 1 0 0 0 1 | 0 3 0 1 0 2 2 0 8 | 2 2 1: 3 2 2 1: 2 2 20 20 20 |
| 10 52 04 13 25 00 01 15 23 | Player Playne, Phil Yarbrough, Milik Ndiare, Daouda Evans, Keyshawn Williams, Madison Gassman, Isaac Clarance, Ejiph Hein, Matt Timsley, William Totals RG % Ist Half: 5-52 RG % Ist Half: 2-15 | 46.9% | f f g g 2t 2t 2t | FG-FGA 11-12 7-12 0-0 3-11 3-8 0-1 1-4 0-4 3-6 28-58 dhalf 13- | FG-FGA 0-0 0-2 0-0 3-9 1-5 0-0 0-2 0-3 0-2 4-23 26 500% 0 200% | 2.5 3.4 0.0 8.9 0.0 1.2 0.0 2.2 0.1 16-23 6 Gas | Off 4 1 0 1 1 0 1 0 3 1 12 nc 2 | Def 5 7 1 3 6 2 1 2 4 1 2 4 1 32 8-58 8-58 1-23 | Tot 9 8 1 4 7 2 2 2 7 2 2 4 4 4 4 8 | 3 5 4 2 0 2 1 1 1 20 3% | 24 17 0 17 7 1 2 2 6 | 0 7 0 2 2 0 0 2 1 | 1 5 0 3 0 1 3 1 0 1 0 | 0 0 1 0 1 0 0 0 1 | 0 3 0 1 0 2 2 0 8 | 2 2 1: 3 2 2 1: 2 2 2 20 200 Deadh Rebour |
| 10 52 34 35 30 31 35 23 3 3 3 3 3 3 | Player Fayne, Phil Yarbrough, Milik Ndare, Daouda Evans, Keyshawn Williams, Madson Williams, Madson Gasmen, Jsac Clarance, Eliph Hein, Matt Tinsley, William Totals G % 1st Indi 15.32 G % 1st Indi 15.32 F % 1st Indi 15.32 F % 1st Indi 15.32 F % 1st Indi 15.32 F % 1st Indi 15.32 F % 1st Indi 15.32 | 46.9% 15.4% 00.0% | f f g g g g g g g g g g g g g g g g g g | FG-FGA 11-12 7-12 0-0 3-11 3-8 0-1 1-4 0-4 3-6 28-58 d half: 13- d half: 13- d half: 14- | FG-FGA 0-0 0-2 0-0 3-9 1-5 0-0 0-2 0-3 0-2 0-3 0-2 4-23 26 50.07 10 20.07 21 66.77 | 2.5 3.4 0.0 8.9 0.0 1.2 0.0 2.2 0.1 16-23 6 Gas | Off 4 1 0 1 1 0 1 0 3 1 12 12 mc 2 | Def 5 7 1 3 6 2 1 2 4 1 2 4 1 32 8-58 8-58 1-23 | Tot 9 8 1 4 7 2 2 2 7 2 2 7 2 4 4 4 8 17. | 3 5 4 2 0 2 1 1 1 20 3% | 24 17 0 17 7 1 2 2 6 | 0 7 0 2 2 0 0 2 1 | 1 5 0 3 0 1 3 1 0 1 0 | 0 0 1 0 1 0 0 0 1 | 0 3 0 1 0 2 2 0 8 | 2 2 1 3 2 2 20 20 20 20 20 20 20 |
| 10 52 04 16 25 00 01 16 23 23 23 | Player Fayne, Phil Yarbrough, Milik Ndare, Daouda Evans, Keyshawn Williams, Madson Gassman, Isaac Clarance, Eiph Hein, Matt Tinsley, Willam Team Totals RC% Ist Hafe 15-32 RC% Ist Hafe 15-32 RC% Ist Hafe 15-32 RC% Ist Hafe 15-32 aisk Tan Orkell, Ry Naml and fouk Vapaneo-Nore. | 46.9% 15.4% 00.0% | f f g g g g g g g g g g g g g g g g g g | FG-FGA 11-12 7-12 0-0 3-11 3-8 0-1 1-4 0-4 3-6 28-58 d half: 13- d half: 13- d half: 14- | FG-FGA 0-0 0-2 0-0 3-9 1-5 0-0 0-2 0-3 0-2 0-3 0-2 4-23 26 50.07 10 20.07 21 66.77 | 2.5 3.4 0.0 8.9 0.0 1.2 0.0 2.2 0.1 16-23 6 Gas | Off 4 1 0 1 1 0 1 0 3 1 12 12 mc 2 | Def 5 7 1 3 6 2 1 2 4 1 2 4 1 32 8-58 8-58 1-23 | Tot 9 8 1 4 7 2 2 2 7 2 2 7 2 4 4 4 8 17. | 3 5 4 2 0 2 1 1 1 20 3% | 24 17 0 17 7 1 2 2 6 | 0 7 0 2 2 0 0 2 1 | 1 5 0 3 0 1 3 1 0 1 0 | 0 0 1 0 1 0 0 0 1 | 0 3 0 1 0 2 2 0 8 | 2 2 1 3 2 2 20 20 20 20 20 20 20 |
| 10 52 04 03 25 00 01 05 23 23 23 23 20 ffiel feeh Vitter | Player Fayne, Phil Yarbrough, Milik Ndirye, Daouda Kwan, Keyshawen Williams, Madwon Williams, Madwon Gassman, Isaac Clarance, Eliphi Hein, Matt Tinsley, William Totals RG % Is Halfe 13-32 RG % Is Halfe 13-32 FF % FF % FF % FF % % % % % % % % % % % | 46.9% 15.4% 00.0% | f f g g g g g g g g g g g g g g g g g g | FG-FGA 11-12 7-12 0-0 3-11 3-8 0-1 1-4 0-4 3-6 28-58 d half: 13- d half: 13- d half: 14- | FG-FGA 0-0 0-2 0-0 3-9 1-5 0-0 0-2 0-3 0-2 0-3 0-2 4-23 26 50.07 10 20.07 21 66.77 | 2.5 3.4 0.0 8.9 0.0 1.2 0.0 2.2 0.1 16-23 6 Gas | Off 4 1 0 1 1 0 1 0 3 1 12 12 mc 2 | Def 5 7 1 3 6 2 1 2 4 1 2 4 1 32 8-58 8-58 1-23 | Tot 9 8 1 4 7 2 2 2 7 2 2 7 2 4 4 4 8 17. | 3 5 4 2 0 2 1 1 1 20 3% | 24 17 0 17 7 1 2 2 6 | 0 7 0 2 2 0 0 2 1 | 1 5 0 3 0 1 3 1 0 1 0 | 0 0 1 0 1 0 0 0 1 | 0 3 0 1 0 2 2 0 8 | 2 2 1 3 2 2 20 20 20 20 20 20 20 |
| 10 52 04 03 25 00 01 05 23 23 23 23 23 24 24 25 00 01 05 23 23 25 00 01 05 23 25 00 01 05 23 | Player Payne, Phal Yarbrough, Milik Ndarye, Daouda Evans, Keyshawn Gassenan, Isaac Gaannee, Eisph Hein, Matt Tinskey, Willam Team Totals PG % to Hald 233 FT % to Hald 233 FT % to Hald 233 FT % to Hald 233 FT % to Hald 233 FT % to Hald 233 FT % to Hald 233 FT % to Hald 233 FT % to Hald 233 FT % to Hald 233 FT % to Hald 233 FT % to Hald 233 FT % to Hald 233 FT % to Hald 233 FT % to Hald 233 FT % to Hald 233 FT % to Hald 233 FT % to Hald 233 FT % FT % FT % FT % FT % FT % FT % FT % | 46.9% 15.4% 00.0% | f f g g g g g g g g g g g g g g g g g g | FG-FGA 11-12 7-12 0-0 3-11 3-8 0-1 1-4 0-4 3-6 28-58 d half: 13- d half: 13- d half: 14- | FG-FGA 0-0 0-2 0-0 3-9 1-5 0-0 0-2 0-3 0-2 0-3 0-2 4-23 26 50.07 10 20.07 21 66.77 | 2.5 3.4 0.0 8.9 0.0 1.2 0.0 2.2 0.1 16-23 6 Gas | Off 4 1 0 1 1 0 1 0 3 1 12 12 mc 2 | Def 5 7 1 3 6 2 1 2 4 1 2 4 1 32 8-58 8-58 1-23 | Tot 9 8 1 4 7 2 2 2 7 2 2 7 2 4 4 4 8 17. | 3 5 4 2 0 2 1 1 1 20 3% | 24 17 0 17 7 1 2 2 6 | 0 7 0 2 2 0 0 2 1 | 1 5 0 3 0 1 3 1 0 1 0 | 0 0 1 0 1 0 0 0 1 | 0 3 0 1 0 2 2 0 8 | 2 2 1: 3 2 2 1: 2 2 2 20 200 Deadh Rebour |
| 10 52 54 55 50 51 55 50 51 55 51 51 51 51 51 51 51 51 51 51 51 | Physer Fayne, Phal Yachrough, Mdik, Mdirye, Daouda Evisti, Keyshawn Williams, Madson Gaisman, Istae Channee, Eliph Hein, Matt Tionky, William Tionky, William Tionky, William Tionky, William Tionky, William Ciris Star Life 2,33 107 % is tri haf. 3,33 107 | 46.9% 15.4% 00.0% i, K.B. Baro Illinois Sta | f f g g 2r 2r 2r 2r 2r 2r 2r | FG-FGA 11-12 7-12 0-0 3-11 3-8 0-1 1-4 0-4 3-6 28-58 d half: 13- d half: 13- d half: 14- | FG-FGA 0-0 0-2 0-0 3-9 1-5 0-0 0-2 0-3 0-2 0-3 0-2 4-23 26 50.07 10 20.07 21 66.77 | 2.5 3.4 0.0 8.9 0.0 1.2 0.0 2.2 0.1 16-23 6 Gas | Off 4 1 0 1 1 0 1 0 3 1 12 12 mc 2 | Def 5 7 1 3 6 2 1 2 4 1 2 4 1 32 8-58 8-58 1-23 | Tot 9 8 1 4 7 2 2 2 7 2 2 7 2 4 4 4 8 17. | 3 5 4 2 0 2 1 1 1 20 3% | 24 17 0 17 7 1 2 2 6 | 0 7 0 2 2 0 0 2 1 | 1 5 0 3 0 1 3 1 0 1 0 | 0 0 1 0 1 0 0 0 1 | 0 3 0 1 0 2 2 0 8 | 2 2 1: 3 2 2 1: 2 2 2 20 200 Deadh Rebour |
| 10 52 54 55 50 51 55 50 51 55 51 51 51 51 51 51 51 51 51 51 51 | Player Payne, Phal Yarbrough, Milik Ndarye, Daouda Evans, Keyshawn Gassenan, Isaac Gaannee, Eisph Hein, Matt Tinskey, Willam Team Totals PG % to Hald 233 FT % to Hald 233 FT % to Hald 233 FT % to Hald 233 FT % to Hald 233 FT % to Hald 233 FT % to Hald 233 FT % to Hald 233 FT % to Hald 233 FT % to Hald 233 FT % to Hald 233 FT % to Hald 233 FT % to Hald 233 FT % to Hald 233 FT % to Hald 233 FT % to Hald 233 FT % to Hald 233 FT % to Hald 233 FT % FT % FT % FT % FT % FT % FT % FT % | 46.9% 15.4% 00.0% i, K.B. Baro Illinois Sta | f f g g 2r 2r 2r 2r 2r 2r 2r | FG-FGA 11-12 7-12 0-0 3-11 3-8 0-1 1-4 0-4 3-6 28-58 d half: 13- d half: 13- d half: 14- | FG-FGA 0-0 0-2 0-0 3-9 1-5 0-0 0-2 0-3 0-2 0-3 0-2 4-23 26 50.07 10 20.07 21 66.77 | 2.5 3.4 0.0 8.9 0.0 1.2 0.0 2.2 0.1 16-23 6 Gas | Off 4 1 0 1 1 0 1 0 3 1 12 12 mc 2 | Def 5 7 1 3 6 2 1 2 4 1 2 4 1 32 8-58 8-58 1-23 | Tot 9 8 1 4 7 2 2 2 7 2 2 7 2 4 4 4 8 17. | 3 5 4 2 0 2 1 1 1 20 3% | 24 17 0 17 7 1 2 2 6 | 0 7 0 2 2 0 0 2 1 | 1 5 0 3 0 1 3 1 0 1 0 | 0 0 1 0 1 0 0 0 1 | 0 3 0 1 0 2 2 0 8 | 21 24 33 29 4 11 22 29 4 11 22 29 200 Deadh Rebour |
| 10 10 12 14 13 15 10 15 10 15 23 23 24 25 10 11 15 23 24 25 10 16 23 24 25 25 25 25 25 25 25 25 25 25 | Physer Fayne, Phal Yachrough, Mdik, Mdirye, Daouda Evisti, Keyshawn Williams, Madson Gaisman, Istae Channee, Eliph Hein, Matt Tionky, William Tionky, William Tionky, William Tionky, William Tionky, William Ciris Star Life 2,33 107 % is tri haf. 3,33 107 | 46.9% 15.4% 00.0% gh (4th 1:30 | f f g g g g g g g g g g g g g g g g g g | PG-FGA 11-12 7-12 0-0 3-11 3-8 0-1 1-4 0-4 3-6 28-58 d half: 13- 4 half: 13- d half: 12- d half: 13- d half: 13- d half: 13- d half: 14- tites: 14- 14- tites: 14- 14- 14- 14- 14- 14- 14- 14- 14- 14- | FG-FGA 0-0 0-2 0-0 3-9 1-5 0-0 0-2 0-3 0-2 0-3 0-2 4-23 26 50.07 10 20.07 21 66.77 | 2.5 3.4 0.0 8.9 0.0 1.2 0.0 2.2 0.1 16-23 6 Gas | Off 4 1 0 1 1 0 1 0 3 1 12 12 mc 2 | Def 5 7 1 3 6 2 1 2 4 1 32 8-58 8-58 6-23 | Tot 9 8 1 4 7 2 2 2 7 2 4 4 4 4 8 17. 69. | 3 5 4 2 2 0 2 1 1 20 3% 4% 6% | 24 17 0 17 7 1 2 2 6 76 | 0 7 2 2 0 0 2 1 14 | 1 5 0 3 0 1 3 1 0 1 1 5 2nd | 0 0 1 0 0 1 0 0 0 1 1 3 | 0 3 0 1 0 2 2 0 8 | |
| 10 52 34 36 35 30 31 35 30 31 35 31 31 35 31 31 31 31 31 31 31 31 31 31 31 31 31 | Physer Fayne, Phal Yarbrough, Milik Ndirye, Daouda Evans, Keyshawn Williams, Madson Gassman, Isaac Channee, Eliph Hein, Matt Tinsley, William Team Totals RO % to Hale 15.32 RO % to Hale 2.33 PT% 46.9% 15.4% 00.0% k, K.B. Barc Illinois Sta gh (4th 1:50 | f f g g 2r 2r 2r 2r 2r 2r 0 er-Wi | PG-FGA 11-12 7-12 0-0 3-11 3-8 0-1 1-4 0-4 3-6 28-58 d half: 1-4 0-4 3-6 Zas-58 d half: 1-4 0-4 2-58 d half: 1-4 2-1 2-2 2-3 2-4 2-4 | PG-FGA 0-0 0-2 0-0 3-9 1-5 0-0 0-2 0-3 0-2 4-23 26 5009 21 66.79 | 2.5 3.4 0.0 8.9 0.0 1.2 0.0 2.2 0.1 16-23 6 Gas | Off 4 1 0 1 1 0 1 0 3 1 12 12 mc 2 | Def 5 7 1 3 6 2 1 2 4 1 2 4 1 32 8-58 8-58 1-23 | Tot 9 8 1 4 7 2 2 2 7 2 2 4 4 4 8 17. 69. | 3 5 4 2 2 0 2 1 1 1 3% 4% 6% | 24 17 0 17 7 1 2 2 6 76 | 0 7 2 2 0 0 2 1 14 | 1 5 0 3 0 1 3 1 0 1 5 | 0 0 1 0 0 1 0 0 0 1 1 3 | 0 3 0 0 1 0 2 2 0 8 8 | 21 24 33 29 4 11 22 29 4 11 22 29 200 Deadh Rebour |

Game #24 Wednesday, Jan. 31, 2018 Valpo 69, Indiana State 63

Official Basketball Box Score -- Game Totals -- Final Statistics

Indiana State vs Valparaiso 01-31-18 7:00 p.m. at Valparaiso, Ind. (ARC) Indiana State 63 • 10-13 (5-6 MVC) Paper Tennes, Devin Marphy, Bandon Marphy, Bandon Soni, Brandon Soni, Breaton Soni, Restore Soni, Restore Marphy, Chylone Marphy, Chylone Marphy, Chylone Marphy, Chylon Marphy, Chylon Marphy, Chylon Marphy, Chylon Marphy, Chylon Team Totals Tota 3-Pt 0 0 3 0 15 22 33 23 30 5 2 0 0 0 0 1 4 24 15 15 14 200 23-50 FG % 1st Half: 10-23 43.5% 3FG % 1st Half: 1-4 25.0% FT % 1st Half: 9-13 69.2% 2nd half: 13-27 48.1% Game: 23-50 46.0% 2nd half: 2-8 25.0% Game: 3-12 25.0% 2nd half: 5-10 50.0% Game: 3-12 25.0% Deadball Rebounds Valparaiso 69 • 12-12 (3-8 MVC) Total 3.Ptr

| | | 1003 | 3-14 | | | cooun | | | | | | | | |
|----|----------------------------|--------------|-----------|--------|-------|-------|-----|-----|----|-----|-----|-----|-----|----------|
| aa | Player | FG-FGA | FG-FGA | FT-FTA | Off | Def | Tot | PF | TP | A | TO | Blk | Stl | Min |
| 23 | McMillan, Mileek | 0-0 | 0-0 | 0-0 | 0 | - 0 | - 0 | - 0 | 0 | - 0 | 1 | 0 | 0 | - 4 |
| 21 | Smits, Derrik | 3-6 | 0-0 | 1-2 | 4 | 2 | 6 | 2 | 7 | - 0 | 3 | 3 | - 0 | 22 |
| (2 | Walker, Tevonn | 4-8 | 0-3 | 6-10 | 0 | 3 | 3 | 2 | 14 | 2 | 2 | 0 | - 4 | - 30 |
| 03 | Joseph, Max | 1-6 | 0-1 | 0-2 | 0 | 3 | 3 | - 4 | 2 | 2 | 2 | 0 | - 4 | 27 |
| 04 | Evelyn, Bakari | 6-12 | 3-7 | 5-6 | - 0 | 2 | 2 | - 3 | 20 | 2 | - 0 | 0 | 1 | 32 |
| 01 | Bradford, Micah | 4-7 | 0-1 | 1-2 | 0 | 2 | 2 | 2 | 9 | - 0 | 2 | 0 | 2 | 19 |
| (6 | Golder, Markus | 2-4 | 1-1 | 4-4 | 1 | - 4 | 5 | 2 | 9 | - 0 | 2 | - 0 | 1 | 27 |
| 12 | Linssen, Marten | 0-1 | 0-0 | 2-2 | 0 | 1 | 1 | 2 | 2 | - 0 | - 0 | 0 | - 0 | 2 |
| 14 | Sorolla, Jaume | 0.0 | 0-0 | 1-2 | 0 | 5 | 5 | 3 | 1 | 1 | - 0 | - 0 | - 0 | 16 |
| 33 | Kiser, John | 1-4 | 1-3 | 2-2 | 2 | 1 | 3 | 2 | 5 | - 0 | 1 | 0 | 1 | 21 |
| | Team | | | | 0 | 1 | 1 | | | | 1 | | | 1 |
| | Totals | 21-48 | 5-16 | 22-32 | 7 | 24 | 31 | 22 | 69 | 7 | 14 | 3 | 13 | 200 |
| | FG % 1st Half: 11-22 50.0% | 2nd half: 10 | -26 38.55 | 6 Ga | me: : | 21-48 | 43 | .8% | | | | | | Deadball |

```
FG % 1st Half: 10-14 71.4% 2ad half: 31-0 30.0% Game: 51-6 31.3% FT % 1st Half: 10-14 71.4% 2ad half: 12-18 66.7% Game: 22-32 68.8%
Officials: Kelly Self, Paul Janssen, Antinio Petty
Technical fouls: Indiana State-None. Valparaiso-None.
Attendance: 2228
Score by periods
```

Indiana Stass. Valparaiso

Last FG - INS 2nd-00:37, VALPO 2nd-00:06. Largest lead - INS by 6 1st-1720, VALPO by 9 1st-01:48. INS led for 16:23. VALPO led for 20:07. Game was tied for 0

ist 2nd Total 30 33 63 34 35 69 In Off 2nd Fast Points Paint T/O Chance Break Rench INS 28 13 10 9 12 VALPO 26 14 1 12 26

Score tied - 5 times. Lead changed - 9 times.

Game #24 Saturday, Feb. 3, 2018 Southern Illinois 65, Valpo 59

Official Basketball Box Score – Game Totals – Final Statistics Valparaiso vs Southern Illinois 2/3/18 7:00 PM at Carbondale, IL

Last FG - VALPO 2nd-05.94, SIU 2nd-00.44. Lagost lead - VALPO by 8 2nd-19.49, SIU by 6 2nd-00.12. VALPO led for 2806. SIU led for 05:53. Game: was tied for 06:01

| | | | | Total | 3-Ptr | | Re | bound | ds . | | | | | | | |
|-----|----------------------|------------|----|--------------|----------|--------|------|-------|------|----|----|----|-----|-----|-----|--------|
| == | Player | | | FG-FGA | FG-FGA | FT-FTA | Off | Def | Tot | PF | TP | Α | TO | Blk | Stl | Min |
| 13 | McMillan, Mileek | | f | 0-0 | 0-0 | 0-0 | - 0 | 0 | - 0 | 3 | 0 | 1 | 1 | 0 | 0 | 5 |
| 21 | Smits, Derrik | | с | 3-3 | 0-0 | 1-4 | 0 | - 0 | - 0 | 4 | 7 | 1 | 2 | - 1 | - 0 | 21 |
| 12 | Walker, Tevonn | | 8 | 6-12 | 1-3 | 3-6 | 1 | 4 | 5 | 3 | 16 | 2 | 2 | 0 | 0 | 37 |
| 15 | Joseph, Max | | 8 | 2-6 | 0-1 | 0-0 | 0 | 0 | - 0 | 1 | 4 | 0 | 3 | 0 | 2 | 27 |
| 4 | Evelyn, Bakari | | 8 | 5-14 | 2-8 | 1-1 | 1 | 8 | 9 | 3 | 13 | 3 | 5 | 0 | 0 | 36 |
| 15 | Golder, Markus | | | 5-9 | 3-5 | 0-0 | 1 | 5 | 6 | 3 | 13 | 5 | 1 | 0 | -1 | - 31 |
| 2 | Linssen, Marten | | | 0-0 | 0-0 | 0-0 | - 0 | 0 | - 0 | 2 | 0 | 0 | - 0 | 0 | 0 | 1 |
| 4 | Sorolla, Jaume | | | 3-3 | 0-0 | 0-0 | 2 | 2 | - 4 | 4 | 6 | 0 | 2 | 1 | 0 | 18 |
| 13 | Kiser, John | | | 0-2 | 0-2 | 0-0 | 0 | 0 | - 0 | 0 | 0 | 1 | 0 | 0 | -1 | 21 |
| | Team | | | | | | 2 | 3 | 5 | | | | 1 | | | |
| | Totals | | | 24-49 | 6-19 | 5-11 | 7 | 22 | 29 | 23 | 59 | 13 | 17 | 2 | 4 | 200 |
| 1 | FG % 1st Half: 13-23 | 56.5% | 21 | ad half: 11- | 26 42.39 | Ga | mc 2 | 24-49 | 49. | 0% | | | | | | Death |
| | FG % 1st Half: 3-8 | 37.5% | | nd half: 3-1 | | | | 6-19 | 31. | | | | | | 1 | leboun |
| | FT % 1st Half: 2-3 | 66.7% | 21 | ad half: 3- | 8 37.59 | 6 Ga | me: | 5-11 | 45. | 5% | | | | | | 2 |
| Sou | them Illinois 65 • 1 | 6-9. (8-4) | | | | | | | | | | | | | | |

| == | Player | | FG-FGA | FG-FGA | FT-FTA | Off | Def | Tot | PF | TP | Α | TO | Blk | Stl | Min |
|-------|---------------------------------------|--------|--------------|----------|--------|-------|--------------|-----|-------------|-----|-----|-------------|-----|-----|-------------|
| 33 | Pippen,Kavion | с | 9-11 | 0-0 | 3-5 | 1 | 5 | 6 | 4 | 21 | 1 | 1 | 1 | 4 | 29 |
| 03 | Bartley,Marcus | 8 | 3-8 | 1-3 | 0-0 | - 0 | 1 | 1 | 5 | 7 | 2 | 1 | 0 | 0 | 31 |
| 10 | Cook,Aaron | 8 | 2-7 | 0-2 | 3-4 | 0 | 3 | 3 | 1 | 7 | - 1 | - 0 | 0 | 0 | 32 |
| 13 | Lloyd,Sean | 8 | 3-7 | 0-2 | 1-2 | 1 | 7 | 8 | 2 | 7 | 1 | 6 | 0 | 2 | 37 |
| 22 | Fletcher,Armon | 8 | 4-8 | 1-3 | 3-6 | 0 | 1 | - 1 | 3 | 12 | - 1 | - 1 | 0 | 2 | 34 |
| 11 | Smithpeters, Tyler | | 2-5 | 1-4 | 3-4 | 1 | 3 | 4 | 2 | 8 | 1 | 1 | 0 | 2 | 27 |
| 24 | Stradnieks,Rudy | | 1-2 | 0-0 | 1-2 | - 0 | 0 | - 0 | 0 | 3 | 0 | 1 | 0 | - 0 | 8 |
| 25 | Gooch,Brendon | | 0-1 | 0-1 | 0-1 | 1 | 1 | 2 | 0 | - 0 | 0 | 0 | 0 | 0 | 2 |
| | Team | | | | | 4 | 1 | 5 | | | | | | | _ |
| | Totals | | 24-49 | 3-15 | 14-24 | 8 | 22 | 30 | 17 | 65 | 7 | 11 | 1 | 10 | 200 |
| | FG % 1st Half: 11-26 42.3% | 21 | d half: 13- | 23 56.59 | 6 Ga | me: 2 | 4-49 | 49. | .0% | | | | | | Deadball |
| | PG % 1st Half: 1-10 10.0% | | d half: 2- | | | | 3-15 | | .0% | | | | | | Rebounds |
| | FT % 1st Half: 2-5 40.0% | 24 | d half: 12- | 19 63.29 | 6 Ga | me: 1 | 4-24 | 58 | .3% | | | | | | 5 |
| Offic | als: Brad Ferrie, Gene Grimshaw, Pa | t Boch | | | | | | | | | | | | | |
| Tech | ical fouls: Valparaiso-Sorolla, Jaume | Southe | m Illinois-N | one. | | | | | | | | | | | |
| Atten | dance: 5694 | | | | | | | | | | | | | | |
| Scor | e by periods | İst | 2nd T | otal | | | | | In | Of | r | 2nd | E | 10 | |
| Valp | uziso | 31 | 28 | 59 | | | Point VAL | | Paint 78 | T/0 | | Chance 7 | Bn | | Bench 19 |
| Sout | tem Illinois | 25 | 40 | 65 | | | SIU | 10 | 28 | 13 | | | | | 19 |

Score tied - 7 times. Lead changed - 9 times.

2017-2018 Valparaiso Men's Basketball Valparaiso Combined Team Statistics (as of Feb 03, 2018) All games

| RECORD: | OVERALL | HOME | AWAY | NEUTRAL |
|----------------|---------|------|------|---------|
| ALL GAMES | 12-13 | 8-3 | 2-10 | 2-0 |
| CONFERENCE | 3-9 | 3-3 | 0-6 | 0-0 |
| NON-CONFERENCE | 9-4 | 5-0 | 2-4 | 2-0 |

| | | | | | Total | | 3-Poir | nt | F-Thro | w | | Rebou | inds | | | | | | | | | |
|----|------------------|-------|------|------|----------|------|---------|------|---------|------|-----|-------|------|------|-----|----|-----|-----|-----|-----|------|------|
| ## | Player | gp-gs | min | avg | fg-fga | fg% | 3fg-fga | 3fg% | ft-fta | ft% | off | def | tot | avg | pf | dq | а | to | blk | stl | pts | avg |
| 02 | Walker, Tevonn | 21-21 | 622 | 29.6 | 104-264 | .394 | 31-109 | .284 | 83-110 | .755 | 25 | 79 | 104 | 5.0 | 51 | 1 | 32 | 39 | 1 | 41 | 322 | 15.3 |
| 04 | Evelyn, Bakari | 25-25 | 752 | 30.1 | 104-231 | .450 | 43-114 | .377 | 52-68 | .765 | 7 | 69 | 76 | 3.0 | 54 | 0 | 73 | 68 | 3 | 36 | 303 | 12.1 |
| 10 | x-Burton, Joe | 10-10 | 251 | 25.1 | 39-81 | .481 | 17-45 | .378 | 20-26 | .769 | 8 | 26 | 34 | 3.4 | 14 | 0 | 8 | 16 | 6 | 1 | 115 | 11.5 |
| 05 | Golder, Markus | 25-5 | 543 | 21.7 | 72-161 | .447 | 20-52 | .385 | 42-50 | .840 | 24 | 83 | 107 | 4.3 | 61 | 3 | 33 | 37 | 14 | 24 | 206 | 8.2 |
| 21 | Smits, Derrik | 25-11 | 459 | 18.4 | 75-124 | .605 | 0-0 | .000 | 44-71 | .620 | 38 | 56 | 94 | 3.8 | 62 | 1 | 21 | 54 | 16 | 6 | 194 | 7.8 |
| 03 | Joseph, Max | 25-14 | 652 | 26.1 | 65-137 | .474 | 14-40 | .350 | 39-66 | .591 | 24 | 83 | 107 | 4.3 | 59 | 2 | 49 | 38 | 2 | 39 | 183 | 7.3 |
| 01 | Bradford, Micah | 24-0 | 402 | 16.8 | 45-138 | .326 | 20-80 | .250 | 18-43 | .419 | 3 | 36 | 39 | 1.6 | 50 | 1 | 50 | 27 | 2 | 15 | 128 | 5.3 |
| 14 | Sorolla, Jaume | 23-14 | 357 | 15.5 | 42-78 | .538 | 0-1 | .000 | 27-35 | .771 | 37 | 41 | 78 | 3.4 | 49 | 0 | 6 | 19 | 17 | 6 | 111 | 4.8 |
| 23 | McMillan, Mileek | 25-11 | 279 | 11.2 | 28-70 | .400 | 12-31 | .387 | 9-13 | .692 | 7 | 29 | 36 | 1.4 | 52 | 2 | 11 | 30 | 4 | 5 | 77 | 3.1 |
| 33 | Kiser, John | 19-3 | 350 | 18.4 | 15-39 | .385 | 6-20 | .300 | 20-28 | .714 | 19 | 49 | 68 | 3.6 | 30 | 0 | 16 | 10 | 2 | 11 | 56 | 2.9 |
| 12 | Linssen, Marten | 21-0 | 163 | 7.8 | 13-30 | .433 | 0-0 | .000 | 19-33 | .576 | 15 | 29 | 44 | 2.1 | 39 | 2 | 6 | 15 | 7 | 12 | 45 | 2.1 |
| 00 | Hazen, Parker | 18-11 | 170 | 9.4 | 6-20 | .300 | 0-6 | .000 | 8-14 | .571 | 8 | 16 | 24 | 1.3 | 21 | 0 | 4 | 17 | 1 | 1 | 20 | 1.1 |
| | Team | | | | | | | | | | 30 | 48 | 78 | | | | | 8 | | | | |
| | Total | 25 | 5000 | | 608-1373 | .443 | 163-498 | .327 | 381-557 | .684 | 245 | 644 | 889 | 35.6 | 542 | 12 | 309 | 378 | 75 | 197 | 1760 | 70.4 |
| | Opponents | 25 | 5000 | | 569-1365 | .417 | 151-495 | .305 | 413-584 | .707 | 246 | 611 | 857 | 34.3 | 500 | 14 | 318 | 377 | 66 | 166 | 1702 | 68.1 |

x-Inactive player

Score by Periods Valparaiso Opponents 1st2ndTotals79396717607649381702

| TEAM STATISTICS | VALPO | OPP | | Date | Opponent | | Score | Att. |
|------------------------|----------|----------|---|--------------|--------------------------------|-------------|-------|-------|
| SCORING | 1760 | 1702 | - | 11-10-17 | NORTH PARK | W | 88-46 | 2682 |
| Points per game | 70.4 | 68.1 | | 11-13-17 | TRINITYCHRISTIAN | W | 83-46 | 2545 |
| Scoring margin | +2.3 | - | | 11/15/17 | at SIUE | W | 94-69 | 1353 |
| FIELDGOALS-ATT | 608-1373 | 569-1365 | ! | 11-19-17 | SELOUISIANA | W | 83-50 | 2651 |
| Field goal pct | .443 | .417 | ļ | 11-21-17 | SAMFORD | W | 88-67 | 2259 |
| 3 POINT FG-ATT | 163-498 | 151-495 | ! | 11/24/17 | vs Kent State | W | 77-67 | 485 |
| 3-point FG pct | .327 | .305 | ļ | 11/25/17 | vs UNCW | W | 79-70 | 547 |
| 3-pt FG made per game | 6.5 | 6.0 | | 11-28-17 | UTAHSTATE | W | 72-65 | 2949 |
| FREE THROWS-ATT | 381-557 | 413-584 | | 12/07/17 | at #21/21 Purdue | L | 50-80 | 14232 |
| Free throw pct | .684 | .707 | | 12/9/17 | at Ball State | L | 70-71 | 5009 |
| F-Throws made per game | 15.2 | 16.5 | | 12/14/17 | at Northwestern | L | 50-84 | 5299 |
| REBOUNDS | 889 | 857 | | 12/18/17 | at Santa Clara | W | 76-68 | 1305 |
| Rebounds per game | 35.6 | 34.3 | | 12/20/17 | at UC Riverside | L | 60-73 | 454 |
| Rebounding margin | +1.3 | - | * | 12-28-17 | at Indiana State | L | 64-73 | 3269 |
| ASSISTS | 309 | 318 | * | 12-31-17 | MISSOURISTATE | L | 50-67 | 2440 |
| Assists per game | 12.4 | 12.7 | * | 01-03-18 | at Bradley | L | 71-80 | 5294 |
| TURNOVERS | 378 | 377 | * | 01-06-18 | SOUTHERNILLINOIS | W | 83-72 | 2966 |
| Turnovers per game | 15.1 | 15.1 | * | 01-10-18 | DRAKE | W | 77-60 | 2710 |
| Turnover margin | +0.0 | - | * | 01/13/18 | at UNI | L | 76-81 | 4707 |
| Assist/turnover ratio | 0.8 | 0.8 | * | 01/17/18 | at Missouri State | L | 57-64 | 4876 |
| STEALS | 197 | 166 | * | 01-21-18 | LOYOLACHICAGO | L | 54-70 | 4040 |
| Steals per game | 7.9 | 6.6 | * | 01-24-18 | EVANSVILLE | L | 65-75 | 2219 |
| BLOCKS | 75 | 66 | * | 01/27/18 | at Illinois State | L | 65-76 | 5024 |
| Blocks per game | 3.0 | 2.6 | * | 01-31-18 | INDIANASTATE | W | 69-63 | 2228 |
| ATTENDANCE | 29689 | 57548 | * | 2/3/18 | at Southern Illinois | L | 59-65 | 5694 |
| Home games-Avg/Game | 11-2699 | 12-4710 | | | | | | |
| Neutral site-Avg/Game | - | 2-516 | ļ | = Savannah I | Invitational (Campus sites/Sav | annah, Ga.) | | |
| | | | | Conforance | | | | |

| * = | Conference | game |
|-----|------------|------|
|-----|------------|------|

2017-2018 Valparaiso Men's Basketball Valparaiso Combined Team Statistics (as of Feb 03, 2018) Conference games only

| RECORD: | OVERALL | HOME | AWAY | NEUTRAL |
|----------------|---------|------|------|---------|
| ALL GAMES | 3-9 | 3-3 | 0-6 | 0-0 |
| CONFERENCE | 3-9 | 3-3 | 0-6 | 0-0 |
| NON-CONFERENCE | 0-0 | 0-0 | 0-0 | 0-0 |

| | | | | | Total | | 3-Poi | nt | F-Thro | w | | Rebou | inds | | | | | | | | | |
|----|------------------|-------|------|------|---------|------|---------|------|---------|-------|-----|-------|------|------|-----|----|-----|-----|-----|-----|-----|------|
| ## | Player | gp-gs | min | avg | fg-fga | fg% | 3fg-fga | 3fg% | ft-fta | ft% | off | def | tot | avg | pf | dq | а | to | blk | stl | pts | avg |
| 02 | Walker, Tevonn | 12-12 | 386 | 32.2 | 55-151 | .364 | 18-69 | .261 | 46-64 | .719 | 14 | 47 | 61 | 5.1 | 39 | 1 | 18 | 27 | 1 | 21 | 174 | 14.5 |
| 04 | Evelyn, Bakari | 12-12 | 393 | 32.8 | 61-128 | .477 | 30-68 | .441 | 16-25 | .640 | 3 | 31 | 34 | 2.8 | 29 | 0 | 27 | 31 | 2 | 19 | 168 | 14.0 |
| 03 | Joseph, Max | 12-11 | 354 | 29.5 | 35-74 | .473 | 12-24 | .500 | 21-33 | .636 | 12 | 41 | 53 | 4.4 | 36 | 2 | 23 | 20 | 2 | 21 | 103 | 8.6 |
| 21 | Smits, Derrik | 12-9 | 244 | 20.3 | 39-72 | .542 | 0-0 | .000 | 25-41 | .610 | 16 | 23 | 39 | 3.3 | 30 | 0 | 8 | 25 | 11 | 3 | 103 | 8.6 |
| 05 | Golder, Markus | 12-1 | 272 | 22.7 | 33-73 | .452 | 8-25 | .320 | 14-15 | .933 | 11 | 39 | 50 | 4.2 | 30 | 1 | 17 | 21 | 6 | 13 | 88 | 7.3 |
| 01 | Bradford, Micah | 11-0 | 224 | 20.4 | 19-68 | .279 | 6-32 | .188 | 6-19 | .316 | 2 | 19 | 21 | 1.9 | 24 | 0 | 32 | 16 | 1 | 7 | 50 | 4.5 |
| 14 | Sorolla, Jaume | 12-3 | 172 | 14.3 | 17-30 | .567 | 0-0 | .000 | 19-25 | .760 | 16 | 18 | 34 | 2.8 | 26 | 0 | 2 | 9 | 8 | 3 | 53 | 4.4 |
| 23 | McMillan, Mileek | 12-11 | 147 | 12.3 | 12-34 | .353 | 7-19 | .368 | 1-2 | .500 | 1 | 12 | 13 | 1.1 | 21 | 0 | 6 | 13 | 0 | 3 | 32 | 2.7 |
| 12 | Linssen, Marten | 9-0 | 61 | 6.8 | 4-10 | .400 | 0-0 | .000 | 4-6 | .667 | 4 | 8 | 12 | 1.3 | 12 | 0 | 2 | 5 | 2 | 2 | 12 | 1.3 |
| 33 | Kiser, John | 6-0 | 132 | 22.0 | 2-11 | .182 | 1-9 | .111 | 2-2 | 1.000 | 3 | 15 | 18 | 3.0 | 9 | 0 | 4 | 2 | 0 | 4 | 7 | 1.2 |
| 00 | Hazen, Parker | 5-1 | 15 | 3.0 | 0-1 | .000 | 0-1 | .000 | 0-0 | .000 | 0 | 0 | 0 | 0.0 | 3 | 0 | 0 | 2 | 0 | 0 | 0 | 0.0 |
| | Team | | | | | | | | | | 15 | 19 | 34 | | | | | 4 | | | | |
| | Total | 12 | 2400 | | 277-652 | .425 | 82-247 | .332 | 154-232 | .664 | 97 | 272 | 369 | 30.8 | 259 | 4 | 139 | 175 | 33 | 96 | 790 | 65.8 |
| | Opponents | 12 | 2400 | | 289-632 | .457 | 64-201 | .318 | 204-281 | .726 | 114 | 324 | 438 | 36.5 | 229 | 6 | 154 | 177 | 31 | 96 | 846 | 70.5 |

x-Inactive player

| TEAM STATISTICS | VALPO | OPP |
|------------------------|---------------|---------|
| SCORING | 790 | 846 |
| Points per game | 65.8 | 70.5 |
| Scoring margin | -4.7 | - |
| FIELDGOALS-ATT | 277-652 | 289-632 |
| Field goal pct | .425 | .457 |
| 3 POINT FG-ATT | 82-247 | 64-201 |
| 3-point FG pct | .332 | .318 |
| 3-pt FG made per game | 6.8 | 5.3 |
| FREE THROWS-ATT | 154-232 | 204-281 |
| Free throw pct | .664 | .726 |
| F-Throws made per game | e 12.8 | 17.0 |
| REBOUNDS | 369 | 438 |
| Rebounds per game | 30.8 | 36.5 |
| Rebounding margin | -5.7 | - |
| ASSISTS | 139 | 154 |
| Assists per game | 11.6 | 12.8 |
| TURNOVERS | 175 | 177 |
| Turnovers per game | 14.6 | 14.8 |
| Turnover margin | +0.2 | - |
| Assist/turnover ratio | 0.8 | 0.9 |
| STEALS | 96 | 96 |
| Steals per game | 8.0 | 8.0 |
| BLOCKS | 33 | 31 |
| Blocks per game | 2.8 | 2.6 |
| ATTENDANCE | 16603 | 28864 |
| Home games-Avg/Game | 6-2767 | 6-4811 |
| Neutral site-Avg/Game | - | 0-0 |
| Score by Periods 1s | st 2nd Totals | |
| Valparaiso 36 | 6 424 790 | |
| Opponents 37 | 3 473 846 | |

| _ | Date | Opponent | | Score | Att. |
|---|----------|----------------------|---|-------|------|
| * | 12-28-17 | at Indiana State | L | 64-73 | 3269 |
| * | 12-31-17 | MISSOURISTATE | L | 50-67 | 2440 |
| * | 01-03-18 | at Bradley | L | 71-80 | 5294 |
| * | 01-06-18 | SOUTHERNILLINOIS | W | 83-72 | 2966 |
| * | 01-10-18 | DRAKE | W | 77-60 | 2710 |
| * | 01/13/18 | at UNI | L | 76-81 | 4707 |
| * | 01/17/18 | at Missouri State | L | 57-64 | 4876 |
| * | 01-21-18 | LOYOLACHICAGO | L | 54-70 | 4040 |
| * | 01-24-18 | EVANSVILLE | L | 65-75 | 2219 |
| * | 01/27/18 | at Illinois State | L | 65-76 | 5024 |
| * | 01-31-18 | INDIANASTATE | W | 69-63 | 2228 |
| * | 2/3/18 | at Southern Illinois | L | 59-65 | 5694 |

! = Savannah Invitational (Campus sites/Savannah, Ga.) * = Conference game

2017-2018 Valparaiso Men's Basketball Valparaiso Team Game-by-Game (as of Feb 06, 2018) All games

TEAM STATISTICS

| | | | | Total | | 3-Point | ers | Free thr | ows | | Rebou | nds | I | | | | | | | |
|----------------------|---------|-------|---|----------|------|---------|------|----------|------|-----|-------|-----|------|-----|-----|-----|-----|-----|------|------|
| Opponent | Date | Score | | fg-fga | pct | 3fg-fga | pct | ft-fta | pct | off | def | tot | avg | pf | а | t/o | blk | stl | pts | avg |
| NORTH PARK | 11-10-1 | 88-46 | W | 27-56 | .482 | 5-15 | .333 | 29-46 | .630 | 13 | 37 | 50 | 50.0 | 18 | 12 | 11 | 3 | 7 | 88 | 88.0 |
| TRINITYCHRISTIAN | 11-13-1 | 83-46 | W | 27-55 | .491 | 7-20 | .350 | 22-30 | .733 | 16 | 29 | 45 | 47.5 | 17 | 14 | 16 | 6 | 16 | 83 | 85.5 |
| at SIUE | 11/15/1 | 94-69 | W | 29-55 | .527 | 9-16 | .563 | 27-37 | .730 | 6 | 30 | 36 | 43.7 | 24 | 20 | 13 | 2 | 10 | 94 | 88.3 |
| SELOUISIANA | 11-19-1 | 83-50 | W | 32-58 | .552 | 10-28 | .357 | 9-10 | .900 | 9 | 24 | 33 | 41.0 | 20 | 19 | 15 | 2 | 9 | 83 | 87.0 |
| SAMFORD | 11-21-1 | 88-67 | W | 34-65 | .523 | 8-27 | .296 | 12-16 | .750 | 20 | 30 | 50 | 42.8 | 15 | 21 | 13 | 4 | 4 | 88 | 87.2 |
| vs Kent State | 11/24/1 | 77-67 | W | 26-53 | .491 | 3-15 | .200 | 22-28 | .786 | 8 | 25 | 33 | 41.2 | 21 | 12 | 16 | 3 | 6 | 77 | 85.5 |
| vs UNCW | 11/25/1 | 79-70 | W | 23-55 | .418 | 5-12 | .417 | 28-37 | .757 | 10 | 36 | 46 | 41.9 | 24 | 3 | 16 | 4 | 4 | 79 | 84.6 |
| UTAHSTATE | 11-28-1 | 72-65 | W | 26-61 | .426 | 2-13 | .154 | 18-25 | .720 | 16 | 33 | 49 | 42.8 | 22 | 10 | 14 | 2 | 8 | 72 | 83.0 |
| at #21/21 Purdue | 12/07/1 | 50-80 | L | 20-60 | .333 | 3-16 | .188 | 7-12 | .583 | 10 | 28 | 38 | 42.2 | 23 | 4 | 18 | 3 | 4 | 50 | 79.3 |
| at Ball State | 12/9/17 | 70-71 | L | 24-53 | .453 | 9-22 | .409 | 13-18 | .722 | 9 | 30 | 39 | 41.9 | 18 | 16 | 18 | 5 | 5 | 70 | 78.4 |
| at Northwestern | 12/14/1 | 50-84 | L | 15-39 | .385 | 7-17 | .412 | 13-23 | .565 | 5 | 24 | 29 | 40.7 | 23 | 8 | 21 | 4 | 4 | 50 | 75.8 |
| at Santa Clara | 12/18/1 | 76-68 | W | 27-48 | .563 | 9-18 | .500 | 13-24 | .542 | 8 | 25 | 33 | 40.1 | 27 | 21 | 14 | 3 | 11 | 76 | 75.8 |
| at UC Riverside | 12/20/1 | 60-73 | L | 21-63 | .333 | 4-32 | .125 | 14-19 | .737 | 18 | 21 | 39 | 40.0 | 31 | 10 | 18 | 1 | 13 | 60 | 74.6 |
| at Indiana State | 12-28-1 | 64-73 | L | 23-48 | .479 | 8-25 | .320 | 10-17 | .588 | 6 | 19 | 25 | 38.9 | 23 | 8 | 22 | 0 | 8 | 64 | 73.9 |
| MISSOURISTATE | 12-31-1 | 50-67 | L | 16-46 | .348 | 5-19 | .263 | 13-20 | .650 | 7 | 24 | 31 | 38.4 | 18 | 5 | 16 | 2 | 6 | 50 | 72.3 |
| at Bradley | 01-03-1 | 71-80 | L | 20-61 | .328 | 8-22 | .364 | 23-31 | .742 | 10 | 20 | 30 | 37.9 | 30 | 9 | 11 | 2 | 7 | 71 | 72.2 |
| SOUTHERNILLINOIS | 01-06-1 | 83-72 | W | 27-55 | .491 | 10-18 | .556 | 19-25 | .760 | 10 | 29 | 39 | 37.9 | 18 | 22 | 16 | 3 | 7 | 83 | 72.8 |
| DRAKE | 01-10-1 | 77-60 | W | 29-52 | .558 | 12-24 | .500 | 7-9 | .778 | 5 | 25 | 30 | 37.5 | 15 | 25 | 17 | 2 | 10 | 77 | 73.1 |
| at UNI | 01/13/1 | 76-81 | L | 30-66 | .455 | 7-23 | .304 | 9-16 | .563 | 8 | 19 | 27 | 36.9 | 27 | 14 | 10 | 3 | 13 | 76 | 73.2 |
| at Missouri State | 01/17/1 | 57-64 | L | 22-62 | .355 | 4-21 | .190 | 9-15 | .600 | 13 | 24 | 37 | 37.0 | 19 | 8 | 11 | 4 | 10 | 57 | 72.4 |
| LOYOLACHICAGO | 01-21-1 | 54-70 | L | 21-47 | .447 | 3-14 | .214 | 9-14 | .643 | 6 | 21 | 27 | 36.5 | 16 | 6 | 13 | 4 | 4 | 54 | 71.5 |
| EVANSVILLE | 01-24-1 | 65-75 | L | 21-57 | .368 | 11-27 | .407 | 12-21 | .571 | 10 | 24 | 34 | 36.4 | 27 | 13 | 16 | 7 | 5 | 65 | 71.2 |
| at Illinois State | 01/27/1 | 65-76 | L | 23-61 | .377 | 3-19 | .158 | 16-21 | .762 | 8 | 21 | 29 | 36.0 | 21 | 9 | 12 | 1 | 9 | 65 | 71.0 |
| INDIANASTATE | 01-31-1 | 69-63 | W | 21-48 | .438 | 5-16 | .313 | 22-32 | .688 | 7 | 24 | 31 | 35.8 | 22 | 7 | 14 | 3 | 13 | 69 | 70.9 |
| at Southern Illinois | 2/3/18 | 59-65 | L | 24-49 | .490 | 6-19 | .316 | 5-11 | .455 | 7 | 22 | 29 | 35.6 | 23 | 13 | 17 | 2 | 4 | 59 | 70.4 |
| Valparaiso | | 1760 | | 608-1373 | .443 | 163-498 | .327 | 381-557 | .684 | 245 | 644 | 889 | 35.6 | 542 | 309 | 378 | 75 | 197 | 1760 | 70.4 |
| Opponents | | 1702 | | 569-1365 | .417 | 151-495 | .305 | 413-584 | .707 | 246 | 611 | 857 | 34.3 | 500 | 318 | 377 | 66 | 166 | 1702 | 68.1 |

Games played: 25 Points/game: 70.4 FG Pct: 44.3 3FG Pct: 32.7 FT Pct: 68.4 Rebounds/game: 35.6 Assists/game: 12.4 Turnovers/game: 15.1 Assist/turnover ratio: 0.8 Steals/game: 7.9 Blocks/game: 3.0

2017-2018 Valparaiso Men's Basketball Valparaiso Points-Rebounds-Assists (as of Feb 06, 2018) All games

| | | | | 00 | 01 | 02 | 03 | 04 | 05 | 12 |
|---|--|--|--|---|--|---|---|-------------|-----------|------------|
| Opponent | Date | Score | | HAZEN, PARK | BRADFORD, | WALKER, TEV | JOSEPH,MAX | EVELYN, BAK | GOLDER,MA | LINSSEN,MA |
| NORTH PARK | 11-10-17 | 88-46 | W | 2-2-1 | 20-1-2 | 7-4-3 | 10-1-2 | 4-7-1 | 12-10-0 | 3-5-0 |
| TRINITYCHRISTIAN | 11-13-17 | 83-46 | W | 8-1-0 | 5-0-1 | 18-3-1 | 4-5-1 | 6-3-4 | 17-4-3 | 1-6-2 |
| at SIUE | 11/15/17 | 94-69 | W | 0-1-0 | 8-0-2 | 22-4-3 | 5-6-1 | 14-3-7 | 10-5-2 | 3-3-0 |
| SELOUISIANA | 11-19-17 | 83-50 | W | 0-3-1 | 8-2-1 | 7-2-1 | 2-4-2 | 14-2-4 | 8-1-1 | 1-0-1 |
| SAMFORD | 11-21-17 | 88-67 | W | 2-0-1 | 8-4-1 | 26-9-5 | 6-5-6 | 1-1-3 | 11-6-0 | DNP |
| vs Kent State | 11/24/17 | 77-67 | W | 4-2-0 | 0-0-1 | 17-4-1 | 4-3-2 | 13-1-6 | 15-3-1 | 12-7-0 |
| vs UNCW | 11/25/17 | 79-70 | W | 0-2-0 | 5-0-0 | 16-6-0 | 4-4-0 | 30-8-1 | 5-3-1 | 0-1-0 |
| UTAHSTATE | 11-28-17 | 72-65 | W | 0-4-1 | 1-0-1 | 25-9-0 | 6-6-1 | 10-2-4 | 5-1-2 | 3-2-0 |
| at #21/21 Purdue | 12/07/17 | 50-80 | L | 0-3-0 | 0-2-2 | 10-2-0 | 6-2-1 | 3-5-1 | 0-0-0 | 2-0-0 |
| at Ball State | 12/9/17 | 70-71 | L | 0-2-0 | 3-1-2 | DNP | 8-11-3 | 14-5-6 | 8-7-1 | 0-0-1 |
| at Northwestern | 12/14/17 | 50-84 | L | 0-0-0 | 9-4-3 | DNP | 2-2-0 | 2-1-2 | 10-6-1 | 0-5-0 |
| at Santa Clara | 12/18/17 | 76-68 | W | 3-4-0 | 8-0-1 | DNP | 8-2-4 | 11-2-4 | 12-5-4 | 4-0-0 |
| at UC Riverside | 12/20/17 | 60-73 | L | 1-0-0 | 3-4-1 | DNP | 15-3-3 | 13-2-3 | 5-6-0 | 4-3-0 |
| at Indiana State | 12-28-17 | 64-73 | L | 0-0-0 | 3-2-1 | 19-5-1 | 13-7-1 | 19-1-1 | 0-0-0 | 2-5-2 |
| MISSOURISTATE | 12-31-17 | 50-67 | L | 0-0-0 | 2-2-1 | 11-4-0 | 13-5-2 | 0-2-1 | 2-3-0 | 3-2-0 |
| at Bradley | 01-03-18 | 71-80 | L | 0-0-0 | 8-2-3 | 25-7-2 | 4-5-1 | 9-1-0 | 11-3-3 | 3-1-0 |
| SOUTHERNILLINOIS | 01-06-18 | 83-72 | W | 0-0-0 | 8-5-6 | 3-8-2 | 17-7-4 | 14-1-4 | 13-4-4 | 0-0-0 |
| DRAKE | 01-10-18 | 77-60 | W | 0-0-0 | 2-2-7 | 26-6-3 | 16-4-8 | 9-4-3 | 2-4-1 | 0-1-0 |
| atUNI | 01/13/18 | 76-81 | L | DNP | 8-1-9 | 6-3-2 | 10-5-0 | 19-2-1 | 18-6-1 | 2-2-0 |
| at Missouri State | 01/17/18 | 57-64 | L | DNP | 5-3-3 | 10-5-1 | 9-7-0 | 9-5-2 | 12-5-1 | DNP |
| LOYOLACHICAGO | 01-21-18 | 54-70 | L | DNP | 3-1-1 | 14-4-1 | 2-1-0 | 19-0-2 | 0-4-0 | DNP |
| EVANSVILLE | 01-24-18 | 65-75 | L | DNP | 0-1-1 | 14-6-2 | 7-6-2 | 17-4-4 | 4-6-2 | 0-0-0 |
| at Illinois State | 01/27/18 | 65-76 | L | DNP | 2-0-0 | 16-5-0 | 6-3-3 | 20-3-4 | 4-4-0 | DNP |
| INDIANASTATE | 01-31-18 | 69-63 | W | DNP | 9-2-0 | 14-3-2 | 2-3-2 | 20-2-2 | 9-5-0 | 2-1-0 |
| at Southern Illinois | 2/3/18 | 59-65 | L | DNP | DNP | 16-5-2 | 4-0-0 | 13-9-3 | 13-6-5 | 0-0-0 |
| | 2/0/10 | 07 00 | - | DIN | DIN | 1002 | 100 | 10 / 0 | 1000 | 000 |
| | | | | | | | | | | |
| | | | | 14 | 21 | 23 | 33 | | | |
| Opponent | Date | Score | | SOROLLA, JA | SMITS,DERR | MCMILLAN,M | KISER, JOHN | | | |
| NORTH PARK | 11-10-17 | 88-46 | W | SOROLLA, JA DNP | SMITS,DERR 14-5-0 | MCMILLAN,M 8-7-1 | KISER, JOHN 8-4-2 | | | |
| NORTH PARK TRINITYCHRISTIAN | 11-10-17 11-13-17 | 88-46 83-46 | W | SOROLLA,JA DNP DNP | SMITS,DERR 14-5-0 10-8-0 | MCMILLAN,M 8-7-1 5-3-2 | KISER,JOHN 8-4-2 9-9-0 | | | |
| NORTH PARK TRINITYCHRISTIAN at SIUE | 11-10-17 11-13-17 11/15/17 | 88-46 83-46 94-69 | W W | SOROLLA,JA DNP DNP 8-1-0 | SMITS,DERR 14-5-0 10-8-0 7-4-2 | MCMILLAN,M 8-7-1 5-3-2 3-0-1 | KISER, JOHN 8-4-2 9-9-0 7-1-2 | - | | |
| NORTH PARK TRINITYCHRISTIAN at SIUE SELOUISIANA | 11-10-17 11-13-17 11/15/17 11-19-17 | 88-46 83-46 94-69 83-50 | W W W | SOROLLA,JA DNP DNP 8-1-0 2-2-0 | SMITS,DERR 14-5-0 10-8-0 7-4-2 12-6-3 | MCMILLAN,M 8-7-1 5-3-2 3-0-1 5-0-0 | KISER,JOHN 8-4-2 9-9-0 7-1-2 6-3-2 | - | | |
| NORTH PARK TRINITYCHRISTIAN at SIUE SELOUISIANA SAMFORD | 11-10-17 11-13-17 11/15/17 11-19-17 11-21-17 | 88-46 83-46 94-69 83-50 88-67 | W W W | SOROLLA,JA DNP DNP 8-1-0 2-2-0 2-3-1 | SMITS,DERR 14-5-0 10-8-0 7-4-2 12-6-3 4-6-0 | MCMILLAN,M 8-7-1 5-3-2 3-0-1 5-0-0 7-0-0 | KISER,JOHN 8-4-2 9-9-0 7-1-2 6-3-2 5-6-3 | - | | |
| NORTH PARK TRINITYCHRISTIAN at SIUE SELOUISIANA SAMFORD vs Kent State | 11-10-17 11-13-17 11/15/17 11-19-17 11-21-17 11/24/17 | 88-46 83-46 94-69 83-50 88-67 77-67 | W W W W | SOROLLA, JA DNP DNP 8-1-0 2-2-0 2-3-1 0-0-0 | SMITS,DERR 14-5-0 10-8-0 7-4-2 12-6-3 4-6-0 5-3-1 | MCMILLAN,M 8-7-1 5-3-2 3-0-1 5-0-0 7-0-0 2-2-0 | KISER, JOHN 8-4-2 9-9-0 7-1-2 6-3-2 5-6-3 0-0-0 | - | | |
| NORTH PARK TRINITYCHRISTIAN at SIUE SELOUISIANA SAMFORD vs Kent State vs UNCW | 11-10-17 11-13-17 11/15/17 11-19-17 11-21-17 11/24/17 11/25/17 | 88-46 83-46 94-69 83-50 88-67 77-67 79-70 | W W W W W | SOROLLA,JA DNP DNP 8-1-0 2-2-0 2-3-1 0-0-0 8-8-1 | SMITS,DERR 14-5-0 10-8-0 7-4-2 12-6-3 4-6-0 5-3-1 5-1-0 | MCMILLAN,M 8-7-1 5-3-2 3-0-1 5-0-0 7-0-0 2-2-0 2-2-0 | KISER,JOHN 8-4-2 9-9-0 7-1-2 6-3-2 5-6-3 0-0-0 3-4-0 | | | |
| NORTH PARK TRINITYCHRISTIAN at SIUE SELOUISIANA SAMFORD vs Kent State vs UNCW UTAH STATE | 11-10-17 11-13-17 11/15/17 11-19-17 11-21-17 11/24/17 11/25/17 11-28-17 | 88-46 83-46 94-69 83-50 88-67 77-67 79-70 72-65 | W W W W W | SOROLLA,JA DNP DNP 8-1-0 2-2-0 2-3-1 0-0-0 8-8-1 16-8-0 | SMITS,DERR 14-5-0 10-8-0 7-4-2 12-6-3 4-6-0 5-3-1 5-1-0 2-2-0 | MCMILLAN,M 8-7-1 5-3-2 3-0-1 5-0-0 7-0-0 2-2-0 2-2-0 0-2-0 | KISER, JOHN 8-4-2 9-9-0 7-1-2 6-3-2 5-6-3 0-0-0 3-4-0 2-4-0 | | | |
| NORTH PARK TRINITYCHRISTIAN at SIUE SELOUISIANA SAMFORD vs Kent State vs UNCW UTAH STATE at #21/21 Purdue | 11-10-17 11-13-17 11/15/17 11-19-17 11-21-17 11/24/17 11/25/17 11-28-17 12/07/17 | 88-46 83-46 94-69 83-50 88-67 77-67 79-70 72-65 50-80 | W W W W W W | SOROLLA,JA DNP DNP 8-1-0 2-2-0 2-3-1 0-0-0 8-8-1 16-8-0 4-10-0 | SMITS,DERR 14-5-0 10-8-0 7-4-2 12-6-3 4-6-0 5-3-1 5-1-0 2-2-0 4-3-0 | MCMILLAN,M 8-7-1 5-3-2 3-0-1 5-0-0 7-0-0 2-2-0 2-2-0 0-2-0 2-2-0 2-2-0 | KISER,JOHN 8-4-2 9-9-0 7-1-2 6-3-2 5-6-3 0-0-0 3-4-0 2-4-0 0-2-0 | | | |
| NORTH PARK TRINITYCHRISTIAN at SIUE SELOUISIANA SAMFORD vs Kent State vs UNCW UTAH STATE at #21/21 Purdue at Ball State | 11-10-17 11-13-17 11/15/17 11-19-17 11-21-17 11/24/17 11/25/17 11-28-17 12/07/17 12/9/17 | 88-46 83-46 94-69 83-50 88-67 77-67 79-70 72-65 50-80 70-71 | W W W W W W L L | SOROLLA,JA DNP DNP 8-1-0 2-2-0 2-3-1 0-0-0 8-8-1 16-8-0 4-10-0 4-2-1 | SMITS,DERR 14-5-0 10-8-0 7-4-2 12-6-3 4-6-0 5-3-1 5-3-1 5-1-0 2-2-0 4-3-0 12-6-1 | MCMILLAN,M 8-7-1 5-3-2 3-0-1 5-0-0 7-0-0 2-2-0 2-2-0 0-2-0 2-2-0 2-2-0 3-1-0 | KISER,JOHN 8-4-2 9-9-0 7-1-2 6-3-2 5-6-3 0-0-0 3-4-0 2-4-0 0-2-0 1-1-1 | | | |
| NORTH PARK TRINITYCHRISTIAN at SIUE SELOUISIANA SAMFORD vs Kent State vs UNCW UTAH STATE at #21/21 Purdue at Ball State at Northwestern | 11-10-17 11-13-17 11/15/17 11-19-17 11-21-17 11/24/17 11/25/17 11-28-17 12/07/17 12/9/17 12/14/17 | 88-46 83-46 94-69 83-50 88-67 77-67 79-70 72-65 50-80 70-71 50-84 | W W W W W W L L | SOROLLA, JA DNP DNP 8-1-0 2-2-0 2-3-1 0-0-0 8-8-1 16-8-0 4-10-0 4-2-1 4-2-0 | SMITS,DERR 14-5-0 10-8-0 7-4-2 12-6-3 4-6-0 5-3-1 5-1-0 2-2-0 4-3-0 12-6-1 3-2-0 | MCMILLAN,M 8-7-1 5-3-2 3-0-1 5-0-0 7-0-0 2-2-0 2-2-0 0-2-0 2-2-0 2-2-0 3-1-0 2-0-0 | KISER,JOHN 8-4-2 9-9-0 7-1-2 6-3-2 5-6-3 0-0-0 3-4-0 2-4-0 0-2-0 1-1-1 2-6-0 | | | |
| NORTH PARK TRINITYCHRISTIAN at SIUE SELOUISIANA SAMFORD vs Kent State vs UNCW UTAH STATE at #21/21 Purdue at Ball State at Northwestern at Santa Clara | 11-10-17 11-13-17 11/15/17 11-19-17 11/24/17 11/25/17 11-28-17 12/07/17 12/9/17 12/14/17 12/18/17 | 88-46 83-46 94-69 83-50 88-67 77-67 79-70 72-65 50-80 70-71 50-84 76-68 | W W W W W L L L L | SOROLLA, JA DNP DNP 8-1-0 2-2-0 2-3-1 0-0-0 8-8-1 16-8-0 4-10-0 4-2-1 4-2-1 4-2-0 4-4-0 | SMITS,DERR 14-5-0 10-8-0 7-4-2 12-6-3 4-6-0 5-3-1 5-1-0 2-2-0 4-3-0 12-6-1 3-2-0 6-2-4 | MCMILLAN,M 8-7-1 5-3-2 3-0-1 5-0-0 7-0-0 2-2-0 0-2-0 2-2-0 0-2-0 2-2-0 3-1-0 2-0-0 0-2-1 | KISER,JOHN 8-4-2 9-9-0 7-1-2 6-3-2 5-6-3 0-0-0 3-4-0 2-4-0 0-2-0 1-1-1 2-6-0 6-6-2 | | | |
| NORTH PARK TRINITYCHRISTIAN at SIUE SELOUISIANA SAMFORD vs Kent State vs UNCW UTAH STATE at #21/21 Purdue at Ball State at Northwestern at Santa Clara at UC Riverside | 11-10-17 11-13-17 11/15/17 11-19-17 11/24/17 11/25/17 11/25/17 11-28-17 12/07/17 12/9/17 12/14/17 12/18/17 12/20/17 | 88-46 83-46 94-69 83-50 88-67 77-67 79-70 72-65 50-80 70-71 50-84 76-68 60-73 | W W W W W U U L L L U | SOROLLA, JA DNP DNP 8-1-0 2-2-0 2-3-1 0-0-0 8-8-1 16-8-0 4-10-0 4-2-1 4-2-0 4-2-0 4-4-0 6-4-1 | SMITS,DERR 14-5-0 10-8-0 7-4-2 12-6-3 4-6-0 5-3-1 5-1-0 2-2-0 4-3-0 12-6-1 3-2-0 6-2-4 7-7-2 | MCMILLAN,M 8-7-1 5-3-2 3-0-1 5-0-0 7-0-0 2-2-0 2-2-0 2-2-0 2-2-0 3-1-0 2-0-0 0-2-1 6-2-0 | KISER,JOHN 8-4-2 9-9-0 7-1-2 6-3-2 5-6-3 0-0-0 3-4-0 2-4-0 0-2-0 1-1-1 2-6-0 6-6-2 0-4-0 | | | |
| NORTH PARK TRINITYCHRISTIAN at SIUE SELOUISIANA SAMFORD vs Kent State vs UNCW UTAH STATE at #21/21 Purdue at Ball State at Northwestern at Santa Clara at UC Riverside at Indiana State | 11-10-17 11-13-17 11/15/17 11-21-17 11/24/17 11/25/17 11/25/17 11-28-17 12/07/17 12/14/17 12/18/17 12/18/17 12/20/17 12-28-17 | 88-46 83-46 94-69 83-50 88-67 77-67 79-70 72-65 50-80 70-71 50-84 76-68 60-73 64-73 | W W W W W U U U U U U U | SOROLLA,JA DNP DNP 8-1-0 2-2-0 2-3-1 0-0-0 8-8-1 16-8-0 4-10-0 4-2-1 4-2-0 4-2-0 4-4-0 6-4-1 2-2-0 | SMITS,DERR 14-5-0 10-8-0 7-4-2 12-6-3 4-6-0 5-3-1 5-1-0 2-2-0 4-3-0 12-6-1 3-2-0 6-2-4 7-7-2 0-1-0 | MCMILLAN,M 8-7-1 5-3-2 3-0-1 5-0-0 7-0-0 2-2-0 2-2-0 2-2-0 2-2-0 3-1-0 2-0-0 0-2-1 6-2-0 4-1-1 | KISER,JOHN 8-4-2 9-9-0 7-1-2 6-3-2 5-6-3 0-0-0 3-4-0 2-4-0 0-2-0 1-1-1 2-6-0 6-6-2 0-4-0 2-0-1 | | | |
| NORTH PARK TRINITYCHRISTIAN at SIUE SELOUISIANA SAMFORD vs Kent State vs UNCW UTAH STATE at #21/21 Purdue at Ball State at Northwestern at Santa Clara at UC Riverside | 11-10-17 11-13-17 11/15/17 11-21-17 11/24/17 11/25/17 11/25/17 11-28-17 12/07/17 12/14/17 12/14/17 12/14/17 12/20/17 12/20/17 12-28-17 12-31-17 | 88-46 83-46 94-69 83-50 88-67 77-67 79-70 72-65 50-80 70-71 50-84 76-68 60-73 64-73 50-67 | W W W W W U U L L L U | SOROLLA,JA DNP DNP 8-1-0 2-2-0 2-3-1 0-0-0 8-8-1 16-8-0 4-10-0 4-2-1 4-2-0 4-2-0 6-4-1 2-2-0 3-1-0 | SMITS,DERR 14-5-0 10-8-0 7-4-2 12-6-3 4-6-0 5-3-1 5-1-0 2-2-0 4-3-0 12-6-1 3-2-0 6-2-4 7-7-2 0-1-0 10-2-1 | MCMILLAN,M 8-7-1 5-3-2 3-0-1 5-0-0 7-0-0 2-2-0 2-2-0 2-2-0 2-2-0 3-1-0 2-0-0 0-2-1 6-2-0 4-1-1 6-3-0 | KISER,JOHN 8-4-2 9-9-0 7-1-2 6-3-2 5-6-3 0-0-0 3-4-0 2-4-0 0-2-0 1-1-1 2-6-0 6-6-2 0-4-0 2-0-1 DNP | | | |
| NORTH PARK TRINITYCHRISTIAN at SIUE SELOUISIANA SAMFORD vs Kent State vs UNCW UTAH STATE at #21/21 Purdue at Ball State at Northwestern at Santa Clara at UC Riverside at Indiana State MISSOURISTATE at Bradley | 11-10-17 11-13-17 11/15/17 11-21-17 11/24/17 11/25/17 11/25/17 11/25/17 12/07/17 12/9/17 12/14/17 12/18/17 12/20/17 12-28-17 12-31-17 01-03-18 | 88-46 83-46 94-69 83-50 88-67 77-67 79-70 72-65 50-80 70-71 50-84 76-68 60-73 64-73 50-67 71-80 | W W W W U U U U U U U U U | SOROLLA,JA DNP DNP 8-1-0 2-2-0 2-3-1 0-0-0 8-8-1 16-8-0 4-10-0 4-2-1 4-2-0 4-2-1 4-2-0 4-4-0 6-4-1 2-2-0 3-1-0 3-2-0 | SMITS,DERR 14-5-0 10-8-0 7-4-2 12-6-3 4-6-0 5-3-1 5-1-0 2-2-0 4-3-0 12-6-1 3-2-0 6-2-4 7-7-2 0-1-0 10-2-1 8-2-0 | MCMILLAN,M 8-7-1 5-3-2 3-0-1 5-0-0 7-0-0 2-2-0 0-2-0 2-2-0 0-2-0 3-1-0 2-0-0 0-2-1 6-2-0 4-1-1 6-3-0 0-4-0 | KISER,JOHN 8-4-2 9-9-0 7-1-2 6-3-2 5-6-3 0-0-0 3-4-0 2-4-0 0-2-0 1-1-1 2-6-0 6-6-2 0-4-0 2-0-1 DNP DNP | | | |
| NORTH PARK TRINITYCHRISTIAN at SIUE SELOUISIANA SAMFORD vs Kent State vs UNCW UTAH STATE at #21/21 Purdue at Ball State at Northwestern at Santa Clara at UC Riverside at Indiana State MISSOURISTATE at Bradley SOUTHERNILLINOIS | 11-10-17 11-13-17 11/15/17 11-21-17 11-21-17 11/24/17 11/25/17 11-28-17 12/07/17 12/14/17 12/18/17 12/20/17 12/20/17 12-28-17 12-28-17 12-31-17 01-03-18 01-06-18 | 88-46 83-46 94-69 83-50 88-67 77-67 79-70 72-65 50-80 70-71 50-84 76-68 60-73 64-73 64-73 50-67 71-80 83-72 | W W W W W U U U L L L L U U W | SOROLLA,JA DNP DNP 8-1-0 2-2-0 2-3-1 0-0-0 8-8-1 16-8-0 4-10-0 4-2-1 4-2-0 4-2-1 4-2-0 4-4-0 6-4-1 2-2-0 3-1-0 3-2-0 17-5-0 | SMITS,DERR 14-5-0 10-8-0 7-4-2 12-6-3 4-6-0 5-3-1 5-1-0 2-2-0 4-3-0 12-6-1 3-2-0 6-2-4 7-7-2 0-1-0 10-2-1 8-2-0 11-5-1 | MCMILLAN,M 8-7-1 5-3-2 3-0-1 5-0-0 7-0-0 2-2-0 0-2-0 2-2-0 0-2-0 2-2-0 3-1-0 2-0-0 0-2-1 6-2-0 4-1-1 6-3-0 0-4-0 0-1-1 | KISER, JOHN 8-4-2 9-9-0 7-1-2 6-3-2 5-6-3 0-0-0 3-4-0 2-4-0 0-2-0 1-1-1 2-6-0 6-6-2 0-4-0 2-0-1 DNP DNP DNP | | | |
| NORTH PARK TRINITYCHRISTIAN at SIUE SELOUISIANA SAMFORD vs Kent State vs UNCW UTAH STATE at #21/21 Purdue at Ball State at Northwestern at Santa Clara at UC Riverside at Indiana State MISSOURISTATE at Bradley SOUTHERNILLINOIS DRAKE | 11-10-17 11-13-17 11/15/17 11-21-17 11/24/17 11/25/17 11/25/17 11/25/17 12/07/17 12/9/17 12/14/17 12/18/17 12/20/17 12/28-17 12-28-17 12-31-17 01-03-18 01-06-18 01-10-18 | 88-46 83-46 94-69 83-50 88-67 77-67 72-65 50-80 70-71 50-84 76-68 60-73 64-73 50-67 71-80 83-72 77-60 | W W W W W U U U U U U U U U U U U U U U | SOROLLA, JA DNP DNP 8-1-0 2-2-0 2-3-1 0-0-0 8-8-1 16-8-0 4-10-0 4-2-1 4-2-0 4-2-1 4-2-0 4-4-0 6-4-1 2-2-0 3-1-0 3-2-0 17-5-0 9-2-1 | SMITS, DERR 14-5-0 10-8-0 7-4-2 12-6-3 4-6-0 5-3-1 5-1-0 2-2-0 4-3-0 12-6-1 3-2-0 6-2-4 7-7-2 0-1-0 10-2-1 8-2-0 11-5-1 10-4-2 | MCMILLAN,M 8-7-1 5-3-2 3-0-1 5-0-0 7-0-0 2-2-0 2-2-0 2-2-0 3-1-0 2-2-0 0-2-1 6-2-0 0-2-1 6-2-0 4-1-1 6-3-0 0-4-0 0-1-1 3-1-0 | KISER, JOHN 8-4-2 9-9-0 7-1-2 5-6-3 0-0-0 3-4-0 2-4-0 0-2-0 1-1-1 2-6-0 6-6-2 0-4-0 2-0-1 DNP DNP DNP DNP | | | |
| NORTH PARK TRINITYCHRISTIAN at SIUE SELOUISIANA SAMFORD vs Kent State vs UNCW UTAH STATE at #21/21 Purdue at Ball State at Northwestern at Santa Clara at UC Riverside at Indiana State MISSOURISTATE at Bradley SOUTHERNILLINOIS DRAKE at UNI | 11-10-17 11-13-17 11/15/17 11-21-17 11/24/17 11/25/17 11/25/17 11/25/17 12/07/17 12/9/17 12/14/17 12/18/17 12/20/17 12/20/17 12/28-17 12-28-17 12-31-17 01-03-18 01-06-18 01-10-18 01/13/18 | 88-46 83-46 94-69 83-50 88-67 77-67 72-65 50-80 70-71 50-84 76-68 60-73 64-73 50-67 71-80 83-72 77-60 76-81 | W W W W W U U U U U U U U U U U U U U U | SOROLLA, JA DNP DNP 8-1-0 2-2-0 2-3-1 0-0-0 8-8-1 16-8-0 4-10-0 4-10-0 4-2-1 4-2-0 4-4-0 6-4-1 2-2-0 3-1-0 3-2-0 3-2-0 17-5-0 9-2-1 9-3-0 | SMITS, DERR 14-5-0 10-8-0 7-4-2 12-6-3 4-6-0 5-3-1 5-1-0 2-2-0 4-3-0 12-6-1 3-2-0 6-2-4 7-7-2 0-1-0 10-2-1 8-2-0 11-5-1 10-4-2 2-3-1 | MCMILLAN,M 8-7-1 5-3-2 3-0-1 5-0-0 7-0-0 2-2-0 2-2-0 2-2-0 3-1-0 2-2-0 3-1-0 2-0-0 0-2-1 6-2-0 4-1-1 6-3-0 0-4-0 0-1-1 3-1-0 2-1-0 | KISER, JOHN 8-4-2 9-9-0 7-1-2 6-3-2 5-6-3 0-0-0 3-4-0 2-4-0 0-2-0 1-1-1 2-6-0 6-6-2 0-4-0 2-0-1 DNP DNP DNP DNP DNP DNP | | | |
| NORTH PARK TRINITYCHRISTIAN at SIUE SELOUISIANA SAMFORD vs Kent State vs UNCW UTAH STATE at #21/21 Purdue at Ball State at Northwestern at Santa Clara at UC Riverside at Indiana State MISSOURISTATE at Bradley SOUTHERNILLINOIS DRAKE at UNI at Missouri State | 11-10-17 11-13-17 11/15/17 11-21-17 11/24/17 11/25/17 11/25/17 11/25/17 12/07/17 12/9/17 12/14/17 12/18/17 12/20/17 12-28-17 12-31-17 01-03-18 01-06-18 01/13/18 01/17/18 | 88-46 83-46 94-69 83-50 88-67 77-67 79-70 72-65 50-80 70-71 50-84 76-68 60-73 64-73 50-67 71-80 83-72 77-60 76-81 57-64 | W W W W W U U U U U U U U U U U U U U U | SOROLLA, JA DNP DNP 8-1-0 2-2-0 2-3-1 0-0-0 8-8-1 16-8-0 4-10-0 4-2-1 4-2-1 4-2-1 4-2-0 4-4-0 6-4-1 2-2-0 3-1-0 3-2-0 17-5-0 9-2-1 9-3-0 1-4-0 | SMITS,DERR 14-5-0 10-8-0 7-4-2 12-6-3 4-6-0 5-3-1 5-1-0 2-2-0 4-3-0 12-6-1 3-2-0 6-2-4 7-7-2 0-1-0 10-2-1 8-2-0 11-5-1 10-4-2 2-3-1 8-3-0 | MCMILLAN,M 8-7-1 5-3-2 3-0-1 5-0-0 7-0-0 2-2-0 2-2-0 2-2-0 2-2-0 3-1-0 2-0-0 0-2-1 6-2-0 4-1-1 6-3-0 0-4-0 0-4-1 0-1-1 3-1-0 2-1-0 3-0-1 | KISER, JOHN 8-4-2 9-9-0 7-1-2 6-3-2 5-6-3 0-0-0 3-4-0 2-4-0 0-2-0 1-1-1 2-6-0 6-6-2 0-4-0 2-0-1 DNP DNP DNP DNP DNP DNP DNP DNP | | | |
| NORTH PARK TRINITYCHRISTIAN at SIUE SELOUISIANA SAMFORD vs Kent State vs UNCW UTAH STATE at #21/21 Purdue at Ball State at Northwestern at Santa Clara at UC Riverside at Indiana State MISSOURISTATE at Bradley SOUTHERNILLINOIS DRAKE at UNI at Missouri State LOYOLACHICAGO | 11-10-17 11-13-17 11/15/17 11-21-17 11/24/17 11/25/17 11/25/17 11/25/17 12/07/17 12/9/17 12/14/17 12/18/17 12/20/17 12/28-17 12-31-17 01-03-18 01-06-18 01-10-18 01/13/18 01/17/18 01-21-18 | 88-46 83-46 94-69 83-50 88-67 77-67 72-65 50-80 70-71 50-84 76-68 60-73 64-73 50-67 71-80 83-72 77-60 76-81 57-64 54-70 | W W W W U U U U U U U U U U U U U U U U | SOROLLA, JA DNP DNP 8-1-0 2-2-0 2-3-1 0-0-0 8-8-1 16-8-0 4-10-0 4-2-1 4-2-0 4-2-1 4-2-0 4-4-0 6-4-1 2-2-0 3-1-0 3-2-0 17-5-0 9-2-1 9-3-0 1-4-0 0-2-0 | SMITS, DERR 14-5-0 10-8-0 7-4-2 12-6-3 4-6-0 5-3-1 5-1-0 2-2-0 4-3-0 12-6-1 3-2-0 6-2-4 7-7-2 0-1-0 10-2-1 8-2-0 11-5-1 10-4-2 2-3-1 8-3-0 14-6-1 | MCMILLAN,M 8-7-1 5-3-2 3-0-1 5-0-0 7-0-0 2-2-0 2-2-0 2-2-0 2-2-0 3-1-0 2-2-0 0-2-1 6-2-0 4-1-1 6-2-0 4-1-1 6-3-0 0-1-1 3-1-0 2-1-0 3-0-1 2-1-0 | KISER, JOHN 8-4-2 9-9-0 7-1-2 6-3-2 5-6-3 0-0-0 3-4-0 2-4-0 0-2-0 1-1-1 2-6-0 6-6-2 0-4-0 2-0-1 DNP DNP DNP DNP DNP DNP DNP DNP DNP DNP | | | |
| NORTH PARK TRINITYCHRISTIAN at SIUE SELOUISIANA SAMFORD vs Kent State vs UNCW UTAH STATE at #21/21 Purdue at Ball State at Northwestern at Santa Clara at UC Riverside at Indiana State MISSOURISTATE at Bradley SOUTHERNILLINOIS DRAKE at UNI at Missouri State | 11-10-17 11-13-17 11/15/17 11-21-17 11/24/17 11/25/17 11/25/17 11/25/17 12/07/17 12/14/17 12/18/17 12/14/17 12/20/17 12/28-17 12-31-17 01-03-18 01-06-18 01-10-18 01/13/18 01/17/18 01-21-18 01-24-18 | 88-46 83-46 94-69 83-50 88-67 77-67 79-70 72-65 50-80 70-71 50-84 76-68 60-73 64-73 50-67 71-80 83-72 77-60 76-61 57-64 54-70 65-75 | W W W W W U U U U U U U U U U U U U U U | SOROLLA, JA DNP DNP 8-1-0 2-2-0 2-3-1 0-0-0 8-8-1 16-8-0 4-10-0 4-2-1 4-2-0 4-2-1 4-2-0 4-2-1 4-2-0 3-1-0 3-2-0 17-5-0 9-2-1 9-2-0 1-4-0 0-2-0 2-3-0 | SMITS, DERR 14-5-0 10-8-0 7-4-2 12-6-3 4-6-0 5-3-1 5-1-0 2-2-0 4-3-0 12-6-1 3-2-0 6-2-4 7-7-2 0-1-0 10-2-1 8-2-0 11-5-1 10-4-2 2-3-1 8-3-0 14-6-1 9-2-1 | MCMILLAN,M 8-7-1 5-3-2 3-0-1 5-0-0 7-0-0 2-2-0 2-2-0 2-2-0 2-2-0 3-1-0 2-2-0 0-2-1 6-2-0 4-1-1 6-2-0 4-1-1 6-3-0 0-4-0 0-1-1 3-1-0 2-1-0 3-0-1 2-1-0 3-0-1 2-0-1 12-2-0 | KISER, JOHN 8-4-2 9-9-0 7-1-2 6-3-2 5-6-3 0-0-0 3-4-0 2-4-0 0-2-0 1-1-1 2-6-0 6-6-2 0-4-0 2-0-1 DNP DNP DNP DNP DNP DNP DNP DNP DNP DNP | | | |
| NORTH PARK TRINITYCHRISTIAN at SIUE SELOUISIANA SAMFORD vs Kent State vs UNCW UTAH STATE at #21/21 Purdue at Ball State at Northwestern at Santa Clara at UC Riverside at Indiana State MISSOURISTATE at Bradley SOUTHERNILLINOIS DRAKE at UNI at Missouri State LOYOLACHICAGO EVANSVILLE at Illinois State | 11-10-17 11-13-17 11/15/17 11-19-17 11/24/17 11/25/17 11/25/17 11/25/17 12/07/17 12/14/17 12/18/17 12/14/17 12/20/17 12/20/17 12/28-17 12-31-17 01-03-18 01-06-18 01-10-18 01/13/18 01/17/18 01-21-18 01-24-18 01/27/18 | 88-46 83-46 94-69 83-50 88-67 77-67 79-70 72-65 50-80 70-71 50-84 76-68 60-73 64-73 50-67 71-80 83-72 77-60 76-61 57-64 54-70 65-75 65-76 | W W W W U U U U U U U U U U U U U U U U | SOROLLA, JA DNP DNP 8-1-0 2-2-0 2-3-1 0-0-0 8-8-1 16-8-0 4-10-0 4-2-1 4-2-0 4-2-1 4-2-0 4-2-0 6-4-1 2-2-0 3-1-0 3-2-0 17-5-0 9-2-1 9-3-0 1-4-0 0-2-0 2-3-0 0-2-0 2-3-0 0-1-0 | SMITS, DERR 14-5-0 10-8-0 7-4-2 12-6-3 4-6-0 5-3-1 5-1-0 2-2-0 4-3-0 12-6-1 3-2-0 6-2-4 7-7-2 0-1-0 10-2-1 8-2-0 11-5-1 10-4-2 2-3-1 8-3-0 14-6-1 9-2-1 17-5-0 | MCMILLAN,M 8-7-1 5-3-2 3-0-1 5-0-0 7-0-0 2-2-0 2-2-0 2-2-0 2-2-0 3-1-0 2-0-0 0-2-1 6-2-0 4-1-1 6-2-0 4-1-1 6-3-0 0-4-0 0-1-1 3-1-0 3-0-1 3-0-1 2-0-1 | KISER, JOHN 8-4-2 9-9-0 7-1-2 6-3-2 5-6-3 0-0-0 3-4-0 2-4-0 0-2-0 1-1-1 2-6-0 6-6-2 0-4-0 2-0-1 DNP DNP DNP DNP DNP DNP DNP DNP | | | |
| NORTH PARK TRINITYCHRISTIAN at SIUE SELOUISIANA SAMFORD vs Kent State vs UNCW UTAH STATE at #21/21 Purdue at Ball State at Morthwestern at Santa Clara at UC Riverside at Indiana State MISSOURISTATE at Bradley SOUTHERNILLINOIS DRAKE at UNI at Missouri State LOYOLACHICAGO EVANSVILLE at Illinois State INDIANASTATE | 11-10-17 11-13-17 11/15/17 11-19-17 11-21-17 11/24/17 11/25/17 11/28-17 12/07/17 12/14/17 12/18/17 12/18/17 12/20/17 12/18/17 12/20/17 12-28-17 12-31-17 01-03-18 01-06-18 01/13/18 01/17/18 01-21-18 01/27/18 01-21-18 | 88-46 83-46 94-69 83-50 88-67 77-67 79-70 72-65 50-80 70-71 50-84 76-68 60-73 64-73 50-67 71-80 83-72 77-60 76-81 57-64 54-70 65-75 65-76 69-63 | W W W W U U U U U U U U U U U U U U U U | SOROLLA, JA DNP DNP 8-1-0 2-2-0 2-3-1 0-0-0 8-8-1 16-8-0 4-10-0 4-2-1 4-2-0 4-2-1 4-2-0 6-4-1 2-2-0 3-1-0 3-2-0 17-5-0 9-2-1 9-3-0 1-4-0 0-2-0 2-3-0 0-2-0 2-3-0 0-1-0 1-5-1 | SMITS, DERR 14-5-0 10-8-0 7-4-2 12-6-3 4-6-0 5-3-1 5-1-0 2-2-0 4-3-0 12-6-1 3-2-0 6-2-4 7-7-2 0-1-0 10-2-1 8-2-0 11-5-1 10-4-2 2-3-1 8-3-0 14-6-1 9-2-1 17-5-0 7-6-0 | MCMILLAN,M 8-7-1 5-3-2 3-0-1 5-0-0 7-0-0 2-2-0 2-2-0 2-2-0 2-2-0 3-1-0 2-0-0 0-2-1 6-2-0 4-1-1 6-2-0 4-1-1 6-3-0 0-4-0 0-1-1 3-1-0 2-1-0 3-0-1 2-0-1 12-2-0 0-0-1 0-0-0 | KISER, JOHN 8-4-2 9-9-0 7-1-2 5-6-3 0-0-0 3-4-0 2-4-0 0-2-0 1-1-1 2-6-0 6-6-2 0-4-0 2-0-1 0NP DNP DNP DNP DNP DNP DNP DNP DNP DNP D | | | |
| NORTH PARK TRINITYCHRISTIAN at SIUE SELOUISIANA SAMFORD vs Kent State vs UNCW UTAH STATE at #21/21 Purdue at Ball State at Aorthwestern at Santa Clara at UC Riverside at Indiana State MISSOURISTATE at Bradley SOUTHERNILLINOIS DRAKE at UNI at Missouri State LOYOLACHICAGO EVANSVILLE at Illinois State | 11-10-17 11-13-17 11/15/17 11-19-17 11/24/17 11/25/17 11/25/17 11/25/17 12/07/17 12/14/17 12/18/17 12/14/17 12/20/17 12/20/17 12/28-17 12-31-17 01-03-18 01-06-18 01-10-18 01/13/18 01/17/18 01-21-18 01-24-18 01/27/18 | 88-46 83-46 94-69 83-50 88-67 77-67 79-70 72-65 50-80 70-71 50-84 76-68 60-73 64-73 50-67 71-80 83-72 77-60 76-61 57-64 54-70 65-75 65-76 | W W W W W U U U U U U U U U U U U U U | SOROLLA, JA DNP DNP 8-1-0 2-2-0 2-3-1 0-0-0 8-8-1 16-8-0 4-10-0 4-2-1 4-2-0 4-2-1 4-2-0 4-2-0 6-4-1 2-2-0 3-1-0 3-2-0 17-5-0 9-2-1 9-3-0 1-4-0 0-2-0 2-3-0 0-2-0 2-3-0 0-1-0 | SMITS, DERR 14-5-0 10-8-0 7-4-2 12-6-3 4-6-0 5-3-1 5-1-0 2-2-0 4-3-0 12-6-1 3-2-0 6-2-4 7-7-2 0-1-0 10-2-1 8-2-0 11-5-1 10-4-2 2-3-1 8-3-0 14-6-1 9-2-1 17-5-0 | MCMILLAN,M 8-7-1 5-3-2 3-0-1 5-0-0 7-0-0 2-2-0 2-2-0 2-2-0 2-2-0 3-1-0 2-0-0 0-2-1 6-2-0 4-1-1 6-2-0 4-1-1 6-3-0 0-4-0 0-1-1 3-1-0 3-0-1 3-0-1 2-0-1 | KISER, JOHN 8-4-2 9-9-0 7-1-2 6-3-2 5-6-3 0-0-0 3-4-0 2-4-0 0-2-0 1-1-1 2-6-0 6-6-2 0-4-0 2-0-1 DNP DNP DNP DNP DNP DNP DNP DNP | | | |

2017-2018 Valparaiso Men's Basketball Valparaiso Game-by-Game Highs (as of Feb 06, 2018) All games

| Opponent | Date | Score | Points | Rebounds | Assists | Steals | Blocked shots |
|-------------------|----------|-------|-------------------------------------|------------------------------------|--|--|---|
| NORTH PARK | 11-10-17 | 88-46 | 20-Bradford, Micah | 10-Golder, Markus | 3-Walker, Tevonn | 2-Golder, Markus | 1-McMillan, Mileek Kiser, John Linssen, Marten |
| TRINITYCHRISTIAN | 11-13-17 | 83-46 | 18-Walker, Tevonn | 9-Kiser, John | 4-Evelyn, Bakari | 4-Walker, Tevonn | 3-Golder, Markus |
| at SIUE | 11/15/17 | 94-69 | 22-Walker, Tevonn | 6-Joseph, Max | 7-Evelyn, Bakari | 4-Walker, Tevonn | 1-Golder, Markus McMillan, Mileek |
| SELOUISIANA | 11-19-17 | 83-50 | 18-Burton, Joe | 6-Smits, Derrik | 4-Evelyn, Bakari | 2-Evelyn, Bakari Walker, Tevonn | 1-Evelyn, Bakari Sorolla, Jaume |
| SAMFORD | 11-21-17 | 88-67 | 26-Walker, Tevonn | 9-Walker, Tevonn | 6-Joseph, Max | 3-Walker, Tevonn | 1-Burton, Joe McMillan, Mileek Golder, Markus Sorolla, Jaume |
| vs Kent State | 11/24/17 | 77-67 | 17-Walker, Tevonn | 7-Linssen, Marten | 6-Evelyn, Bakari | 2-Linssen, Marten Evelyn, Bakari | 2-Burton, Joe |
| vs UNCW | 11/25/17 | 79-70 | 30-Evelyn, Bakari | 8-Sorolla, Jaume Evelyn, Bakari | 1-Evelyn, Bakari Golder, Markus Sorolla, Jaume | 2-Joseph, Max | 2-Sorolla, Jaume |
| UTAHSTATE | 11-28-17 | 72-65 | 25-Walker, Tevonn | 9-Walker, Tevonn | 4-Evelyn, Bakari | 2-Walker, Tevonn | 2-Sorolla, Jaume |
| at #21/21 Purdue | 12/07/17 | 50-80 | 19-Burton, Joe | 10-Sorolla, Jaume | 2-Bradford, Micah | 2-Walker, Tevonn | 2-Smits, Derrik |
| at Ball State | 12/9/17 | 70-71 | 17-Burton, Joe | 11-Joseph, Max | 6-Evelyn, Bakari | 2-Evelyn, Bakari Joseph, Max | 2-Burton, Joe |
| at Northwestern | 12/14/17 | 50-84 | 16-Burton, Joe | 6-Kiser, John Golder, Markus | 3-Bradford, Micah | 1-Evelyn, Bakari Linssen, Marten Bradford, Micah Golder, Markus | 1-Linssen, Marten Smits, Derrik Burton, Joe Sorolla, Jaume |
| at Santa Clara | 12/18/17 | 76-68 | 14-Burton, Joe | 6-Kiser, John | 4-Joseph, Max Evelyn, Bakari Golder, Markus Smits, Derrik | 4-Joseph, Max | 1-Sorolla, Jaume Kiser, John Golder, Markus |
| at UC Riverside | 12/20/17 | 60-73 | 15-Joseph, Max | 7-Smits, Derrik | 3-Joseph, Max Evelyn, Bakari | 3-Evelyn, Bakari Golder, Markus Joseph, Max | 1-Bradford, Micah |
| at Indiana State | 12-28-17 | 64-73 | 19-Evelyn, Bakari Walker, Tevonn | 7-Joseph, Max | 2-Linssen, Marten | 2-Joseph, Max Golder, Markus | None |
| MISSOURISTATE | 12-31-17 | 50-67 | 13-Joseph, Max | 5-Joseph, Max | 2-Joseph, Max | 2-Joseph, Max Walker, Tevonn | 1-Evelyn, Bakari Sorolla, Jaume |
| at Bradley | 01-03-18 | 71-80 | 25-Walker, Tevonn | 7-Walker, Tevonn | 3-Golder, Markus Bradford, Micah | 2-Bradford, Micah Walker, Tevonn | 1-Linssen, Marten Golder, Markus |
| SOUTHERNILLINOIS | 01-06-18 | | 17-Sorolla, Jaume Joseph, Max | 8-Walker, Tevonn | 6-Bradford, Micah | 2-Golder, Markus Walker, Tevonn | 2-Smits, Derrik |
| DRAKE | 01-10-18 | | 26-Walker, Tevonn | 6-Walker, Tevonn | 8-Joseph, Max | 3-McMillan, Mileek | 1-Evelyn, Bakari Sorolla, Jaume |
| at UNI | 01/13/18 | 76-81 | 19-Evelyn, Bakari | 6-Golder, Markus | 9-Bradford, Micah | 5-Walker, Tevonn | 1-Golder, Markus Sorolla, Jaume Linssen, Marten |
| at Missouri State | 01/17/18 | 57-64 | 12-Golder, Markus | 7-Joseph, Max | 3-Bradford, Micah | 3-Joseph, Max Evelyn, Bakari Golder, Markus | 1-Joseph, Max Smits, Derrik Sorolla, Jaume Bradford, Micah |
| LOYOLACHICAGO | 01-21-18 | 54-70 | 19-Evelyn, Bakari | 6-Smits, Derrik Kiser, John | 2-Evelyn, Bakari | 3-Evelyn, Bakari | 2-Golder, Markus Smits, Derrik |
| EVANSVILLE | 01-24-18 | 65-75 | 17-Evelyn, Bakari | 6-Golder, Markus Joseph, Max | 4-Evelyn, Bakari | 2-Evelyn, Bakari Walker, Tevonn | 3-Sorolla, Jaume |

2017-2018 Valparaiso Men's Basketball Valparaiso Game-by-Game Highs (as of Feb 06, 2018) All games

| Opponent | Date | Score | Points | Rebounds | Assists | Steals | Blocked shots |
|----------------------|----------|-------|-------------------|------------------|---|---------------------------------|-----------------------------------|
| | | | | Walker, Tevonn | | | |
| at Illinois State | 01/27/18 | 65-76 | 20-Evelyn, Bakari | 7-Kiser, John | 4-Evelyn, Bakari | 4-Evelyn, Bakari | 1-Joseph, Max |
| INDIANASTATE | 01-31-18 | 69-63 | 20-Evelyn, Bakari | 6-Smits, Derrik | 2-Evelyn, Bakari Walker, Tevonn Joseph, Max | 4-Walker, Tevonn Joseph, Max | 3-Smits, Derrik |
| at Southern Illinois | 2/3/18 | 59-65 | 16-Walker, Tevonn | 9-Evelyn, Bakari | 5-Golder, Markus | 2-Joseph, Max | 1-Smits, Derrik Sorolla, Jaume |

Individual Career History

| | Bradford, Micah | | | | | | | | | | | | | | | | |
|---|--|---|---|---|---|---|--|---------------------------------|--|--|-----------------------------------|-------------------------------|------------------------------------|-----------------------------------|--------------------------------|----------------------------------|---|
| Season 2016-17 2017-18 TOTAL | gp-gs 33-11 24-0 57-11 | min/avg 461/14.0 402/16.8 863/15.1 | Total fg-fga 46-149 45-138 91-287 | pct .309 .326 .317 | 3-Point fg-fga 25-85 20-80 45-165 | pct .294 .250 .273 | F-Throws ft-fta pct 14-25 .560 18-43 .419 32-68 .471 | off 5 3 8 | Rebounds def tot 42 47 36 39 78 86 | avg 1.4 1.6 1.5 | pf 48 50 98 | fo 0 1 1 | ast 26 50 76 | to 38 27 65 | blk 0 2 2 | stl 12 15 27 | Scoringptsavg1314.01285.32594.5 |
| | Evelyn, Bakari | | | | | | | | | | | | | | | | |
| Season 2015-16* 2017-18 TOTAL All* | gp-gs 18-0 25-25 25-25 43-25 | min/avg 88/4.9 752/30.1 752/30.1 840/19.5 | Total fg-fga 7-23 104-231 104-231 111-254 | pct .304 .450 .450 .437 | 3-Point fg-fga 2-15 43-114 43-114 45-129 | pct .133 .377 .377 .349 | F-Throws ft-fta pct 8-8 1.000 52-68 .765 52-68 .765 60-76 .789 | off 2 7 7 9 | Rebounds def tot 7 9 69 76 69 76 76 85 | avg 0.5 3.0 3.0 2.0 | pf 14 54 54 68 | fo 0 0 0 0 | ast 4 73 73 77 | to 8 68 68 76 | blk 0 3 3 3 | stl 0 36 36 36 | ptsavg241.330312.130312.13037.6 |
| * Statistics from prior team/school | | | | | | | | | | | | | | | | | |
| | | | | | | | Golder, Markus | i | | | | | | | | | |
| Season 2017-18 TOTAL | gp-gs 25-5 25-5 | min/avg 543/21.7 543/21.7 | Total fg-fga 72-161 72-161 | pct .447 .447 | 3-Point fg-fga 20-52 20-52 | pct .385 .385 | F-Throws ft-fta pct 42-50 .840 42-50 .840 | off 24 24 | Rebounds def tot 83 107 83 107 | avg 4.3 4.3 | pf 61 61 | fo 3 3 | ast 33 33 | to 37 37 | blk 14 14 | stl 24 24 | Scoring pts avg 206 8.2 206 8.2 |
| · | Hazen, Parker | | | | | | | | | | | | | | | | |
| Season 2017-18 TOTAL | gp-gs 18-11 18-11 | min/avg 170/9.4 170/9.4 | Total fg-fga 6-20 6-20 | pct .300 .300 | 3-Point fg-fga 0-6 0-6 | pct .000 .000 | F-Throws ft-fta pct 8-14 .571 8-14 .571 | off 8 8 | Rebounds def tot 16 24 16 24 | avg 1.3 1.3 | pf 21 21 | fo 0 0 | <u>ast</u> 4 4 | to 17 17 | blk 1 1 | stl 1 1 | Scoring pts avg 20 1.1 20 1.1 |
| | | | | | | | Joseph, Max | | | | | | | | | | |
| Season 2014-15 2015-16 2016-17 2017-18 TOTAL | gp-gs 28-0 24-1 32-3 25-14 109-18 | min/avg 306/10.9 178/7.4 705/22.0 652/26.1 1841/16.9 | Total fg-fga 16-37 9-34 60-145 65-137 150-353 | pct .432 .265 .414 .474 .425 | 3-Point fg-fga 4-12 2-14 21-63 14-40 41-129 | pct .333 .143 .333 .350 .318 | F-Throws ft-fta pct 15-28 .536 15-23 .652 41-57 .719 39-66 .591 110-174 .632 | off 9 8 28 24 69 | Reboursedeftot19281523659383107182251 | avg 1.0 1.0 2.9 4.3 2.3 | pf 31 18 77 59 185 | fo 1 0 2 2 5 | ast 31 18 57 49 155 | to 27 11 32 38 108 | blk 3 0 10 2 15 | stl 8 12 27 39 86 | Scoriugptsavg511.8351.51825.71837.34514.1 |
| | | | | | | | Kiser, John | | | | | | | | | | |
| Season 2016-17 2017-18 TOTAL | gp-gs 25-1 19-3 44-4 | min/avg 245/9.8 350/18.4 595/13.5 | Total fg-fga 18-32 15-39 33-71 | pct .563 .385 .465 | 3-Point fg-fga 1-9 6-20 7-29 | pct .111 .300 .241 | F-Throws ft-fta pct 8-10 .800 20-28 .714 28-38 .737 | off 17 19 36 | Rebounds def tot 36 53 49 68 85 121 | avg 2.1 3.6 2.8 | pf 27 30 57 | fo 0 0 0 | ast 16 16 32 | to 6 10 16 | blk 6 2 8 | stl 4 11 15 | Scoringptsavg451.8562.91012.3 |
| | | | | | | | Linssen, Marte | 1 | | | | | | | | | |
| Season 2017-18 TOTAL | gp-gs 21-0 21-0 | min/avg 163/7.8 163/7.8 | Total <u>fg-fga</u> 13-30 13-30 | pct .433 .433 | 3-Point <u>fg-fga</u> 0-0 0-0 | pct .000 .000 | F-Throws ft-fta pct 19-33 .576 19-33 .576 | off 15 15 | Rebounds def tot 29 44 29 44 | avg 2.1 2.1 | pf 39 39 | fo 2 2 | <u>ast</u> 6 6 | to 15 15 | blk 7 7 | stl 12 12 | Scoring pts avg 45 2.1 45 2.1 |
| McMillan, Mileek | | | | | | | | | | | | | | | | | |
| Season 2017-18 TOTAL | gp-gs 25-11 25-11 | min/avg 279/11.2 279/11.2 | Total fg-fga 28-70 28-70 | pct .400 .400 | 3-Point fg-fga 12-31 12-31 | pct .387 .387 | F-Throws ft-fta pct 9-13 .692 9-13 .692 | off 7 7 | Rebounds def tot 29 36 29 36 | avg 1.4 1.4 | pf 52 52 | fo 2 2 | <u>ast</u> 11 11 | to 30 30 | blk 4 4 | stl 5 5 | Scoring pts avg 77 3.1 77 3.1 |

Individual Career History

| | | | | | Smits, Derrik | | | | | | | | | | | | | | | |
|---------|---------|-----------|----------|------|------------------|----------------|-----------|-------|-----|------|------|-----|-----|----|-----|-----|--------------|-----|--------|------|
| | | | Total | | 3-Point F-Throws | | Rebounds | | | | | | | | | | Scorii | ng | | |
| Season | gp-gs | min/avg | fg-fga | pct | fg-fga | pct | ft-fta | pct | off | def | tot | avg | pf | fo | ast | to | blk | stl | pts | avg |
| 2016-17 | 33-15 | 424/12.8 | 48-100 | .480 | 0-3 | .000 | 16-38 | .421 | 24 | 47 | 71 | 2.2 | 75 | 2 | 25 | 36 | 17 | 4 | 112 | 3.4 |
| 2017-18 | 25-11 | 459/18.4 | 75-124 | .605 | 0-0 | .000 | 44-71 | .620 | 38 | 56 | 94 | 3.8 | 62 | 1 | 21 | 54 | 16 | 6 | 194 | 7.8 |
| TOTAL | 58-26 | 883/15.2 | 123-224 | .549 | 0-3 | .000 | 60-109 | .550 | 62 | 103 | 165 | 2.8 | 137 | 3 | 46 | 90 | 33 | 10 | 306 | 5.3 |
| | | | | | | | | | | | | | | | | | | | | |
| | | | | | | Sorolla, Jaume | | | | | | | | | | | | | | |
| | | | Total | | 3-Point F-Throws | | Rebounds | | | | | | | | | | Scorii | ng | | |
| Season | gp-gs | min/avg | fg-fga | pct | fg-fga | pct | ft-fta | pct | off | def | tot | avg | pf | fo | ast | to | blk | stl | pts | avg |
| 2016-17 | 32-9 | 611/19.1 | 65-136 | .478 | 0-1 | .000 | 35-50 | .700 | 51 | 89 | 140 | 4.4 | 63 | 1 | 21 | 26 | 30 | 5 | 165 | 5.2 |
| 2017-18 | 23-14 | 357/15.5 | 42-78 | .538 | 0-1 | .000 | 27-35 | .771 | 37 | 41 | 78 | 3.4 | 49 | 0 | 6 | 19 | 17 | 6 | 111 | 4.8 |
| TOTAL | 55-23 | 968/17.6 | 107-214 | .500 | 0-2 | .000 | 62-85 | .729 | 88 | 130 | 218 | 4.0 | 112 | 1 | 27 | 45 | 47 | 11 | 276 | 5.0 |
| · | | • | | • | | • | | • | | | | • | | | | | | • | | |
| | | | | | | | Walker, T | evonn | | | | | | | | | | | | |
| | | 1 | Total | 1 | 3-Point | I | F-Throw: | - | | Rebo | unde | 1 | | | | | | | Scorii | na |
| Conner | | | | | | | | | - " | | | | | 6. | | | L II. | | | • |
| Season | gp-gs | min/avg | fg-fga | pct | fg-fga | pct | ft-fta | pct | off | def | tot | avg | pf | fo | ast | to | blk | stl | pts | avg |
| 2014-15 | 34-33 | 920/27.1 | 119-268 | .444 | 27-79 | .342 | 84-117 | .718 | 37 | 78 | 115 | 3.4 | 62 | 0 | 57 | 52 | 3 | 37 | | 10.3 |
| 2015-16 | 31-26 | 698/22.5 | 97-245 | .396 | 28-92 | .304 | 52-80 | .650 | 28 | 76 | 104 | 3.4 | 75 | 2 | 50 | 41 | 3 | 24 | 274 | 8.8 |
| 2016-17 | 31-31 | 889/28.7 | 120-282 | .426 | 29-100 | .290 | 100-125 | .800 | 45 | 130 | 175 | 5.6 | 91 | 2 | 40 | 41 | 1 | 41 | | 11.9 |
| 2017-18 | 21-21 | 622/29.6 | 104-264 | .394 | 31-109 | .284 | 83-110 | .755 | 25 | 79 | 104 | 5.0 | 51 | 1 | 32 | 39 | 1 | 41 | | 15.3 |
| TOTAL | 117-111 | 3129/26.7 | 440-1059 | .415 | 115-380 | .303 | 319-432 | .738 | 135 | 363 | 498 | 4.3 | 279 | 5 | 179 | 173 | 8 | 143 | 1314 | 11.2 |