2017-18



Valparaiso University Men's Basketball

Contact: AARON LEAVITT Aaron.Leavitt@valpo.edu Office: 219.464.6953 Cell: 219.476.6680 www.valpoathletics.com Valpo Sports Media Relations Athletics-Recreation Center 1009 Union Street Valparaiso IN 46383

2017-18 Schedule and Results

2017	10 Octicadic and 1	
Date	* *	ime/Result
Nov. 2	Robert Morris [exhibition]	W 117-69
Nov. 4	at Chicago State [exhibition]	W 77-42
Nov. 10	North Park	W 88-46
Nov. 13	Trinity Christian	W 83-46
Nov. 15	at SIUE	W 94-69
Nov. 19	Southeastern Louisiana!	W 83-50
Nov. 21	Samford!	W 88-67
Nov. 24	vs. Kent State!	W 77-67
Nov. 25	vs. UNCW!	W 79-70
Nov. 28	Utah State #	W 72-65
Dec. 7	at #21/21 Purdue	L 80-50
Dec. 9	at Ball State	L 71-70
Dec. 14	at Northwestern \$	L 84-50
Dec. 18	at Santa Clara	W 76-68
Dec. 20	at UC Riverside	L 73-60
Dec. 28	at Indiana State *	L 73-64
Dec. 31	Missouri State *	L 67-50
Jan. 3	at Bradley *	L 80-71
Jan. 6	Southern Illinois *	W 83-72
Jan. 10	Drake *	W 77-60
Jan. 13	at UNI *	L 81-76
Jan. 17	at Missouri State *	L 64-57
Jan. 21	Loyola *	L 70-54
Jan. 24	Evansville *	L 75-65
Jan. 27	at Illinois State *	9 p.m.
Jan. 31	Indiana State *	7 p.m.
Feb. 3	at Southern Illinois *	7 p.m.
Feb. 7	at Evansville *	7 p.m.
Feb. 11	Illinois State *	3 p.m.
Feb. 14	at Loyola *	7 p.m.
Feb. 17	Bradley *	8 p.m.
Feb. 20	UNI *	8 p.m.
Feb. 24	at Drake *	TBD
	State Farm MVC Tournament (S	

All times Central.

Home games in bold and played at Athletics-Recreation Center.

- ! Savannah Invitational (Campus sites/Savannah, Ga.) # - Mountain West/Missouri Valley Challenge
- \$ Game played at Allstate Arena (Rosemont, Ill.)
- * indicates Missouri Valley Conference game

at Illinois State (10-11, 4-5 MVC) Redbird Arena (10,200) - Normal, Ill.

Valparaiso (11-11, 2-7 MVC)

Game #23 - Saturday, January 27 - 9 p.m.

Next Up in Crusader Basketball: The Valparaiso University men's basketball team kicks off the second half of its initial foray into Missouri Valley Conference basketball on Saturday night, as the Crusaders head to Normal, Ill. to take on Illinois State in a nationally-televised matchup.

Last Time Out: Valpo connected on 11 3-pointers Wednesday night at the ARC as the Crusaders welcomed Evansville, but it wouldn't prove to be enough, as the Purple Aces came away with a 75-65 victory over the Crusaders. Mileek McMillan hit four of the Crusaders' 11 triples to finish with a career-best 12 points, while Bakari Evelyn led the way for Valpo with 17 points.

Following the Crusaders: TV - ESPN2 - Mitch Holthus (PxP) and Malcolm Huckaby (Analyst)

Radio – WVUR (95.1 FM, Valparaiso) - Todd Ickow (PxP) and Aaron Leavitt (Analyst)

Links for the live coverage will be available at ValpoAthletics.com.

Head Coach Matt Lottich: Matt Lottich (35-20) continued the Valparaiso University men's basketball program's run of success in his first season as head coach of the Crusaders, and is poised to keep the program at a high level as he enters his second season in charge in 2017-2018. In his first season at the helm, Lottich guided Valpo to its fifth Horizon League regular season championship in the last six years as he led the Crusaders to 24 wins and an at-large berth into the NIT.

Series Notes: Despite being a pair of mid-major programs located just 2 1/2 hours apart, Valpo and Illinois State have met just 11 times over the years, while Saturday's game will be the first matchup between the two programs since 1981. The Redbirds hold a 7-4 advantage in the all-time series, including a victory in the most recent meeting - 55-38 in Normal on Feb. 16, 1981. Valpo's four wins in the series all came between 1943 and 1945.



@ValpoBasketball



Valpo Men's Basketball

#ValpoInTheValley #GoValpo





Contact: AARON LEAVITT Aaron.Leavitt@valpo.edu Office: 219.464.6953 Cell: 219.476.6680 www.valpoathletics.com

Valpo Sports Media Relations Athletics-Recreation Center 1009 Union Street Valparaiso IN 46383

@ValpoBasketball...

- ...and @ValleyHoops
- Valpo was selected to finish in sixth place in the MVC preseason poll, finishing just 12 points behind Southern Illinois for fifth place.
- Valpo has not finished worse in the final standings than its preseason projection in the last seven years.
- Senior Tevonn Walker represented the Crusaders among the preseason All-Conference honorees, earning Second Team accolades.

...looking back at last year

- The Crusaders are coming off of their third consecutive Horizon League regular season title and their fifth in the last six years, posting a 14-4 mark within league play and a 24-9 record overall.
- The regular season was highlighted by a win over #21 Rhode Island at the ARC the program's first win over a ranked opponent since 1998 and wins in Las Vegas over Alabama and BYU to earn the MGM Grand Main Event title.
- Valpo earned an at-large bid into the Postseason NIT for the second time in program history, falling at Illinois in a first-round matchup. The NIT berth extended the Crusaders' string of postseason appearances to seven straight seasons.
- Alec Peters was named an NABC Third Team All-American and an AP Honorable Mention All-American and claimed the Horizon League Player of the Year award.
- Peters closed out his career as the Crusaders' all-time leading scorer and rebounder.
- Shane Hammink was a Second Team All-League selection, while Tevonn Walker was named to the league's All-Defensive Team.

...notes from Evansville

- Valpo led by as many as eight points in the first half before Evansville turned the game with a 13-0 run.
- The Purple Aces led by eight at the half, and while the Crusaders closed within two in the second half and twice had a shot to take the lead, Valpo never could re-gain the advantage.
- Valpo finished with at least 10 3-pointers for the fourth time this year, going 11-of-27 from distance, but was just 10-for-30 from inside the arc and 12-of-21 from the foul line.
- McMillan led the way from the 3-point line, hitting 4-of-5 from deep as he finished with a career-best 12 points. The freshman is the fourth different Crusader to connect on at least four 3-pointers in a single game on the season.
- The Purple Aces were just 2-of-5 from the 3-point line, but hit at a 93.5% clip from the foul line, going 29-of-31 from the charity stripe. It marked the best free throw shooting performance by a Valpo opponent since November of 2013.

...notes from Loyola

- Valpo trailed by 10 with 2:42 to play in the first half, but scored the last six points of the half and opened the second half with a pair of buckets to tie the game.
- A Bakari Evelyn runner put the Crusaders ahead 32-31 with 16 minutes remaining, but Loyola went on a 16-1 run over the next four minutes to take control and Valpo got no closer than seven points the rest of the way.
- After shooting under 40% in the first half, both teams shot at better than a 50% clip in the second half. While the Crusaders were 12-of-22 from the field in the final 20 minutes, the Ramblers connected on 16-of-27 in the second period including four 3-pointers.

- Evelyn scored 17 of his game-high 19 points in the second half and picked up three steals for the second straight game.
- Valpo tallied just six assists and committed 13 turnovers, while Loyola recorded 16 assists against just eight turnovers.

...looking ahead

- Valpo returns home to the ARC on Wednesday evening to host Indiana State, concluding a week in which the Crusaders host both of their in-state conference foes.
- The Crusaders then head to Southern Illinois next Saturday, Feb. 3.

...on the road

- Valpo has finished above .500 in true road games in four of the last five seasons, including a 7-6 mark in such games last year.
- Prior to this stretch, the Crusaders had not finished above .500 on the road in the previous 10 years.
- Valpo currently sits at 2-8 in true road games this year following its loss at Missouri State.

@Redbird_MBB

- Illinois State will enter Saturday's game with a 10-11 overall record and a 4-5 mark in MVC play.
- The Redbirds have lost four of their last five in Valley action, including an 83-72 loss last time out at UNI.
- Milik Yarbrough, Keyshawn Evans and Phil Fayne are all averaging at least 16 points per game for Illinois State.

Strength of The Valley

- This season's iteration of the Missouri Valley Conference has proven to be the Crusaders' most challenging conference slate in recent history.
- The MVC is currently ranked eighth in conference RPI and ninth in KenPom this season.
- Each of the other nine MVC programs is ranked 153rd or better in RPI and 167th or better in KenPom.
- Last year, six of Valpo's nine league opponents ranked lower than the lowest MVC opponent this season in both RPI and KenPom.

Putting Up a Fight

- While the Crusaders are just 2-7 at the halfway mark in Valley play, they have been right in most of the games.
- The Crusaders have led at the half in four of nine MVC games and were tied in another.
- All told, Valpo has held second-half leads in six of its first nine Valley games, and most recently were within two points with a pair of shots to take the lead under the 11-minute mark against Evansville.

Thievery

- One area where this year's Crusader squad has excelled is in the steals category, as Valpo is averaging an MVC-best 7.8 steals/game - a mark which ranks 46th nationally.
- The Crusaders are on pace for their highest steals/game average for a single season since the 2002-03 squad recorded 8.8 steals/game.
- Leading the way in the steals department is Tevonn Walker, who ranks second in the Valley with 2.1 steals/game and is on pace to crack Valpo's single-season chart in the category.
- With 139 career steals, Walker is also just three away from moving into the Crusaders' all-time top-10.





Contact: AARON LEAVITT Aaron.Leavitt@valpo.edu Office: 219.464.6953 Cell: 219.476.6680 www.valpoathletics.com Valpo Sports Media Relations Athletics-Recreation Center 1009 Union Street Valparaiso IN 46383

MVC Standings

(As of January 25)

(AS Of January 25)				
	MVC		Overall	
<u>Team</u>	W-L	Pct.	W-L	Pct.
Loyola	7-2	.778	17-4	.810
Drake	6-3	.667	12-10	.545
Missouri State	5-4	.556	15-7	.682
Bradley	5-4	.556	15-7	.682
Southern Illinois	5-4	.556	13-9	.591
Indiana State	5-4	.556	10-11	.476
Illinois State	4-5	.444	10-11	.476
Evansville	3-6	.333	13-9	.591
UNI	3-6	.333	11-10	.524
Valparaiso	2-7	.222	11-11	.500

MVC Schedule

Saturday, January 27

- *Drake at Evansville, 1 p.m.
- *Southern Illinois at Missouri State, 5 p.m.
- *Valparaiso at Illinois State, 9 p.m.

Sunday, January 28

- *Bradley at Indiana State, 1 p.m.
- *UNI at Loyola, 3 p.m.

Tuesday, January 30

- *Illinois State at Missouri State, 7 p.m.
- *Southern Illinois at Drake, 7 p.m.

Wednesday, January 31

- *UNI at Evansville, 7 p.m.
- *Loyola at Bradley, 7 p.m.
- *Indiana State at Valparaiso, 7 p.m.

Saturday, February 3

- *Missouri State at Loyola, 1 p.m.
- *Indiana State at UNI, 3 p.m.
- *Evansville at Illinois State, 3 p.m.
- *Valparaiso at Southern Illinois, 7 p.m.
- *Drake at Bradley, 7 p.m.

Tuesday, February 6

*Missouri State at Indiana State, 6 p.m.

Wednesday, February 7

- *Bradley at UNI, 7 p.m.
- *Drake at Loyola, 7 p.m.
- *Valparaiso at Evansville, 7 p.m.

New Scoring Marks

- Six different Crusaders have matched or set a new career high for points scored in a single game since the start of MVC play.
- Most recently, last time out against Evansville, Mileek McMillan connected on four 3-pointers for a career-best 12 points.
- Versus Loyola, Derrik Smits tied his career high as he went for 14 points against the Ramblers.
- Markus Golder set his career best at the D-I level with a basket in the final seconds, finishing with 18 points at UNI as he went 7-of-11 from the field.
- In the win over Drake, senior Tevonn Walker matched his career high as he scored 26 points, including five 3-pointers.
- Both Max Joseph and Jaume Sorolla set new career bests in scoring in the win over Southern Illinois with 17 points apiece.
- Sorolla's performance against the Salukis was most notable, as he scored his 17 points in just 12 minutes making him the first Valpo player to score 17 or more points while playing 12 or fewer minutes in a game in at least 30 years.

Cracking The Top-20

- With his final point at Bradley on Jan. 3, senior Tevonn Walker moved into the top-20 in Crusader history in career scoring.
- Against Loyola, Walker surpassed Darryl Ashby (1974-78) for 18th position in program history.
- Walker currently sits with 1,268 career points.
- Next up for Walker is Chuck Kriston (1960-63) in 17th position Kriston scored 1,287 points over his three seasons.

We Are Young

- The Crusaders feature nine underclassmen on their roster.
- The active squad boasts two seniors, six sophomores and three freshmen.
- Valpo ranks 257th nationally in Ken Pomeroy's experience metric, which weights the experience of each player based on minutes played the Crusaders' ranking is the lowest in The Valley.

Valpo in the Valley

- A new era begins this year for Valpo men's basketball and the athletics department and University as a whole, as the 2017-18 year is Valpo's first as a member of the Missouri Valley Conference.
- The Valley is renowned for its men's basketball success on the national stage. Since the year 2000, The Valley has earned 33 bids to the NCAA Tournament 18 automatic bids and 15 at-large berths and has posted 27 tournament victories.
- Since 2010, 12 MVC programs in the NCAA Tournament have combined for 16 victories.
- The Crusaders are looking to carry over the success they've had in the past two-plus decades into The Valley.

Media Relations Information

Requests to cover home men's basketball games should be made through Aaron Leavitt, Assistant Director of Athletics for Media Relations, by contacting 219.464.6953 or Aaron.Leavitt@valpo.edu . Credentials and media seating are available at the ARC for working media only. Updated statistics and notes from both schools will be available in the media room.

During the week, all player and coach interview requests should be directed to Aaron Leavitt. Media planning to attend practice should call ahead to confirm practice time. Game-day interviews prior to the contest are not permitted. Coach Lottich and requested players will be available following the game in the media room.





Contact: AARON LEAVITT Aaron.Leavitt@valpo.edu Office: 219.464.6953 Cell: 219.476.6680 www.valpoathletics.com

Valpo Sports Media Relations Athletics-Recreation Center 1009 Union Street Valparaiso IN 46383

- Over its last 13 years as a member of the Mid-Continent Conference (1994-2007), Valpo claimed nine regular season and eight tournament championships.
- Then, in a decade as a Horizon League member (2007-2017), the Crusaders won five regular season and two tournament titles.

Non-Conference Success

- The Crusaders ended non-conference play with nine wins, missing out on double-figure victories in non-conference action for just the second time in the last six years.
- Valpo owns a 60-23 (.723) record in pre-league action over the last six years.

Third-Best Start

- The loss to Purdue capped the Crusaders' open to the 2017-18 season as the third best in program history.
- Valpo ended up 8-0 to start this season the only two starts in program history better than 8-0 both came from teams which boast renowned monikers.
- The World's Tallest Team (1944-45) won 11 straight contests to open that season en route to a 21-3 record.
- The best start all-time by a Crusader squad came from the Victory Five (1923-24), which won its first 22 games of the year and finished the season 24-4.

Perfect Month

- With its win over Utah State, Valpo secured a perfect record in the month of November, finishing the month 8-0.
- It marked just the second perfect month for the Crusaders over the last 70 years (minimum three games played).
- The only other month where Valpo posted an undefeated mark came in February of 1998, as the Crusaders went 7-0 a streak which eventually extended to a total of 13 straight wins as Valpo advanced to the Sweet 16.

Winning Big

- The first five of the Crusaders' wins this season all came by at least 20 points, the first time in program history that Valpo has won five straight by 20+ points.
- The Crusaders' first four wins of the year all came by at least 25 points, the first four-game winning streak in program history where all four wins came by 25+ points.
- The 25-point win at SIUE marked Valpo's largest known margin of victory in a road opener (dating back to the mid-1940s when sites are denoted within the all-time results).

Developing Pros

- Valpo has had an entire team's worth of talent from the past five years go on to professional basketball careers.
- Most notably, Alec Peters was selected by the Phoenix Suns with the 54th pick in the 2017 NBA Draft and is currently on a two-way contract with Phoenix and the Northern Arizona Suns of the G-League.
- Peters is currently averaging 18.3 points and 8.1 rebounds per game for the NAZ Suns and has appeared in five games, scoring 14 points, for the Phoenix Suns.
- E. Victor Nickerson (2016) has also seen time in the G-League with the Fort Wayne Mad Ants.
- Ryan Broekhoff (2013) highlights the Crusaders' international pros who have graduated in the last five years, as he currently stars for Lokomotiv in Russia's VTB United League and the EuroCup.
- Shane Hammink (2017) is playing for Bilbao Basket of Liga ACB in Spain the top division while Jubril Adekoya (2017), Vashil Fernandez (2016) and Kevin Van Wijk (2013) are all playing for CB Peñas Huesca of LEB Oro Spain's second division.

- Lavonte Dority (2014) is playing for Den Helder Suns in the top division in the Netherlands, while Jordan Coleman (2014) has played for Omnia Basket in Italy's second division.

The International Flavor

- This year's squad continues the international pipeline that Valpo has cultivated over the past two decades.
- The Crusaders boast four international players on this year's roster from three different countries.
- Represented are Canada (Joseph and Walker), Spain (Sorolla) and Germany (Linssen).
- Over the past 21 years, the Crusaders have welcomed 33 international players from 19 different countries.

Crusaders Sign Javon Freeman-Liberty

- One of the top prospects in the Class of 2018 in the state of Illinois, Javon Freeman-Liberty signed a National Letter of Intent during the early signing period and will join Valpo as a freshman for the 2018-19 season.
- Freeman-Liberty helped lead Whitney Young H.S. to the Illinois Class 4A state title last year as a junior, averaging 13.6 points, 5.2 rebounds and 2.1 assists per game.
- The 6'4" Chicago native is a consensus top-10 prospect in his class in Illinois and is ranked fifth overall in the state and 37th nationally among shooting guards by ESPN. He played his AAU basketball last summer for Meanstreets.

Tevonn Walker

- Walker matched his career high with 26 points (10-16 FG; 5-8 3PT) in the win over Drake, adding a team-high six rebounds as well.
- Walker moved into Valpo's top-20 in career scoring at Bradley, leading all players with 25 points and pacing the Crusaders with seven rebounds.
- Walker returned from a four-game absence due to illness at Indiana State, tying for team-high honors with 19 points.
- Walker narrowly missed a double-double, leading the Crusaders with 25 points and nine rebounds in the win over Utah State.
- Walker was named to the All-Tournament Team at the Savannah Invitational.
- Walker led Valpo with 17 points in the win over Kent State and followed with 16 points and six rebounds in the victory against UNCW.
- Walker set a new career high with 26 points in the win over Samford, adding nine rebounds, a career-best five assists and three steals.
- Walker scored 18 of his game-high 22 points in the first half in the win at SIUE while also picking up four steals.
- Walker tallied a game-high 18 points and four steals in the win over Trinity Christian, surpassing the 1,000-point milestone for his career with his first basket.
- Walker is the Crusaders' leading returning scorer, as he averaged 11.9 points and 5.6 rebounds last season as a junior.
- Walker was named to the Horizon League All-Defensive Team last year.
- Walker scored in double figures 19 times in 2016-17, including five 20+ point games.
- Walker declared for the 2017 NBA Draft on April 13 and later withdrew his name from consideration on May 3.

Max Joseph

- Joseph finished with 10 points and five rebounds at UNI.
- Joseph tallied 16 points (6-7 FG; 3-3 3PT), tied his career best for 3-pointers and set a new career high wtih eight assists in the win over Drake.
- Joseph set a new career best with 17 points, including a career-high three 3-pointers, and also grabbed seven rebounds and handed out four assists in the win over SIU.
- Joseph led the Crusaders in scoring (13) and rebounding (five) against Missouri State.
- Joseph scored 13 points in 32 minutes off the bench and pulled down a team-best seven rebounds at Indiana State.
- Joseph tied his career best with 15 points (5-9 FG) at UC Riverside.



Contact: AARON LEAVITT Aaron.Leavitt@valpo.edu Office: 219.464.6953 Cell: 219.476.6680 www.valpoathletics.com Valpo Sports Media Relations Athletics-Recreation Center 1009 Union Street Valparaiso IN 46383

- Joseph matched his career high with four steals to go with eight points and four assists in the win over Santa Clara.
- Joseph pulled down a career-best 11 rebounds and added eight points at Ball State.
- Joseph finished with six points, five rebounds and a career-high six assists in the win over Samford.
- Joseph needed just four field goal attempts to score 10 points in the season-opening win over North Park.
- Joseph played in 32 games for the Crusaders last year as a junior, starting three times.
- Joseph averaged 5.7 points and 2.9 rebounds per game while playing an average of 22 minutes per contest.
- Joseph recorded 1.1 steals/game within Horizon League play, good for 12th in the league.

Micah Bradford

- Bradford set a new career best for the third straight game, finishing with a Valpo season-best nine assists at UNI to go with eight points.
- Bradford broke his then-career high with seven assists in the win over Drake.
- Bradford set a then-career high with six assists, matched his career high with five rebounds and scored eight points in the win over SIU.
- Bradford recorded eight points, three assists and a pair of steals at Bradley.
- Bradford finished with eight points in the win at Santa Clara.
- Bradford tallied nine points, four rebounds and three assists without comitting a turnover at Northwestern.
- Bradford scored eight points apiece in three consecutive games against SIUE, Southeastern Louisiana and Samford.
- Bradford led all players and set a new career high with 20 points (8-12 FG) in the season-opening victory over North Park.
- Bradford appeared in all 33 games for the Crusaders as a freshman, averaging 4.0 points in 14 minutes per game.
- Bradford started 11 consecutive Horizon League contests for Valpo Jan. 12-Feb. 17, a stretch during which the Crusaders went 9-2.

John Kiser

- Kiser returned to action versus Loyola after missing six games due to injury, tying for team-high honors with six rebounds.
- Kiser scored six points and grabbed a team-best six rebounds in the win at Santa Clara.
- Kiser made his first start of the season at Northwestern.
- Kiser tallied five points and six rebounds in the win over Samford.
- Kiser narrowly missed a double-double against Trinity Christian, setting new career highs with nine points and nine rebounds.
- Kiser matched his then-career best in the season opener against North Park, scoring eight points off the bench while adding four rebounds.
- Kiser, a walk-on last year as a freshman, received a scholarship prior to this season.
- Kiser saw action in 25 games in his first season with the Crusaders.
- Kiser played an average of 9.8 minutes/game, a mark which increased to 15.4 minutes/game over the season's final 10 games.

Derrik Smits

- Smits tied his career high with 14 points (4-6 FG; 6-8 FT) versus Loyola.
- Smits reached double figures for the third time in a four-game stretch versus Drake, recording 10 points and four rebounds in the victory.
- Smits finished with 11 points and five rebounds in the win over SIU.
- Smits tallied 10 points in 19 minutes off the bench versus Missouri State.
- Smits led all players with seven rebounds and scored seven points at UC Riverside.
- Smits set a new career best with six made free throws and finished with 12 points and six rebounds at Ball State.
- Smits went 6-for-6 from the floor, setting a new career high with six made field goals, and finished with 12 points and six rebounds versus SE LA.
- Smits was a perfect 5-of-5 from the field for 10 points and set a new career high with eight rebounds in the win over Trinity Christian.
- $Smits\,set\,a$ new career best in the win over North Park in the season opener with 14 points.
- Smits appeared in all 33 games for the Crusaders during his first season of action, starting 15 consecutive games Dec. 28-Feb. 17.

- Smits averaged 3.4 points and 2.2 rebounds per game in 12.8 minutes per game.

Jaume Sorolla

- Sorolla hit all four of his field goal attempts for nine points at UNI.
- Sorolla tallied nine points in 17 minutes off the bench in the win over Drake.
- Sorolla set a new career high with 17 points (5-6 FG; 7-8 FT) in just 12 minutes of action in the win over SIU.
- Sorolla set a season high, leading all players with 10 rebounds at #21/21 Purdue.
- Sorolla recorded a then-career high with 16 points (5-6 FG; 6-7 FT) and also grabbed eight boards in the win over Utah State.
- Sorolla tallied eight points and tied for team-high honors with eight rebounds in the win over UNCW.
- Sorolla played in 32 games, making nine starts, for the Crusaders during his freshman season.
- Sorolla scored in double figures five times and grabbed at least 10 rebounds twice.
- Sorolla stepped up his game within Horizon League play, averaging 6.9 points and 4.9 rebounds per game on 54.8% shooting.

Bakari Evelvn

- Evelyn scored 17 of his game-high 19 points in the second half against Loyola.
- Evelyn hit four 3-pointers en route to a team-high 19 points and also set a season high with four steals at UNI.
- Evelyn went 4-for-5 from 3-point range and finished with 14 points and four assists in the win over SIU.
- Evelyn set a career best by making his first five 3-point attempts, ultimately going 7-of-8 from the field and tying for team-high honors with 19 points at Indiana State.
- Evelyn finished with 11 points and four assists in the win at Santa Clara.
- Evelyn posted 14 points, five rebounds and six assists at Ball State.
- Evelyn was named co-MVP of the Savannah Invitational.
- Evelyn recorded 13 points and six assists in the victory over Kent State, and then smashed his career high with 30 points (8-11 FG; 3-4 3PT; 11-12 FT) in the win over UNCW, while also grabbing eight rebounds.
- Evelyn finished with 14 points for the second straight game versus SE LA.
- Evelyn tallied 14 points and seven assists in the win at SIUE the first Crusader to reach those marks in the same game since 2010.
- Evelyn is eligible for the first time for the Crusaders this year after sitting out last year following his transfer from Nebraska.
- Evelyn appeared in 18 games as a freshman for the Cornhuskers.
- Evelyn played as a high school senior for Hillcrest (Ariz.) Academy, averaging 25.4 points, 5.3 rebounds and 4.3 assists per game.

Markus Golder

- Golder finished with a season-best 18 points at UNI (7-11 FG; 3-5 3PT) and also paced the Crusaders with six rebounds.
- Golder went 4-of-5 from the field and 5-of-5 from the foul line in a season-high 32 minutes versus SIU, finishing with 13 points, four rebounds and four assists.
- Golder reached double figures for the first time in MVC play at Bradley, recording 11 points to go with three rebounds and three assists.
- Golder registered 12 points, five rebounds and four assists in the win at Santa Clara.
- Golder finished with 10 points and six rebounds at Northwestern.
- $\hbox{-} Golder \ finished \ with \ eight points \ and \ seven \ rebounds \ in \ his \ first \ career \ start \ at \ Ball \ State.$
- Golder hit 5-of-7 from the field in a 15-point effort in the victory over Kent State.
- Golder finished with 11 points and six rebounds in the win over Samford.
- Golder posted 10 points and five rebounds in the win at SIUE, becoming the first Crusader since 2009 to open his Valpo career with three straight double-figure games.
- Golder scored 17 points on 6-of-9 shooting and added three assists and three blocks in the victory over Trinity Christian.
- Golder debuted for the Crusaders with a 12-point, 10-rebound double-double in the win over North Park
- Golder comes to Valpo after playing last season at North Idaho College.
- Golder averaged 18.9 points per game on 55%/39%/81% shooting and 6.6 rebounds per game last season for NIC.



Contact: AARON LEAVITT Aaron.Leavitt@valpo.edu

Office: 219.464.6953 Cell: 219.476.6680 www.valpoathletics.com

Valpo Sports Media Relations Athletics-Recreation Center 1009 Union Street Valparaiso IN 46383

Parker Hazen

- Hazen knocked down both of his field goal attempts in the win over Kent State.
- Hazen scored eight points in the victory over Trinity Christian.
- Hazen was ranked seventh in his class in the state of Indiana by ESPN.
- Hazen was named an Indiana Junior All-Star following his stellar 2015-16 season for Columbia City.

Marten Linssen

- Linssen pulled down five rebounds apiece in 11 minutes at Northwestern and in 18 minutes at Indiana State.
- Linssen played a key 21 minutes off the bench in the win over Kent State, posting 12 points (5-5 FG) and seven rebounds.
- Linssen pulled down 14 rebounds over his first three games as a Crusader.
- Linssen played previously for Bayer Giants Leverkusen, splitting time between their Pro B squad and their NBBL youth team.
 Linssen was a member of the 2017 NBBL All-Star Team, averaging 12.8 points and 8.9 rebounds per game.
- Linssen was a member of the fourth-place u18 German national team at the 2016 u18 European Championships.

- McMillan went 4-for-5 from 3-point range for a career-best 12 points last time out against Evansville.
- McMillan made his first career start versus Missouri State, finishing with six points and three rebounds.
- McMillan tallied six points at UC Riverside.
- McMillan scored all seven of his points in the second half and came up with a key block versus Samford.
- McMillan was a key contributor to Merrillville's success as a junior, averaging nearly seven rebounds per game for the Pirates as they finished the year with a 22-2 record.
- McMillan stood out at the Indiana Top 80 camp last October, being named the camp's Mr. Defender.

Rvan Fazekas

- Fazekas is a transfer from Providence who will sit out this season and have two years of eligibility remaining.
- Fazekas appeared in 58 games in his two years with the Friars, making 19 starts.
 Fazekas was named an Indiana All-Star following his senior year at Marquette Catholic H.S., as well as a Indiana Junior All-Star after junior campaign.

Steven Helm

- Helm is a transfer from Carroll College who will sit out this season and have three years of eligibility remaining.
- Helm averaged 6.3 points per game in 17.8 minutes per game as a freshman for Carroll in 2016-17.
 Helm led the state in free throw shooting as a senior at Valparaiso H.S. and averaged a team-high 16.1 ppg.

Superlatives

Double-Digit Scoring:

Valpo - 64.

(Walker-14; Evelyn-13; Golder-11; Smits-8; Joseph-7; Burton-6;

Sorolla-2; Bradford-1; Linssen-1;

McMillan-1) Opponents - 60.

Double-Digit Rebounding:

Valpo - 3.

(Golder-1; Joseph-1; Sorolla-1)

Opponents - 8.

Double Doubles:

Valpo - 1. (Golder-1) Opponents - 6.

Dunks:

Valpo - 41.

(Golder-14; Sorolla-7; Smits-6;

Walker-4; Burton-3; Hazen-3; Kiser-2;

McMillan-2) Opponents - 22.

Valpo When					
2	017-18	Under Lottich		2017-18	Under Lottich
Playing at home	7-3	22-5	Outrebounding opponents	10-2	32-4
Playing on the road	2-8	9-14	Outrebounded by opponents	1-9	3-15
Playing at a neutral site	2-0	4-1		44.0	27.0
, ,			Outscoring opponents	11-0	35-0
Playing at night (5 p.m. or later local)	9-8	26-15	Outscored by opponents	0-11	0-20
Playing during the day (noon-4:59 p.m.)	2-3	9-5	Better FG% than opponents	11-1	31-4
Playing during the morning (before noon)	0-0	0-0	Worse FG% than opponents	0-10	4-16
			worse I G/0 than opponents	0-10	4 -10
Leading at halftime	10-3	29-3	Better FT% than opponents	8-3	25-7
Tied at halftime	1-1	1-1	Worse FT% than opponents	3-8	10-13
Trailing at halftime	0-7	5-16			
Playing overtime	0-0	0-1	Fewer turnovers than opponents	5-4	16-8
			More turnovers than opponents	5-7	18-12
Playing in November	8-0	15-1	Scoring 80 or more points	6-0	17-1
Playing in December	1-6	5-8	Scoring 70-79 points	5-3	14-5
Playing in January	2-5	9-6	Scoring 60-69 points	0-3	4-6
Playing in February	0-0	6-3	Scoring less than 60 points	0-5	0-8
Playing in March	0-0	0-2			
, ,			Opponents score 80 or more points	0-4	2-10
Playing on Sunday	1-2	6-3	Opponents score 70-79 points	2-5	8-7
Playing on Monday	2-0	5-0	Opponents score 60-69 points	6-2	15-2
Playing on Tuesday	2-0	4-1	Opponents score less than 60 points	3-0	10-1
Playing on Wednesday	2-4	4-5	Game decided by 5 points or less	0-2	3-4
Playing on Thursday	0-3	3-5	Game decided by 6-10 points	4-4	11-5
Playing on Friday	2-0	6-2	Game decided by 11-15 points	1-1	6-3
Playing on Saturday	2-2	7-4	Game decided by more than 15 points		15-8
I mj mg on buturday	2 2	, ,	,		





Contact: AARON LEAVITT Aaron.Leavitt@valpo.edu Office: 219.464.6953 Cell: 219.476.6680 www.valpoathletics.com Valpo Sports Media Relations Athletics-Recreation Center 1009 Union Street Valparaiso IN 46383

2017-18 Valparaiso Men's Basketball Roster

#	Name	Pos.	Ht.	Wt.	Yr.	Hometown/High School [Prev. School]
0	Parker Hazen	F	6-7	210	Fr.	Columbia City, Ind./Columbia City
1	Micah Bradford	G	6-2	155	So.	Bourbonnais, Ill./Bradley-Bourbonnais
2	Tevonn Walker	G	6-2	210	Sr.	Montreal, Quebec/Vanier College
3	Max Joseph	G	6-2	210	Sr.	Montreal, Quebec/Vanier College
4	Bakari Evelyn	G	6-2	180	R-So.	Detroit, Mich./Hillcrest [Ariz.] Academy/Southfield Christian [Nebraska]
5	Markus Golder	G/F	6-6	195	R-So.	Portland, Ore./Clackamas [North Idaho]
12	Marten Linssen	F	6-8	240	Fr.	Dusseldorf, Germany/Schloss-Gymnasium Benrath
14	Jaume Sorolla	C	7-0	245	So.	Tortosa, Spain/Sunrise Christian [Kan.] Academy
15	Steven Helm	G	6-2	180	So.*	Valparaiso, Ind./Valparaiso [Carroll]
21	Derrik Smits	C	7-2	240	R-So.	Zionsville, Ind./Zionsville
23	Mileek McMillan	F	6-8	220	Fr.	Merrillville, Ind./Merrillville
33	John Kiser	G/F	6-5	205	So.	Noblesville, Ind./Noblesville
35	Ryan Fazekas	G/F	6-8	215	Jr.*	Chesterton, Ind./Marquette Catholic [Providence]

^{* -} indicates player must sit out the 2017-18 season due to NCAA transfer regulations

Coaching Staff

Head Coach: **Matt Lottich** (Stanford, 2004) – 2nd season Associate Head Coach: **Luke Gore** – 16th season Assistant Coaches: **David Ragland** – 2nd season; **Emanuel Dildy** – 1st season

Director of Basketball Operations: **Joel Zimba** – 2nd season Strength and Conditioning Coach: **Derek Bol** – 6th season

Among the Missouri Valley Conference Leaders

Individual Leaders (among top 5)
Tevonn Walker Steals 2nd 2.1

Team Leaders (among top 3)
Steals 1st 7.8

Pronunciation Guide

Bakari Evelyn - buh-KAR-ee EE-vuh-lynn **John Kiser -** KY-zer

Marten Linssen – LYNN-sen Matt Lottich - lot-ICK

Mileek McMillan - muh-LEEK

Jaume Sorolla - HAO-may [or goes by Jay] suh-ROY-uh **Tevonn Walker -** tuh-VONN (First syllable sounds like the Le in LeBron)

Valpo Versus Illinois State

All-time series: Illinois State leads 7-4
At Valpo: Illinois State leads 4-2
At Illinois State: Illinois State leads 3-2
Current streak: Illinois State W5
Current streak at Valpo: Illinois State W3
Current streak at Illinois State: Illinois State W2
Last 10 meetings: Illinois State leads 6-4

.	Gt.	****/*	a
Date	Site	W/L	Score
Feb. 16, 1981	Normal, Ill.	L	55-38
Jan. 19, 1981	Valparaiso, Ind.	L	72-58
Jan. 24, 1979	Valparaiso, Ind.	L	88-67
Nov. 29, 1977	Normal, Ill.	L	98-81
Mar. 8, 1969	Valparaiso, Ind.	L	103-87
Feb. 3, 1945	Normal, Ill.	W	49-42
Dec. 19, 1944	Valparaiso, Ind.	W	49-31
Jan. 5, 1944	Valparaiso, Ind.	W	59-53
Dec. 4, 1943	Normal, Ill.	W	49-31
Jan. 4, 1940	Valparaiso, Ind.	L	28-27



2017-18

Valparaiso University Men's Basketball

Contact: AARON LEAVITT Aaron.Leavitt@valpo.edu Office: 219.464.6953 Cell: 219.476.6680 www.valpoathletics.com

Valpo Sports Media Relations Athletics-Recreation Center 1009 Union Street Valparaiso IN 46383



Matt Lottich

Head Coach 2nd Season * Stanford, 2004 35-20 Overall and at Valpo

Matt Lottich continued the Valparaiso University men's basketball program's run of success in his first season as head coach of the Crusaders, and is poised to keep the program at a high level as he enters his second season in charge in 2017-2018.

In his first season at the helm of the Crusader men's basketball program, Lottich guided Valpo to its fifth Horizon League regular season championship in the last six years as he led the Crusaders to 24 wins and

an at-large berth into the NIT. Lottich's inaugural season as head coach was highlighted by a home win over a nationally-ranked Rhode Island squad, as well as neutral-site wins over Alabama and BYU to capture the MGM Grand Main Event.

Lottich coached the Horizon League Player of the Year and an NABC Third Team All-American in Alec Peters, guiding the senior as he closed out one of the top careers in program history. Peters enjoyed his finest season as a senior, ranking among the top-20 in the nation in both scoring and rebounding and breaking five of Valpo's career records.

Lottich was hired as the 22nd head coach in the history of the Valpo men's basketball program in April of 2016. Lottich, who had served the previous three seasons as an assistant coach on the Crusaders' staff, became just the program's fifth head coach in the last 36 years.

Lottich arrived at Valparaiso University in summer 2013 and helped guide the Crusaders to 78 victories over his three seasons as an assistant. Valpo won two Horizon League regular season championships and one league tournament title over those three years.

The Crusaders recorded the top two victory totals in program history over Lottich's final two years as an assistant. Valpo broke the previous school record for wins in a season during the 2014-2015 campaign, winning 28 games and earning a berth in the NCAA Tournament. Then, the 2015-2016 season saw Valpo win a program-record 30 games and advance to the NIT championship game at Madison Square Garden.

Lottich brings nearly a decade of professional playing experience to the head coaching position at Valparaiso University. Lottich spent eight years playing professionally in Japan for the Oita Heat Devils and the Osaka Evessa, earning All-Star recognition four times. He also played one season in Germany in the Bundesliga for the Dusseldorf Giants, played one season in New Zealand in the NBL for the Harbor Heat and was a member of the New Jersey Nets' summer league team in 2004.

Lottich played collegiately at Stanford University from 2000 through 2004. As a senior in 2003-2004, he helped lead the Cardinal to the Pac-10 title while earning NABC All-Star plaudits, awarded to the top-15 seniors in college basketball. He was also a member of the Wooden Award midseason watch list and was an Honorable Mention All Pac-10 selection as a senior. Lottich was also a member of the program's conference championship squad as a freshman in 2000-2001 and still ranks among Stanford's single-season and career leaders in 3-pointers made.

Off the court, Lottich came to Valpo from the National Collegiate Scouting Association, where he started in January 2013. Lottich ascended to the position of head scout during his time with the NCSA, which helps high school athletes navigate the world of college recruiting. Lottich also co-founded the TEAM Life Skills basketball camp in 2004 and spent nine years managing and developing the camp.

Lottich played his prep basketball at New Trier [Ill.] H.S., where he was named the Chicago Tribune Athlete of the Year in 2000 and holds the distinction of being the program's all-time leading scorer. Lottich graduated from Stanford University in 2004 and currently resides in Valparaiso with his wife, Kylan, and their four children: Grace, Matthan, Christian and Landon.



Contact: AARON LEAVITT Aaron.Leavitt@valpo.edu **Office:** 219.464.6953 **Cell:** 219.476.6680 www.valpoathletics.com

Valpo Sports Media Relations Athletics-Recreation Center 1009 Union Street Valparaiso IN 46383

#0 Parker Hazen

Forward * 6'7" * 210 lbs. * Freshman Columbia City, Ind. Columbia City H.S.

2017-18: Earned starting assingment in his first career game Nov. 10 against North Park, tallying two points and two rebounds ... went on to start each of his first 10 games ... hit both of his field goal attempts in finishing with eight points in Nov. 13 win over Trinity Christian ... grabbed three rebounds in Nov. 19



win over Southeastern Louisiana ... knocked down both of his field goal attempts to finish with four points Nov. 24 in win against Kent State ... pulled down four rebounds in Nov. 28 win over Utah State ... tallied three points and four rebounds off the bench in Dec. 18 win over Santa Clara.

Prep: Ranked seventh in his class in the state of Indiana by ESPN ... named an Indiana Junior All-Star following his stellar 2015-16 season for Columbia City ... averaged 15.8 points and 6.6 rebounds per game as a junior, helping to lead Columbia City to its second consecutive sectional title ... played Spiece Indy Heat program in the Nike EYBL.

Personal: Son of Dave and Kathleen Hazen ... major is exercise science.

2017-18 SEASON HIGHS

 Points
 8, Trinity Christian (11/13/17)

 Rebounds
 4, twice (M.R. 12/18/17)

 Assists
 1, four times (M.R. 11/28/17)

 Steals
 1, at Santa Clara (12/18/17)

 Blocks
 1, at #21/21 Purdue (12/7/17)

 FG Made
 2, twice (M.R. 11/24/17)

 3PT Made

4, Trinity Christian (11/13/17)

FT Made



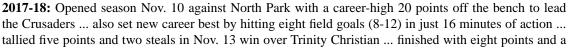



Contact: AARON LEAVITT Aaron.Leavitt@valpo.edu **Office:** 219.464.6953 **Cell:** 219.476.6680 www.valpoathletics.com

Valpo Sports Media Relations Athletics-Recreation Center 1009 Union Street Valparaiso IN 46383

#1 Micah Bradford

Guard * 6'2" * 155 lbs. * Sophomore Bourbonnais, III. Bradley-Bourbonnais H.S.





pair of assists in win at SIUE Nov. 15 ... scored eight points - including two 3-pointers - in Nov. 19 victory over Southeastern Louisiana ... tallied eight points and four rebounds in win over Samford Nov. 21 ... scored five key points late in the first half of Nov. 25 win over UNCW ... finished with nine points, four rebounds and three assists without committing a turnover Dec. 14 at Northwestern ... knocked down pair of 3-pointers in eight-point effort in win at Santa Clara Dec. 18 ... scored eight points while also tallying three assists and two steals Jan. 3 at Bradley ... scored eight points, set a new career high with six assists and matched his career best with five rebounds in Jan. 6 win over Southern Illinois ... surpassed career high in the assist column the next time out, handing out seven assists - six of which came in the first half - of Jan. 10 win over Drake ... again broke his career high mark for assists for a third straight game Jan. 13 at UNI, dishing out a game-high nine assists to go with eight points ... tallied five points, three rebounds and three assists at Missouri State Jan. 17.

2016-17: Appeared in all 33 games for the Crusaders as a freshman, starting on 11 occasions ... averaged 4.0 points in 14 minutes per game ... scored in double figures three times ... started 11 consecutive Horizon League contests for Valpo Jan. 12-Feb. 17, a stretch during which the Crusaders went 9-2 ... opened career with seven points in 14 minutes of run Nov. 11 versus Southern Utah ... tallied 12 points in Nov. 14 win over Coppin State, including a 4-for-4 effort from the foul line ... also grabbed a season-high five rebounds in the win over the Eagles, a mark he would match Feb. 2 at Milwaukee ... scored eight points apiece in wins over Indiana State (Dec. 17) and Chicago State (Dec. 28) ... made first career start at Youngstown State Jan. 12 ... poured in 11 points in Jan. 16 victory over Green Bay ... knocked down a trio of 3-pointers in win against Northern Kentucky Jan. 29 ... scored season-high 14 points in Feb. 2 victory at Milwaukee, going 5-of-8 from the field - including 3-for-4 from 3-point range - in a season-high 32 minutes of action ... handed out season-best four assists and tallied a pair of steals in Feb. 19 win at Detroit Mercy, as well as recording his first career dunk ... came up with highlight reel play against the Titans as well, hitting a 65-footer that didn't count at halftime buzzer as it ricocheted off of the shot clock before falling through the basket.

Prep: A four-year letterwinner for the Boilermakers ... All-Area choice as a senior, averaged 19.2 points, 5.2 rebounds, 3.9 assists and 3 steals per game ... two-time All-Conference selection ... averaged 21 points per game as a junior ... ranked among the top-20 prospects in the Illinois Class of 2016 ... finished career as Bradley-Bourbonnais' all-time leading scorer.

Personal: Son of Barry and Aisha Bradford ... undecided upon major.

	CAREER HIGHS
Points	20, North Park (11/10/17)
Rebounds	5, three times (M.R. 1/6/18)
Assists	9, at UNI (1/13/18)
Steals	2, five times (M.R. 1/10/18)
Blocks	1, twice (M.R. 1/17/18)
FG Made	8, North Park (11/10/17)
3PT Made	3, twice (M.R. 2/2/17)
FT Made	4, Coppin St. (11/14/16)

2017-18 SEASON HIGHS			
Points	20, North Park (11/10/17)		
Rebounds	5, Southern Illinois (1/6/18)		
Assists	9, at UNI (1/13/18)		
Steals	2, four times (M.R. 1/10/18)		
Blocks	1, twice (M.R. 1/17/18)		
FG Made	8, North Park (11/10/17)		
3PT Made	2, seven times (M.R. 1/6/18)		
FT Made	3, at SIUE (11/15/17)		

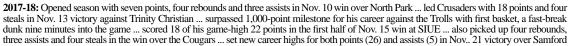




Contact: AARON LEAVITT Aaron.Leavitt@valpo.edu Office: 219.464.6953 Cell: 219.476.6680 www.valpoathletics.com Valpo Sports Media Relations Athletics-Recreation Center 1009 Union Street Valparaiso IN 46383

#2 Tevonn Walker

Guard * 6'2" * 210 lbs. * Senior Montreal, Quebec, Canada Vanier College





... also pulled down nine rebounds and recorded three steals against the Buildogs ... earned All-Tournament Team honors at the Savannah Invitational ... led Crusaders with 17 points in Nov. 24 win over Kent State ... went 10-of-12 from foul line in 16-point, six-rebound effort in win over UNCW Nov. 25 ... set new career high with 10 made field goals (10-17) in finishing with 25 points and nine rebounds in Nov. 28 win over Utah State ... missed four games (Dec. 9-20) due to illness ... returned to lineup at Indiana State Dec. 28, tying for team-high honors with 19 points and adding five boards ... tallied 11 points and four rebounds Dec. 31 versus Missouri State ... came up one point shy of his career high with a 25-point effort at Bradley Jan. 3, including a 10-for-10 performance from the foul line ... also totaled a team-high seven rebounds against the Braves ... matched career best with 26 points in Jan. 10 win over Drake, going 10-of-16 from the floor - including 5-of-8 from the 3-point line - while also grabbing a team-best six boards ... tied career high with five steals Jan. 13 at UNI ... tallied 14 points Jan. 21 against Loyola ... finished with 14 points and six rebounds Jan. 24 versus Evansville.

2016-17: Started all 31 games he appeared in for the Crusaders as a junior ... named to the Horizon League All-Defensive Team ... averaged 11.9 points and 5.6 rebounds per game in 28.7 minutes per game of action ... ranked third on the team in scoring, second in rebounding and second in steals (41) ... ranked fifth in the Horizon League in steals, 12th in free throw percentage (.800) and 14th in rebounding ... moved up to third, sixth and 11th, respectively, in those three categories in league-only action ... scored in double figures 19 times on the year, including five efforts of at least 20 points ... scored 12 points and tied for team-high honors with six rebounds Nov. 17 at #4/4 Oregon ... knocked down four 3-pointers in 21-point effort in Dec. 10 win a Missouri State ... enjoyed a nearly perfect game to open Horizon League play Dec. 30 in a win at UIC, going 8-of-9 from the floor (2-2 3PT) and 5-of-5 from the foul line for a team-best 23 points ... scored 17 of his points in the win over the Flames in the second half ... registered double-double with 21 points and 10 rebounds in Jan. 8 victory over Detroit Mercy ... set a new career best with 12 free throws made (12-14) against the Titans and also recorded a career-high five steals ... tallied 14 points and a team-high nine rebounds in Jan. 14 win at Cleveland State, going 10-of-10 from the foul line ... recorded double-double with 13 points and 10 rebounds Jan. 16 in win over Green Bay ... ripped down 11 rebounds in victory over Northern Kentucky Jan. 29 ... registered another double-double with 11 points and a team-best 11 rebounds Feb. 19 in win at Detroit Mercy ... came up with 17 pointes and four steals in regular season-clinching victory at Wright State Feb. 24 ... closed regular season with a career-high 25 points at Northern Kentucky Feb. 26, including four 3-pointers ... also matched career high against the Norse with four assists and tallied three steals ... matched career high with a team-best 25 points in NIT game at Illinois Mar. 14, going 9-o

2015-16: Played in 31 games during his sophomore campaign, starting on 26 occasions ... averaged 8.8 points and 3.4 rebounds per game ... tallied 50 assists on the season, third-most on the team ... scored in double figures on 13 occasions ... led Valpo in scoring four times ... paced Crusaders with 17 points in rout of Iona Nov. 15, going 5-of-8 from the field and a perfect 6-of-6 from the foul line ... knocked down 6-of-11 from the floor in 12-point, five-rebound effort in nationally-televised win at Rhode Island Nov. 17 ... led Valpo with 14 points at #25 Oregon Nov. 22 ... tied for team-high honors two nights later in win at Oregon State, finishing with 15 points ... after missing nearly a month due to injury, returned to lineup Dec. 19 in win over Missouri State with 18 points on 7-of-13 shooting and six rebounds in. set new career best with five assists and also pulled down six rebounds in Horizon League opener Jan. 2 versus UIC ... poured in a career-high 24 points to lead the Crusaders to win at Oakland Jan. 8 ... knocked down career-best six 3-pointers (6-of-8) against the Golden Grizzlies and also grabbed seven rebounds ... followed two days later with 21-point effort at Detroit, including an 8-of-10 mark from the foul line ... grabbed season-high nine rebounds in just 18 minutes of play in Jan. 18 win at Youngstown State ... scored 13 points at Quicken Loans Arena in win over Cleveland State Feb. 16.

2014-15: Appeared in all 34 games in his freshman season at Valpo, making 33 starts ... named to the Horizon League All-Freshman Team ... averaged 10.3 points and 3.4 rebounds per game ... ranked third on the team in scoring and led the Crusaders with 37 steals ... finished the season 14th in the league in steals, 15th in free throw percentage and 20th in scoring ... scored in double figures 19 times ... led Valpo in scoring three times and in assists on seven occasions ... opened career with 16-point effort in win over East Tennessee State Nov. 14, going 8-of-8 from the free throw line ... posted season-high four steals Nov. 21 against Arkansas-Pine Bluff, a mark he matched Feb. 15 at Milwaukee ... scored 16 points in just 17 minutes of action in win over Maine Nov. 23 ... recorded season-best four assists in back-to-back games Dec. 20 at IPFW and Dec. 21 versus Goshen ... poured in season-high 22 points at Oakland in Horizon League opener Jan. 2, going 8-of-13 from the field ... named Horizon League Freshman of the Week Jan. 5 ... pulled down a Valpo season-best 13 rebounds at Green Bay Jan. 23 ... scored in double figures in six consecutive games Jan. 26-Feb. 15 ... scored 19 points in league win over Detroit Feb. 4 ... led Valpo with 20 points in home win over Green Bay Feb. 13 ... capped streak of six straight games in double figures Feb. 15 at Milwaukee with 12 points and six rebounds ... two of his points against the Panthers came on a fast-break dunk over Milwaukee's 6'10" JJ Panoske, a play which ranked #9 on SportsCenter's Top 10 Plays of the Day ... named league Freshman of the Week for a second time Feb. 16, as well as the Lou Henson Award National Player of the Week ... closed the regular season by scoring 11 points, hitting all four of his field goal attempts in regular season title-clinching win at Cleveland State Feb. 27 ... matched season high with three 3-pointers in the NCAA Tournament against Maryland Mar. 20, finishing with 14 points.

Prep: One of just ten players named to the CCAA All-Canadian Team in 2013-14 ... ranked eighth in his class by Hoopstars Canada and tenth by North Pole Hoops ... named RSEQ Player of the Year as a senior and repeated as a member of the RSEQ First Team All-Star squad ... teamed up with fellow Crusader Max Joseph to lead 2013-14 Cheetahs to a 16-2 record in the regular season and the RSEQ league championship ...

CAREER HIGHS

2017-18 SEASON HIGHS

Points 26, twice (M.R. 1/10/18)
Rebounds 13, at Green Bay (1/23/15)
Assists 5, Samford (11/21/17)
Steals 5, twice (M.R. 1/13/18)
Blocks 1, eight times (M.R. 1/24/18)
FG Made 10, twice (M.R. 1/10/18)
3PT Made 6, at Oakland (1/8/16)
FT Made 12, Detroit Mercy (1/8/17)

vanier went on to win Provincial Championship as well and advanced to bronze medal match at CCAA National Championship ... led the league and ranked 14th nationally, averaging 20.8 points per game ... also played football, where he was an All-League running back ... played AAU for Brookwood Elite (2012-2013) and Red Rush (2009-2011).

Personal: Tevonn is the son of Alicea Walker ... major is marketing with a computer science minor.

2017-18 SEASON HIGHS		
Points	26, twice (M.R. 1/10/18)	
Rebounds	9, twice (M.R. 11/28/17)	
Assists	5, Samford (11/21/17)	
Steals	5, at UNI (1/13/18)	
Blocks	1, Evansville (1/24/18)	
FG Made	10, twice (M.R. 1/10/18)	
3PT Made	5, Drake (1/10/18)	
FT Made	10, twice (M.R. 1/3/18)	





Contact: AARON LEAVITT Aaron.Leavitt@valpo.edu **Office:** 219.464.6953 **Cell:** 219.476.6680 www.valpoathletics.com

Valpo Sports Media Relations Athletics-Recreation Center 1009 Union Street Valparaiso IN 46383

#3 Max Joseph

Guard * 6'2" * 210 lbs. * Senior Montreal, Quebec, Canada Vanier College

2017-18: Went 3-of-4 from the field in scoring 10 points in season-opening win over North Park Nov. 10 ... tallied four points and five rebounds in win over Trinity Christian Nov. 13 ... scored five points and grabbed a team-best six rebounds Nov. 15 in win at SIUE ... pulled down four rebounds and handed out two assists Nov. 19 in win over Southeastern Louisiana ... filled stat sheet with six points, five rebounds and a career-best six assists while committing just one turnover in win over Samford Nov. 21 ... scored four points,



grabbed three boards and handed out two assists in Nov. 24 win over Kent State ... finished with four points, four rebounds and two steals the next night as Crusaders beat UNCW ... posted six points and six rebounds off the bench in Nov. 28 win against Utah State ... tallied six points Dec. 7 at #21/21 Purdue ... set new career high with game-high 11 rebounds Dec. 9 at Ball State ... also contributed eight points and three assists in 32 minutes off the bench against the Cardinals ... posted eight points and four assists while matching his career best with four steals in win at Santa Clara Dec. 18 ... matched then-career high with 15 points on 5-of-9 shooting from the floor Dec. 20 at UC Riverside, adding three rebounds, three assists and three steals ... recorded 13 points (4-6 FG) and a team-best seven rebounds off the bench Dec. 28 at Indiana State ... followed with another 13-point effort in Dec. 31 start against Missouri State, going 4-of-7 from the field with two 3-pointers and leading the Crusaders with five rebounds ... notched four points and five rebounds Jan. 3 at Bradley ... set a new career high with 17 points in Jan. 6 win over Southern Illinois, going 6-of-9 from the field and hitting a career-best three 3-pointers ... also pulled down seven rebounds and handed out four assists against the Salukis ... followed with 16 points in Jan. 10 win against Drake, going 6-of-7 from the floor and hitting all three of his 3-point attempts to match career highs in both categories ... also set a new career high against the Bulldogs with eight assists ... tallied 10 points and grabbed five rebounds Jan. 13 at UNI ... recorded nine points and team-high seven rebounds Jan. 17 at Missouri State ... tied for team-high honors with six rebounds while also scoring seven points Jan. 24 versus Evansville.

2016-17: Played in 32 games for the Crusaders as a junior, starting three times ... averaged 5.7 points and 2.9 rebounds per game while playing an average of 22 minutes per contest ... averaged 1.1 steals/game within Horizon League play, good for 12th in the league ... opened season Nov. 11 in win over Southern Utah with 13 points and six rebounds, including a career-best 6-for-6 effort from the foul line ... set a new career high with 15 points on Nov. 14 in victory over Coppin State, going 6-for-7 from the floor ... filled up the stat sheet in Nov. 23 victory over BYU to win the MGM Grand Main Event, finishing with six points, eight rebounds and five assists ... set then-career best in the rebounding column and matched career high for assists against the Cougars ... registered eight points, four assists and three steals in Jan. 14 win at Cleveland State ... again matched career high with five assists and knocked down a pair of 3-pointers Jan. 16 in victory over Green Bay ... connected on all three of his field goal attempts, including two triples, in a 10-point effort in win over UIC Jan. 22 ... averaged 8.7 points per game over the season's final seven games, scoring at least seven points in all seven contests ... registered nine points and six rebounds in win over Milwaukee Feb. 21 ... closed regular season with 12-point effort at Northern Kentucky Feb. 26 ... set new career high with nine rebounds while also scoring seven points against Milwaukee at the Horizon League Championship Mar. 4 ... earned start in NIT game at Illinois Mar. 14, finishing with nine points and five rebounds.

2015-16: Saw action in 24 games in his sophomore year at Valpo, averaging 7.4 minutes/game ... made first career start Nov. 18 agianst IU Kokomo ... set new career bests with five rebounds and five assists while also recording three steals in Nov. 15 rout of Iona ... surpassed career high for rebounds with seven versus IU Kokomo, while matching career best with five assists and scoring six points ... tied career high by scoring nine points in Nov. 19 win over Trinity Christian ... hit all four of his free throw attempts in the victory over the Trolls to set new career best ... scored two points and handed out two assists in Jan. 18 victory at Youngstown State ... grabbed two rebounds Jan. 28 against Cleveland State ... matched career high with four free throws in six-point effort against Youngstown State Jan. 30.

2014-15: Appeared in 28 games in his first season as a Crusader ... averaged 10.9 minutes per game off the bench ... debuted Nov. 14 against East Tennessee State with three points in 14 minutes ... played 22 minutes against IU South Bend Nov. 19, grabbing four rebounds and handing out three assists ... scored seven points, grabbed four rebounds and tallied four steals - the latter two season highs - in win over Trinity International Dec. 10 ... stepped up as the backup point guard following Keith Carter's injury, averaging 16.4 minutes per game in the 10 games Carter missed, nine of which were Valpo wins ... had assist-to-turnover ratio of better than 2-to-1, committing just nine turnovers in 164 minutes, during that stretch ... had season-best nine points in season-high 26 minutes of playing time in win over UIC Jan. 8, going a perfect 3-of-3 from the field, including two 3-pointers ... also grabbed three rebounds and dished out three assists against the Flames ... also had three assists Jan. 10 versus Cleveland State, Jan. 20 at Youngstown State and Jan. 31 at UIC ... went on Athletes in Action trip to Poland during summer of 2015.

Prep: Joined forces with fellow Crusader Tevonn Walker at Vanier College last year ... helped Cheetahs to a 16-2 record in the regular season and the RSEQ league championship ... Vanier went on to win Provincial Championship as well and advanced to bronze medal match at CCAA National Championship ... earned First Team All-Star honors at the national tournament ... a RSEQ Second Team All-Star ... averaged 10 points, 5.9 rebounds and 3.4 assists per game, the latter mark ranking fifth in

	CAREER HIGHS
Points	17, Southern Illinois (1/6/18)
Rebounds	11, at Ball St. (12/9/17)
Assists	6, Samford (11/21/17)
Steals	4, twice (M.R. 12/18/17)
Blocks	2, twice (M.R. 12/28/16)
FG Made	6, three times (M.R. 1/10/18)
3PT Made	3, twice (M.R. 1/10/18)
FT Made	6, Southern Utah (11/11/16)

CAREER HIGHS

the league ... led league in assist/turnover ratio and ranked second in free throw percentage (76.4%) ... won Provincial title as well in 2012 while at Ahuntsic and helped squad to fifth-place finish nationally ... previously played for the Parc Ex Knights ... ranked 22nd in his class nationally by North Pole Hoops ... played AAU basketball for Brookwood Elite.

Personal: Max is the son of Nadege Joseph ... major is international business.

2017-18 SEASON HIGHS		
Points	17, Southern Illinois (1/6/18)	
Rebounds	11, at Ball St. (12/9/17)	
Assists	8, Drake (1/10/18)	
Steals	4, at Santa Clara (12/18/17)	
Blocks	1, at Missouri St. (1/17/18)	
FG Made	6, twice (M.R. 1/10/18)	
3PT Made	3, twice (M.R. 1/10/18)	
FT Made	5, at Indiana St. (12/28/17)	

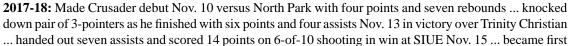




Contact: AARON LEAVITT Aaron.Leavitt@valpo.edu Office: 219.464.6953 Cell: 219.476.6680 www.valpoathletics.com Valpo Sports Media Relations Athletics-Recreation Center 1009 Union Street Valparaiso IN 46383

#4 Bakari Evelyn

Guard * 6'2" * 180 lbs. * R-Sophomore Detroit, Mich./Hillcrest Academy/ Southfield Christian H.S. [Nebraska]





Crusader since November of 2010 to score at least 14 points and dish out at least seven assists in the same game ... followed with another 14-point effort in win over Southeastern Louisiana Nov. 19, dishing out four assists as well ... named co-MVP of Savannah Invitational following pair of standout efforts in Georgia ... finished with 13 points and six assists in Nov. 24 win over Kent State ... exploded for career-best game in tournament finale against UNCW the next night, hitting 8-of-11 from the floor - including three 3-pointers - and 11-of-12 from the foul line for a career-high 30 points ... also set a new career best with eight rebounds against the Seahawks ... tallied 10 points and four assists in win over Utah State Nov. 28 ... filled up the stat sheet Dec. 9 at Ball State, finishing with 14 points, five rebounds, six assists and two steals ... went 6-of-7 from the foul line as he totaled 11 points to go with four assists and two steals in Dec. 18 win at Santa Clara ... registered 13 points, three assists and three steals at UC Riverside Dec. 20 ... hit his first five 3-point attempts and finished 7-8 FG (5-6 3PT) in tying for team-high honors with 19 points Dec. 28 at Indiana State ... finished with nine points, including a pair of 3-pointers, at Bradley Jan. 3 ... registered 14 points, including a 4-of-5 effort from 3-point range, and handed out four assists Jan. 8 in win over Southern Illinois ... hit a trio of 3-pointers, finishing with nine points and four rebounds in win over Drake Jan. 10 ... knocked down 4-of-9 from 3-point range and finished with a team-high 19 points to go with a season-best four steals Jan. 13 at UNI ... finished with nine points, five rebounds and three steals at Missouri State Jan. 17 ... led all players with 19 points, 17 of which came in the second half, and tallied three steals Jan. 21 versus Loyola ... paced Valpo with 17 points while also registering four rebounds and four assists Jan. 24 against Evansville.

2016-17: Sat out season due to NCAA transfer regulations ... retained three seasons of eligibility.

2015-16 (**Nebraska**): Appeared in 18 games as a freshman for the Cornhuskers ... scored 24 points and grabbed nine rebounds ... knocked down all eight of his free throw attempts ... scored season-best seven points in win over Mississippi Valley State ... scored four points and grabbed two rebounds in Big Ten victory over Rutgers.

Prep: Played as a senior for Hillcrest (Ariz.) Academy, averaging 25.4 points, 5.3 rebounds and 4.3 assists per game ... scored 30 or more points on three occasions ... spent first three seasons at Southfield (Mich.) Christian, helping team to 73-7 record and three consecutive Class D state titles ... averaged 17.4 points and 4.4 assists per game as a junior ... First Team All-State as a sophomore.

Personal: Son of Gerald Evelyn and Sandee Stone ... major is sports management, with a business minor.

2017-18 SEASON HIGHS							
Points	30, vs. UNCW (11/25/17)						
Rebounds	8, vs. UNCW (11/25/17)						
Assists	7, at SIUE (11/15/17)						
Steals	4, at UNI (1/13/18)						
Blocks	1, three times (M.R. 1/10/18)						
FG Made	8, twice (M.R. 1/21/18)						
3PT Made	5, at Indiana St. (12/28/17)						
FT Made	11, vs. UNCW (11/25/17)						

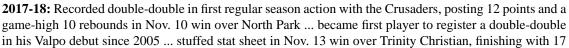





Contact: AARON LEAVITT Aaron.Leavitt@valpo.edu Office: 219.464.6953 Cell: 219.476.6680 www.valpoathletics.com Valpo Sports Media Relations Athletics-Recreation Center 1009 Union Street Valparaiso IN 46383

#5 Markus Golder

Guard/Forward * 6'6" * 195 lbs. * R-Sophomore Portland, Ore. Clackamas H.S. [North Idaho]





points - 15 of which came in the second half - four rebounds, three assists, three blocked shots and two steals ... chipped in 10 points and five rebounds in 18 minutes of action Nov. 15 in win at SIUE ... capped victory against the Cougars with emphatic two-handed slam on a fast-break alley oop in the final minute ... is the first Valpo player to debut for the Crusaders with double-figure scoring efforts in his first three games since 2009 ... scored eight points Nov. 19 in win over Southeastern Louisiana ... finished with 10 points and six rebounds - including five offensive - in Nov. 21 win over Samford ... went 5-of-7 from the field, including pair of 3-pointers, in 15-point effort in win versus Kent State Nov. 24 ... earned first career start Dec. 9 at Ball State, finishing with eight points and seven rebounds ... tallied 10 points and six rebounds Dec. 14 at Northwestern ... registered 12 points, five rebounds and four assists in win at Santa Clara Dec. 18 ... recorded six rebounds and a season-best three steals Dec. 20 at UC Riverside ... scored 11 points in 19 minutes off the bench Jan. 3 at Bradley while also adding three rebounds and three assists ... played a season-high 32 minutes in Jan. 6 win over Southern Illinois, going 4-of-5 from the field and 5-of-5 from the foul line for 13 points to go with four rebounds, four assists and two steals ... set new season high with 18 points Jan. 13 at UNI, connecting on 7-of-11 from the floor - including 3-of-5 from 3-point range ... led Crusaders against the Panthers as well with six rebounds ... paced Valpo at Missouri State Jan. 17 with 12 points off the bench, including highlight-reel put-back dunk late in the first half, and added five rebounds and three steals.

North Idaho College: Led the team as he averaged 18.9 points per game on 55% shooting from the floor as a redshirt freshman in 2016-17 ... also hit at a 39% clip from 3-point range and 81% from the foul line ... registered 6.6 rebounds per game ... helped lead the way as North Idaho finished the season with a 25-5 record, including a 13-3 mark in Northwest Athletic Conference play, and earned the NWAC East Region title ... redshirted as a freshman in 2015-16.

Prep: A three-year letterwinner for the Cavaliers ... earned First Team All-State and All-League accolades as a senior, leading Clackamas in scoring and rebounding ... helped the Cavaliers to back-to-back appearances in the state playoffs.

Personal: Son of Jessicah Golder ... major is communication.

	18, at UNI (1/13/
nds	10, North Park (11/10/
	4, twice (M.R. 1/6/

5, Southern Illinois (1/6/18)

(18)

(17)

2017-18 SEASON HIGHS

Points

Rebour

FT Made

 Assists
 4, twice (M.R. 1/6/18)

 Steals
 3, twice (M.R. 1/17/18)

 Blocks
 3, Trinity Christian (11/13/17)

 FG Made
 7, at UNI (1/13/18)

 3PT Made
 3, at UNI (1/13/18)



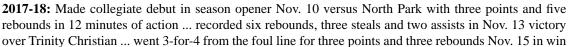


Contact: AARON LEAVITT Aaron.Leavitt@valpo.edu Office: 219.464.6953 Cell: 219.476.6680 www.valpoathletics.com

Valpo Sports Media Relations Athletics-Recreation Center 1009 Union Street Valparaiso IN 46383

#12 Marten Linssen

Forward * 6'8" * 240 lbs. * Freshman Dusseldorf, Germany Schloss-Gymnasium Benrath





at SIUE ... enjoyed breakout game in Nov. 24 win over Kent State, when called upon due to foul trouble ... played 21 minutes and went a perfect 5-of-5 from the field to finish with 12 points and seven rebounds against the Golden Flashes ... grabbed five rebounds in 11 minutes Dec. 14 at Northwestern ... scored four points in five minutes of action in Dec. 18 win at Santa Clara ... notched four points and three rebounds Dec. 20 at UC Riverside ... tallied two points, five rebounds and two assists at Indiana State Dec. 28.

Germany: Most recently played for Bayer Giants Leverkusen, splitting time between their Pro B league squad and their youth team in the NBBL ... member of the 2017 NBBL All-Star Team, averaging 12.8 points and 8.9 rebounds per game ... posted 4.4 points and 3.5 rebounds per game in action with the Pro B team ... played for head coach Achim Kuczmann, who coached Valpo head coach Matt Lottich when he played in Germany for Giants Dusseldorf ... member of the u18 German national team at the 2016 u18 European Championships, joining a talented frontcourt to help Germany place fourth.

Personal: Son of Odilo and Helga Linssen ... major is international business.

SEASON HIGHS
12, vs. Kent St. (11/24/17)
7, vs. Kent St. (11/24/17)
2, twice (M.R. 12/28/17)
3, Trinity Christian (11/13/17)
1, seven times (M.R. 1/13/18)
5, vs. Kent St. (11/24/17)
3, twice (M.R. 11/15/17)



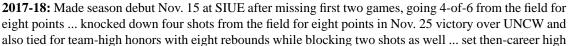


Contact: AARON LEAVITT Aaron.Leavitt@valpo.edu **Office:** 219.464.6953 **Cell:** 219.476.6680 www.valpoathletics.com

Valpo Sports Media Relations Athletics-Recreation Center 1009 Union Street Valparaiso IN 46383

#14 Jaume Sorolla

Center * 7'0" * 245 lbs. * Sophomore Tortosa, Spain Sunrise Christian [Kan.] Academy





in Nov. 28 win over Utah State with 16 points, going 5-of-6 from the floor and a career-best 6-of-7 from the foul line ... also grabbed eight rebounds in the win over the Aggies ... led all players with 10 rebounds - his first double-digit effort of the year in the category - in just 21 minutes of action Dec. 7 at #21/21 Purdue ... recorded four points and four rebounds in win at Santa Clara Dec. 18 ... finished with six points and four rebounds at UC Riverside Dec. 20 ... set a new career best with 17 points in just 12 minutes in Jan. 6 win over Southern Illinois, going 5-of-6 from the floor and 7-of-8 from the foul line ... first Crusader in at least 30 years to score 17 or more points in 12 or fewer minutes against a Division I opponent ... tallied nine points (3-5 FG; 3-4 FT) in 17 minutes in Jan. 10 win over Drake ... connected on all four of his field goal attempts in a nine-point outing Jan. 13 at UNI ... blocked season-best three shots Jan. 24 against Evansville.

2016-17: Played in 32 games for the Crusaders during his freshman season, starting on nine occasions ... averaged 5.2 points and 4.4 rebounds per game while playing an average of 19.1 minutes per contest ... scored in double figures five times and grabbed at least 10 rebounds twice ... stepped up game within Horizon League play, averaging 6.9 points and 4.9 rebounds per game on 54.8% shooting (2.9 points and 3.6 rebounds per game on 32.6% shooting in non-league play) ... led Crusaders with 30 blocked shots ... finished year tied for sixth in the Horizon League overall and tied for fifth within league play in blocked shots/game ... debuted against Southern Utah Nov. 11 with two points and three rebounds in eight minutes of action ... enjoyed best game of season to that point Dec. 7 at #6/7 Kentucky, coming off the bench to approach a double-double with eight points and nine rebounds ... stodd out in post Dec. 17 in win over Indiana State with eight points and season-high 12 rebounds ... picked up double-double versus Oakland on Jan. 6, finishing with 11 points and 10 rebounds to go with three blocked shots ... scored 12 points on three occasions within league play - Jan. 12 at Youngstown State (6-11 FG), Jan. 22 versus UIC (5-8 FG) and Feb. 9 versus Cleveland State (5-7 FG), all three of which were Valpo wins ... blocked three shots to match season best Jan. 27 against Wright State and Feb. 11 versus Youngstown State ... set new career best at Oakland on Feb. 17 with 14 points on 5-of-6 shooting from the field and 4-of-4 from the foul line ... also tallied nine rebounds against the Golden Grizzlies.

Prep: Spent 2015-16 season in the United States, playing at Sunrise Christian Academy in Wichita, Kansas ... has represented his native Spain in a number of FIBA competitions, including U16 and U18 European Championships ... most recently, was a member of Spain's gold-medal winning U20 European Championship gold medalist squad in July of 2016, averaging 4.7 points and 2.1 rebounds per game ... was a member of Spain's team at the 2014 U17 World Championships, averaging 7.3 points and 4.6 rebounds per game as the team came in fourth place ... started playing basketball for CB Cantaires ... spent six years playing in the FC Barcelona program.

Personal: Son of Paco Sorolla and Ada Menasanch ... major is international business.

	CAREER HIGHS
Points	17, Southern Illinois (1/6/18)
Rebounds	12, Indiana St. (12/17/16)
Assists	3, Cleveland St. (2/9/17)
Steals	2, Youngstown St. (2/11/17)
Blocks	3, four times (M.R. 1/24/18)
FG Made	6, at Youngstown St. (1/12/17)
3PT Made	
FT Made	7, Southern Illinois (1/6/18)

2017-18 SEASON HIGHS							
Points	17, Southern Illinois (1/6/18)						
Rebounds	10, at #21/21 Purdue (12/7/17)						
Assists	1, five times (M.R. 1/10/18)						
Steals	1, six times (M.R. 1/10/18)						
Blocks	3, Evansville (1/24/18)						
FG Made	5, twice (M.R. 1/6/18)						
3PT Made							
FT Made	7, Southern Illinois (1/6/18)						



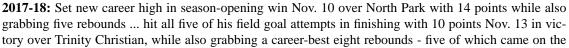


Contact: AARON LEAVITT Aaron.Leavitt@valpo.edu Office: 219.464.6953 Cell: 219.476.6680 www.valpoathletics.com

Valpo Sports Media Relations Athletics-Recreation Center 1009 Union Street Valparaiso IN 46383

#21 Derrik Smits

Center * 7'2" * 240 lbs. * R-Sophomore Zionsville, Ind. Zionsville H.S.





offensive end ... tallied seven points and four rebounds in Nov. 15 victory at SIUE, hitting a career-best five free throws (5-6) ... went a perfect 6-for-6 from the floor to set a new career best for field goals made, finishing with 12 points, six rebounds and three assists in Nov. 19 win over Southeastern Louisiana ... pulled down six rebounds Nov. 21 in victory over Samford ... chipped in five points apiece in the Crusaders' two victories in Savannah - Nov. 24 over Kent State and Nov. 25 versus UNCW ... tallied four points, three rebounds and two blocked shots at #21/21 Purdue Dec. 7 ... finished two points off his career high Dec. 9 at Ball State, registering 12 points (3-4 FG; 6-8 FT) and six rebounds ... set new career high with his six made free throws against the Cardinals ... connected on all three of his shots from the floor for six points and handed out four assists Dec. 18 in win at Santa Clara ... recorded seven points and a team-high seven rebounds at UC Riverside Dec. 20 ... scored 10 points, including a perfect 4-of-4 from the foul line, in 19 minutes off the bench Dec. 31 versus Missouri State ... finished with eight points Jan. 3 at Bradley ... tallied 11 points, five rebounds and a pair of blocked shots in win over Southern Illinois Jan. 6 ... registered 10 points and four rebounds Jan. 10 in victory over Drake ... matched career high with 14 points (4-6 FG; 6-8 FT) Jan. 21 against Loyola while also tying for team-high honors with six rebounds ... scored nine points and blocked two shots Jan. 24 versus Evansville.

2016-17: Appeared in all 33 games for the Crusaders during his first season of action, starting 15 consecutive games Dec. 28-Feb. 17 ... averaged 3.4 points and 2.2 rebounds per game in 12.8 minutes per game of play ... finished second on the team with 17 blocked shots on the year ... scored first career points in nine-point effort in win over Ball State Nov. 27 ... posted strong game to open Horizon League play at UIC Dec. 30, finishing with 11 points on 5-of-8 shooting and six rebounds - both of which were season highs ... would go on to grab six rebounds in a game four more times over the last two-plus months of the season ... hit all three of his field goal attempts to finish with eight points in Jan. 8 win over Detroit Mercy ... tallied nine points in win at Cleveland State Jan. 14 ... blocked season-high three shots in victory over UIC Jan. 22 ... went 5-of-7 from the floor for 10 points and recorded a season-best five assists in Feb. 9 win against Cleveland State ... went 4-for-5 from the field to finish with eight points at Detroit Mercy Feb. 19.

2015-16: Sat out season due to injury ... awarded medical redshirt and maintained four seasons of eligibility.

Prep: Named an Indiana All-Star following his senior year at Zionsville H.S. ... had eight points, five rebounds and three blocks in Indiana's win over Kentucky to clinch two-game series sweep ... averaged 14.9 points, 5.8 rebounds and 2.6 blocks per game as a senior, helping lead Zionsville to 19 wins ... scored 10.6 points per game as a junior ... a two-time All-Conference honoree ... played AAU for Spiece Indy Heat.

	CAREER HIGHS
Points	14, twice (M.R. 1/21/18)
Rebounds	8, Trinity Christian (11/13/17)
Assists	5, Cleveland St. (2/9/17)
Steals	1, nine times (M.R. 1/21/18)
Blocks	3, UIC (1/22/17)
FG Made	6, SE Louisiana (11/19/17)
3PT Made	
FT Made	6, twice (M.R. 1/21/18)

Personal: Son of Rik and Candice Smits ... father played 12 seasons in the NBA for the Indiana Pacers and was an NBA All-Star in 1998 ... major is communication, with a minor in business administration.

2017-18	SEASON HIGHS
Points	14, twice (M.R. 1/21/18)
Rebounds	8, Trinity Christian (11/13/17)
Assists	4, at Santa Clara (12/18/17)
Steals	1, five times (M.R. 1/21/18)
Blocks	2, four times (M.R. 1/24/18)
FG Made	6, SE Louisiana (11/19/17)
3PT Made	
FT Made	6, twice (M.R. 1/21/18)



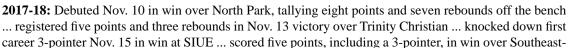


Contact: AARON LEAVITT Aaron.Leavitt@valpo.edu **Office:** 219.464.6953 **Cell:** 219.476.6680 www.valpoathletics.com

Valpo Sports Media Relations Athletics-Recreation Center 1009 Union Street Valparaiso IN 46383

#23 Mileek McMillan

Forward * 6'8" * 220 lbs. * Freshman Merrillville, Ind. Merrillville H.S.





ern Louisiana Nov. 19 ... scored seven second-half points in Crusader win over Samford Nov. 21 ... tallied six points in 15 minutes off the bench Dec. 20 at UC Riverside ... made first career start Dec. 31 against Missouri State, finishing with six points and three rebounds ... grabbed four rebounds at Bradley Jan. 3 ... set new career high with 12 points as he connected on 4-of-5 attempts from 3-point range Jan. 24 against Evansville.

Prep: Played AAU for Indiana Elite ... key contributor to Merrillville's success as a junior, averaging nearly seven rebounds per game for the Pirates as they finished the year with a 22-2 record ... stood out at the Indiana Top 80 camp last October, being named the camp's Mr. Defender.

Personal: Son of Greg Lewis and Latina Cross ... major is sports management.

2017-18 SEASON HIGHS

2011	10 01/100111110110
Points	12, Evansville (1/24/18)
Rebounds	7, North Park (11/10/17)
Assists	2, Trinity Christian (11/13/17)
Steals	3, Drake (1/10/18)
Blocks	1, four times (M.R. 11/21/17)
FG Made	4, Evansville (1/24/18)
3PT Made	4, Evansville (1/24/18)
FT Made	4, North Park (11/10/17)



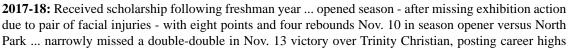


Contact: AARON LEAVITT Aaron.Leavitt@valpo.edu Office: 219.464.6953 Cell: 219.476.6680 www.valpoathletics.com

Valpo Sports Media Relations Athletics-Recreation Center 1009 Union Street Valparaiso IN 46383

#33 John Kiser

Guard/Forward * 6'5" * 205 lbs. * Sophomore Noblesville, Ind. Noblesville H.S.





with nine points and nine rebounds ... totaled seven points and handed out two assists Nov. 15 in win at SIUE ... knocked down pair of 3-pointers and finished with six points, three rebounds and two assists in Nov. 19 victory against Southeastern Louisiana ... tallied five points, six rebounds and a career-best three assists in Nov. 21 win over Samford ... finished with three points and four rebounds in 19 minutes of action in Nov. 25 win over UNCW ... tied for team-high honors with six rebounds while making his first start of the year Dec. 14 at Northwestern ... posted six points and six rebounds in start in victory at Santa Clara Dec. 18 ... missed six games Dec. 31-Jan. 17 due to ankle injury ... returned to action Jan. 21 against Loyola and tied for team-high honors with six rebounds.

2016-17: Walk-on saw action in 25 games in his first season with the Crusaders, earning a start Mar. 4 against Milwaukee at the Horizon League Championship ... played an average of 9.8 minutes/game, a mark which increased to 15.4 minutes/game over the season's final 10 games ... finished freshman year with 45 points scored and 53 rebounds, shooting 56.3% from the field ... debuted for Valpo with an assist Nov. 12 in win over Trinity Christian ... not only scored first career basket, but went 4-for-4 from the floor for eight points in Dec. 28 victory over Chicago State ... would match season high with eight points in the Horizon League Championship against Milwaukee Mar. 4 - leading the Crusaders in scoring - and in NIT action at Illinois on Mar. 14, where he went 4-for-6 from the field ... scored four points and grabbed five rebounds in Jan. 12 win at Youngstown State ... pulled down five boards and recorded a pair of steals at Green Bay Feb. 4 ... registered six rebounds in season-high 26 minutes of play in regular season finale at Northern Kentucky Feb. 26 ... totaled a season-best seven rebounds to go with his team-high eight points in league tournament play versus Milwaukee.

Prep: Averaged 21.2 points per game as a senior for the Millers, helping lead the team to a 14-9 record ... also averaged 6.9 rebounds and 3.3 assists per game ... played in the Hoosier Reunion Classic All-Star Game ... named an Indiana Junior All-Star following his junior season.

Personal: Son of Brian and Christina Kiser ... major is mechanical engineering.

CAREER HIGHS						
Points	9, Trinity Christian (11/13/17)					
Rebounds	9, Trinity Christian (11/13/17)					
Assists	3, Samford (11/21/17)					
Steals	2, twice (M.R. 11/13/17)					
Blocks	1, eight times (M.R. 12/18/17)					
FG Made	4, twice (M.R. 3/14/17)					
3PT Made	2, SE Louisiana (11/19/17)					
FT Made	4, twice (M.R. 11/13/17)					

2017-18	SEASON HIGHS
Points	9, Trinity Christian (11/13/17)
Rebounds	9, Trinity Christian (11/13/17)
Assists	3, Samford (11/21/17)
Steals	2, Trinity Christian (11/13/17)
Blocks	1, twice (M.R. 12/18/17)
FG Made	2, five times (M.R. 12/18/17)
3PT Made	2, SE Louisiana (11/19/17)
FT Made	4, twice (M.R. 11/13/17)



2017-18 Crusader

Men's Basketball Game Notes

Contact: AARON LEAVITT Aaron.Leavitt@valpo.edu

Office: 219.464.6953 Cell: 219.476.6680 www.valpoathletics.com Valpo Sports Media Relations Athletics-Recreation Center 1009 Union Street Valparaiso IN 46383

Exhibition Game #1 Thursday, Nov. 2, 2017 Valpo 117, Robert Morris [III.] 69

11-02-17	7:02 p.m	. at \	/alparaiso,	Ind.	(AR

**	Player	FG-FGA	FG-FGA	FT-FTA	Off	Def	Tot	PF	TP	A	TO	Blk	Stl	Min
01	Frazier, Chelby	3-12	2-6	2-2	1	0	1	4	10	4	3	0	1	24
05	Tate, Jarvae	3-6	0-1	2-4	-0	2	2	4	8	2	1	0	1	17
10	Cadzow, Luke	4-9	3-8	0.0	2	0	2	4	11	2	2	0	0	25
12	Katumbusi, Rahaman	5-12	2-4	0-0	2	2	4	3	12	2	4	0	1	21
15	Williams, Caleb	0-3	0-2	1-2	-0	1	1	4	- 1	0	1	1	0	15
20	Hardville, Drew	0-0	0.0	0-0	-0	0	0	1	0	0	0	0	0	3
22	Biggins, Jacqui	2-5	1-4	0.0	1	2	3	1	5	-0	2	0	0	19
23	Murphy, Marquel	5-14	1-5	1-3	1	4	5	3	12	- 1	5	1	1	27
24	Holiday, Aaron	0-1	0.0	1-2	1	1	2	2	- 1	- 1	2	0	1	15
33	McCraney, Dorian	1-4	1-3	0-0	0	0	0	1	3	0	0	0	1	7
34	Leddy, Matthew	2-5	2-5	0.0	-0	5	5	4	6	0	3	1	0	12
42	Longfield, Kyle	0-4	0.2	0-0	1	2	3	1	0	3	0	0	1	15
	Team				4	1	5							
	Totals	25-75	12-40	7-13	13	20	33	32	69	15	23	3	- 7	200
	FG % 1st Half: 13-33 39.4%	and half: 12-	-42 28.69	6 Ga		5-75	22	.3%						Deadhall
		2nd half: 6-				2-40		.0%						Rebound
		and rain: 6- and half: 3-				-13		.8%						Marie Commer

		Total	3-Ptr		Re	boun	ds							
**	Player	FG-FGA	FG-FGA	FT-FTA	Off	Def	Tot	PF	TP	A	TO	Blk	Stl	Min
00	Hazen, Parker	0-4	0-1	3-4	- 4	6	10	1	3	2	- 4	0	1	23
01	Bradford, Micah	7-14	2-4	1-2	- 0	5	5	2	17	2	2	1	2	21
02	Walker, Tevonn	4-7	3-4	5-6	- 0	7	7	1	16	3	2	0	4	17
03	Joseph, Max	2-5	0-0	7-7	1	3	4	1	11	6	1	0	1	22
04	Evelyn, Bakari	3-5	0-2	1-1	- 0	- 4	4	0	- 7	5	- 4	0	0	20
05	Golder, Markus	8-11	1-1	0-1	- 0	- 4	4	4	17	2	2	0	2	20
10	Burton, Joe	3-3	2-2	3-3	1	1	2	0	11	- 1	2	0	0	16
12	Linssen, Marten	1-3	0-0	3-4	2	3	5	3	5	- 1	2	1	0	18
14	Sorolla, Jaume	5-7	0.0	1-2	3	2	5	1	11	- 0	1	0	0	16
21	Smits, Derrik	3-5	0.0	1-4	2	2	4	0	7	0	1	2	0	10
23	McMillan, Mileek	4-5	1-2	3-4	2	2	4	3	12	- 1	1	0	0	17
	Team				2	3	5							
	Totals	40-69	9-16	28-38	17	42	59	16	117	23	22	4	10	200
			-38 57.9° -7 57.1°			0-69 9-16		0% 3%						Deadhall Rebound

Score by periods	İst	2nd	Total
Robert Morris	36	33	69
Valparaiso	54	63	117

Points	In Paint	Off T/O	Chance	Break	Bench
RMU	18	12	10	11	27
VALPO	54	28	15	34	69

Game #2 Monday, Nov. 13, 2017 Valpo 83, Trinity Christian 46

Official Basketball Box Score -- Game Totals -- Final Statistics Trinity Christian vs Valparaiso 11-13-17 7:00 p.m. at Valparaiso, Ind. (ARC)

Trinity Christian 46

			1000	3-1-0		. PCC	DOM	us.							
**	Player		FG-FGA	FG-FGA	FT-FTA	Off	Def	Tot	PF	TP	A	TO	Blk	Stl	Min
03	Balciunas, Juozas	ſ	3-12	2-6	1-2	0	1	1	2	9	3	4	0	1	31
32	Brinks, Ben	ſ	0-3	0-0	1-2	- 1	2	3	5	- 1	0	1	1	1	30
50	Garrett, Nari	c	4-9	0-0	0-0	3	1	4	4	8	0	7	0	1	27
15	Hurt, Nate	8	1-3	1-3	1-2	- 0	1	1	1	4	- 1	4	0	0	24
22	Jonkman, Caleb	8	4-13	3-11	2-2	1	1	2	0	13	3	2	0	1	31
10	Lacey, Terrance		1-3	0-1	0-0	- 0	1	1	1	2	- 1	4	0	0	18
24	Clark, Jalyn		1-2	1-1	2-2	- 0	0	0	5	5	0	1	0	0	12
34	Dolishniy, Oleksandr		1-2	1-2	0-0	0	1	1	2	3	- 1	1	0	0	10
40	Jonkman, Jared		0-1	0-0	1-2	- 0	3	3	3	- 1	0	1	0	0	17
	Team					3	4	7							
	Totals	Ţ	15-48	8-24	8-12	8	15	23	23	46	9	25	1	4	200
			d half: 7-2				15-48		3%						Deadhall
3			d half: 4-1				8-24		.3%						Rebounds
	FT % 1st Half: 1-1 100.0%	200	d half: 7-1	1 63.69	i Ga	me:	8-12	66	.7%						0

Valparaiso 83 • 2-0

			Total	3-Ptr		Re	boun	ds							
**	Player		FG-FGA	FG-FGA	FT-FTA	Off	Def	Tot	PF	TP	A	TO	Blk	Stl	Min
00	Hazen, Parker	ſ	2-2	0-0	4-6	0	1	1	1	8	0	0	0	0	18
21	Smits, Derrik	c	5-5	0-0	0-0	5	3	8	1	10	0	2	1	0	19
02	Walker, Tevonn		7-15	2-5	2-2	2	1	3	1	18	- 1	1	0	4	24
03	Joseph, Max	8	1-5	0-3	2-4	2	3	5	2	4	- 1	2	0	1	22
04	Evelyn, Bakari		2-3	2-3	0-0	1	2	3	1	6	4	3	0	1	26
01	Bradford, Micah		1-6	1-4	2-4	0	0	0	3	5	- 1	1	0	2	18
05	Golder, Markus		6-9	1-2	4-4	2	2	4	2	17	3	1	3	2	23
12	Linssen, Marten		0-1	0-0	1-2	2	4	6	1	- 1	2	1	1	3	21
23	McMillan, Mileek		1-6	0-1	3-3	- 0	3	3	3	5	2	3	1	1	14
33	Kiser, John		2-3	1-2	4-5	2	7	9	2	9	0	1	0	2	15
	Team					0	3	3				1			
	Totals		27-55	7-20	22-30	16	29	45	17	83	14	16	6	16	200
	FG % 1st Half: 13-23 56.5%	21	nd half: 14		6 Ga		7-55	49	1%						Deadhall
	3FG % 1st Half: 2-7 28.6%		nd half: 5-	13 38.5%	6 Ga	me:	7-20		.0%						Rebound
	FT % 1st Half: 12-16 75.0%	24	nd half: 10-	14 71.43	6 Ga	me: 2	2-30	73	3%						6

Score by periods	İst	2nd	Total
Trinity Christian	21	25	46
Valnaraiso	40	43	83



Exhibition Game #2 Saturday, Nov. 4, 2017 Valpo 77, Chicago State 42

Official Basketball Box Score — Game Totals — Final Statistics Valparaiso vs Chicago State 11/4/17 3 p.m. at Jones Convocation Center - Chicago, IL

vai	paraiso //															
				Total	3-Ptr		Ro	boun	ds							
ee.	Player			FG-FGA	FG-FGA	FT-FTA	Off	Def	Tot	PF	TP	A	TO	Blk	Stl	Min
00	Hazen, Parker		٠	2-5	1-1	2-2	1	- 4	5	1	7	- 0	2	- 0	2	18
(2	Walker, Tevonn			6-16	2-5	1-1	- 4	6	10	1	15	3	4	0	- 0	30
04	Evelyn, Bakari			4-9	0-2	4-5	- 0	4	- 4	1	12	5	4	- 1	1	33
10	Burton, Joe			4-8	1-4	1-2	3	- 1	- 4	1	10	0	2	0	- 1	30
14	Sorolla, Jaume			3-3	0-0	0.0	3	3	- 6	2	6	1	- 0	- 1	- 0	11
63	Joseph, Max			0-3	0-1	0-2	2	3	5	1	- 0	4	5	0	- 0	21
(6	Golder, Markus			3-4	1-1	1-3	- 1	2	3	2	8	0	- 1	- 1	1	13
12	Linssen, Marten			1-1	0-0	2-2	- 1	- 1	2	1	4	0	0	1	- 0	4
21	Smits, Derrik			3-5	0-0	1-5	- 1	4	5	2	7	0	- 1	- 1	- 0	24
23	McMillan, Mileek			3-4	0-0	2-3	3	3	6	2	8	0	0	0	- 0	16
	Team						- 1	3	- 4							
	Totals			29-58	5-14	14-25	20	34	54	14	77	13	19	5	5	200
	FG % 1st Half: 15-29	51.7%		nd half: 14				9-58		.0%						Deadball
	FG % 1st Half: 1-5	20.0%		nd half: 4				5-14		7%						Rebound
	FT % 1st Half: 8-17	47.1%	2:	nd half: 6-	8 75.05	6 Gar	mc:	4-25	56	.0%						4

			Total	3-Ptr			boun					
w	Player		FG-FGA	FG-FGA	FT-FTA	Off	Def	Tot	PF	TP	A	1
0	Burns, Glen	*	1-4	0-1	2-2	1	3	- 4	2	- 4	1	Π
2	Pruitt, Jelani	۰	1-6	0-1	0-0	1	0	1	1	2	0	
3	Simmons, Deionte	٠	1-3	0.0	4-5	- 0	5	5	1	6	- 0	
0	Harris, Anthony		1-6	1-5	0-0	- 0	0	0	3	3	- 0	
4	Sims, Jr., Fred	٠	3-15	1-7	4-4	- 0	- 0	- 0	3	11	3	
5	Dubovitskiy, Alex		0.0	0-0	0-0	- 0	0	0	0	0	- 0	



Game #3 Wednesday, Nov. 15, 2017 Valpo 94, SIUE 69

Official Basketball Box Score — Game Totals -- Final Statistics Valparaiso vs SIUE 11/15/177 pm at Edwardsville, Ill./Vadalabene Center

			1 Ocar	3-14		PCC	DOGER	us							
пπ	Player		FG-FGA	FG-FGA	FT-FTA	Off	Def	Tot	$_{\mathrm{PF}}$	TP	A	TO	Blk	Stl	Min
00	Hazen, Parker		0.0	0-0	0-0	- 0	- 1	1	1	0	- 0	2	0	- 0	12
02	Walker, Tevonn		6-11	3-4	7-10	- 0	4	- 4	1	22	3	0	0	4	26
04	Evelyn, Bakari		6-10	1-2	1-2	- 0	3	3	3	14	7	2	0	2	22
10	Burton, Joe		2-4	1-3	2-2	- 0	3	3	1	7	0	1	0	- 0	21
14	Sorolla, Jaume		4-6	0-0	0-0	- 0	- 1	1	0	8	0	- 1	0	1	15
01	Bradford, Micah		2-3	1-1	3-5	- 0	0	0	3	8	2	1	0	- 0	13
13	Joseph, Max		2-4	0-0	1-2	2	4	6	2	5	1	2	0	2	19
6	Golder, Markus		3-6	1-2	3-4	- 0	5	5	2	10	2	1	1	- 0	18
12	Linssen, Marten		0-3	0-0	3-4	2	- 1	3	2	3	0	- 0	0	- 0	5
21	Smits, Derrik		1-2	0-0	5-6	- 0	4	- 4	2	7	2	3	0	- 0	20
23	McMillan, Mileek		1-3	1-2	0-0	- 0	0	- 0	5	3	1	- 0	1	- 0	11
33	Kiser, John		2-3	1-2	2-2	- 0	1	1	2	7	2	0	0	- 1	18
	Team					2	3	5							
	Totals		29-55	9-16	27-37	6	30	36	24	94	20	13	2	10	200
	FG % 1st Half: 14-28 50.0% FG % 1st Half: 4-9 44.4%	2	nd half: 15- nd half: 5-	7 71.45	% Gar	mc:	9-55		7% 3%						Deadball Rebounds

SIUE 69 • 0-2

aa	Player	FG-FGA	FG-FGA	FT-FTA	Off	Def	Tot	$_{\mathrm{PF}}$	TP	A	то	Blk	Stl	Min
03	KINCHEN, Daniel *	5-13	2-7	9-10	- 1	2	3	3	21	3	3	1	- 0	32
13	ELLIS, Christian *	0-0	0-0	0-0	- 0	0	0	4	0	1	1	0	- 1	7
15	MCFARLAND, David *	1-8	0-3	4-4	- 1	3	- 4	5	6	- 4	5	0	- 0	29
34	TORRES, Julian *	0-5	0-3	0-0	- 1	3	- 4	2	0	1	2	1	- 0	20
45	SIMMONS, Keenan *	2-4	1-2	2-2	- 1	4	5	- 4	7	- 0	3	0	- 0	14
01	JACKSON, D.J.	0-0	0-0	0-0	- 0	0	0	0	0	- 0	1	0	- 0	6
(6	STEWART, Kevion	0-2	0-0	0-0	- 0	- 1	1	1	0	- 0	2	0	1	12
22	BENTON, Justin	4-10	0-1	0-2	- 1	3	- 4	4	8	5	2	0	- 0	31
24	HENRY, Jalen	8-13	0-2	5-7	- 1	8	9	2	21	- 0	2	2	- 0	24
25	MCCOY, Jaylen	0-0	0-0	0-0	- 0	0	0	0	0	- 0	0	0	- 0	2
32	JACKSON, Brandon	2-5	0-0	2-4	- 4	- 1	5	- 4	6	- 0	0	0	- 0	23
	Team				3	2	5							
	Totals	22-60	3-18	22-29	13	27	40	29	69	14	21	4	2	200
	3FG % 1st Half: 2-9 22.2% 2	and half: 11- and half: 1- and half: 15-	9 11.15	6 Gar	mc:	2-60 3-18 2-29		7% 7% 9%						Deadball Rebounds 2

Game #1 Friday, Nov. 10, 2017 Valpo 88, North Park 46

FG % 1st Half: 7-25 28.0% 3FG % 1st Half: 3-17 17.6% FT % 1st Half: 0-0 0.0% 2nd half: 9-36 25.0% Game: 16-61 26.2% 2nd half: 3-17 17.6% Game: 6-34 17.6% 2nd half: 8-10 80.0% Game: 8-10 80.0%

			Total	3-Ptr		Re	boun	ds							
**	Player		FG-FGA	FG-FGA	FT-FTA	Off	Def	Tot	PF	TP	A	TO	Blk	Stl	Min
00	Hazen, Parker	f	0.0	0.0	2-4	- 0	2	2	2	2	1	1	0	0	15
21	Smits, Derrik	с	5-9	0-0	4-8	2	3	5	2	14	0	3	0	0	22
02	Walker, Tevonn	g	2-8	1-4	2-3	1	3	- 4	2	7	3	1	0	- 1	26
03	Joseph, Max	g	3-4	0-0	4-5	0	1	- 1	0	10	2	1	0	1	20
64	Evelyn, Bakari	g	2-7	0-3	0-0	- 0	7	- 7	0	- 4	1	0	0	- 1	21
01	Bradford, Micah		8-12	2-6	2-4	0	1	- 1	1	20	2	1	0	1	16
05	Golder, Markus		3-6	2-2	4-6	1	9	10	1	12	0	1	0	2	28
12	Linssen, Marten		0-2	0-0	3-4	2	3	5	5	3	0	1	1	0	12
23	McMillan, Mileek		2-5	0-0	4-6	3	4	- 7	4	8	1	2	1	- 0	17
33	Kiser, John		2-3	0-0	4-6	3	1	- 4	1	8	2	0	1	1	23
	Team					- 1	3	- 4							
	Totals		27-56	5-15	29-46	13	37	50	18	88	12	11	3	7	200
	FG % 1st Half: 12-28 42.9% FG % 1st Half: 3-7 42.9%		nd half: 15- nd half: 2-			ne: 2	7-56 5-15		.2%						Deadha

Officials: David Stevens, Ervin Wilson, Eric Lowe Technical fouls: North Park-None. Valparaiso-None. Attendance: 2682

Score by periods	1st	2nd	Total
North Park	17	29	46
Valparaiso	40	48	88

Last FG - NPU 2nd-00:01, VALPO 2nd-00:14. Largest lead - NPU None, VALPO by 44 2nd-00:14. NPU led for 00:00. VALPO led for 39:02. Game, was ried for 00:50.

Points	In Paint	Off T/O	2nd Chance	Fast Break	Benel
NPU	8	4	4	0	32
VALPO	42	19	9	22	51

Game #4 Sunday, Nov. 19, 2017 Valpo 83, SE Louisiana 50

Official Basketball Box Score — Game Totals — Final Statistics SE Louisiana vs Valparaiso 11-19-17 3:00 pm at Valparaiso, Ind. (ARC)

			Total	3-Ptr		Re	boun	ds							
nn	Player		FG-FGA	FG-FGA	FT-FTA	Off	Def	Tot	PF	TP	A	ТО	Blk	Stl	Min
13	Greenwood, Moses	f	5-13	0-2	1-3	- 4	3	7	3	11	0	3	- 0	0	29
23	Currington, James	f	3-8	0-1	1-4	- 1	3	4	1	7	0	1	0	2	22
00	Veal, Marlain	g	2-6	0-0	4-5	2	0	2	0	8	2	4	0	2	31
05	Singleton, Jabbar	g	2-7	0-4	2-2	- 1	0	- 1	2	6	1	4	0	0	33
24	Charleston, Keith	g	1-2	0-1	2-2	2	0	2	1	- 4	4	3	0	0	27
00	Thomas, Quinton		0-1	0-1	0-0	- 0	2	2	1	0	0	0	0	0	6
64	West, D'Angelo		0-1	0-1	0-0	- 0	0	0	0	0	0	0	0	0	4
10	Polanco, Eddy		3-8	1-4	3-5	2	3	5	2	10	0	1	0	1	21
20	Gonzalez, Brandon		1-1	0-0	0-0	1	1	2	1	2	0	1	0	- 0	6
21	Capps, Jordan		0-5	0-1	2-2	- 1	3	4	2	2	0	3	0	0	21
	Team					1	2	3				1			
	Totals		17-52	1-15	15-23	15	17	32	13	50	7	21	0	5	200
	FG % 1st Half: 8-22 36.4%		nd half: 9-3				17-52		.7%						Deadbal
	3FG % 1st Half: 0-5 0.0%	2:	nd half: 1-1	10.09	6 Ga	me:	1-15	6	.7%					1	Rebound
	FT % 1st Half: 6-8 75.0%	2	nd half: 9-1	15 60.05	6 Ga	me:	15-23	65	2%						4

		Total	3-Ptr		Re	boun	ds							
uu	Player	FG-FGA	FG-FGA	FT-FTA	Off	Def	Tot	PF	TP	A	TO	Blk	Stl	Mir
00	Hazen, Parker	0-1	0-1	0-0	- 0	3	3	-1	0	1	1	- 0	- 0	13
10	Burton, Joe	8-11	2-5	0-0	- 1	3	4	1	18	3	1	0	0	24
14	Sorolla, Jaume	1-3	0-0	0-0	- 1	1	2	4	2	0	2	1	- 0	14
02	Walker, Tevonn	3.9	1-5	0-0	- 0	2	2	0	7	1	3	0	2	23
04	Evelyn, Bakari	4-8	2-5	4-4	- 0	2	2	2	14	4	2	1	2	25
00	Bradford, Micah	2-5	2-5	2-2	- 0	2	2	4	8	1	1	0	1	13
03	Joseph, Max	1-5	0-2	0-0	- 1	3	4	1	2	2	1	0	- 1	20
05	Golder, Markus	3-5	0-2	2-2	- 0	1	- 1	1	8	1	1	0	0	16
12	Linssen, Marten	0-0	0-0	1-2	- 0	0	0	2	1	1	1	0	- 1	4
21	Smits, Derrik	6-6	0-0	0-0	3	3	6	3	12	3	2	0	1	22
23	McMillan, Mileek	2-3	1-1	0-0	- 0	0	0	1	5	0	0	0	- 0	5
33	Kiser, John	2-2	2-2	0-0	- 1	2	3	0	6	2	0	0	1	21
	Team				2	2	4							
	Totals	32-58	10-28	9-10	9	24	33	20	83	19	15	2	9	200
			28 64.35			2-58		.2%						Deadba
		2nd half: 6-				0-28		.7%					1	Reboun
	FT % 1st Half: 0-0 0.0%	2nd half: 9-	10 90.05	6 Ga	me:	9-10	90	10%						- 1

Score by periods	1st	2nd	Total
SE Louisiana	22	28	50
Valgaraiso	32	51	83





2017-18 Crusader

Men's Basketball Game Notes

Contact: AARON LEAVITT Aaron.Leavitt@valpo.edu

Office: 219.464.6953 Cell: 219.476.6680 www.valpoathletics.com Valpo Sports Media Relations Athletics-Recreation Center 1009 Union Street Valparaiso IN 46383

Game #5 Tuesday, Nov. 21, 2017 Valpo 88, Samford 67

Official Basketball Box Score — Game Totals — Final Statistics Samford vs Valparaiso 11-21-17 7:00 p.m. at Valparaiso, Ind. (ARC)

Samford 67 • 1-4

			Total	3-Ptr		Ro	boun	ds							
**	Player		FG-FGA	FG-FGA	FT-FTA	Off	Def	Tot	PF	TP	A	TO	Blk	Stl	Min
13	Eric Adams	f	3-6	0-0	1-1	3	1	4	4	7	0	3	0	0	21
20	Alex Thompson	f	3-8	2-6	2-2	- 0	1	1	3	10	2	0	0	0	25
00	Christen Cunningham		2-4	0-1	1-2	- 0	0	0	1	5	- 1	2	0	- 0	27
02	Justin Coleman	5	7-13	4-7	0-0	1	0	1	0	18	2	0	0	2	37
22	D. Denzel-Dyson		3-13	0-5	3-6	2	3	5	1	9	0	1	0	3	33
03	Josh Sharkey		1-4	0-0	2-2	- 0	0	0	1	4	4	0	0	0	15
04	Triston Chambers		1-3	1-3	0-0	- 0	1	1	4	3	- 1	1	0	- 0	15
15	Stefan Lakic		5-8	1-3	0-0	1	1	2	2	11	0	1	0	0	27
	Team					1	3	4							
	Totals		25-59	8-25	9-13	- 8	10	18	16	67	10	8	0	5	200
	FG % 1st Half: 13-28 46.4%		nd half: 12				25-59		4%						Deadhall
	3FG % 1st Half: 5-13 38.5%		ad half: 3-				8-25		.0%					1	Rebounds
	FT% for Helf 5.7 71.4%	2:	nd half: 4	6 66.75	6 Ga	mc:	9-13	69	2%						0,2

Valparaiso 88 • 5-0

			Total	3-Ptr		Re	boun	ds							
**	Player		FG-FGA	FG-FGA	FT-FTA	Off	Def	Tot	PF	TP	A	TO	Blk	Stl	Min
00	Hazen, Parker	£	1-2	0-0	0-0	0	0	0	2	2	- 1	2	0	0	10
10	Burton, Joe	£	7-8	2-3	0-0	3	2	5	0	16	- 1	1	1	0	26
14	Sorolla, Jaume	c	1-2	0-0	0-0	2	1	3	1	2	- 1	1	1	0	12
02	Walker, Tevonn	8	9-18	3-8	5-6	3	6	9	1	26	5	1	0	3	32
04	Evelyn, Bakari	8	0-4	0-4	1-2	- 0	1	1	1	- 1	3	3	0	0	22
01	Bradford, Micah		3-10	2-8	0-0	- 0	4	4	1	8	- 1	1	0	0	10
03	Joseph, Max		2-4	0-1	2-2	- 0	5	5	3	6	6	1	0	0	26
05	Golder, Markus		5-10	0-2	1-2	5	1	6	3	11	0	1	1	1	14
21	Smits, Derrik		2-2	0-0	0-0	2	4	6	0	4	0	2	0	0	19
23	McMillan, Mileek		3-3	1-1	0-0	- 0	0	0	0	7	0	0	1	0	13
33	Kiser, John		1-2	0-0	3-4	3	3	6	3	5	3	0	0	0	16
	Team					2	3	5							
_	Totals		34-65	8-27	12-16	20	30	50	15	88	21	13	4	4	200
	FG % 1st Half: 17-31 54.8% 3FG % 1st Half: 3-11 27.3%		nd half: 17- nd half: 5-1				54-65 8-27		.6%						Deadhal Rebound

Score by periods	İst	2nd	Total
Samford	36	31	67
Valparaiso	39	49	88

Points	In Paint	Off T/O	2nd Chance	Fast Becak	Bench
SAM	32	17	8	4	18
VALPO	46	9	22	22	41

Game #8 Tuesday, Nov. 28, 2017 Valpo 72, Utah State 65

Official Basketball Box Score -- Game Totals -- Final Statistics Utah State vs Valparaiso 11-28-17 7:00 pm at Valparaiso, Ind. (ARC)

Uta	h Sta	te 65	• 4-4

NN.	Player		FG-FGA	FG-FGA	FT-FTA	Off	Def	Tot	PF	TP	A	то	Blk	Stl	Min
11	DARGENTON, Alex	f	3-8	0.0	1-3	3	1	4	5	7	0	3	1	1	24
25	BROWN JR., Dwayne	f	1-4	0-1	1-2	2	3	5	3	3	1	1	0	0	17
03	MERRILL, Sam	E	6-16	3-11	4-4	1	3	4	3	19	4	0	0	1	39
24	BRITO, Diogo	E	3-6	1-3	1-2	- 0	2	2	- 4	8	2	1	0	2	22
30	PORTER, Abel	E	0-1	0-1	2-2	- 0	0	0	0	2	2	0	0	0	14
00	ISBY, DeAngelo		2-16	1-10	2-2	- 4	3	7	3	7	0	3	0	1	28
02	STALL, Klay		1-2	0.0	4-8	2	- 4	6	2	6	0	2	1	0	11
04	AINGE, Crew		0-1	0-1	0-1	- 0	1	1	3	0	1	1	0	3	17
10	TAYLOR, Quinn		1-3	1-1	0-0	0	0	0	2	3	- 1	1	1	- 0	10
23	HENSON, Daron		3-5	3-5	1-3	1	3	4	1	10	- 1	1	1	0	18
	Team					- 4	3	7							
_	Totals		20-62	9-33	16-27	17	23	40	26	65	12	13	4	8	200
	FG % 1st Half: 10-26 38.5%		d half: 10				0)-62		3%						Deadhall
	3PG % 1st Half: 5-13 38.5%		d half: 4-				9-33		.3%						Rebounds

Valparaiso 72 • 8-0

			Total	3-Ptr		Ro	boun	ds							
Al a	Player		FG-FGA	FG-FGA	FT-FTA	Off	Def	Tot	PF	TP	A	TO	Blk	Stl	Min
00	Hazen, Parker	f	0-4	0-1	0-0	3	1	4	2	0	- 1	1	- 0	0	15
10	Burton, Joe	f	1-4	0.2	0-0	- 0	2	2	1	2	1	2	0	0	19
14	Sorolla, Jaume	c	5-6	0.0	6-7	- 4	4	- 8	2	16	0	0	2	1	25
02	: Walker, Tevonn	E	10-17	2-5	3-3	2	7	9	1	25	0	0	0	2	30
04	Evelyn, Bakari	E	3-8	0-1	4-6	- 0	2	2	3	10	4	- 4	0	1	26
01	Bradford, Micah		0-1	0.0	1-2	- 0	0	0	2	- 1	1	2	0	0	6
03	Joseph, Max		2-6	0-1	2-3	- 0	6	6	2	6	- 1	1	0	1	22
05	Golder, Markus		2-8	0-3	1-2	1	0	1	4	5	2	0	0	0	16
12	Linssen, Marten		1-1	0.0	1-2	1	1	2	- 0	3	0	- 0	0	1	4
21	Smits, Derrik		1-3	0.0	0-0	- 0	2	2	2	2	0	0	0	1	12
23	McMillan, Mileek		0-0	0.0	0-0	- 0	2	2	2	- 0	0	1	0	0	7
33	Kiser, John		1-3	0.0	0-0	3	1	4	1	2	0	3	0	1	18
	Team					2	5	7							
	Totals		26-61	2-13	18-25	16	33	49	22	72	10	14	2	8	200
	FG % 1st Half: 12-32 37.5% 3FG % 1st Half: 1-8 12.5%		d half: 14 d half: 1-				26-61 2-13		.6% .4%						Deadhall Rebounds
	FT % 1st Half: 9-12 75.0%		d half: 9-				18-25		.0%						3

	1st		Total
Utah State	31	34	65
Valparaiso	34	38	72



Game #6 Friday, Nov. 24, 2017 Valpo 77, Kent State 67

Kent State vs Valparaiso 11/24/17 7:30 p.m. at Savannah, Ga. - Savannah Civic Center

Kent State 67 • 3-2

		Total	3-Ptr		Re	boun	ds							
66	Player	FG-FGA	FG-FGA	FT-FTA	Off	Def	Tot	PF	TP	A	TO	Blk	Stl	Min
((2	DULING, BJ	2-6	1-2	2-2	1	- 0	1	- 4	7	1	2	- 0	- 0	13
13	PETERSON, Mitch	3-5	3-4	1-2	2	6	8	1	10	0	2	0	0	33
01	DE LA ROSA, Adonis	3-3	0-0	4-4	2	5	- 7	- 4	10	- 0	6	- 0	2	22
00	AVERY, Jalen	2-5	1-3	1-2	- 0	0	- 0	- 0	6	2	1	0	0	27
23	WALKER, Jaylin	5-17	2-10	3-3	- 0	2	2	1	15	3	3	- 0	1	37
03	FREDERICK, Akiean	3-6	0-1	3-5	2	1	3	2	9	1	0	0	0	20
04	JOHNSON, Taishaun	0-2	0-1	0-2	0	- 1	1	1	0	- 0	0	0	- 0	9
(6	PIPPEN, Danny	2-5	1-3	2-2	1	4	5	- 4	7	1	4	1	0	23
32	RIDENOUR, Desmond	0-1	0-0	0-0	1	- 0	1	0	0	1	0	0	- 0	2
55	ZABO, Kevin	1-4	1-2	0-0	0	0	- 0	3	3	2	1	0	0	14
	Team				- 1	0	1				- 1			
_	Totals	21-54	9-26	16-22	10	19	29	20	67	11	20	1	3	200
	FG % 1st Half: 9-27 33.3%	and half: 12	-27 44.45	% Gar	mc: 2	1-54	38	.9%						Deadbal
		2nd half: 5-				3-26		.6%						Rebound
	FT % 1st Half: 5-8 62.5%	and half: 11-	14 78.65	6 Gar	mc 1	6-22	72	7%						3,1

		1 0031	3-Ptr		RC	nuod	as –							
**	Player	FG-FGA	FG-FGA	FT-FTA	Off	Def	Tot	PF	TP	A	TO	Blk	Stl	Min
00	Hazen, Parker 6	2-2	0-0	0-0	2	- 0	2	1	- 4	- 0	2	- 0	- 0	10
10	Burton, Joe	1-7	1-5	2-2	- 0	5	5	2	5	0	2	2	- 0	25
14	Sorolla, Jaume e	0.0	0-0	0.0	- 0	0	0	2	- 0	- 0	0	0	- 0	9
((2	Walker, Tevonn g	5-12	0-4	7-8	- 1	3	- 4	2	17	1	3	0	- 1	28
04	Evelyn, Bakari g	3-10	0-1	7-8	- 1	0	1	1	13	6	2	0	2	30
01	Bradford, Micah	0.0	0-0	0.0	- 0	0	0	1	- 0	1	0	0	- 0	6
03	Joseph, Max	2-4	0-1	0.0	- 1	2	3	-0	4	2	- 1	0	- 0	22
(6	Golder, Markus	5-7	2-3	3-3	- 0	3	3	-0	15	1	2	0	- 1	19
12	Linssen, Marten	5-5	0-0	2-5	- 1	6	7	3	12	- 0	0	- 1	2	21
21	Smits, Derrik	2-3	0-0	1-2	2	- 1	3	5	5	1	1	0	- 0	8
23	McMillan, Mileek	1-2	0-1	0.0	- 0	2	2	- 4	2	- 0	2	0	- 0	12
33	Kiser, John	0-1	0-0	0.0	- 0	0	0	-0	- 0	0	0	0	- 0	10
	Team				- 0	3	- 3				- 1			
	Totals	26-53	3-15	22-28	8	25	33	21	77	12	16	3	6	200
	3FG % 1st Half: 1-9 11.1% 2	nd half: 12- nd half: 2- nd half: 17-	6 33.35	i Ga	mc:	26-53 3-15 22-28	20	195 1856 1856						Deadbal Rebound 5,1

Officials: Blake Harris, Kevin Driver, Nick Meyer Technical fouls: Kent State-TEAM. Valparaiso-Burton, Joc.

core by periods	1st	2nd	Total		In	Off	2nd	Fast
Kent State	27	40	67	Points	Paint	T/O	Chance	Break
/alparaiso	34	43	77	KENTST VALPO	25 38	10 25	9	8

Game #9 Thursday, Dec. 7, 2017 #21/21 Purdue 80, Valpo 50

Official Basketball Box Score — Game Totals — Final Statistics Valparaiso vs #21/21 Purdue 12/07/17 6:30 PM ET at West Lafayette, Ind. / Mackey Arena

Valparaiso 50 • 8-1

$\sigma\sigma$	Player		FG-FGA	FG-FGA	FT-FTA	Off	Def	Tot	PF	TP	A	TO	Blk	Stl	Min
00	Hazen, Parker	£	0-3	0-2	0-0	- 0	3	3	2	- 0	- 0	2	1	- 0	15
14	Sorolla, Jaume	c	2-6	0-0	0-0	- 4	6	10	2	4	0	0	0	1	21
((2	Walker, Tevonn	g	4-12	1-3	1-2	- 0	2	2	1	10	- 0	- 1	0	2	23
04	Evelyn, Bakari	g	1-5	1-3	0.0	- 0	5	5	2	3	1	4	0	- 0	27
10	Burton, Joe		6-16	1-6	6-7	2	1	3	0	19	- 0	2	0	- 0	31
01	Bradford, Micah		0-2	0-1	0-0	0	2	2	2	0	2	1	0	0	10
63	Joseph, Max		3-5	0-1	0-3	0	2	2	3	6	1	- 1	0	1	22
(6	Golder, Markus		0-2	0-0	0-0	0	0	0	2	0	0	0	0	0	12
12	Linssen, Marten		1-3	0-0	0-0	0	0	- 0	1	2	- 0	2	0	- 0	5
21	Smits, Derrik		2-5	0-0	0-0	2	1	3	1	4	0	3	2	0	14
23	McMillan, Mileek		1-1	0-0	0-0	- 0	2	2	5	2	- 0	1	0	- 0	10
33	Kiser, John		0-0	0-0	0-0	0	2	2	2	0	0	0	0	0	10
	Team					2	2	- 4				- 1			
	Totals		20-60	3-16	7-12	10	28	38	23	50	4	18	3	-4	200
	FG % 1st Half: 8-26 30.8%		nd half: 12-				0-60		3%						Deadball
	FG % 1st Half: 0-7 0.0%		nd half: 3-				3-16		8%					1	tchounds 2.2

66	Player		FG-FGA	FG-FGA	FT-FTA	Off	Def	Tot	PF	TP	A	TO	Blk	Stl	Min
12	Edwards, Vincent	f	6-12	1-4	2-2	1	8	9	0	15	3	2	0	2	28
44	Haas, Isaac	c	2-6	0-0	6-6	- 1	3	- 4	0	10	2	0	2	- 0	21
63	Edwards, Carsen	g	5-11	0-3	4-6	- 0	4	- 4	2	14	1	3	0	- 0	28
11	Thompson, P.J.	g	3-5	2-4	0.0	- 0	1	1	1	8	0	1	0	- 1	24
31	Mathias, Dakota	g	3-8	2-6	0.0	- 0	- 1	1	2	8	3	- 1	0	1	25
(6	Ewing, Eden		2-3	0-0	0-0	- 0	0	0	0	- 4	0	0	0	0	4
14	Cline, Ryan		2-4	2-3	0.0	- 0	4	- 4	1	6	2	- 1	0	- 0	18
15	Luce, Tommy		0.0	0-0	1-2	- 0	0	- 0	0	1	1	0	0	- 0	3
20	Eastern, Nojel		1-4	0-0	1-3	2	2	- 4	2	3	3	- 1	- 1	2	20
23	Taylor, Jacquil		1-3	0-1	1-2	- 0	2	2	0	3	0	0	2	- 1	7
24	Eifert, Grady		0.0	0-0	0-0	- 1	0	1	0	0	0	- 0	0	- 0	4
32	Haarms, Matt		3-6	0-0	2-3	2	4	6	1	8	1	0	2	- 0	18
	Team					- 1	3	- 4							
	Totals		28-62	7-21	17-24	8	32	40	9	80	16	9	7	7	200
3FG % 1st Half: 4-11 36.4% 2nd half: 3-10 30.0% Game: 7-21 33.3% Reboun													Deadball Schounds		

Score by periods	1st	2nd	Total
Valparaiso	16	34	50
#21/21 Purdue	36	44	80

| In Off 2nd Fast | Points | Points | Points | T/O | Chance | Break | Bench | VALPO | 32 | 10 | 11 | 2 | 14 | PURDUE | 34 | 18 | 13 | 8 | 25 |

Game #7 Saturday, Nov. 25, 2017 **Valpo 79, UNCW 70**

Official Basketball Box Score — Game Totals — Final Statistics UNCW vs Valparaiso 11/25/177:30 p.m. at Savannah, Ga. - Savannah Civic Center

UNCW 70 • 2-3

			Total	3-Ptr		Re	bouni	İs							
**	Player		FG-FGA	FG-FGA	FT-FTA	Off	Def	Tot	PF	TP	A	то	Blk	Stl	Mir
15	Cacok, Devontae	f	2-6	0-0	8-12	3	7	10	5	12	1	3	2	0	24
30	Bryan, Marcus	f	4-9	0-0	0-2	2	8	10	5	8	2	3	0	0	26
- 01	Fornes, Jaylen		2-6	1-4	4-7	1	1	2	3	9	2	0	0	- 0	27
64	Talley, Jordon		4-18	1-7	4-4	1	1	2	3	13	5	5	0	1	30
21	Taylor, Ty		4-9	2-4	3-5	3	- 0	3	2	13	1	- 1	0	1	21
03	Richmond, Jaquel		2-6	0-2	0.0	- 0	1	1	- 4	- 4	2	2	0	1	25
05	Gary, Jeffrey		0.0	0-0	0.0	- 0	2	2	- 1	0	1	- 0	0	- 0	11
12	Estime, Jay		4-6	1-3	2-2	- 0	3	3	3	11	0	1	0	1	23
14	Powell, Nick		0-1	0-1	0.0	- 0	0	0	- 0	0	- 0	- 1	0	- 0	- 8
33	Kalina, Trey		0-4	0-0	0.0	1	1	2	0	0	0	0	1	0	5
	Team					2	- 4	- 6							
	Totals		22-65	5-21	21-32	13	28	41	26	70	14	16	3	- 4	200
	FG % 1st Half: 10-28		nd half: 12-				2-65		8%						Deadbo
	3FG % 1st Half: 3-9		nd half: 2-				5-21		8%					- 1	leboun

00			Total	3-Ptr		Rel	oouni	ds							
	Player		FG-FGA	FG-FGA	FT-FTA	Off	Def	Tot	PF	TP	A	то	Blk	Stl	Mir
	Hazen, Parker	f	0-3	0-1	0-0	1	1	2	3	- 0	- 0	1	-0	0	13
50	Burton, Joe	f	0.5	0-2	1-2	1	3	- 4	4	1	0	2	0	1	21
14	Sorolla, Jaume	c	4-8	0-0	0.0	2	6	- 8	3	8	1	- 1	2	- 0	27
12	Walker, Tevonn	8	3-11	0-2	10-12	2	4	6	3	16	0	2	0	1	24
14	Evelyn, Bakari	8	8-11	3-4	11-12	- 0	8	- 8	1	30	1	1	0	- 0	32
10	Bradford, Micah		2-4	1-2	0.0	0	0	- 0	0	5	0	1	0	0	10
18	Joseph, Max		2-3	0-0	0-1	0	4	- 4	1	- 4	- 0	1	0	2	16
15	Golder, Markus		1-5	1-1	2-2	1	2	3	1	5	1	1	1	0	21
12	Linssen, Marten		0.0	0-0	0-2	- 0	1	1	1	- 0	- 0	- 0	0	- 0	3
21	Smits, Derrik		2-3	0-0	1-2	- 0	1	1	4	5	0	2	1	0	10
23	McMillan, Mileek		1-2	0-0	0.0	2	0	2	1	2	- 0	2	0	- 0	- 4
33	Kiser, John		0.0	0-0	3-4	- 0	4	- 4	2	3	0	1	0	0	19
	Team					1	2	3				1			
	Totals		23-55	5-12	28-37	10	36	46	24	79	3	16	- 4	- 4	200
	FG % 1st Half: 14-34 41.2% FG % 1st Half: 4-8 50.0%		d half: 9-1 d half: 1-				3-55	41.	8% 7%						Deadho

Score by periods	1st	2nd	Total
UNCW	35	35	70
Valgaraiso	35	44	79

	In	Off	2nd	Fast	
Points	Paint	T/O	Chance	Break	Bench
UNCW	24	11	5	14	15
VALPO	26	15	6	0	24

Game #10 Saturday, Dec. 9, 2017 Ball State 71, Valpo 70

Official Basketball Box Score -- Game Totals -- Final Statistics Valparaiso vs Ball State 12/9/17 2 p.m. at Muncie, Ind. (Worthen Arena)

Valparaiso 70 • 8-2

Player		FG-FGA	FG-FGA	FT-FTA	Off	Def	Tot	PF	TP	A	TO	Blk	Stl	Min
Hazen, Parker	f	0-0	0-0	0-0	1	1	2	2	0	0	2	0	0	12
Sorolla, Jaume	c	2-3	0-1	0-0	1	1	2	2	4	1	0	- 1	0	9
Evelyn, Bakari	8	5-10	2-5	2-2	1	4	5	2	14	6	4	0	2	36
Golder, Markus	8	3-8	1-1	1-2	- 0	7	7	2	8	1	2	- 1	0	26
Burton, Joe	8	6-11	4-8	1-1	0	3	3	2	17	0	2	2	0	26
Bradford, Micah		1-4	1-3	0-0	- 0	1	1	-1	3	2	0	0	1	12
Joseph, Max		3-6	0-0	2-3	4	7	11	2	8	3	3	0	2	32
Linssen, Marten		0-1	0-0	0-0	- 0	0	0	-1	0	1	0	- 1	0	3
Smits, Derrik		3-4	0-0	6-8	1	5	6	2	12	1	4	0	0	22
McMillan, Mileek		1-3	1-2	0-0	- 0	1	1	2	3	0	1	0	0	9
Kiser, John		0-3	0-2	1-2	1	0	- 1	0	1	1	0	0	0	13
Team					- 0	0	0							
Totals		24-53	9-22	13-18	9	30	39	18	70	16	18	5	5	200
														Deadbal
													-	Rebound 0
	Hazen, Parker Sorolla, Jaume Evelyn, Bakan Gölder, Markus Burton, Joe Brafford, Micah Joseph, Max Linssen, Marten Smits, Dernk McMillan, Mileck Kiser, John Team Totals FG % to F Hali 11-27 40.7% RG % to F Hali 5-13 38.5%	Hazen, Parker Scrolls, June c	Hazee, Parker	Hazen, Parker	Hazer, Parker 0	Hizzer, Parker C	Hizze, Parker	Hazer, Parker 00 00 00 01 1 2 2 2 2 3 4 1 0 1 1 2 2 2 3 4 2 3 4 2 3 4 2 3 4 2 3 4 2 3 4 2 3 4 2 3 4 2 3 4 2 3 4 2 3 3 4 2 3 3 3 3 3 3 3 3 3	Hizzer, Parker 04 0.0 0.0 0.1 1 2 2 2 2 2 2 2 2	Hazer, Parker	Hazer, Parker 0 0 0 0 0 1 1 2 2 0 0	Hazer, Parker 00 00 0.0 0.1 1.2 2.0 0.2	Hizzer, Parker C	Hazer, Parker

Ball State 71 • 6-4

		Total 3-Ptr Rebounds													
22	Player		FG-FGA	FG-FGA	FT-FTA	Off	Def	Tot	PF	TP	A	TO	Blk	Stl	Min
14	MALLERS, Kyle	f	3-8	0-3	4-5	4	2	6	- 1	10	2	0	- 1	1	31
25	TEAGUE, Tahjai	f	2-5	0-1	0-0	- 0	2	2	4	4	0	2	- 1	1	14
00	WALKER, Jontrell	g	2-5	2-5	2-2	0	0	0	- 1	8	0	0	0	0	24
02	PERSONS, Tayler	g	9-17	3-4	2-2	1	4	5	3	23	5	4	0	1	30
34	SELLERS, Sean	g	2-7	0-3	2-4	- 0	5	5	3	6	1	0	0	1	27
05	EL-AMIN, Ishmael		0-1	0-1	0-0	0	0	0	-1	0	3	1	0	0	14
15	GUNN, Zach		0-1	0-1	0-0	1	2	3	- 1	0	0	2	0	0	9
22	TYLER, Jeremie		4-6	2-4	0-1	- 0	3	3	-1	10	1	1	- 1	3	25
24	MOSES, Trey		5-10	0-0	0-4	2	5	7	3	10	6	1	2	0	26
	Team					- 0	2	2							
	Totals		27-60	7-22	10-18	8	25	33	18	71	18	11	5	7	200
	FG % 1st Half: 9-27 33.3% 3FG % 1st Half: 2-9 22.2% FT % 1st Half: 9-13 69.2%	2	nd half: 18- nd half: 5- nd half: 1-	13 38.59	6 Gar	me:	7-60 7-22 0-18	31.	0% 8% 6%						Deadball Rebounds 3

Score by periods	İst	2nd	Total
Valparaiso	31	39	70
Ball State	29	42	71





Contact: AARON LEAVITT Aaron.Leavitt@valpo.edu

Office: 219.464.6953 Cell: 219.476.6680 www.valpoathletics.com

Valpo Sports Media Relations Athletics-Recreation Center 1009 Union Street Valparaiso IN 46383

Game #11 Thursday, Dec. 14, 2017 Northwestern 84, Valpo 50

Official Basketball Box Score -- Game Totals -- Final Statistics Valparaiso vs Northwestern 12/14/17 7:00 p.m. at Rosemont, Ill. (Allstate Arena)

				Total	3-Ptr		Re	boun	ds							
**	Player			FG-FGA	FG-FGA	FT-FTA	Off	Def	Tot	PF	TP	Α	то	Blk	Stl	Min
05	Golder, Markus		f	3-6	2-2	2-2	1	5	6	5	10	1	3	0	1	27
10	Burton, Joe		f	3-6	3-5	7-10	- 0	1	1	2	16	2	2	1	0	30
14	Sorolla, Jaume		c	2-4	0.0	0-0	1	1	2	2	4	0	3	1	- 0	18
04	Evelyn, Bakari		8	1-5	0.2	0.0	- 0	1	1	2	2	2	4	0	1	26
33	Kiser, John		8	1-2	0-1	0-0	1	5	6	3	2	-0	0	0	- 0	24
00	Hazen, Parker			0-1	0.0	0.0	- 0	0	0	0	- 0	0	1	0	0	4
01	Bradford, Micah			3-6	2-4	1-5	- 0	- 4	4	0	9	3	0	0	1	26
03	Joseph, Max			0-2	0-1	2-2	- 0	2	2	0	2	0	0	0	0	16
12	Linssen, Marten			0-2	0.0	0-2	1	- 4	5	4	- 0	-0	1	1	1	11
21	Smits, Derrik			1-2	0.0	1-2	1	1	2	2	3	0	3	1	0	10
23	McMillan, Mileek			1-3	0.2	0-0	- 0	0	0	3	2	0	4	0	- 0	8
	Team						- 0	0	0							
	Totals			15-39	7-17	13-23	5	24	29	23	50	8	21	4	4	200
	PG % 1st Half: 9-21	42.9%	21	nd half: 6-	18 33.31	6 Ga	mc: 1	5-39	38	5%						Deadhall
	FG % 1st Half: 4-10	40.0%		nd half: 3-				7-17		2%					1	Rebound
	FT % 1st Half: 4-6	66.7%	2:	nd half: 9-	17 52.99	6 Ga	mc: 1	3-23	56	5%						4
No	rthwestern 84 • 7-4															

			Total	3-Ptr		Rel	bouni	ls .							
w.w	Player		FG-FGA	FG-FGA	FT-FTA	Off	Def	Tot	PF	TP	A	TO	Blk	Stl	Min
14	Vic Law	f	5-9	5-7	3-3	- 0	- 4	- 4	3	18	3	- 0	0	1	25
)5	Dererk Pardon	c	2-7	0.0	5-6	2	4	6	3	9	3	1	0	0	20
3)	Scottie Lindsey	8	5-10	2-5	1-2	- 0	1	1	0	13	3	0	0	1	29
90	Bryant McIntosh	8	4-7	0-2	0-0	- 0	2	2	1	8	5	1	0	2	25
35	Aaron Falzon	8	2-4	2-2	0-0	- 0	1	1	0	6	2	0	2	0	15
10	Charlie Hall		0-0	0.0	0-0	- 0	0	0	0	0	0	0	1	0	4
11	Anthony Gaines		2-4	0.0	2-2	- 0	2	2	2	6	2	1	1	2	22
12	Isiah Brown		1-1	0.0	2-2	- 0	0	0	2	- 4	0	0	0	0	11
23	Jordan Ash		2-5	1-2	0-0	1	0	1	1	5	-0	- 0	0	0	11
25	Barret Benson		1-3	0.0	1-2	1	1	2	5	3	0	1	0	1	11
33	Tino Malnati		0-0	0-0	0-0	- 0	2	2	- 0	- 0	-0	1	0	0	3
14	Gavin Skelly		4-11	2-4	2-4	5	5	10	0	12	- 1	2	1	2	24
	Team					1	2	3							
	Totals		28-61	12-22	16-21	10	24	34	17	84	19	7	5	9	200

Officials: Gene Steratore, D.J. Carstensen, Rob Riley Technical fouls: Valparaiso-None. Northwestern-None.

ore by periods	1st	2nd	Total
'alparaiso	26	24	50
orthwestern	43	41	84

Game #14 Thursday, Dec. 28, 2017 Indiana State 73, Valpo 64

Official Basketball Box Score – Game Totals -- Final Statistics Valparaiso vs Indiana State 12-28-17 7:07 pm (ET) at Hulman Center (Terre Haute, Ind.)

Valparaiso 64 • 9-5, 0-1 MVC

Indiana State 73 • 6-7, 1-0 MVC

			Total	3-Ptr		Ke	boun	ds							
AVA	Player		FG-FGA	FG-FGA	FT-FTA	Off	Def	Tot	PF	TP	A	TO	Blk	Stl	Min
00	Hazen, Parker	*	0-1	0-1	0-0	- 0	- 0	0	1	0	0	1	0	0	9
02	Walker, Tevonn	*	6-17	2-10	5-8	1	4	5	3	19	- 1	2	0	1	25
04	Evelyn, Bakari		7-8	5-6	0-0	- 0	1	1	2	19	- 1	- 4	0	0	37
05	Golder, Markus	*	0-3	0-2	0-0	0	0	0	3	0	0	3	0	2	12
14	Sorolla, Jaume		1-1	0-0	0-0	2	0	2	2	2	0	1	0	1	12
01	Bradford, Micah		1-4	1-4	0-0	0	2	2	1	3	- 1	2	0	0	18
03	Joseph, Max		4-6	0-0	5-7	2	5	7	4	13	- 1	3	0	2	32
12	Linssen, Marten		1-2	0-0	0-0	1	4	5	2	2	2	2	0	1	18
21	Smits, Derrik		0-1	0-0	0-2	- 0	1	1	2	0	0	3	0	0	7
23	McMillan, Mileek		2-4	0-2	0-0	0	1	1	2	4	- 1	0	0	0	11
33	Kiser, John		1-1	0-0	0-0	- 0	0	0	1	2	- 1	- 0	0	1	19
	Team					0	1	1				- 1			
	Totals		23-48	8-25	10-17	6	19	25	23	64	8	22	0	8	200
	FG % 1st Half: 11-19	57.9% 2	nd half: 12	2-29 41.	4% Ga	ime:	23-48		47.9%						Deadball
	3FG % 1st Half: 4-9					ime:	8-25		32.0%						Rebounds
	FT% 1st Half: 4-6	66.7% 2	nd half: 6	-11 54.	5% Ga	ime:	10-17		58.8%						3

AW	Player	FG-FGA	FG-FGA	FT-FTA	Off	Def	Tot	PF	TP	A	TO	Blk	Stl	Min
02	Barnes, Jordan	5-7	4-5	4-7	- 0	5	5	2	18	3	- 8	0	2	32
04	Scott, Brenton	5-7	2-3	3-4	0	4	4	3	15	0	3	0	2	29
13	Hughes, Clayton	2-6	1-5	0-2	- 0	1	1	3	5	- 1	0	0	2	27
25	Davis, Qiydar	3-3	1-1	4-4	1	4	5	3	11	3	- 1	0	3	29
34	Murphy, Brandon "	0-2	0-0	2-4	- 1	2	3	2	2	- 0	- 4	0	1	20
05	Kessinger, Bronson	3-4	0-0	2-2	2	0	2	0	8	0	- 1	0	0	14
11	Key, Tyreke	2-8	1-3	4-4	1	3	4	1	9	2	1	0	1	26
24	Deady, Matt	0-0	0-0	0-0	0	0	0	1	0	0	- 1	0	0	3
35	Thomas, Devin	1-2	1-1	0-0	- 0	0	0	4	3	- 1	1	0	1	8
41	Rickman, Emondre	1-3	0-0	0-2	1	2	3	0	2	0	0	1	0	12
	Team				- 0	2	2							
	Totals	22.42	10.19	10.20	1	22	20	10	72	10	20	- 1	10	200

37.5% 2nd half: 13-18 72.2% Game: 22-42 52.4% 50.0% 2nd half: 5-8 62.5% Game: 10-18 55.6% 44.4% 2nd half: 15-20 75.0% Game: 19-29 65.5%

Score by periods	1st	2nd	Total		In	
Volnoraiso	30	34	64	Points	Paint	7
Indiana State	27	46	72	VALPO	28	
Indiana State	27	40	/3	INS	20	

Game #12 Monday, Dec. 18, 2017 Valpo 76, Santa Clara 68

Valparaiso vs Santa Clara 12/18/177 p.m. at Leavey Center (Santa Clara, Calif.)

			Total	3-Ptr		Re	boun	ds							
w	Player		FG-FGA	FG-FGA	FT-FTA	Off	Def	Tot	PF	TP	A	TO	Blk	Stl	Mir
5	Golder, Markus	f	4-7	2-3	2-2	- 0	5	5	3	12	- 4	2	1	1	25
0	Burton, Joe	£	5-9	3-6	1-2	- 1	3	- 4	1	14	1	1	0	- 0	28
4	Sorolla, Jaume	c	2-7	0-0	0-1	3	- 1	- 4	3	4	- 0	0	- 1	- 0	18
4	Evelyn, Bakari	2	2-5	1-3	6-7	0	2	2	3	11	4	5	0	2	34
3	Kiser, John	g	2-3	1-2	1-3	- 0	6	6	2	6	2	1	- 1	1	16
0	Hazen, Parker		1-1	0-0	1-2	1	3	- 4	1	3	0	0	0	1	15
1	Bradford, Micah		3-6	2-4	0-0	- 0	- 0	- 0	3	8	1	1	0	- 0	12
3	Joseph, Max		4-6	0-0	0-4	- 1	1	2	- 4	8	4	1	0	4	20
2	Linssen, Marten		1-1	0-0	2-2	- 0	- 0	0	2	4	0	2	0	1	
	Smits, Derrik		3-3	0-0	0-1	2	0	2	- 4	6	- 4	0	0	- 1	14
3	McMillan, Mileek		0-0	0-0	0-0	0	2	2	1	0	1	1	0	- 0	7
	Team					- 0	2	2							
Т	Totals		27-48	9-18	13-24	8	25	33	27	76	21	14	3	11	200
3	FG % Isr Half: 13-24 54.2% FG % Isr Half: 5-9 55.6% FT % Isr Half: 8-11 72.7%	21	nd half: 14 nd half: 4 nd half: 5-	9 44.45	i Ga	mc:	27-48 9-18 13-24	50	.3% .0% .2%						Deadb Reboun

Sa	nta Clara 68 • 3-8														
			Total	3-Ptr		Ro	boun	ds							
аа	Player		FG-FGA	FG-FGA	FT-FTA	Off	Def	Tot	PF	TP	A	TO	Blk	Stl	Min
04	PUGH, Jarvis	f	1-3	0-1	0-0	1	2	3	0	2	1	2	1	- 0	23
13	VRANKIC, Josip	£	3-8	1-4	2-5	- 1	1	2	4	9	2	4	0	2	23
21	CARUSO, Henry	£	6-8	1-1	9-10	- 1	6	7	1	22	- 0	2	0	1	38
10	FEAGIN, KJ	g	8-15	4-7	4-5	- 0	- 1	1	3	24	1	4	0	1	33
12	HAUSER, Matt	g	1-4	1-4	1-2	- 0	- 1	1	1	4	- 8	- 1	0	- 0	36
01	TURNER, Matt		1-3	1-2	0-0	- 0	0	0	3	3	0	0	0	0	10
03	JADERSTEN, Henrik		0-2	0-2	2-4	2	5	7	- 4	2	0	- 0	1	- 0	8
22	WALTERS, Shaquille		0-1	0-0	0-0	0	0	0	3	0	2	0	0	0	19
25	HEALY, Kai		0-1	0-0	0-0	- 0	0	- 0	0	- 0	0	- 0	- 0	- 0	1
50	NDUMANYA, Emmanuel		0-0	0-0	2-4	0	1	1	4	2	0	0	0	0	9
	Team					- 1	2	3							
	Totals		20-45	8-21	20-30	6	19	25	23	68	14	13	2	4	200
	FG % 1st Half: 9-20 45.0%	2	dhalf: 11-	25 44.05	6 Gar	me: 2	0-45	44.	4%						Deadball
	3FG % 1st Half: 2-6 33.3%		nd half: 6-				3-21		1%					1	lebounds
	ET % for Helf 6-11 54.9%	2.	d bolf 14.	19 73.79	6 Ge	mer 5	0.30	66	7%6						4,1

icials: Randy McCall, John Higgins, Bert Smith hnical fouls: Valparaiso-None. Santa Clara-Nove

Score by periods	1st	2nd	Total		In	Off	2nd	
Valparaiso	39	37	76	Points VALPO	Paint 34	T/O 20	Chance 12	1
Santa Clara	26	42	68	SCU	24	14	6	

203, M.U. 2nd-01:20. 17 Znd-1716, SCUI by 2 to-17:51. U led for 00:20. Game was tied for 04:21.	Score ised - 3 tirries. Lead changed - 1 tirrie.
Game #1	15

Sunday, Dec. 31, 2017 Missouri State 67, Valpo 50

Official Basketball Box Score -- Game Totals -- Final Statistics

Missouri State vs Valparaiso 12-31-17 3:00 p.m. at Valparaiso, Ind. (ARC)

	()														
Mi	ssouri State 67 • 12-3 (2-0 MV)	C)													
			Total	3-Ptr		Re	boun	ds							
пп	Player		FG-FGA	FG-FGA	FT-FTA	Off	Def	Tot	$_{\mathrm{PF}}$	TP	A	то	Blk	Stl	Min
(6	Obediah Church	£	5-7	0-0	0-0	- 1	3	- 4	0	10	1	3	4	1	29
15	Jarrid Rhodes	f	5-9	5-9	0-0	0	- 1	1	4	15	0	0	-1	1	28
24	Alize Johnson	£	3-8	1-4	4-4	2	10	12	2	11	4	2	0	1	26
11	Jarred Dixon	g	5-10	0-1	0-0	- 1	3	- 4	3	10	3	- 1	- 1	0	28
20	Ryan Kreklow	g	1-6	1-4	0-0	3	0	3	2	3	2	- 1	0	2	24
00	Abdul Fofana		0-0	0-0	0-0	- 0	0	0	0	0	0	- 1	0	- 1	4
01	Mustafa Lawrence		0-1	0-1	0-0	- 1	0	- 1	0	0	0	0	0	- 0	1
02	Reggie Scurry		1-6	0-1	7-8	2	4	6	4	9	0	0	0	- 0	15
14	Ronnie Rousseau III		1-9	0-6	0-1	- 1	- 1	2	2	2	3	0	0	- 0	27
21	Ross Owens		0-0	0-0	0-0	- 0	0	0	0	0	0	0	0	0	1
23	J.T. Miller		2-3	1-2	2-2	- 0	2	2	3	7	0	- 1	0	2	17
	Team					- 1	4	5							
	Totals		23-59	8-28	13-15	12	28	40	20	67	13	9	6	8	200
	FG % 1st Half: 13-31 41.9%	-	d half 10.	28 35.79		mer :	13,50	39	oer.						Desdoll
	FG % 1st Half: 4-15 26.7%		nd half: 4-				8.28	28							Rebounds
	FT % 1st Half: 7-8 87.5%	2:	nd half: 6-		6 Gar	me: 1	13-15	86	7%						1
Val	paraiso 50 • 9-6 (0-2 MVC)														
			Total	3-Ptr	i		boun			1				1	
пп	Player			FG-FGA			Def			TP	A	TO	Blk	Stl	Min
23	McMillan, Mileek	f	2-6	1-2	1-2	- 1	2	3	3	6	0	3	0	-0	30
14	Sorolla, Jaume	c	1-2	0-0	1-2	0	- 1	1	1	3	0	- 1	- 1	0	18
02	Walker, Tevonn	g	3-9	2-7	3-5	-1	3	- 4	4	11	0	2	0	2	28
((3	Joseph, Max	g	4-7	2-3	3-3	- 1	4	5	1	13	2	- 1	0	2	31
04	Evelyn, Bakari	g	0-2	0-1	0-1	0	2	2	1	- 0	1	3	- 1	0	19
00	Hazen, Parker		0-0	0-0	0-0	- 0	0	0	0	0	0	0	0	- 0	0+
01	Bradford, Micah		1-6	0-4	0-1	- 0	2	2	2	2	1	0	0	- 0	22

FG % 1st Half: 8-25 32.0% \$FG % 1st Half: 2-12 16.7% FT % 1st Half: 3-5 60.0%

Score by periods	İst	2nd	Total
Missouri State	37	30	67
Valparaiso	21	29	50



Game #13 Wednesday, Dec. 20, 2017 UC Riverside 73, Valpo 60

Official Basketball Box Score — Game Totals — Final Statistics Valparaiso vs UC Riverside 12/20/17 7:00 pm at Riverside, CA (SRC Arena)

			Total	3-Ptr		Ro	boun	ds							
NN.	Player		FG-FGA	FG-FGA	FT-FTA	Off	Def	Tot	PF	TP	A	TO	BIk	Stl	Min
05	Golder, Markus	ſ	1-9	0-4	3-4	2	- 4	6	5	5	0	1	0	3	26
33	Kiser, John	f	0-3	0-0	0-0	2	2	4	3	0	0	2	0	0	15
14	Sorolla, Jaume	c	2-3	0-0	2-2	3	1	4	2	6	1	2	0	- 0	17
03	Joseph, Max	8	5-9	2-6	3-4	- 1	2	3	3	15	3	3	0	3	35
04	Evelyn, Bakari	8	6-17	1-10	0-0	1	1	2	4	13	3	3	0	3	32
00	Hazen, Parker		0-0	0-0	1-2	- 0	0	0	0	1	0	0	0	- 0	3
00	Bradford, Micah		1-11	0-10	1-2	1	3	4	5	3	1	1	- 1	2	26
12	Linssen, Marten		1-1	0-0	2-2	2	1	3	5	4	0	2	0	1	8
21	Smits, Derrik		3-5	0-0	1-1	2	5	7	4	7	2	4	0	- 0	23
23	McMillan, Mileek		2-5	1-2	1-2	- 1	1	2	0	6	0	0	0	1	15
	Team					3	1	4							
	Totals		21-63	4-32	14-19	18	21	39	31	60	10	18	1	13	200
	FG % 1st Half: 6-28 21.49						21-63		3.3%						Deadbal
	3FG % 1st Half: 1-16 6.39		nd half: 3	-16 18.	8% Gs	enec	4-32		2.5%						Rebound

				Total	3-Ptr		Ro	bound	ds							
NA.	Player			FG-FGA	FG-FGA	FT-FTA	Off	Def	Tot	PF	TP	A	TO	Bk	Stl	Min
14	Rosser, Brandon		f	1-3	0-1	3-3	2	0	2	2	5	- 1	- 1	2	-0	29
21	Larsson, Alex		f	1-5	0-0	3-4	0	1	1	3	5	0	4	0	- 1	14
32	Dijkstra, Menno		с	2-2	0-0	2-2	1	3	4	- 1	6	1	2	0	- 1	27
13	Murray, Chance		g	5-12	2-4	4-5	2	3	5	0	16	3	1	0	3	39
15	Martin, Dikymbe		g	7-12	2-4	14-16	- 0	6	6	3	30	4	4	0	- 4	40
10	Sylvester, DJ			2-7	0-3	3-8	- 1	1	2	4	7	0	2	0	- 1	22
12	Diallo, Idy			0-1	0-0	2-2	1	3	4	4	2	0	3	- 1	- 1	16
25	Jackson, James			1-2	0-0	0-2	- 1	3	4	0	2	0	2	0	0	13
	Team						- 0	3	3							
	Totals			19-44	4-12	31-42	8	23	31	17	73	9	19	3	11	200
	FG % 1st Half: 13-25	52.0%	2	nd half: 6	-19 31.	6% Gs	inc	19-44		43.2%						Deadbal
	3FG % 1st Half: 3-7	42.9%					inc	4-12		33.3%						Rebound
	FT % 1st Half: 8-14	57.1%	- 2	ad half 21	3-28 82	1% Gs	ener.	31-42		73.8%						7,2

Score by periods	İst	2nd	Total
Valparaiso	19	41	60
UC Riverside	37	36	73

Points	In Paint	Off T/O	2nd Chance	Fast Break	Bench
VALPO	28	23	12	6	21
UCR	28	19	8	6	11

Game #16 Wednesday, Jan. 3, 2018 Bradley 80, Valpo 71

Official Basketball Box Score — Game Totals — Final Statistics Valparaiso vs Bradley 01-03-18 7:02 p.m. at Peoria, III. (Carver Arena)

Valnaraiso 71 • 9-7. 0-3 MVC

			Total	3-Ptr		Re	boun	ds							
nn	Player		FG-FGA	FG-FGA	FT-FTA	Off	Def	Tot	PF	TP	A	TO	Blk	Stl	Min
23	McMillan, Mileek	f	0-3	0-1	0-0	- 0	4	4	4	0	- 0	2	0	0	14
14	Sorolla, Jaume	с	0-2	0-0	3-4	2	0	2	2	3	0	0	0	1	12
02	Walker, Tevonn	8	6-16	3-8	10-10	- 1	6	7	3	25	2	2	0	2	37
03	Joseph, Max	8	2-7	0-0	0-1	- 1	4	5	4	4	1	1	0	1	26
64	Evelyn, Bakari	8	3-6	2-4	1-2	- 0	1	- 1	2	9	0	1	0	0	30
00	Hazen, Parker		0-0	0-0	0-0	- 0	0	0	2	0	0	0	0	0	5
00	Bradford, Micah		2-11	2-6	2-4	- 1	1	2	4	8	3	1	0	2	28
05	Golder, Markus		4-9	1-3	2-2	1	2	3	5	11	3	3	1	1	19
12	Linssen, Marten		1-2	0-0	1-2	- 1	0	- 1	0	3	0	0	1	0	15
21	Smits, Derrik		2-5	0-0	4-6	- 1	1	2	4	8	0	1	0	0	14
	Team					2	1	3							
Т	Totals		20-61	8-22	23-31	10	20	30	30	71	9	11	2	7	200
	FG % 1st Half: 11-30 36.7% FG % 1st Half: 6-14 42.9% FT % 1st Half: 5-8 62.5%	21	nd half: 9-3 nd half: 2- nd half: 18-	8 25.09	i Ga	ne:	0-61 3-22 3-31		8% 4% 2%						Deadball Iebounds 4

			Total	3-Ptr		Re	boun	ds							
22	Player		FG-FGA	FG-FGA	FT-FTA	Off	Def	Tot	PF	TP	A	ТО	Blk	Stl	Min
00	Thomas, Donte	f	6-9	0-1	7-8	3	9	12	4	19	1	2	2	0	29
12	Bar, Koch	с	4-6	0-0	6-6	- 0	7	7	3	14	0	2	2	1	22
05	Brown, Darrell	g	4-12	1-5	3-4	- 0	2	2	4	12	7	3	0	- 1	34
23	Lautier-Ogunleye, D.	g	2-3	0-1	2-6	2	12	14	4	6	5	3	0	1	37
35	Hodgson, Jayden	g	0-2	0-1	2-3	2	- 1	3	3	2	1	4	0	0	24
10	Childs, Elijah		4-9	0-1	0-0	2	1	3	2	8	1	0	2	1	20
13	van Bree, Luuk		2-3	1-2	0-0	- 0	1	- 1	0	5	0	0	0	0	9
21	Stipanovich, Ryan		0-0	0-0	0-0	- 0	0	0	1	0	0	1	0	0	4
25	Kennell, Nate		3-5	2-3	6-9	- 1	- 1	2	4	14	1	3	0	0	21
	Team					- 0	1	- 1							
Т	Totals		25-49	4-14	26-36	10	35	45	25	80	16	18	6	4	200
	FG % 1st Half: 13-27 48.1%		nd half: 12-				5.49		.0%						Deadball
	3FG % 1st Half: 3-8 37.5%		nd half: 1-				1-14		.6%						Rebounds
	FT % 1st Half: 4-9 44.4%	21	nd half: 22-	27 81.59	6 Ga	me: 2	6-36	72	2%						+

Officials: Tom Eades, Tom O'Neill, Rick Crawford Technical fouls: Valpaniso-None. Bradley-None. Attendance: 5294 VALPO # 05 fouls our at 1:56

Score by periods	1st	2nd	Total
Valparaiso	33	38	71
Beadley	33	47	80





Men's Basketball Game Notes

Contact: AARON LEAVITT Aaron.Leavitt@valpo.edu

Office: 219.464.6953 Cell: 219.476.6680 www.valpoathletics.com Valpo Sports Media Relations Athletics-Recreation Center 1009 Union Street Valparaiso IN 46383

Game #17 Saturday, Jan. 6, 2018 Valpo 83, Southern Illinois 72

Official Basketball Box Score – Game Totals – Final Statistics Southern Illinois vs Valparaiso 01-06-18 3:00 p.m. at Valparaiso, Ind. (ARC)

Southern Illinois 72 • 10-7 (2-2 MVC)

			Total	3-Ptr		Re	boun	ds							
**	Player		FG-FGA	FG-FGA	FT-FTA	Off	Def	Tot	PF	TP	A	TO	Blk	Stl	Min
33	Pippen,Kavion	c	7-15	0-0	0-0	- 1	- 0	- 1	5	14	2	1	0	0	22
03	Bartley, Marcus		2-5	1-3	2-2	- 0	2	2	4	7	6	2	1	2	25
10	Cook, Aaron		1-5	1-3	0-0	1	0	1	2	3	2	4	0	2	23
13	Lloyd,Sean		1-3	1-1	1-2	- 1	2	3	1	4	3	1	2	2	34
22	Fletcher, Armon	5	11-19	2-5	8-11	5	9	14	2	32	4	2	0	1	37
11	Smithpeters, Tyler		4-7	2-4	0-1	1	3	4	3	10	- 1	1	0	3	31
15	Weiher, Austin		0-3	0-0	0-0	- 0	2	2	2	0	- 0	1	0	0	8
24	Stradnieks,Rudy		0-3	0-2	2-2	- 0	1	- 1	3	2	2	1	0	0	11
25	Gooch,Brendon		0-1	0-1	0-0	- 0	2	2	0	0	- 1	0	1	0	9
	Team					2	1	3							
Т	Totals		26-61	7-19	13-18	11	22	33	22	72	21	13	4	10	200
	FG % 1st Half: 10-28		nd half: 16-				26-61		6%						Deadhal
	3FG % 1st Half: 3-11		nd half: 4			mc:	7-19	36	8%						Rebound 0

Valparaiso 83 • 10-7 (1-3 MVC)

			Total	3-Ptr		Re	boun	ds							
nn	Player		FG-FGA	FG-FGA	FT-FTA	Off	Def	Tot	PF	TP	A	TO	Blk	Stl	Min
23	McMillan, Mileek	f	0-2	0-0	0-0	- 0	1	- 1	2	0	- 1	- 0	0	0	12
21	Smits, Derrik	c	4-7	0-0	3-6	2	3	5	1	11	- 1	2	2	1	26
02	Walker, Tevonn	E	1-10	1-4	0-0	1	7	8	4	3	2	2	0	2	27
03	Joseph, Max	E	6-9	3-5	2-3	- 0	7	7	1	17	4	5	0	1	35
04	Evelyn, Bakari	E	5-7	4-5	0-0	- 0	1	- 1	2	14	4	3	0	1	30
00	Hazen, Parker		0-0	0-0	0-0	- 0	0	0	0	0	- 0	0	0	0	0+
01	Bradford, Micah		2-8	2-4	2-3	1	- 4	5	3	8	6	1	0	0	23
05	Golder, Markus		4-5	0-0	5-5	1	3	4	2	13	4	2	1	2	32
12	Linssen, Marten		0-1	0-0	0-0	- 0	0	0	1	0	- 0	0	0	0	3
14	Sorolla, Jaume		5-6	0-0	7-8	3	2	5	2	17	-0	1	0	0	12
	Team					2	1	3							
	Totals		27-55	10-18	19-25	10	29	39	18	83	22	16	3	7	200
	FG % 1st Half: 13-29 44.8% FG % 1st Half: 6-11 54.5%	21	nd half: 14- nd half: 4-	7 57.19	6 Ga	me:	7-55 0-18	55	1% 6%						Deadball Rebounds
	ET % 1er Helf: 11,15 73.3%	24	of half 8.1	10 80.05	6 Go	mer i	9.25	76	0%						2

Game #20 Wednesday, Jan. 17, 2018

Missouri State 64, Valpo 57

Official Basketball Box Score -- Game Totals -- Final Statistics Valparaiso vs Missouri State 01/17/18 7:02 p.m. at JQH Arena, Springfield, Mo.

Valparaiso 57 • 11-9 (2-5 MVC)

			Total	3-Ptr		Re	boun	ds							
==	Player		FG-FGA	FG-FGA	FT-FTA	Off	Def	Tot	PF	TP	Α	TO	Blk	Stl	Min
23	McMillan, Mileek	- (1-2	1-2	0-0	0	0	0	1	3	- 1	2	- 0	0	12
21	Smits, Derrik	c	4-9	0-0	0-0	2	1	3	3	8	0	0	1	0	20
02	Walker, Tevonn	8	4-15	0-6	2-3	3	2	5	2	10	- 1	3	0	1	31
03	Joseph, Max	8	2-7	1-4	4-6	-1	6	7	3	9	0	0	1	3	30
04	Evelyn, Bakari	8	4-10	1-4	0-1	1	4	5	2	9	2	1	0	3	35
01	Bradford, Micah		2-5	1-3	0-0	- 0	3	3	3	5	3	3	1	0	25
05	Golder, Markus		5-11	0-2	2-3	3	2	5	1	12	- 1	1	0	3	28
14	Sorolla, Jaume		0-3	0-0	1-2	-1	3	4	4	1	0	1	1	0	19
	Team					2	3	5							
	Totals		22-62	4-21	9-15	13	24	37	19	57	8	11	4	10	200
	FG % 1st Half: 13-31 41.9%	24	nd half: 9-			me: 2	22-62		.5%						Deadhall
	3FG % 1st Half: 2-10 20.0%		nd half: 2-				4-21		.0%					1	Rebounds
	FT% 1er Half 3.5 (0.0%)	24	albalf 6.	10 60.05	6 Go	mer 1	9.15	60	0%						2

Missouri State 64 • 15-5 (5-2 MVC)

			Total	3-Ptr		Re	boun	ds							
**	Player		FG-FGA	FG-FGA	FT-FTA	Off	Def	Tot	PF	TP	Α	ТО	Blk	Stl	Min
05	Obediah Church	- (4-7	0-0	0-0	3	3	6	2	8	1	2	2	1	19
15	Jarrid Rhodes	- (2-6	1-4	0-0	3	3	6	2	5	3	1	0	1	32
24	Alize Johnson	- 1	9-14	3-6	3-6	5	12	17	2	24	2	3	1	1	32
11	Jarred Dixon	8	3-8	0-1	6-7	0	3	3	3	12	0	2	1	2	35
14	Ronnie Rousseau III	8	2-6	0-3	0-1	0	- 1	1	- 0	4	0	2	0	0	25
02	Reggie Scurry		3-9	0-1	1-3	0	5	5	1	7	1	0	0	0	19
20	Ryan Kreklow		1-5	1-5	0-0	0	3	3	4	3	- 1	1	0	0	25
21	Ross Owens		0-0	0-0	0-0	0	0	0	1	0	0	1	0	0	3
23	J.T. Miller		0-1	0-1	1-2	0	- 1	1	- 0	- 1	- 1	3	0	1	10
	Team					1	0	1							
	Totals		24-56	5-21	11-19	12	31	43	15	64	9	15	4	6	200
	FG % 1st Half: 12-29 41.4%		nd half: 12				4-56		.9%						Deadhal
	3FG % 1st Half: 1-12 8.3%		nd half: 4				5-21		.8%						Rebound
	FT % 1st Half: 1-4 25.0%	24	nd half: 10-	15 66.75	6 Ga	me: 1	1-19	57	.9%						4

Score by periods	1st	2nd	Total
Valparaiso	31	26	57
Missouri State	26	38	64



Game #18 Wednesday, Jan. 10, 2018 Valpo 77, Drake 60

Official Basketball Box Score - Game Totals -- Final Statistics Drake vs Valparaiso 01-10-18 7:00 p.m. at Valparaiso, Ind. (ARC)

Dra	nke 60 • 10-8 (4-1 MVC)														
			Total	3-Ptr		Re	boun	ds							
пπ	Player		FG-FGA	FG-FGA	FT-FTA	Off	Def	Tot	PF	TP	A	TO	Blk	Stl	Min
35	McGlynn, Nick	£	4-9	0-2	3-4	- 0	1	1	- 4	11	3	2	1	1	17
00	Rivers, C.J.	g	2-4	0-0	1-2	- 1	2	3	0	5	- 4	2	0	2	26
04	McMurray, De'Antae	g	3-10	1-5	1-1	- 0	2	2	1	8	2	4	0	1	30
12	Timmer, Reed	g	3-7	1-4	0-0	- 0	2	2	1	7	1	2	0	2	28
23	Arogundade, Ore	g	1-4	1-3	0-1	- 0	2	2	2	3	2	- 1	0	- 1	25
01	Jones, Samm		0-0	0-0	0-0	- 0	0	0	- 0	0	0	0	0	0	1
((2	Gibbs, Jalen		1-1	0-0	0-0	- 0	- 0	- 0	- 0	2	- 0	- 0	0	- 1	7
03	Woodward, Graham		5-10	2-3	3-3	- 0	3	3	1	15	2	1	0	0	28
14	Thomas, Noah		2-2	1-1	0-0	- 0	- 0	- 0	- 0	5	2	3	0	- 0	15
22	Schlatter, Casey		0-1	0-1	0-0	- 0	3	3	1	0	2	1	0	0	9
32	Kuenstling, Kory		2-3	0-0	0-0	- 1	1	2	1	- 4	2	- 0	1	0	14
	Team					2	1	3							
	Totals	Т	23-51	6-19	8-11	4	17	21	11	60	20	16	2	8	200
3	FG % 1st Half: 13-25 52.0% FG % 1st Half: 4-9 44.4% FT % 1st Half: 5-5 100.0%	24	nd half: 10- nd half: 2- nd half: 3-	10 20.05	i Ga	mc:	23-51 6-19 8-11	31	.1% .6% .7%						Deadball Rebounds 2,1

Valparaiso 77 • 11-7 (2-3 MVC)

			Total	3-Ptr		Re	boun	ds							
σσ	Player		FG-FGA	FG-FGA	FT-FTA	Off	Def	Tot	PF	TP	A	то	Blk	Stl	Min
23	McMillan, Mileek	f	1-3	1-3	0-0	- 0	- 1	1	1	3	- 0	- 0	- 0	3	15
21	Smits, Derrik	c	4-7	0-0	2-2	- 1	3	- 4	3	10	2	4	0	0	22
((2	Walker, Tevonn	g	10-16	5-8	1-1	2	4	6	1	26	3	5	0	2	35
03	Joseph, Max	g	6-7	3-3	1-2	- 0	4	- 4	3	16	8	1	0	- 1	36
04	Evelyn, Bakari	g	3-5	3-5	0-0	- 0	4	- 4	3	9	3	2	1	1	34
00	Hazen, Parker		0-0	0-0	0-0	- 0	0	0	0	0	- 0	1	0	0	1
01	Bradford, Micah		1-6	0-4	0-0	- 0	2	2	- 0	2	7	2	0	2	21
(6	Golder, Markus		1-3	0-1	0-0	- 0	4	- 4	3	2	1	1	0	0	18
12	Linssen, Marten		0-0	0-0	0-0	- 0	- 1	1	- 0	0	- 0	0	0	- 0	1
14	Sorolla, Jaume		3-5	0-0	3-4	- 1	1	2	1	9	1	0	1	- 1	17
_	Team					- 1	- 1	2				- 1			
	Totals		29-52	12-24	7-9	5	25	30	15	77	25	17	2	10	200
	FG % 1st Half: 18-28 64.3% 3FG % 1st Half: 8-15 53.3% FT % 1st Half: 2-3 66.7%	21	nd half: 11- nd half: 4- nd half: 5-	9 44.45	i Ga	nc 1	9-52 2-24 7-9	50	.8% .0%						Dendbal Rebound 2

Officials: Joe DeRosa, Antinio Petty, Rick Randall Technical fouls: Drake-None, Valvaraiso-None.

Score by periods	1st	2nd	Total		In	Off	2nd	
Drake	35	25	60	Points DU	Paint 24	T/O 15	Chance	
Valroraiso	46	31	77	VALPO	28	10	6	

Game #21 Sunday, Jan. 21, 2018 Loyola 70, Valpo 54

Official Basketball Box Score - Game Totals - Final Statistics Loyola Chicago vs Valparaiso 01-21-18 3:00 p.m. at Valparaiso, Ind. (ARC)

Loyola Chicago 70 • 16-4 (6-2 MVC) Total 3-Ptr

10tal 3-Ptr Repounds															
пп	Player		FG-FGA	FG-FGA	FT-FTA	Off	Def	Tot	PF	TP	Α	TO	Blk	Stl	Min
00	Ingram, Donte	f	5-9	1-3	0-1	1	6	- 7	-0	11	2	2	0	- 0	28
25	Krutwig, Cameron	с	5-9	0-0	0-0	2	5	7	2	10	0	- 1	0	0	19
05	Townes, Marques	g	3-6	0-1	2-2	0	4	4	1	8	2	- 1	1	1	31
13	Custer, Clayton	g	6-12	3-3	3-4	- 1	- 1	2	2	18	5	0	0	4	31
14	Richardson, Ben	g	2-3	0-0	4-5	0	1	1	2	8	2	2	0	2	35
01	Williamson, Lucas		1-3	1-3	0-0	0	4	4	3	3	1	0	0	0	16
04	Skokna, Bruno		0-1	0-0	0-0	0	0	0	1	0	1	0	0	0	6
23	Satterwhite, Cameron		0-1	0-1	0-0	0	- 1	1	0	0	2	- 1	0	0	15
24	Jackson, Aundre		5-11	1-3	1-2	2	2	- 4	4	12	1	- 1	0	1	19
	Team					3	- 1	4							
	Totals		27-55	6-14	10-14	9	25	34	15	70	16	8	- 1	8	200
	FG % 1st Half: 11-28 39.3%		nd half: 16-				27-55		1%						Deadbal
3	FG % 1st Half: 2-7 28.6%	20	nd half: 4	7 57.19	i Ga	me:	6-14	42	.9%					- 1	lebound

Valparaiso 54 • 11-10 (2-6 MVC)

пп	Player		FG-FGA	FG-FGA	FT-FTA	Off	Def	Tot	PF	TP	A	TO	Blk	Stl	Min
23	McMillan, Mileek	ſ	1-1	0-0	0-0	-0	0	0	1	2	1	- 1	0	-0	- 8
21	Smits, Derrik	c	4-6	()-()	6-8	2	4	6	2	14	1	2	2	- 1	31
02	Walker, Tevonn	8	6-15	2-6	0-1	- 1	3	4	4	14	- 1	2	0	- 0	37
03	Joseph, Max	8	1-4	0-1	0-0	-1	0	1	2	2	0	- 1	0	0	26
04	Evelyn, Bakari	g	8-14	1-4	2-4	0	0	0	2	19	2	- 1	0	3	35
01	Bradford, Micah		1-4	0-2	1-1	0	-1	1	3	3	1	3	0	0	18
05	Golder, Markus		0-1	0-0	0-0	-0	4	4	1	0	0	2	2	- 0	21
14	Sorolla, Jaume		0-1	()-()	0-0	-1	- 1	2	0	0	0	0	0	0	6
33	Kiser, John		0-1	0-1	0-0	0	6	6	1	0	0	- 1	0	0	18
	Team					1	2	3							
	Totals		21-47	3-14	9-14	6	21	27	16	54	6	13	4	4	200
	FG % 1st Half: 9-25 36.0% 3FG % 1st Half: 1-8 12.5%		nd half: 12- nd half: 2-				1-47	44.							Deadball Rebounds
	ETTRY to ELAS A A SOCION	2	J 1.16 E	10 E0.00	. c.	(114	-	20/						0.1

Score by periods	1st	2nd	Total
Loyola Chicago	27	43	70
Valparaiso	23	31	54



Game #19 Saturday, Jan. 13, 2018 **UNI 81, Valpo 76**

Official Basketball Box Score – Game Totals – Final Statistics Valparaiso vs UNI 01/13/187:10 p.m. at Cedar Falls, Iowa (McLeod Center)

Valparaiso 76 • 11-8, 2-4 MVC

			Total	3-Ptr		Re	boun	ds							
22	Player		FG-FGA	FG-FGA	FT-FTA	Off	Def	Tot	PF	TP	A	TO	Blk	Stl	Min
02	Walker, Tevonn		2-8	0-2	2-4	- 0	3	3	4	6	2	2	0	5	30
03	Joseph, Max	*	3-7	0-2	4-4	2	3	5	5	10	0	2	0	2	32
04	Evelyn, Bakari		7-15	4-9	1-1	- 1	- 1	2	3	19	1	2	0	4	38
21	Smits, Derrik		1-4	0-0	0-0	- 1	2	3	3	2	1	1	0	0	12
23	McMillan, Mileek		1-4	0-2	0-0	- 0	1	- 1	2	2	0	2	0	0	9
00	Bradford, Micah		4-12	0-3	0-5	- 0	1	- 1	2	8	9	1	0	1	28
05	Golder, Markus		7-11	3-5	1-1	2	4	6	4	18	1	0	1	- 1	28
12	Linssen, Marten		1-1	0-0	0-0	- 1	1	2	0	2	0	0	1	0	8
14	Sorolla, Jaume		4-4	0-0	1-1	- 0	3	3	4	9	0	0	1	0	15
	Team					- 1	0	- 1							
	Totals		30-66	7-23	9-16	8	19	27	27	76	14	10	3	13	200
	FG % 1st Half: 7-26	26.9% 2	nd half: 23-	40 57.55	i Ga		0-66	45	.5%						Deadbal
			nd half: 5-1				7-23		14%					1	Rebound
	FT % 1et Helf 5.8	62.5% 24	ad half 4.	8 50.05	6 Go	mer i	9.16	56	3%						- 3

UI	NI 81 • 9-9, 1-5 MVC														
			Total	3-Ptr		Rel	boun	ds							
22	Player		FG-FGA	FG-FGA	FT-FTA	Off	Def	Tot	PF	TP	A	TO	Blk	Stl	Min
02	Carlson, Klint	*	3-10	1-3	4-6	-0	4	4	- 1	11	3	3	0	0	36
64	Pickford, Tywhon	*	6-6	4-4	7-8	1	8	9	2	23	2	5	0	1	35
13	McCloud, Juwan	*	2-4	0-1	1-2	1	2	3	4	5	- 4	2	0	2	28
24	Brown, Isaiah	*	2-8	0-1	3-4	2	5	7	- 1	7	- 1	2	0	0	32
50	Phyfe, Austin	*	6-7	0-0	8-8	4	4	8	4	20	0	3	0	0	23
21	Rhodes, Hunter		0-1	0-1	0-0	0	0	0	-1	0	0	0	0	0	5
25	Koch, Bennett		1-5	0-0	0-0	-0	1	- 1	0	2	0	0	0	0	9
30	Haldeman, Spencer		2-3	1-2	0-0	0	2	2	2	5	2	2	0	0	12
33	Lohaus, Wyatt		0-2	0-1	8-10	-0	4	4	3	8	0	0	0	0	20
	Team					0	2	2							
	Totals		22-46	6-13	31-38	- 8	32	40	18	81	12	17	0	3	200
	PG % 1st Half: 9-26 34.6% 3FG % 1st Half: 3-8 37.9%		d half: 13-				2-46		8%						Deadbal Rebound
	3FG % 1st Half: 3-8 37.5% ETF % 1et Half: 11.12 01.7%		id half: 3-				5-13		2%						accound 4

Score by periods	1st	2nd	Total		In	Off
Valoresiso	21	55	76	Points	Paint	T/O
	32			VALPO	42	24
UNI	32	49	81	UNI	28	8

Game #22 Wednesday, Jan. 24, 2018 Evansville 75, Valpo 65

Official Basketball Box Score -- Game Totals -- Final Statistics Evansville vs Valparaiso 01-24-18 7:00 p.m. at Valparaiso, Ind. (ARC)

Evansville 75 • 13-9 (3-6 MVC)

		Tota	l 3-Ptr		Re	boun	ds							
22	Player	FG-F0	GA FG-FGA	FT-FTA	Off	Def	Tot	PF	TP	A	TO	Blk	Stl	Min
14	Chatkevicius, Dainiu	f 1-4	0-0	0-0	2	5	- 7	4	2	0	1	0	1	22
50	Simmons, Blake	f 4-8	0-1	0-0	2	3	5	0	8	2	1	0	0	38
00	Taylor, Ryan	g 8-19	1-2	5-6	- 0	5	5	4	22	2	1	0	2	30
12	Smith, Dru	g 5-10	1-1	12-13	2	4	6	2	23	4	3	2	2	40-
33	Riley, K.J.	g 2-8	0-1	6-6	1	2	3	4	10	0	1	0	2	22
10	Kuhlman, Evan	0-1	0-0	0-0	- 0	0	0	-1	0	0	1	0	0	8
15	Traore, Dalen	0-1	0-0	0-0	- 0	3	3	5	0	0	1	0	0	10
30	Frederking, Noah	2-2	0-0	2-2	- 1	2	3	0	6	0	1	0	1	20
35	Hall, John	0-3	0-0	4-4	- 0	5	5	3	4	0	1	0	0	10
	Team				3	2	5				2			
	Totals	22-5	6 2-5	29-31	11	31	42	23	75	8	13	2	8	200
	FG % 1st Half: 13-27 48.1% FG % 1st Half: 1-1 100.0% FT % 1st Half: 11-11 100.0%	2nd half: 2nd half: 2nd half:	9-29 31.05 1-4 25.05 18-20 90.05	6 Ga	me:	2-56 2-5 9-31	39 40 93	0%						Deadball lebounds

Valparaiso 65 • 11-11 (2-7 MVC)

==	Player		FG-FGA	FG-FGA	FT-FTA	Off	Def	Tot	PF	TP	A	TO	Blk	Stl	Min
23	McMillan, Mileek	ſ	4-5	4-5	0-0	- 0	2	2	- 1	12	0	0	0	0	12
21	Smits, Derrik	c	4-5	0-0	1-3	- 0	2	2	2	9	1	5	2	0	21
02	Walker, Tevonn		3-12	2-7	6-7	2	4	6	5	14	2	3	1	2	36
03	Joseph, Max	8	2-5	2-3	1-3	2	4	6	5	7	2	1	0	1	25
04	Evelyn, Bakari	8	6-17	3-7	2-3	0	4	4	3	17	4	3	0	2	30
00	Bradford, Micah		0-2	0-1	0-3	- 0	1	- 1	4	0	1	1	0	0	- 11
05	Golder, Markus		2-9	0-3	0-0	- 1	5	6	3	4	2	2	1	0	21
12	Linssen, Marten		0-0	0-0	0-0	0	0	0	2	0	0	0	0	0	- 1
14	Sorolla, Jaume		0-1	0-0	2-2	3	0	3	- 1	2	0	1	3	0	17
33	Kiser, John		0-1	0-1	0-0	0	2	2	-1	0	1	0	0	0	26
	Team					2	0	2							
	Totals		21-57	11-27	12-21	10	24	34	27	65	13	16	7	5	200
	FG % 1st Half: 9-26		nd half: 12				1-57		8%						Deadball
	3FG % 1st Half: 5-11		nd half: 6-				1-27		.7%					1	Rebounds
	FT % 1st Half: 7-12	58.3% 2	nd half: 5	9 55.65	6 Ga	me: 1	2-21	57	1%						4

Score by periods	İst	2nd	Total
Evansville	38	37	75
Valparaiso	30	35	65



2017-2018 Valparaiso Men's Basketball Valparaiso Combined Team Statistics (as of Jan 24, 2018) All games

RECORD:	OVERALL	HOME	AWAY	NEUTRAL
ALL GAMES	11-11	7-3	2-8	2-0
CONFERENCE	2-7	2-3	0-4	0-0
NON-CONFERENCE	9-4	5-0	2-4	2-0

					Total		3-Poir	nt	F-Thro	W		Rebou	ınds									
##	Player	gp-gs	min	avg	fg-fga	fg%	3fg-fga	3fg%	ft-fta	ft%	off	def	tot	avg	pf	dq	a	to	blk	stl	pts	avg
02	Walker, Tevonn	18-18	522	29.0	90-231	.390	30-98	.306	66-85	.776	23	68	91	5.1	42	1	28	35	1	37	276	15.3
10	x-Burton, Joe	10-10	251	25.1	39-81	.481	17-45	.378	20-26	.769	8	26	34	3.4	14	0	8	16	6	1	115	11.5
04	Evelyn, Bakari	22-22	647	29.4	86-187	.460	36-91	.396	42-55	.764	6	56	62	2.8	45	0	64	57	3	31	250	11.4
05	Golder, Markus	22-5	471	21.4	63-145	.434	16-45	.356	38-46	.826	21	71	92	4.2	53	3	28	32	14	21	180	8.2
03	Joseph, Max	22-11	571	26.0	60-122	.492	13-37	.351	38-62	.613	22	79	101	4.6	51	2	44	33	1	31	171	7.8
21	Smits, Derrik	22-8	387	17.6	62-102	.608	0-0	.000	39-61	.639	32	51	83	3.8	55	1	20	48	12	5	163	7.4
01	Bradford, Micah	22-0	372	16.9	40-128	.313	20-79	.253	17-41	.415	3	34	37	1.7	48	1	50	25	2	13	117	5.3
14	Sorolla, Jaume	20-14	313	15.7	39-73	.534	0-1	.000	26-33	.788	34	34	68	3.4	40	0	5	15	16	6	104	5.2
23	McMillan, Mileek	22-8	255	11.6	28-66	.424	12-29	.414	9-13	.692	7	29	36	1.6	48	2	9	27	4	5	77	3.5
33	Kiser, John	16-3	281	17.6	14-31	.452	5-13	.385	18-26	.692	16	42	58	3.6	24	0	14	9	2	8	51	3.2
12	Linssen, Marten	19-0	160	8.4	13-29	.448	0-0	.000	17-31	.548	15	28	43	2.3	35	2	6	15	7	12	43	2.3
00	Hazen, Parker	18-11	170	9.4	6-20	.300	0-6	.000	8-14	.571	8	16	24	1.3	21	0	4	17	1	1	20	1.1
	Team										28	43	71					6				
	Total	22	4400		540-1215	.444	149-444	.336	338-493	.686	223	577	800	36.4	476	12	280	335	69	171	1567	71.2
	Opponents	22	4400		494-1208	.409	141-445	.317	369-514	.718	215	531	746	33.9	439	10	289	329	61	137	1498	68.1

x-Inactive player

TEAM STATISTICS	VALPO	OPP
SCORING	1567	1498
Points per game	71.2	68.1
Scoring margin	+3.1	-
FIELDGOALS-ATT	540-1215	494-1208
Field goal pct	.444	.409
3 POINT FG-ATT	149-444	141-445
3-point FG pct	.336	.317
3-pt FG made per game	6.8	6.4
FREE THROWS-ATT	338-493	369-514
Free throw pct	.686	.718
F-Throws made per game	15.4	16.8
REBOUNDS	800	746
Rebounds per game	36.4	33.9
Rebounding margin	+2.5	-
ASSISTS	280	289
Assists per game	12.7	13.1
TURNOVERS	335	329
Turnovers per game	15.2	15.0
Turnover margin	-0.3	-
Assist/turnover ratio	0.8	0.9
STEALS	171	137
Steals per game	7.8	6.2
BLOCKS	69	61
Blocks per game	3.1	2.8
ATTENDANCE	27461	46830
Home games-Avg/Game	10-2746	10-4580
Neutral site-Avg/Game	-	2-516

Score by Periods	1st	2nd	Totals
Valparaiso	705	862	1567
Opponents	675	823	1498

	Date	Opponent		Score	Att.
	11-10-17	NORTH PARK	W	88-46	2682
	11-13-17	TRINITYCHRISTIAN	W	83-46	2545
	11/15/17	at SIUE	W	94-69	1353
ļ	11-19-17	SELOUISIANA	W	83-50	2651
ļ	11-21-17	SAMFORD	W	88-67	2259
ļ	11/24/17	vs Kent State	W	77-67	485
ļ	11/25/17	vs UNCW	W	79-70	547
	11-28-17	UTAHSTATE	W	72-65	2949
	12/07/17	at #21/21 Purdue	L	50-80	14232
	12/9/17	at Ball State	L	70-71	5009
	12/14/17	at Northwestern	L	50-84	5299
	12/18/17	at Santa Clara	W	76-68	1305
	12/20/17	at UC Riverside	L	60-73	454
*	12-28-17	at Indiana State	L	64-73	3269
*	12-31-17	MISSOURISTATE	L	50-67	2440
*	01-03-18	at Bradley	L	71-80	5294
*	01-06-18	SOUTHERNILLINOIS	W	83-72	2966
*	01-10-18	DRAKE	W	77-60	2710
*	01/13/18	at UNI	L	76-81	4707
*	01/17/18	at Missouri State	L	57-64	4876
*	01-21-18	LOYOLACHICAGO	L	54-70	4040
*	01-24-18	EVANSVILLE	L	65-75	2219

^{! =} Savannah Invitational (Campus sites/Savannah, Ga.)
* = Conference game

2017-2018 Valparaiso Men's Basketball Valparaiso Combined Team Statistics (as of Jan 24, 2018) Conference games only

RECORD:	OVERALL	HOME	AWAY	NEUTRAL
ALL GAMES	2-7	2-3	0-4	0-0
CONFERENCE	2-7	2-3	0-4	0-0
NON-CONFERENCE	0-0	0-0	0-0	0-0

					Total		3-Poi	nt	F-Thro	W		Rebou	nds									
##	Player	gp-gs	min	avg	fg-fga	fg%	3fg-fga	3fg%	ft-fta	ft%	off	def	tot	avg	pf	dq	a	to	blk	stl	pts	avg
02	Walker, Tevonn	9-9	286	31.8	41-118	.347	17-58	.293	29-39	.744	12	36	48	5.3	30	1	14	23	1	17	128	14.2
04	Evelyn, Bakari	9-9	288	32.0	43-84	.512	23-45	.511	6-12	.500	2	18	20	2.2	20	0	18	20	2	14	115	12.8
03	Joseph, Max	9-8	273	30.3	30-59	.508	11-21	.524	20-29	.690	10	37	47	5.2	28	2	18	15	1	13	91	10.1
21	Smits, Derrik	9-6	172	19.1	26-50	.520	0-0	.000	20-31	.645	10	18	28	3.1	23	0	7	19	7	2	72	8.0
05	Golder, Markus	9-1	200	22.2	24-57	.421	4-18	.222	10-11	.909	8	27	35	3.9	22	1	12	16	6	10	62	6.9
14	Sorolla, Jaume	9-3	128	14.2	14-25	.560	0-0	.000	18-23	.783	13	11	24	2.7	17	0	1	5	7	3	46	5.1
01	Bradford, Micah	9-0	194	21.6	14-58	.241	6-31	.194	5-17	.294	2	17	19	2.1	22	0	32	14	1	5	39	4.3
23	McMillan, Mileek	9-8	123	13.7	12-30	.400	7-17	.412	1-2	.500	1	12	13	1.4	17	0	4	10	0	3	32	3.6
12	Linssen, Marten	7-0	58	8.3	4-9	.444	0-0	.000	2-4	.500	4	7	11	1.6	8	0	2	5	2	2	10	1.4
33	Kiser, John	3-0	63	21.0	1-3	.333	0-2	.000	0-0	.000	0	8	8	2.7	3	0	2	1	0	1	2	0.7
00	Hazen, Parker	5-1	15	3.0	0-1	.000	0-1	.000	0-0	.000	0	0	0	0.0	3	0	0	2	0	0	0	0.0
	Team										13	14	27					2				
	Total	9	1800		209-494	.423	68-193	.352	111-168	.661	75	205	280	31.1	193	4	110	132	27	70	597	66.3
	Opponents	9	1800		214-475	.451	54-151	.358	160-211	.758	83	244	327	36.3	168	2	125	129	26	67	642	71.3

x-Inactive player

TEAM STATISTICS	VALPO	OPP
SCORING	597	642
Points per game	66.3	71.3
Scoring margin	-5.0	-
FIELDGOALS-ATT	209-494	214-475
Field goal pct	.423	.451
3 POINT FG-ATT	68-193	54-151
3-point FG pct	.352	.358
3-pt FG made per game	7.6	6.0
FREE THROWS-ATT	111-168	160-211
Free throw pct	.661	.758
F-Throws made per game	12.3	17.8
REBOUNDS	280	327
Rebounds per game	31.1	36.3
Rebounding margin	-5.2	-
ASSISTS	110	125
Assists per game	12.2	13.9
TURNOVERS	132	129
Turnovers per game	14.7	14.3
Turnover margin	-0.3	-
Assist/turnover ratio	0.8	1.0
STEALS	70	67
Steals per game	7.8	7.4
BLOCKS	27	26
Blocks per game	3.0	2.9
ATTENDANCE	14375	18146
Home games-Avg/Game	5-2875	4-4536
Neutral site-Avg/Game	-	0-0

Score by Periods	1st	2nd	Totals
Valparaiso	278	319	597
Opponents	284	358	642

_	Date	Opponent		Score	Att.
,	12-28-17	at Indiana State	L	64-73	3269
,	12-31-17	MISSOURISTATE	L	50-67	2440
,	01-03-18	at Bradley	L	71-80	5294
,	01-06-18	SOUTHERNILLINOIS	W	83-72	2966
,	01-10-18	DRAKE	W	77-60	2710
,	01/13/18	at UNI	L	76-81	4707
,	01/17/18	at Missouri State	L	57-64	4876
,	01-21-18	LOYOLACHICAGO	L	54-70	4040
,	01-24-18	EVANSVILLE	L	65-75	2219

^{! =} Savannah Invitational (Campus sites/Savannah, Ga.)
* = Conference game

2017-2018 Valparaiso Men's Basketball Valparaiso Team Game-by-Game (as of Jan 25, 2018) All games

TEAM STATISTICS

				Total		3-Point	3-Pointers		ows	Rebounds										
Opponent	Date	Score		fg-fga	pct	3fg-fga	pct	ft-fta	pct	off	def	tot	avg	pf	a	t/o	blk	stl	pts	avg
NORTH PARK	11-10-1	88-46	W	27-56	.482	5-15	.333	29-46	.630	13	37	50	50.0	18	12	11	3	7	88	88.0
TRINITYCHRISTIAN	11-13-1	83-46	W	27-55	.491	7-20	.350	22-30	.733	16	29	45	47.5	17	14	16	6	16	83	85.5
at SIUE	11/15/1	94-69	W	29-55	.527	9-16	.563	27-37	.730	6	30	36	43.7	24	20	13	2	10	94	88.3
SELOUISIANA	11-19-1	83-50	W	32-58	.552	10-28	.357	9-10	.900	9	24	33	41.0	20	19	15	2	9	83	87.0
SAMFORD	11-21-1	88-67	W	34-65	.523	8-27	.296	12-16	.750	20	30	50	42.8	15	21	13	4	4	88	87.2
vs Kent State	11/24/1	77-67	W	26-53	.491	3-15	.200	22-28	.786	8	25	33	41.2	21	12	16	3	6	77	85.5
vs UNCW	11/25/1	79-70	W	23-55	.418	5-12	.417	28-37	.757	10	36	46	41.9	24	3	16	4	4	79	84.6
UTAHSTATE	11-28-1	72-65	W	26-61	.426	2-13	.154	18-25	.720	16	33	49	42.8	22	10	14	2	8	72	83.0
at #21/21 Purdue	12/07/1	50-80	L	20-60	.333	3-16	.188	7-12	.583	10	28	38	42.2	23	4	18	3	4	50	79.3
at Ball State	12/9/17	70-71	L	24-53	.453	9-22	.409	13-18	.722	9	30	39	41.9	18	16	18	5	5	70	78.4
at Northwestern	12/14/1	50-84	L	15-39	.385	7-17	.412	13-23	.565	5	24	29	40.7	23	8	21	4	4	50	75.8
at Santa Clara	12/18/1	76-68	W	27-48	.563	9-18	.500	13-24	.542	8	25	33	40.1	27	21	14	3	11	76	75.8
at UC Riverside	12/20/1	60-73	L	21-63	.333	4-32	.125	14-19	.737	18	21	39	40.0	31	10	18	1	13	60	74.6
at Indiana State	12-28-1	64-73	L	23-48	.479	8-25	.320	10-17	.588	6	19	25	38.9	23	8	22	0	8	64	73.9
MISSOURISTATE	12-31-1	50-67	L	16-46	.348	5-19	.263	13-20	.650	7	24	31	38.4	18	5	16	2	6	50	72.3
at Bradley	01-03-1	71-80	L	20-61	.328	8-22	.364	23-31	.742	10	20	30	37.9	30	9	11	2	7	71	72.2
SOUTHERNILLINOIS	01-06-1	83-72	W	27-55	.491	10-18	.556	19-25	.760	10	29	39	37.9	18	22	16	3	7	83	72.8
DRAKE	01-10-1	77-60	W	29-52	.558	12-24	.500	7-9	.778	5	25	30	37.5	15	25	17	2	10	77	73.1
at UNI	01/13/1	76-81	L	30-66	.455	7-23	.304	9-16	.563	8	19	27	36.9	27	14	10	3	13	76	73.2
at Missouri State	01/17/1	57-64	L	22-62	.355	4-21	.190	9-15	.600	13	24	37	37.0	19	8	11	4	10	57	72.4
LOYOLACHICAGO	01-21-1	54-70	L	21-47	.447	3-14	.214	9-14	.643	6	21	27	36.5	16	6	13	4	4	54	71.5
EVANSVILLE	01-24-1	65-75	L	21-57	.368	11-27	.407	12-21	.571	10	24	34	36.4	27	13	16	7	5	65	71.2
Valparaiso		1567		540-1215	.444	149-444	.336	338-493	.686	223	577	800	36.4	476	280	335	69	171	1567	71.2
Opponents		1498		494-1208	.409	141-445	.317	369-514	.718	215	531	746	33.9	439	289	329	61	137	1498	68.1

Games played: 22 Points/game: 71.2 FG Pct: 44.4 3FG Pct: 33.6 FT Pct: 68.6 Rebounds/game: 36.4 Assists/game: 12.7 Turnovers/game: 15.2 Assist/turnover ratio: 0.8 Steals/game: 7.8 Blocks/game: 3.1

2017-2018 Valparaiso Men's Basketball Valparaiso Points-Rebounds-Assists (as of Jan 25, 2018) All games

				00	01	02	03	04	05	12
Opponent	Date	Score	HA	ZEN,PARK	BRADFORD,	WALKER,TEV	JOSEPH,MAX	EVELYN,BAK	GOLDER,MA	LINSSEN,MA
NORTH PARK	11-10-17	88-46	W	2-2-1	20-1-2	7-4-3	10-1-2	4-7-1	12-10-0	3-5-0
TRINITYCHRISTIAN	11-13-17	83-46	W	8-1-0	5-0-1	18-3-1	4-5-1	6-3-4	17-4-3	1-6-2
at SIUE	11/15/17	94-69	W	0-1-0	8-0-2	22-4-3	5-6-1	14-3-7	10-5-2	3-3-0
SELOUISIANA	11-19-17	83-50	W	0-3-1	8-2-1	7-2-1	2-4-2	14-2-4	8-1-1	1-0-1
SAMFORD	11-21-17	88-67	W	2-0-1	8-4-1	26-9-5	6-5-6	1-1-3	11-6-0	DNP
vs Kent State	11/24/17	77-67	W	4-2-0	0-0-1	17-4-1	4-3-2	13-1-6	15-3-1	12-7-0
vs UNCW	11/25/17	79-70	W	0-2-0	5-0-0	16-6-0	4-4-0	30-8-1	5-3-1	0-1-0
UTAHSTATE	11-28-17	72-65	W	0-4-1	1-0-1	25-9-0	6-6-1	10-2-4	5-1-2	3-2-0
at #21/21 Purdue	12/07/17	50-80	L	0-3-0	0-2-2	10-2-0	6-2-1	3-5-1	0-0-0	2-0-0
at Ball State	12/9/17	70-71	L	0-2-0	3-1-2	DNP	8-11-3	14-5-6	8-7-1	0-0-1
at Northwestern	12/14/17	50-84	L	0-0-0	9-4-3	DNP	2-2-0	2-1-2	10-6-1	0-5-0
at Santa Clara	12/18/17	76-68	W	3-4-0	8-0-1	DNP	8-2-4	11-2-4	12-5-4	4-0-0
at UC Riverside	12/20/17	60-73	L	1-0-0	3-4-1	DNP	15-3-3	13-2-3	5-6-0	4-3-0
at Indiana State	12-28-17	64-73	L	0-0-0	3-2-1	19-5-1	13-7-1	19-1-1	0-0-0	2-5-2
MISSOURISTATE	12-31-17	50-67	L	0-0-0	2-2-1	11-4-0	13-5-2	0-2-1	2-3-0	3-2-0
at Bradley	01-03-18	71-80	L	0-0-0	8-2-3	25-7-2	4-5-1	9-1-0	11-3-3	3-1-0
SOUTHERNILLINOIS	01-06-18	83-72	W	0-0-0	8-5-6	3-8-2	17-7-4	14-1-4	13-4-4	0-0-0
DRAKE	01-10-18	77-60	W	0-0-0	2-2-7	26-6-3	16-4-8	9-4-3	2-4-1	0-1-0
at UNI	01/13/18	76-81	L	DNP	8-1-9	6-3-2	10-5-0	19-2-1	18-6-1	2-2-0
at Missouri State	01/17/18	57-64	L	DNP	5-3-3	10-5-1	9-7-0	9-5-2	12-5-1	DNP
LOYOLACHICAGO	01-21-18	54-70	L	DNP	3-1-1	14-4-1	2-1-0	19-0-2	0-4-0	DNP
EVANSVILLE	01-24-18	65-75	L	DNP	0-1-1	14-6-2	7-6-2	17-4-4	4-6-2	0-0-0

				14	21	23	33
Opponent	Date	Score		SOROLLA,JA	SMITS,DERR	MCMILLAN,M	KISER,JOHN
NORTH PARK	11-10-17	88-46	W	DNP	14-5-0	8-7-1	8-4-2
TRINITYCHRISTIAN	11-13-17	83-46	W	DNP	10-8-0	5-3-2	9-9-0
at SIUE	11/15/17	94-69	W	8-1-0	7-4-2	3-0-1	7-1-2
SELOUISIANA	11-19-17	83-50	W	2-2-0	12-6-3	5-0-0	6-3-2
SAMFORD	11-21-17	88-67	W	2-3-1	4-6-0	7-0-0	5-6-3
vs Kent State	11/24/17	77-67	W	0-0-0	5-3-1	2-2-0	0-0-0
vs UNCW	11/25/17	79-70	W	8-8-1	5-1-0	2-2-0	3-4-0
UTAHSTATE	11-28-17	72-65	W	16-8-0	2-2-0	0-2-0	2-4-0
at #21/21 Purdue	12/07/17	50-80	L	4-10-0	4-3-0	2-2-0	0-2-0
at Ball State	12/9/17	70-71	L	4-2-1	12-6-1	3-1-0	1-1-1
at Northwestern	12/14/17	50-84	L	4-2-0	3-2-0	2-0-0	2-6-0
at Santa Clara	12/18/17	76-68	W	4-4-0	6-2-4	0-2-1	6-6-2
at UC Riverside	12/20/17	60-73	L	6-4-1	7-7-2	6-2-0	0-4-0
at Indiana State	12-28-17	64-73	L	2-2-0	0-1-0	4-1-1	2-0-1
MISSOURISTATE	12-31-17	50-67	L	3-1-0	10-2-1	6-3-0	DNP
at Bradley	01-03-18	71-80	L	3-2-0	8-2-0	0-4-0	DNP
SOUTHERNILLINOIS	01-06-18	83-72	W	17-5-0	11-5-1	0-1-1	DNP
DRAKE	01-10-18	77-60	W	9-2-1	10-4-2	3-1-0	DNP
at UNI	01/13/18	76-81	L	9-3-0	2-3-1	2-1-0	DNP
at Missouri State	01/17/18	57-64	L	1-4-0	8-3-0	3-0-1	DNP
LOYOLACHICAGO	01-21-18	54-70	L	0-2-0	14-6-1	2-0-1	0-6-0
EVANSVILLE	01-24-18	65-75	L	2-3-0	9-2-1	12-2-0	0-2-1

2017-2018 Valparaiso Men's Basketball Valparaiso Game-by-Game Highs (as of Jan 25, 2018) All games

Opponent	Date	Score	Points	Rebounds	Assists	Steals	Blocked shots
NORTH PARK	11-10-17	88-46	20-Bradford, Micah	10-Golder, Markus	3-Walker, Tevonn	2-Golder, Markus	1-McMillan, Mileek Kiser, John Linssen, Marten
TRINITYCHRISTIAN	11-13-17	83-46	18-Walker, Tevonn	9-Kiser, John	4-Evelyn, Bakari	4-Walker, Tevonn	3-Golder, Markus
at SIUE	11/15/17	94-69	22-Walker, Tevonn	6-Joseph, Max	7-Evelyn, Bakari	4-Walker, Tevonn	1-Golder, Markus McMillan, Mileek
SELOUISIANA	11-19-17	83-50	18-Burton, Joe	6-Smits, Derrik	4-Evelyn, Bakari	2-Evelyn, Bakari Walker, Tevonn	1-Evelyn, Bakari Sorolla, Jaume
SAMFORD	11-21-17	88-67	26-Walker, Tevonn	9-Walker, Tevonn	6-Joseph, Max	3-Walker, Tevonn	1-Burton, Joe McMillan, Mileek Golder, Markus Sorolla, Jaume
vs Kent State	11/24/17	77-67	17-Walker, Tevonn	7-Linssen, Marten	6-Evelyn, Bakari	2-Linssen, Marten Evelyn, Bakari	2-Burton, Joe
vs UNCW	11/25/17	79-70	30-Evelyn, Bakari	8-Sorolla, Jaume Evelyn, Bakari	1-Evelyn, Bakari Golder, Markus Sorolla, Jaume	2-Joseph, Max	2-Sorolla, Jaume
UTAHSTATE	11-28-17		25-Walker, Tevonn	9-Walker, Tevonn	4-Evelyn, Bakari	2-Walker, Tevonn	2-Sorolla, Jaume
at #21/21 Purdue	12/07/17	50-80		10-Sorolla, Jaume	2-Bradford, Micah	2-Walker, Tevonn	2-Smits, Derrik
at Ball State	12/9/17		17-Burton, Joe	11-Joseph, Max	6-Evelyn, Bakari	2-Evelyn, Bakari Joseph, Max	2-Burton, Joe
at Northwestern	12/14/17	50-84	16-Burton, Joe	6-Kiser, John Golder, Markus	3-Bradford, Micah	1-Evelyn, Bakari Linssen, Marten Bradford, Micah Golder, Markus	1-Linssen, Marten Smits, Derrik Burton, Joe Sorolla, Jaume
at Santa Clara	12/18/17	76-68	14-Burton, Joe	6-Kiser, John	4-Joseph, Max Evelyn, Bakari Golder, Markus Smits, Derrik	4-Joseph, Max	1-Sorolla, Jaume Kiser, John Golder, Markus
at UC Riverside	12/20/17	60-73	15-Joseph, Max	7-Smits, Derrik	3-Joseph, Max Evelyn, Bakari	3-Evelyn, Bakari Golder, Markus Joseph, Max	1-Bradford, Micah
at Indiana State	12-28-17	64-73	19-Evelyn, Bakari Walker, Tevonn	7-Joseph, Max	2-Linssen, Marten	2-Joseph, Max Golder, Markus	None
MISSOURISTATE	12-31-17	50-67	13-Joseph, Max	5-Joseph, Max	2-Joseph, Max	2-Joseph, Max Walker, Tevonn	1-Evelyn, Bakari Sorolla, Jaume
at Bradley	01-03-18	71-80	25-Walker, Tevonn	7-Walker, Tevonn	3-Golder, Markus Bradford, Micah	2-Bradford, Micah Walker, Tevonn	1-Linssen, Marten Golder, Markus
SOUTHERNILLINOIS	01-06-18	83-72	17-Sorolla, Jaume Joseph, Max	8-Walker, Tevonn	6-Bradford, Micah	2-Golder, Markus Walker, Tevonn	2-Smits, Derrik
DRAKE	01-10-18	77-60	26-Walker, Tevonn	6-Walker, Tevonn	8-Joseph, Max	3-McMillan, Mileek	1-Evelyn, Bakari Sorolla, Jaume
at UNI	01/13/18	76-81	19-Evelyn, Bakari	6-Golder, Markus	9-Bradford, Micah	5-Walker, Tevonn	1-Golder, Markus Sorolla, Jaume Linssen, Marten
at Missouri State	01/17/18	57-64	12-Golder, Markus	7-Joseph, Max	3-Bradford, Micah	3-Joseph, Max Evelyn, Bakari Golder, Markus	1-Joseph, Max Smits, Derrik Sorolla, Jaume Bradford, Micah
LOYOLACHICAGO	01-21-18	54-70	19-Evelyn, Bakari	6-Smits, Derrik Kiser, John	2-Evelyn, Bakari	3-Evelyn, Bakari	2-Golder, Markus Smits, Derrik
EVANSVILLE	01-24-18	65-75	17-Evelyn, Bakari	6-Golder, Markus Joseph, Max	4-Evelyn, Bakari	2-Evelyn, Bakari Walker, Tevonn	3-Sorolla, Jaume

2017-2018 Valparaiso Men's Basketball Valparaiso Game-by-Game Highs (as of Jan 25, 2018) All games

Opponent	Date	Score Points	Rebounds	Assists	Steals	Blocked shots

Walker, Tevonn

Individual Career History

	Bradford, Micah																	
		1	Total	1	3-Point	- 1	F-Throws	1		Rebounds							- 1	Scoring
Season	gp-gs	min/avg	fg-fga	pct	fg-fga	pct	ft-fta p	oct	off	def to	t avg	pf	fo	ast	to	blk	stl	pts avg
2016-17	33-11	461/14.0	46-149	.309	25-85	.294	14-25 .56		5	42 4		48	0	26	38	0	12	131 4.0
2017-18	22-0	372/16.9	40-128	.313	20-79	.253		15	3	34 37		48	1	50	25	2	13	117 5.3
TOTAL	55-11	833/15.1	86-277	.310	45-164	.274	31-66 .47	70	8	76 84	1.5	96	1	76	63	2	25	248 4.5
							Evelyn, Bak	ari										
			Total		3-Point		F-Throws			Rebounds								Scoring
Season	gp-gs	min/avg	fg-fga	pct	fg-fga	pct	ft-fta p	oct	off	def to	t avg	pf	fo	ast	to	blk	stl	pts avg
2015-16*	18-0	88/4.9	7-23	.304	2-15	.133	8-8 1.00		2	7		14	0	4	8	0	0	24 1.3
2017-18 TOTAL	22-22 22-22	647/29.4	86-187 86-187	.460	36-91 36-91	.396	42-55 .76		6	56 62 56 62		45 45	0	64 64	57 57	3	31 31	250 11.4 250 11.4
All*	40-22	647/29.4 735/18.4	93-210	.460 .443	38-106	.358	42-55 .76 50-63 .79	94	6 8	63 7			0	68	65	3	31	274 6.9
'		•															1	
* Statistics	from prior	team/school																
							Golder, Mark	KUS										
			Total		3-Point		F-Throws			Rebounds								Scoring
Season	gp-gs	min/avg	fg-fga	pct	fg-fga	pct			off	def to		pf	fo	ast	to	blk	stl	pts avg
2017-18 TOTAL	22-5 22-5	471/21.4 471/21.4	63-145 63-145	.434 .434	16-45 16-45	.356			21 21	71 92 71 92		53 53	3	28 28	32 32	14 14	21 21	180 8.2 180 8.2
TOTAL	22-0	4/1/21.4	03-143	.434	10-45	.550	30-40 .02	20	21	/1 92	4.2	55	3	20	32	14	21	100 0.2
							Hazen, Park	cer										
			Total		3-Point	nt F-Thro				Rebounds								Scoring
Season	gp-gs	min/avg	fg-fga	pct	fg-fga	pct	ft-fta p	oct	off	def to	t avg	pf	fo	ast	to	blk	stl	pts avg
2017-18	18-11	170/9.4	6-20	.300	0-6	.000	8-14 .57		8	16 24		21	0	4	17	1	1	20 1.1
TOTAL	18-11	170/9.4	6-20	.300	0-6	.000	8-14 .57	71	8	16 24	1.3	21	0	4	17	1	1	20 1.1
							Joseph, Ma	ax										
			Total		3-Point		F-Throws			Rebounds							1	Scoring
Season	gp-gs	min/avg	fg-fga	pct	fg-fga	pct	ft-fta p	oct	off	def to	t avg	pf	fo	ast	to	blk	stl	pts avg
2014-15	28-0	306/10.9	16-37	.432	4-12	.333		36	9	19 28		31	1	31	27	3	8	51 1.8
2015-16 2016-17	24-1 32-3	178/7.4 705/22.0	9-34 60-145	.265 .414	2-14 21-63	.143	15-23 .65 41-57 .7		8 28	15 23 65 93		18 77	0 2	18 57	11 32	0 10	12 27	35 1.5 182 5.7
2010-17	22-11	571/26.0	60-143	.492	13-37	.351			22	79 10°		51	2	44	33	10	31	171 7.8
TOTAL	106-15	1760/16.6	145-338	.429	40-126	.317			67					150		14	78	439 4.1
							Kiser, Johi	n			1							
		1	T-1-1	ı	2 Daint	- 1		1		Dobo	_						1	Cooring
Season	an-as	min/avg	Total fg-fga	pct	3-Point fg-fga	pct	F-Throws ft-fta p	oct	off	Rebounds def to	t ava	pf	fo	ast	to	blk	stl	Scoring pts avg
2016-17	gp-gs 25-1	245/9.8	18-32	.563	1-9	.111		\neg	17	36 53		27	0	16	6	6	4	45 1.8
2017-18	16-3	281/17.6	14-31	.452	5-13	.385	18-26 .69	92	16	42 58	3.6	24	0	14	9	2	8	51 3.2
TOTAL	41-4	526/12.8	32-63	.508	6-22	.273	26-36 .72	22	33	78 11	2.7	51	0	30	15	8	12	96 2.3
							Linssen, Mar	rten										
		1	Total	1	3-Point	I	F-Throws			Rebounds							1	Scoring
Season	gp-gs	min/avg	fg-fga	pct	fg-fga	pct		oct	off	def to	t avg	pf	fo	ast	to	blk	stl	pts avg
2017-18	19-0	160/8.4	13-29	.448	0-0	.000	17-31 .54	48	15	28 43	3 2.3	35	2	6	15	7	12	43 2.3
TOTAL	19-0	160/8.4	13-29	.448	0-0	.000			15	28 43		35	2	6	15	7	12	43 2.3
							McMillan, Mil	l <u>ee</u> k										
		1	.	ı	0.0.1.1	- 1		1		Dales '	_						1	Caartee
Socon	an ac	min/ove	Total	not	3-Point	not	F-Throws	oct	off	Rebounds	t au~	nf	fo	act	to	Ыlv	الئ	Scoring
Season 2017-18	gp-gs 22-8	min/avg 255/11.6	fg-fga 28-66	.424	fg-fga 12-29	.414	ft-fta p 9-13 .69		off 7	def to 29 36		pf 48	fo 2	ast 9	27	blk 4	stl 5	pts avg 77 3.5
TOTAL	22-8	255/11.6	28-66	.424	12-29	.414		92	7	29 30			2	9	27	4	5	77 3.5

Individual Career History

					Smits, Derrik															
		1	Total		3-Point F-Throws			Rebo	unds								Scorin	ıg		
Season	gp-gs	min/avg	fg-fga	pct	fg-fga	pct	ft-fta	pct	off	def	tot	avg	pf	fo	ast	to	blk	stl	pts	avg
2016-17	33-15	424/12.8	48-100	.480	0-3	.000	16-38	.421	24	47	71	2.2	75	2	25	36	17	4	112	3.4
2017-18	22-8	387/17.6	62-102	.608	0-0	.000	39-61	.639	32	51	83	3.8	55	1	20	48	12	5	163	7.4
TOTAL	55-23	811/14.7	110-202	.545	0-3	.000	55-99	.556	56	98	154	2.8	130	3	45	84	29	9	275	5.0
							C II -													
						Sorolla, Jaume														
			Total		3-Point F-Throws		Rebounds										Scorin	ng		
Season	gp-gs	min/avg	fg-fga	pct	fg-fga	pct	ft-fta	pct	off	def	tot	avg	pf	fo	ast	to	blk	stl	pts	avg
2016-17	32-9	611/19.1	65-136	.478	0-1	.000	35-50	.700	51	89	140	4.4	63	1	21	26	30	5	165	5.2
2017-18	20-14	313/15.7	39-73	.534	0-1	.000	26-33	.788	34	34	68	3.4	40	0	5	15	16	6	104	5.2
TOTAL	52-23	924/17.8	104-209	.498	0-2	.000	61-83	.735	85	123	208	4.0	103	1	26	41	46	11	269	5.2
							\A/ II T													
							Walker, T	evonr	1											
		1	Total		3-Point		F-Throw	s		Rebo	unds								Scorin	ng
Season	gp-gs	min/avg	fg-fga	pct	fg-fga	pct	ft-fta	pct	off	def	tot	avg	pf	fo	ast	to	blk	stl	pts	avg
2014-15	34-33	920/27.1	119-268	.444	27-79	.342	84-117	.718	37	78	115	3.4	62	0	57	52	3	37	349	10.3
2015-16	31-26	698/22.5	97-245	.396	28-92	.304	52-80	.650	28	76	104	3.4	75	2	50	41	3	24	274	8.8
2016-17	31-31	889/28.7	120-282	.426	29-100	.290	100-125	.800	45	130	175	5.6	91	2	40	41	1	41	369	11.9
2017-18	18-18	522/29.0	90-231	.390	30-98	.306	66-85	.776	23	68	91	5.1	42	1	28	35	1	37	276	15.3
TOTAL	114-108	3029/26.6	426-1026	.415	114-369	.309	302-407	.742	133	352	485	4.3	270	5	175	169	8	139	1268	11.1