

²⁰¹⁷⁻¹⁸ Valparaiso University Men's Basketball

Contact: AARON LEAVITT Aaron.Leavitt@valpo.edu **Office:** 219.464.6953 **Cell:** 219.476.6680 www.valpoathletics.com Valpo Sports Media Relations Athletics-Recreation Center 1009 Union Street Valparaiso IN 46383

2017-18 Schedule and Results

Nov. 2 Robert Morris [exhibition]	W 117-69
Nov. 4 at Chicago State [exhibition]	W 77-42
Nov. 10 North Park	W 88-46
Nov. 13 Trinity Christian	W 83-46
Nov. 15 at SIUE	W 94-69
Nov. 19 Southeastern Louisiana !	W 83-50
Nov. 21 Samford !	W 88-67
Nov. 24 vs. Kent State !	W 77-67
Nov. 25 vs. UNCW !	W 79-70
Nov. 28 Utah State #	W 72-65
Dec. 7 at #21/21 Purdue	L 80-50
Dec. 9 at Ball State	L 71-70
Dec. 14 at Northwestern \$	L 84-50
Dec. 18 at Santa Clara	W 76-68
Dec. 20 at UC Riverside	L 73-60
Dec. 28 at Indiana State *	L 73-64
Dec. 31 Missouri State *	L 67-50
Jan. 3 at Bradley *	L 80-71
Jan. 6 Southern Illinois *	W 83-72
Jan. 10 Drake *	W 77-60
Jan. 13 at UNI *	L 81-76
Jan. 17 at Missouri State *	7 p.m.
Jan. 21 Loyola *	3 p.m.
Jan. 24 Evansville *	7 p.m.
Jan. 27 at Illinois State *	9 p.m.
Jan. 31 Indiana State *	7 p.m.
Feb. 3 at Southern Illinois *	7 p.m.
Feb. 7 at Evansville *	7 p.m.
Feb. 11 Illinois State *	3 p.m.
Feb. 14 at Loyola *	7 p.m.
Feb. 17 Bradley *	8 p.m.
Feb. 20 UNI *	8 p.m.
Feb. 24 at Drake *	TBD
Mar. 1-4 State Farm MVC Tournament (St	. Louis, Mo.)

All times Central. Home games in bold and played at Athletics-Recreation Center.

! - Savannah Invitational (Campus sites/Savannah, Ga.)

- Mountain West/Missouri Valley Challenge

\$ - Game played at Allstate Arena (Rosemont, Ill.)

* - indicates Missouri Valley Conference game

Next Up in Crusader Basketball: The Valparaiso University men's basketball team makes the longest trek in Missouri Valley Conference play, heading to Springfield, Mo. to face Missouri State on Wednesday evening. The Crusaders are searching for their first road win in Valley action and will look to do so

non-conference play. **Last Time Out:** Trailing by as many as 23 points in the second half and by 19 points with less than four minutes remaining at UNI, Valpo unleashed a furious rally, cutting the lead to single digits in just over a minute and getting as close as five points late. But the Crusaders couldn't complete the comeback, falling by an 81-76 final in Cedar Falls, Iowa Saturday night. Bakari Evelyn paced the Crusaders with 19 points, including four 3-pointers, while Markus Golder scored a season-high 18 points as well.

on Wednesday in a building where they've won twice in the last five years in

Valparaiso (11-8, 2-4 MVC)

Game #20 - Wednesday, January 17 - 7 p.m. at Missouri State (14-5, 4-2 MVC) JQH Arena (11,000) - Springfield, Mo.

Following the Crusaders: *Video* - The Valley on ESPN3 - Scott Warmann (PxP) and Danan Hughes (Analyst)

Radio – WVUR (95.1 FM, Valparaiso) - Todd Ickow (PxP) and Aaron Leavitt (Analyst)

Links for the live coverage will be available at ValpoAthletics.com.

Head Coach Matt Lottich: Matt Lottich (35-17) continued the Valparaiso University men's basketball program's run of success in his first season as head coach of the Crusaders, and is poised to keep the program at a high level as he enters his second season in charge in 2017-2018. In his first season at the helm, Lottich guided Valpo to its fifth Horizon League regular season championship in the last six years as he led the Crusaders to 24 wins and an at-large berth into the NIT.

Series Notes: Missouri State holds a 14-8 advantage in the all-time series with Valpo, but the Crusaders had won four straight in non-conference matchups this decade before the Bears captured the first meeting as MVC opponents on Dec. 31, 67-50. Max Joseph led Valpo, which shot just 34.8% as a team in the loss, with 13 points, while Jarrid Rhodes hit five 3-pointers for a game-high 15 points to lead Missouri State.



@ValpoBasketball



Valpo Men's Basketball

#ValpoInTheValley #GoValpo



²⁰¹⁷⁻¹⁸ Valparaiso University Men's Basketball

Contact: AARON LEAVITT Aaron.Leavitt@valpo.edu Office: 219.464.6953 Cell: 219.476.6680 www.valpoathletics.com

Valpo Sports Media Relations Athletics-Recreation Center 1009 Union Street Valparaiso IN 46383

@ValpoBasketball...

...and @ValleyHoops

- Valpo was selected to finish in sixth place in the MVC preseason poll, finishing just 12 points behind Southern Illinois for fifth place.

- The Crusaders have defeated MVC preseason favorite Missouri State in each of the last two seasons.

- Valpo has not finished worse in the final standings than its preseason projection in the last seven years.

- Senior Tevonn Walker represented the Crusaders among the preseason All-Conference honorees, earning Second Team accolades.

...looking back at last year

- The Crusaders are coming off of their third consecutive Horizon League regular season title and their fifth in the last six years, posting a 14-4 mark within league play and a 24-9 record overall.

- The regular season was highlighted by a win over #21 Rhode Island at the ARC - the program's first win over a ranked opponent since 1998 - and wins in Las Vegas over Alabama and BYU to earn the MGM Grand Main Event title.

- Valpo earned an at-large bid into the Postseason NIT for the second time in program history, falling at Illinois in a first-round matchup. The NIT berth extended the Crusaders' string of postseason appearances to seven straight seasons.

- Alec Peters was named an NABC Third Team All-American and an AP Honorable Mention All-American and claimed the Horizon League Player of the Year award.

Peters closed out his career as the Crusaders' all-time leading scorer and rebounder.
Shane Hammink was a Second Team All-League selection, while Tevonn Walker was named to the league's All-Defensive Team.

...notes from UNI

- Valpo trailed by as many as 15 points in the first half and as much as 23 in the second half.

- The Crusaders were down 19 points with 3:52 remaining before making a run and getting as close as five points down the stretch.

- Valpo scored 24 points over the game's final 3:35 after scoring just 52 over the opening 36:25. The loss was the Crusaders' first of the season when scoring more than 71 points.

Valpo ended the night with 13 steals while committing just 10 total turnovers as a team. The Crusaders have registered 23 steals over their last two games after opening MVC play with just 28 steals combined in the first four games.
Evelyn finished with a team-best 19 points, as he hit four 3-pointers in his 38 minutes of play. The sophomore also tallied a career-best four steals.

...notes from Drake

- Valpo knocked off the previously-unbeaten Bulldogs with one of its best offensive performances of the year.

- The Crusaders led 12-5 at the first media timeout and never trailed the rest of the way, enjoying an 11-point halftime lead en route to the win.

- Valpo finished the game shooting 55.8% from the field (29-of-52) and was 12-of-24 from 3-point range.

- Senior Tevonn Walker matched his career high with 26 points, knocking down five 3-pointers.

- The Crusaders enjoyed a 30-21 advantage on the boards, led by six rebounds from Walker, who led Valpo on the glass for the third straight game.

- Valpo limited Drake's Reed Timmer, who entered averaging better than 19 points per game, to just seven points on 3-of-7 shooting – just his second single-digit output of the season.

- Valpo tallied 25 assists on its 29 baskets, its best mark versus a D-I opponent since recording 27 assists against Chicago State on Feb. 5, 2007.

...looking ahead

- The Crusaders return to the ARC as they host Loyola this Sunday afternoon, Jan. 21 on ESPNU.

- Valpo remains at home on Wednesday evening, Jan. 24 as the Crusaders welcome in-state foe Evansville to the ARC.

... on the road

- Valpo has finished above .500 in true road games in four of the last five seasons, including a 7-6 mark in such games last year.

- Prior to this stretch, the Crusaders had not finished above .500 on the road in the previous 10 years.

- Valpo currently sits at 2-7 in true road games this year following Saturday's loss at UNI.

@MSUBearsHoops

- Missouri State currently sits at 14-5 overall and 4-2 in Valley play following a three-point win over Indiana State on Sunday.

- The Bears had dropped back-to-back games at Illinois State and at Evansville prior to their win last time out over the Sycamores.

- Preseason MVC Player of the Year Alize Johnson leads MSU, averaging 15.5 points and 11.6 rebounds per game.

New Scoring Marks

- Over the last three games, four different Crusaders have matched or set a new career high for points scored in a single game.

Last time out, Markus Golder set his career best at the D-I level with a basket in the final seconds, finishing with 18 points at UNI as he went 7-of-11 from the field.
In the win over Drake, senior Tevonn Walker matched his career high as he scored 26 points, including five 3-pointers.

- Both Max Joseph and Jaume Sorolla set new career bests in scoring in the win over Southern Illinois with 17 points apiece.

- Sorolla's performance against the Salukis was most notable, as he scored his 17 points in just 12 minutes - making him the first Valpo player to score 17 or more points while playing 12 or fewer minutes in a game in at least 30 years.

Bradford Helps Out

- After entering the game against SIU with a career best of four assists, sophomore Micah Bradford has set a new career high in the category in each of Valpo's last three games.

- Bradford tallied six assists in the win over SIU and followed by handing out seven assists in the victory against Drake

- Last time out, the sophomore topped himself yet again, with nine assists at UNI - a season-high for any Valpo player.

- Perhaps most impressively, over the last three games, Bradford has turned the ball over just four times versus his 22 assists.

To 3 Or Not to 3

- Both of the Crusaders' MVC wins have been characterized by sharp shooting from the 3-point line, including last week's win over Drake.

- Valpo went 12-of-24 from deep against the Bulldogs, its highest number of 3-pointers in a single game since Feb. 26, 2016.

- The Crusaders, who hit more than half their 3-pointers against SIU as well, connected on 50% or better from deep in back-to-back games for the first time since Feb. 1 and 5, 2013.

- Overall this year, Valpo is hitting 38.8% of its 3-point attempts in wins, versus 29% in losses.

- The Crusaders started just 3-of-16 from the 3-point line last time out in the loss at UNI before hitting 4-of-7 during their run down the stretch.



Valparaiso University Men's Basketball

Contact: AARON LEAVITT Aaron.Leavitt@valpo.edu **Office:** 219.464.6953 **Cell:** 219.476.6680 www.valpoathletics.com Valpo Sports Media Relations Athletics-Recreation Center 1009 Union Street Valparaiso IN 46383

Fantastic Max

- Senior Max Joseph is playing at the highest level of his career to start off his final season of conference play.

Joseph set new career highs with 17 points and three made 3-pointers versus SIU.
Against Drake, Joseph recorded a career-best eight assists and scored 16 points (6-7 FG; 3-3 3PT).

- Over the Crusaders' first six MVC games, Joseph has scored in double figures five times and is averaging 12.2 points and 5.5 rebounds per game.

- He has shot at a 58.1% clip from the field and is 8-of-13 from 3-point range over the last six games after going just 2-of-16 from deep in non-conference play.

Cracking The Top-20

- With his final point at Bradley, senior Tevonn Walker moved into the top-20 in Crusader history in career scoring.

- Against SIU, Walker surpassed Lance Barker (1991-95) for 19th position.

- Walker currently sits with 1,230 career points, just 17 points away from Darryl Ashby (1974-78) in 18th position with 1,247 career points.

- Looking ahead, with at least 13 games remaining, Walker is 278 points away from a potential spot in the top-10.

Finding the Right Combination

- After using the same starting lineup for a seven-game stretch earlier this year, which included each of the team's first six wins over Division I opponents, Valpo's starting five has been in flux over the last few weeks.

The Crusaders used their sixth different lineup in an eight-game span against SIU, bringing Jaume Sorolla off the bench for the first time this year and moving Derrik Smits into the starting five for the first time since Trinity Christian.
That lineup - which also includes Bakari Evelyn, Tevonn Walker, Max Joseph and Mileek McMillan - has now started each of Valpo's last three games.

- 10 of Valpo's 12 players have now started at least once this season, with Micah Bradford and Marten Linssen the only Crusaders yet to start a game.

- Evelyn is the only Valpo player who has started every game this year.

We Are Young

- The Crusaders feature nine underclassmen on their roster.

- The active squad boasts two seniors, one junior, six sophomores and three freshmen.

- In its game at UC Riverside, the Crusaders suited up just one upperclassman

- senior Max Joseph - among their 10 active players.

- Valpo ranks 262nd nationally in Ken Pomeroy's experience metric, which weights the experience of each player based on minutes played - the Crusaders' ranking is the lowest in The Valley.

Valpo in the Valley

- A new era begins this year for Valpo men's basketball and the athletics department and University as a whole, as the 2017-18 year is Valpo's first as a member of the Missouri Valley Conference.

- The Valley is renowned for its men's basketball success on the national stage. Since the year 2000, The Valley has earned 33 bids to the NCAA Tournament – 18 automatic bids and 15 at-large berths – and has posted 27 tournament victories.

Media Relations Information

Requests to cover home men's basketball games should be made through Aaron Leavitt, Assistant Director of Athletics for Media Relations, by contacting 219.464.6953 or Aaron.Leavitt@valpo.edu . Credentials and media seating are available at the ARC for working media only. Updated statistics and notes from both schools will be available in the media room.

During the week, all player and coach interview requests should be directed to Aaron Leavitt. Media planning to attend practice should call ahead to confirm practice time. Game-day interviews prior to the contest are not permitted. Coach Lottich and requested players will be available following the game in the media room.

MVC Standings				
(As of Jan	uary 15	5)	
	MVC		Overall	
Team	W-L	Pct.	W-L	Pct.
Drake	5-1	.833	11-8	.579
Loyola	4-2	.667	14-4	.778
Missouri State	4-2	.667	14-5	.737
Bradley	3-3	.500	13-6	.684
Southern Illinois	3-3	.500	11-8	.579
Illinois State	3-3	.500	9-9	.500
Indiana State	3-3	.500	8-10	.444
Evansville	2-4	.333	12-7	.632
Valparaiso	2-4	.333	11-8	.579
UNI	1-5	.167	9-9	.500

MVC Schedule

Tuesday, January 16 *Drake at UNI, 7 p.m.

Wednesday, January 17

*Bradley at Illinois State, 6 p.m. *Indiana State at Evansville, 7 p.m. *Southern Illinois at Loyola, 7 p.m. *Valparaiso at Missouri State, 7 p.m.

Saturday, January 20

*Illinois State at Indiana State, 1 p.m. *Missouri State at Drake, 3 p.m. *Evansville at Bradley, 7 p.m.

Sunday, January 21

*UNI at Southern Illinois, 3 p.m. *Loyola at Valparaiso, 3 p.m.

Tuesday, January 23 *Missouri State at Bradley, 7 p.m.

Wednesday, January 24 *Indiana State at Southern Illinois, 7 p.m. *Evansville at Valparaiso, 7 p.m. *Illinois State at UNI, 7 p.m. *Loyola at Drake, 7 p.m.

Saturday, January 27

*Drake at Evansville, 1 p.m. *Southern Illinois at Missouri State, 5 p.m. *Valparaiso at Illinois State, 9 p.m.

Sunday, January 28 *Bradley at Indiana State, 1 p.m. *UNI at Loyola, 3 p.m.



²⁰¹⁷⁻¹⁸ Valparaiso University Men's Basketball

Contact: AARON LEAVITT Aaron.Leavitt@valpo.edu **Office:** 219.464.6953 **Cell:** 219.476.6680 www.valpoathletics.com

Valpo Sports Media Relations Athletics-Recreation Center 1009 Union Street Valparaiso IN 46383

- Since 2010, 12 MVC programs in the NCAA Tournament have combined for 16 victories.

- The Crusaders are looking to carry over the success they've had in the past two-plus decades into The Valley.

- Over its last 13 years as a member of the Mid-Continent Conference (1994-2007), Valpo claimed nine regular season and eight tournament championships.

- Then, in a decade as a Horizon League member (2007-2017), the Crusaders won five regular season and two tournament titles.

Multitude of Wins

- Since the start of the 2014-15 season, Valpo has been one of the nation's standard bearers in terms of victories on the court.

- The Crusaders have amassed 93 wins since the beginning of the 2014-15 campaign, two wins behind Notre Dame for top honors in the state of Indiana among D-I programs.

- As of the end of play Monday, Valpo was tied for 18th nationally over the same time span in terms of victories.

Non-Conference Success

- The Crusaders ended non-conference play with nine wins, missing out on double-figure victories in non-conference action for just the second time in the last six years.

- Valpo owns a 60-23 (.723) record in pre-league action over the last six years.

Third-Best Start

- The loss to Purdue capped the Crusaders' open to the 2017-18 season as the third best in program history.

- Valpo ended up 8-0 to start this season - the only two starts in program history better than 8-0 both came from teams which boast renowned monikers.

- The World's Tallest Team (1944-45) won 11 straight contests to open that season en route to a 21-3 record.

- The best start all-time by a Crusader squad came from the Victory Five (1923-24), which won its first 22 games of the year and finished the season 24-4.

Perfect Month

- With its win over Utah State, Valpo secured a perfect record in the month of November, finishing the month 8-0.

- It marked just the second perfect month for the Crusaders over the last 70 years (minimum three games played).

- The only other month where Valpo posted an undefeated mark came in February of 1998, as the Crusaders went 7-0 - a streak which eventually extended to a total of 13 straight wins as Valpo advanced to the Sweet 16.

Winning Big

The first five of the Crusaders' wins this season all came by at least 20 points, the first time in program history that Valpo has won five straight by 20+ points.
The Crusaders' first four wins of the year all came by at least 25 points, the first four-game winning streak in program history where all four wins came by 25+ points.
The 25-point win at SIUE marked Valpo's largest known margin of victory in a road opener (dating back to the mid-1940s when sites are denoted within the all-time results).

Developing Pros

- Valpo has had an entire team's worth of talent from the past five years go on to professional basketball careers.

- Most notably, Alec Peters was selected by the Phoenix Suns with the 54th pick in the 2017 NBA Draft and is currently on a two-way contract with Phoenix and the Northern Arizona Suns of the G-League.

Peters is currently averaging 18.6 points and 8.2 rebounds per game for the NAZ Suns.
E. Victor Nickerson (2016) has also seen time in the G-League with the Fort Wayne Mad Ants.

- Ryan Broekhoff (2013) highlights the Crusaders' international pros who have graduated in the last five years, as he currently stars for Lokomotiv in Russia's VTB United League and the EuroCup.

Shane Hammink (2017) is playing for Bilbao Basket of Liga ACB in Spain - the top division - while Jubril Adekoya (2017), Vashil Fernandez (2016) and Kevin Van Wijk (2013) are all playing for CB Peñas Huesca of LEB Oro - Spain's second division.
Lavonte Dority (2014) is playing for Den Helder Suns in the top division in the Netherlands, while Jordan Coleman (2014) has played for Omnia Basket in Italy's second division.

The International Flavor

- This year's squad continues the international pipeline that Valpo has cultivated over the past two decades.

- The Crusaders boast four international players on this year's roster from three different countries.

Represented are Canada (Joseph and Walker), Spain (Sorolla) and Germany (Linssen).
Over the past 21 years, the Crusaders have welcomed 33 international players from 19 different countries.

Crusaders Sign Javon Freeman-Liberty

- One of the top prospects in the Class of 2018 in the state of Illinois, Javon Freeman-Liberty signed a National Letter of Intent during the early signing period and will join Valpo as a freshman for the 2018-19 season.

- Freeman-Liberty helped lead Whitney Young H.S. to the Illinois Class 4A state title last year as a junior, averaging 13.6 points, 5.2 rebounds and 2.1 assists per game.

- The 6'4" Chicago native is a consensus top-10 prospect in his class in Illinois and is ranked fifth overall in the state and 37th nationally among shooting guards by ESPN. He played his AAU basketball last summer for Meanstreets.

Tevonn Walker

- Walker matched his career high with 26 points (10-16 FG; 5-8 3PT) in the win over Drake, adding a team-high six rebounds as well.

- Walker moved into Valpo's top-20 in career scoring at Bradley, leading all players with 25 points and pacing the Crusaders with seven rebounds.

- Walker returned from a four-game absence due to illness at Indiana State, tying for team-high honors with 19 points.

- Walker narrowly missed a double-double, leading the Crusaders with 25 points and nine rebounds in the win over Utah State.

- Walker was named to the All-Tournament Team at the Savannah Invitational.
- Walker led Valpo with 17 points in the win over Kent State and followed with 16 points and six rebounds in the victory against UNCW.

- Walker set a new career high with 26 points in the win over Samford, adding nine rebounds, a career-best five assists and three steals.

- Walker scored 18 of his game-high 22 points in the first half in the win at SIUE while also picking up four steals.

- Walker tallied a game-high 18 points and four steals in the win over Trinity Christian, surpassing the 1,000-point milestone for his career with his first basket.

- Walker is the Crusaders' leading returning scorer, as he averaged 11.9 points and 5.6 rebounds last season as a junior.

- Walker was named to the Horizon League All-Defensive Team last year.

- Walker scored in double figures 19 times in 2016-17, including five 20+ point games.
- Walker declared for the 2017 NBA Draft on April 13 and later withdrew his name from consideration on May 3.

Max Joseph

- Joseph finished with 10 points and five rebounds last time out at UNI.

- Joseph tallied 16 points (6-7 FG; 3-3 3PT), tied his career best for 3-pointers and set a



²⁰¹⁷⁻¹⁸ Valparaiso University Men's Basketball

Contact: AARON LEAVITT Aaron.Leavitt@valpo.edu **Office:** 219.464.6953 **Cell:** 219.476.6680 www.valpoathletics.com Valpo Sports Media Relations Athletics-Recreation Center 1009 Union Street Valparaiso IN 46383

new career high with eight assists in the win over Drake.

- Joseph set a new career best with 17 points, including a career-high three 3-pointers, and also grabbed seven rebounds and handed out four assists in the win over SIU.

Joseph led the Crusaders in scoring (13) and rebounding (five) against Missouri State.
Joseph scored 13 points in 32 minutes off the bench and pulled down a team-best seven rebounds at Indiana State.

- Joseph tied his career best with 15 points (5-9 FG) at UC Riverside.

- Joseph matched his career high with four steals to go with eight points and four assists in the win over Santa Clara.
- Joseph pulled down a career-best 11 rebounds and added eight points at Ball State.
 Joseph finished with six points, five rebounds and a career-high six assists in the win over Samford.
- Joseph needed just four field goal attempts to score 10 points in the season-opening win over North Park.

- Joseph played in 32 games for the Crusaders last year as a junior, starting three times.

- Joseph averaged 5.7 points and 2.9 rebounds per game while playing an average of 22 minutes per contest.

- Joseph recorded 1.1 steals/game within Horizon League play, good for 12th in the league.

Micah Bradford

- Bradford set a new career best for the third straight game, finishing with a Valpo season-best nine assists at UNI last time out to go with eight points.

- Bradford broke his then-career high with seven assists in the win over Drake.

- Bradford set a then-career high with six assists, matched his career high with five rebounds and scored eight points in the win over SIU.

- Bradford recorded eight points, three assists and a pair of steals at Bradley.

- Bradford finished with eight points in the win at Santa Clara.

- Bradford tallied nine points, four rebounds and three assists without comitting a turnover at Northwestern.

- Bradford scored eight points apiece in three consecutive games against SIUE, Southeastern Louisiana and Samford.

- Bradford led all players and set a new career high with 20 points (8-12 FG) in the season-opening victory over North Park.

- Bradford appeared in all 33 games for the Crusaders as a freshman, averaging 4.0 points in 14 minutes per game.

- Bradford started 11 consecutive Horizon League contests for Valpo Jan. 12-Feb. 17, a stretch during which the Crusaders went 9-2.

John Kiser

- Kiser has missed the Crusaders' last five games due to injury.

- Kiser scored six points and grabbed a team-best six rebounds in the win at Santa Clara.

- Kiser made his first start of the season at Northwestern.
- Kiser tallied five points and six rebounds in the win over Samford.

- Kiser narrowly missed a double-double against Trinity Christian, setting new career highs with nine points and nine rebounds.

- Kiser matched his then-career best in the season opener against North Park, scoring eight points off the bench while adding four rebounds.

- Kiser, a walk-on last year as a freshman, received a scholarship prior to this season.
- Kiser saw action in 25 games in his first season with the Crusaders.

- Kiser played an average of 9.8 minutes/game, a mark which increased to 15.4 minutes/game over the season's final 10 games.

Derrik Smits

- Smits reached double figures for the third time in the last four games versus Drake, recording 10 points and four rebounds in the victory.

- Smits finished with 11 points and five rebounds in the win over SIU.
- Smits tallied 10 points in 19 minutes off the bench versus Missouri State.
- Smits led all players with seven rebounds and scored seven points at UC Riverside.

- Smits set a new career best with six made free throws and finished with 12 points and six rebounds at Ball State.

- Smits went 6-for-6 from the floor, setting a new career high with six made field goals, and finished with 12 points and six rebounds versus SE LA.

- Smits was a perfect 5-of-5 from the field for 10 points and set a new career high with eight rebounds in the win over Trinity Christian.

Smits set a new career best in the win over North Park in the season opener with 14 points.
Smits appeared in all 33 games for the Crusaders during his first season of action,

starting 15 consecutive games Dec. 28-Feb. 17. - Smits averaged 3.4 points and 2.2 rebounds per game in 12.8 minutes per game of play.

Jaume Sorolla

- Sorolla hit all four of his field goal attempts for nine points last time out at UNI.
- Sorolla tallied nine points in 17 minutes off the bench in the win over Drake.
- Sorolla set a new career high with 17 points (5-6 FG; 7-8 FT) in just 12 minutes of action in the win over SIU.
- Sorolla set a season high, leading all players with 10 rebounds at #21/21 Purdue.
- Sorolla recorded a then-career high with 16 points (5-6 FG; 6-7 FT) and also grabbed eight boards in the win over Utah State.

- Sorolla tallied eight points and tied for team-high honors with eight rebounds in the win over UNCW.

- Sorolla played in 32 games for the Crusaders during his freshman season, starting on nine occasions.

- Sorolla scored in double figures five times and grabbed at least 10 rebounds twice.

- Sorolla stepped up his game within Horizon League play, averaging 6.9 points and 4.9 rebounds per game on 54.8% shooting.

Bakari Evelyn

- Evelyn hit four 3-pointers en route to a team-high 19 points and also set a season high with four steals last time out at UNI.

- Evelyn went 4-for-5 from 3-point range and finished with 14 points and four assists in the win over SIU.

- Evelyn set a career best by making his first five 3-point attempts, ultimately going 7-of-8 from the field and tying for team-high honors with 19 points at Indiana State.

- Evelyn finished with 11 points and four assists in the win at Santa Clara.
- Evelyn posted 14 points, five rebounds and six assists at Ball State.
- Evelyn was named co-MVP of the Savannah Invitational.

- Evelyn recorded 13 points and six assists in the victory over Kent State, and then smashed his career high with 30 points (8-11 FG; 3-4 3PT; 11-12 FT) in the win over UNCW, while also grabbing eight rebounds.

- Evelyn finished with 14 points for the second straight game versus SE LA.
- Evelyn tallied 14 points and seven assists in the win at SIUE the first Crusader to reach those marks in the same game since 2010.

- Evelyn is eligible for the first time for the Crusaders this year after sitting out last year following his transfer from Nebraska.

- Evelyn appeared in 18 games as a freshman for the Cornhuskers.

- Evelyn played as a high school senior for Hillcrest (Ariz.) Academy, averaging 25.4 points, 5.3 rebounds and 4.3 assists per game.

Markus Golder

- Golder finished with a season-best 18 points last time out at UNI (7-11 FG; 3-5 3PT) and also paced the Crusaders with six rebounds.

- Golder went 4-of-5 from the field and 5-of-5 from the foul line in a season-high

32 minutes versus SIU, finishing with 13 points, four rebounds and four assists. - Golder reached double figures for the first time in MVC play at Bradley, recording

- 11 points to go with three rebounds and three assists.
- Golder registered 12 points, five rebounds and four assists in the win at Santa Clara.
- Golder finished with 10 points and six rebounds at Northwestern.
- Golder finished with eight points and seven rebounds in his first career start at Ball State. - Golder hit 5-of-7 from the field in a 15-point effort in the victory over Kent State.
- Golder finished with 11 points and six rebounds in the win over Samford.
- Golder posted 10 points and five rebounds in the win at SIUE, becoming the first
- Crusader since 2009 to open his Valpo career with three straight double-figure games.
- Golder scored 17 points on 6-of-9 shooting and added four rebounds, three assists and three blocks in the victory over Trinity Christian.

- Golder debuted for the Crusaders with a 12-point, 10-rebound double-double in



2017-18 Valparaiso University Men's Basketball

Contact: AARON LEAVITT Aaron.Leavitt@valpo.edu

Office: 219.464.6953 Cell: 219.476.6680 www.valpoathletics.com Valpo Sports Media Relations Athletics-Recreation Center 1009 Union Street Valparaiso IN 46383

the win over North Park.

- Golder comes to Valpo after playing last season at North Idaho College.
- Golder averaged 18.9 points per game on 55%/39%/81% shooting and 6.6 rebounds per game last season for NIC.

Parker Hazen

- Hazen knocked down both of his field goal attempts in the win over Kent State.
- Hazen scored eight points in the victory over Trinity Christian.
- Hazen was ranked seventh in his class in the state of Indiana by ESPN.
- Hazen was named an Indiana Junior All-Star following his stellar 2015-16 season for Columbia City.

Marten Linssen

- Linssen pulled down five rebounds apiece in 11 minutes at Northwestern and in 18 minutes at Indiana State.

- Linssen played a key 21 minutes off the bench in the win over Kent State, posting 12 points (5-5 FG) and seven rebounds.

- Linssen pulled down 14 rebounds over his first three games as a Crusader.
- Linssen played previously for Bayer Giants Leverkusen, splitting time between their Pro B squad and their NBBL youth team.
- Linssen was a member of the 2017 NBBL All-Star Team, averaging 12.8 points and 8.9 rebounds per game.
- Linssen was a member of the fourth-place u18 German national team at the 2016 u18 European Championships.

Mileek McMillan

- McMillan made his first career start versus Missouri State, finishing with six points and three rebounds.
- McMillan tallied six points at UC Riverside.
- McMillan scored all seven of his points in the second half and came up with a key block versus Samford.
- McMillan was a key contributor to Merrillville's success as a junior, averaging nearly seven rebounds per game for the Pirates as they finished the year with a 22-2 record.
- McMillan stood out at the Indiana Top 80 camp last October, being named the camp's Mr. Defender.

Ryan Fazekas

- Fazekas is a transfer from Providence who will sit out this season and have two years of eligibility remaining.

- Fazekas appeared in 58 games in his two years with the Friars, making 19 starts.

- Fazekas was named an Indiana All-Star following his senior year at Marquette Catholic H.S., as well as a Indiana Junior All-Star after junior campaign.

Steven Helm

- Helm is a transfer from Carroll College who will sit out this season and have three years of eligibility remaining.

Helm averaged 6.3 points per game in 17.8 minutes per game as a freshman for Carroll in 2016-17.
Helm led the state in free throw shooting as a senior at Valparaiso H.S. and averaged a team-high 16.1 ppg.

Valpo When...

Playing at home7-122-3 9-13Outrebounding opponents10-2 1-632-4 3-12Playing on the road2-79-13 9-13Outrebounded by opponents1-63-12Playing at a neutral site2-04-1Outscoring opponents1-63-12Playing at night (5 p.m. or later local)9-626-13Outscored by opponents0-80-17Playing during the day (noon-4:59 p.m.)2-29-4Better FG% than opponents11-131-4Playing during the morning (before noon)0-00-0Worse FG% than opponents0-74-13Leading at halftime10-229-2Better FT% than opponents8-225-6Trailing at halftime0-55-14Fewer turnovers than opponents5-316-7Playing in November8-015-1Scoring 80 or more points6-017-1Playing in December1-65-8Scoring 70-79 points5-314-5Playing in January2-29-3Scoring 60-69 points0-30-6Playing in March0-00-2Opponents score 80 or more points6-115-1Playing on Sunday1-16-2Opponents score 70-79 points2-38-5Playing on Monday2-05-00-1Opponents score 80 or more points0-42-10Opponents score 70-79 points2-38-515-115-10010-1Playing on Monday2-05-00-10-10-100-1<	20	17-18	Under Lottich		2017-18	Under Lottich
Playing on the road2-79-13 2-0Outrebounded by opponents1-63-12Playing at a neutral site2-04-1Outscoring opponents11-035-0Playing at night (5 p.m. or later local)9-626-13Outscoring opponents0-80-17Playing during the day (noon-4:59 p.m.)2-29-4Better FG% than opponents11-131-4Playing during the morning (before noon)0-00-0Worse FG% than opponents0-74-13Leading at halftime1-11-11-1Worse FT% than opponents8-225-6Tied at halftime0-55-14Fewer turnovers than opponents5-316-7Playing in November8-015-1Scoring 80 or more points5-314-5Playing in December1-65-8Scoring 60-69 points0-24-5Playing in February0-06-3Scoring 60-69 points0-30-6Playing in March0-00-2Opponents score 80 or more points6-115-1Playing on Sunday1-16-2Opponents score 80 or more points0-30-6Playing on Monday2-05-0Opponents score 80 or more points6-115-1Playing on Wednesday2-04-115-1000-1Playing on Monday2-05-0Opponents score 80 or more points0-30-6Playing on Wednesday2-24-3Game decided by 5 points or less0-23-4	Playing at home	7-1	22-3	Outrebounding opponents		
Playing at night (5 p.m. or later local)9-6 $26-13$ Outscoring opponents $11-0$ $35-0$ Playing during the day (noon-4:59 p.m.)2-29-4Better FG% than opponents $0-8$ $0-17$ Playing during the morning (before noon)0-00-00-0Worse FG% than opponents $11-1$ $31-4$ Playing at halftime10-229-2Better FG% than opponents $0-7$ 4.13 Leading at halftime1-11-1Worse FG% than opponents $8-2$ $25-6$ Tied at halftime0-5 $5-14$ Fewer turnovers than opponents $3-6$ $10-11$ Trailing at halftime0-5 $5-14$ Fewer turnovers than opponents $5-3$ $16-7$ Playing overtime0-00-1Scoring 80 or more points $6-0$ $17-1$ Playing in November $8-0$ $15-1$ Scoring 80 or more points $6-0$ $17-1$ Playing in December $1-6$ $5-8$ Scoring 70-79 points $5-3$ $14-5$ Playing in February0-0 $6-3$ Scoring 60-69 points $0-3$ $0-6$ Playing in March0-0 $0-2$ $0-6$ $0-6$ $0-6$ $0-6$ Playing on Sunday $1-1$ $6-2$ $0pponents score 70-79 points2-38-5Playing on Monday2-05-00pponents score 60-69 points6-115-1Playing on Sunday1-16-20pponents score 60-69 points6-115-1Playing on Monday2-05-00pponents score 60$	Playing on the road	2-7	9-13	Outrebounded by opponents	1-6	3-12
Playing at night (5 p.m. or later local)9-6 $26-13$ Outscored by opponents0-80-17Playing during the day (noon-4:59 p.m.)2-29-4Better FG% than opponents11-131-4Playing during the morning (before noon)0-00-0Worse FG% than opponents0-74-13Leading at halftime10-229-2Better FT% than opponents8-225-6Tied at halftime1-11-1Worse FG% than opponents3-610-11Trailing at halftime0-55-14Fewer turnovers than opponents5-316-7Playing overtime0-00-1Fewer turnovers than opponents5-518-10Playing in November8-015-1Scoring 80 or more points6-017-1Playing in December1-65-8Scoring 70-79 points5-314-5Playing in February0-06-3Scoring 60-69 points0-24-5Playing in March0-00-20-20-60-60-6Playing on Sunday1-16-2Opponents score 80 or more points0-42-10Opponents score 70-79 points2-38-50pponents score 60-69 points3-010-1Playing on Monday2-05-00-00-10pponents score 80 or more points0-1Playing on Wednesday2-24-3Game decided by 5 points or less0-23-4	Playing at a neutral site	2-0	4-1			
Playing during the day (noon-4:59 p.m.)2-29-4Better FG% than opponents11-131-4Playing during the morning (before noon)0-00-00-0Worse FG% than opponents0-74-13Leading at halftime10-229-2Better FT% than opponents8-225-6Tied at halftime1-11-1Worse FT% than opponents3-610-11Trailing at halftime0-55-14Fewer turnovers than opponents5-316-7Playing overtime0-00-1Fewer turnovers than opponents5-314-5Playing in November8-015-1Scoring 80 or more points6-017-1Playing in December1-65-8Scoring 70-79 points5-314-5Playing in February0-06-3Scoring 10-79 points0-30-6Playing in March0-00-20000Playing on Sunday1-16-20pponents score 80 or more points6-115-1Playing on Tuesday2-05-00pponents score 80 or more points0-30-6Playing on Wednesday2-04-10010-1						
Playing during the day (noon-4:59 p.m.) $2-2$ $9-4$ Better FG% than opponents $11-1$ $31-4$ Playing during the morning (before noon) $0-0$ $0-0$ $0-0$ Worse FG% than opponents $0-7$ $4-13$ Leading at halftime $10-2$ $29-2$ Better FT% than opponents $8-2$ $25-6$ Tied at halftime $1-1$ $1-1$ Worse FT% than opponents $3-6$ $10-11$ Trailing at halftime $0-5$ $5-14$ Fewer turnovers than opponents $5-3$ $16-7$ Playing overtime $0-0$ $0-1$ Fewer turnovers than opponents $5-3$ $16-7$ Playing in November $8-0$ $15-1$ Scoring 80 or more points $6-0$ $17-1$ Playing in December $1-6$ $5-8$ Scoring 70-79 points $5-3$ $14-5$ Playing in February $0-0$ $0-2$ $0-6$ $0-3$ $0-6$ $0-6$ Playing on Sunday $1-1$ $6-2$ $0pponents score 80 or more points0-42-10Opponents score 70-79 points2-38-50-60-115-1Playing on Monday2-05-00pponents score 60-69 points2-38-5Playing on Wednesday2-04-100-110-1Playing on Wednesday2-24-300-23-4$	Playing at night (5 p.m. or later local)	9-6	26-13	Outscored by opponents	0-8	0-1/
Playing during the morning (before noon) $0-0$ $0-0$ $0-0$ Worse FG% than opponents $0-7$ $4-13$ Leading at halftime $10-2$ $29-2$ Better FT% than opponents $8-2$ $25-6$ Tied at halftime $1-1$ $1-1$ Worse FT% than opponents $3-6$ $10-11$ Trailing at halftime $0-5$ $5-14$ Fewer turnovers than opponents $5-3$ $16-7$ Playing overtime $0-0$ $0-1$ Fewer turnovers than opponents $5-3$ $16-7$ Playing in November $8-0$ $15-1$ Scoring 80 or more points $6-0$ $17-1$ Playing in December $1-6$ $5-8$ Scoring 70-79 points $5-3$ $14-5$ Playing in January $2-2$ $9-3$ Scoring 60-69 points $0-2$ $4-5$ Playing in February $0-0$ $6-3$ Scoring less than 60 points $0-2$ $4-5$ Playing on Sunday $1-1$ $6-2$ Opponents score 80 or more points $0-4$ $2-10$ Playing on Monday $2-0$ $5-0$ Opponents score 60-69 points $6-1$ $15-1$ Playing on Wednesday $2-2$ $4-3$ Game decided by 5 points or less $0-2$ $3-4$		2-2	9-4	Better EG% than opponents	11_1	31_/
Leading at halftime10-229-2Better FT% than opponents8-225-6Tied at halftime1-11-1Worse FT% than opponents3-610-11Trailing at halftime0-55-14Worse FT% than opponents3-610-11Playing overtime0-00-1Fewer turnovers than opponents5-316-7Playing in November8-015-1Scoring 80 or more points6-017-1Playing in December1-65-8Scoring 70-79 points5-314-5Playing in February0-06-3Scoring 60-69 points0-24-5Playing in March0-00-20-24-50-615-1Playing on Sunday1-16-2Opponents score 80 or more points6-115-1Playing on Tuesday2-05-0Opponents score 60-69 points6-115-1Playing on Wednesday2-24-3Game decided by 5 points or less0-23-4	Playing during the morning (before noon)	0-0	0-0			
Tied at halftime1-11-11-1Worse FT% than opponents3-610-11Trailing at halftime0-55-14Fewer turnovers than opponents5-316-7Playing overtime0-00-1Fewer turnovers than opponents5-316-7Playing in November8-015-1Scoring 80 or more points6-017-1Playing in December1-65-8Scoring 70-79 points5-314-5Playing in January2-29-3Scoring 60-69 points0-24-5Playing in February0-06-3Scoring less than 60 points0-30-6Playing on Sunday1-16-2Opponents score 80 or more points6-115-1Playing on Tuesday2-05-0Opponents score 60-69 points6-115-1Playing on Wednesday2-24-3Game decided by 5 points or less0-23-4				Worse i Gyo man opponents	0 /	1 15
Trailing at halftime0-55-14 0-0Fewer turnovers than opponents5-316-7 Nore turnovers than opponentsPlaying in November8-015-1Scoring 80 or more points6-017-1Playing in December1-65-8Scoring 70-79 points5-314-5Playing in January2-29-3Scoring 60-69 points0-24-5Playing in February0-06-3Scoring less than 60 points0-30-6Playing on Sunday1-16-2Opponents score 80 or more points6-115-1Playing on Tuesday2-05-0Opponents score 60-69 points0-115-1Playing on Wednesday2-24-3Game decided by 5 points or less0-23-4	Leading at halftime	10-2	29-2	Better FT% than opponents	8-2	25-6
Playing overtime $0-0$ $0-1$ Fewer turnovers than opponents $5-3$ $16-7$ More turnovers than opponentsPlaying in November $8-0$ $15-1$ Scoring 80 or more points $6-0$ $17-1$ Playing in DecemberPlaying in December $1-6$ $5-8$ Scoring 70-79 points $5-3$ $14-5$ Playing in JanuaryPlaying in January $2-2$ $9-3$ Scoring 60-69 points $0-2$ $4-5$ Playing in FebruaryPlaying in February $0-0$ $6-3$ Scoring less than 60 points $0-3$ $0-6$ Playing on Sunday $1-1$ $6-2$ Opponents score 80 or more points $0-4$ $2-10$ Playing on Sunday $1-1$ $6-2$ Opponents score 70-79 points $2-3$ $8-5$ Playing on Monday $2-0$ $5-0$ Opponents score 60-69 points $3-0$ $10-1$ Playing on Wednesday $2-2$ $4-3$ Game decided by 5 points or less $0-2$ $3-4$	Tied at halftime	1-1	1-1	Worse FT% than opponents	3-6	10-11
Playing overtime0-00-1More turnovers than opponents5-518-10Playing in November8-015-1Scoring 80 or more points6-017-1Playing in December1-65-8Scoring 70-79 points5-314-5Playing in January2-29-3Scoring 60-69 points0-24-5Playing in February0-06-3Scoring less than 60 points0-30-6Playing on March0-00-200-20Playing on Sunday1-16-2Opponents score 70-79 points2-38-5Playing on Monday2-05-0Opponents score 60-69 points6-115-1Playing on Wednesday2-04-100-110-1Playing on Wednesday2-24-3Game decided by 5 points or less0-23-4	Trailing at halftime	0-5	5-14			
Playing in November8-015-1Scoring 80 or more points6-017-1Playing in December1-65-8Scoring 70-79 points5-314-5Playing in January2-29-3Scoring 60-69 points0-24-5Playing in February0-06-3Scoring less than 60 points0-30-6Playing on Sunday1-16-2Opponents score 80 or more points0-42-10Playing on Sunday1-16-2Opponents score 60-69 points6-115-1Playing on Monday2-05-0Opponents score 60-69 points3-010-1Playing on Wednesday2-24-3Game decided by 5 points or less0-23-4	Playing overtime	0-0	0-1			
Playing in December1-65-8Scoring 70-79 points5-314-5Playing in January2-29-3Scoring 60-69 points0-24-5Playing in February0-06-3Scoring less than 60 points0-30-6Playing on Sunday1-16-2Opponents score 80 or more points0-42-10Playing on Sunday1-16-2Opponents score 70-79 points2-38-5Playing on Monday2-05-0Opponents score 60-69 points6-115-1Playing on Tuesday2-04-100-110-1Playing on Wednesday2-24-3Game decided by 5 points or less0-23-4				More turnovers than opponents	5-5	18-10
Playing in December1-65-8Scoring 70-79 points5-314-5Playing in January2-29-3Scoring 60-69 points0-24-5Playing in February0-06-3Scoring less than 60 points0-30-6Playing on Sunday1-16-2Opponents score 80 or more points0-42-10Playing on Monday2-05-0Opponents score 60-69 points6-115-1Playing on Tuesday2-04-100-10Playing on Wednesday2-24-3Game decided by 5 points or less0-23-4	Playing in November	8-0	15-1	Scoring 80 or more points	6-0	17-1
Playing in January2-29-3Scoring 60-69 points0-24-5Playing in February0-06-3Scoring less than 60 points0-30-6Playing in March0-00-20-00-20-0Playing on Sunday1-16-2Opponents score 80 or more points0-42-10Playing on Monday2-05-0Opponents score 60-69 points6-115-1Playing on Tuesday2-04-10-10-10-1Playing on Wednesday2-24-3Game decided by 5 points or less0-23-4		1-6	5-8	Scoring 70-79 points		
Playing in February0-06-3Scoring less than 60 points0-30-6Playing in March0-00-20-2Opponents score 80 or more points0-42-10Playing on Sunday1-16-2Opponents score 70-79 points2-38-5Playing on Monday2-05-0Opponents score 60-69 points6-115-1Playing on Tuesday2-04-10010-1Playing on Wednesday2-24-3Game decided by 5 points or less0-23-4		2-2		Scoring 60-69 points		
Playing in March0-00-2Opponents score 80 or more points0-42-10Playing on Sunday1-16-2Opponents score 70-79 points2-38-5Playing on Monday2-05-0Opponents score 60-69 points6-115-1Playing on Tuesday2-04-1Opponents score less than 60 points3-010-1Playing on Wednesday2-24-3Game decided by 5 points or less0-23-4		0-0	6-3			
Playing on Sunday1-16-2Opponents score 70-79 points2-38-5Playing on Monday2-05-0Opponents score 60-69 points6-115-1Playing on Tuesday2-04-1Opponents score less than 60 points3-010-1Playing on Wednesday2-24-3Game decided by 5 points or less0-23-4	Playing in March	0-0	0-2			
Playing on Sunday1-16-2Opponents score 60-69 points6-115-1Playing on Monday2-05-0Opponents score less than 60 points3-010-1Playing on Wednesday2-24-3Game decided by 5 points or less0-23-4						
Playing on Monday2-05-0Opponents score 60-69 points6-115-1Playing on Tuesday2-04-1Opponents score less than 60 points3-010-1Playing on Wednesday2-24-3Game decided by 5 points or less0-23-4	Playing on Sunday	1-1	6-2			
Playing on Tuesday2-04-1Opponents score less than oo points3-010-1Playing on Wednesday2-24-3Game decided by 5 points or less0-23-4	Playing on Monday	2-0	5-0			
Playing on Wednesday2-24-3Game decided by 5 points or less0-23-4		2-0	4-1	Opponents score less than 60 points	5-0	10-1
		2-2	4-3	Game decided by 5 points or less	0-2	3-4
Playing on Thursday 0-3 3-5 Game decided by 6-10 points 4-2 11-3	Playing on Thursday	0-3	3-5	Game decided by 6-10 points	4-2	11-3
Playing on Friday 2-0 6-2 Game decided by 11-15 points 1-1 6-3		2-0	6-2			
Playing on Saturday 2-2 7-4 Game decided by more than 15 points 6-3 15-7	5 6 5	2-2	7-4		6-3	15-7

Superlatives

Double-Digit Scoring:

Valpo - 56. (Evelyn-11; Walker-11; Golder-10; Joseph-7; Smits-7; Burton-6; Sorolla-2; Bradford-1; Linssen-1) Opponents - 51.

Double-Digit Rebounding:

Valpo - 3. (Golder-1; Joseph-1; Sorolla-1) Opponents - 7.

Double Doubles:

Valpo - 1. (Golder-1) Opponents - 5.

Dunks:

Valpo - 37. (Golder-11; Sorolla-7; Smits-6; Burton-3; Hazen-3; Walker-3; Kiser-2; McMillan-2) Opponents - 17.



2017-18 Valparaiso University Men's Basketball

Contact: AARON LEAVITT Aaron.Leavitt@valpo.edu

Office: 219.464.6953 Cell: 219.476.6680 www.valpoathletics.com

Valpo Sports Media Relations Athletics-Recreation Center 1009 Union Street Valparaiso IN 46383

2017-18 Valparaiso Men's Basketball Roster

#	Name	Pos.	Ht.	Wt.	Yr.	Hometown/High School [Prev. School]
0	Parker Hazen	F	6-7	210	Fr.	Columbia City, Ind./Columbia City
1	Micah Bradford	G	6-2	155	So.	Bourbonnais, Ill./Bradley-Bourbonnais
2	Tevonn Walker	G	6-2	210	Sr.	Montreal, Quebec/Vanier College
3	Max Joseph	G	6-2	210	Sr.	Montreal, Quebec/Vanier College
4	Bakari Evelyn	G	6-2	180	R-So.	Detroit, Mich./Hillcrest [Ariz.] Academy/Southfield Christian [Nebraska]
5	Markus Golder	G/F	6-6	195	R-So.	Portland, Ore./Clackamas [North Idaho]
12	Marten Linssen	F	6-8	240	Fr.	Dusseldorf, Germany/Schloss-Gymnasium Benrath
14	Jaume Sorolla	С	7-0	245	So.	Tortosa, Spain/Sunrise Christian [Kan.] Academy
15	Steven Helm	G	6-2	180	So.*	Valparaiso, Ind./Valparaiso [Carroll]
21	Derrik Smits	С	7-2	240	R-So.	Zionsville, Ind./Zionsville
23	Mileek McMillan	F	6-8	220	Fr.	Merrillville, Ind./Merrillville
33	John Kiser	G/F	6-5	205	So.	Noblesville, Ind./Noblesville
35	Ryan Fazekas	G/F	6-8	215	Jr.*	Chesterton, Ind./Marquette Catholic [Providence]
	* - in	dicates pla	iver musi	t sit out th	ne 2017-18	8 season due to NCAA transfer regulations

indicates player must sit out the 2017-18 season due to NCAA transfer regulations

Coaching Staff

Head Coach: Matt Lottich (Stanford, 2004) – 2nd season Associate Head Coach: Luke Gore – 16th season Assistant Coaches: **David Ragland** – 2nd season; **Emanuel Dildy** -1^{st} season Director of Basketball Operations: **Joel Zimba** – 2nd season Strength and Conditioning Coach: **Derek Bol** - 6th season

Among the Missouri Valley **Conference Leaders**

Individual Leaders	(among top 5)
--------------------	---------------

Max Joseph	Steals	5th	1.4
Tevonn Walker	Steals	2nd	2.3
_			
Te	am Leaders (a	mong top 3)	
Steals		1st	8.0
Rebounding Offense		2nd	36.9
Rebounding Mar	2nd	+3.9	
Scoring Margin	3rd	+5.4	
3-Point Pct. Defense		3rd	.316

Pronunciation Guide

Bakari Evelyn - buh-KAR-ee EE-vuh-lynn John Kiser - KY-zer Marten Linssen – LYNN-sen Matt Lottich - lot-ICK Mileek McMillan - muh-LEEK

Jaume Sorolla - HAO-may [or goes by Jay] suh-ROY-uh Tevonn Walker - tuh-VONN (First syllable sounds like the Le in LeBron)

Valpo Versus Missouri State

All-time series: Missouri State leads 15-7 At Valpo: Missouri State leads 8-3 At Missouri State: Missouri State leads 6-4 At neutral site: Missouri State leads 1-0 Current streak: Missouri State W1 Current streak at Valpo: Missouri State W1 Current streak at Missouri State: Valpo W2 Last 10 meetings: Tied 5-5

Date	Site	W/L	Score
Dec. 31, 2017	Valparaiso, Ind.	L	67-50
Dec. 10, 2016	Springfield, Mo.	W	84-81
Dec. 19, 2015	Valparaiso, Ind.	W	74-45
Dec. 15, 2012	Springfield, Mo.	W	62-54
Feb. 19, 2011	Valparaiso, Ind.	W	80-67
Feb. 17, 1990	Valparaiso, Ind.	L	76-60
Jan. 20, 1990	Springfield, Mo.	L	73-56
Mar. 7, 1989	Springfield, Mo.	L	82-50
Feb. 27, 1989	Springfield, Mo.	W	62-59
Jan. 30, 1989	Valparaiso, Ind.	L	76-58



²⁰¹⁷⁻¹⁸ Valparaiso University Men's Basketball

Contact: AARON LEAVITT Aaron.Leavitt@valpo.edu **Office:** 219.464.6953 **Cell:** 219.476.6680 www.valpoathletics.com Valpo Sports Media Relations Athletics-Recreation Center 1009 Union Street Valparaiso IN 46383



Matt Lottich Head Coach 2nd Season * Stanford, 2004 35-17 Overall and at Valpo

Matt Lottich continued the Valparaiso University men's basketball program's run of success in his first season as head coach of the Crusaders, and is poised to keep the program at a high level as he enters his second season in charge in 2017-2018.

In his first season at the helm of the Crusader men's basketball program, Lottich guided Valpo to its fifth Horizon League regular season championship in the last six years as he led the Crusaders to 24 wins and

an at-large berth into the NIT. Lottich's inaugural season as head coach was highlighted by a home win over a nationally-ranked Rhode Island squad, as well as neutral-site wins over Alabama and BYU to capture the MGM Grand Main Event.

Lottich coached the Horizon League Player of the Year and an NABC Third Team All-American in Alec Peters, guiding the senior as he closed out one of the top careers in program history. Peters enjoyed his finest season as a senior, ranking among the top-20 in the nation in both scoring and rebounding and breaking five of Valpo's career records.

Lottich was hired as the 22nd head coach in the history of the Valpo men's basketball program in April of 2016. Lottich, who had served the previous three seasons as an assistant coach on the Crusaders' staff, became just the program's fifth head coach in the last 36 years.

Lottich arrived at Valparaiso University in summer 2013 and helped guide the Crusaders to 78 victories over his three seasons as an assistant. Valpo won two Horizon League regular season championships and one league tournament title over those three years.

The Crusaders recorded the top two victory totals in program history over Lottich's final two years as an assistant. Valpo broke the previous school record for wins in a season during the 2014-2015 campaign, winning 28 games and earning a berth in the NCAA Tournament. Then, the 2015-2016 season saw Valpo win a program-record 30 games and advance to the NIT championship game at Madison Square Garden.

Lottich brings nearly a decade of professional playing experience to the head coaching position at Valparaiso University. Lottich spent eight years playing professionally in Japan for the Oita Heat Devils and the Osaka Evessa, earning All-Star recognition four times. He also played one season in Germany in the Bundesliga for the Dusseldorf Giants, played one season in New Zealand in the NBL for the Harbor Heat and was a member of the New Jersey Nets' summer league team in 2004.

Lottich played collegiately at Stanford University from 2000 through 2004. As a senior in 2003-2004, he helped lead the Cardinal to the Pac-10 title while earning NABC All-Star plaudits, awarded to the top-15 seniors in college basketball. He was also a member of the Wooden Award midseason watch list and was an Honorable Mention All Pac-10 selection as a senior. Lottich was also a member of the program's conference championship squad as a freshman in 2000-2001 and still ranks among Stanford's single-season and career leaders in 3-pointers made.

Off the court, Lottich came to Valpo from the National Collegiate Scouting Association, where he started in January 2013. Lottich ascended to the position of head scout during his time with the NCSA, which helps high school athletes navigate the world of college recruiting. Lottich also co-founded the TEAM Life Skills basketball camp in 2004 and spent nine years managing and developing the camp.

Lottich played his prep basketball at New Trier [III.] H.S., where he was named the Chicago Tribune Athlete of the Year in 2000 and holds the distinction of being the program's all-time leading scorer. Lottich graduated from Stanford University in 2004 and currently resides in Valparaiso with his wife, Kylan, and their four children: Grace, Matthan, Christian and Landon.

Valparaiso University Men's Basketball

Contact: AARON LEAVITT Aaron.Leavitt@valpo.edu **Office:** 219.464.6953 **Cell:** 219.476.6680 www.valpoathletics.com Valpo Sports Media Relations Athletics-Recreation Center 1009 Union Street Valparaiso IN 46383

#0 Parker Hazen Forward * 6'7" * 210 lbs. * Freshman Columbia City, Ind. Columbia City H.S.



2017-18: Earned starting assingment in his first career game Nov. 10 against North Park, tallying two points and two rebounds ... went on to start each of his first 10 games ... hit both of his field goal attempts in finishing with eight points in Nov. 13 win over Trinity Christian ... grabbed three rebounds in Nov. 19

win over Southeastern Louisiana ... knocked down both of his field goal attempts to finish with four points Nov. 24 in win against Kent State ... pulled down four rebounds in Nov. 28 win over Utah State ... tallied three points and four rebounds off the bench in Dec. 18 win over Santa Clara.

Prep: Ranked seventh in his class in the state of Indiana by ESPN ... named an Indiana Junior All-Star following his stellar 2015-16 season for Columbia City ... averaged 15.8 points and 6.6 rebounds per game as a junior, helping to lead Columbia City to its second consecutive sectional title ... played Spiece Indy Heat program in the Nike EYBL.


Personal: Son of Dave and Kathleen Hazen ... major is exercise science.

Points	8, Trinity Christian (11/13/17)
Rebounds	4, twice (M.R. 12/18/17)
Assists	1, four times (M.R. 11/28/17)
Steals	1, at Santa Clara (12/18/17)
Blocks	1, at #21/21 Purdue (12/7/17)
FG Made	2, twice (M.R. 11/24/17)
3PT Made	
FT Made	4, Trinity Christian (11/13/17)

Valparaiso University Men's Basketball

Contact: AARON LEAVITT Aaron.Leavitt@valpo.edu **Office:** 219.464.6953 **Cell:** 219.476.6680 www.valpoathletics.com Valpo Sports Media Relations Athletics-Recreation Center 1009 Union Street Valparaiso IN 46383

#1 Micah Bradford Guard * 6'2" * 155 lbs. * Sophomore Bourbonnais, III. Bradley-Bourbonnais H.S.



2017-18: Opened season Nov. 10 against North Park with a career-high 20 points off the bench to lead the Crusaders ... also set new career best by hitting eight field goals (8-12) in just 16 minutes of action ... tallied five points and two steals in Nov. 13 win over Trinity Christian ... finished with eight points and a

pair of assists in win at SIUE Nov. 15 ... scored eight points - including two 3-pointers - in Nov. 19 victory over Southeastern Louisiana ... tallied eight points and four rebounds in win over Samford Nov. 21 ... scored five key points late in the first half of Nov. 25 win over UNCW ... finished with nine points, four rebounds and three assists without committing a turnover Dec. 14 at Northwestern ... knocked down pair of 3-pointers in eight-point effort in win at Santa Clara Dec. 18 ... scored eight points while also tallying three assists and two steals Jan. 3 at Bradley ... scored eight points, set a new career high with six assists and matched his career best with five rebounds in Jan. 6 win over Southern Illinois ... surpassed career high in the assist column the next time out, handing out seven assists - six of which came in the first half - of Jan. 10 win over Drake ... again broke his career high mark for assists for a third straight game Jan. 13 at UNI, dishing out a game-high nine assists to go with eight points.

2016-17: Appeared in all 33 games for the Crusaders as a freshman, starting on 11 occasions ... averaged 4.0 points in 14 minutes per game ... scored in double figures three times ... started 11 consecutive Horizon League contests for Valpo Jan. 12-Feb. 17, a stretch during which the Crusaders went 9-2 ... opened career with seven points in 14 minutes of run Nov. 11 versus Southern Utah ... tallied 12 points in Nov. 14 win over Coppin State, including a 4-for-4 effort from the foul line ... also grabbed a season-high five rebounds in the win over the Eagles, a mark he would match Feb. 2 at Milwaukee ... scored eight points apiece in wins over Indiana State (Dec. 17) and Chicago State (Dec. 28) ... made first career start at Youngstown State Jan. 12 ... poured in 11 points in Jan. 16 victory over Green Bay ... knocked down a trio of 3-pointers in win against Northern Kentucky Jan. 29 ... scored season-high 14 points in Feb. 2 victory at Milwaukee, going 5-of-8 from the field - including 3-for-4 from 3-point range - in a season-high 32 minutes of action ... handed out season-best four assists and tallied a pair of steals in Feb. 19 win at Detroit Mercy, as well as recording his first career dunk ... came up with highlight reel play against the Titans as well, hitting a 65-footer that didn't count at halftime buzzer as it ricocheted off of the shot clock before falling through the basket.

Prep: A four-year letterwinner for the Boilermakers ... All-Area choice as a senior, averaged 19.2 points, 5.2 rebounds, 3.9 assists and 3 steals per game ... two-time All-Conference selection ... averaged 21 points per game as a junior ... ranked among the top-20 prospects in the Illinois Class of 2016 ... finished career as Bradley-Bourbonnais' all-time leading scorer.

Personal: Son of Barry and Aisha Bradford ... undecided upon major.

CAREER HIGHS

Points	20, North Park (11/10/17)
Rebounds	5, three times (M.R. 1/6/18)
Assists	9, at UNI (1/13/18)
Steals	2, five times (M.R. 1/10/18)
Blocks	1, at UC Riverside (12/20/17)
FG Made	8, North Park (11/10/17)
3PT Made	3, twice (M.R. 2/2/17)
FT Made	4, Coppin St. (11/14/16)

Points	20, North Park (11/10/17)
Rebounds	5, Southern Illinois (1/6/18)
Assists	9, at UNI (1/13/18)
Steals	2, four times (M.R. 1/10/18)
Blocks	1, at UC Riverside (12/20/17)
FG Made	8, North Park (11/10/17)
3PT Made	2, seven times (M.R. 1/6/18)
FT Made	3, at SIUE (11/15/17)

Valparaiso University Men's Basketball

Contact: AARON LEAVITT Aaron.Leavitt@valpo.edu **Office:** 219.464.6953 **Cell:** 219.476.6680 www.valpoathletics.com Valpo Sports Media Relations Athletics-Recreation Center 1009 Union Street Valparaiso IN 46383

#2 Tevonn Walker Guard * 6'2" * 210 lbs. * Senior Montreal, Quebec, Canada Vanier College



2017-18: Opened season with seven points, four rebounds and three assists in Nov. 10 win over North Park ... led Crusaders with 18 points and four steals in Nov. 13 victory against Trinity Christian ... surpassed 1,000-point milestone for his career against the Trolls with first basket, a fast-break dunk nine minutes into the game ... scored 18 of his game-high 22 points in the first half of Nov. 15 win at SIUE ... also picked up four rebounds, three assists and four steals in the win over the Cougars ... set new career highs for both points (26) and assists (5) in Nov. 21 victory

over Samford ... also pulled down nine rebounds and recorded three steals against the Bulldogs ... earned All-Tournament Team honors at the Savannah Invitational ... led Crusaders with 17 points in Nov. 24 win over Kent State ... went 10-of-12 from foul line in 16-point, six-rebound effort in win over UNCW Nov. 25 ... set new career high with 10 made field goals (10-17) in finishing with 25 points and nine rebounds in Nov. 28 win over Utah State ... missed four games (Dec. 9-20) due to illness ... returned to lineup at Indiana State Dec. 28, tying for team-high honors with 19 points and adding five boards ... tallied 11 points and four rebounds Dec. 31 versus Missouri State ... came up one point shy of his career high with 25 point effort a Bradley Jan. 3, including a 10-for-10 performance from the foul line ... also totaled a team-high seven rebounds against the Braves ... matched career best with 26 points in Jan. 10 win over Drake, going 10-of-16 from the floor - including 5-of-8 from the 3-point line - while also grabbing a team-best six boards ... tied career high with five steals Jan. 13 at UNI.

2016-17: Started all 31 games he appeared in for the Crusaders as a junior ... named to the Horizon League All-Defensive Team ... averaged 11.9 points and 5.6 rebounds per game in 28.7 minutes per game of action ... ranked third on the team in scoring, second in rebounding and second in steals (41) ... ranked fifth in the Horizon League in steals, 12th in free throw percentage (.800) and 14th in rebounding ... moved up to third, sixth and 11th, respectively, in those three categories in league-only action ... scored in double figures 19 times on the year, including five efforts of at least 20 points ... scored 12 points and tied for team-high honors with six rebounds Nov. 17 at #4/4 Oregon ... knocked down four 3-pointers in 21-point effort in Dec. 10 win at Missouri State ... enjoyed a nearly perfect game to open Horizon League play Dec. 30 in a win at UIC, going 8-of-9 from the floor (2-2 3PT) and 5-of-5 from the foul line for a team-best 23 points ... scored 17 of his points in the win over the Flames in the second half ... registered double-double with 21 points and 10 rebounds in Jan. 8 victory over Detroit Mercy ... set a new career best with 12 free throws made (12-14) against the Titans and also recorded a career-high five steals ... tallied 14 points and a team-high nine rebounds in Jan. 14 win at Cleveland State, going 10-of-10 from the foul line ... recorded double-double with 13 points and 10 rebounds Jan. 16 in win over Green Bay ... ripped down 11 rebounds in victory over Northerm Kentucky Jan. 29 ... registered another double-double with 11 points and a career-high Seb. 19 in win at Detroit Mercy ... cane up with 17 points and four steals in regular season-clinching four 3-pointers ... also matched career high against the Norse with four assists and tallied three steals ... matched career high with a team-best 25 points in NIT game at Illinois Mar. 14, going 9-of-14 from the floor while also grabbing eight rebounds.

2015-16: Played in 31 games during his sophomore campaign, starting on 26 occasions ... averaged 8.8 points and 3.4 rebounds per game ... tallied 50 assists on the season, third-most on the team ... scored in double figures on 13 occasions ... led Valpo in scoring four times ... paced Crusaders with 17 points in rout of Iona Nov. 15, going 5-of-8 from the field and a perfect 6-of-6 from the foul line ... knocked down 6-of-11 from the floor in 12-point, five-rebound effort in nationally-televised win at Rhode Island Nov. 17 ... led Valpo with 14 points at #25 Oregon Nov. 22 ... tied for team-high honors two nights later in win at Oregon State, finishing with 15 points ... after missing nearly a month due to injury, returned to lineup Dec. 19 in win over Missouri State with 18 points on 7-of-13 shooting and six rebounds ... set new career best with five assists and also pulled down six rebounds in Horizon League opener Jan. 2 versus UIC ... poured in a career-high 24 points to lead the Crusaders to win at Oakland Jan. 8 ... knocked down career-best six 3-pointers (6-of-8) against the Golden Grizzlies and also grabbed seven rebounds ... followed two days later with 21-point effort at Detroit, including an 8-of-10 mark from the foul line ... grabbed season-high nine rebounds in just 18 minutes of play in Jan. 18 win at Youngstown State ... scored 13 points at Quicken Loans Arena in win over Cleveland State Feb. 16 ... missed Horizon League Championship semifinal and opening round of NIT due to injury suffered in regular season finale ... returned to lineup in second-round NIT matchup with Florida State.

2014-15: Appeared in all 34 games in his freshman season at Valpo, making 33 starts ... named to the Horizon League All-Freshman Team ... averaged 10.3 points and 3.4 rebounds per game ... ranked third on the team in scoring and led the Crusaders with 37 steals ... finished the season 14th in the league in steals, 15th in free throw percentage and 20th in scoring ... scored in double figures 19 times ... led Valpo in scoring three times and in assists on seven occasions ... opened career with 16-point effort in win over East Tennessee State Nov. 14, going 8-of-8 from the free throw line ... posted season-high four steals Nov. 21 against Arkansas-Pine Bluff, a mark he matched Feb. 15 at Milwaukee ... scored 16 points in just 17 minutes of action in win over Maine Nov. 23 ... recorded season-best four assists in back-to-back games Dec. 20 at IPFW and Dec. 21 versus Goshen ... poured in season-high 22 points at Oakland in Horizon League opener Jan. 2, going 8-of-13 from the field ... named Horizon League Freshman of the Week Jan. 5 ... pulled down a Valpo season-best 13 rebounds at Green Bay Feb. 13 ... carepted streak of six straight games in double figures Feb. 15 at Milwaukee with 12 points and six rebounds ... two of his points against the Panthers came on a fast-break dunk over Milwaukee's 6'10'' JJ Panoske, a play which ranked #9 on SportsCenter's Top 10 Plays of the Day ... named league Freshman of the Week for a second time Feb. 16, as well as the Lou Henson Award National Player of the Week ... closed the regular season by scoring 11 points, hitting all four of his field goal attempts in regular season title-clinching win at Cleveland State Feb. 27 ... matched season high with three 3-pointers in the NCAA Tournament against Maryland Mar. 20, finishing with 14 points.

Prep: Most recently played for Vanier College ... one of just ten players named to the CCAA All-Canadian Team in 2013-14 ... ranked eighth in his class by Hoopstars Canada and tenth by North Pole Hoops ... named RSEQ Player of the Year as a senior and repeated as a member of the RSEQ First Team All-Star squad ... teamed up with fellow Crusader Max
CADEED LICLES
Joseph to lead 2013-14 Cheetahs to a 16-2 record in
2017-19 SEASON LICLES

CAREER HI	GHS
-----------	-----

Points	26, twice (M.R. 1/10/18)
Rebounds	13, at Green Bay (1/23/15)
Assists	5, Samford (11/21/17)
Steals	5, twice (M.R. 1/13/18)
Blocks	1, seven times (M.R. 1/27/17)
FG Made	10, twice (M.R. 1/10/18)
3PT Made	6, at Oakland (1/8/16)
FT Made	12, Detroit Mercy (1/8/17)

Joseph to lead 2013-14 Cheetahs to a 16-2 record in the regular season and the RSEQ league championship ... Vanier went on to win Provincial Championship as well and advanced to bronze medal match at CCAA National Championship ... led the league and ranked 14th nationally, averaging 20.8 points per game ... also played football, where he was an All-League running back ... played AAU for Brookwood Elite (2012-2013) and Red Rush (2009-2011).

Personal: Tevonn is the son of Alicea Walker ... major is marketing with a computer science minor.

3

ł

26, twice (M.R. 1/10/18)
9, twice (M.R. 11/28/17)
5, Samford (11/21/17)
5, at UNI (1/13/18)
10, twice (M.R. 1/10/18)
5, Drake (1/10/18)
10, twice (M.R. 1/3/18)

Valparaiso University Men's Basketball

Contact: AARON LEAVITT Aaron.Leavitt@valpo.edu **Office:** 219.464.6953 **Cell:** 219.476.6680 www.valpoathletics.com Valpo Sports Media Relations Athletics-Recreation Center 1009 Union Street Valparaiso IN 46383

#3 Max Joseph Guard * 6'2" * 210 lbs. * Senior Montreal, Quebec, Canada Vanier College



2017-18: Went 3-of-4 from the field in scoring 10 points in season-opening win over North Park Nov. 10 ... tallied four points and five rebounds in win over Trinity Christian Nov. 13 ... scored five points and grabbed a team-best six rebounds Nov. 15 in win at SIUE ... pulled down four rebounds and handed out two assists Nov. 19 in win over Southeastern Louisiana ... filled stat sheet with six points, five rebounds and a career-best six assists while committing just one turnover in win over Samford Nov. 21 ... scored four points, grabbed three boards and

handed out two assists in Nov. 24 win over Kent State ... finished with four points, four rebounds and two steals the next night as Crusaders beat UNCW ... posted six points and six rebounds off the bench in Nov. 28 win against Utah State ... tallied six points Dec. 7 at #21/21 Purdue ... set new career high with game-high 11 rebounds Dec. 9 at Ball State ... also contributed eight points and three assists in 32 minutes off the bench against the Cardinals ... posted eight points and four assists while matching his career best with four steals in win at Santa Clara Dec. 18 ... matched then-career high with 15 points on 5-of-9 shooting from the floor Dec. 20 at UC Riverside, adding three rebounds, three assists and three steals ... recorded 13 points (4-6 FG) and a team-best seven rebounds off the bench Dec. 28 at Indiana State ... followed with another 13-point effort in Dec. 31 start against Missouri State, going 4-of-7 from the field with two 3-pointers and leading the Crusaders with five rebounds ... notched four points and five rebounds Jan. 3 at Bradley ... set a new career high with 17 points in Jan. 6 win over Southern Illinois, going 6-of-9 from the field and hitting a career-best three 3-pointers ... also pulled down seven rebounds and handed out four assists against the Salukis ... followed with 16 points in Jan. 10 win against Drake, going 6-of-7 from the floor and hitting all three of his 3-point attempts to match career highs in both categories ... also set a new career high against the Bulldogs with eight assists ... tallied 10 points and grabbed five rebounds Jan. 13 at UNI.

2016-17: Played in 32 games for the Crusaders as a junior, starting three times ... averaged 5.7 points and 2.9 rebounds per game while playing an average of 22 minutes per contest ... averaged 1.1 steals/game within Horizon League play, good for 12th in the league ... opened season Nov. 11 in win over Southern Utah with 13 points and six rebounds, including a career-best 6-for-6 effort from the foul line ... set a new career high with 15 points on Nov. 14 in victory over Coppin State, going 6-for-7 from the floor ... filled up the stat sheet in Nov. 23 victory over BYU to win the MGM Grand Main Event, finishing with six points, eight rebounds and five assists ... set then-career best in the rebounding column and matched career high for assists against the Cougars ... registered eight points, four assists and three steals in Jan. 14 win at Cleveland State ... again matched career high with five assists and knocked down a pair of 3-pointers Jan. 16 in victory over Green Bay ... connected on all three of his field goal attempts, including two triples, in a 10-point effort in win over UIC Jan. 22 ... averaged 8.7 points per game over the season's final seven games, scoring at least seven points in all seven contests ... registered nine points and six rebounds in win over Milwaukee Feb. 21 ... closed regular season with 12-point effort at Northern Kentucky Feb. 26 ... set new career high with nine rebounds while also scoring seven points against Milwaukee at the Horizon League Championship Mar. 4 ... earned start in NIT game at Illinois Mar. 14, finishing with nine points and five rebounds.

2015-16: Saw action in 24 games in his sophomore year at Valpo, averaging 7.4 minutes/game ... made first career start Nov. 18 agianst IU Kokomo ... set new career bests with five rebounds and five assists while also recording three steals in Nov. 15 rout of Iona ... surpassed career high for rebounds with seven versus IU Kokomo, while matching career best with five assists and scoring six points ... tied career high by scoring nine points in Nov. 19 win over Trinity Christian ... hit all four of his free throw attempts in the victory over the Trolls to set new career best ... scored two points and handed out two assists in Jan. 18 victory at Youngstown State ... grabbed two rebounds Jan. 28 against Cleveland State ... matched career high with four free throws in six-point effort against Youngstown State Jan. 30.

2014-15: Appeared in 28 games in his first season as a Crusader ... averaged 10.9 minutes per game off the bench ... debuted Nov. 14 against East Tennessee State with three points in 14 minutes ... played 22 minutes against IU South Bend Nov. 19, grabbing four rebounds and handing out three assists ... scored seven points, grabbed four rebounds and tallied four steals - the latter two season highs - in win over Trinity International Dec. 10 ... stepped up as the backup point guard following Keith Carter's injury, averaging 16.4 minutes per game in the 10 games Carter missed, nine of which were Valpo wins ... had assist-to-turnover ratio of better than 2-to-1, committing just nine turnovers in 164 minutes, during that stretch ... had season-best nine points in season-high 26 minutes of playing time in win over UIC Jan. 8, going a perfect 3-of-3 from the field, including two 3-pointers ... also grabbed three rebounds and dished out three assists against the Flames ... also had three assists Jan. 10 versus Cleveland State, Jan. 20 at Youngstown State and Jan. 31 at UIC ... went on Athletes in Action trip to Poland during summer of 2015.

Prep: Joined forces with fellow Crusader Tevonn Walker at Vanier College last year ... helped Cheetahs to a 16-2 record in the regular season and the RSEQ league championship ... Vanier went on to win Provincial Championship as well and advanced to bronze medal match at CCAA National Championship ... earned First Team All-Star honors at the national tournament ... a RSEQ Second Team All-Star ... averaged 10 points, 5.9 rebounds and 3.4 assists per game, the latter mark ranking fifth in

	CAREER HIGHS
Points	17, Southern Illinois (1/6/18)
Rebounds	11, at Ball St. (12/9/17)
Assists	6, Samford (11/21/17)
Steals	4, twice (M.R. 12/18/17)
Blocks	2, twice (M.R. 12/28/16)
FG Made	6, three times (M.R. 1/10/18)
3PT Made	3, twice (M.R. 1/10/18)
FT Made	6, Southern Utah (11/11/16)

the league ... led league in assist/turnover ratio and ranked second in free throw percentage (76.4%) ... won Provincial title as well in 2012 while at Ahuntsic and helped squad to fifth-place finish nationally ... previously played for the Parc Ex Knights ... ranked 22nd in his class nationally by North Pole Hoops ... played AAU basketball for Brookwood Elite.

Personal: Max is the son of Nadege Joseph ... major is international business.

2017-18	SEASON HIGHS
Points	17, Southern Illinois (1/6/18)
Rebounds	11, at Ball St. (12/9/17)
Assists	8, Drake (1/10/18)
Steals	4, at Santa Clara (12/18/17)
Blocks	
FG Made	6, twice (M.R. 1/10/18)
3PT Made	3, twice (M.R. 1/10/18)
FT Made	5, at Indiana St. (12/28/17)

Valparaiso University Men's Basketball

Contact: AARON LEAVITT Aaron.Leavitt@valpo.edu **Office:** 219.464.6953 **Cell:** 219.476.6680 www.valpoathletics.com Valpo Sports Media Relations Athletics-Recreation Center 1009 Union Street Valparaiso IN 46383

#4 Bakari Evelyn Guard * 6'2" * 180 lbs. * R-Sophomore Detroit, Mich./Hillcrest Academy/ Southfield Christian H.S. [Nebraska]



2017-18: Made Crusader debut Nov. 10 versus North Park with four points and seven rebounds ... knocked down pair of 3-pointers as he finished with six points and four assists Nov. 13 in victory over Trinity Christian ... handed out seven assists and scored 14 points on 6-of-10 shooting in win at SIUE Nov. 15 ... became first

Crusader since November of 2010 to score at least 14 points and dish out at least seven assists in the same game ... followed with another 14-point effort in win over Southeastern Louisiana Nov. 19, dishing out four assists as well ... named co-MVP of Savannah Invitational following pair of standout efforts in Georgia ... finished with 13 points and six assists in Nov. 24 win over Kent State ... exploded for career-best game in tournament finale against UNCW the next night, hitting 8-of-11 from the floor - including three 3-pointers - and 11-of-12 from the foul line for a career-high 30 points ... also set a new career best with eight rebounds against the Seahawks ... tallied 10 points and four assists in win over Utah State Nov. 28 ... filled up the stat sheet Dec. 9 at Ball State, finishing with 14 points, five rebounds, six assists and two steals ... went 6-of-7 from the foul line as he totaled 11 points to go with four assists and two steals in Dec. 18 win at Santa Clara ... registered 13 points, three assists and three steals at UC Riverside Dec. 20 ... hit his first five 3-point attempts and finished 7-8 FG (5-6 3PT) in tying for team-high honors with 19 points Dec. 28 at Indiana State ... finished with nine points, including a pair of 3-pointers, at Bradley Jan. 3 ... registered 14 points, including a 4-of-5 effort from 3-point range, and handed out four assists Jan. 8 in win over Southern Illinois ... hit a trio of 3-pointers, finishing with nine points and four rebounds in win over Drake Jan. 10 ... knocked down 4-of-9 from 3-point range and finished with a team-high 19 points to go with a season-best four steals Jan. 13 at UNI.

2016-17: Sat out season due to NCAA transfer regulations ... retained three seasons of eligibility.

2015-16 (Nebraska): Appeared in 18 games as a freshman for the Cornhuskers ... scored 24 points and grabbed nine rebounds ... knocked down all eight of his free throw attempts ... scored season-best seven points in win over Mississippi Valley State ... scored four points and grabbed two rebounds in Big Ten victory over Rutgers.

Prep: Played as a senior for Hillcrest (Ariz.) Academy, averaging 25.4 points, 5.3 rebounds and 4.3 assists per game ... scored 30 or more points on three occasions ... spent first three seasons at Southfield (Mich.) Christian, helping team to 73-7 record and three conseuctive Class D state titles ... averaged 17.4 points and 4.4 assists per game as a junior ... First Team All-State as a sophomore.

Personal: Son of Gerald Evelyn and Sandee Stone ... major is sports management, with a business minor.

-	
Points	30, vs. UNCW (11/25/17)
Rebounds	8, vs. UNCW (11/25/17)
Assists	7, at SIUE (11/15/17)
Steals	4, at UNI (1/13/18)
Blocks	1, three times (M.R. 1/10/18)
FG Made	8, vs. UNCW (11/25/17)
3PT Made	5, at Indiana St. (12/28/17)
FT Made	11, vs. UNCW (11/25/17)

Valparaiso University Men's Basketball

Contact: AARON LEAVITT Aaron.Leavitt@valpo.edu **Office:** 219.464.6953 **Cell:** 219.476.6680 www.valpoathletics.com Valpo Sports Media Relations Athletics-Recreation Center 1009 Union Street Valparaiso IN 46383

#5 Markus Golder

Guard/Forward * 6'6" * 195 lbs. * R-Sophomore Portland, Ore. Clackamas H.S. [North Idaho]



2017-18: Recorded double-double in first regular season action with the Crusaders, posting 12 points and a game-high 10 rebounds in Nov. 10 win over North Park ... became first player to register a double-double in his Valpo debut since 2005 ... stuffed stat sheet in Nov. 13 win over Trinity Christian, finishing with 17

points - 15 of which came in the second half - four rebounds, three assists, three blocked shots and two steals ... chipped in 10 points and five rebounds in 18 minutes of action Nov. 15 in win at SIUE ... capped victory against the Cougars with emphatic two-handed slam on a fast-break alley oop in the final minute ... is the first Valpo player to debut for the Crusaders with double-figure scoring efforts in his first three games since 2009 ... scored eight points Nov. 19 in win over Southeastern Louisiana ... finished with 10 points and six rebounds - including five offensive - in Nov. 21 win over Samford ... went 5-of-7 from the field, including pair of 3-pointers, in 15-point effort in win versus Kent State Nov. 24 ... earned first career start Dec. 9 at Ball State, finishing with eight points and seven rebounds ... tallied 10 points and six rebounds Dec. 14 at Northwestern ... registered 12 points, five rebounds and four assists in win at Santa Clara Dec. 18 ... recorded six rebounds and a season-best three steals Dec. 20 at UC Riverside ... scored 11 points in 19 minutes off the bench Jan. 3 at Bradley while also adding three rebounds and three assists ... played a season-high 32 minutes in Jan. 6 win over Southern Illinois, going 4-of-5 from the field and 5-of-5 from the foul line for 13 points to go with four rebounds, four assists and two steals ... set new season high with 18 points Jan. 13 at UNI, connecting on 7-of-11 from the floor - including 3-of-5 from 3-point range ... led Crusaders against the Panthers as well with six rebounds.

North Idaho College: Led the team as he averaged 18.9 points per game on 55% shooting from the floor as a redshirt freshman in 2016-17 ... also hit at a 39% clip from 3-point range and 81% from the foul line ... registered 6.6 rebounds per game ... helped lead the way as North Idaho finished the season with a 25-5 record, including a 13-3 mark in Northwest Athletic Conference play, and earned the NWAC East Region title ... redshirted as a freshman in 2015-16.

Prep: A three-year letterwinner for the Cavaliers ... earned First Team All-State and All-League accolades as a senior, leading Clackamas in scoring and rebounding ... helped the Cavaliers to back-to-back appearances in the state playoffs.

Personal: Son of Jessicah Golder ... major is communication.

Points	18, at UNI (1/13/18)
Rebounds	10, North Park (11/10/17)
Assists	4, twice (M.R. 1/6/18)
Steals	3, at UC Riverside (12/20/17)
Blocks	3, Trinity Christian (11/13/17)
FG Made	7, at UNI (1/13/18)
3PT Made	3, at UNI (1/13/18)
FT Made	5, Southern Illinois (1/6/18)



Valparaiso University Men's Basketball

Contact: AARON LEAVITT Aaron.Leavitt@valpo.edu **Office:** 219.464.6953 **Cell:** 219.476.6680 www.valpoathletics.com Valpo Sports Media Relations Athletics-Recreation Center 1009 Union Street Valparaiso IN 46383

#12 Marten Linssen Forward * 6'8" * 240 lbs. * Freshman Dusseldorf, Germany Schloss-Gymnasium Benrath



2017-18: Made collegiate debut in season opener Nov. 10 versus North Park with three points and five rebounds in 12 minutes of action ... recorded six rebounds, three steals and two assists in Nov. 13 victory over Trinity Christian ... went 3-for-4 from the foul line for three points and three rebounds Nov. 15 in win

at SIUE ... enjoyed breakout game in Nov. 24 win over Kent State, when called upon due to foul trouble ... played 21 minutes and went a perfect 5-of-5 from the field to finish with 12 points and seven rebounds against the Golden Flashes ... grabbed five rebounds in 11 minutes Dec. 14 at Northwestern ... scored four points in five minutes of action in Dec. 18 win at Santa Clara ... notched four points and three rebounds Dec. 20 at UC Riverside ... tallied two points, five rebounds and two assists at Indiana State Dec. 28.

Germany: Most recently played for Bayer Giants Leverkusen, splitting time between their Pro B league squad and their youth team in the NBBL ... member of the 2017 NBBL All-Star Team, averaging 12.8 points and 8.9 rebounds per game ... posted 4.4 points and 3.5 rebounds per game in action with the Pro B team ... played for head coach Achim Kuczmann, who coached Valpo head coach Matt Lottich when he played in Germany for Giants Dusseldorf ... member of the u18 German national team at the 2016 u18 European Championships, joining a talented frontcourt to help Germany place fourth.

Personal: Son of Odilo and Helga Linssen ... major is international business.

Points	12, vs. Kent St. (11/24/17)
Rebounds	7, vs. Kent St. (11/24/17)
Assists	2, twice (M.R. 12/28/17)
Steals	3, Trinity Christian (11/13/17)
Blocks	1, seven times (M.R. 1/13/18)
FG Made	5, vs. Kent St. (11/24/17)
3PT Made	
FT Made	3, twice (M.R. 11/15/17)

Valparaiso University Men's Basketball

Contact: AARON LEAVITT Aaron.Leavitt@valpo.edu **Office:** 219.464.6953 **Cell:** 219.476.6680 www.valpoathletics.com Valpo Sports Media Relations Athletics-Recreation Center 1009 Union Street Valparaiso IN 46383

#14 Jaume Sorolla Center * 7'0" * 245 lbs. * Sophomore Tortosa, Spain Sunrise Christian [Kan.] Academy



2017-18: Made season debut Nov. 15 at SIUE after missing first two games, going 4-of-6 from the field for eight points ... knocked down four shots from the field for eight points in Nov. 25 victory over UNCW and also tied for team-high honors with eight rebounds while blocking two shots as well ... set then-career high

in Nov. 28 win over Utah State with 16 points, going 5-of-6 from the floor and a career-best 6-of-7 from the foul line ... also grabbed eight rebounds in the win over the Aggies ... led all players with 10 rebounds - his first double-digit effort of the year in the category - in just 21 minutes of action Dec. 7 at #21/21 Purdue ... recorded four points and four rebounds in win at Santa Clara Dec. 18 ... finished with six points and four rebounds at UC Riverside Dec. 20 ... set a new career best with 17 points in just 12 minutes in Jan. 6 win over Southern Illinois, going 5-of-6 from the floor and 7-of-8 from the foul line ... first Crusader in at least 30 years to score 17 or more points in 12 or fewer minutes against a Division I opponent ... tallied nine points (3-5 FG; 3-4 FT) in 17 minutes in Jan. 10 win over Drake ... connected on all four of his field goal attempts in a nine-point outing Jan. 13 at UNI.

2016-17: Played in 32 games for the Crusaders during his freshman season, starting on nine occasions ... averaged 5.2 points and 4.4 rebounds per game while playing an average of 19.1 minutes per contest ... scored in double figures five times and grabbed at least 10 rebounds twice ... stepped up game within Horizon League play, averaging 6.9 points and 4.9 rebounds per game on 54.8% shooting (2.9 points and 3.6 rebounds per game on 32.6% shooting in non-league play) ... led Crusaders with 30 blocked shots ... finished year tied for sixth in the Horizon League overall and tied for fifth within league play in blocked shots/game ... debuted against Southern Utah Nov. 11 with two points and three rebounds in eight minutes of action ... enjoyed best game of season to that point Dec. 7 at #6/7 Kentucky, coming off the bench to approach a double-double with eight points and nine rebounds ... stodd out in post Dec. 17 in win over Indiana State with eight points and season-high 12 rebounds ... picked up double-double versus Oakland on Jan. 6, finishing with 11 points and 10 rebounds to go with three blocked shots ... scored 12 points on three occasions within league play - Jan. 12 at Youngstown State (6-11 FG), Jan. 22 versus UIC (5-8 FG) and Feb. 9 versus Cleveland State (5-7 FG), all three of which were Valpo wins ... blocked three shots to match season best Jan. 27 against Wright State and Feb. 11 versus Youngstown State ... set new career best at Oakland on Feb. 17 with 14 points on 5-of-6 shooting from the field and 4-of-4 from the foul line ... also tallied nine rebounds against the Golden Grizzlies.

Prep: Spent 2015-16 season in the United States, playing at Sunrise Christian Academy in Wichita, Kansas ... has represented his native Spain in a number of FIBA competitions, including U16 and U18 European Championships ... most recently, was a member of Spain's gold-medal winning U20 European Championship gold medalist squad in July of 2016, averaging 4.7 points and 2.1 rebounds per game ... was a member of Spain's team at the 2014 U17 World Championships, averaging 7.3 points and 4.6 rebounds per game as the team came in fourth place ... started playing basketball for CB Cantaires ... spent six years playing in the FC Barcelona program.

Personal: Son of Paco Sorolla and Ada Menasanch ... major is international business.

	CAREER HIGHS	201	7-18 SEASON HIGHS
Points	17, Southern Illinois (1/6/18)	Points	17, Southern Illinois (1/6/18)
Rebounds	12, Indiana St. (12/17/16)	Rebounds	10, at #21/21 Purdue (12/7/17)
Assists	3, Cleveland St. (2/9/17)	Assists	1, five times (M.R. 1/10/18)
Steals	2, Youngstown St. (2/11/17)	Steals	1, six times (M.R. 1/10/18)
Blocks	3, three times (M.R. 2/11/17)	Blocks	2, twice (M.R. 11/28/17)
FG Made	6, at Youngstown St. (1/12/17)	FG Made	5, twice (M.R. 1/6/18)
3PT Made		3PT Made	
FT Made	7. Southern Illinois (1/6/18)	FT Made	7. Southern Illinois (1/6/18)

Valparaiso University Men's Basketball

Contact: AARON LEAVITT Aaron.Leavitt@valpo.edu **Office:** 219.464.6953 **Cell:** 219.476.6680 www.valpoathletics.com Valpo Sports Media Relations Athletics-Recreation Center 1009 Union Street Valparaiso IN 46383

#21 Derrik Smits Center * 7'2" * 240 lbs. * R-Sophomore Zionsville, Ind. Zionsville H.S.



2017-18: Set new career high in season-opening win Nov. 10 over North Park with 14 points while also grabbing five rebounds ... hit all five of his field goal attempts in finishing with 10 points Nov. 13 in victory over Trinity Christian, while also grabbing a career-best eight rebounds - five of which came on the

offensive end ... tallied seven points and four rebounds in Nov. 15 victory at SIUE, hitting a career-best five free throws (5-6) ... went a perfect 6-for-6 from the floor to set a new career best for field goals made, finishing with 12 points, six rebounds and three assists in Nov. 19 win over Southeastern Louisiana ... pulled down six rebounds Nov. 21 in victory over Samford ... chipped in five points apiece in the Crusaders' two victories in Savannah - Nov. 24 over Kent State and Nov. 25 versus UNCW ... tallied four points, three rebounds and two blocked shots at #21/21 Purdue Dec. 7 ... finished two points off his career high Dec. 9 at Ball State, registering 12 points (3-4 FG; 6-8 FT) and six rebounds ... set new career high with his six made free throws against the Cardinals ... connected on all three of his shots from the floor for six points and handed out four assists Dec. 18 in win at Santa Clara ... recorded seven points and a team-high seven rebounds at UC Riverside Dec. 20 ... scored 10 points, including a perfect 4-of-4 from the foul line, in 19 minutes off the bench Dec. 31 versus Missouri State ... finished with eight points Jan. 3 at Bradley ... tallied 11 points, five rebounds and a pair of blocked shots in win over Southern Illinois Jan. 6 ... registered 10 points and four rebounds Jan. 10 in victory over Drake.

2016-17: Appeared in all 33 games for the Crusaders during his first season of action, starting 15 consecutive games Dec. 28-Feb. 17 ... averaged 3.4 points and 2.2 rebounds per game in 12.8 minutes per game of play ... finished second on the team with 17 blocked shots on the year ... scored first career points in nine-point effort in win over Ball State Nov. 27 ... posted strong game to open Horizon League play at UIC Dec. 30, finishing with 11 points on 5-of-8 shooting and six rebounds - both of which were season highs ... would go on to grab six rebounds in a game four more times over the last two-plus months of the season ... hit all three of his field goal attempts to finish with eight points in Jan. 8 win over Detroit Mercy ... tallied nine points in win at Cleveland State Jan. 14 ... blocked season-high three shots in victory over UIC Jan. 22 ... went 5-of-7 from the floor for 10 points and recorded a season-best five assists in Feb. 9 win against Cleveland State ... went 4-for-5 from the field to finish with eight points at Detroit Mercy Feb. 19.

2015-16: Sat out season due to injury ... awarded medical redshirt and maintained four seasons of eligibility.

Prep: Named an Indiana All-Star following his senior year at Zionsville H.S. ... had eight points, five rebounds and three blocks in Indiana's win over Kentucky to clinch two-game series sweep ... averaged 14.9 points, 5.8 rebounds and 2.6 blocks per game as a senior, helping lead Zionsville to 19 wins ... scored 10.6 points per game as a junior ... a two-time All-Conference honoree ... played AAU for Spiece Indy Heat.


Personal: Son of Rik and Candice Smits ... father played 12 seasons in the NBA for the Indiana Pacers and was an NBA All-Star in 1998

		major is communication, with a minor		
	CAREER HIGHS	in business administration.	2017-	18 SEASON HIGHS
Points	14, North Park (11/10/17)	in business administration.	Points	14, North Park (11/10/17)
Rebounds	8, Trinity Christian (11/13/17)		Rebounds	8, Trinity Christian (11/13/17)
Assists	5, Cleveland St. (2/9/17)		Assists	4, at Santa Clara (12/18/17)
Steals	1, eight times (M.R. 1/6/18)		Steals	1, four times (M.R. 1/6/18)
Blocks	3, UIC (1/22/17)		Blocks	2, twice (M.R. 1/6/18)
FG Made	6, SE Louisiana (11/19/17)		FG Made	6, SE Louisiana (11/19/17)
3PT Made			3PT Made	
FT Made	6, at Ball St. (12/9/17)		FT Made	6, at Ball St. (12/9/17)

Valparaiso University Men's Basketball

Contact: AARON LEAVITT Aaron.Leavitt@valpo.edu **Office:** 219.464.6953 **Cell:** 219.476.6680 www.valpoathletics.com Valpo Sports Media Relations Athletics-Recreation Center 1009 Union Street Valparaiso IN 46383

#23 Mileek McMillan Forward * 6'8" * 220 lbs. * Freshman Merrillville, Ind. Merrillville H.S.



2017-18: Debuted Nov. 10 in win over North Park, tallying eight points and seven rebounds off the bench ... registered five points and three rebounds in Nov. 13 victory over Trinity Christian ... knocked down first career 3-pointer Nov. 15 in win at SIUE ... scored five points, including a 3-pointer, in win over Southeastern

Louisiana Nov. 19 ... scored seven second-half points in Crusader win over Samford Nov. 21 ... tallied six points in 15 minutes off the bench Dec. 20 at UC Riverside ... made first career start Dec. 31 against Missouri State, finishing with six points and three rebounds ... grabbed four rebounds at Bradley Jan. 3.

Prep: Played AAU for Indiana Elite ... key contributor to Merrillville's success as a junior, averaging nearly seven rebounds per game for the Pirates as they finished the year with a 22-2 record ... stood out at the Indiana Top 80 camp last October, being named the camp's Mr. Defender.

Personal: Son of Greg Lewis and Latina Cross ... major is sports management.

Points	8, North Park (11/10/17)
Rebounds	7, North Park (11/10/17)
Assists	2, Trinity Christian (11/13/17)
Steals	3, Drake (1/10/18)
Blocks	1, four times (M.R. 11/21/17)
FG Made	3, Samford (11/21/17)
3PT Made	1, seven times (M.R. 1/10/18)
FT Made	4, North Park (11/10/17)

Valparaiso University Men's Basketball

Contact: AARON LEAVITT Aaron.Leavitt@valpo.edu **Office:** 219.464.6953 **Cell:** 219.476.6680 www.valpoathletics.com Valpo Sports Media Relations Athletics-Recreation Center 1009 Union Street Valparaiso IN 46383

#33 John Kiser Guard/Forward * 6'5" * 205 lbs. * Sophomore Noblesville, Ind. Noblesville H.S.



2017-18: Received scholarship following freshman year ... opened season - after missing exhibition action due to pair of facial injuries - with eight points and four rebounds Nov. 10 in season opener versus North Park ... narrowly missed a double-double in Nov. 13 victory over Trinity Christian, posting career highs

with nine points and nine rebounds ... totaled seven points and handed out two assists Nov. 15 in win at SIUE ... knocked down pair of 3-pointers and finished with six points, three rebounds and two assists in Nov. 19 victory against Southeastern Louisiana ... tallied five points, six rebounds and a career-best three assists in Nov. 21 win over Samford ... finished with three points and four rebounds in 19 minutes of action in Nov. 25 win over UNCW ... tied for team-high honors with six rebounds while making his first start of the year Dec. 14 at Northwestern ... posted six points and six rebounds in start in victory at Santa Clara Dec. 18 ... has missed last four games due to lower-body injury.

2016-17: Walk-on saw action in 25 games in his first season with the Crusaders, earning a start Mar. 4 against Milwaukee at the Horizon League Championship ... played an average of 9.8 minutes/game, a mark which increased to 15.4 minutes/game over the season's final 10 games ... finished freshman year with 45 points scored and 53 rebounds, shooting 56.3% from the field ... debuted for Valpo with an assist Nov. 12 in win over Trinity Christian ... not only scored first career basket, but went 4-for-4 from the floor for eight points in Dec. 28 victory over Chicago State ... would match season high with eight points in the Horizon League Championship against Milwaukee Mar. 4 - leading the Crusaders in scoring - and in NIT action at Illinois on Mar. 14, where he went 4-for-6 from the field ... scored four points and grabbed five rebounds in Jan. 12 win at Youngstown State ... pulled down five boards and recorded a pair of steals at Green Bay Feb. 4 ... registered six rebounds in season-high 26 minutes of play in regular season finale at Northern Kentucky Feb. 26 ... totaled a season-best seven rebounds to go with his team-high eight points in league tournament play versus Milwaukee.

Prep: Averaged 21.2 points per game as a senior for the Millers, helping lead the team to a 14-9 record ... also averaged 6.9 rebounds and 3.3 assists per game ... played in the Hoosier Reunion Classic All-Star Game ... named an Indiana Junior All-Star following his junior season.

Personal: Son of Brian and Christina Kiser ... major is mechanical engineering.

CAREER HIGHS

Points	9, Trinity Christian (11/13/17)
Rebounds	9, Trinity Christian (11/13/17)
Assists	3, Samford (11/21/17)
Steals	2, twice (M.R. 11/13/17)
Blocks	1, eight times (M.R. 12/18/17)
FG Made	4, twice (M.R. 3/14/17)
3PT Made	2, SE Louisiana (11/19/17)
FT Made	4, twice (M.R. 11/13/17)

Points	9, Trinity Christian (11/13/17)
Rebounds	9, Trinity Christian (11/13/17)
Assists	3, Samford (11/21/17)
Steals	2, Trinity Christian (11/13/17)
Blocks	1, twice (M.R. 12/18/17)
FG Made	2, five times (M.R. 12/18/17)
3PT Made	2, SE Louisiana (11/19/17)
FT Made	4, twice (M.R. 11/13/17)



Men's Basketball Game Notes

Contact: AARON LEAVITT Aaron.Leavitt@valpo.edu

Office: 219.464.6953 Cell: 219.476.6680 www.valpoathletics.com

Valpo Sports Media Relations Athletics-Recreation Center 1009 Union Street Valparaiso IN 46383

Exhibition Game #1 Thursday, Nov. 2, 2017 Valpo 117, Robert Morris [III.] 69


Ro	bert Morris 69														
			Total	3-Ptr			bound								
**	Player		FG-FGA	FG-FGA	FT-FTA	Off	Def	Tot	PF	TP	A	TO	Blk	Stl	Mir
01	Frazier, Chelby	8	3-12	2-6	2-2	1	0	1	- 4	10	- 4	3	0	1	2
05		8	3-6	0-1	2-4	0	2	2	4	8	2	1	0	1	1
10	Cadzow, Luke	8	4-9	3-8	0-0	2	0	2	4	11	2	2	0	0	23
12	Katumbusi, Rahaman		5-12	2-4	0-0	2	2	- 4	3	12	2	- 4	0	1	2
15	Williams, Caleb	8	0-3	0-2	1-2	- 0	1	1	4	- 1	0	1	1	- 0	1
2)	Hardville, Drew		0-0	0-0	0-0	0	0	- 0	1	- 0	0	0	0	0	
22	Biggins, Jacqui		2-5	1-4	0-0	1	2	3	1	5	0	2	0	0	1
23	Murphy, Marquel	£	5-14	1-5	1-3	1	- 4	5	3	12	1	5	1	1	2
24	Holiday, Aaron		0-1	0-0	1.2	1	1	2	2	1	1	2	0	1	1
33	McCraney, Dorian		1-4	1-3	0-0	- 0	0	- 0	1	3	0	0	0	1	
34	Leddy, Matthew		2-5	2-5	0-0	- 0	5	5	4	6	0	3	1	0	13
42	Longfield, Kyle		0-4	0.2	0-0	1	2	3	1	0	3	0	0	1	1
	Team					- 4	1	5							
	Totals		25-75	12-40	7-13	13	20	33	32	69	15	23	3	7	- 20
	FG % 1st Half: 13-33 39.4%		d half: 12-	42 28.63		nc: 2		33.							Deadh
	FG % 1st Half 6-18 33.3%		d half: 6-3				2-73 2-40	30.							Reberry
	FT% 1st Half 4-6 66.7%		d half: 3-				-13	53.							1
***	Iparaiso 117 Player		Total FG-FGA	3-Ptr FG-FGA	FT-FTA	Re Off	Def	is Tot	PF	TP	A	TO	Blk	Stl	
**	Iparaiso 117 Player Hazen, Parker	f	Total FG-FGA 0-4	3-Ptr FG-FGA 0-1	FT-FTA 3-4	Re Off 4	Def 6	ls Tot 10	PF 1	3	2	4	0	1	2
## 00	lparaiso 117 Player Hazen, Parker Bradford, Micah	ſ	Total FG-FGA 0-4 7-14	3-Ptr FG-FGA 0-1 2-4	FT-FTA 3-4 1-2	Re Off 4 0	Def 6 5	ls Tot 10 5	PF 1 2	3 17	2	4	0	1	2
## 00 01 02	Iparaiso 117 Player Hazen, Parker Bradford, Micah Walker, Tevonn		Total FG-FGA 0-4 7-14 4-7	3-Ptr FG-FGA 0-1 2-4 3-4	FT-FTA 3-4 1-2 5-6	Rc Off 4 0	Def 6 5 7	ds Tot 10 5 7	PF 1 2 1	3 17 16	2 2 3	4 2 2	0 1 0	1 2 4	2 2 1
## 00 01 02 03	Player Hazen, Parker Bradford, Micah Walker, Tevonn Joseph, Max	f	Total FG-FGA 0-4 7-14 4-7 2-5	3-Ptr FG-FGA 0-1 2-4 3-4 0-0	FT-FTA 3-4 1-2 5-6 7-7	Re Off 4 0 1	Def 6 5 7 3	ls Tot 10 5 7 4	PF 1 2 1 1	3 17 16 11	2 2 3 6	4 2 2 1	0 1 0 0	1 2 4 1	2 2 1 2
## 00 01 02 03 04	Iparaiso 117 Player Hazen, Parker Bradford, Micah Walker, Tevonn Joseph, Max Evelyn, Bakari	ſ	Total FG-FGA 0-4 7-14 4-7 2-5 3-5	3-Ptr FG-FGA 0-1 2-4 3-4 0-0 0-2	FT-FTA 3-4 1-2 5-6 7-7 1-1	Re Off 4 0 0 1 0	Def 6 5 7 3 4	ls Tot 10 5 7 4 4	PF 1 2 1 1 0	3 17 16 11 7	2 2 3 6 5	4 2 2 1 4	0 1 0 0	1 2 4 1 0	2 2 1 2 2 2
## 00 01 02 03 04 05	Iparaiso 117 Player Hazen, Parker Bradford, Micah Walker, Tevonn Joseph, Max Evelyn, Bakari Golder, Markus	f g	Total FG-FGA 0-4 7-14 4-7 2-5 3-5 8-11	3-Prr FG-FGA 0-1 2-4 3-4 0-0 0-2 1-1	FT-FTA 3-4 1-2 5-6 7-7 1-1 0-1	Re Off 4 0 1 0 0	Def 6 5 7 3 4 4	10 10 5 7 4 4 4	PF 1 2 1 1 0 4	3 17 16 11 7 17	2 2 3 6 5 2	4 2 2 1 4 2	0 1 0 0 0 0	1 2 4 1 0 2	2 2 1 2 2 2 2 2
## 00 01 02 03 04 05 10	Iparaiso 117 Player Hazen, Parker Bradford, Micah Walker, Tevonn Joseph, Max Evelyn, Balari Golder, Markus Burton, Joe	f	Total FG-FGA 0-4 7-14 4-7 2-5 3-5 8-11 3-3	3-Prr FG-FGA 0-1 2-4 3-4 0-0 0-2 1-1 2-2	FT-FTA 3-4 1-2 5-6 7-7 1-1 0-1 3-3	Re Off 4 0 1 0 0 1	Def 6 5 7 3 4 4 4	ds Tot 10 5 7 4 4 4 4 2	PF 1 2 1 1 0 4 0	3 17 16 11 7 17 11	2 2 3 6 5 2 1	4 2 2 1 4 2 2 2 2	0 1 0 0 0 0 0	1 2 4 1 0 2 0	2 2 1 2 2 2 2 2 2 2 1 1 1
## 00 01 02 03 04 05 10 12	paraiso 117 Player Hazen, Parker Braidord, Micah Walker, Tevonn Joseph, Max Evelyn, Bakari Golder, Markus Burton, Joe Linssen, Marten	f s	Total FG-FGA 0-4 7-14 4-7 2-5 3-5 8-11 3-3 1-3	3-Ptr FG-FGA 0-1 2-4 3-4 0-0 0-2 1-1 2-2 0-0	FT-FTA 3-4 1-2 5-6 7-7 1-1 0-1 3-3 3-4	Re Off 4 0 1 0 0 1 2	Def 6 5 7 3 4 4 4 1 3	ls Tot 10 5 7 4 4 4 4 2 5	PF 1 2 1 1 0 4 0 3	3 17 16 11 7 17 17 11 5	2 3 6 5 2 1	4 2 2 1 4 2 2 2 2 2	0 1 0 0 0 0 0 1	1 2 4 1 0 2 0 0	2 2 1 2 2 2 2 2 1 1 1 2 1 1 1 1 1
## 00 01 02 03 04 05 10 12 14	Iparaiso 117 Player Haren, Parher Bradford, Micash Walker, Tevonn Joseph, Max Fvelyn, Bakari Golder, Markus Burton, Joe Linssen, Marten Sorolla, Jaume	f g	Total PG-FGA 0-4 7-14 4-7 2-5 3-5 8-11 3-3 1-3 5-7	3-Ptr FG-FGA 0-1 2-4 3-4 0-0 0-2 1-1 2-2 0-0 0-0	FT-FTA 3-4 1-2 5-6 7-7 1-1 0-1 3-3 3-4 1-2	Re Off 4 0 0 1 0 0 1 2 3	Def 6 5 7 3 4 4 1 3 2	ds Tot 10 5 7 4 4 4 4 2 5 5	PF 1 2 1 1 0 4 0 3 1	3 17 16 11 7 17 17 11 5 11	2 3 6 5 2 1 1 0	4 2 2 1 4 2 2 2 2 1	0 1 0 0 0 0 0 1 0	1 2 4 1 0 2 0 0 0 0	Min 2: 2: 2: 2: 2: 2: 2: 2: 1: 1: 1: 1: 1: 1: 1: 1: 1: 1: 1: 1: 1:
## 00 01 02 03 04 05 10 12 14 21	Payer Player Player, Paker Bradford, Micah Walker, Tevonn Joseph, Ma Evelyn, Balari Golder, Markus Burton, Joe Linssen, Marten Sorolla, Jaume Sorolla, Jaume	f s	Total FG-FGA 0-4 7-14 4-7 2-5 3-5 8-11 3-3 1-3 5-7 3-5	3-Ptr FG-FGA 0-1 2-4 3-4 0-0 0-2 1-1 2-2 0-0 0-0 0-0 0-0	FT-FTA 3-4 1-2 5-6 7-7 1-1 0-1 3-3 3-4 1-2 1-4	Re Off 4 0 0 1 0 0 1 2 3 2	bound Def 5 7 3 4 4 1 3 2 2	ds Tot 10 5 7 4 4 4 4 2 5 5 5 4	PF 1 2 1 1 0 4 0 3 1 0	3 17 16 11 7 17 17 11 5 11 7	2 3 6 5 2 1 1 0 0	4 2 2 1 4 2 2 2 2 1 1	0 1 0 0 0 0 0 1 0 2	1 2 4 1 0 2 0 0 0 0 0 0 0	2 2 1 2 2 2 2 1 1 1 1 1 1 1 1 1 1 1 1
 *** 00 01 02 03 04 05 10 12 14 21 	Iparaiso 117 Player Player, Player Bradford, Miech Walker, Tevonn Joseph, Max Evelyn, Bakari Gölder, Markus Burton, Joe Linssen, Marten Sorolla, Jaume Smits, Derrik McMillan, Mileck	f s	Total PG-FGA 0-4 7-14 4-7 2-5 3-5 8-11 3-3 1-3 5-7	3-Ptr FG-FGA 0-1 2-4 3-4 0-0 0-2 1-1 2-2 0-0 0-0	FT-FTA 3-4 1-2 5-6 7-7 1-1 0-1 3-3 3-4 1-2	Rc Off 4 0 0 1 0 0 1 2 3 2 2	bound Def 5 7 3 4 4 1 3 2 2 2 2	ds Tot 10 5 7 4 4 4 4 2 5 5 5 4 4 4	PF 1 2 1 1 0 4 0 3 1	3 17 16 11 7 17 17 11 5 11	2 3 6 5 2 1 1 0	4 2 2 1 4 2 2 2 2 1	0 1 0 0 0 0 0 1 0	1 2 4 1 0 2 0 0 0 0	2 2 1 2 2 2 2 2 1 1 1 2 1 1 1 1 1
 *** 00 01 02 03 04 05 10 12 14 21 	paratise 117 Player Hazen, Parker Bradford, Mitcheh Walker, Teronon Joseph, Max Evelyn, Balari Golder, Markus Barron, Joe Linseen, Marten Sorolla, Jaume Sorolla, Jaume Michillen, Mieck Team	f s	Total FG-FGA 0-4 7-14 4-7 2-5 3-5 8-11 3-3 1-3 5-7 3-5 4-5	3-Prr FG-FGA 0-1 2-4 3-4 0-0 0-2 1-1 2-2 0-0 0-0 0-0 0-0 1-2	FT-FTA 3-4 1-2 5-6 7-7 1-1 0-1 3-3 3-4 1-2 1-4 3-4	Re Off 4 0 0 1 0 0 1 2 3 2 2 2 2	bounc Def 6 5 7 3 4 4 1 3 2 2 2 2 3	ds Tot 10 5 7 4 4 4 4 2 5 5 5 4 4 5 5	PF 1 2 1 1 0 4 0 3 1 0 3	3 17 16 11 7 17 17 11 5 11 7 12	2 3 6 5 2 1 1 0 0 1	4 2 2 1 4 2 2 2 1 1 1 1	0 1 0 0 0 0 1 0 2 0	1 2 4 1 0 2 0 0 0 0 0 0 0 0 0	2 2 2 2 2 1 1 1 1 1 1 1 1 1 1 1
## 00 01 02 03 04 05 10 12 14 21 23	Jparaiso 117 Tharen, Parker Hazen, Parker Hazen, Parker Haran, Jose Karain Gröker, Markas Harron, Joe Linssen, Marten Smith, Derrik Markas Harlin, Malek Team Team Toatis	f s s f c	Total PG-FGA 0-4 7-14 4-7 2-5 3-5 8-11 3-3 5-7 3-5 4-5 40-69	3-Ptr <u>FG-FGA</u> 0-1 2-4 3-4 0-0 0-2 1-1 2-2 0-0 0-0 0-0 1-2 9-16	FT-FTA 3-4 1-2 5-6 7-7 1-1 0-1 3-3 3-4 1-2 1-4 3-4 28-38	Re Off 4 0 0 1 0 0 1 2 3 2 2 2 2 17	bound Def 6 5 7 3 4 4 4 1 3 2 2 2 2 3 4 2 2 3	ds Tot 10 5 7 4 4 4 4 4 2 5 5 5 4 4 4 5 59	PF 1 2 1 1 0 4 0 3 1 0 3 16	3 17 16 11 7 17 17 11 5 11 7	2 3 6 5 2 1 1 0 0	4 2 2 1 4 2 2 2 2 1 1	0 1 0 0 0 0 0 1 0 2	1 2 4 1 0 2 0 0 0 0 0 0 0 0 0 10	2 2 2 2 2 2 2 2 1 1 1 1 1 1 1 1 1 1 2 0 20
## 00 01 02 03 04 05 10 12 14 21 23	Japaniao 117 Peror Ventor Vent	f g f c 2r	Total FG-FGA 0-4 7-14 4-7 2-5 3-5 8-11 3-3 1-3 5-7 3-5 4-5 40-69 dhalf 22-	3-Ptr FG-FGA 0-1 2-4 3-4 0-0 0-2 1-1 2-2 0-0 0-0 1-2 9-16 38 57.91	FT-FTA 3-4 1-2 5-6 7-7 1-1 0-1 3-3 3-4 1-2 1-4 3-4 28-38 6 Gm	Re Off 4 0 0 1 0 0 1 2 3 2 2 2 2 17 m: 4	bound Def 6 5 7 3 4 4 1 3 2 2 2 2 3 4 2 3 4 2 9 6	ds Tot 10 5 7 4 4 4 4 2 5 5 5 4 4 4 5 5 9 58	PF 1 2 1 1 0 4 0 3 1 0 3 16 0%	3 17 16 11 7 17 17 11 5 11 7 12	2 3 6 5 2 1 1 0 0 1	4 2 2 1 4 2 2 2 1 1 1 1	0 1 0 0 0 0 1 0 2 0	1 2 4 1 0 2 0 0 0 0 0 0 0 0 0 10	2 2 2 2 2 2 2 1 1 1 1 1 1 1 1 1 1 1 1 1
## 00 01 02 03 04 05 10 12 14 21 23	Pagar Pagar Hazen, Parker Baddord, Micah Walker, Teroam Jooph, Max Evohn, Nakari Evohn, Nakari Kathan Samia, Darne Samia, Darne Samia, Darne Marken Samia, Darne Marken Samia, Darne Marken Team Totah PG5 Statikti 19.3 BAN	f g f c	Total FG-FGA 0-4 7-14 4-7 2-5 8-11 3-3 5-7 3-5 4-5 40-69 dhalf 42- dhalf 22- dhalf 22-	3-Ptr FG-FGA 0-1 2-4 3-4 0-0 0-2 1-1 2-2 0-0 0-0 0-0 1-2 9-16 38 \$79.97 7 \$7.19	FT-FTA 3-4 1-2 5-6 7-7 1-1 0-1 3-3 3-4 1-2 1-4 3-4 28-38 6 Gan 6 Gan	Re Off 4 0 0 1 0 0 1 2 3 2 2 2 2 17 me: 4	bound Def 6 5 7 3 4 4 1 3 2 2 2 2 3 4 2 2 3 4 2 2 3 4 2 2 3 4 2 2 3 4 2 2 3 4 2 2 2 3 4 2 2 2 3 4 2 5 5 5 5 5 5 5 5 5 5 5 5 5 5 5 5 5 5	ds Tot 10 5 7 4 4 4 4 2 5 5 5 4 4 4 5 5 5 5 88 56	PF 1 2 1 1 0 4 0 3 1 1 0 3 1 1 0 3 1 1 0 3 1 1 0 3 1 1 0 3 1 1 0 3 1 1 0 3 1 1 0 3 1 1 0 3 1 1 0 3 1 1 0 3 1 1 0 3 1 1 0 3 1 1 0 3 1 1 0 1 0 1 1 1 1 1 1 1 1 1 1 1 1 1	3 17 16 11 7 17 17 11 5 11 7 12	2 3 6 5 2 1 1 0 0 1	4 2 2 1 4 2 2 2 1 1 1 1	0 1 0 0 0 0 1 0 2 0	1 2 4 1 0 2 0 0 0 0 0 0 0 0 0 10	2 2 2 2 2 2 2 1 1 1 1 1 1 1 1 1 1 1 1 1
## 00 01 02 03 04 05 10 12 14 23	Journio 117 Tener Under, Parker Heading, Marke Valker, Forom Joseph Mark Erekyn, Balani Grökler, Markus Hanton, Jee Linner, Markus Hanton, Jee Kannon,	f g f c 2t 2t 2t	Total FG-FGA 0-4 7-14 4-7 2-5 3-5 8-11 3-3 1-3 5-7 3-5 4-5 4-5 40-69 d halfe 22- d halfe 15-	3-Ptr FG-FGA 0-1 2-4 3-4 0-0 0-2 1-1 2-2 0-0 0-0 0-0 1-2 9-16 38 \$79.97 7 \$7.19	FT-FTA 3-4 1-2 5-6 7-7 1-1 0-1 3-3 3-4 1-2 1-4 3-4 28-38 6 Gan 6 Gan	Re Off 4 0 0 1 0 0 1 2 3 2 2 2 2 17 m: 4	bound Def 6 5 7 3 4 4 1 3 2 2 2 2 3 4 2 2 3 4 2 2 3 4 2 2 3 4 2 2 3 4 2 2 3 4 2 2 2 3 4 2 2 2 3 4 2 5 5 5 5 5 5 5 5 5 5 5 5 5 5 5 5 5 5	ds Tot 10 5 7 4 4 4 4 2 5 5 5 4 4 4 5 5 9 58	PF 1 2 1 1 0 4 0 3 1 1 0 3 1 1 0 3 1 1 0 3 1 1 0 3 1 1 0 3 1 1 0 3 1 1 0 3 1 1 0 3 1 1 0 3 1 1 0 3 1 1 0 3 1 1 0 3 1 1 0 3 1 1 0 3 1 1 0 1 0 1 1 1 1 1 1 1 1 1 1 1 1 1	3 17 16 11 7 17 17 11 5 11 7 12	2 3 6 5 2 1 1 0 0 1	4 2 2 1 4 2 2 2 1 1 1 1	0 1 0 0 0 0 1 0 2 0	1 2 4 1 0 2 0 0 0 0 0 0 0 0 0 10	2 2 2 2 2 2 2 1 1 1 1 1 1 1 1 1 1 1 1 1
00 01 02 03 04 05 10 12 14 21 23 0ff5	Ipanito 117 Figure Information Informatio Information Information Information Information Information	f g f c 2r 2r 2r 2r	Total FG-FGA 0-4 7-14 4-7 2-5 3-5 8-11 3-3 5-7 3-5 4-5 4-0-69 d halfe 22- d halfe 15- ww	3-Ptr FG-FGA 0-1 2-4 3-4 0-0 0-2 1-1 2-2 0-0 0-0 0-0 1-2 9-16 38 \$79.97 7 \$7.19	FT-FTA 3-4 1-2 5-6 7-7 1-1 0-1 3-3 3-4 1-2 1-4 3-4 28-38 6 Gan 6 Gan	Re Off 4 0 0 1 0 0 1 2 3 2 2 2 2 17 me: 4	bound Def 6 5 7 3 4 4 1 3 2 2 2 2 3 4 2 2 3 4 2 2 3 4 2 2 3 4 2 2 3 4 2 2 3 4 2 2 2 3 4 2 2 2 3 4 2 5 5 5 5 5 5 5 5 5 5 5 5 5 5 5 5 5 5	ds Tot 10 5 7 4 4 4 4 2 5 5 5 4 4 4 5 5 5 5 88 56	PF 1 2 1 1 0 4 0 3 1 1 0 3 1 1 0 3 1 1 0 3 1 1 0 3 1 1 0 3 1 1 0 3 1 1 0 3 1 1 0 3 1 1 0 3 1 1 0 3 1 1 0 3 1 1 0 3 1 1 0 3 1 1 0 3 1 1 0 1 0 1 1 1 1 1 1 1 1 1 1 1 1 1	3 17 16 11 7 17 17 11 5 11 7 12	2 3 6 5 2 1 1 0 0 1	4 2 2 1 4 2 2 2 1 1 1 1	0 1 0 0 0 0 1 0 2 0	1 2 4 1 0 2 0 0 0 0 0 0 0 0 0 10	2: 22 21 20 20 10 10 10 10 10 10 10 200 Deadh Rebour
999 00 01 02 03 04 05 10 12 14 21 23 0ff5 Teel	Internation 117 Targent Paralitorial, Marcaha Barandord, Marcaha Barandord, Marcaha Barandord, Marcaha Baranon, Joseph Maran Everyehn, Baharai Großker, Markana Saronda, Jamme Saronda, Jamme Markana, Markena Markana, Markena Markana, Markena Markana, Markana Markana, Markana Markana, Markana Markana, Markana	f g f c 2r 2r 2r 2r	Total FG-FGA 0-4 7-14 4-7 2-5 3-5 8-11 3-3 5-7 3-5 4-5 4-0-69 d halfe 22- d halfe 15- ww	3-Ptr FG-FGA 0-1 2-4 3-4 0-0 0-2 1-1 2-2 0-0 0-0 0-0 1-2 9-16 38 \$79.97 7 \$7.19	FT-FTA 3-4 1-2 5-6 7-7 1-1 0-1 3-3 3-4 1-2 1-4 3-4 28-38 6 Gan 6 Gan	Re Off 4 0 0 1 0 0 1 2 3 2 2 2 2 17 me: 4	bound Def 6 5 7 3 4 4 1 3 2 2 2 2 3 4 2 2 3 4 2 2 3 4 2 2 3 4 2 2 3 4 2 2 3 4 2 2 2 3 4 2 2 2 3 4 2 5 5 5 5 5 5 5 5 5 5 5 5 5 5 5 5 5 5	ds Tot 10 5 7 4 4 4 4 2 5 5 5 4 4 4 5 5 5 5 88 56	PF 1 2 1 1 0 4 0 3 1 0 3 16 0%	3 17 16 11 7 17 17 11 5 11 7 12	2 3 6 5 2 1 1 0 0 1	4 2 2 1 4 2 2 2 1 1 1 1	0 1 0 0 0 0 1 0 2 0	1 2 4 1 0 2 0 0 0 0 0 0 0 0 0 10	2: 22 21 20 20 10 10 10 10 10 10 10 200 Deadh Rebour
444 00 01 02 03 04 05 10 12 14 21 23 0ff5 Teel Ance	Ipanito 117 Figure Information Informatio Information Information Information Information Information	f g f c 2r 2r 2r 2r	Total FG-FGA 0-4 7-14 4-7 2-5 3-5 8-11 3-3 5-7 3-5 4-5 4-0-69 d halfe 22- d halfe 15- ww	3-Ptr FG-FGA 0-1 2-4 3-4 0-0 0-2 1-1 2-2 0-0 0-0 0-0 1-2 9-16 38 \$79.97 7 \$7.19	FT-FTA 3-4 1-2 5-6 7-7 1-1 0-1 3-3 3-4 1-2 1-4 3-4 28-38 6 Gan 6 Gan	Re Off 4 0 0 1 0 0 1 2 3 2 2 2 2 17 me: 4	bound Def 6 5 7 3 4 4 1 3 2 2 2 2 3 4 2 2 3 4 2 2 3 4 2 2 3 4 2 2 3 4 2 2 3 4 2 2 2 3 4 2 2 2 3 4 2 5 5 5 5 5 5 5 5 5 5 5 5 5 5 5 5 5 5	ds Tot 10 5 7 4 4 4 4 2 5 5 5 4 4 4 5 5 5 5 88 56	PF 1 2 1 1 0 4 0 3 1 0 3 16 0%	3 17 16 11 7 17 17 11 5 11 7 12	2 3 6 5 2 1 1 0 0 1	4 2 2 1 4 2 2 2 1 1 1 1	0 1 0 0 0 0 1 0 2 0	1 2 4 1 0 2 0 0 0 0 0 0 0 0 0 10	2: 22 21 20 20 10 10 10 10 10 10 10 200 Deadh Rebour
// 00 01 02 03 04 05 10 12 14 23 04 05 12 14 23 04 05 12 14 23	Internation 117 Targen, Packerr Hazen, Packerr Hazen, Packerr Harmon, Joe Har	f g f c 2r 2r 2r 2r 2r sh	Total FG-FGA 0.4 7-14 4-7 2-5 3-5 8-11 3-3 1-3 5-7 3-5 4-5 40-69 dhalf 15- rw ione.	3-Prr FG-FGA 0-1 2-4 0-0 0-2 1-1 2-2 0-0 0-0 0-0 1-2 9-16 38 57.9 7 57.15 19 78.99	FT-FTA 3-4 1-2 5-6 7-7 1-1 0-1 3-3 3-4 1-2 1-4 3-4 28-38 6 Gan 6 Gan	Re Off 4 0 0 1 0 0 1 2 3 2 2 2 2 17 me: 4	bound Def 6 5 7 3 4 4 1 3 2 2 2 2 3 4 2 2 3 4 2 2 3 4 2 2 3 4 2 2 3 4 2 2 3 4 2 2 2 3 4 2 2 2 3 4 2 5 5 5 5 5 5 5 5 5 5 5 5 5 5 5 5 5 5	ds Tot 10 5 7 4 4 4 4 2 5 5 5 4 4 4 5 5 5 5 88 56	PF 1 2 1 1 0 4 0 3 1 0 3 1 1 0 3 1 1 0 3 1 1 0 0 3 1 1 0 0 3 1 1 0 0 3 1 1 0 0 0 1 1 1 0 1 1 1 1 1 1 1 1 1 1 1 1 1	3 17 16 11 7 17 17 17 11 5 11 7 12 117	2 3 6 5 2 1 1 0 0 1 23	4 2 2 1 4 2 2 2 2 1 1 1 1 2 2 2 2 2 2 2	0 1 0 0 0 0 0 0 1 0 2 0 4	1 2 4 1 0 2 0 0 0 0 0 0 0 0 0 0 0	2: 22 21 20 20 10 10 10 10 10 10 10 200 Deadh Rebour
*** 00 01 02 03 04 05 10 12 14 21 23 0fB Teel Ance Exhi Sco	Interest 117 Terrer Indexes, Parker Indexes,	f g f f 2r 2r 2r 2r 2r sh	Total FG-FGA 0.4 7-14 4-7 2.5 3-5 8-11 3-3 1-3 3-5 4-5 4-5 40-69 d half: 22- d half: 15- re- re- re- re- 2nd 1-3 3-5 4-5 -1-3	3-Prr PG-FGA 0-1 2-4 3-4 0-0 0-2 1-1 2-2 0-0 0-0 1-2 9-16 38 57.99 7 57.19 19 78.99 otal	FT-FTA 3-4 1-2 5-6 7-7 1-1 0-1 3-3 3-4 1-2 1-4 3-4 28-38 6 Gan 6 Gan	Re Off 4 0 0 1 0 0 1 2 3 2 2 2 2 17 me: 4	bound Def 6 5 7 3 4 4 1 3 2 2 3 4 4 1 3 2 2 3 4 4 2 3 4 4 2 3 4 2 3 4 4 2 3 3 4 2 3 3 4 2 3 3 4 2 5 5 5 5 5 5 5 5 5 5 5 5 5 5 5 5 5 5	ds Tot 10 5 7 4 4 4 2 5 5 4 4 4 5 5 5 5 5 5 5 5 5 5 5 5 5	PF 1 2 1 1 0 4 0 3 1 0 3 16 0% 3% 7%	3 17 16 11 7 17 17 11 5 11 7 12 117	2 2 3 6 5 2 1 1 0 0 1 2 3	4 2 2 1 4 2 2 2 1 1 1 1 1 2 2 2 2 1 1 1 2 2 2 2	0 1 0 0 0 0 0 1 0 2 0 4	1 2 4 1 0 2 0 0 0 0 0 0 0 0 0 0 0 0 0 0 0 0	2: 2: 2: 2: 2: 2: 2: 2: 2: 2: 2: 2: 2: 2
## 00 01 02 03 04 05 10 12 14 23 23 04 5 23 04 5 7 23 04 5 7 23	Internation 117 Targen, Packerr Hazen, Packerr Hazen, Packerr Harmon, Joe Har	f f f f f f 2r 2r 2r 2r sh	Total FG-FGA 0-4 7-14 4-7 2-5 8-11 3-3 1-3 5-7 3-5 4-5 4-5 4-69 dhalf 4- 1-69 dhalf 2- dhalf 2- 1-1- 4-7 2-5 3-5 3-5 3-5 4-5 4-7 2-7 3-5 4-5 3-5 4-5 3-5 3-5 4-5 4-7 2-7 3-5 4-5 4-7 2-7 3-5 3-5 3-5 3-5 3-5 4-5 4-7 2-7 3-5 3-5 3-5 3-5 3-5 4-5 4-7 2-7 3-5 3-5 4-5 4-7 2-7 3-5 3-5 3-5 3-5 4-5 4-5 4-7 4-7 3-5 4-5 4-5 4-5 4-5 4-5 4-5 4-5 4	3-Prr FG-FGA 0-1 2-4 0-0 0-2 1-1 2-2 0-0 0-0 0-0 1-2 9-16 38 57.97 7 57.15 19 78.99	FT-FTA 3-4 1-2 5-6 7-7 1-1 0-1 3-3 3-4 1-2 1-4 3-4 28-38 6 Gan 6 Gan	Re Off 4 0 0 1 0 0 1 2 3 2 2 2 2 17 me: 4	bound Def 6 5 7 3 4 4 1 3 2 2 2 2 3 4 2 2 3 4 2 2 3 4 2 2 3 4 2 2 3 4 2 2 3 4 2 2 2 3 4 2 2 2 3 4 2 5 5 5 5 5 5 5 5 5 5 5 5 5 5 5 5 5 5	ds Tot 10 5 7 4 4 4 2 5 5 4 4 4 5 5 5 5 5 5 5 5 5 5 5 5 5	PF 1 2 1 1 0 4 0 3 1 0 3 1 1 0 3 1 1 0 3 1 1 0 0 3 1 1 0 0 3 1 1 0 0 3 1 1 0 0 0 1 0 1 0 0 1 1 1 1 1 1 1 1 1 1 1 1 1	3 17 16 11 7 17 17 17 11 5 11 7 12 117	2 2 3 6 5 2 1 1 0 0 1 1 2 3	4 2 2 1 4 2 2 2 2 1 1 1 1 2 2 2 2 2 2 2	0 1 0 0 0 0 0 0 1 0 2 0 4	1 2 4 1 0 2 0 0 0 0 0 0 0 0 0 0 0 0 0 0 0 0 0	2: 22 21 20 20 10 10 10 10 10 10 10 200 Deadh Rebour

Game #2 Monday, Nov. 13, 2017 Valpo 83, Trinity Christian 46

Tri	nity Christian 46														
			Total	3-Ptr			ound								
**	Player		FG-FGA	FG-FGA	FT-FTA	Off	Def	Tot	PF	TP		TO	Blk	Stl	Mi
03	Balciunas, Juozas	f	3-12	2-6	1-2	- 0	1	- 1	2	9	3	4	0	1	- 3
32	Brinks, Ben	f	0-3	0-0	1-2	1	2	3	5	- 1	0	1	1	1	- 3
50	Garrett, Nari	с	4-9	0-0	0-0	3	1	4	4	8	0	7	0	1	2
15	Hurt, Nate	g	1-3	1-3	1-2	0	1	- 1	1	4	- 1	- 4	0	- 0	2
22	Jonkman, Caleb	8	4-13	3-11	2-2	1	1	2	0	13	- 3	2	0	- 1	- 3
10	Lacey, Terrance		1-3	0-1	0-0	0	1	1	1	2	- 1	4	0	0	1
24	Clark, Jalyn		1-2	1-1	2-2	0	0	0	5	5	0	1	0	0	1
34	Dolishniy, Oleksandr		1-2	1-2	0-0	0	1	1	2	3	- 1	1	0	- 0	1
40	Jonkman, Jared		0-1	0-0	1-2	- 0	3	3	3	- 1	0	1	0	0	1
	Team					3	4	7		_					
	Totals		15-48	8-24	8-12	8	15	23	23	46	9	25	1	4	20
	FG % 1st Half: 8-27 29.6%	24	ad half: 7-	21 33.35	% Gai	ne: 15	-48		3%						Deadb
	FG % 1st Half: 4-14 28.6%		ad half: 4-				24		3%						Rebour
	FT % 1st Half: 1-1 100.0%	24	ad half: 7-	11 63.63	% Gat	nc: 8	-12	66.	7%						0
Va	paraiso 83 • 2-0														
			Total	3.Prr		Rel	ound	k							
	Player			FG.FGA	FT-FTA			Tot	PF	TP	А	то	Blk	Stl	Mi
m	Hazen, Parker	ſ	2-2	0-0	4-6	0	1	1	1	8	0	0	0	0	1
21	Smits, Derrik	c	5-5	0-0	0-0	5	3	8	1	10	0	2	1	0	1
02	Walker, Tevonn		7-15	2-5	2-2	2	1	3	1	18	1	1	0	4	2
02	Joseph, Max	g g	1-5	0-3	2-4	2	3	5	2	4	1	2	0	1	2
34	Evelyn, Bakari		2-3	2-3	0-0	1	2	3	1	6	4	3	0	1	2
04	Bradford, Micah	8	1-6	1-4	2-4	0	0	0	3	5	1	1	0	2	1
05	Golder, Markus		6-9	1-2	4-4	2	2	4	2	17	3	1	3	2	2
12	Linssen, Marten		0-1	0-0	1-2	2	4	6	1	1	2	1	1	3	2
23	McMillan, Mileek		1-6	0-0	3-3	0	3	3	3	5	2	3	1	1	1
33	Kiser, John		2-3	1-2	4-5	2	7	9	2	9	0	1	0	2	1
	Team					0	3	3	-	1		1		-	
_	Totals		27-55	7-20	22-30	16	29	45	17	83	14	16	6	16	20
										~1			0	10	20
	FG % 1st Half: 13-23 56.5%		ad half: 14	32 43.85			-55		1%						Deadb Rebour
															6 6
066	FG % 1st Half: 13-23 56.3% FG % 1st Half: 2-7 28.6% FT % 1st Half: 12-16 75.0% ials: Bill Jacobson, Bead Yorkovich, nical fouls: Trinity Christian-None.	2i 2i , Bobby D	ad half: 5- ad half: 10- taw	13 38.5%	% Gai		-20	35.	1% 0% 3%						D &
	adance: 2545														
Sco	re by periods	İst	2nd T	otal					In	Of		2nd	Fa	st	
	ity Christian	21		46			Points		Paint	T/0		Chance	Bec		Bend
	uraiso	40		83			TCC VALP	0	6 36	2		0 18	1		11 37
arp	'G - TCC 2nd-00:04, VALPO 2nd-00:1' st lead - TCC by 2 1st-17:30, VALPO b led for (02:34. VALPO led for 34:20. Ga	y 40 2nd-00								ore tied ad charg					

Exhibition Game #2 Saturday, Nov. 4, 2017 Valpo 77, Chicago State 42

Official Basketball Box Score – Game Totals – Final Statistics Valparaiso vs Chicago State 11/4/17 3 p.m. at Jones Convocation Center - Chicago, IL





FG % 1st Half: 9-29 31.0% 3FG % 1st Half: 3-11 27.3% FT % 1st Half: 6-6 100.0%
 2nd half
 5-29
 17.2%
 Game:
 14-58
 24.1%

 2nd half
 0-9
 0.0%
 Game:
 3-20
 15.0%

 2nd half
 5-6
 83.3%
 Game:
 11-12
 91.7%
 -None. Chicago

 ist
 2nd
 Total

 39
 38
 77

 27
 15
 42

Last FG - VALPO 2nd-0227, CSU 2nd-0296. Largest lead - VALPO by 39 2nd-0227, CSU by 2 1st-18:31. VALPO led for \$800 CSU led for 00:17. Game was ited for

Game #3 Wednesday, Nov. 15, 2017 Valpo 94, SIUE 69

In Off 2nd Fast Paint T/O Chance Break Bench 44 19 25 4 27 16 12 4 10 16

0

0

In Off 2nd Fast Paint T/O Chance Break Bench 36 31 3 8 43 20 8 18 7 35

Score tied - 3 times. Lead channed - 5 times

Points VALPO SIUE

24 2 23

200

Score tied - 2 times.

Points VALPO

Official Basketball Box Score – Game Totals – Final Statistics Valparaiso vs SIUE 11/15/177 pm at Edwardsville, III./Vadalabene Center

			Total	3-Ptr		Ro	boun	ds							
<i>a a</i>	Player		FG-FGA	FG-FGA	FT-FTA	Off	Def	Tot	PF	TP	Α	то	Blk	Stl	Min
00	Hazen, Parker		0-0	0-0	0-0	- 0	1	1	1	0	- 0	2	- 0	0	12
(2	Walker, Tevonn		6-11	3-4	7-10	- 0	- 4	- 4	1	22	3	0	0	- 4	26
04	Evelyn, Bakari		6-10	1-2	1-2	- 0	3	3	3	14	7	2	0	2	22
10	Burton, Joe		2-4	1-3	2-2	0	3	3	1	7	0	1	0	0	21
14	Sorolla, Jaume		4-6	0-0	0-0	- 0	1	1	0	8	- 0	1	0	1	15
10	Bradford, Micah		2-3	1-1	3-5	0	- 0	0	3	8	2	1	0	0	13
18	Joseph, Max		2-4	0-0	1-2	2	- 4	6	2	5	1	2	0	2	19
(6	Golder, Markus		3-6	1-2	3-4	0	5	5	2	10	2	1	1	0	18
12	Linssen, Marten		0-3	0-0	3-4	2	1	3	2	3	- 0	0	0	0	5
21	Smits, Derrik		1-2	0-0	5-6	0	- 4	- 4	2	7	2	3	0	0	20
23	McMillan, Mileek		1-3	1-2	0-0	- 0	0	0	5	3	1	0	1	0	11
33	Kiser, John		2-3	1-2	2-2	0	1	1	2	7	2	0	0	1	18
	Team					2	3	5							
	Totals		29-55	9-16	27-37	6	- 30	- 36	24	- 94	20	13	2	10	200
	FG % 1st Half: 14-28	50.0% 7	nd half: 15-	27 55.61	6 Ga		9-55	52	79./						Deadhal
	FG % 1st Halt: 14-28 FG % 1st Halt: 4-9		nd half: 15- nd half: 5-				9-16	56							Deadbal Rebound
	FT% 1st Half: 10-12	83.3% 2	nd half: 17-	25 68.0	Ga	nc 2	7-37	73							3

SIUE 69 • 0-2
 #
 Piner

 05
 KINCHEN, Daniel

 13
 ELLIS, Christian

 14
 TORRIS, Julian

 14
 TORRIS, Julian

 16
 SIMAIONS, Keenn

 16
 SIMAIONS, Keenn

 18
 TORKSON, D.J.

 16
 STEWART, Keevin

 2
 BENTON, Justin

 24
 HENRY, Jalen

 25
 MCCOY, Jiykin

 21
 ACKSON, Brandon

 Team
 Team
 FG-FGA FG-FGA FT-FTA Off Def Tot 0-0 0-3 0-3 1-2 0-0 4-4 0-0 2-2 0-0 0-0 0-0 0-2 0-0 1-8 0-5 2-4 0-0 0-2 4-10 8-13 0-0 2-5 2 0 0-0 0-0 0-1 0-2 0-0 0-0 5-7 0-0 2-4 0
 2nd half:
 11-28
 39.3%
 Game:
 22-60
 36.7%

 2nd half:
 1-9
 11.1%
 Game:
 3-18
 16.7%

 2nd half:
 15-18
 83.3%
 Game:
 22-29
 75.9%
 FG % 1st Half: 11-32 34.4% 3FG % 1st Half: 2-9 22.2% FT % 1st Half: 7-11 63.6%

Officials: Ed Crenshaw, Ford Branch Jr., Mike O'Nei Technical fouls: Valparaiso-None. SIUE-None.

icore by periods
 1st
 2nd
 Total

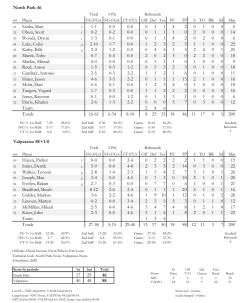
 42
 52
 94

 31
 38
 69

Last FG - VALPO 2nd-00:57, SIUE 2nd-01:42. Largest lead - VALPO by 27 2nd-00:57, SIUE by 2 1st-19509. VALPO below for 46:07. SIUE below 00:07. Comes may field for 02:41

Game #1 Friday, Nov. 10, 2017 Valpo 88, North Park 46

Official Basketball Box Score -- Game Totals -North Park vs Valparaiso 11-10-17 7:00 p.m. at Valparaiso, Ind. (ARC)



Game #4 Sunday, Nov. 19, 2017 Valpo 83, SE Louisiana 50

Official Basketball Box Score – Game Totals – Final Statistics SE Louisiana vs Valparaiso 11-19-17 3:00 pm at Valparaiso, Ind. (ARC) SE Louisiana 50 • 1-3 FG-FGA FT-FTA ## Player Off Def Tot Player Greenwood, Moses Currington, James Veal, Marlain Singleton, Jabbar Charleston, Keith Thomas, Quinton West, D'Angelo Polanco, Eddy Consule Reaches 5-13 3-8 2-6 2-7 1-2 0-1 0-1 3-8 1-1 0-5 1-3 1-4 4-5 2-2 2-2 0-0 0-0 3-5 0-0 2-2 29 22 0-2 0-1 0-0 0-4 0-1 0-1 0-1 1-4 4 3 0 3 0 0 0 1 0 2 31 33 27 6 4 0 2 1 2 1 0 4
1 21 0-0 0-1 Gonzalez, Bra Capps, Jordan 1
2 0 6 0 21 0 1 0 3 0 Team 17.52 1.15 15-23 200
 FG % 1st Half:
 8-22
 36.4%

 3FG % 1st Half:
 0-5
 0.0%

 FT % 1st Half:
 6-8
 75.0%

 2nd half:
 9-30
 30.0%

 2nd half:
 1-10
 10.0%

 2nd half:
 9-15
 60.0%
 Game: Game: Game: 17-52 1-15 15-23 Deadball Rebounds Valparaiso 83 • 4-0 Hayer Hazen, Parker Burton, Joe Sorolla, Jaume Walker, Tevonn Evelyn, Bakari Bradford, Micah Joseph, Max Golder, Markus 13 24 0-1 8-11 1-3 3-9 4-8 2-5 1-5 3-5 0-0 6-6 2-3 2-2 0 0-1 2-5 0-0 1-5 2-5 2-5 2-5 0-2 0-2 0-0 0-0 0-0 4-4 2-2 0-0 2-2 14 23 25 13 20 0 0 2 4 1 4 2 1 1 2 1 1 1 0 2 4 1 1 20 0 16 1 0-2 0-0 0-0 1-1 2-2 1-2 0-0 0-0 0-0 Linssen, Marten Smits, Derrik McMillan, Milee 0 0 0 2 1 3 3 6 3 12 1 4 1 Kiser, John 2 1 21 Team Totals 32-58 10-28 200 9-10 FG % 1st Half: 14-30 46.7% 2nd half: 18-28 64.3% Game: 32-58 55.2% 3FG % 1st Half: 4-14 28.6% 2nd half: 6-14 42.9% Game: 10-28 35.7% FT % 1st Half: 6-40 0.0% 2nd half: 9-10 90.0% Game: 9-10 90.0% Deadball Rebounds Officials: Jeff Campbell, Bead Gaston, Tyler Kampf Technical fouls: SE Louisiana-None. Valpaniso-None Attendance: 2651 Score h

core by periods	İst	2nd	Total
SE Louisiana	22	28	50
Valparaiso	32	51	83
ast FG - SLU 2nd-04:02, VALPC arrest lead - SLU by 6 1st-17:24.			



Men's Basketball Game Notes

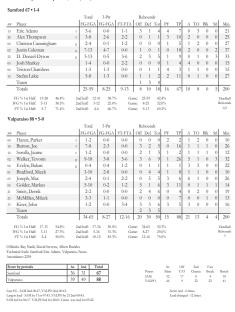
Contact: AARON LEAVITT Aaron.Leavitt@valpo.edu

Office: 219.464.6953 Cell: 219.476.6680 www.valpoathletics.com

Valpo Sports Media Relations Athletics-Recreation Center 1009 Union Street Valparaiso IN 46383

Game #5 Tuesday, Nov. 21, 2017 Valpo 88, Samford 67

Official Basketball Box Score – Game Totals – Final Statistics Samford vs Valparaiso 11-21-17 7:00 p.m. at Valparaiso, Ind. (ARC)



Game #8 Tuesday, Nov. 28, 2017 Valpo 72, Utah State 65

Official Basketball Box Score -- Game Totals -- Final Statistic Utah State vs Valparaiso 11-28-17 7:00 pm at Valparaiso, Ind. (ARC)

Utah State 65 • 4-4
 Player

 11
 DARGENTON, 4

 25
 BROWN JR., Dw

 03
 MERRILL, Sam

 24
 BRITO, Diogo

 30
 PORTER, Abel

 00
 ISBY, DeAngelo
 FG-FG 3-8 1-4
 Pro-Prov
 Pri-PriA

 0-0
 1-3

 0-1
 1-2

 3-11
 4-4

 1-3
 1-2

 0-1
 2-2

 1-10
 2-2

 1-10
 2-2

 0-0
 4-8

 0-1
 0-1

 1-1
 0-0

 3-5
 1-3
 6-16 3-6 0-1 2-16 ISHT, Deringelo
 STALL, Klay
 AINGE, Crew
 TAYLOR, Quinn
 HENSON, Daron 1-2 0-1 1-3 3-5 Team Totals 20-62 9-33 16-27 17 23 40 26 65 12 13 4 8 200 FG % 1st Half: 10-26 38.5% 3FG % 1st Half: 5-13 38.5% FT % 1st Half: 6-9 66.7% Game: 20-62 32.3% Game: 9-33 27.3% Game: 16-27 59.3% 2nd half: 10-36 27.8% 2nd half: 4-20 20.0% 2nd half: 10-18 55.6% Valparaiso 72 • 8-0
 ##
 Player

 00
 Hazen, Parker

 10
 Burton, Joe

 14
 Sorolla, Jaume

 02
 Walker, Tevonn
 Walker, Tevonn Evelyn, Bakari Bradford, Micah Joseph, Max Golder, Markus Linssen, Marten Smits, Derrik McMillan, Mileek 3-3 4-6 1-2 2-3 1-2 1-2 3-8 0-1 2-6 2-8 1-1 1-3 0-0 1-3 0-1 0-0 0-1 0-3 0-0 0-0 0-0 0-0 0-0 12 7 0-0 0-0 0-0 Kiser, John 18 26-61 2-13 18-25 49 22 8 200 72 10 FG % 1st Half: 12-32 37.5% 2nd half: 14-29 48.3% Game: 26-61 42.6% %G % 1st Half: 1-8 12.5% 2nd half: 1-5 20.0% Game: 2-13 15.4% FT % 1st Half: 9-12 75.0% 2nd half: 9-13 60.2% Game: 18-25 75.4% Deadball Rebounds ls: John Higgins, Eric Carry, David Hall Score by periods
 ist
 2nd
 Total

 31
 34
 65

 34
 38
 72

 In
 Off
 2nd
 Fast


 Points
 Paint
 T/O
 Chance
 Beack
 Bench

 USU
 18
 15
 18
 3
 26

 VALPO
 42
 21
 18
 8
 19
 Score tied - 3 times. Lead charged - 6 times Largest lead - USU by 4 1st-17:45, VALPO by 9 2nd-02:44.

Game #6 Friday, Nov. 24, 2017 Valpo 77, Kent State 67

Official Basketball Box Score -- Game Totals -- Final Statistics Kent State vs Valparaiso 11/24/17 7:30 p.m. at Savannah, Ga. - Savannah Civic Center



			Total	3-Ptr		Rc	bound	ds .							
**	Player		FG-FGA	FG-FGA	FT-FTA	Off	Def	Tot	PF	TP	Α	то	Blk	Stl	Min
10	Hazen, Parker	f	2-2	0-0	0-0	2	0	2	1	- 4	0	2	0	0	10
10	Burton, Joe	f	1-7	1-5	2-2	- 0	5	5	2	5	- 0	2	2	- 0	25
4	Sorolla, Jaume	c	0-0	0-0	0-0	- 0	- 0	- 0	2	- 0	- 0	- 0	- 0	- 0	5
2	Walker, Tevonn	g	5-12	0-4	7-8	1	3	- 4	2	17	1	3	0	1	- 28
14	Evelyn, Bakari	g	3-10	0-1	7-8	1	- 0	1	1	13	6	2	- 0	2	- 30
10	Bradford, Micah		0-0	0-0	0-0	- 0	0	0	1	- 0	1	- 0	0	0	6
18	Joseph, Max		2-4	0-1	0-0	1	2	3	0	- 4	2	1	- 0	- 0	22
6	Golder, Markus		5-7	2-3	3-3	- 0	3	3	0	15	1	2	0	1	- 15
12	Linssen, Marten		5-5	0-0	2-5	1	6	7	3	12	- 0	- 0	1	2	21
21	Smits, Derrik		2-3	0-0	1-2	2	1	3	5	5	1	1	0	- 0	5
23	McMillan, Mileek		1-2	0-1	0-0	- 0	2	2	4	2	- 0	2	- 0	- 0	12
33	Kiser, John		0-1	0-0	0-0	- 0	0	0	0	- 0	- 0	- 0	0	0	- 10
	Team					- 0	3	3				1			
	Totals		26-53	3-15	22-28	8	25	33	21	77	12	16	3	6	200
	FG % 1st Half: 14-25 56.0% FG % 1st Half: 1-9 11.1%		sd half: 12- sd half: 2-				6-53 1-15	49. 20	1%						Deadlo

Blake Harris, Kevin Driver, Nick Meyer I fouls: Kent State-TEAM. Valparaiso-Burton, Joe

 1st
 2nd
 Total

 27
 40
 67

 34
 43
 77

Score by period

#21/21 Purdue 80 • 9-2

Last FG - VALPO 2nd-02:18, PURDUE 2nd-00:49. Largest lead - VALPO by 2 1st-19:38, PURDUE by 32 2nd-06:24. VALPO-bal Ga-02:02, PURDUE bal Ga-22:06, Comp. and Ga-02:25.

Game #9 Thursday, Dec. 7, 2017 #21/21 Purdue 80, Valpo 50

In Off 2nd Fast Points Paint T/O Chance Break Bench KENTST 25 10 9 9 19 VALPO 38 25 11 8 38

Score tied - 1 time.

Score tied - 4 times. Lead changed - 1 time

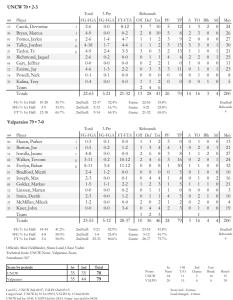
Official Basketball Box Score – Game Totals – Final Statistic Valparaiso vs #21/21 Purdue 12/07/17 6:30 PM ET at West Lafayette, Ind. / Mackey Arena

			Total	3-Ptr		Ro	bound	ds							
<i>aa</i>	Player		FG-FGA	FG-FGA	FT-FTA	Off	Def	Tot	PF	TP	Α	то	Blk	Stl	Mir
00	Hazen, Parker	f	0-3	0-2	0-0	- 0	3	3	2	0	- 0	2	1	0	15
14	Sorolla, Jaume	с	2-6	0-0	0-0	4	6	10	2	- 4	- 0	- 0	0	1	21
(2	Walker, Tevonn	g	4-12	1-3	1-2	- 0	2	2	1	10	- 0	1	- 0	2	23
04	Evelyn, Bakari	g	1-5	1-3	0-0	0	5	5	2	3	1	- 4	0	- 0	27
10	Burton, Joe	g	6-16	1-6	6-7	2	1	3	0	19	- 0	2	0	- 0	31
01	Bradford, Micah		0-2	0-1	0-0	0	2	2	2	0	2	1	0	0	- 10
03	Joseph, Max		3-5	0-1	0.3	- 0	2	2	3	6	1	1	0	1	22
(6	Golder, Markus		0-2	0-0	0-0	0	0	- 0	2	- 0	- 0	- 0	0	- 0	12
12	Linssen, Marten		1-3	0-0	0-0	- 0	0	- 0	1	2	- 0	2	0	- 0	5
21	Smits, Derrik		2-5	0-0	0-0	2	1	3	1	- 4	- 0	3	2	- 0	14
23	McMillan, Mileek		1-1	0-0	0-0	0	2	2	5	2	- 0	1	0	- 0	10
33	Kiser, John		0-0	0-0	0-0	0	2	2	2	0	- 0	- 0	0	0	- 10
	Team					2	2	- 4				1			
	Totals		20-60	3-16	7-12	10	28	38	23	50	- 4	18	3	- 4	200
	FG % 1st Half: 8-26 30.8% FG % 1st Half: 0-7 0.0%		d half: 12- d half: 3-				10-60 3-16		3% 8%						Deadlo

			Total	3-Ptr		Rc	boun	ds .							
<i>aa</i>	Player		FG-FGA	FG-FGA	FT-FTA	Off	Def	Tot	PF	TP	Λ	то	Blk	Stl	Mi
12	Edwards, Vincent	f	6-12	1-4	2-2	1	8	9	0	15	- 3	2	- 0	2	2
44	Haas, Isaac	с	2-6	0-0	6-6	1	3	- 4	0	10	2	- 0	2	- 0	2
63	Edwards, Carsen	g	5-11	0-3	4-6	- 0	- 4	- 4	2	14	1	3	0	- 0	2
11	Thompson, P.J.	g	3-5	2-4	0-0	- 0	1	1	1	8	- 0	1	0	1	2
31	Mathias, Dakota	g	3-8	2-6	0-0	- 0	1	1	2	8	- 3	1	0	1	2
(6	Ewing, Eden		2-3	0-0	0-0	- 0	0	0	0	- 4	- 0	- 0	0	0	
14	Cline, Ryan		2-4	2-3	0-0	- 0	- 4	- 4	1	6	2	1	0	- 0	1
15	Luce, Tommy		0-0	0-0	1-2	- 0	0	- 0	0	1	1	- 0	0	- 0	
20	Eastern, Nojel		1-4	0-0	1-3	2	2	- 4	2	3	- 3	1	1	2	2
23	Taylor, Jacquil		1-3	0-1	1-2	- 0	2	2	0	3	- 0	- 0	2	1	
24	Eifert, Grady		0-0	0-0	0-0	1	- 0	1	0	- 0	- 0	- 0	0	- 0	
32	Haarms, Matt		3-6	0-0	2-3	2	- 4	6	1	8	1	- 0	2	0	1
	Team					1	3	- 4							
	Totals		28-62	7-21	17-24	8	32	40	9	80	16	9	7	7	20
3	FG % 1st Half: 14-30 46.7% FG % 1st Half: 4-11 36.4% FT % 1st Half: 4-6 66.7%	21	d half: 14- d half: 3- d half: 13-	10 30.05	Ga	nc:	8-62 7-21 7-24	33.	2% 3% 8%						Dendk kebour 3,1
Tech Atter	ials: Terry Wymer, Paul Szele, Donnie Ep nical foals: Valparaiso-None. #21/21 Pa adance: 14232	rduc	None.						In	0		2nd	F		
	te by periods 10			otal 50			Print		In	- T/		2nd Chance			Bene
	uraiso 1						VAL	20	32	10		11			14
#21	/21 Pundue 3	6 I	44 :	80			PIRI		3.4	11		15			25

Game #7 Saturday, Nov. 25, 2017 Valpo 79, UNCW 70

Official Basketball Box Score -- Game Totals -- Final Statistics UNCW vs Valparaiso 11/25/17 7:30 p.m. at Savannah, Ga. - Savannah Civic Center



Game #10 Saturday, Dec. 9, 2017 Ball State 71, Valpo 70

Official Basketball Box Score -- Game Totals -- Final Statistics Valparaiso vs Ball State 12/9/17 2 p.m. at Muncie, Ind. (Worthen Arena)

Valparaiso 70 • 8-2

			Total	3-Ptr		Re	boun	±s							
22	Player		FG-FGA	FG-FGA	FT-FTA	Off	Def	Tot	PF	TP	Α	то	Blk	Stl	Min
00	Hazen, Parker	f	0-0	0-0	0-0	1	1	2	2	0	0	2	0	0	12
14	Sorolla, Jaume	с	2-3	0-1	0-0	1	1	2	2	- 4	1	0	1	- 0	9
04	Evelyn, Bakari	5	5-10	2-5	2-2	1	- 4	5	2	14	6	4	0	2	36
05	Golder, Markus	8	3-8	1-1	1-2	- 0	7	7	2	8	1	2	1	- 0	26
10	Burton, Joe	8	6-11	4-8	1-1	- 0	3	- 3	2	17	- 0	2	2	- 0	26
00	Bradford, Micah		1-4	1-3	0-0	- 0	1	1	1	3	2	0	0	1	12
03	Joseph, Max		3-6	0-0	2-3	4	7	11	2	8	3	3	0	2	32
12	Linssen, Marten		0-1	0-0	0-0	- 0	0	- 0	1	0	1	- 0	1	- 0	3
21	Smits, Derrik		3-4	0-0	6-8	1	5	6	2	12	1	4	0	- 0	22
23	McMillan, Mileek		1-3	1-2	0-0	- 0	1	1	2	3	0	1	0	- 0	9
33	Kiser, John		0-3	0-2	1-2	1	- 0	- 1	0	1	1	- 0	0	- 0	13
_	Team					0	- 0	- 0							
	Totals		24-53	9-22	13-18	9	30	39	18	70	16	18	5	5	200
	FG % 1st Half: 11-27 40.7%	2	ad half: 13-	26 50.01	Ga	mc 2	4-53	45	3%						Deadball
	FG % 1st Half: 5-13 38.5%		ad half: 4				-22		9%						Rebounds
	FT % 1st Half: 4-5 80.0%	21	ad half: 9-1	3 69.29	6 Ga	me: 1	3-18	72	2%						0
Bai	ll State 71 • 6-4														
			Total	3.Ptr		Re	hours	k							
	Player		EC ECA	FG-FGA	FLETA	Off	Def	Tot	PF	TP	Δ	то	Blk	Stl	Min
14	MALLERS, Kyle	f	3-8	0-3	4-5	4	2	6	1	10	2	0	1	1	31
25	TEAGUE, Tahjai	f	2-5	0-1	0-0	0	2	2	4	4	0	2	1	1	14
25	WALKER, Jontrell	5	2-5	2-5	2-2	0	0	0	1	8	0	- 0	0	0	24
62	PERSONS, Tayler	5	9-17	3-4	2-2	1	4	5	3	23	5	4	0	1	30
34	SELLERS, Sean	5	2.7	0-3	2-4	0	5	5	3	6	1	0	0	1	27
05	EL-AMIN, Ishmael	5	0-1	0-1	0-0	0	0	0	1	0	3	1	0	0	14
15	GUNN, Zach		0-1	0-1	0-0	1	2	3	1	0	0	2	0	0	9
22	TYLER, Jeremie		4-6	2-4	0-1	0	3	3	1	10	1	1	1	3	25
24	MOSES, Trey		5-10	0-0	0-4	2	5	7	3	10	6	1	2	0	26
	Team					0	2	2					-		
_	Totals		27-60	7-22	10-18	8	25	33	18	71	18	11	5	7	200
	FG % 1st Half: 9-27 33.3%		d half: 18-	33 54.59		, mc: 2	7-60		0%						Deadball
	FG % 1st Half 2.9 22.2%		ad half 5.				1.22		8%						Reboards
	FT % 1st Half: 9-13 (9.2%	2	ad half: 1-	5 20.09	6 Ga	mc 1	0-18	55	6%						3
~~															
	tials: Glen Mayborg, Frank Spencer, T nical fouls: Valparaiso-None. Ball Stat														
	adance: 5009														
0			2nd T	otal											
	re by periods	1st 31		70			Point		In Paint	01 T/		2nd Thance	F: Br		Bench
	state	29		71			VAL	0	26	8		9	6		27
DGI	Sale	2)	74	/1			BSU		34	13		15	1		20
Last	FG - VALPO 2nd-03:38, BSU 2nd-00:03.								Se	ore tied	- 6 tim	es.			
Large	st lead - VALPO by 7 2nd-06:37, BSU by 1								L	ad chan	ged - 1	2 times			
VAL	PO led for 23:10. BSU led for 11:17. Game	938.02	d for 05:33.												



Men's Basketball Game Notes

Contact: AARON LEAVITT Aaron.Leavitt@valpo.edu

Office: 219.464.6953 Cell: 219.476.6680 www.valpoathletics.com

Valpo Sports Media Relations Athletics-Recreation Center 1009 Union Street Valparaiso IN 46383

Game #11 Thursday, Dec. 14, 2017 Northwestern 84, Valpo 50

	lparaiso 50 • 8-3														
			Total	3-Ptr		Rel	bound	ls							
**	Player		FG-FGA	FG-FGA	FT-FTA	Off	Def	Tot	PF	TP	Α	то	Blk	Stl	Min
05	Golder, Markus	f	3-6	2-2	2-2	1	5	6	5	10	1	3	0	1	27
10	Burton, Joe	£	3-6	3.5	7-10	0	1	1	2	16	2	2	1	0	30
14	Sorolla, Jaume	c	2-4	0.0	0-0	1	1	2	2	- 4	0	3	1	0	18
04	Evelyn, Bakari	5	1-5	0.2	0-0	0	1	1	2	2	2	- 4	0	1	26
33	Kiser, John		1-2	0-1	0-0	1	5	6	3	2	0	0	0	0	24
00	Hazen, Parker		0-1	0-0	0-0	0	0	0	0	0	0	1	0	0	4
01	Bradford, Micah		3-6	2.4	1-5	0	-4	- 4	0	- 9	3	0	0	1	26
03	Joseph, Max		0-2	0-1	2-2	0	2	2	0	2	0	0	0	0	16
12	Linssen, Marten		0-2	0.0	0-2	1	-4	5	4	- 0	0	1	1	1	11
21	Smits, Derrik		1-2	0-0	1-2	1	1	2	2	3	0	3	1	0	10
23	McMillan, Mileek		1-3	0.2	0-0	0	0	0	3	2	0	4	0	0	8
	Team					0	0	0							
	Totals		15-39	7-17	13-23	5	24	29	23	50	8	21	4	4	200
	FG % 1st Half 9-21 42.97 FG % 1st Half 4-10 40.07 FT % 1st Half 4-6 66.77	6 2	ud half: 6- ud half: 3 ud half: 9,	7 42.95	6 Ga		5-39 -17		5% 2%					3	Deadha Ieboura 4
**	Player		Total FG-FGA	3-Ptr FG-FGA	FT-FTA	Rel Off	bound Def	ls Tot	PF	TP	А	то	Blk	Stl	Min
04	Vic Law	ſ	5.9	5.7	3-3	0	- 4	4	3	18	3	0	0	1	25
05	Dererk Pardon	c	2.7	0.0	5-6	2	-4	6	3	9	3	1	0	0	20
20	Scottie Lindsey	5	5-10	2-5	1-2	0	1	1	0	13	3	0	0	1	29
30	Bryant McIntosh	5	4-7	0.2	0-0	0	2	2	1	8	5	1	0	2	25
35	Aaron Falzon	5	2-4	2-2	0-0	0	1	1	0	6	2	- 0	2	- 0	15
															4
	Charlie Hall		0-0	0-0	0-0	0	0	- 0	0	- 0	- 0	- 0	1	- 0	
10	Anthony Gaines		0-0 2-4	0-0	0.0 2.2	0	2	2	2	6	2	1	1	2	22
10 11	Anthony Gaines Isiah Brown		2-4 1-1		2-2 2-2	0			2 2	6 4	2		1		
10 11 12	Anthony Gaines Isiah Brown Jordan Ash		2-4	0-0	2-2	0	2	2 0 1	2 2 1	6 4 5	2	1	1	2 0 0	22
10 11 12 23	Anthony Gaines Isiah Brown Jordan Ash Barret Benson		2-4 1-1	0-0	2-2 2-2	0 0 1 1	2 0 0	2 0 1 2	2 2 1 5	6 4 5 3	2	1	1 0 0	2	22 11 11 11
10 11 12 23 25	Anthony Gaines Isiah Brown Jordan Ash Barret Benson Tino Malnati		2-4 1-1 2-5	0-0 0-0 1-2	2-2 2-2 0-0	0 0 1 0 0	2 0 0 1 2	2 0 1	2 2 1 5 0	6 4 5 3 0	2 0 0	1 0 0 1	1 0 0	2 0 0 1 0	22 11 11
10 11 12 23 25 33	Anthony Gaines Isiah Brown Jordan Ash Barret Benson		2-4 1-1 2-5 1-3	0-0 0-0 1-2 0-0	2-2 2-2 0-0 1-2	0 0 1 1	2 0 0 1 2 5	2 0 1 2	2 2 1 5	6 4 5 3	2 0 0 0 0	1 0 0	1 0 0	2 0 0	22 11 11 11
10 11 12 23 25 33	Anthony Gaines Isiah Brown Jordan Ash Barret Benson Tino Malnati Gavin Skelly Team		2-4 1-1 2-5 1-3 0-0 4-11	0-0 0-0 1-2 0-0 0-0 2-4	2-2 2-2 0-0 1-2 0-0 2-4	0 0 1 1 0 5 1	2 0 0 1 2 5 2	2 0 1 2 2 10 3	2 2 1 5 0 0	6 4 5 3 0 12	2 0 0 0 0	1 0 0 1 1 2	1 0 0 0 1	2 0 1 0 2	22 11 11 11 3 24
10 11 12 23 25 33	Anthony Gaines Isiah Brown Jordan Ash Barret Benson Tino Malnati Gavin Skelly		2-4 1-1 2-5 1-3 0-0	0-0 0-0 1-2 0-0 0-0	2-2 2-2 0-0 1-2 0-0	0 0 1 1 0 5	2 0 0 1 2 5	2 0 1 2 2 10	2 2 1 5 0	6 4 5 3 0	2 0 0 0 0	1 0 0 1	1 0 0 0	2 0 0 1 0	22 11 11 11 3 24
10 11 12 23 25 33	Anthony Gaines Isiah Brown Jordan Ash Barret Benson Tino Mahati Gavin Skelly Team Totals	6 2	2-4 1-1 2-5 1-3 0-0 4-11 28-61	0-0 0-0 1-2 0-0 0-0 2-4 12-22	2-2 2-2 0-0 1-2 0-0 2-4 16-21	0 0 1 1 0 5 1 10	2 0 1 2 5 2 24	2 0 1 2 10 3 34	2 2 1 5 0 0 17	6 4 5 3 0 12	2 0 0 0 0	1 0 0 1 1 2	1 0 0 0 1	2 0 1 0 2 9	22 11 11 11 3 24 200
10 11 12 23 25 33 44	Anthony Gaines Isiah Brown Jordan Ash Barret Benson Tino Malnati Gavin Skelly Team		2-4 1-1 2-5 1-3 0-0 4-11	0-0 0-0 1-2 0-0 0-0 2-4 12-22 26 46.2	2-2 2-2 0-0 1-2 0-0 2-4 16-21	0 0 1 1 0 5 1	2 0 1 2 5 2 24 8-61	2 0 1 2 2 10 3 34 45	2 2 1 5 0 0 17	6 4 5 3 0 12	2 0 0 0 0	1 0 0 1 1 2	1 0 0 0 1	2 0 1 0 2 9	22 11 11 11 3 24 200 Deadba
10 11 12 23 25 33 44	Anthony Gaines Isiah Brown Jordan Ash Barret Benson Tino Malnati Gavin Skelly Team Totals FG % Is Half 16-35 45.77	6 2	2-4 1-1 2-5 1-3 0-0 4-11 28-61 ad half 12	0-0 0-0 1-2 0-0 0-0 2-4 12-22 26 46.29 8 62.59	2-2 2-2 0-0 1-2 0-0 2-4 16-21	0 0 1 1 0 5 1 10 mc 2	2 0 1 2 5 2 24 8-61 2-22	2 0 1 2 2 10 3 34 45 54	2 2 1 5 0 0 0 17 9%	6 4 5 3 0 12	2 0 0 0 0	1 0 0 1 1 2	1 0 0 0 1	2 0 1 0 2 9	22 11 11 3 24 200
10 11 12 23 25 33 44 00f6 Tech	Anthony Gaines Isiah Brown Jordan Ash Barret Benson Tino Malnati Gavin Skelly Team Totals RG % 1st Hafi 16-35 807 % 1st Hafi 16-35 807 %	6 2 6 2 en, Rob Ri	2-4 1-1 2-5 1-3 0-0 4-11 28-61 d half: 12 d half: 12 sy	0-0 0-0 1-2 0-0 0-0 2-4 12-22 26 46.29 8 62.59	2-2 2-2 0-0 1-2 0-0 2-4 16-21	0 0 1 1 0 5 1 10 mc 2 mc 1	2 0 1 2 5 2 24 8-61 2-22	2 0 1 2 2 10 3 34 45 54	2 2 1 5 0 0 0 17 9% 5%	6 4 5 3 0 12	2 0 0 0 0	1 0 0 1 1 2	1 0 0 0 1	2 0 1 0 2 9	22 11 11 11 3 24 200 Deadba
10 11 12 23 25 33 44 Offic Tech	Anthony Gaines Isiah Brown Jordan Ash Barret Benson Timo Malnai Gavin Skelly Team Totals Kö % In Half 6-35 Kö % In Half 6-35 Kö % In Half 6-35 Triff % In Half 4-5 Bornei fuld: 7-14 Triff % In Half 4-5 Bornei fuld: 7-14 Bornei fuld: 7-14 Bornei fuld: 7-14 Bornei fuld: 7-14 Statistic 8-30	6 2 6 2 en, Rob Ri	2-4 1-1 2-5 1-3 0-0 4-11 28-61 ad half: 12 ad half: 12 cy ione.	0-0 0-0 1-2 0-0 0-0 2-4 12-22 26 46.29 8 62.59	2-2 2-2 0-0 1-2 0-0 2-4 16-21	0 0 1 1 0 5 1 10 mc 2 mc 1	2 0 1 2 5 2 24 8-61 2-22	2 0 1 2 2 10 3 34 45 54	2 2 1 5 0 0 0 17 9% 5%	6 4 5 3 0 12	2 0 0 0 0 1	1 0 0 1 1 2	1 0 0 0 1	2 0 0 1 0 2 9	22 11 11 11 3 24 200 Deadba
10 11 12 23 25 33 44 0.0ffb Tech Anne Sco	Anthony Gaines Isiah Brown Jordan Ash Barret Benson Timo Malnai Gavin Skelly Team Totals Kt % Is Haff 16-35 45.7 Totals Kt % Isi Haff 4-3 80.07 FT% Isi Haff 4-3 80.07 FT% Isi Haff 4-3 80.07	6 2 6 2 en, Rob Ri Investern-?	2-4 1-1 2-5 1-3 0-0 4-11 28-61 ad half: 12 ad half: 12 so that 12 cy tone. 2nd 1	0.0 0.0 1.2 0.0 0.0 2.4 12.22 26 46.25 8 62.55 16 75.05	2-2 2-2 0-0 1-2 0-0 2-4 16-21	0 0 1 1 0 5 1 10 mc 1 mc 10	2 0 0 1 2 5 2 2 2 4 6-61 2-22 5-21 Points	2 0 1 2 2 10 3 4 5 4 5 4 76	2 2 1 5 0 0 0 17 9% 5% 2%	6 4 5 3 0 12 84	2 0 0 0 1 19	1 0 0 1 1 2 7 7	1 0 0 0 1 5	2 0 0 1 0 2 9 9	22 11 11 11 3 24 200 Deadba 4,1 Bench
10 11 12 23 25 33 44 01f6 Tech Ante Son Vali	Anthony Gaines Isiah Brown Jordan Ash Barret Benson Timo Mahaai Gavin Skelly Team Totals RC% Isia Hafi. 16-35. 45:77 RC% Isia Hafi. 16:45. 45:70 RC% Isia Hafi. 16:70 RC%	6 2 6 2 en, Rob Ri Investern-3	2.4 1-1 2.5 1-3 0.0 4-11 28-61 ad half: 12 ad half: 12 ad half: 12 so that 12 cy conc. 2nd 1 24	0.0 0.0 1-2 0.0 0.0 2.4 12-22 26 46.29 8 62.39 16 75.09 ostal	2-2 2-2 0-0 1-2 0-0 2-4 16-21	0 0 1 1 0 5 1 10 mc 1 mc 10	2 0 0 1 2 5 2 2 4 4-61 2-22 5-21	2 0 1 2 2 10 3 4 5 4 5 4 76	2 2 1 5 0 0 0 17 5% 2%	6 4 5 0 12 84	2 0 0 0 1 19	1 0 0 1 1 2 7	1 0 0 0 1 5	2 0 0 1 0 2 9	22 11 11 11 3 24 200 Deadba 4,1

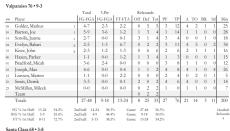
Game #14 Thursday, Dec. 28, 2017 Indiana State 73, Valpo 64

Official Basketball Box Score -- Game Totals -- Final Statistics Valparaiso vs Indiana State

¥.,		~													
vai	paraiso 64 • 9-5, 0-1 MV	C	Total	3-Ptr			bound								
	ni		FG-FGA		FT-FTA		Def		PF	TP	Λ	то	Blk	Stl	Mi
aur.	Player								PT 1		0				M
00	Hazen, Parker		0-1	0-1	0-0	0	0	0		0		1	0	0	
02	Walker, Tevonn	*	6-17	2-10	5-8	1	4	5	3	19	1	2	0	1	2
04	Evelyn, Bakari			5-6				1	2	19		4	0	0	3
05	Golder, Markus		0-3	0-2	0-0	0	0	0	3	0	0	3	0	2	1
14	Sorolla, Jaume		1-1	0-0	0-0	2	0	2	2	2	0	1	0	1	1
01	Bradford, Micah		1-4	1-4	0-0	0	2	2	1	3	1	2	0	0	1
03	Joseph, Max		4-6	0-0	5+7	2	5		4	13	1	3	0	2	3
12	Linssen, Marten		1-2	0-0	0-0	1	- 4	5	2	2	2	2	0	1	1
21	Smits, Derrik		0-1	0-0	0-2	- 0	1	1	2	- 0	0	3	0	0	
23	McMillan, Mileek		2-4	0-2	0-0	- 0	1	1	2	4	1	- 0	- 0	- 0	1
33	Kiser, John		1-1	0-0	0-0	- 0	0	- 0	1	2	1	0	0	1	1
	Team					- 0	1	- 1				- 1		_	
	Totals		23-48	8-25	10-17	6	19	25	23	64	8	22	0	8	20
	FG % 1st Half: 11-19	57.9%	2nd half: 1	12-29 41	4% Ga	ime:	23-48		\$7.9%						Dcad
						ime:	8-25		32.0%						Rebou
	FT% 1st Half: 4-6	66.7%	2nd half:	6-11 54	5% Ga	ime:	10-17		58.8%						3
44F 32	Player Barnes, Jordan		FG-FGA 5-7	4-5	4-7	0	Def 5	5	PF 2	TP 18	A 3	TO 8	Blk 0	Stl 2	
02	Barnes, Jordan		5-7	4-5	4-7	0	5	5	2	18	3	8	0	2	3
04	Scott, Brenton		5-7	2-3	3-4	- 0	- 4	4	3	15	0	3	0	2	2
13	Hughes, Clayton		2-6	1-5	0-2	- 0	1	1	3	5	1	- 0	0	2	2
25	Davis, Qiydar		3-3	1-1	4-4	1	- 4	5	3	11	3	1	0	3	- 2
34	Murphy, Brandon		0-2	0-0	2-4	1	2	- 3	2	2	0	- 4	0	1	- 2
05	Kessinger, Bronson		3-4	0-0	2-2	2	0	2	- 0	8	0	1	0	- 0	1
11	Key, Tyreke		2-8	1-3	4-4	1	3	- 4	1	- 9	2	1	0	1	- 2
24	Deady, Matt		0-0	0-0	0-0	- 0	0	- 0	1	- 0	0	1	0	- 0	
35	Thomas, Devin		1-2	1-1	0-0	- 0	0	- 0	4	3	1	1	0	1	
41	Rickman, Emondre		1-3	0-0	0-2	1	2	3	0	2	- 0	0	1	- 0	1
	Team					0	2	2							
	Totals		22-42	10-18	19-29	6	23	29	19	73	10	20	1	12	20
						ime:	22-42	- 3	52.4%						Dead
							10-18		55.6%						Rebou
	FT% 1st Half: 4-9	44.4%	2nd half: 1	15-2) 75	.0% Ga	ime:	19-29		\$5.5%						5
Fech	ials: Ed Crenshaw, Bret Smith, nical fouls: Valparaiso-None. Ir adance: 3269														
Sco	re by periods	lst		Total			Prints		In Paint	OF T/I		2nd Dance	E Bo		Bene
	varaiso	30	34	64			VALE		Pant 28	21		,hance 11	: 18n		24
Inđi	ana State	27	46	73			INS		20	28		13	è		22
large	FG - VALPO 2nd-00-41, INS 2nd- st lead - VALPO by 3 1st-00-55, IN PO led for 04:04, INS led for 31:04	S by 12 1st-1								ore tied ad chan					

Game #12 Monday, Dec. 18, 2017 Valpo 76, Santa Clara 68

Official Basketball Box Score -- Game Totals -- Final Statistics Valparaiso vs Santa Clara 12/18/17 7 p.m. at Leavey Center (Santa Clara, Calif.)



34	ina ciara 08 - 5*8														
			Total	3-Ptr		R	boun	ds							
пп	Player		FG-FGA	FG-FGA	FT-FTA	Off	Def	Tot	PF	TP	A	TO	Blk	Stl	Min
04	PUGH, Jarvis	f	1-3	0-1	0-0	1	2	3	- 0	2	1	2	1	0	23
13	VRANKIC, Josip	f	3-8	1-4	2-5	1	1	2	- 4	9	2	- 4	- 0	2	23
21	CARUSO, Henry	f	6-8	1-1	9-10	1	6	7	1	22	- 0	2	- 0	1	38
10	FEAGIN, KJ	g	8-15	4-7	4-5	0	1	1	3	24	1	- 4	- 0	1	33
12	HAUSER, Matt	g	1-4	1-4	1-2	- 0	1	1	1	- 4	8	1	- 0	- 0	- 36
01	TURNER, Matt		1-3	1-2	0-0	0	0	- 0	3	3	- 0	- 0	- 0	- 0	10
03	JADERSTEN, Henrik		0-2	0-2	2-4	2	5	7	- 4	2	- 0	- 0	1	- 0	8
22	WALTERS, Shaquille		0-1	0-0	0-0	0	0	- 0	3	- 0	2	- 0	- 0	- 0	19
25	HEALY, Kai		0-1	0-0	0-0	- 0	- 0	- 0	- 0	- 0	- 0	- 0	- 0	- 0	1
50	NDUMANYA, Emmanuel		0-0	0-0	2-4	0	1	1	- 4	2	- 0	- 0	- 0	- 0	9
	Team					1	2	3							
	Totals		20-45	8-21	20-30	6	19	25	23	68	14	13	2	- 4	200
	FG % 1st Half: 9-20 45.0%		nd half: 11-				20-45		4%						Deadball
	3FG % 1st Half: 2-6 33.3%		nd half: 6-				8-21		1%					1	Rebounds
	ET % for Half 6.11 54.5%		ad balf 14.	19 73.7			20.30		7%						4,1

PG % 181 Hait: 9-20 40.0% 2nd hait: 11-25 44.0% Game: 20-45 44.4% 3FG % 181 Hait: 2-6 33.3% 2nd hait: 6-15 40.0% Game: 8-21 38.1% FT % 181 Hait: 6-11 54.5% 2nd hait: 14-19 73.7% Game: 20-30 66.7% Officials: Randy McCall, John Higgins, Ben Technical fouls: Valparaiso-None: Santa Ch Armedianese 1205

Score by periods
 1st
 2nd
 Total

 39
 37
 76

 26
 42
 68

Last FG - VALPO 2nd-0055, SCU 2nd-0155. Largest lead - VALPO by 17 2nd-17:16, SCU by 2 1st-17:51. VALPO led for 35:10 SCU led for 00:20. Game was ited for 04?

Game #15 Sunday, Dec. 31, 2017 Missouri State 67, Valpo 50

In Off 2nd Fast Points Paint T/O Chance Break Rench VALPO 34 20 12 6 29 SCU 24 14 6 4 7

Score tied - 3 times.

Score tied - 2 times.

Official Basketball Box Score – Game Totals – Final Statistics Missouri State vs Valparaiso 12 31 17 300 n.m. et Valparaiso

			Total	3-Ptr		Rc	boun	ds							
ππ	Player		FG-FGA	FG-FGA	FT-FTA	Off	Def	Tot	PF	TP	Α	TO	Blk	Stl	Min
(6	Obediah Church	f	5-7	0-0	0-0	1	3	4	0	10	1	3	4	1	29
15	Jarrid Rhodes	f	5-9	5-9	0-0	- 0	1	1	4	15	0	- 0	1	- 1	28
24	Alize Johnson	f	3-8	1-4	4-4	2	10	12	2	11	4	2	0	- 1	26
11	Jarred Dixon	g	5-10	0-1	0-0	1	3	- 4	3	10	3	1	1	- 0	28
20	Ryan Kreklow	g	1-6	1-4	0-0	3	0	- 3	2	3	2	1	0	2	24
00	Abdul Fofana		0-0	0-0	0-0	- 0	0	- 0	0	- 0	- 0	1	0	- 1	4
01	Mustafa Lawrence		0-1	0-1	0-0	1	0	1	0	- 0	- 0	- 0	0	- 0	1
(2)	Reggie Scurry		1-6	0-1	7-8	2	4	6	4	9	- 0	- 0	0	0	15
14	Ronnie Rousseau III		1-9	0-6	0-1	1	1	2	2	2	3	- 0	0	- 0	27
21	Ross Owens		0-0	0-0	0-0	- 0	0	0	0	0	- 0	- 0	0	0	1
23	J.T. Miller		2-3	1-2	2-2	- 0	2	2	3	7	- 0	1	0	2	17
	Team					1	4	5							
	Totals		23-59	8-28	13-15	12	28	40	20	67	13	9	6	8	200
	FG % 1st Half: 13-31 41.9% FG % 1st Half: 4-15 26.7% FT % 1st Half: 7-8 87.5%	24	d half: 10- d half: 4-1 d half: 6-	3 30.89	6 Ga	ne: 1	3-59 8-28 3-15	39. 28. 86.	5%						Deadball Rebounds 1

Valparaiso 50 • 9-6 (0-2 MVC) McMillan, M
 Sorolla, Jaun
 Walker, Tev 2-6 1-2 3-9 4-7 0-2 0-0 1-6 1-5 1-3 3-6 1-2 1-2 3-5 3-3 0-1 0-0 0-1 0-0 1-2 4-4 30 18 28 31 2-7 2-3 0-1 0-0 0-4 0-2 Warker, Levonn
 Joseph, Max
 Evelyn, Bakari
 Hazen, Parker
 Bradford, Micah
 Golder, Markus 19 0+ 22 21 Linssen, Marte 0-0 12 19 12 21 nits, Derrik Team 16-46 5-19 200
 FG % 1st Half:
 8-25
 32.0%
 2ad half:
 8-21
 38.1%
 Game:
 16-46
 34.8%

 3FG % 1st Half:
 2-12
 16.7%
 2ad half:
 3-7
 42.9%
 Game:
 5-19
 26.3%

 FT% 1st Half:
 3-5
 60.0%
 2ad half:
 10-7
 66.7%
 Game:
 13-0
 60.7%
 Deadball Rebounds 3,1 Officials: Geny Pollard, Randy Heir
 1st
 2nd
 Total

 37
 30
 67

 21
 29
 50
 core by periods
 Off
 2nd
 Fast

 T/O
 Chance
 Break
 Bench

 15
 12
 5
 18

 11
 2
 2
 17
 Paint 26 20 Points MSU VALPO

Game #13 Wednesday, Dec. 20, 2017 UC Riverside 73, Valpo 60

Official Basketball Box Score -- Game Totals -- Final Statistics Valparaiso vs UC Riverside 12/20/17 7:00 pm at Riverside, CA (SRC Arena) Valparaiso 60 • 9-4 Phyer Golder, Markas Golder, Markas Golder, Jahn Sorolla, Junne Joseph, Max Evelyn, Rahari Hazen, Parker Bradford, Micah Inseen, Marten Sorots, Dernik Sorots, Dernik Golder, Mach Team G-FGA FG-FGA FT-FTA Off Def Tot 1-9 0-3 2-3 5-9 6-17 0-0 1-11 1-1 3-5 2-5 0-4 0-0 0-0 2-6 1-10 3-4 0-0 2-2 3-4 0-0 1-2 1-2 2-2 1-1 1-2 0 1 0 2 2 6 3 15 4 13 0 1 5 3 3 3 3 3 0-0 0-10 0-0 0-0 1-2 5 5 4 0 21-63 4-32 14-19 3 200 FG % 1st Half: 6-28 21.4% 3FG % 1st Half: 1-16 6.3% FT % 1st Half: 6-10 60.0% 2nd half: 15-35 42.9% Game: 2nd half: 3-16 18.8% Game: 2nd half: 8-9 88.9% Game: 21-63 4-32 33.3% 12.5% UC Riverside 73 • 4-7 FG-FGA FT-FTA Off Def T G-FGA Rosser, Brandon Larsson, Alex Dijkstra, Menno Murray, Chance Martin, Dikymbo 1-3 1-5 2-2 5-12 7-12 2-7 0-1 0-0 2-4 2-4 0-3 Sylvester, DJ Diallo, Idy 0-0 0-0 0-1 1-2 Jackson, James Team Totals 19-44 4-12 200 FG % 1st Half: 13-25 52.0% 3FG % 1st Half: 3-7 42.9% FT % 1st Half: 8-14 57.1% 2nd half: 6-19 31.6% Game: 2nd half: 1-5 20.0% Game: 2nd half: 23-28 82.1% Game: 19-44 4-12 31-42 Deadball Rebounds 7.2 43.2% 33.3% 73.8% Officials: David Hall, Bob Staffen, Rob Rorke Score by periods Off 2nd Fast T/O Chance Break Bench 23 12 6 21 19 8 6 11 Paint 28 28 19 41 60 37 36 73 Points VALPO UCR Score tied - 1 time. Lead changed - 0 times

Last FG - VALPO 2nd-0007, UCR 2nd-0905. Largest lead - VALPO None, UCR by 23 2nd-08:13. VALPO led for 0000. UCR led for 39:01. Game was tied for 00:59.

Game #16 Wednesday, Jan. 3, 2018 Bradley 80, Valpo 71

Official Basketball Box Score – Game Totals – Final Statistics Valparaiso vs Bradley 01-03-18 7:02 p.m. at Peoria, III. (Carver Arena)

Valnaraiso 71 • 9-7. 0-3 MVC

Total 3.Ptr

			Total	3-Ptr		Re	bound	±s ا							
=	Player			FG-FGA	FT-FTA	Off				TP	Α	ТО	Blk	Stl	Min
23	McMillan, Mileek	f	0-3	0-1	0-0	- 0	4	4	4	0	- 0	2	0	0	14
14	Sorolla, Jaume	с	0-2	0-0	3-4	2	0	2	2	3	- 0	- 0	0	1	12
02	Walker, Tevonn	g	6-16	3-8	10-10	- 1	6	7	3	25	2	2	0	2	37
03	Joseph, Max	g	2-7	0-0	0-1	- 1	4	5	4	4	1	1	0	- 1	26
04	Evelyn, Bakari	g	3-6	2-4	1-2	- 0	1	- 1	2	9	- 0	1	0	- 0	30
00	Hazen, Parker		0-0	0-0	0-0	- 0	0	0	2	0	- 0	- 0	0	- 0	5
00	Bradford, Micah		2-11	2-6	2-4	1	1	2	4	8	- 3	1	0	2	28
05	Golder, Markus		4-9	1-3	2-2	- 1	2	3	5	11	3	3	1	- 1	19
12	Linssen, Marten		1-2	0-0	1-2	1	0	- 1	0	3	0	- 0	1	- 0	15
21	Smits, Derrik		2-5	0-0	4-6	1	1	2	4	8	- 0	1	0	- 0	14
_	Team					2	1	- 3							
	Totals		20-61	8-22	23-31	10	20	30	30	71	9	11	2	7	200
	FG % 1st Half: 11-30 36.7%	2	ad half: 9-3	1 29.00	6 Ga	ne: 2	0-61	32	8%						Deadball
	FG % 1st Half: 6-14 42.9%		ad half: 2-				3-22		4%					F	lebounds
	FT % 1st Half: 5-8 62.5%	21	ad half: 18-	23 78.35	6 Ga	ne: 2	3-31	74	2%						4
Bes	dley 80 • 12-4, 2-1 MVC														
	ally 00 12-1, 2-1 1110		Total	3-Ptr		Rel	bound	L.							
==	Player			FG-FGA	FT-FTA		Def	Tot	PF	TP	Α	то	Blk	Sd	Min
01	Thomas, Donte	f	6.9	0-1	7-8	3	9	12	4	19	1	2	2	0	29
12	Bar, Koch		4-6	0-0	6-6	0	7	7	3	14	0	2	2	1	22
15	Brown, Darrell	g	4-12	1-5	3-4	0	2	2	4	12	7	3	0	1	34
23	Lautier-Ogunleye, D.	s	2-3	0-1	2-6	2	12	14	4	6	5	3	0	1	37
35	Hodgson, Javden	g	0-2	0-1	2-3	2	1	3	3	2	1	4	0	0	24
10	Childs, Elijah	5	4-9	0-1	0-0	2	1	3	2	8	1	0	2	1	20
13	van Bree, Luuk		2-3	1-2	0-0	0	1	1	0	5	0	0	0	0	9
21	Stipanovich, Ryan		0-0	0-0	0-0	0	0	0	1	0	0	1	0	0	4
25	Kennell, Nate		3-5	2-3	6-9	1	1	2	4	14	1	3	0	0	21
	Team					0	1	1						1	
_	Totals		25-49	4-14	26-36	10	35	45	25	80	16	18	6	4	200
	FG % 1st Half: 13-27 48.1%		ad half: 12-	22 54.59		· .	5.49								
	FG % 1st Half: 13-27 48.1% FG % 1st Half: 3-8 37.5%		ad half: 12-				5-49 L14		19% 6%						Deadball Ichounds
	FT % 1st Half: 4-9 44.4%		ad half: 22-				6-36		2%						4
	ials: Tom Eades, Tom O'Neill, Rick nical fouls: Valvaraiso-None. Bradley		d												
	idance: 5294														
VAL	PO # 05 fouls out at 1:56														
Scot	e by periods	1st	2nd T	otal					In	Of	F	2nd	Б		
	araiso	33		71			Points		Paint	T/0		Chance	Bri	sk	Bench
Bead		33		30			VALF		20 30	5		10 8			30 27
							DKAL	,	.50	9		6			21
	G - VALPO 2nd-02:30, BRAD 2nd-05:4									ore tied					
	st lead - VALPO by 4 1st-05/02, BRAD 1 PO led for 08:59. BRAD led for 26:52. G								Le	ad chan	ged - 6	times.			
	CONTRACTOR OF THE PARTY OF THE PARTY OF	ana, 923	una nu 04027.												



Men's Basketball Game Notes

Contact: AARON LEAVITT Aaron.Leavitt@valpo.edu

Office: 219.464.6953 Cell: 219.476.6680 www.valpoathletics.com Valpo Sports Media Relations Athletics-Recreation Center 1009 Union Street Valparaiso IN 46383

Game #17 Saturday, Jan. 6, 2018 Valpo 83, Southern Illinois 72

Official Basketball Box Score Game Totals Final Statistics
Southern Illinois vs Valparaiso
01-06-18 3:00 p.m. at Valparaiso, Ind. (ARC)

				Total	3-Ptr			boun								
88	Player			FG-FGA				Def		PF	TP			Blk	Stl	Min
33	Pippen,Kavion		с	7-15	0-0	0-0	1	0	- 1	5	14	2	1	0	0	22
03	Bartley,Marcus		g	2-5	1-3	2-2	0	2	2	4	7	6	2	1	2	25
10	Cook,Aaron		5	1-5	1-3	0-0	1	0	1	2	3	2	- 4	- 0	2	23
13	Lloyd,Sean		5	1-3	1-1	1-2	1	2	3	1	- 4	- 3	1	2	2	- 34
22	Fletcher, Armon		5	11-19	2-5	8-11	5	9	14	2	32	4	2	0	1	37
11	Smithpeters, Tyler			4-7	2-4	0-1	1	3	- 4	3	10	1	1	0	3	- 31
15	Weiher, Austin			0-3	0-0	0-0	0	2	2	2	- 0	0	1	0	0	8
24	Stradnicks,Rudy			0-3	0-2	2-2	0	1	1	3	2	2	1	0	0	11
25	Gooch.Brendon			0-1	0-1	0-0	0	2	2	0	0	1	0	1	0	9
	Team						2	1	3							
-	Totals			26-61	7-19	13-18	11	22	33	22	72	21	13	4	10	200
													1.0			
	FG % 1st Half: 10-28	35.7%			-33 48.5%		mc: 2			6%						Deadbal
	FG % 1st Half: 3-11 FT % 1st Half: 6.8	27.3%			18 50.09 10 70.09		me: 1	7-19		8% 2%					3	lebound 0
	P1 % IST Hat: 0-8	/330/6	21	d mail: /	-10 70005	• Ga	ine. i	3-18	12	278						
Val	paraiso 83 • 10-7 (1	3 MVC														
	1	· · · · ,		Total	3.Prr		Re	boun	ł.							
	Player				FG-FGA	FT-FTA			Tot	PF	TP	Α	то	Blk	Stl	Min
23	McMillan, Milcek		£	0-2	0-0	0-0	0	1	1	2	0	1	0	0	0	12
	Smits, Derrik			4-7	0-0	3-6	2	3	5	1	11	1	2	2	1	26
21	Walker, Tevonn		c	1-10	1-4	0-0	1	7	2 8	4	3	2	2	2	2	20
02			8					7								
03	Joseph, Max		5	6-9	3-5	2-3	0		7	1	17	4	5	0	1	35
04	Evelyn, Bakari		8	5-7	4-5	0-0	0	1	1	2	14	4	3	0	1	30
00	Hazen, Parker			0-0	0-0	0-0	0	- 0	- 0	0	0	- 0	- 0	- 0	0	0+
01	Bradford, Micah			2-8	2-4	2-3	1	4	5	3	8	6	1	0	0	23
05	Golder, Markus			4-5	0-0	5-5	1	3	- 4	2	13	- 4	2	1	2	32
12	Linssen, Marten			0-1	0-0	0-0	0	0	- 0	1	0	0	- 0	0	- 0	- 3
14	Sorolla, Jaume			5-6	0-0	7-8	3	2	5	2	17	- 0	1	0	- 0	12
	Team						2	1	3							
	Totals			27-55	10-18	19-25	10	29	39	18	83	22	16	3	7	200
	FG % 1g Half 13,29	44.8%		dhalf 1a	L26 53.85					1%						Devilor
	FG % 1st Half 6-11	44.8% 54.5%			E26 53.85 E7 57.19		mc: 2 mc: 1			1%						Deadbal
	FT%1stHalf: 11-15	73.3%	24	d half: 8	-10 80.02	6 Ga	mc: 1	9-25	76	0%						2
	ials: Paul Janssen, Mike O nical fouls: Southern Illino															
	nical touls: Southern Illine adance: 2966	ts-None. V	aparaise	-None.												
Scot	re by periods		İst		Total					In	Of		2nd	Fa		
Sou	hem Illinois		29	43	72			Point SIU		Paint 34	T/0 12		Chance 7	Ba		Bench 12
Vale	uraiso		43	40	83			VALE	0	34	12		10			38
				_												
_	G - SIU 2nd-00:08, VALPO															

Game #18 Wednesday, Jan. 10, 2018 Valpo 77, Drake 60

Official Basketball Box Score -- Game Totals -- Final Statistics

Drake vs Valparaiso 01-10-18 7:00 p.m. at Valparaiso, Ind. (ARC) Drake 60 • 10-8 (4-1 MVC) Biger 35 McGlynn, Nick 08 Rivers, C.J. 04 McMurray, De'Antac 12 Timmer, Reed 12 Timmer, Reed 13 Jones, Samm 06 Gibbs, Jalen 10 Woodward, Graham 14 Thomas, Noah 3-Pt A TO Blk Min 17 26 30 28 25 1 2 1 2 0 4 0 0 28 15 9 14 Woodward, Gran Thomas, Noah Schlatter, Casey Kuenstling, Kory Team Totals 200 FG % 1st Half: 13-25 52.0% 3FG % 1st Half: 4-9 44.4% FT % 1st Half: 5-5 100.0% 2nd half 10-26 38.5% Game: 23-51 45.1% 2nd half 2-10 20.0% Game: 6-19 31.6% 2nd half 3-6 50.0% Game: 8-11 72.7% Deadball Rebounds 2.1 Valparaiso 77 • 11-7 (2-3 MVC) 3-Ptr FG-FGA FG-FGA FT-FTA Off Def Tot PF TP A TO Blk St Min ## Player

23	McMillan, Milcek	£	1-3	1-3	0-0	0	- 1	- 1	- 1	- 5	- 0	- 0	0	- 5	15
21	Smits, Derrik	с	4-7	0-0	2-2	1	3	- 4	3	10	2	4	0	0	22
02	Walker, Tevonn	g	10-16	5-8	1-1	2	4	6	1	26	3	5	0	2	35
03	Joseph, Max	g	6-7	3-3	1-2	- 0	-4	- 4	3	16	8	1	0	1	36
04	Evelyn, Bakari	g	3-5	3-5	0-0	- 0	4	-4	3	9	2	2	1	1	34
00	Hazen, Parker		0-0	0-0	0-0	- 0	0	- 0	0	- 0	0	1	0	0	1
01	Bradford, Micah		1-6	0-4	0-0	- 0	2	2	0	2	7	2	0	2	21
(6	Golder, Markus		1-3	0-1	0-0	- 0	-4	- 4	3	2	2	1	0	0	18
12	Linssen, Marten		0-0	0-0	0-0	- 0	1	1	0	- 0	0	0	0	- 0	1
14	Sorolla, Jaume		3-5	0-0	3-4	1	1	2	1	9	1	0	1	1	17
	Team					1	1	2				1			
	Totals		29-52	12-24	7.9	5	25	30	15	77	25	17	2	10	200
3	FG % 1st Half: 18-28 64.3% FG % 1st Half: 8-15 53.3%	21	d half: 11- d half: 4-	9 44.45	6 Gar	nc 1	2-52 2-24	55. 500	0%						Xeadball cbounds 2

 FG % 1st Half:
 18-28
 64.3%
 2nd half:
 11-24
 45.8%
 Game:
 29-52
 55.8%

 3FG % 1st Half:
 8-15
 53.3%
 2nd half:
 4-9
 44.4%
 Game:
 12-45
 5003%

 FT % 1st Half:
 2-3
 6.67%
 2nd half:
 4-9
 44.4%
 Game:
 12-45
 5003%

 FT % 1st Half:
 2-3
 56.7%
 2nd half:
 56.8%
 53.7%
 Game:
 77.8%
 Officials: Joe DeRosa, Antinio Petty, Rick Randall Technical fouls: Drake-None, Valvaraiso-None,

Score by periods

 1st
 2nd
 Total

 35
 25
 60

 46
 31
 77
 In Off 2nd Fast Points Paint T/O Chance Break Rench DU 24 15 2 7 26 VALPO 28 10 6 8 13

Score tied - 0 times. Lead changed - 2 times.

Game #19 Saturday, Jan. 13, 2018 UNI 81, Valpo 76

Official Basketball Box Score – Game Totals -- Final Statistics Valparaiso vs UNI 01/13/18 7:10 p.m. at Cedar Falls, Iowa (McLeod Center)

Last FG - VALPO 2nd-0002, UNI 2nd-0431. Langest lead - VALPO None, UNI by 23 2nd-1505. VALPO led for 0000. UNI led for 3754. Game was tied for 0206.

			Total	3-Ptr		Rc	boum	łs							
==	Player		FG-FGA	FG-FGA	FT-FTA	Off	Def	Tot	PF	TP	Α	ТО	Blk	Sd	Mir
12	Walker, Tevonn		2-8	0-2	2-4	- 0	3	3	4	6	2	2	0	5	30
15	Joseph, Max	*	3-7	0-2	4-4	2	3	5	5	10	0	2	0	2	32
14	Evelyn, Bakari		7-15	4-9	1-1	1	1	2	3	19	1	2	0	-4	38
21	Smits, Derrik	*	1-4	0-0	0-0	1	2	3	3	2	1	1	0	- 0	12
13	McMillan, Mileek		1-4	0-2	0-0	- 0	1	1	2	2	- 0	2	0	- 0	9
0	Bradford, Micah		4-12	0-3	0-5	- 0	1	- 1	2	8	9	1	0	- 1	28
15	Golder, Markus		7-11	3-5	1-1	2	4	6	4	18	1	- 0	1	- 1	28
2	Linssen, Marten		1-1	0-0	0-0	- 1	1	2	0	2	0	0	1	- 0	8
4	Sorolla, Jaume		4-4	0-0	1-1	- 0	3	- 3	4	9	- 0	- 0	1	- 0	15
	Team					1	0	- 1							
	Totals		30-66	7-23	9-16	8	19	27	27	76	14	10	3	13	200
4.1	FG % 1st Half: 7-26 26: FG % 1st Half: 2-10 20: FT % 1st Half: 5-8 62.	1% 2	nd half: 23- nd half: 5- nd half: 4-	13 38.55	6 Ga	me:	0-66 7-23)-16	30	5% 4% 3%						Deadhs Reboun 3
UN	I 81 • 9-9, 1-5 MVC														
			Total	3-Ptr			boun	· .							
12	Player			FG-FGA						TP	A	TO	Blk	Stl	Mir
12	Carlson, Klint		3-10	1-3	4-6	- 0	4	4	1	11	3	3	0	- 0	30
14	Pickford, Tywhon	*	6-6	4-4	7-8	1	8	9	2	23	2	5	0	- 1	35
3	McCloud, Juwan		2-4	0-1	1-2	1	2	3	4	5	4	2	0	2	28
54	Brown, Isaiah	*	2-8	0-1	3-4	2	5	7	1	7	1	2	0	- 0	32
90	Phyfe, Austin		6-7	0-0	8-8	4	4	8	4	20	0	3	0	- 0	23
21	Rhodes, Hunter		0-1	0-1	0-0	- 0	0	0	1	0	0	- 0	0	- 0	5
15	Koch, Bennett		1-5	0-0	0-0	0	1	1	0	2	0	0	0	0	9
90	Haldeman, Spencer		2-3	1-2	0-0	0	2	2	2	5	2	2	0	0	12
13	Lohaus, Wyatt		0-2	0-1	8-10	0		4	3	8	0	0	0	0	20
	Team		22.44	6.42	24.20	0	2	2	40		40	47	0	- 1	200
	Totals		22-46	6-13	31-38	8	32	40	18	81	12	17	0	3	200
	FG % 1st Half: 9-26 34. FG % 1st Half: 3-8 37.		nd half: 13- nd half: 3-			me: 2 me: 4	2-46 5-13		8% 2%						Deadba Reboura
	FT % 1st Half: 11-12 91.	2% 2	nd half: 20-	26 76.99	6 Ga	me: 3	1-38	81	6%						4
cch	ials: Brad Ferrie, David Stevens, nical fouls: Valparaiso-None. U3 adance: 4707		ald												
	re by periods	İst	2nd T	otal					In	Of		2nd	Fa		
Sco															
	naraiso	21	55	76			Point VAL		Paint 47	T/0 24		Chance 8	Ba		Bench 37

Score tied - 1 time. Lead changed - 0 times.

2017-2018 Valparaiso Men's Basketball Valparaiso Combined Team Statistics (as of Jan 13, 2018) All games

RECORD:	OVERALL	HOME	AWAY	NEUTRAL
ALL GAMES	11-8	7-1	2-7	2-0
CONFERENCE	2-4	2-1	0-3	0-0
NON-CONFERENCE	9-4	5-0	2-4	2-0

					Total		3-Poir	nt	F-Thro	w		Rebou	inds									
##	Player	gp-gs	min	avg	fg-fga	fg%	3fg-fga	3fg%	ft-fta	ft%	off	def	tot	avg	pf	dq	а	to	blk	stl	pts	avg
02	Walker, Tevonn	15-15	418	27.9	77-189	.407	26-79	.329	58-74	.784	17	59	76	5.1	31	0	24	27	0	34	238	15.9
10	x-Burton, Joe	10-10	251	25.1	39-81	.481	17-45	.378	20-26	.769	8	26	34	3.4	14	0	8	16	6	1	115	11.5
04	Evelyn, Bakari	19-19	547	28.8	68-146	.466	31-76	.408	38-47	.809	5	48	53	2.8	38	0	55	52	3	23	205	10.8
05	Golder, Markus	19-5	401	21.1	56-124	.452	16-40	.400	36-43	.837	17	60	77	4.1	48	3	26	27	11	18	164	8.6
03	Joseph, Max	19-8	490	25.8	55-106	.519	10-29	.345	33-53	.623	18	69	87	4.6	41	1	42	31	0	27	153	8.1
21	Smits, Derrik	19-5	315	16.6	50-82	.610	0-0	.000	32-50	.640	28	44	72	3.8	48	1	18	41	7	4	132	6.9
14	Sorolla, Jaume	17-14	271	15.9	39-68	.574	0-1	.000	23-29	.793	29	30	59	3.5	35	0	5	13	12	6	101	5.9
01	Bradford, Micah	19-0	318	16.7	37-117	.316	19-73	.260	16-37	.432	3	29	32	1.7	38	1	45	18	1	13	109	5.7
33	Kiser, John	14-3	237	16.9	14-29	.483	5-11	.455	18-26	.692	16	34	50	3.6	22	0	13	8	2	8	51	3.6
23	McMillan, Mileek	19-5	223	11.7	22-58	.379	7-22	.318	9-13	.692	7	27	34	1.8	45	2	7	24	4	5	60	3.2
12	Linssen, Marten	18-0	159	8.8	13-29	.448	0-0	.000	17-31	.548	15	28	43	2.4	33	2	6	15	7	12	43	2.4
00	Hazen, Parker	18-11	170	9.4	6-20	.300	0-6	.000	8-14	.571	8	16	24	1.3	21	0	4	17	1	1	20	1.1
	Team										23	38	61					6				
	Total	19	3800		476-1049	.454	131-382	.343	308-443	.695	194	508	702	36.9	414	10	253	295	54	152	1391	73.2
	Opponents	19	3800		421-1041	.404	128-405	.316	319-450	.709	183	444	627	33.0	386	9	256	293	54	115	1289	67.8

x-Inactive player

TEAM STATISTICS	VALPO	OPP		Date	Opponent		Score	Att.
SCORING	1391	1289	-	11-10-17	NORTH PARK	W	88-46	2682
Points per game	73.2	67.8		11-13-17	TRINITYCHRISTIAN	W	83-46	2545
Scoring margin	+5.4	-		11/15/17	at SIUE	W	94-69	1353
FIELDGOALS-ATT	476-1049	421-1041	ļ	11-19-17	SELOUISIANA	W	83-50	2651
Field goal pct	.454	.404	ļ	11-21-17	SAMFORD	W	88-67	2259
3 POINT FG-ATT	131-382	128-405	ļ	11/24/17	vs Kent State	W	77-67	485
3-point FG pct	.343	.316	i	11/25/17	vs UNCW	W	79-70	547
3-pt FG made per game	6.9	6.7		11-28-17	UTAHSTATE	W	72-65	2949
FREE THROWS-ATT	308-443	319-450		12/07/17	at #21/21 Purdue	L	50-80	14232
Free throw pct	.695	.709		12/9/17	at Ball State	L	70-71	5009
F-Throws made per game	16.2	16.8		12/14/17	at Northwestern	L	50-84	5299
REBOUNDS	702	627		12/18/17	at Santa Clara	W	76-68	1305
Rebounds per game	36.9	33.0		12/20/17	at UC Riverside	L	60-73	454
Rebounding margin	+3.9	-	*	12-28-17	at Indiana State	L	64-73	3269
ASSISTS	253	256	*	12-31-17	MISSOURISTATE	L	50-67	2440
Assists per game	13.3	13.5	*	01-03-18	at Bradley	L	71-80	5294
TURNOVERS	295	293	*	01-06-18	SOUTHERNILLINOIS	W	83-72	2966
Turnovers per game	15.5	15.4	*	01-10-18	DRAKE	W	77-60	2710
Turnover margin	-0.1	-	*	01/13/18	at UNI	L	76-81	4707
Assist/turnover ratio	0.9	0.9						
STEALS	152	115	İ	= Savannah I	Invitational (Campus sites/Sava	annah, Ga.)		
Steals per game	8.0	6.1		= Conference	•			
BLOCKS	54	54			0			
Blocks per game	2.8	2.8						
ATTENDANCE	21202	41954						
Home games-Avg/Game	8-2650	9-4547						
Neutral site-Avg/Game	-	2-516						

Score by Periods	1st	2nd	Totals
Valparaiso	621	770	1391
Opponents	584	705	1289

2017-2018 Valparaiso Men's Basketball Valparaiso Combined Team Statistics (as of Jan 13, 2018) Conference games only

RECORD:	OVERALL	HOME	AWAY	NEUTRAL
ALL GAMES	2-4	2-1	0-3	0-0
CONFERENCE	2-4	2-1	0-3	0-0
NON-CONFERENCE	0-0	0-0	0-0	0-0

					Total		3-Poi	nt	F-Thro	w	I	Rebou	nds									
##	Player	gp-gs	min	avg	fg-fga	fg%	3fg-fga	3fg%	ft-fta	ft%	off	def	tot	avg	pf	dq	а	to	blk	stl	pts	avg
02	Walker, Tevonn	6-6	182	30.3	28-76	.368	13-39	.333	21-28	.750	6	27	33	5.5	19	0	10	15	0	14	90	15.0
03	Joseph, Max	6-5	192	32.0	25-43	.581	8-13	.615	15-20	.750	6	27	33	5.5	18	1	16	13	0	9	73	12.2
04	Evelyn, Bakari	6-6	188	31.3	25-43	.581	18-30	.600	2-4	.500	1	10	11	1.8	13	0	9	15	2	6	70	11.7
05	Golder, Markus	6-1	130	21.7	17-36	.472	4-13	.308	8-8	1.000	4	16	20	3.3	17	1	10	11	3	7	46	7.7
14	Sorolla, Jaume	6-3	86	14.3	14-20	.700	0-0	.000	15-19	.789	8	7	15	2.5	12	0	1	3	3	3	43	7.2
21	Smits, Derrik	6-3	100	16.7	14-30	.467	0-0	.000	13-20	.650	6	11	17	2.8	16	0	5	12	2	1	41	6.8
01	Bradford, Micah	6-0	140	23.3	11-47	.234	5-25	.200	4-13	.308	2	12	14	2.3	12	0	27	7	0	5	31	5.2
23	McMillan, Mileek	6-5	91	15.2	6-22	.273	2-10	.200	1-2	.500	1	10	11	1.8	14	0	2	7	0	3	15	2.5
33	Kiser, John	1-0	19	19.0	1-1	1.000	0-0	.000	0-0	.000	0	0	0	0.0	1	0	1	0	0	1	2	2.0
12	Linssen, Marten	6-0	57	9.5	4-9	.444	0-0	.000	2-4	.500	4	7	11	1.8	6	0	2	5	2	2	10	1.7
00	Hazen, Parker	5-1	15	3.0	0-1	.000	0-1	.000	0-0	.000	0	0	0	0.0	3	0	0	2	0	0	0	0.0
	Team										8	9	17					2				
	Total	6	1200		145-328	.442	50-131	.382	81-118	.686	46	136	182	30.3	131	2	83	92	12	51	421	70.2
	Opponents	6	1200		141-308	.458	41-111	.369	110-147	.748	51	157	208	34.7	115	1	92	93	19	45	433	72.2

*
*
*
*
*

x-Inactive player

TEAM STATISTICS			VALPO	OPP
SCORING			421	433
Points per game			70.2	72.2
Scoring margin			-2.0	-
FIELDGOALS-ATT			145-328	141-308
Field goal pct			.442	.458
3 POINT FG-ATT			50-131	41-111
3-point FG pct			.382	.369
3-pt FG made per gan	ne		8.3	6.8
FREE THROWS-ATT			81-118	110-147
Free throw pct			.686	.748
F-Throws made per ga	ame		13.5	18.3
REBOUNDS			182	208
Rebounds per game			30.3	34.7
Rebounding margin			-4.3	-
ASSISTS			83	92
Assists per game			13.8	15.3
TURNOVERS			92	93
Turnovers per game			15.3	15.5
Turnover margin			+0.2	-
Assist/turnover ratio			0.9	1.0
STEALS			51	45
Steals per game			8.5	7.5
BLOCKS			12	19
Blocks per game			2.0	3.2
ATTENDANCE			8116	13270
Home games-Avg/Gar			3-2705	3-4423
Neutral site-Avg/Game	è		-	0-0
Score by Periods	1st	2nd	Totals	
Valparaiso	194	227	421	
Opponents	193	240	433	

Date	Opponent		Score	Att.
12-28-17	at Indiana State	L	64-73	3269
12-31-17	MISSOURISTATE	L	50-67	2440
01-03-18	at Bradley	L	71-80	5294
01-06-18	SOUTHERNILLINOIS	W	83-72	2966
01-10-18	DRAKE	W	77-60	2710
01/13/18	at UNI	L	76-81	4707

! = Savannah Invitational (Campus sites/Savannah, Ga.)

* = Conference game

2017-2018 Valparaiso Men's Basketball Valparaiso Team Game-by-Game (as of Jan 15, 2018) All games

TEAM STATISTICS

				Total		3-Pointers		Free throws		Rebounds										
Opponent	Date	Score		fg-fga	pct	3fg-fga	pct	ft-fta	pct	off	def	tot	avg	pf	а	t/o	blk	stl	pts	avg
NORTH PARK	11-10-1	88-46	W	27-56	.482	5-15	.333	29-46	.630	13	37	50	50.0	18	12	11	3	7	88	88.0
TRINITYCHRISTIAN	11-13-1	83-46	W	27-55	.491	7-20	.350	22-30	.733	16	29	45	47.5	17	14	16	6	16	83	85.5
at SIUE	11/15/1	94-69	W	29-55	.527	9-16	.563	27-37	.730	6	30	36	43.7	24	20	13	2	10	94	88.3
SELOUISIANA	11-19-1	83-50	W	32-58	.552	10-28	.357	9-10	.900	9	24	33	41.0	20	19	15	2	9	83	87.0
SAMFORD	11-21-1	88-67	W	34-65	.523	8-27	.296	12-16	.750	20	30	50	42.8	15	21	13	4	4	88	87.2
vs Kent State	11/24/1	77-67	W	26-53	.491	3-15	.200	22-28	.786	8	25	33	41.2	21	12	16	3	6	77	85.5
vs UNCW	11/25/1	79-70	W	23-55	.418	5-12	.417	28-37	.757	10	36	46	41.9	24	3	16	4	4	79	84.6
UTAH STATE	11-28-1	72-65	W	26-61	.426	2-13	.154	18-25	.720	16	33	49	42.8	22	10	14	2	8	72	83.0
at #21/21 Purdue	12/07/1	50-80	L	20-60	.333	3-16	.188	7-12	.583	10	28	38	42.2	23	4	18	3	4	50	79.3
at Ball State	12/9/17	70-71	L	24-53	.453	9-22	.409	13-18	.722	9	30	39	41.9	18	16	18	5	5	70	78.4
at Northwestern	12/14/1	50-84	L	15-39	.385	7-17	.412	13-23	.565	5	24	29	40.7	23	8	21	4	4	50	75.8
at Santa Clara	12/18/1	76-68	W	27-48	.563	9-18	.500	13-24	.542	8	25	33	40.1	27	21	14	3	11	76	75.8
at UC Riverside	12/20/1	60-73	L	21-63	.333	4-32	.125	14-19	.737	18	21	39	40.0	31	10	18	1	13	60	74.6
at Indiana State	12-28-1	64-73	L	23-48	.479	8-25	.320	10-17	.588	6	19	25	38.9	23	8	22	0	8	64	73.9
MISSOURISTATE	12-31-1	50-67	L	16-46	.348	5-19	.263	13-20	.650	7	24	31	38.4	18	5	16	2	6	50	72.3
at Bradley	01-03-1	71-80	L	20-61	.328	8-22	.364	23-31	.742	10	20	30	37.9	30	9	11	2	7	71	72.2
SOUTHERNILLINOIS	01-06-1	83-72	W	27-55	.491	10-18	.556	19-25	.760	10	29	39	37.9	18	22	16	3	7	83	72.8
DRAKE	01-10-1	77-60	W	29-52	.558	12-24	.500	7-9	.778	5	25	30	37.5	15	25	17	2	10	77	73.1
at UNI	01/13/1	76-81	L	30-66	.455	7-23	.304	9-16	.563	8	19	27	36.9	27	14	10	3	13	76	73.2
Valparaiso		1391		476-1049	.454	131-382	.343	308-443	.695	194	508	702	36.9	414	253	295	54	152	1391	73.2
Opponents		1289		421-1041	.404	128-405	.316	319-450	.709	183	444	627	33.0	386	256	293	54	115	1289	67.8

Games played: 19 Points/game: 73.2 FG Pct: 45.4 3FG Pct: 34.3 FT Pct: 69.5 Rebounds/game: 36.9 Assists/game: 13.3 Turnovers/game: 15.5 Assist/turnover ratio: 0.9 Steals/game: 8.0 Blocks/game: 2.8

2017-2018 Valparaiso Men's Basketball Valparaiso Points-Rebounds-Assists (as of Jan 15, 2018) All games

				00	01	02	03	04	05	12
Opponent	Date	Score		HAZEN, PARK	BRADFORD,	WALKER, TEV	JOSEPH,MAX	EVELYN,BAK	GOLDER,MA	LINSSEN,MA
NORTH PARK	11-10-17	88-46	W	2-2-1	20-1-2	7-4-3	10-1-2	4-7-1	12-10-0	3-5-0
TRINITYCHRISTIAN	11-13-17	83-46	W	8-1-0	5-0-1	18-3-1	4-5-1	6-3-4	17-4-3	1-6-2
at SIUE	11/15/17	94-69	W	0-1-0	8-0-2	22-4-3	5-6-1	14-3-7	10-5-2	3-3-0
SELOUISIANA	11-19-17	83-50	W	0-3-1	8-2-1	7-2-1	2-4-2	14-2-4	8-1-1	1-0-1
SAMFORD	11-21-17	88-67	W	2-0-1	8-4-1	26-9-5	6-5-6	1-1-3	11-6-0	DNP
vs Kent State	11/24/17	77-67	W	4-2-0	0-0-1	17-4-1	4-3-2	13-1-6	15-3-1	12-7-0
vs UNCW	11/25/17	79-70	W	0-2-0	5-0-0	16-6-0	4-4-0	30-8-1	5-3-1	0-1-0
UTAHSTATE	11-28-17	72-65	W	0-4-1	1-0-1	25-9-0	6-6-1	10-2-4	5-1-2	3-2-0
at #21/21 Purdue	12/07/17	50-80	L	0-3-0	0-2-2	10-2-0	6-2-1	3-5-1	0-0-0	2-0-0
at Ball State	12/9/17	70-71	L	0-2-0	3-1-2	DNP	8-11-3	14-5-6	8-7-1	0-0-1
at Northwestern	12/14/17	50-84	L	0-0-0	9-4-3	DNP	2-2-0	2-1-2	10-6-1	0-5-0
at Santa Clara	12/18/17	76-68	W	3-4-0	8-0-1	DNP	8-2-4	11-2-4	12-5-4	4-0-0
at UC Riverside	12/20/17	60-73	L	1-0-0	3-4-1	DNP	15-3-3	13-2-3	5-6-0	4-3-0
at Indiana State	12-28-17	64-73	L	0-0-0	3-2-1	19-5-1	13-7-1	19-1-1	0-0-0	2-5-2
MISSOURISTATE	12-31-17	50-67	L	0-0-0	2-2-1	11-4-0	13-5-2	0-2-1	2-3-0	3-2-0
at Bradley	01-03-18	71-80	L	0-0-0	8-2-3	25-7-2	4-5-1	9-1-0	11-3-3	3-1-0
SOUTHERNILLINOIS	01-06-18	83-72	W	0-0-0	8-5-6	3-8-2	17-7-4	14-1-4	13-4-4	0-0-0
DRAKE	01-10-18	77-60	W	0-0-0	2-2-7	26-6-3	16-4-8	9-4-2	2-4-2	0-1-0
at UNI	01/13/18	76-81	L	DNP	8-1-9	6-3-2	10-5-0	19-2-1	18-6-1	2-2-0

				14	21	23	33
Opponent	Date	Score		SOROLLA, JA	SMITS, DERR	MCMILLAN,M	KISER, JOHN
NORTH PARK	11-10-17	88-46	W	DNP	14-5-0	8-7-1	8-4-2
TRINITYCHRISTIAN	11-13-17	83-46	W	DNP	10-8-0	5-3-2	9-9-0
at SIUE	11/15/17	94-69	W	8-1-0	7-4-2	3-0-1	7-1-2
SELOUISIANA	11-19-17	83-50	W	2-2-0	12-6-3	5-0-0	6-3-2
SAMFORD	11-21-17	88-67	W	2-3-1	4-6-0	7-0-0	5-6-3
vs Kent State	11/24/17	77-67	W	0-0-0	5-3-1	2-2-0	0-0-0
vs UNCW	11/25/17	79-70	W	8-8-1	5-1-0	2-2-0	3-4-0
UTAHSTATE	11-28-17	72-65	W	16-8-0	2-2-0	0-2-0	2-4-0
at #21/21 Purdue	12/07/17	50-80	L	4-10-0	4-3-0	2-2-0	0-2-0
at Ball State	12/9/17	70-71	L	4-2-1	12-6-1	3-1-0	1-1-1
at Northwestern	12/14/17	50-84	L	4-2-0	3-2-0	2-0-0	2-6-0
at Santa Clara	12/18/17	76-68	W	4-4-0	6-2-4	0-2-1	6-6-2
at UC Riverside	12/20/17	60-73	L	6-4-1	7-7-2	6-2-0	0-4-0
at Indiana State	12-28-17	64-73	L	2-2-0	0-1-0	4-1-1	2-0-1
MISSOURISTATE	12-31-17	50-67	L	3-1-0	10-2-1	6-3-0	DNP
at Bradley	01-03-18	71-80	L	3-2-0	8-2-0	0-4-0	DNP
SOUTHERNILLINOIS	01-06-18	83-72	W	17-5-0	11-5-1	0-1-1	DNP
DRAKE	01-10-18	77-60	W	9-2-1	10-4-2	3-1-0	DNP
at UNI	01/13/18	76-81	L	9-3-0	2-3-1	2-1-0	DNP

2017-2018 Valparaiso Men's Basketball Valparaiso Game-by-Game Highs (as of Jan 15, 2018) All games

Opponent	Date		Points	Rebounds	Assists	Steals	Blocked shots
NORTH PARK	11-10-17	88-46	20-Bradford, Micah	10-Golder, Markus	3-Walker, Tevonn	2-Golder, Markus	1-McMillan, Mileek Kiser, John Linssen, Marten
TRINITYCHRISTIAN	11-13-17	83-46	18-Walker, Tevonn	9-Kiser, John	4-Evelyn, Bakari	4-Walker, Tevonn	3-Golder, Markus
at SIUE	11/15/17		22-Walker, Tevonn	6-Joseph, Max	7-Evelyn, Bakari	4-Walker, Tevonn	1-Golder, Markus McMillan, Mileek
SELOUISIANA	11-19-17	83-50	18-Burton, Joe	6-Smits, Derrik	4-Evelyn, Bakari	2-Evelyn, Bakari Walker, Tevonn	1-Evelyn, Bakari Sorolla, Jaume
SAMFORD	11-21-17	88-67	26-Walker, Tevonn	9-Walker, Tevonn	6-Joseph, Max	3-Walker, Tevonn	1-Burton, Joe McMillan, Mileek Golder, Markus Sorolla, Jaume
vs Kent State	11/24/17	77-67	17-Walker, Tevonn	7-Linssen, Marten	6-Evelyn, Bakari	2-Linssen, Marten Evelyn, Bakari	2-Burton, Joe
vs UNCW	11/25/17	79-70	30-Evelyn, Bakari	8-Sorolla, Jaume Evelyn, Bakari	1-Evelyn, Bakari Golder, Markus Sorolla, Jaume	2-Joseph, Max	2-Sorolla, Jaume
UTAHSTATE	11-28-17	72-65	25-Walker, Tevonn	9-Walker, Tevonn	4-Evelyn, Bakari	2-Walker, Tevonn	2-Sorolla, Jaume
at #21/21 Purdue	12/07/17	50-80	19-Burton, Joe	10-Sorolla, Jaume	2-Bradford, Micah	2-Walker, Tevonn	2-Smits, Derrik
at Ball State	12/9/17	70-71	17-Burton, Joe	11-Joseph, Max	6-Evelyn, Bakari	2-Evelyn, Bakari Joseph, Max	2-Burton, Joe
at Northwestern	12/14/17	50-84	16-Burton, Joe	6-Kiser, John Golder, Markus	3-Bradford, Micah	1-Evelyn, Bakari Linssen, Marten Bradford, Micah Golder, Markus	1-Linssen, Marten Smits, Derrik Burton, Joe Sorolla, Jaume
at Santa Clara	12/18/17	76-68	14-Burton, Joe	6-Kiser, John	4-Joseph, Max Evelyn, Bakari Golder, Markus Smits, Derrik	4-Joseph, Max	1-Sorolla, Jaume Kiser, John Golder, Markus
at UC Riverside	12/20/17	60-73	15-Joseph, Max	7-Smits, Derrik	3-Joseph, Max Evelyn, Bakari	3-Evelyn, Bakari Golder, Markus Joseph, Max	1-Bradford, Micah
at Indiana State	12-28-17	64-73	19-Evelyn, Bakari Walker, Tevonn	7-Joseph, Max	2-Linssen, Marten	2-Joseph, Max Golder, Markus	None
MISSOURISTATE	12-31-17	50-67	13-Joseph, Max	5-Joseph, Max	2-Joseph, Max	2-Joseph, Max Walker, Tevonn	1-Evelyn, Bakari Sorolla, Jaume
at Bradley	01-03-18	71-80	25-Walker, Tevonn	7-Walker, Tevonn	3-Golder, Markus Bradford, Micah	2-Bradford, Micah Walker, Tevonn	1-Linssen, Marten Golder, Markus
SOUTHERNILLINOIS	01-06-18	83-72	17-Sorolla, Jaume Joseph, Max	8-Walker, Tevonn	6-Bradford, Micah	2-Golder, Markus Walker, Tevonn	2-Smits, Derrik
DRAKE	01-10-18	77-60	26-Walker, Tevonn	6-Walker, Tevonn	8-Joseph, Max	3-McMillan, Mileek	1-Sorolla, Jaume Evelyn, Bakari
at UNI	01/13/18	76-81	19-Evelyn, Bakari	6-Golder, Markus	9-Bradford, Micah	5-Walker, Tevonn	1-Golder, Markus Sorolla, Jaume Linssen, Marten

Individual Career History

	Bradford, Micah]							
Season 2016-17 2017-18 TOTAL	gp-gs 33-11 19-0 52-11	min/avg 461/14.0 318/16.7 779/15.0	Total fg-fga 46-149 37-117 83-266	pct .309 .316 .312	3-Point fg-fga 25-85 19-73 44-158	pct .294 .260 .278	F-Throws <u>ft-fta pct</u> 14-25 .560 16-37 .432 30-62 .484	off 5 3 8	Rebounds def tot 42 47 29 32 71 79		pf 48 38 86	fo 0 1 1	ast 26 45 71	to 38 18 56	blk 0 1 1	stl 12 13 25	Scoringptsavg1314.01095.72404.6
							Evelyn, Bakar]							
Season 2015-16* 2017-18 TOTAL All*	gp-gs 18-0 19-19 19-19 37-19	min/avg 88/4.9 547/28.8 547/28.8 635/17.2	Total fg-fga 7-23 68-146 68-146 75-169	pct .304 .466 .466 .444	3-Point fg-fga 2-15 31-76 31-76 33-91	pct .133 .408 .408 .363	F-Throws ft-fta pct 8-8 1.000 38-47 .809 38-47 .809 46-55 .836	off 2 5 5 7	Rebounds def tot 7 9 48 53 48 53 55 62	0.5 2.8 2.8	pf 14 38 38 52	fo 0 0 0 0	ast 4 55 55 59	to 8 52 52 60	blk 0 3 3 3	stl 0 23 23 23	Scoriugptsavg241.320510.820510.82296.2
* Statistics from prior team/school																	
							Golder, Marku	S]							
Season 2017-18 TOTAL	gp-gs 19-5 19-5	min/avg 401/21.1 401/21.1	Total fg-fga 56-124 56-124	pct .452 .452	3-Point fg-fga 16-40 16-40	pct .400 .400	F-Throws ft-fta pct 36-43 .837 36-43 .837	off 17 17	Rebounds def tot 60 77 60 77	4.1	pf 48 48	fo 3 3	ast 26 26	to 27 27	blk 11 11	stl 18 18	Scoring pts avg 164 8.6 164 8.6
101112	., .	10112111	00.121				Hazen, Parke			1	10	Ū	20	27		. •1	101 010
Season 2017-18 TOTAL	gp-gs 18-11 18-11	min/avg 170/9.4 170/9.4	Total fg-fga 6-20 6-20	pct .300 .300	3-Point fg-fga 0-6 0-6	pct .000 .000	F-Throws ft-fta pct 8-14 .571 8-14 .571	off 8 8	Rebounds def tot 16 24 16 24	avg 1.3 1.3	pf 21 21	fo 0 0	<u>ast</u> 4 4	to 17 17	blk 1 1	stl 1 1	Scoring pts avg 20 1.1 20 1.1
							Joseph, Max]							
Season 2014-15 2015-16 2016-17 2017-18 TOTAL	gp-gs 28-0 24-1 32-3 19-8 103-12	min/avg 306/10.9 178/7.4 705/22.0 490/25.8 1679/16.3	Total fg-fga 16-37 9-34 60-145 55-106 140-322	pct .432 .265 .414 .519 .435	3-Point fg-fga 4-12 2-14 21-63 10-29 37-118	pct .333 .143 .333 .345 .314	F-Throws ft-fta pct 15-28 .536 15-23 .652 41-57 .719 33-53 .623 104-161 .646	off 9 8 28 18 63	Rebounds def tol 19 28 15 23 65 93 69 87 168 231	1.0 2.9 4.6	pf 31 18 77 41 167	fo 1 0 2 1 4	ast 31 18 57 42 148	to 27 11 32 31 101	blk 3 0 10 0 13	stl 8 12 27 27 74	Scoriusptsavg511.8351.51825.71538.14214.1
							Kiser, John]							
Season 2016-17 2017-18 TOTAL	gp-gs 25-1 14-3 39-4	min/avg 245/9.8 237/16.9 482/12.4	Total fg-fga 18-32 14-29 32-61	pct .563 .483 .525	3-Point fg-fga 1-9 5-11 6-20	pct .111 .455 .300	F-Throws ft-fta pct 8-10 .800 18-26 .692 26-36 .722	off 17 16 33	Rebounds def tot 36 53 34 50 70 103	2.1 3.6	pf 27 22 49	fo 0 0 0	ast 16 13 29	to 6 8 14	blk 6 2 8	stl 4 8 12	Scorius pts avg 45 1.8 51 3.6 96 2.5
							Linssen, Marte	n]							
Season 2017-18 TOTAL	gp-gs 18-0 18-0	min/avg 159/8.8 159/8.8	Total fg-fga 13-29 13-29	pct .448 .448	3-Point fg-fga 0-0 0-0	pct .000 .000	F-Throws <u>ft-fta pct</u> 17-31 .548 17-31 .548	off 15 15	Rebounds def tot 28 43 28 43 28 43	2.4	pf 33 33	fo 2 2	<u>ast</u> 6 6	to 15 15	blk 7 7	stl 12 12	Scoring pts avg 43 2.4 43 2.4
McMillan, Mileek																	
							McMillan, Milee	k]							

Individual Career History

			Total		3-Point F-Throws		Rebounds										Scori	ng		
Season	gp-gs	min/avg	fg-fga	pct	fg-fga	pct	ft-fta	pct	off	def	tot	avg	pf	fo	ast	to	blk	stl	pts	avg
2016-17	33-15	424/12.8	48-100	.480	0-3	.000	16-38	.421	24	47	71	2.2	75	2	25	36	17	4	112	3.4
2017-18	19-5	315/16.6	50-82	.610	0-0	.000	32-50	.640	28	44	72	3.8	48	1	18	41	7	4	132	6.9
TOTAL	52-20	739/14.2	98-182	.538	0-3	.000	48-88	.545	52	91	143	2.8	123	3	43	77	24	8	244	4.7
												- 1						-1		
				Sorolla, Jaume																
			Total		3-Point		F-Throws		Rebounds										Scori	ng
Season	gp-gs	min/avg	fg-fga	pct	fg-fga	pct	ft-fta	pct	off	def	tot	avg	pf	fo	ast	to	blk	stl	pts	avg
2016-17	32-9	611/19.1	65-136	.478	0-1	.000	35-50	.700	51	89	140	4.4	63	1	21	26	30	5	165	5.2
2017-18	17-14	271/15.9	39-68	.574	0-1	.000	23-29	.793	29	30	59	3.5	35	0	5	13	12	6	101	5.9
TOTAL	49-23	882/18.0	104-204	.510	0-2	.000	58-79	.734	80	119	199	4.1	98	1	26	39	42	11	266	5.4
								'				'						'		
							Walker, T	evonr	1											
			Total		3-Point		F-Throw	s		Rebo	unds								Scori	ng
Season	gp-gs	min/avg	fg-fga	pct	fg-fga	pct	ft-fta	pct	off	def	tot	avg	pf	fo	ast	to	blk	stl	pts	avg
2014-15	34-33	920/27.1	119-268	.444	27-79	.342	84-117	.718	37	78	115	3.4	62	0	57	52	3	37	349	10.3
2015-16	31-26	698/22.5	97-245	.396	28-92	.304	52-80	.650	28	76	104	3.4	75	2	50	41	3	24	274	8.8
2016-17	31-31	889/28.7	120-282	.426	29-100	.290	100-125	.800	45	130	175	5.6	91	2	40	41	1	41	369	11.9
2017-18	15-15	418/27.9	77-189	.407	26-79	.329	58-74	.784	17	59	76	5.1	31	0	24	27	0	34	238	15.9
TOTAL	111-105	2925/26.4	413-984	.420	110-350	.314	294-396	.742	127	343	470	4.2	259	4	171	161	7	136	1230	11.1
																		- 1		