2017-18



Valparaiso University Men's Basketball

Contact: AARON LEAVITT Aaron.Leavitt@valpo.edu Office: 219.464.6953 Cell: 219.476.6680 www.valpoathletics.com

Valpo Sports Media Relations Athletics-Recreation Center 1009 Union Street Valparaiso IN 46383

2017-18 Schedule and Results

Date	Opponent T	ime/Result
Nov. 2	Robert Morris [exhibition]	W 117-69
Nov. 4	at Chicago State [exhibition]	W 77-42
Nov. 10	North Park	W 88-46
Nov. 13	Trinity Christian	W 83-46
Nov. 15	at SIUE	W 94-69
Nov. 19	Southeastern Louisiana!	W 83-50
Nov. 21	Samford!	W 88-67
Nov. 24	vs. Kent State!	W 77-67
Nov. 25	vs. UNCW!	W 79-70
Nov. 28	Utah State #	W 72-65
Dec. 7	at #21/21 Purdue	L 80-50
Dec. 9	at Ball State	L 71-70
Dec. 14	at Northwestern \$	L 84-50
Dec. 18	at Santa Clara	W 76-68
Dec. 20	at UC Riverside	L 73-60
Dec. 28	at Indiana State *	L 73-64
Dec. 31	Missouri State *	L 67-50
Jan. 3	at Bradley *	L 80-71
Jan. 6	Southern Illinois *	W 83-72
Jan. 10	Drake *	7 p.m.
Jan. 13	at UNI *	7 p.m.
Jan. 17	at Missouri State *	7 p.m.
Jan. 21	Loyola *	3 p.m.
Jan. 24	Evansville *	7 p.m.
Jan. 27	at Illinois State *	9 p.m.
Jan. 31	Indiana State *	7 p.m.
Feb. 3	at Southern Illinois *	7 p.m.
Feb. 7	at Evansville *	7 p.m.
Feb. 11	Illinois State *	3 p.m.
Feb. 14	at Loyola *	7 p.m.
Feb. 17	Bradley *	8 p.m.
Feb. 20	UNI *	8 p.m.
Feb. 24	at Drake *	TBD
Mar. 1-4	State Farm MVC Tournament (St. Louis, Mo.)

All times Central.

Home games in bold and played at Athletics-Recreation Center.

- ! Savannah Invitational (Campus sites/Savannah, Ga.) # - Mountain West/Missouri Valley Challenge
- \$ Game played at Allstate Arena (Rosemont, Ill.)
- * indicates Missouri Valley Conference game

Valparaiso (10-7, 1-3 MVC) Game #18 - Wednesday, January 10 - 7 p.m. Drake (10-7, 4-0 MVC) Athletics-Recreation Center (5,000) - Valparaiso, Ind.

Next Up in Crusader Basketball: Coming off of its first win in Missouri Valley Conference play, the Valparaiso University men's basketball team welcomes Drake to the ARC on Wednesday evening. The Bulldogs have been the surprise squad early in Valley play, as after being picked to finish last in the preseason poll, Drake currently sits alone atop the conference at 4-0.

Last Time Out: A 23-2 run to end the first half proved to be the decisive blow as Valpo placed five players in double figures in an 83-72 victory Saturday afternoon at the ARC over Southern Illinois. The Crusaders' offense, which performed at its best levels of the season, was led by career highs of 17 points apiece from Max Joseph and Jaume Sorolla.

Following the Crusaders: *Video* - The Valley on ESPN3 - Todd Ickow (PxP) and David Huseman (Analyst)

Radio – WVUR (95.1 FM, Valparaiso) - Ben Ariano (PxP) and Danny Dalenberg (Analyst)

Links for the live coverage will be available at ValpoAthletics.com.

Head Coach Matt Lottich: Matt Lottich (34-16) continued the Valparaiso University men's basketball program's run of success in his first season as head coach of the Crusaders, and is poised to keep the program at a high level as he enters his second season in charge in 2017-2018. In his first season at the helm, Lottich guided Valpo to its fifth Horizon League regular season championship in the last six years as he led the Crusaders to 24 wins and an at-large berth into the NIT.

Series Notes: While Valpo and Drake have shared membership in the Pioneer Football League since 1993, they are members of the same all-sports conference for the first time this academic year. The history on the hardwood, while it dates back to 1944, is sparse - the two programs have met just six times on the basketball court, with the Crusaders holding a 4-2 advantage in the series. The lone meeting in the last 50 years came in November of 2014 at the Challenge in Music City in Nashville, a 66-46 Crusader win behind 19 points from Darien Walker and 15 points from Keith Carter.



@ValpoBasketball



Valpo Men's Basketball

#ValpoInTheValley #GoValpo





Contact: AARON LEAVITT Aaron.Leavitt@valpo.edu Office: 219.464.6953 Cell: 219.476.6680 www.valpoathletics.com

Valpo Sports Media Relations Athletics-Recreation Center 1009 Union Street Valparaiso IN 46383

@ValpoBasketball...

- ...and @ValleyHoops
- Valpo was selected to finish in sixth place in the MVC preseason poll, finishing just 12 points behind Southern Illinois for fifth place.
- The Crusaders have defeated MVC preseason favorite Missouri State in each of the last two seasons.
- Valpo has not finished worse in the final standings than its preseason projection in the last seven years.
- Senior Tevonn Walker represented the Crusaders among the preseason All-Conference honorees, earning Second Team accolades.

...looking back at last year

- The Crusaders are coming off of their third consecutive Horizon League regular season title and their fifth in the last six years, posting a 14-4 mark within league play and a 24-9 record overall.
- The regular season was highlighted by a win over #21 Rhode Island at the ARC the program's first win over a ranked opponent since 1998 and wins in Las Vegas over Alabama and BYU to earn the MGM Grand Main Event title.
- Valpo earned an at-large bid into the Postseason NIT for the second time in program history, falling at Illinois in a first-round matchup. The NIT berth extended the Crusaders' string of postseason appearances to seven straight seasons.
- Alec Peters was named an NABC Third Team All-American and an AP Honorable Mention All-American and claimed the Horizon League Player of the Year award.
- Peters closed out his career as the Crusaders' all-time leading scorer and rebounder.
- Shane Hammink was a Second Team All-League selection, while Tevonn Walker was named to the league's All-Defensive Team.

...notes from Southern Illinois

- The Salukis led by seven points just 3:30 into the game and were up by as many as nine (18-9) with 12:52 to play in the half.
- Trailing 27-20 with 7:52 to play in the first half, Valpo rattled off a 23-2 run to close the period. The Crusaders went 7-of-10 from the field over the course of the run while holding SIU to 0-for-11 shooting and forcing a pair of turnovers.
- Valpo held SIU at bay early in the second half as the strong offensive performance continued, as the Crusaders hit nine of their first 10 field goal attempts over the opening eight minutes of the half.
- Max Joseph (6-9 FG, 3-5 3PT, 2-3 FT) and Jaume Sorolla (5-6 FG, 7-8 FT) tied for team-high honors with 17 points apiece and each set a new career high for scoring as well.
- Valpo tied its season high for 3-pointers as it went 10-of-18 from 3-point range as a team, led by a 4-of-5 effort from Bakari Evelyn.
- Micah Bradford set a new career best with six assists as the Crusaders totaled 22 assists on their 27 made field goals.

...notes from Bradley

- Bradley connected on its first five shots from the floor over the opening four minutes, while the Crusaders went 0-for-4 over the same stretch as the Brayes led 11-0 at the first media timeout.
- The Crusaders erased the lead in just eight minutes, taking a 20-19 lead with 7:45 to go in the half. The game was eventually tied at halftime.
- Bradley took the lead for good five minutes into the second half.
- Walker came up one point shy of his career high on Wednesday, finishing with a game-high 25 points buoyed by a 10-for-10 performance from the foul line. Walker also paced the Crusaders with seven rebounds.

- The Crusaders suffered through their worst shooting performance of the year from the field, finishing 20-for-61 (32.8%). After going 6-for-14 from 3-point range in the first half, Valpo was just 2-for-8 in the second half.
- Valpo did finish at a 74.2% clip from the foul line (23-for-31), its best single-game performance since Nov. 25.

...looking ahead

- The Crusaders return to the road on Saturday, Jan. 13 at UNI, a game which will be broadcast live on ESPN2 at 7 p.m.
- Valpo then travels to preseason favorite Missouri State next Wednesday.

...at the ARC

- Valpo has 14 regular season home games scheduled at the ARC this season and is 6-1 at home so far this season.
- Missouri State snapped the Crusaders' 13-game home winning streak in Valpo's first MVC home game.
- The Crusaders posted a 15-2 record in 17 home games last season, one year after setting a program record with 17 home victories.
- Valpo has recorded a 53-5 record in home games since the start of the 2014-15 season.
- Since the start of the 1995-96 season, the Crusaders own a 288-61 (.825) record on their home court at the ARC.

@DrakeBulldogsMB

- Picked last in the preseason polling, Drake currently sits atop the MVC standings at 4-0 in conference play and owns a 10-7 overall record.
- The Bulldogs had started the year 0-5 in true road games, but have won on the road already at Southern Illinois and at Indiana State in conference play.
- Reed Timmer is coming off an MVC Player of the Week performance last week and is averaging 19.4 ppg on the year, hitting at a 48.1% clip from 3-point range.

The Fast and The Furious - Sorolla Edition

- Jaume Sorolla took full advantage of his 12 minutes of playing time last time out in the win over SIU, finishing 5-of-6 from the floor and 7-of-8 from the foul line for a career-best 17 points.
- Sorolla, who also set a career high with his seven free throws, is the first Valpo player in at least 30 years to finish a game with 17 or more points while playing 12 or fewer minutes against a D-I opponent.
- Alec Peters finished with 18 points in 12 minutes against IU Kokomo on Nov. 18, 2015.
- In fact, only three times over the last two years has a Crusader scored in double figures in 15 or fewer minutes of action earlier this season, Markus Golder scored 11 in 14 minutes in the win over Samford.

5x10

- Valpo had five players score in double figures in its win over SIU Saturday afternoon, led by the 17 points apiece from Joseph and Sorolla.
- Bakari Evelyn tallied 14 points, while Markus Golder scored 13 off the bench and Derrik Smits added 11 as well.
- The last time five Crusaders scored at least 10 points apiece came early last season (11/23/16) in the win over BYU in Las Vegas.
- Notably, despite being just one season later, none of the five who scored 10+ on Saturday were among the quintet who reached double figures against BYU.
- The last time Valpo had six players in double figures in the same game came on Feb. 19, 2016 in a home win over Oakland.





Contact: AARON LEAVITT Aaron.Leavitt@valpo.edu Office: 219.464.6953 Cell: 219.476.6680 www.valpoathletics.com Valpo Sports Media Relations Athletics-Recreation Center 1009 Union Street Valparaiso IN 46383

MVC Standings

(As of January 8)

	(As or Ja	nuary 0 <i>)</i>		
	MVC		Overall	
Team	W-L	Pct.	W-L	Pct.
Drake	4-0	1.000	10-7	.588
Missouri State	3-1	.750	13-4	.765
Illinois State	3-1	.750	9-7	.563
Loyola	2-2	.500	12-4	.750
Bradley	2-2	.500	12-5	.706
Southern Illinois	2-2	.500	10-7	.588
Indiana State	2-2	.500	7-9	.438
Evansville	1-3	.250	11-6	.647
Valparaiso	1-3	.250	10-7	.588
UNI	0-4	.000	8-8	.500
I				

MVC Schedule

Tuesday, January 9

*Southern Illinois at Bradley, 7 p.m.

Wednesday, January 10

- *UNI at Indiana State, 6 p.m.
- *Missouri State at Evansville, 7 p.m.
- *Loyola at Illinois State, 7 p.m.
- *Drake at Valparaiso, 7 p.m.

Saturday, January 13

- *Evansville at Drake, 2 p.m.
- *Bradley at Loyola, 3 p.m.
- *Illinois State at Southern Illinois, 5 p.m.
- *Valparaiso at UNI, 7 p.m.

Sunday, January 14

*Indiana State at Missouri State, 2 p.m.

Tuesday, January 16

*Drake at UNI, 7 p.m.

Wednesday, January 17

- *Bradley at Illinois State, 6 p.m.
- *Indiana State at Evansville, 7 p.m.
- *Southern Illinois at Loyola, 7 p.m.
- *Valparaiso at Missouri State, 7 p.m.

Saturday, January 20

- *Illinois State at Indiana State, 1 p.m.
- *Missouri State at Drake, 3 p.m.
- *Evansville at Bradley, 7 p.m.

Fantastic Max

- Senior Max Joseph is playing at the highest level of his career to start off his final season of conference play.
- Joseph set new career highs with 17 points and three made 3-pointers last time out in the win over SIU.
- Over the Crusaders' first four MVC games, Joseph has scored in double figures three times and is averaging 11.8 points and six rebounds per game.
- He has shot at a 55.2% clip from the field and is 5-of-8 from 3-point range over the last four games after going just 2-of-16 from deep in non-conference play.

Cracking The Top-20

- With his final point at Bradley, senior Tevonn Walker moved into the top-20 in Crusader history in career scoring.
- Last time out against SIU, Walker surpassed Lance Barker (1991-95) for 19th position on the career scoring chart, as he has now scored 1,198 career points.
- It will take Walker a couple more games to hit 18th place, as Darryl Ashby (1974-78) currently sits 18th with 1,247 career points.
- Looking ahead, with at least 15 games remaining, Walker is 310 points away from a potential spot in the top-10.

Finding the Right Combination

- After using the same starting lineup for a seven-game stretch earlier this year, which included each of the team's first six wins over Division I opponents, Valpo's starting five has been in flux over the last few weeks.
- The Crusaders used their sixth different lineup in an eight-game span last time out versus SIU, bringing Jaume Sorolla off the bench for the first time this year and moving Derrik Smits into the starting five for the first time since Trinity Christian.
- 10 of Valpo's 12 players have now started at least once this season, with Micah Bradford and Marten Linssen the only Crusaders yet to start a game.
- Bakari Evelyn is the only Valpo player who has started every game this year.

We Are Young

- The Crusaders feature nine underclassmen on their roster.
- The active squad boasts two seniors, one junior, six sophomores and three freshmen.
- In its game at UC Riverside, Valpo resembled a power-conference roster built on one-and-dones, as the Crusaders suited up just one upperclassman $\,$
- senior Max Joseph among their 10 active players.
- Valpo ranks 266th nationally in Ken Pomeroy's experience metric, which weights the experience of each player based on minutes played the Crusaders' ranking is the lowest in The Valley.

Valpo in the Valley

- A new era begins this year for Valpo men's basketball and the athletics department and University as a whole, as the 2017-18 year is Valpo's first as a member of the Missouri Valley Conference.

The Valley is renowned for its men's baskerball success on the national stage Media Relations Information

Requests to cover home men's basketball games should be made through Aaron Leavitt, Assistant Director of Athletics for Media Relations, by contacting 219.464.6953 or Aaron.Leavitt@valpo.edu . Credentials and media seating are available at the ARC for working media only. Updated statistics and notes from both schools will be available in the media room.

During the week, all player and coach interview requests should be directed to Aaron Leavitt. Media planning to attend practice should call ahead to confirm practice time. Game-day interviews prior to the contest are not permitted. Coach Lottich and requested players will be available following the game in the media room.





Contact: AARON LEAVITT Aaron.Leavitt@valpo.edu

Office: 219.464.6953 Cell: 219.476.6680 www.valpoathletics.com

Valpo Sports Media Relations Athletics-Recreation Center 1009 Union Street Valparaiso IN 46383

Since the year 2000, The Valley has earned 33 bids to the NCAA Tournament -18automatic bids and 15 at-large berths – and has posted 27 tournament victories.

- Since 2010, 12 MVC programs in the NCAA Tournament have combined for 16 victories.
- The Crusaders are looking to carry over the success they've had in the past two-plus decades into The Valley.
- Over its last 13 years as a member of the Mid-Continent Conference (1994-2007), Valpo claimed nine regular season and eight tournament championships.
- Then, in a decade as a Horizon League member (2007-2017), the Crusaders won five regular season and two tournament titles.

Multitude of Wins

- Since the start of the 2014-15 season, Valpo has been one of the nation's standard bearers in terms of victories on the court.
- The Crusaders have amassed 92 wins since the beginning of the 2014-15 campaign, three wins behind Notre Dame for top honors in the state of Indiana among D-I programs.
- As of the end of play Monday, Valpo was tied for 18th nationally over the same time span in terms of victories.

Non-Conference Success

- The Crusaders ended non-conference play with nine wins, missing out on double-figure victories in non-conference action for just the second time in the last six years.
- Valpo owns a 60-23 (.723) record in pre-league action over the last six years.

Third-Best Start

- The loss to Purdue capped the Crusaders' open to the 2017-18 season as the third best in program history.
- Valpo ended up 8-0 to start this season the only two starts in program history better than 8-0 both came from teams which boast renowned monikers.
- The World's Tallest Team (1944-45) won 11 straight contests to open that season en route to a 21-3 record.
- The best start all-time by a Crusader squad came from the Victory Five (1923-24), which won its first 22 games of the year and finished the season 24-4.

- With its win over Utah State, Valpo secured a perfect record in the month of November, finishing the month 8-0.
- It marked just the second perfect month for the Crusaders over the last 70 years (minimum three games played).
- The only other month where Valpo posted an undefeated mark came in February of 1998, as the Crusaders went 7-0 - a streak which eventually extended to a total of 13 straight wins as Valpo advanced to the Sweet 16.

Winning Big

- The first five of the Crusaders' wins this season all came by at least 20 points, the first time in program history that Valpo has won five straight by 20+ points.
- The Crusaders' first four wins of the year all came by at least 25 points, the first fourgame winning streak in program history where all four wins came by 25+ points.
- The 25-point win at SIUE marked Valpo's largest known margin of victory in a road opener (dating back to the mid-1940s when sites are denoted within the all-time results).

Developing Pros

- Valpo has had an entire team's worth of talent from the past five years go

on to professional basketball careers.

- Most notably, Alec Peters was selected by the Phoenix Suns with the 54th pick in the 2017 NBA Draft and is currently on a two-way contract with Phoenix and the Northern Arizona Suns of the G-League.
- Peters is currently averaging 18.8 points and 8.5 rebounds per game for the NAZ Suns.
- E. Victor Nickerson (2016) has also seen time in the G-League with the Fort Wayne Mad Ants.
- Ryan Broekhoff (2013) highlights the Crusaders' international pros who have graduated in the last five years, as he currently stars for Lokomotiv in Russia's VTB United League and the EuroCup.
- Shane Hammink (2017) is playing for Bilbao Basket of Liga ACB in Spain - the top division - while Jubril Adekoya (2017), Vashil Fernandez (2016) and Kevin Van Wijk (2013) are all playing for CB Peñas Huesca of LEB Oro - Spain's second division.
- Lavonte Dority (2014) is playing for Den Helder Suns in the top division in the Netherlands, while Jordan Coleman (2014) has played for Omnia Basket in Italy's second division.

The International Flavor

- This year's squad continues the international pipeline that Valpo has cultivated over the past two decades.
- The Crusaders boast four international players on this year's roster from three different countries.
- Represented are Canada (Joseph and Walker), Spain (Sorolla) and Germany (Linssen).
- Over the past 21 years, the Crusaders have welcomed 33 international players from 19 different countries.

Crusaders Sign Javon Freeman-Liberty

- One of the top prospects in the Class of 2018 in the state of Illinois, Javon Freeman-Liberty signed a National Letter of Intent during the early signing period and will join Valpo as a freshman for the 2018-19 season.
- Freeman-Liberty helped lead Whitney Young H.S. to the Illinois Class 4A state title last year as a junior, averaging 13.6 points, 5.2 rebounds and 2.1 assists per game.
- The 6'4" Chicago native is a consensus top-10 prospect in his class in Illinois and is ranked fifth overall in the state and 37th nationally among shooting guards by ESPN. He played his AAU basketball last summer for Meanstreets.

- Walker moved into Valpo's top-20 in career scoring at Bradley, leading all players with 25 points and pacing the Crusaders with seven rebounds.
- Walker returned from a four-game absence due to illness at Indiana State, tying for team-high honors with 19 points.
- Walker narrowly missed a double-double, leading the Crusaders with 25 points and nine rebounds in the win over Utah State.
- Walker was named to the All-Tournament Team at the Savannah Invitational.
- Walker led Valpo with 17 points in the win over Kent State and followed with 16 points and six rebounds in the victory against UNCW.
- Walker set a new career high with 26 points in the win over Samford, adding nine rebounds, a career-best five assists and three steals.
- Walker scored 18 of his game-high 22 points in the first half in the win at SIUE while also picking up four steals.
- Walker tallied a game-high 18 points and four steals in the win over Trinity Christian, surpassing the 1,000-point milestone for his career with his first basket.
- Walker is the Crusaders' leading returning scorer, as he averaged 11.9 points and
- 5.6 rebounds last season as a junior.



Contact: AARON LEAVITT Aaron.Leavitt@valpo.edu

Office: 219.464.6953 Cell: 219.476.6680 www.valpoathletics.com Valpo Sports Media Relations Athletics-Recreation Center 1009 Union Street Valparaiso IN 46383

- Walker was named to the Horizon League All-Defensive Team last year.
- Walker scored in double figures 19 times in 2016-17, including five 20+ point games.
- Walker declared for the 2017 NBA Draft on April 13 and later withdrew his name from consideration on May 3.

Max Joseph

- Joseph set a new career best with 17 points, including a career-high three 3-pointers, and also grabbed seven rebounds and handed out four assists last time out in the win over SIU.
- Joseph led the Crusaders in scoring (13) and rebounding (five) against Missouri State.
- Joseph scored 13 points in 32 minutes off the bench and pulled down a team-best seven rebounds at Indiana State.
- Joseph tied his career best with 15 points (5-9 FG) at UC Riverside.
- Joseph matched his career high with four steals to go with eight points and four assists in the win over Santa Clara.
- Joseph pulled down a career-best 11 rebounds and added eight points at Ball State.
- Joseph finished with six points, five rebounds and a career-high six assists in the win over Samford.
- Joseph needed just four field goal attempts to score $10\,\mathrm{points}$ in the season-opening win over North Park.
- Joseph played in 32 games for the Crusaders last year as a junior, starting three times.
- Joseph averaged 5.7 points and 2.9 rebounds per game while playing an average of 22 minutes per contest.
- $Joseph\, recorded\, 1.1\, steals/game\,\, within\, Horizon\, League\, play,\, good\, for\, 12th\, in\, the\, league.$

Micah Bradford

- Bradford set a new career high with six assists, matched his career high with five rebounds and scored eight points last time out in the win over SIU.
- Bradford recorded eight points, three assists and a pair of steals at Bradley.
- Bradford finished with eight points in the win at Santa Clara.
- Bradford tallied nine points, four rebounds and three assists without comitting a turnover at Northwestern.
- Bradford scored eight points apiece in three consecutive games against SIUE, Southeastern Louisiana and Samford.
- Bradford led all players and set a new career high with 20 points (8-12 FG) in the season-opening victory over North Park.
- Bradford appeared in all 33 games for the Crusaders as a freshman, averaging 4.0 points in 14 minutes per game.
- Bradford started 11 consecutive Horizon League contests for Valpo Jan. 12-Feb. 17, a stretch during which the Crusaders went 9-2.

John Kiser

- Kiser has missed the Crusaders' last three games due to injury.
- Kiser scored six points and grabbed a team-best six rebounds in the win at Santa Clara.
- Kiser made his first start of the season at Northwestern.
- Kiser tallied five points and six rebounds in the win over Samford.
- Kiser narrowly missed a double-double against Trinity Christian, setting new career highs with nine points and nine rebounds.
- Kiser matched his then-career best in the season opener against North Park, scoring eight points off the bench while adding four rebounds.
- Kiser, a walk-on last year as a freshman, received a scholarship prior to this season.
- Kiser saw action in 25 games in his first season with the Crusaders.
- Kiser played an average of 9.8 minutes/game, a mark which increased to 15.4 minutes/game over the season's final 10 games.

Derrik Smits

- Smits finished with 11 points and five rebounds last time out in the win over SIU.
- Smits tallied 10 points in 19 minutes off the bench versus Missouri State.
- Smits led all players with seven rebounds and scored seven points at UC Riverside.
- Smits set a new career best with six made free throws and finished with 12 points and six rebounds at Ball State.
- Smits went 6-for-6 from the floor, setting a new career high with six made field goals, and finished with 12 points and six rebounds versus SE LA.

- Smits was a perfect 5-of-5 from the field for 10 points and set a new career high with eight rebounds in the win over Trinity Christian.
- Smits set a new career best in the win over North Park in the season opener with 14 points.
- Smits appeared in all 33 games for the Crusaders during his first season of action, starting 15 consecutive games Dec. 28-Feb. 17.
- Smits averaged 3.4 points and 2.2 rebounds per game in 12.8 minutes per game of play.

Jaume Sorolla

- Sorolla set a new career high with 17 points (5-6 FG; 7-8 FT) in just 12 minutes of action last time out in the win over SIU.
- Sorolla set a season high, leading all players with 10 rebounds at #21/21 Purdue.
- Sorolla recorded a then-career high with 16 points (5-6 FG; 6-7 FT) and also grabbed eight boards in the win over Utah State.
- Sorolla tallied eight points and tied for team-high honors with eight rebounds in the win over UNCW.
- Sorolla made his season debut at SIUE with eight points on 4-of-6 shooting.
- Sorolla played in 32 games for the Crusaders during his freshman season, starting on nine occasions.
- Sorolla scored in double figures five times and grabbed at least 10 rebounds twice.
- Sorolla stepped up his game within Horizon League play, averaging 6.9 points and 4.9 rebounds per game on 54.8% shooting.

Bakari Evelyn

- Evelyn went 4-for-5 from 3-point range and finished with 14 points and four assists last time out in the win over SIU.
- Evelyn set a career best by making his first five 3-point attempts, ultimately going 7-of-8 from the field and tying for team-high honors with 19 points at Indiana State.
- Evelyn finished with 11 points and four assists in the win at Santa Clara.
- Evelyn posted 14 points, five rebounds and six assists at Ball State.
- Evelyn was named co-MVP of the Savannah Invitational.
- Evelyn recorded 13 points and six assists in the victory over Kent State, and then smashed his career high with 30 points (8-11 FG; 3-4 3PT; 11-12 FT) in the win over UNCW, while also grabbing eight rebounds.
- Evelyn finished with 14 points for the second straight game versus SE LA.
- Evelyn tallied 14 points and seven assists in the win at SIUE the first Crusader to reach those marks in the same game since 2010.
- Evelyn is eligible for the first time for the Crusaders this year after sitting out last year following his transfer from Nebraska.
- Evelyn appeared in 18 games as a freshman for the Cornhuskers.
- Evelyn played as a high school senior for Hillcrest (Ariz.) Academy, averaging 25.4 points, 5.3 rebounds and 4.3 assists per game.

Markus Golder

- Golder went 4-of-5 from the field and 5-of-5 from the foul line in a season-high 32 minutes last time out versus SIU, finishing with 13 points, four rebounds and four assists.
- Golder reached double figures for the first time in MVC play at Bradley, recording 11 points to go with three rebounds and three assists.
- Golder registered 12 points, five rebounds and four assists in the win at Santa Clara.
- Golder finished with 10 points and six rebounds at Northwestern.
- Golder finished with eight points and seven rebounds in his first career start at Ball State.
- Golder hit 5-of-7 from the field in a 15-point effort in the victory over Kent State.
- Golder finished with 11 points and six rebounds in the win over Samford.
- Golder posted 10 points and five rebounds in the win at SIUE, becoming the first Crusader since 2009 to open his Valpo career with three straight double-figure games.
- Golder scored 17 points on 6-of-9 shooting and added four rebounds, three assists and three blocks in the victory over Trinity Christian.
 Golder debuted for the Crusaders with a 12-point, 10-rebound double-double in
- the win over North Park.
 Golder comes to Valpo after playing last season at North Idaho College.
- Golder averaged 18.9 points per game on 55%/39%/81% shooting last season for NIC and also recorded 6.6 rebounds per game.



Contact: AARON LEAVITT Aaron.Leavitt@valpo.edu **Office:** 219.464.6953 **Cell:** 219.476.6680 www.valpoathletics.com

Valpo Sports Media Relations Athletics-Recreation Center 1009 Union Street Valparaiso IN 46383

Parker Hazen

- Hazen knocked down both of his field goal attempts in the win over Kent State.
- Hazen scored eight points in the victory over Trinity Christian.
- Hazen was ranked seventh in his class in the state of Indiana by ESPN.
- Hazen was named an Indiana Junior All-Star following his stellar 2015-16 season for Columbia City.

Marten Linssen

- Linssen pulled down five rebounds apiece in 11 minutes at Northwestern and in 18 minutes at Indiana State.
- Linssen played a key 21 minutes off the bench in the win over Kent State, posting 12 points (5-5 FG) and seven rebounds.
- Linssen pulled down 14 rebounds over his first three games as a Crusader.
- Linssen most recently played for Bayer Giants Leverkusen, splitting time between their Pro B squad and their NBBL youth team.
- Linssen was a member of the 2017 NBBL All-Star Team, averaging 12.8 points and 8.9 rebounds per game.
- Linssen was a member of the fourth-place u18 German national team at the 2016 u18 European Championships.

Mileek McMillan

- McMillan made his first career start versus Missouri State, finishing with six points and three rebounds.
- McMillan tallied six points at UC Riverside.
- McMillan scored all seven of his points in the second half and came up with a key block versus Samford.
- McMillan posted five points and three rebounds in the win over Trinity Christian.
- McMillan was a key contributor to Merrillville's success as a junior, averaging nearly seven rebounds per game for the Pirates as they finished the year with a 22-2 record.
- McMillan stood out at the Indiana Top 80 camp last October, being named the camp's Mr. Defender.

Rvan Fazekas

- Fazekas is a transfer from Providence who will sit out this season and have two years of eligibility remaining.
- Fazekas appeared in 58 games in his two years with the Friars, making 19 starts.
- Fazekas was named an Indiana All-Star following his senior year at Marquette Catholic H.S., as well as a Indiana Junior All-Star after junior campaign.

Steven Helm

- Helm is a transfer from Carroll College who will sit out this season and have three years of eligibility remaining.
- Helm averaged 6.3 points per game in 17.8 minutes per game as a freshman for Carroll in 2016-17.
- Helm led the state in free throw shooting as a senior at Valparaiso H.S. and averaged a team-high 16.1 ppg.

Superlatives

Double-Digit Scoring:

Valpo - 50.

(Evelyn-10; Walker-10; Golder-9; Burton-6; Smits-6; Joseph-5; Sorolla-2; Bradford-1; Linssen-1) Opponents - 46.

Double-Digit Rebounding:

Valpo - 3.

(Golder-1; Joseph-1; Sorolla-1) Opponents - 7.

Double Doubles:

Valpo - 1. (Golder-1) Opponents - 5.

Dunks:

Valpo - 33.

(Golder-11; Sorolla-5; Smits-4; Burton-3; Hazen-3; Walker-3; Kiser-2;

McMillan-2) Opponents - 15.

- Heim led the state in free throw shooting as a senior at Vaiparaiso H.S. and averaged a team-nigh 16.1 ppg.					
		Valpo V	When		
20:	17-18	Under Lottich		2017-18	Under Lottich
Playing at home	6-1	21-3	Outrebounding opponents	9-2	31-4
Playing on the road	2-6	9-12	Outrebounded by opponents	1-5	3-11
Playing at a neutral site	2-0	4-1		10.0	24.0
			Outscoring opponents	10-0 0-7	34-0
Playing at night (5 p.m. or later local)	8-5	25-12	Outscored by opponents	0-7	0-16
Playing during the day (noon-4:59 p.m.)	2-2	9-4	Better FG% than opponents	10-1	30-4
Playing during the morning (before noon)	0-0	0-0	Worse FG% than opponents	0-6	4-12
			···		
Leading at halftime	9-2	28-2	Better FT% than opponents	7-2	24-6
Tied at halftime	1-1	1-1	Worse FT% than opponents	3-5	10-10
Trailing at halftime	0-4	5-13	T	<i>-</i> 0	16.6
Playing overtime	0-0	0-1	Fewer turnovers than opponents	5-2 4-5	16-6 17-10
			More turnovers than opponents	4-3	17-10
Playing in November	8-0	15-1	Scoring 80 or more points	6-0	17-1
Playing in December	1-6	5-8	Scoring 70-79 points	4-2	13-4
Playing in January	1-1	8-2	Scoring 60-69 points	0-2	4-5
Playing in February	0-0	6-3	Scoring less than 60 points	0-3	0-6
Playing in March	0-0	0-2	00	0.2	2.0
			Opponents score 80 or more points	0-3 2-3	2-9
Playing on Sunday	1-1	6-2	Opponents score 70-79 points Opponents score 60-69 points	2-3 5-1	8-5 14-1
Playing on Monday	2-0	5-0	Opponents score less than 60 points	3-0	10-1
Playing on Tuesday	2-0	4-1	opponents score ress than 60 points	2 0	10 1
Playing on Wednesday	1-2	3-3	Game decided by 5 points or less	0-1	3-3
Playing on Thursday	0-3	3-5	Game decided by 6-10 points	4-2	11-3
Playing on Friday	2-0	6-2	Game decided by 11-15 points	1-1	6-3
Playing on Saturday	2-1	7-3	Game decided by more than 15 points	5-3	14-7





Contact: AARON LEAVITT Aaron.Leavitt@valpo.edu **Office:** 219.464.6953 **Cell:** 219.476.6680 www.valpoathletics.com

Valpo Sports Media Relations Athletics-Recreation Center 1009 Union Street Valparaiso IN 46383

2017-18 Valparaiso Men's Basketball Roster

#	Name	Pos.	Ht.	Wt.	Yr.	Hometown/High School [Prev. School]
0	Parker Hazen	F	6-7	210	Fr.	Columbia City, Ind./Columbia City
1	Micah Bradford	G	6-2	155	So.	Bourbonnais, Ill./Bradley-Bourbonnais
2	Tevonn Walker	G	6-2	210	Sr.	Montreal, Quebec/Vanier College
3	Max Joseph	G	6-2	210	Sr.	Montreal, Quebec/Vanier College
4	Bakari Evelyn	G	6-2	180	R-So.	Detroit, Mich./Hillcrest [Ariz.] Academy/Southfield Christian [Nebraska]
5	Markus Golder	G/F	6-6	195	R-So.	Portland, Ore./Clackamas [North Idaho]
12	Marten Linssen	F	6-8	240	Fr.	Dusseldorf, Germany/Schloss-Gymnasium Benrath
14	Jaume Sorolla	C	7-0	245	So.	Tortosa, Spain/Sunrise Christian [Kan.] Academy
15	Steven Helm	G	6-2	180	So.*	Valparaiso, Ind./Valparaiso [Carroll]
21	Derrik Smits	C	7-2	240	R-So.	Zionsville, Ind./Zionsville
23	Mileek McMillan	F	6-8	220	Fr.	Merrillville, Ind./Merrillville
33	John Kiser	G/F	6-5	205	So.	Noblesville, Ind./Noblesville
35	Ryan Fazekas	G/F	6-8	215	Jr.*	Chesterton, Ind./Marquette Catholic [Providence]

^{* -} indicates player must sit out the 2017-18 season due to NCAA transfer regulations

Coaching Staff

Head Coach: **Matt Lottich** (Stanford, 2004) – 2nd season Associate Head Coach: **Luke Gore** – 16th season Assistant Coaches: **David Ragland** – 2nd season; **Emanuel Dildy** – 1st season

Director of Basketball Operations: **Joel Zimba** – 2nd season Strength and Conditioning Coach: **Derek Bol** - 6th season

Among the Missouri Valley Conference Leaders

Individual Leaders (among top 5)

Markus Golder	Free Throw Pct.	3rd	.833		
Max Joseph	Steals	5th	1.4		
Tevonn Walker	Steals	3rd	2.1		
Team Leaders (among top 3)					
Steals		1st	7.6		
3-Point Pct. Def	2nd	.311			
Rebounding Off	2nd	37.9			
Rebounding Ma	2nd	+4.6			

Pronunciation Guide

Bakari Evelyn - buh-KAR-ee EE-vuh-lynn **John Kiser -** KY-zer

Marten Linssen – LYNN-sen Matt Lottich - lot-ICK

Mileek McMillan - muh-LEEK

Jaume Sorolla - HAO-may [or goes by Jay] suh-ROY-uh **Tevonn Walker -** tuh-VONN (First syllable sounds like the Le in LeBron)

Valpo Versus Drake

All-time series: Valpo leads 4-2
At Valpo: Valpo leads 2-1
At Drake: Drake leads 1-0
At neutral sites: Valpo leads 2-0
Current streak: Valpo W1
Current streak at Valpo: Drake W1
Current streak at Drake: Drake W1
Current streak at neutral sites: Valpo W2

Date	Site	W/L	Score
Nov. 28, 2014	Nashville, Tenn.	W	66-46
Dec. 20, 1967	Valparaiso, Ind.	L	92-76
Mar. 1, 1966	Des Moines, Iowa	L	78-74
Dec. 15, 1945	Valparaiso, Ind.	W	56-54
Dec. 23, 1944	Michigan City, Ind.	W	66-41
Dec. 22, 1944	Valparaiso, Ind.	W	62-42



2017-18

Valparaiso University Men's Basketball

Contact: AARON LEAVITT Aaron.Leavitt@valpo.edu Office: 219.464.6953 Cell: 219.476.6680 www.valpoathletics.com Valpo Sports Media Relations Athletics-Recreation Center 1009 Union Street Valparaiso IN 46383



Matt Lottich

Head Coach 2nd Season * Stanford, 2004 34-16 Overall and at Valpo

Matt Lottich continued the Valparaiso University men's basketball program's run of success in his first season as head coach of the Crusaders, and is poised to keep the program at a high level as he enters his second season in charge in 2017-2018.

In his first season at the helm of the Crusader men's basketball program, Lottich guided Valpo to its fifth Horizon League regular season championship in the last six years as he led the Crusaders to 24 wins and a NIT. Lottich's incorporate season as head season was highlighted by a home win over a noticeably replied Phode

an at-large berth into the NIT. Lottich's inaugural season as head coach was highlighted by a home win over a nationally-ranked Rhode Island squad, as well as neutral-site wins over Alabama and BYU to capture the MGM Grand Main Event.

Lottich coached the Horizon League Player of the Year and an NABC Third Team All-American in Alec Peters, guiding the senior as he closed out one of the top careers in program history. Peters enjoyed his finest season as a senior, ranking among the top-20 in the nation in both scoring and rebounding and breaking five of Valpo's career records.

Lottich was hired as the 22nd head coach in the history of the Valpo men's basketball program in April of 2016. Lottich, who had served the previous three seasons as an assistant coach on the Crusaders' staff, became just the program's fifth head coach in the last 36 years.

Lottich arrived at Valparaiso University in summer 2013 and helped guide the Crusaders to 78 victories over his three seasons as an assistant. Valpo won two Horizon League regular season championships and one league tournament title over those three years.

The Crusaders recorded the top two victory totals in program history over Lottich's final two years as an assistant. Valpo broke the previous school record for wins in a season during the 2014-2015 campaign, winning 28 games and earning a berth in the NCAA Tournament. Then, the 2015-2016 season saw Valpo win a program-record 30 games and advance to the NIT championship game at Madison Square Garden.

Lottich brings nearly a decade of professional playing experience to the head coaching position at Valparaiso University. Lottich spent eight years playing professionally in Japan for the Oita Heat Devils and the Osaka Evessa, earning All-Star recognition four times. He also played one season in Germany in the Bundesliga for the Dusseldorf Giants, played one season in New Zealand in the NBL for the Harbor Heat and was a member of the New Jersey Nets' summer league team in 2004.

Lottich played collegiately at Stanford University from 2000 through 2004. As a senior in 2003-2004, he helped lead the Cardinal to the Pac-10 title while earning NABC All-Star plaudits, awarded to the top-15 seniors in college basketball. He was also a member of the Wooden Award midseason watch list and was an Honorable Mention All Pac-10 selection as a senior. Lottich was also a member of the program's conference championship squad as a freshman in 2000-2001 and still ranks among Stanford's single-season and career leaders in 3-pointers made.

Off the court, Lottich came to Valpo from the National Collegiate Scouting Association, where he started in January 2013. Lottich ascended to the position of head scout during his time with the NCSA, which helps high school athletes navigate the world of college recruiting. Lottich also co-founded the TEAM Life Skills basketball camp in 2004 and spent nine years managing and developing the camp.

Lottich played his prep basketball at New Trier [Ill.] H.S., where he was named the Chicago Tribune Athlete of the Year in 2000 and holds the distinction of being the program's all-time leading scorer. Lottich graduated from Stanford University in 2004 and currently resides in Valparaiso with his wife, Kylan, and their four children: Grace, Matthan, Christian and Landon.

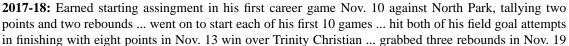


Contact: AARON LEAVITT Aaron.Leavitt@valpo.edu Office: 219.464.6953 Cell: 219.476.6680 www.valpoathletics.com

Valpo Sports Media Relations Athletics-Recreation Center 1009 Union Street Valparaiso IN 46383

#0 Parker Hazen

Forward * 6'7" * 210 lbs. * Freshman Columbia City, Ind. Columbia City H.S.





win over Southeastern Louisiana ... knocked down both of his field goal attempts to finish with four points Nov. 24 in win against Kent State ... pulled down four rebounds in Nov. 28 win over Utah State ... tallied three points and four rebounds off the bench in Dec. 18 win over Santa Clara.

Prep: Ranked seventh in his class in the state of Indiana by ESPN ... named an Indiana Junior All-Star following his stellar 2015-16 season for Columbia City ... averaged 15.8 points and 6.6 rebounds per game as a junior, helping to lead Columbia City to its second consecutive sectional title ... played Spiece Indy Heat program in the Nike EYBL.

Personal: Son of Dave and Kathleen Hazen ... major is exercise science.

2017-18 SEASON HIGHS

 Points
 8, Trinity Christian (11/13/17)

 Rebounds
 4, twice (M.R. 12/18/17)

 Assists
 1, four times (M.R. 11/28/17)

 Steals
 1, at Santa Clara (12/18/17)

 Blocks
 1, at #21/21 Purdue (12/7/17)

 FG Made
 2, twice (M.R. 11/24/17)

 3PT Made
 4, Trinity Christian (11/13/17)

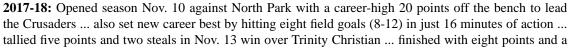





Contact: AARON LEAVITT Aaron.Leavitt@valpo.edu Office: 219.464.6953 Cell: 219.476.6680 www.valpoathletics.com Valpo Sports Media Relations Athletics-Recreation Center 1009 Union Street Valparaiso IN 46383

#1 Micah Bradford

Guard * 6'2" * 155 lbs. * Sophomore Bourbonnais, III. Bradley-Bourbonnais H.S.





pair of assists in win at SIUE Nov. 15 ... scored eight points - including two 3-pointers - in Nov. 19 victory over Southeastern Louisiana ... tallied eight points and four rebounds in win over Samford Nov. 21 ... scored five key points late in the first half of Nov. 25 win over UNCW ... finished with nine points, four rebounds and three assists without committing a turnover Dec. 14 at Northwestern ... knocked down pair of 3-pointers in eight-point effort in win at Santa Clara Dec. 18 ... scored eight points while also tallying three assists and two steals Jan. 3 at Bradley ... scored eight points, set a new career high with six assists and matched his career best with five rebounds in Jan. 6 win over Southern Illinois.

2016-17: Appeared in all 33 games for the Crusaders as a freshman, starting on 11 occasions ... averaged 4.0 points in 14 minutes per game ... scored in double figures three times ... started 11 consecutive Horizon League contests for Valpo Jan. 12-Feb. 17, a stretch during which the Crusaders went 9-2 ... opened career with seven points in 14 minutes of run Nov. 11 versus Southern Utah ... tallied 12 points in Nov. 14 win over Coppin State, including a 4-for-4 effort from the foul line ... also grabbed a season-high five rebounds in the win over the Eagles, a mark he would match Feb. 2 at Milwaukee ... scored eight points apiece in wins over Indiana State (Dec. 17) and Chicago State (Dec. 28) ... made first career start at Youngstown State Jan. 12 ... poured in 11 points in Jan. 16 victory over Green Bay ... knocked down a trio of 3-pointers in win against Northern Kentucky Jan. 29 ... scored season-high 14 points in Feb. 2 victory at Milwaukee, going 5-of-8 from the field - including 3-for-4 from 3-point range - in a season-high 32 minutes of action ... handed out season-best four assists and tallied a pair of steals in Feb. 19 win at Detroit Mercy, as well as recording his first career dunk ... came up with highlight reel play against the Titans as well, hitting a 65-footer that didn't count at halftime buzzer as it ricocheted off of the shot clock before falling through the basket.

Prep: A four-year letterwinner for the Boilermakers ... All-Area choice as a senior, averaged 19.2 points, 5.2 rebounds, 3.9 assists and 3 steals per game ... two-time All-Conference selection ... averaged 21 points per game as a junior ... ranked among the top-20 prospects in the Illinois Class of 2016 ... finished career as Bradley-Bourbonnais' all-time leading scorer.

Personal: Son of Barry and Aisha Bradford ... undecided upon major.

	CAREER HIGHS
Points	20, North Park (11/10/17)
Rebounds	5, three times (M.R. 1/6/18)
Assists	6, Southern Illinois (1/6/18)
Steals	2, three times (M.R. 12/20/17)
Blocks	1, at UC Riverside (12/20/17)
FG Made	8, North Park (11/10/17)
3PT Made	3, twice (M.R. 2/2/17)
FT Made	4, Coppin St. (11/14/16)

2017-1	8 SEASON HIGHS
Points	20, North Park (11/10/17)
Rebounds	5, Southern Illinois (1/6/18)
Assists	6, Southern Illinois (1/6/18)
Steals	2, three times (M.R. 1/3/18)
Blocks	1, at UC Riverside (12/20/17)
FG Made	8, North Park (11/10/17)
3PT Made	2, seven times (M.R. 1/6/18)
FT Made	3, at SIUE (11/15/17)





Contact: AARON LEAVITT Aaron.Leavitt@valpo.edu Office: 219.464.6953 Cell: 219.476.6680 www.valpoathletics.com Valpo Sports Media Relations Athletics-Recreation Center 1009 Union Street Valparaiso IN 46383

#2 Tevonn Walker

Guard * 6'2" * 210 lbs. * Senior Montreal, Quebec, Canada Vanier College

2017-18: Opened season with seven points, four rebounds and three assists in Nov. 10 win over North Park ... led Crusaders with 18 points and four steals in Nov. 13 victory against Trinity Christian ... surpassed 1,000-point milestone for his career against the Trolls with first basket, a fast-break dunk nine minutes into the game ... scored 18 of his game-high 22 points in the first half of Nov. 15 win at SIUE ... also picked up four rebounds, three assists and four steals in the win over the Cougars ... set new career highs for both points (26) and assists (5) in Nov.



21 victory over Samford ... also pulled down nine rebounds and recorded three steals against the Bulldogs ... earned All-Tournament Teum honors at the Savannah Invitational ... led Crusaders with 17 points in Nov. 24 win over Kent State ... went 10-of-12 from foul line in 16-point, six-rebound effort in win over UNCW Nov. 25 ... set new career high with 10 made field goals (10-17) in finishing with 25 points and nine rebounds in Nov. 28 win over Utah State ... missed four games (Dec. 9-20) due to illness ... returned to lineup at Indiana State Dec. 28, tying for team-high honors with 19 points and adding five boards ... tallied 11 points and four rebounds Dec. 31 versus Missouri State ... came up one point shy of his career high with a 25-point effort at Bradley Jan. 3, including a 10-for-10 performance from the foul line ... also totaled a team-high seven rebounds against the Braves.

2016-17: Started all 31 games he appeared in for the Crusaders as a junior ... named to the Horizon League All-Defensive Team ... averaged 11.9 points and 5.6 rebounds per game in 28.7 minutes per game of action ... ranked third on the team in scoring, second in rebounding and second in steals (41) ... ranked fifth in the Horizon League in steals, 12th in free throw percentage (.800) and 14th in rebounding ... moved up to third, sixth and 11th, respectively, in those three categories in league-only action ... scored in double figures 19 times on the year, including five efforts of at least 20 points ... scored 12 points and tied for team-high honors with six rebounds Nov. 17 at #4/4 Oregon ... knocked down four 3-pointers in 21-point effort in Dec. 10 win at Missouri State ... enjoyed a nearly perfect game to open Horizon League play Dec. 30 in a win at UIC, going 8-of-9 from the floor (2-2 3PT) and 5-of-5 from the foul line for a team-best 23 points ... scored 17 of his points in the win over the Flames in the second half ... registered double-double with 21 points and 10 rebounds in Jan. 8 victory over Detroit Mercy ... set a new career best with 12 free throws made (12-14) against the Titans and also recorded a career-high five steals ... tallied 14 points and a team-high nine rebounds in Jan. 14 win at Cleveland State, going 10-of-10 from the foul line ... recorded double-double with 13 points and 10 rebounds Jan. 16 in win over Green Bay ... ripped down 11 rebounds in victory over Northern Kentucky Jan. 29 ... registered another double-double with 11 points and a team-best 11 rebounds 11 rebounds in victory over Northern Kentucky Jan. 29 ... registered another double-double with 11 points and a team-best 11 rebounds 12 points and four steals in regular season-clinching victory at Wright State Feb. 24 ... closed regular season with a career-high 25 points at Northern Kentucky Feb. 26, including four 3-pointers ... also matched career high against the Norse with four assists and tallied three steals ... matc

2015-16: Played in 31 games during his sophomore campaign, starting on 26 occasions ... averaged 8.8 points and 3.4 rebounds per game ... tallied 50 assists on the season, third-most on the team ... scored in double figures on 13 occasions ... led Valpo in scoring four times ... paced Crusaders with 17 points in rout of Iona Nov. 15, going 5-of-8 from the field and a perfect 6-of-6 from the foul line ... knocked down 6-of-11 from the floor in 12-point, five-rebound effort in nationally-televised win at Rhode Island Nov. 17 ... led Valpo with 14 points at #25 Oregon Nov. 22 ... tied for team-high honors two nights later in win at Oregon State, finishing with 15 points ... after missing nearly a month due to injury, returned to lineup Dec. 19 in win over Missouri State with 18 points on 7-of-13 shooting and six rebounds ... set new career best with five assists and also pulled down six rebounds in Horizon League opener Jan. 2 versus UIC ... poured in a career-high 24 points to lead the Crusaders to win at Oakland Jan. 8 ... knocked down career-best six 3-pointers (6-of-8) against the Golden Grizzlies and also grabbed seven rebounds ... followed two days later with 21-point effort at Detroit, including an 8-of-10 mark from the foul line ... grabbed easoon-high in in rebounds in just 18 minutes of play in Jan. 18 win at Youngstown State ... scored 13 points at Quicken Loans Arena in win over Cleveland State Feb. 16 ... missed Horizon League Championship semifinal and opening round of NIT due to injury suffered in regular season finale ... returned to lineup in second-round NIT matchup with Florida State.

2014-15: Appeared in all 34 games in his freshman season at Valpo, making 33 starts ... named to the Horizon League All-Freshman Team ... averaged 10.3 points and 3.4 rebounds per game ... ranked third on the team in scoring and led the Crusaders with 37 steals ... finished the season 14th in the league in steals, 15th in free throw percentage and 20th in scoring ... scored in double figures 19 times ... led Valpo in scoring three times and in assists on seven occasions ... opened career with 16-point effort in win over East Tennessee State Nov. 14, going 8-of-8 from the free throw line ... posted season-high four steals Nov. 21 against Arkansas-Pine Bluff, a mark he matched Feb. 15 at Milwaukee ... scored 16 points in just 17 minutes of action in win over Maine Nov. 23 ... recorded season-best four assists in back-to-back games Dec. 20 at IPFW and Dec. 21 versus Goshen ... poured in season-high 22 points at Oakland in Horizon League opener Jan. 2, going 8-of-13 from the field ... named Horizon League Freshman of the Week Jan. 5 ... pulled down a Valpo season-best 13 rebounds at Green Bay Jan. 23 ... scored in double figures in six consecutive games Jan. 26-Feb. 15 ... scored 19 points in league win over Detroit Feb. 4 ... led Valpo with 20 points in home win over Green Bay Feb. 13 ... capped streak of six straight games in double figures Feb. 15 at Milwaukee with 12 points and six rebounds ... two of his points against the Panthers came on a fast-break dunk over Milwaukee's 6'10" JJ Panoske, a play which ranked #9 on SportsCenter's Top 10 Plays of the Day ... named league Freshman of the Week for a second time Feb. 16, as well as the Lou Henson Award National Player of the Week ... closed the regular season by scoring 11 points, hitting all four of his field goal attempts in regular season title-clinching win at Cleveland State Feb. 27 ... matched season high with three 3-pointers in the NCAA Tournament against Maryland Mar. 20, finishing with 14 points.

Prep: Most recently played for Vanier College ... one of just ten players named to the CCAA All-Canadian Team in 2013-14 ... ranked eighth in his class by Hoopstars Canada and tenth by North Pole Hoops ... named RSEQ Player of the Year as a senior and repeated as a member of the RSEQ First Team All-Star squad ... teamed up

CAREER HIGHS
26, Samford (11/21/17)
13, at Green Bay (1/23/15)
5, Samford (11/21/17)
5, Detroit Mercy (1/8/17)
1, seven times (M.R. 1/27/17)
10, Utah St. (11/28/17)
6, at Oakland (1/8/16)
12, Detroit Mercy (1/8/17)

with fellow Crusader Max Joseph to lead 2013-14 Cheetahs to a 16-2 record in the regular season and the RSEQ league championship ... Vanier went on to win Provincial Championship as well and advanced to bronze medal match at CCAA National Championship ... led the league and ranked 14th nationally, averaging 20.8 points per game ... also played football, where he was an All-League running back ... played AAU for Brookwood Elite (2012-2013) and Red Rush (2009-2011).

Personal: Tevonn is the son of Alicea Walker ... major is marketing with a computer science minor.

2017-18 SEASON HIGHS		
26, Samford (11/21/17)		
9, twice (M.R. 11/28/17)		
5, Samford (11/21/17)		
4, twice (M.R. 11/15/17)		
10, Utah St. (11/28/17)		
3, three times (M.R. 1/3/18)		
10, twice (M.R. 1/3/18)		



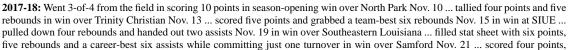


Contact: AARON LEAVITT Aaron.Leavitt@valpo.edu Office: 219.464.6953 Cell: 219.476.6680 www.valpoathletics.com

Valpo Sports Media Relations Athletics-Recreation Center 1009 Union Street Valparaiso IN 46383

#3 Max Joseph

Guard * 6'2" * 210 lbs. * Senior Montreal, Quebec, Canada Vanier College





grabbed three boards and handed out two assists in Nov. 24 win over Kent State ... finished with four points, four rebounds and two steals the next night as Crusaders beat UNCW ... posted six points and six rebounds off the bench in Nov. 28 win against Utah State ... tallied six points Dec. 7 at #21/21 Purdue ... set new career high with game-high 11 rebounds Dec. 9 at Ball State ... also contributed eight points and three assists in 32 minutes off the bench against the Cardinals ... posted eight points and four assists while matching his career best with four steals in win at Santa Clara Dec. 18 ... matched then-career high with 15 points on 5-of-9 shooting from the floor Dec. 20 at UC Riverside, adding three rebounds, three assists and three steals ... recorded 13 points (4-6 FG) and a team-best seven rebounds off the bench Dec. 28 at Indiana State ... followed with another 13-point effort in Dec. 31 start against Missouri State, going 4-of-7 from the field with two 3-pointers and leading the Crusaders with five rebounds ... notched four points and five rebounds Jan. 3 at Bradley ... set a new career high with 17 points in Jan. 6 win over Southern Illinois, going 6-of-9 from the field and hitting a career-best three 3-pointers ... also pulled down seven rebounds and handed out four assists against the Salukis.

2016-17: Played in 32 games for the Crusaders as a junior, starting three times ... averaged 5.7 points and 2.9 rebounds per game while playing an average of 22 minutes per contest ... averaged 1.1 steals/game within Horizon League play, good for 12th in the league ... opened season Nov. 11 in win over Southern Utah with 13 points and six rebounds, including a career-best 6-for-6 effort from the foul line ... set a new career high with 15 points on Nov. 14 in victory over Coppin State, going 6-for-7 from the floor ... filled up the stat sheet in Nov. 23 victory over BYU to win the MGM Grand Main Event, finishing with six points, eight rebounds and five assists ... set then-career best in the rebounding column and matched career high for assists against the Cougars ... registered eight points, four assists and three steals in Jan. 14 win at Cleveland State ... again matched career high with five assists and knocked down a pair of 3-pointers Jan. 16 in victory over Green Bay ... connected on all three of his field goal attempts, including two triples, in a 10-point effort in win over UIC Jan. 22 ... averaged 8.7 points per game over the season's final seven games, scoring at least seven points in all seven contests ... registered nine points and six rebounds in win over Milwaukee Feb. 21 ... closed regular season with 12-point effort at Northern Kentucky Feb. 26 ... set new career high with nine rebounds while also scoring seven points against Milwaukee at the Horizon League Championship Mar. 4 ... earned start in NIT game at Illinois Mar. 14, finishing with nine points and five rebounds.

2015-16: Saw action in 24 games in his sophomore year at Valpo, averaging 7.4 minutes/game ... made first career start Nov. 18 agianst IU Kokomo ... set new career bests with five rebounds and five assists while also recording three steals in Nov. 15 rout of Iona ... surpassed career high for rebounds with seven versus IU Kokomo, while matching career best with five assists and scoring six points ... tied career high by scoring nine points in Nov. 19 win over Trinity Christian ... hit all four of his free throw attempts in the victory over the Trolls to set new career best ... scored two points and handed out two assists in Jan. 18 victory at Youngstown State ... grabbed two rebounds Jan. 28 against Cleveland State ... matched career high with four free throws in six-point effort against Youngstown State Jan. 30.

2014-15: Appeared in 28 games in his first season as a Crusader ... averaged 10.9 minutes per game off the bench ... debuted Nov. 14 against East Tennessee State with three points in 14 minutes ... played 22 minutes against IU South Bend Nov. 19, grabbing four rebounds and handing out three assists ... scored seven points, grabbed four rebounds and tallied four steals - the latter two season highs - in win over Trinity International Dec. 10 ... stepped up as the backup point guard following Keith Carter's injury, averaging 16.4 minutes per game in the 10 games Carter missed, nine of which were Valpo wins ... had assist-to-turnover ratio of better than 2-to-1, committing just nine turnovers in 164 minutes, during that stretch ... had season-best nine points in season-high 26 minutes of playing time in win over UIC Jan. 8, going a perfect 3-of-3 from the field, including two 3-pointers ... also grabbed three rebounds and dished out three assists against the Flames ... also had three assists Jan. 10 versus Cleveland State, Jan. 20 at Youngstown State and Jan. 31 at UIC ... went on Athletes in Action trip to Poland during summer of 2015.

Prep: Joined forces with fellow Crusader Tevonn Walker at Vanier College last year ... helped Cheetahs to a 16-2 record in the regular season and the RSEQ league championship ... Vanier went on to win Provincial Championship as well and advanced to bronze medal match at CCAA National Championship ... earned First Team All-Star honors at the national tournament ... a RSEQ Second Team All-Star ... averaged 10 points, 5.9 rebounds and 3.4 assists per game, the latter mark ranking fifth in

	CAREER HIGHS
Points	17, Southern Illinois (1/6/18)
Rebounds	11, at Ball St. (12/9/17)
Assists	6, Samford (11/21/17)
Steals	4, twice (M.R. 12/18/17)
Blocks	2, twice (M.R. 12/28/16)
FG Made	6, twice (M.R. 1/6/18)
3PT Made	3, Southern Illinois (1/6/18)
FT Made	6, Southern Utah (11/11/16)

the league ... led league in assist/turnover ratio and ranked second in free throw percentage (76.4%) ... won Provincial title as well in 2012 while at Ahuntsic and helped squad to fifth-place finish nationally ... previously played for the Parc Ex Knights ... ranked 22nd in his class nationally by North Pole Hoops ... played AAU basketball for Brookwood Elite.

Personal: Max is the son of Nadege Joseph ... major is international business.

anie, the fatter mark ranking men in
SEASON HIGHS
17, Southern Illinois (1/6/18)
11, at Ball St. (12/9/17)
6, Samford (11/21/17)
4, at Santa Clara (12/18/17)
6, Southern Illinois (1/6/18)
3, Southern Illinois (1/6/18)
5, at Indiana St. (12/28/17)



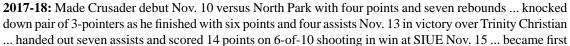


Contact: AARON LEAVITT Aaron.Leavitt@valpo.edu Office: 219.464.6953 Cell: 219.476.6680 www.valpoathletics.com

Valpo Sports Media Relations Athletics-Recreation Center 1009 Union Street Valparaiso IN 46383

#4 Bakari Evelyn

Guard * 6'2" * 180 lbs. * R-Sophomore Detroit, Mich./Hillcrest Academy/ Southfield Christian H.S. [Nebraska]





Crusader since November of 2010 to score at least 14 points and dish out at least seven assists in the same game ... followed with another 14-point effort in win over Southeastern Louisiana Nov. 19, dishing out four assists as well ... named co-MVP of Savannah Invitational following pair of standout efforts in Georgia ... finished with 13 points and six assists in Nov. 24 win over Kent State ... exploded for career-best game in tournament finale against UNCW the next night, hitting 8-of-11 from the floor - including three 3-pointers - and 11-of-12 from the foul line for a career-high 30 points ... also set a new career best with eight rebounds against the Seahawks ... tallied 10 points and four assists in win over Utah State Nov. 28 ... filled up the stat sheet Dec. 9 at Ball State, finishing with 14 points, five rebounds, six assists and two steals ... went 6-of-7 from the foul line as he totaled 11 points to go with four assists and two steals in Dec. 18 win at Santa Clara ... registered 13 points, three assists and three steals at UC Riverside Dec. 20 ... hit his first five 3-point attempts and finished 7-8 FG (5-6 3PT) in tying for team-high honors with 19 points Dec. 28 at Indiana State ... finished with nine points, including a pair of 3-pointers, at Bradley Jan. 3 ... registered 14 points, including a 4-of-5 effort from 3-point range, and handed out four assists Jan. 8 in win over Southern Illinois.

2016-17: Sat out season due to NCAA transfer regulations ... retained three seasons of eligibility.

2015-16 (**Nebraska**): Appeared in 18 games as a freshman for the Cornhuskers ... scored 24 points and grabbed nine rebounds ... knocked down all eight of his free throw attempts ... scored season-best seven points in win over Mississippi Valley State ... scored four points and grabbed two rebounds in Big Ten victory over Rutgers.

Prep: Played as a senior for Hillcrest (Ariz.) Academy, averaging 25.4 points, 5.3 rebounds and 4.3 assists per game ... scored 30 or more points on three occasions ... spent first three seasons at Southfield (Mich.) Christian, helping team to 73-7 record and three consecutive Class D state titles ... averaged 17.4 points and 4.4 assists per game as a junior ... First Team All-State as a sophomore.

Personal: Son of Gerald Evelyn and Sandee Stone ... major is sports management, with a business minor.

2017-1	8 SEASON HIGHS
Points	30, vs. UNCW (11/25/17)
Rebounds	8, vs. UNCW (11/25/17)
Assists	7, at SIUE (11/15/17)
Steals	3, at UC Riverside (12/20/17)
Blocks	1, twice (M.R. 12/31/17)
FG Made	8, vs. UNCW (11/25/17)
3PT Made	5, at Indiana St. (12/28/17)
FT Made	11, vs. UNCW (11/25/17)



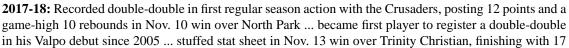



Contact: AARON LEAVITT Aaron.Leavitt@valpo.edu

Office: 219.464.6953 Cell: 219.476.6680 www.valpoathletics.com Valpo Sports Media Relations Athletics-Recreation Center 1009 Union Street Valparaiso IN 46383

#5 Markus Golder

Guard/Forward * 6'6" * 195 lbs. * R-Sophomore Portland, Ore. Clackamas H.S. [North Idaho]





points - 15 of which came in the second half - four rebounds, three assists, three blocked shots and two steals ... chipped in 10 points and five rebounds in 18 minutes of action Nov. 15 in win at SIUE ... capped victory against the Cougars with emphatic two-handed slam on a fast-break alley oop in the final minute ... is the first Valpo player to debut for the Crusaders with double-figure scoring efforts in his first three games since 2009 ... scored eight points Nov. 19 in win over Southeastern Louisiana ... finished with 10 points and six rebounds - including five offensive - in Nov. 21 win over Samford ... went 5-of-7 from the field, including pair of 3-pointers, in 15-point effort in win versus Kent State Nov. 24 ... earned first career start Dec. 9 at Ball State, finishing with eight points and seven rebounds ... tallied 10 points and six rebounds Dec. 14 at Northwestern ... registered 12 points, five rebounds and four assists in win at Santa Clara Dec. 18 ... recorded six rebounds and a season-best three steals Dec. 20 at UC Riverside ... scored 11 points in 19 minutes off the bench Jan. 3 at Bradley while also adding three rebounds and three assists ... played a season-high 32 minutes in Jan. 6 win over Southern Illinois, going 4-of-5 from the field and 5-of-5 from the foul line for 13 points to go with four rebounds, four assists and two steals.

North Idaho College: Led the team as he averaged 18.9 points per game on 55% shooting from the floor as a redshirt freshman in 2016-17 ... also hit at a 39% clip from 3-point range and 81% from the foul line ... registered 6.6 rebounds per game ... helped lead the way as North Idaho finished the season with a 25-5 record, including a 13-3 mark in Northwest Athletic Conference play, and earned the NWAC East Region title ... redshirted as a freshman in 2015-16.

Prep: A three-year letterwinner for the Cavaliers ... earned First Team All-State and All-League accolades as a senior, leading Clackamas in scoring and rebounding ... helped the Cavaliers to back-to-back appearances in the state playoffs.

Personal: Son of Jessicah Golder ... major is communication.

20	17-10 SEASON IIIOIIS
Points	17, Trinity Christian (11/13/17)
Rebounds	10, North Park (11/10/17)
Accieta	1 twice (MD 1/6/19)

2017-18 SEASON HIGHS

4, twice (M.R. 1/6/18) **Assists Steals** 3, at UC Riverside (12/20/17) **Blocks** 3, Trinity Christian (11/13/17) **FG Made** 6, Trinity Christian (11/13/17) **3PT Made** 2, four times (M.R. 12/18/17)

FT Made 5, Southern Illinois (1/6/18)

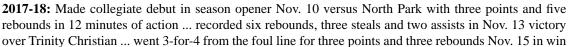




Contact: AARON LEAVITT Aaron.Leavitt@valpo.edu Office: 219.464.6953 Cell: 219.476.6680 www.valpoathletics.com Valpo Sports Media Relations Athletics-Recreation Center 1009 Union Street Valparaiso IN 46383

#12 Marten Linssen

Forward * 6'8" * 240 lbs. * Freshman Dusseldorf, Germany Schloss-Gymnasium Benrath





at SIUE ... enjoyed breakout game in Nov. 24 win over Kent State, when called upon due to foul trouble ... played 21 minutes and went a perfect 5-of-5 from the field to finish with 12 points and seven rebounds against the Golden Flashes ... grabbed five rebounds in 11 minutes Dec. 14 at Northwestern ... scored four points in five minutes of action in Dec. 18 win at Santa Clara ... notched four points and three rebounds Dec. 20 at UC Riverside ... tallied two points, five rebounds and two assists at Indiana State Dec. 28.

Germany: Most recently played for Bayer Giants Leverkusen, splitting time between their Pro B league squad and their youth team in the NBBL ... member of the 2017 NBBL All-Star Team, averaging 12.8 points and 8.9 rebounds per game ... posted 4.4 points and 3.5 rebounds per game in action with the Pro B team ... played for head coach Achim Kuczmann, who coached Valpo head coach Matt Lottich when he played in Germany for Giants Dusseldorf ... member of the u18 German national team at the 2016 u18 European Championships, joining a talented frontcourt to help Germany place fourth.

Personal: Son of Odilo and Helga Linssen ... major is international business.

2017-18	SEASON HIGHS
Points	12, vs. Kent St. (11/24/17)
Rebounds	7, vs. Kent St. (11/24/17)
Assists	2, twice (M.R. 12/28/17)
Steals	3, Trinity Christian (11/13/17)
Blocks	1, six times (M.R. 1/3/18)
FG Made	5, vs. Kent St. (11/24/17)
3PT Made	
FT Made	3, twice (M.R. 11/15/17)

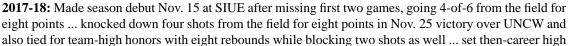




Contact: AARON LEAVITT Aaron.Leavitt@valpo.edu Office: 219.464.6953 Cell: 219.476.6680 www.valpoathletics.com Valpo Sports Media Relations Athletics-Recreation Center 1009 Union Street Valparaiso IN 46383

#14 Jaume Sorolla

Center * 7'0" * 245 lbs. * Sophomore Tortosa, Spain Sunrise Christian [Kan.] Academy





in Nov. 28 win over Utah State with 16 points, going 5-of-6 from the floor and a career-best 6-of-7 from the foul line ... also grabbed eight rebounds in the win over the Aggies ... led all players with 10 rebounds - his first double-digit effort of the year in the category - in just 21 minutes of action Dec. 7 at #21/21 Purdue ... recorded four points and four rebounds in win at Santa Clara Dec. 18 ... finished with six points and four rebounds at UC Riverside Dec. 20 ... set a new career best with 17 points in just 12 minutes in Jan. 6 win over Southern Illinois, going 5-of-6 from the floor and 7-of-8 from the foul line ... first Crusader in at least 30 years to score 17 or more points in 12 or fewer minutes against a Division I opponent.

2016-17: Played in 32 games for the Crusaders during his freshman season, starting on nine occasions ... averaged 5.2 points and 4.4 rebounds per game while playing an average of 19.1 minutes per contest ... scored in double figures five times and grabbed at least 10 rebounds twice ... stepped up game within Horizon League play, averaging 6.9 points and 4.9 rebounds per game on 54.8% shooting (2.9 points and 3.6 rebounds per game on 32.6% shooting in non-league play) ... led Crusaders with 30 blocked shots ... finished year tied for sixth in the Horizon League overall and tied for fifth within league play in blocked shots/game ... debuted against Southern Utah Nov. 11 with two points and three rebounds in eight minutes of action ... enjoyed best game of season to that point Dec. 7 at #6/7 Kentucky, coming off the bench to approach a double-double with eight points and nine rebounds ... stodd out in post Dec. 17 in win over Indiana State with eight points and season-high 12 rebounds ... picked up double-double versus Oakland on Jan. 6, finishing with 11 points and 10 rebounds to go with three blocked shots ... scored 12 points on three occasions within league play - Jan. 12 at Youngstown State (6-11 FG), Jan. 22 versus UIC (5-8 FG) and Feb. 9 versus Cleveland State (5-7 FG), all three of which were Valpo wins ... blocked three shots to match season best Jan. 27 against Wright State and Feb. 11 versus Youngstown State ... set new career best at Oakland on Feb. 17 with 14 points on 5-of-6 shooting from the field and 4-of-4 from the foul line ... also tallied nine rebounds against the Golden Grizzlies.

Prep: Spent 2015-16 season in the United States, playing at Sunrise Christian Academy in Wichita, Kansas ... has represented his native Spain in a number of FIBA competitions, including U16 and U18 European Championships ... most recently, was a member of Spain's gold-medal winning U20 European Championship gold medalist squad in July of 2016, averaging 4.7 points and 2.1 rebounds per game ... was a member of Spain's team at the 2014 U17 World Championships, averaging 7.3 points and 4.6 rebounds per game as the team came in fourth place ... started playing basketball for CB Cantaires ... spent six years playing in the FC Barcelona program.

Personal: Son of Paco Sorolla and Ada Menasanch ... major is international business.

	CAREER HIGHS
Points	17, Southern Illinois (1/6/18)
Rebounds	12, Indiana St. (12/17/16)
Assists	3, Cleveland St. (2/9/17)
Steals	2, Youngstown St. (2/11/17)
Blocks	3, three times (M.R. 2/11/17)
FG Made	6, at Youngstown St. (1/12/17)
3PT Made	
FT Made	7, Southern Illinois (1/6/18)

2017- 1	18 SEASON HIGHS
Points	17, Southern Illinois (1/6/18)
Rebounds	10, at #21/21 Purdue (12/7/17)
Assists	1, four times (M.R. 12/20/17)
Steals	1, five times (M.R. 1/3/18)
Blocks	2, twice (M.R. 11/28/17)
FG Made	5, twice (M.R. 1/6/18)
3PT Made	
FT Made	7, Southern Illinois (1/6/18)

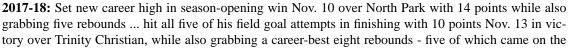




Contact: AARON LEAVITT Aaron.Leavitt@valpo.edu Office: 219.464.6953 Cell: 219.476.6680 www.valpoathletics.com Valpo Sports Media Relations Athletics-Recreation Center 1009 Union Street Valparaiso IN 46383

#21 Derrik Smits

Center * 7'2" * 240 lbs. * R-Sophomore Zionsville, Ind. Zionsville H.S.





offensive end ... tallied seven points and four rebounds in Nov. 15 victory at SIUE, hitting a career-best five free throws (5-6) ... went a perfect 6-for-6 from the floor to set a new career best for field goals made, finishing with 12 points, six rebounds and three assists in Nov. 19 win over Southeastern Louisiana ... pulled down six rebounds Nov. 21 in victory over Samford ... chipped in five points apiece in the Crusaders' two victories in Savannah - Nov. 24 over Kent State and Nov. 25 versus UNCW ... tallied four points, three rebounds and two blocked shots at #21/21 Purdue Dec. 7 ... finished two points off his career high Dec. 9 at Ball State, registering 12 points (3-4 FG; 6-8 FT) and six rebounds ... set new career high with his six made free throws against the Cardinals ... connected on all three of his shots from the floor for six points and handed out four assists Dec. 18 in win at Santa Clara ... recorded seven points and a team-high seven rebounds at UC Riverside Dec. 20 ... scored 10 points, including a perfect 4-of-4 from the foul line, in 19 minutes off the bench Dec. 31 versus Missouri State ... finished with eight points Jan. 3 at Bradley ... tallied 11 points, five rebounds and a pair of blocked shots in win over Southern Illinois Jan. 6.

2016-17: Appeared in all 33 games for the Crusaders during his first season of action, starting 15 consecutive games Dec. 28-Feb. 17 ... averaged 3.4 points and 2.2 rebounds per game in 12.8 minutes per game of play ... finished second on the team with 17 blocked shots on the year ... scored first career points in nine-point effort in win over Ball State Nov. 27 ... posted strong game to open Horizon League play at UIC Dec. 30, finishing with 11 points on 5-of-8 shooting and six rebounds - both of which were season highs ... would go on to grab six rebounds in a game four more times over the last two-plus months of the season ... hit all three of his field goal attempts to finish with eight points in Jan. 8 win over Detroit Mercy ... tallied nine points in win at Cleveland State Jan. 14 ... blocked season-high three shots in victory over UIC Jan. 22 ... went 5-of-7 from the floor for 10 points and recorded a season-best five assists in Feb. 9 win against Cleveland State ... went 4-for-5 from the field to finish with eight points at Detroit Mercy Feb. 19.

2015-16: Sat out season due to injury ... awarded medical redshirt and maintained four seasons of eligibility.

Prep: Named an Indiana All-Star following his senior year at Zionsville H.S. ... had eight points, five rebounds and three blocks in Indiana's win over Kentucky to clinch two-game series sweep ... averaged 14.9 points, 5.8 rebounds and 2.6 blocks per game as a senior, helping lead Zionsville to 19 wins ... scored 10.6 points per game as a junior ... a two-time All-Conference honoree ... played AAU for Spiece Indy Heat.

Personal: Son of Rik and Candice Smits ... father played 12 seasons in the NBA for the Indiana Pacers and was an NBA All-Star in 1998

	CAREER HIGHS
Points	14, North Park (11/10/17)
Rebounds	8, Trinity Christian (11/13/17)
Assists	5, Cleveland St. (2/9/17)
Steals	1, eight times (M.R. 1/6/18)
Blocks	3, UIC (1/22/17)
FG Made	6, SE Louisiana (11/19/17)
3PT Made	
FT Made	6, at Ball St. (12/9/17)

... major is communication, with a minor in business administration.

2017-18	S SEASON HIGHS
Points	14, North Park (11/10/17)
Rebounds	8, Trinity Christian (11/13/17)
Assists	4, at Santa Clara (12/18/17)
Steals	1, four times (M.R. 1/6/18)
Blocks	2, twice (M.R. 1/6/18)
FG Made	6, SE Louisiana (11/19/17)
3PT Made	
FT Made	6, at Ball St. (12/9/17)



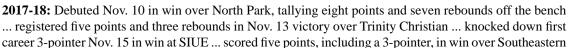


Contact: AARON LEAVITT Aaron.Leavitt@valpo.edu **Office:** 219.464.6953 **Cell:** 219.476.6680 www.valpoathletics.com

Valpo Sports Media Relations Athletics-Recreation Center 1009 Union Street Valparaiso IN 46383

#23 Mileek McMillan

Forward * 6'8" * 220 lbs. * Freshman Merrillville, Ind. Merrillville H.S.





Louisiana Nov. 19 ... scored seven second-half points in Crusader win over Samford Nov. 21 ... tallied six points in 15 minutes off the bench Dec. 20 at UC Riverside ... made first career start Dec. 31 against Missouri State, finishing with six points and three rebounds ... grabbed four rebounds at Bradley Jan. 3.

Prep: Played AAU for Indiana Elite ... key contributor to Merrillville's success as a junior, averaging nearly seven rebounds per game for the Pirates as they finished the year with a 22-2 record ... stood out at the Indiana Top 80 camp last October, being named the camp's Mr. Defender.

Personal: Son of Greg Lewis and Latina Cross ... major is sports management.

2017-18 SEASON HIGHS

Points 8, North Park (11/10/17) Rebounds 7, North Park (11/10/17) **Assists** 2, Trinity Christian (11/13/17) 1, twice (M.R. 12/20/17) Steals **Blocks** 1, four times (M.R. 11/21/17) FG Made 3, Samford (11/21/17) **3PT Made** 1, six times (M.R. 12/31/17) FT Made 4, North Park (11/10/17)

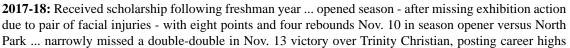




Contact: AARON LEAVITT Aaron.Leavitt@valpo.edu Office: 219.464.6953 Cell: 219.476.6680 www.valpoathletics.com Valpo Sports Media Relations Athletics-Recreation Center 1009 Union Street Valparaiso IN 46383

#33 John Kiser

Guard/Forward * 6'5" * 205 lbs. * Sophomore Noblesville, Ind. Noblesville H.S.





with nine points and nine rebounds ... totaled seven points and handed out two assists Nov. 15 in win at SIUE ... knocked down pair of 3-pointers and finished with six points, three rebounds and two assists in Nov. 19 victory against Southeastern Louisiana ... tallied five points, six rebounds and a career-best three assists in Nov. 21 win over Samford ... finished with three points and four rebounds in 19 minutes of action in Nov. 25 win over UNCW ... tied for team-high honors with six rebounds while making his first start of the year Dec. 14 at Northwestern ... posted six points and six rebounds in start in victory at Santa Clara Dec. 18 ... has missed last three games due to lower-body injury.

2016-17: Walk-on saw action in 25 games in his first season with the Crusaders, earning a start Mar. 4 against Milwaukee at the Horizon League Championship ... played an average of 9.8 minutes/game, a mark which increased to 15.4 minutes/game over the season's final 10 games ... finished freshman year with 45 points scored and 53 rebounds, shooting 56.3% from the field ... debuted for Valpo with an assist Nov. 12 in win over Trinity Christian ... not only scored first career basket, but went 4-for-4 from the floor for eight points in Dec. 28 victory over Chicago State ... would match season high with eight points in the Horizon League Championship against Milwaukee Mar. 4 - leading the Crusaders in scoring - and in NIT action at Illinois on Mar. 14, where he went 4-for-6 from the field ... scored four points and grabbed five rebounds in Jan. 12 win at Youngstown State ... pulled down five boards and recorded a pair of steals at Green Bay Feb. 4 ... registered six rebounds in season-high 26 minutes of play in regular season finale at Northern Kentucky Feb. 26 ... totaled a season-best seven rebounds to go with his team-high eight points in league tournament play versus Milwaukee.

Prep: Averaged 21.2 points per game as a senior for the Millers, helping lead the team to a 14-9 record ... also averaged 6.9 rebounds and 3.3 assists per game ... played in the Hoosier Reunion Classic All-Star Game ... named an Indiana Junior All-Star following his junior season.

Personal: Son of Brian and Christina Kiser ... major is mechanical engineering.

	CAREER HIGHS
Points	9, Trinity Christian (11/13/17)
Rebounds	9, Trinity Christian (11/13/17)
Assists	3, Samford (11/21/17)
Steals	2, twice (M.R. 11/13/17)
Blocks	1, eight times (M.R. 12/18/17)
FG Made	4, twice (M.R. 3/14/17)
3PT Made	2, SE Louisiana (11/19/17)
FT Made	4, twice (M.R. 11/13/17)

2017-18	SEASON HIGHS
Points	9, Trinity Christian (11/13/17)
Rebounds	9, Trinity Christian (11/13/17)
Assists	3, Samford (11/21/17)
Steals	2, Trinity Christian (11/13/17)
Blocks	1, twice (M.R. 12/18/17)
FG Made	2, five times (M.R. 12/18/17)
3PT Made	2, SE Louisiana (11/19/17)
FT Made	4, twice (M.R. 11/13/17)



2017-18 Crusader

Men's Basketball Game Notes

Contact: AARON LEAVITT Aaron.Leavitt@valpo.edu

Office: 219.464.6953 Cell: 219.476.6680 www.valpoathletics.com Valpo Sports Media Relations Athletics-Recreation Center 1009 Union Street Valparaiso IN 46383

Exhibition Game #1 Thursday, Nov. 2, 2017 Valpo 117, Robert Morris [III.] 69

			Total	3-Ptr		Re	boun	ds							
**	Player		FG-FGA	FG-FGA	FT-FTA	Off	Def	Tot	PF	TP	A	TO	Blk	Stl	Min
01	Frazier, Chelby	s	3-12	2-6	2-2	- 1	0	1	4	10	4	3	0	1	24
05	Tate, Jarvae	8	3-6	0-1	2-4	0	2	2	- 4	8	2	1	0	1	17
10	Cadzow, Luke	8	4-9	3-8	0.0	2	0	2	- 4	11	2	2	0	- 0	25
12	Katumbusi, Rahaman	П	5-12	2-4	0.0	2	2	4	3	12	2	4	0	1	21
15	Williams, Caleb	8	0-3	0-2	1-2	- 0	1	1	- 4	- 1	0	1	1	- 0	15
20	Hardville, Drew		0-0	0.0	0.0	0	0	0	1	0	0	0	0	- 0	3
22	Biggins, Jacqui		2-5	1-4	0.0	1	2	3	1	5	0	2	0	- 0	19
23	Murphy, Marquel	£	5-14	1-5	1-3	- 1	4	5	3	12	- 1	5	1	1	27
24	Holiday, Aaron		0-1	0.0	1-2	1	1	2	2	- 1	- 1	2	0	1	15
33	McCraney, Dorian		1-4	1-3	0.0	0	0	0	1	3	0	0	0	1	7
34	Leddy, Matthew		2-5	2-5	0.0	0	5	5	- 4	6	0	3	1	0	12
42	Longfield, Kyle		0-4	0.2	0.0	1	2	3	1	0	3	0	0	1	15
	Team					- 4	1	5							
	Totals	T	25-75	12-40	7-13	13	20	33	32	69	15	23	3	- 7	200
	FG % be Half: 13-33 39.4%	200	half: 12-	42 28.69	i Gar		5-75	33	.3%						Desdoll
			half: 6-2				2-40		.0%					1	Rebounds
			half: 3-				7-13		.8%						1
¥7.															

Valparaiso 117	
----------------	--

			Total	3-Ptr		Re	boun	ds							
**	Player		FG-FGA	FG-FGA	FT-FTA	Off	Def	Tot	PF	TP	A	TO	Blk	Stl	Min
00	Hazen, Parker	f	0-4	0-1	3-4	- 4	6	10	1	3	2	- 4	0	1	23
01	Bradford, Micah		7-14	2-4	1-2	- 0	5	5	2	17	2	2	1	2	21
02	Walker, Tevonn	g	4-7	3-4	5-6	- 0	7	7	1	16	- 3	2	0	- 4	17
03	Joseph, Max		2-5	0.0	7-7	1	3	- 4	1	11	6	1	0	1	22
04	Evelyn, Bakari	8	3-5	0-2	1-1	- 0	- 4	- 4	0	- 7	5	4	0	0	20
05	Golder, Markus		8-11	1-1	0-1	- 0	4	- 4	4	17	2	2	0	2	20
10	Burton, Joe	f	3-3	2-2	3-3	1	1	2	0	11	- 1	2	0	0	16
12	Linssen, Marten		1-3	0.0	3-4	2	3	5	3	5	- 1	2	1	0	18
14	Sorolla, Jaume	c	5-7	0.0	1-2	3	2	5	1	11	- 0	1	0	0	16
21	Smits, Derrik		3-5	0.0	1-4	2	2	- 4	0	7	- 0	1	2	0	10
23	McMillan, Mileek		4-5	1-2	3-4	2	2	- 4	3	12	- 1	1	0	0	17
	Team					2	3	5							
	Totals		40-69	9-16	28-38	17	42	59	16	117	23	22	4	10	200
3FG % 1st Half: 5-9 55.6% 2nd half: 4-7 57.1% Game: 9-16 56.3% Reboun												Deadhall Rebounds			

Score by periods	1st	2nd	Total
Robert Morris	36	33	69
Valmanian	54	63	117

Points	In Paint	Off T/O	Chance	Break	Bench
RMU	18	12	10	11	27
VALPO	54	28	15	34	69

Game #2 Monday, Nov. 13, 2017 Valpo 83, Trinity Christian 46

Official Basketball Box Score -- Game Totals -- Final Statistics Trinity Christian vs Valparaiso 11-13-17 7:00 p.m. at Valparaiso, Ind. (ARC)

Trinity Christian 46

**	Player		FG-FGA	FG-FGA	FT-FTA	Off	Def	Tot	PF	TP	A	ТО	Blk	Stl	Min
03	Balciunas, Juozas	ſ	3-12	2-6	1-2	0	1	1	2	9	3	4	0	1	31
32	Brinks, Ben	f	0-3	0-0	1-2	1	2	3	5	- 1	0	1	1	1	30
50	Garrett, Nari	с	4-9	0-0	0-0	3	1	4	4	8	0	7	0	1	27
15	Hurt, Nate	g	1-3	1-3	1-2	0	1	1	1	4	-1	4	0	0	24
22	Jonkman, Caleb	g	4-13	3-11	2-2	1	1	2	0	13	3	2	0	1	31
10	Lacey, Terrance		1-3	0-1	0-0	- 0	1	1	1	2	- 1	4	0	0	18
24	Clark, Jalyn		1-2	1-1	2-2	0	0	0	5	5	0	1	0	0	12
34	Dolishniy, Oleksandr		1-2	1-2	0-0	- 0	1	1	2	3	- 1	1	0	0	10
40	Jonkman, Jared		0-1	0-0	1-2	- 0	3	3	3	- 1	0	1	0	0	17
	Team					3	4	7							
	Totals		15-48	8-24	8-12	- 8	15	23	23	46	9	25	1	4	200
	FG % 1st Half: 8-27 29.6%		d half: 7-2				5-48		3%						Deadball
	SFG % 1st Half: 4-14 28.6%		d half: 4-1				8-24		3%						Rebounds 0
	FT % 1st Half: 1-1 100.0%	20	d half: 7-1	11 63.69	6 Ga	mc:	8-12	66	.7%						0

Valparaiso 83 • 2-0

			Lotal	5-Ptr		Ke	bouni	ds							
200	Player		FG-FGA	FG-FGA	FT-FTA	Off	Def	Tot	PF	TP	A	TO	Blk	Stl	Min
00	Hazen, Parker	ſ	2-2	0-0	4-6	0	1	1	1	8	0	0	0	0	18
21	Smits, Derrik	c	5-5	0-0	0-0	5	3	8	1	10	0	2	1	0	19
02	Walker, Tevonn	8	7-15	2-5	2-2	2	1	3	1	18	- 1	1	0	4	24
03	Joseph, Max	8	1-5	0-3	2-4	2	3	5	2	4	- 1	2	0	1	22
04	Evelyn, Bakari	8	2-3	2-3	0-0	1	2	3	1	6	4	3	0	1	26
01	Bradford, Micah		1-6	1-4	2-4	- 0	0	0	3	5	- 1	1	0	2	18
05	Golder, Markus		6-9	1-2	4-4	2	2	4	2	17	3	1	3	2	23
12	Linssen, Marten		0-1	0-0	1-2	2	4	6	1	- 1	2	1	1	3	21
23	McMillan, Mileek		1-6	0-1	3-3	- 0	3	3	3	5	2	3	1	1	14
33	Kiser, John		2-3	1-2	4-5	2	7	9	2	9	0	1	0	2	15
	Team					0	3	3				1			
_	Totals		27-55	7-20	22-30	16	29	45	17	83	14	16	6	16	200
	FG % 1st Half: 13-23 56.5%		nd half: 14-				7-55		.1%						Deadhal
	3FG % 1st Half: 2-7 28.6%	24	nd half: 5-1	13 38.5%	6 Ga	mc:	7-20	35	.0%					1	lebound
	FT % 1st Half: 12-16 75.0%	24	nd half: 10-	14 71.43	6 Ga	me: 2	2-30	73	3%						6

Score by periods	1st	2nd	Total
Trinity Christian	21	25	46
Valnaraiso	40	43	83



Exhibition Game #2 Saturday, Nov. 4, 2017 Valpo 77, Chicago State 42

Official Basketball Box Score — Game Totals — Final Statistics Valparaiso vs Chicago State 11/4/17 3 p.m. at Jones Convocation Center - Chicago, IL

Val	paraiso //															
				Total	3-Ptr		Ro	boun	ds							
66	Player		- la	FG-FGA	FG-FGA	FT-FTA	Off	Def	Tot	PF	TP	A	TO	Blk	Stl	Min
00	Hazen, Parker			2-5	1-1	2-2	1	- 4	5	1	7	0	2	- 0	2	18
(2	Walker, Tevonn		٠.	6-16	2-5	1-1	- 4	6	10	1	15	3	4	0	- 0	30
04	Evelyn, Bakari		-	4-9	0-2	4-5	- 0	4	- 4	1	12	5	- 4	- 1	1	33
10	Burton, Joe		٠.	4-8	1-4	1-2	3	- 1	- 4	1	10	0	2	0	- 1	30
14	Sorolla, Jaume		-	3-3	0.0	0.0	3	3	- 6	2	6	1	0	- 1	- 0	11
63	Joseph, Max		П	0-3	0-1	0-2	2	3	5	1	0	4	5	0	- 0	21
(6	Golder, Markus			3-4	1-1	1-3	- 1	2	3	2	8	0	- 1	- 1	1	13
12	Linssen, Marten		ш	1-1	0.0	2-2	- 1	1	2	1	4	0	0	1	- 0	- 4
21	Smits, Derrik			3-5	0.0	1-5	- 1	4	5	2	7	0	- 1	- 1	- 0	24
23	McMillan, Mileek		ш	3-4	0.0	2-3	3	3	6	2	8	0	0	0	- 0	16
	Team						- 1	3	- 4							
	Totals		Т	29-58	5-14	14-25	20	34	54	14	77	13	19	5	5	200
	FG % 1st Half: 15-29			half: 14-				9-58		60%						Deadbal
	FG % 1st Half: 1-5			half: 4-				5-14		756						Rebound
	FT % 1st Half: 8-17	47.1%	2nd	half: 6-	8 75.05	6 Gar	mc:	14-25	56	.0%						4

Chi	cago State 42												
		Total	3-Ptr			boun							
σσ	Player	FG-FGA	FG-FGA	FT-FTA	Off	Def	Tot	PF	TP	A	TO	Blk	
00	Burns, Glen *	1-4	0-1	2-2	1	3	- 4	2	4	1	2	- 0	
(2	Pruitt, Jelani .	1-6	0-1	0-0	1	0	1	1	2	0	2	0	
63	Simmons, Deionte .	1-3	0-0	4-5	- 0	5	5	1	6	0	- 0	0	
10	Harris, Anthony .	1-6	1-5	0-0	- 0	0	- 0	3	3	0	2	0	
14	Sims, Jr., Fred .	3-15	1-7	4-4	- 0	- 0	- 0	3	11	3	- 0	0	
(6	Dubovitskiy, Alex	0.0	0-0	0-0	- 0	0	0	0	0	0	0	0	
15	Henton, Simeon	0.0	0-0	0-0	- 0	- 0	- 0	0	- 0	- 1	- 0	- 0	
21	Bowles, Cameron	0-6	0-1	0-0	2	1	3	2	0	0	0	1	

Score by periods	1st	2nd	Total
Valparaiso	39	38	77
Chicago State	27	15	42

Game #3 Wednesday, Nov. 15, 2017 Valpo 94, SIUE 69

Official Basketball Box Score – Game Totals – Final Statistics Valparaiso vs SIUE 11/15/177 pm at Edwardsville, Ill./Vadalabene Center

			1 Ocar	3-14		PCC	DOGES	us.							
пπ	Player		FG-FGA	FG-FGA	FT-FTA	Off	Def	Tot	PF	TP	A	TO	Blk	Stl	Min
00	Hazen, Parker		0.0	0-0	0-0	- 0	- 1	1	1	0	- 0	2	0	- 0	12
(2	Walker, Tevonn		6-11	3-4	7-10	- 0	4	4	1	22	3	0	0	4	26
04	Evelyn, Bakari		6-10	1-2	1-2	- 0	3	3	3	14	7	2	0	2	22
10	Burton, Joe		2-4	1-3	2-2	0	3	3	1	7	0	1	0	0	21
14	Sorolla, Jaume	٠	4-6	0-0	0-0	- 0	- 1	1	-0	8	0	- 1	- 0	1	15
01	Bradford, Micah		2-3	1-1	3-5	- 0	0	0	3	8	2	1	0	- 0	13
03	Joseph, Max		2-4	0-0	1-2	2	4	6	2	5	1	2	0	2	19
(6	Golder, Markus		3-6	1-2	3-4	- 0	5	5	2	10	2	1	1	0	18
12	Linssen, Marten		0-3	0-0	3-4	2	- 1	3	2	3	0	- 0	0	- 0	5
21	Smits, Derrik		1-2	0-0	5-6	- 0	4	4	2	7	2	3	0	0	20
23	McMillan, Mileek		1-3	1-2	0-0	- 0	0	0	5	3	1	- 0	1	- 0	11
33	Kiser, John		2-3	1-2	2-2	- 0	1	1	2	7	2	0	0	- 1	18
	Team					2	3	5							
	Totals		29-55	9-16	27-37	6	30	36	24	94	20	13	2	10	200
FG % 1st Half: 14-28 50.0% 2nd half: 15-27 55.0% Game: 29-55 52.7% Doesfield 3FG % 1st Half: 4-9 44.4% 2nd half: 5-7 71.4% Game: 9-16 56.3% Rebounds															

SIUE 69 • 0-2

mm	Player		PG-PGA	PG-PGA	PI-PIA	Off	Det	100	PF	112	- //	10	DIE	Sti	Min
03	KINCHEN, Daniel	*	5-13	2-7	9-10	- 1	2	3	3	21	3	3	1	- 0	32
13	ELLIS, Christian		0.0	0-0	0-0	- 0	0	0	- 4	0	1	1	0	- 1	7
15	MCFARLAND, David	*	1-8	0-3	4-4	- 1	3	- 4	5	6	- 4	5	0	- 0	29
34	TORRES, Julian	*	0-5	0-3	0-0	- 1	3	- 4	2	0	1	2	1	- 0	20
45	SIMMONS, Keenan	*	2-4	1-2	2-2	- 1	4	5	- 4	7	- 0	3	0	- 0	14
01	JACKSON, D.J.		0.0	0-0	0-0	- 0	0	0	0	0	- 0	1	0	- 0	6
(6	STEWART, Kevion		0-2	0-0	0-0	- 0	- 1	- 1	1	0	- 0	2	0	1	12
22	BENTON, Justin		4-10	0-1	0-2	- 1	3	- 4	-4	8	5	2	0	- 0	31
24	HENRY, Jalen		8-13	0-2	5-7	- 1	8	9	2	21	- 0	2	2	- 0	24
25	MCCOY, Jaylen		0.0	0-0	0-0	- 0	0	0	0	0	- 0	0	0	- 0	2
32	JACKSON, Brandon		2-5	0-0	2-4	- 4	- 1	5	- 4	6	- 0	0	0	- 0	23
	Team					3	2	5							
	Totals		22-60	3-18	22-29	13	27	40	29	69	14	21	4	2	200
	FG % 1st Half: 11-32 34.4% FG % 1st Half: 2-9 22.2%		nd half: 11- nd half: 1-				22-60 3-18		.7% .7%						Deadball Rebounds

Total 3-Ptr Rebounds

Valpo 88, North Park 46

Game #1

Friday, Nov. 10, 2017

			Total	3-Ptr		Re	boun	ds							
**	Player		FG-FGA	FG-FGA	FT-FTA	Off	Def	Tot	PF	TP	A	TO	Blk	Stl	Min
00	Szuba, Matt	f	1-1	0.0	0-0	0	1	- 1	-4	2	0	1	0	0	6
25	Olsen, Scott	f	0-2	0-2	0-0	0	1	- 1	- 1	- 0	2	0	0	0	14
30	Woods, Dyron	c	1-3	0-1	0-0	- 0	1	- 1	- 4	2	0	2	0	- 0	6
04	Lake, Colin	8	2-10	1-7	0-0	1	2	3	2	5	1	1	θ	0	25
23	Kirby, Billy	8	2-4	1-2	0-0	- 0	4	4	- 1	5	2	4	0	- 1	25
00	Marek, Toby		0-7	0-4	0-0	2	0	2	3	- 0	2	2	0	0	18
03	Mackie, Mirsad		0.0	0.0	0-0	0	1	- 1	- 1	0	1	0	0	0	9
05	Reed, Aaron		1-5	0-3	1-2	0	5	5	2	3	0	1	0	0	18
11	Gardner, Antonio		2-5	0-3	2-2	1	1	2	- 1	6	0	1	0	0	11
13	Hines, Jason		4-6	3-5	2-2	0	1	1	1	13	2	1	0	0	16
15	Mohr, Matt		0.4	0-1	0-0	- 1	2	3	- 4	- 0	1	0	0	- 0	18
21	Tangen, Vegard		1-7	0-3	0-0	- 1	1	2	2	2	0	0	0	0	16
24	Jones, Raysean		0-1	0.0	1-2	0	1	- 1	3	1	0	1	0	0	6
32	Davis, Khalen		2-6	1-3	2-2	0	0	0	5	7	0	3	0	0	12
	Team					2	4	6							
	Totals		16-61	6-34	8-10	- 8	25	33	34	46	11	17	- 0	- 1	200
	FG % 1st Half: 7-25 IFG % 1st Half: 3-17	17.6% 2r	nd half: 9-3 nd half: 3-	17.65	i Ga	me:	6-61 6-34	17	.6%						Deadbal Rebound

			Total	3-Ptr		Re	boun	ds							
**	Player		FG-FGA	FG-FGA	FT-FTA	Off	Def	Tot	PF	TP	A	TO	Blk	Stl	Min
00	Hazen, Parker	f	0.0	0.0	2-4	0	2	2	2	2	1	1	0	0	15
21	Smits, Derrik	c	5-9	0-0	4-8	2	3	5	2	14	0	3	0	0	22
02	Walker, Tevonn	g	2-8	1-4	2-3	- 1	3	- 4	2	7	3	1	0	1	26
03	Joseph, Max	g	3-4	0-0	4-5	0	1	- 1	0	10	2	1	0	1	20
04	Evelyn, Bakari	g	2-7	0-3	0-0	- 0	7	- 7	0	4	1	0	0	- 1	21
00	Bradford, Micah		8-12	2-6	2-4	0	1	- 1	1	20	2	1	0	1	16
05	Golder, Markus		3-6	2-2	4-6	1	9	10	- 1	12	0	1	0	2	28
12	Linssen, Marten		0-2	0.0	3-4	2	3	5	5	3	0	1	1	0	12
23	McMillan, Mileek		2-5	0.0	4-6	3	- 4	- 7	- 4	8	1	2	1	- 0	17
33	Kiser, John		2-3	0-0	4-6	3	1	- 4	- 1	8	2	0	1	1	23
	Team					- 1	3	- 4							
	Totals		27-56	5-15	29-46	13	37	50	18	88	12	11	3	- 7	200
	FG % 1st Half: 12-28 42.5		nd half: 15-				7-56		2%						Deadbal
	FG % 1st Half: 3-7 42.5		nd half: 2-				5-15		3%						Rebound

Score by periods	1st	2nd	Total
North Park	17	29	46
Valeuraiso	40	48	88

Game #4 Sunday, Nov. 19, 2017 Valpo 83, SE Louisiana 50

Official Basketball Box Score — Game Totals — Final Statistics SE Louisiana vs Valparaiso 11-19-17 3:00 pm at Valparaiso, Ind. (ARC)

		Total	3-Ptr		Re	boun	ds							
212	Player	FG-FGA	FG-FGA	FT-FTA	Off	Def	Tot	PF	TP	A	TO	Blk	Stl	Min
13	Greenwood, Moses	5-13	0-2	1-3	4	3	7	3	- 11	0	3	0	0	29
23	Currington, James	3-8	0-1	1-4	- 1	3	4	-1	7	0	1	0	2	22
00	Veal, Marlain	2-6	0-0	4-5	2	0	2	-0	8	2	4	0	2	31
05	Singleton, Jabbar	2-7	0-4	2-2	- 1	0	- 1	2	6	1	4	0	0	33
24	Charleston, Keith	1-2	0-1	2-2	2	0	2	-1	- 4	- 4	3	0	0	27
00	Thomas, Quinton	0-1	0-1	0-0	- 0	2	2	1	0	0	0	0	0	6
04	West, D'Angelo	0-1	0-1	0-0	- 0	0	- 0	-0	0	0	0	0	- 0	4
10	Polanco, Eddy	3-8	1-4	3-5	2	3	5	2	10	0	1	0	1	21
20	Gonzalez, Brandon	1-1	0-0	0-0	1	1	2	-1	2	0	1	0	0	6
21	Capps, Jordan	0-5	0-1	2-2	- 1	3	4	2	2	0	3	0	0	21
	Team				1	2	3				1			
	Totals	17-52	1-15	15-23	15	17	32	13	50	7	21	0	5	200
	3FG % 1st Half: 0-5 0.0%	2nd half: 9- 2nd half: 1- 2nd half: 9-	10 10.05	6 Ga	me:	7-52 1-15 5-23	6	.7% .7% .2%						Deadball Rebounds 4

иu	Player		FG-FGA	FG-FGA	FT-FTA	Off	Def	Tot	PF	TP	A	TO	Blk	Stl	Min
00	Hazen, Parker	f	0-1	0-1	0-0	- 0	3	3	- 1	0	1	1	- 0	0	13
10	Burton, Joe	f	8-11	2-5	0-0	- 1	3	4	- 1	18	3	1	0	0	24
14	Sorolla, Jaume	с	1-3	0-0	0-0	1	1	2	4	2	0	2	1	0	14
02	Walker, Tevonn	g	3.9	1-5	0-0	- 0	2	2	0	7	1	3	0	2	23
64	Evelyn, Bakari	g	4-8	2-5	4-4	- 0	2	2	2	14	- 4	2	1	2	25
00	Bradford, Micah		2-5	2-5	2-2	- 0	2	2	4	8	1	1	0	1	13
03	Joseph, Max		1-5	0-2	0-0	1	3	4	- 1	2	2	1	0	- 1	20
05	Golder, Markus		3-5	0-2	2-2	- 0	1	- 1	- 1	8	1	1	0	0	16
12	Linssen, Marten		0.0	0-0	1-2	- 0	0	0	2	1	1	1	0	- 1	4
21	Smits, Derrik		6-6	0-0	0-0	3	3	6	3	12	3	2	0	1	22
23	McMillan, Mileek		2-3	1-1	0-0	- 0	0	0	- 1	5	0	0	0	0	5
33	Kiser, John		2-2	2-2	0-0	- 1	2	3	0	6	2	0	0	1	21
	Team					2	2	4							
	Totals		32-58	10-28	9-10	9	24	33	20	83	19	15	2	9	200
	FG % 1st Half: 14-30 46.7% 3FG % 1st Half: 4-14 28.6% FT % 1st Half: 0-0 0.0%	21	nd half: 18- nd half: 6- nd half: 9-	14 42.99	i Ga	me: 1	12-58 10-28 9-10	35	2% .7% .0%						Deadbal Rebound

Score by periods	1st	2nd	Total
SE Louisiana	22	28	50
Valgaraiso	32	51	83





Men's Basketball Game Notes

Contact: AARON LEAVITT Aaron.Leavitt@valpo.edu

Office: 219.464.6953 Cell: 219.476.6680 www.valpoathletics.com Valpo Sports Media Relations Athletics-Recreation Center 1009 Union Street Valparaiso IN 46383

Game #5 Tuesday, Nov. 21, 2017 Valpo 88, Samford 67

Official Basketball Box Score — Game Totals — Final Statistics Samford vs Valparaiso 11-21-17 7:00 p.m. at Valparaiso, Ind. (ARC)

Samford 67 • 1-4

		Total	3-Ptr		Re	boun	ds							
NN.	Player	FG-FGA	FG-FGA	FT-FTA	Off	Def	Tot	PF	TP	A	TO	Blk	Stl	Min
13	Eric Adams	3-6	0-0	1-1	3	1	4	4	7	- 0	3	0	0	21
20	Alex Thompson	3-8	2-6	2-2	- 0	1	1	3	10	2	0	0	0	25
00	Christen Cunningham	2-4	0-1	1-2	- 0	0	0	1	5	- 1	2	0	0	27
02	Justin Coleman	7-13	4-7	0-0	1	0	- 1	0	18	2	0	0	2	37
22	D. Denzel-Dyson	3-13	0-5	3-6	2	3	5	1	9	- 0	1	0	3	33
03	Josh Sharkey	1-4	0-0	2-2	- 0	0	0	1	4	4	0	0	0	15
04	Triston Chambers	1-3	1-3	0-0	- 0	1	1	4	3	- 1	1	0	0	15
15	Stefan Lakic	5-8	1-3	0-0	1	1	2	2	11	0	1	0	0	27
	Team				1	3	4							
	Totals	25-59	8-25	9-13	- 8	10	18	16	67	10	8	- 0	5	200

FG % 1st Half: 13-28 46.4% 2nd half: 12-31 38.7% Game: 25-59 42.4% 3FG % 1st Half: 5-13 38.5% 2nd half: 3-12 25.0% Game: 8-25 32.0% LT % 14-16 5-2 21.4% 2nd half: 4-6 46.2% Game: 8-13 40.2%

Valparaiso 88 • 5-0	

			Total	3-Ptr		Re	boun	ds							
22	Player		FG-FGA	FG-FGA	FT-FTA	Off	Def	Tot	PF	TP	A	TO	Blk	Stl	Min
00	Hazen, Parker	£	1-2	0-0	0-0	0	0	0	2	2	1	2	0	0	10
10	Burton, Joe	£	7-8	2-3	0-0	3	2	5	0	16	- 1	1	1	0	26
14	Sorolla, Jaume	с	1-2	0-0	0-0	2	1	3	1	2	- 1	1	1	0	12
02	Walker, Tevonn	E	9-18	3-8	5-6	3	6	9	1	26	5	1	0	3	32
04	Evelyn, Bakari	E	0-4	0-4	1-2	- 0	1	1	1	- 1	3	3	0	0	22
01	Bradford, Micah		3-10	2-8	0-0	- 0	- 4	4	1	8	- 1	1	0	0	10
03	Joseph, Max		2-4	0-1	2-2	- 0	5	5	3	6	6	1	0	0	26
05	Golder, Markus		5-10	0-2	1-2	5	1	6	3	11	0	1	1	1	14
21	Smits, Derrik		2-2	0-0	0-0	2	- 4	6	0	4	0	2	0	0	19
23	McMillan, Mileek		3-3	1-1	0-0	0	0	0	0	7	0	0	1	0	13
33	Kiser, John		1-2	0-0	3-4	3	3	6	3	5	3	0	0	0	16
	Team					2	3	5							
	Totals	П	34-65	8-27	12-16	20	30	50	15	88	21	13	- 4	4	200
	FG % 1st Half: 17-31 54.8% FG % 1st Half: 3-11 27.3%		d half: 17- d half: 5-1				4-65 8-27		.3%						Deadhal Rebound

Score by periods	İst	2nd	Total
Samford	36	31	67
Valparaiso	39	49	88

Points	In Paint	Off T/O	2nd Chance	Fast Becak	Bench
SAM	32	17	8	4	18
VALPO	46	9	22	22	41

Game #8 Tuesday, Nov. 28, 2017 Valpo 72, Utah State 65

Official Basketball Box Score -- Game Totals -- Final Statistics Utah State vs Valparaiso 11-28-17 7:00 pm at Valparaiso, Ind. (ARC)

Utah	State	65	• 4-4

NN.	Player		FG-FGA	FG-FGA	FT-FTA	Off	Def	Tot	PF	TP	A	ТО	Blk	Stl	Min
11	DARGENTON, Alex	f	3-8	0.0	1-3	3	1	4	5	7	0	3	1	1	24
25	BROWN JR., Dwayne	f	1-4	0-1	1-2	2	3	5	3	3	1	1	0	0	17
03	MERRILL, Sam	5	6-16	3-11	4-4	1	3	4	3	19	4	0	0	1	39
24	BRITO, Diogo	8	3-6	1-3	1-2	- 0	2	2	- 4	8	2	1	0	2	22
30	PORTER, Abel	5	0-1	0-1	2-2	- 0	0	0	0	2	2	0	0	0	14
00	ISBY, DeAngelo		2-16	1-10	2-2	- 4	3	7	3	7	0	3	0	1	28
02	STALL, Klay		1-2	0.0	4-8	2	- 4	6	2	6	0	2	1	0	11
04	AINGE, Crew		0-1	0-1	0-1	- 0	1	1	3	0	- 1	1	0	3	17
10	TAYLOR, Quinn		1-3	1-1	0-0	0	0	0	2	3	1	1	1	0	10
23	HENSON, Daron		3-5	3-5	1-3	1	3	4	1	10	- 1	1	1	0	18
	Team					- 4	3	7							
	Totals		20-62	9-33	16-27	17	23	40	26	65	12	13	- 4	8	200
3	FG % 1st Half: 10-26 38.5% FG % 1st Half: 5-13 38.5%		d half: 10- d half: 4-	20.09	6 Ga	mc:	9-33		.3% .3%						Deadhal Rebound

Valparaiso 72 • 8-0

	•		Total	3-Ptr		Re	bouni	ds							
MA	Player		FG-FGA	FG-FGA	FT-FTA	Off	Def	Tot	PF	TP	A	TO	Blk	Stl	Min
00	Hazen, Parker	f	0-4	0-1	0-0	3	1	4	2	- 0	- 1	1	- 0	0	15
10	Burton, Joe	f	1-4	0-2	0-0	- 0	2	2	1	2	1	2	0	0	19
14	Sorolla, Jaume	c	5-6	0.0	6-7	- 4	4	- 8	2	16	0	0	2	1	25
02	Walker, Tevonn	5	10-17	2-5	3-3	2	7	9	1	25	0	0	0	2	30
04	Evelyn, Bakari	5	3-8	0-1	4-6	- 0	2	2	3	10	4	- 4	0	1	26
01	Bradford, Micah		0-1	0-0	1-2	- 0	0	0	2	- 1	1	2	0	0	6
03	Joseph, Max		2-6	0-1	2-3	- 0	6	6	2	6	- 1	1	0	1	22
05	Golder, Markus		2-8	0-3	1-2	- 1	0	1	- 4	5	2	0	0	0	16
12	Linssen, Marten		1-1	0-0	1-2	1	1	2	0	3	0	- 0	0	1	4
21	Smits, Derrik		1-3	0-0	0-0	- 0	2	2	2	2	0	0	0	1	12
23	McMillan, Mileek		0-0	0-0	0-0	- 0	2	2	2	- 0	0	1	0	0	7
33	Kiser, John		1-3	0-0	0-0	3	1	4	1	2	0	3	0	1	18
	Team					2	5	7							
	Totals		26-61	2-13	18-25	16	33	49	22	72	10	14	2	8	200
	FG % 1st Half: 12-32 37.5% 3FG % 1st Half: 1-8 12.5%		d half: 14- d half: 1-				%-61 2-13		.6% .4%						Deadball Rebound
	FT % 1st Half: 9-12 75.0%		d half: 9-1				8-25		.0%						3

Score by periods	İst	2nd	Total
Utah State	31	34	65
Valparaiso	34	38	72

Game #6 Friday, Nov. 24, 2017 Valpo 77, Kent State 67

Kent State vs Valparaiso 11/24/17 7:30 p.m. at Savannah, Ga. - Savannah Civic Center

Kent State 67 • 3-2

		Total	3-Ptr		Re	boun	ds							
66	Player	FG-FGA	FG-FGA	FT-FTA	Off	Def	Tot	PF	TP	A	TO	Blk	Stl	Min
((2	DULING, BJ f	2-6	1-2	2-2	1	- 0	1	- 4	7	1	2	- 0	0	13
13	PETERSON, Mitch 6	3-5	3-4	1-2	2	6	8	1	10	0	2	0	0	33
01	DE LA ROSA, Adonis c	3-3	0-0	4-4	2	5	7	- 4	10	- 0	6	0	2	22
00	AVERY, Jalen g	2-5	1-3	1-2	- 0	0	0	- 0	6	2	1	0	0	27
23	WALKER, Jaylin g	5-17	2-10	3-3	- 0	2	2	1	15	3	3	0	1	37
03	FREDERICK, Akiean	3-6	0-1	3-5	2	1	3	2	9	1	0	0	0	20
04	JOHNSON, Taishaun	0-2	0-1	0-2	0	- 1	1	1	0	- 0	0	0	0	9
(6	PIPPEN, Danny	2-5	1-3	2-2	1	4	5	- 4	7	1	4	1	0	23
32	RIDENOUR, Desmond	0-1	0-0	0-0	1	0	1	0	0	1	0	0	0	2
55	ZABO, Kevin	1-4	1-2	0-0	- 0	0	- 0	3	3	2	1	0	0	14
	Team				- 1	0	1				- 1			
_	Totals	21-54	9-26	16-22	10	19	29	20	67	11	20	1	3	200
		nd half: 12				21-54		9%						Deadball
		nd half: 5-				9-26		.6%						Rebound
	FT % 1st Half: 5-8 62.5% 2	nd half: 11-	14 78.65	6 Ga	mc 1	6-22	72	7%						3,1

		Total	3-Ptr		Re	boung	ds							
$\sigma\sigma$	Player	FG-FGA	FG-FGA	FT-FTA	Off	Def	Tot	PF	TP	A	TO	Blk	Stl	Min
00	Hazen, Parker	2-2	0-0	0-0	2	- 0	2	1	- 4	- 0	2	- 0	- 0	10
10	Burton, Joe	1-7	1-5	2-2	- 0	5	5	2	5	0	2	2	- 0	25
14	Sorolla, Jaume	0.0	0-0	0.0	- 0	0	0	2	- 0	- 0	- 0	0	- 0	9
(2	Walker, Tevonn	5-12	0-4	7-8	- 1	3	- 4	2	17	1	3	0	- 1	28
04	Evelyn, Bakari	3-10	0-1	7-8	- 1	0	1	1	13	6	2	0	2	30
01	Bradford, Micah	0.0	0-0	0.0	- 0	0	0	1	0	1	0	0	- 0	6
63	Joseph, Max	2-4	0-1	0.0	- 1	2	3	- 0	4	2	- 1	0	- 0	22
(6	Golder, Markus	5-7	2-3	3-3	- 0	3	3	0	15	1	2	0	- 1	19
12	Linssen, Marten	5-5	0-0	2-5	- 1	6	- 7	3	12	- 0	- 0	- 1	2	21
21	Smits, Derrik	2-3	0-0	1-2	2	1	3	5	5	1	1	0	- 0	8
23	McMillan, Mileek	1-2	0-1	0-0	- 0	2	2	- 4	2	- 0	2	0	- 0	12
33	Kiser, John	0-1	0-0	0.0	- 0	0	0	- 0	0	0	0	0	- 0	10
	Team				- 0	3	- 3				- 1			
	Totals	26-53	3-15	22-28	8	25	33	21	77	12	16	3	6	200
		and half: 12 and half: 2				6-53 3-15		.1%						Deadbal Rebound
														5.4

Officials: Blake Harris, Kevin Driver, Nick Meyer Technical fouls: Kent State-TEAM. Valparaiso-Burton, Joc.

Score by periods	1st	2nd	Total		In	Off	2nd	Fast
ent State	27	40	67	Points	Paint	T/O	Chance	Break
/alparaiso	34	43	77	KENTST VALPO	25 38	10 25	9	9 8

Game #9 Thursday, Dec. 7, 2017 #21/21 Purdue 80, Valpo 50

Official Basketball Box Score — Game Totals — Final Statistics Valparaiso vs #21/21 Purdue 12/07/17 6:30 PM ET at West Lafayette, Ind. / Mackey Arena

σσ	Player		FG-FGA	FG-FGA	FT-FTA	Off	Def	Tot	PF	TP	Α	TO	Blk	Stl	Min
00	Hazen, Parker	f	0-3	0-2	0-0	- 0	3	3	2	- 0	0	2	1	- 0	15
14	Sorolla, Jaume	c	2-6	0-0	0-0	- 4	6	10	2	4	0	0	0	- 1	21
((2	Walker, Tevonn	g	4-12	1-3	1-2	- 0	2	2	1	10	0	- 1	0	2	23
04	Evelyn, Bakari	g	1-5	1-3	0-0	- 0	5	5	2	3	1	4	0	- 0	27
10	Burton, Joe	g	6-16	1-6	6-7	2	1	3	-0	19	0	2	0	- 0	31
01	Bradford, Micah		0-2	0-1	0-0	- 0	2	2	2	0	2	1	0	0	10
03	Joseph, Max		3-5	0-1	0-3	- 0	2	2	3	6	1	- 1	0	1	22
(6	Golder, Markus		0-2	0-0	0-0	- 0	0	0	2	0	0	0	0	0	12
12	Linssen, Marten		1-3	0-0	0.0	- 0	0	0	1	2	0	2	0	- 0	5
21	Smits, Derrik		2-5	0-0	0-0	2	1	3	1	- 4	0	3	2	- 0	14
23	McMillan, Mileek		1-1	0-0	0.0	- 0	2	2	5	2	0	1	0	- 0	10
33	Kiser, John		0.0	0-0	0-0	- 0	2	2	2	0	0	0	0	- 0	10
	Team					2	2	- 4				- 1			
	Totals		20-60	3-16	7-12	10	28	38	23	50	4	18	3	4	200
	FG % 1st Half: 8-26 30.8%		nd half: 12-				0-60		3%						Deadball
	FG % 1st Half: 0-7 0.0% FT % 1st Half: 0.2 0.0%		nd half: 3- nd half: 7-1				3-16 7-12		3%					3	kebounds 2,2

aα	Player		FG-FGA	FG-FGA	FT-FTA	Off	Def	Tot	PF	TP	A	TO	Blk	Stl	Min
12	Edwards, Vincent	f	6-12	1-4	2-2	1	8	9	0	15	3	2	- 0	2	28
44	Haas, Isaac	c	2-6	0-0	6-6	- 1	3	- 4	0	10	2	0	2	- 0	21
63	Edwards, Carsen	g	5-11	0-3	4-6	- 0	4	- 4	2	14	1	3	0	- 0	28
11	Thompson, P.J.	g	3-5	2-4	0.0	- 0	1	1	1	8	0	1	0	- 1	24
31	Mathias, Dakota	g	3-8	2-6	0.0	- 0	- 1	1	2	8	3	- 1	0	1	25
(6	Ewing, Eden		2-3	0-0	0-0	0	0	0	0	4	0	0	0	0	- 4
14	Cline, Ryan		2-4	2-3	0-0	- 0	4	- 4	1	6	2	1	0	- 0	18
15	Luce, Tommy		0-0	0-0	1-2	- 0	0	- 0	0	1	1	0	0	- 0	3
20	Eastern, Nojel		1-4	0-0	1-3	2	2	- 4	2	3	3	- 1	1	2	20
23	Taylor, Jacquil		1-3	0-1	1-2	- 0	2	2	0	3	0	0	2	- 1	7
24	Eifert, Grady		0-0	0-0	0.0	- 1	0	1	0	0	0	0	0	- 0	4
32	Haarms, Matt		3-6	0-0	2-3	2	4	6	1	8	1	0	2	0	18
	Team					- 1	3	- 4							
	Totals		28-62	7-21	17-24	8	32	40	9	80	16	9	7	- 7	200
	FG % 1st Half: 14-30 46.7% FG % 1st Half: 4-11 36.4%	2:	nd half: 14- nd half: 3-	10 30.05	i Ga	nc:	8-62 7-21	45. 33.	3%						Deadball Rebounds

Score by periods	1st	2nd	Total
Valparaiso	16	34	50
#21/21 Purdue	36	44	80

| In Off 2nd Fast | Points | Points | Points | T/O | Chance | Break | Bench | VALPO | 32 | 10 | 11 | 2 | 14 | PURDUE | 34 | 18 | 13 | 8 | 25 |

Game #7 Saturday, Nov. 25, 2017 **Valpo 79, UNCW 70**

Official Basketball Box Score — Game Totals — Final Statistics UNCW vs Valparaiso 11/25/177:30 p.m. at Savannah, Ga. - Savannah Civic Center

UNCW 70 • 2-3

			Total	3-Ptr		Re	bouni	ds							
##	Player		FG-FGA	FG-FGA	FT-FTA	Off	Def	Tot	PF	TP	A	ТО	Blk	Stl	Min
15	Cacok, Devontae	f	2-6	0-0	8-12	3	7	10	5	12	1	3	2	- 0	24
30	Bryan, Marcus	f	4-9	0-0	0-2	2	8	10	5	8	2	3	0	- 0	26
01	Fornes, Jaylen		2-6	1-4	4-7	1	1	2	3	9	2	0	0	- 0	27
64	Talley, Jordon		4-18	1-7	4-4	1	1	2	3	13	5	5	0	1	30
21	Taylor, Ty		4-9	2-4	3-5	3	- 0	3	2	13	1	- 1	0	1	21
03	Richmond, Jaquel		2-6	0-2	0.0	- 0	1	1	- 4	- 4	2	2	0	1	25
05	Gary, Jeffrey		0.0	0-0	0.0	- 0	2	2	- 1	0	1	0	0	- 0	11
12	Estime, Jay		4-6	1-3	2-2	- 0	3	3	3	11	0	1	0	1	23
14	Powell, Nick		0-1	0-1	0.0	- 0	0	0	- 0	0	- 0	- 1	0	- 0	8
33	Kalina, Trey		0-4	0-0	0.0	1	1	2	0	0	0	0	1	0	5
	Team					2	- 4	- 6							
	Totals		22-65	5-21	21-32	13	28	41	26	70	14	16	3	- 4	200
	FG % 1st Half: 10-28		nd half: 12-				2-65		.8%						Deadbal
	3FG % 1st Half: 3-9		nd half: 2-				5-21		.8%					-	Rebound

			Total	3-Ptr		Re	boun	ds							
44	Player		FG-FGA	FG-FGA	FT-FTA	Off	Def	Tot	PF	TP	Α	то	Blk	Stl	Mir
00	Hazen, Parker	f	0.3	0-1	0.0	1	1	2	3	0	0	1	- 0	- 0	13
00	Burton, Joe	f	0.5	0-2	1-2	1	3	- 4	- 4	1	0	2	0	1	21
4	Sorolla, Jaume	с	4-8	0-0	0.0	2	6	- 8	3	8	1	- 1	2	- 0	27
2	Walker, Tevonn		3-11	0-2	10-12	2	4	6	3	16	0	2	0	1	24
4	Evelyn, Bakari		8-11	3-4	11-12	- 0	- 8	- 8	- 1	30	1	1	0	- 0	32
10	Bradford, Micah		2-4	1-2	0.0	- 0	0	0	0	5	0	1	0	0	10
В	Joseph, Max		2-3	0-0	0-1	- 0	- 4	- 4	- 1	4	0	1	0	2	16
15	Golder, Markus		1-5	1-1	2-2	1	2	3	1	5	1	1	1	- 0	21
2	Linssen, Marten		0.0	0-0	0.2	- 0	1	1	- 1	0	0	- 0	0	- 0	- 3
H	Smits, Derrik		2-3	0-0	1-2	- 0	1	1	- 4	5	0	2	1	- 0	10
23	McMillan, Mileek		1-2	0-0	0.0	2	0	2	- 1	2	0	2	0	- 0	- 4
13	Kiser, John		0.0	0-0	3-4	- 0	4	- 4	2	3	0	1	0	- 0	15
	Team					1	2	3				1			
	Totals		23-55	5-12	28-37	10	36	46	24	79	3	16	4	- 4	200
	FG % 1st Half: 14-34 41.2%	2:	nd half: 9-3	21 42.95	% Ga	mc: 2	23-55	41.	8%						Deadbo
3	FG % 1st Half: 4-8 50.0%		nd half: 1-				5-12		7%					1	leboun
	FT % 1st Half: 3-6 50.0%	2:	nd half: 25-	31 80.65	% Ga	mc: 2	28-37	75.	7%						4

Score by periods	1st	2nd	Total
UNCW	35	35	70
Valgaraiso	35	44	79

Points	In Paint	Off T/O	2nd Chance	Fast Break	Bench
UNCW	24	11	5	14	15
VALPO	26	15	6	0	24

Game #10 Saturday, Dec. 9, 2017 Ball State 71, Valpo 70

Official Basketball Box Score -- Game Totals -- Final Statistics Valparaiso vs Ball State 12/9/17 2 p.m. at Muncie, Ind. (Worthen Arena)

Valparaiso 70 • 8-2

Player Hazen, Parker	ſ		FG-FGA	FT-FTA	Off	Def	Tot	PF	TP	A	TO	Blk	Stl	Min
	f													
		0-0	0-0	0-0	1	1	2	2	0	0	2	0	- 0	12
Sorolla, Jaume	c	2-3	0-1	0-0	1	1	2	2	4	1	0	- 1	0	9
Evelyn, Bakari	8	5-10	2-5	2-2	1	4	5	2	14	6	4	0	2	36
Golder, Markus	8	3-8	1-1	1-2	- 0	7	7	2	8	1	2	- 1	0	26
Burton, Joe	8	6-11	4-8	1-1	-0	3	3	2	17	0	2	2	0	26
Bradford, Micah		1-4	1-3	0-0	0	1	1	- 1	3	2	0	0	1	12
loseph, Max		3-6	0-0	2-3	4	7	11	2	8	3	3	0	2	32
Linssen, Marten		0-1	0-0	0-0	- 0	0	0	1	0	1	0	- 1	0	3
Smits, Derrik		3-4	0-0	6-8	1	5	6	2	12	1	4	0	0	22
McMillan, Mileek		1-3	1-2	0-0	- 0	1	1	2	3	0	1	0	0	9
Kiser, John		0-3	0-2	1-2	1	0	1	0	1	1	0	0	0	13
Геат					- 0	0	- 0							
Totals		24-53	9-22	13-18	9	30	39	18	70	16	18	5	5	200
G % 1st Half: 11-27 40.7% G % 1st Half: 5-13 38.5%	21	nd half: 4	9 44.45	6 Ga	me: 5	9-22	40.	9%						Deadbal Rebound
	Bradford, Micah Joseph, Max Linssen, Marten Smits, Derrik McMillan, Mileek Kiser, John Feam Totals 5 % Ist Half: 11-27 40.7%	Bradford, Micah oseph, Max Limssen, Marten Smits, Derrik McMillan, Mileek Kiser, John Team Totals 70 kist Half: 11-27 40.7% 2 76 kist Half: 5-13 88.5% 2	Readford, Micah 1-4 1-4 1-4 1-5	Bradford, Mirah 1-4 1-3 Gosph, Max 3-6 00-1 Gosph, Max 0-1 0-0 Instean, Marten 0-1 0-0 Mohllan, Micek 1-3 1-2 Kiser, John 0-3 0-2 Team 24-53 9-22 Vis to Half 11-27 40.7% 2ach laft 13-26 9-40 Vis to Half 11-27 30.9% 2ach laft 49 44-9 <td< td=""><td>Readford, Machab 14 1-3 0-0 toropt, Max 3-6 0-0 2-3 lainssen, Marten 0-1 0-0 0-0 mins, Dermit 3-4 0-0 6-8 McMallan, Maleck 1-3 1-2 0-0 Koster, John 0-3 0-2 1-2 Team 1% to Idah 1% to Id</td><td>Readford, Mixeh 1.4 1.3 0.0 0 torope, Max 5.6 0.0 2.3 0.0</td><td> Finaldord, Alfaceh 1.4 1.5 0.0 0 1 </td><td> Readford, Miscale 1-4 1-3 0.0 0 1 1 1 1 1 1 1 1 </td><td> Readford, Machab 1-4 1-3 0-0 0 1 1 1 </td><td> Readford, Misch 14</td><td> Readford_Alfaceh 1.4 1.3 0.0 0 1 1 3 2 2 </td><td> Readford, Miscale 1-4 1-3 0.0 0 1 1 3 2 0 </td><td> Readford, Misch 14</td><td> Readford_Albach</td></td<>	Readford, Machab 14 1-3 0-0 toropt, Max 3-6 0-0 2-3 lainssen, Marten 0-1 0-0 0-0 mins, Dermit 3-4 0-0 6-8 McMallan, Maleck 1-3 1-2 0-0 Koster, John 0-3 0-2 1-2 Team 1% to Idah 1% to Id	Readford, Mixeh 1.4 1.3 0.0 0 torope, Max 5.6 0.0 2.3 0.0	Finaldord, Alfaceh 1.4 1.5 0.0 0 1	Readford, Miscale 1-4 1-3 0.0 0 1 1 1 1 1 1 1 1	Readford, Machab 1-4 1-3 0-0 0 1 1 1	Readford, Misch 14	Readford_Alfaceh 1.4 1.3 0.0 0 1 1 3 2 2	Readford, Miscale 1-4 1-3 0.0 0 1 1 3 2 0	Readford, Misch 14	Readford_Albach

Ball State 71 • 6-4

			Total	3-Ptr		Re	bouni	ds .							
22	Player		FG-FGA	FG-FGA	FT-FTA	Off	Def	Tot	PF	TP	A	TO	Blk	Stl	Min
14	MALLERS, Kyle	f	3-8	0-3	4-5	4	2	6	- 1	10	2	0	- 1	1	31
25	TEAGUE, Tahjai	f	2-5	0-1	0-0	- 0	2	2	4	4	0	2	- 1	1	14
00	WALKER, Jontrell	8	2-5	2-5	2-2	- 0	0	0	- 1	8	0	0	0	0	24
02	PERSONS, Tayler	8	9-17	3-4	2-2	1	4	5	3	23	5	4	0	1	30
34	SELLERS, Sean	g	2-7	0-3	2-4	0	5	5	3	6	1	0	0	1	27
05	EL-AMIN, Ishmael		0-1	0-1	0-0	- 0	0	0	- 1	0	3	1	0	0	14
15	GUNN, Zach		0-1	0-1	0-0	1	2	3	- 1	0	0	2	0	0	9
22	TYLER, Jeremie		4-6	2-4	0-1	- 0	3	3	-1	10	1	1	- 1	3	25
24	MOSES, Trey		5-10	0-0	0-4	2	5	7	3	10	6	1	2	0	26
	Team					- 0	2	2							
	Totals		27-60	7-22	10-18	8	25	33	18	71	18	11	5	7	200
	FG % 1st Half: 9-27 33.3% 3FG % 1st Half: 2-9 22.2% FT % 1st Half: 9-13 69.2%	2	nd half: 18- nd half: 5- nd half: 1-	13 38.59	6 Gar	me:	7-60 7-22 0-18	31.	0% 8% 6%						Deadball Rebounds 3

Score by periods	İst	2nd	Total
Valparaiso	31	39	70
Ball State	29	42	71





Contact: AARON LEAVITT Aaron.Leavitt@valpo.edu

Office: 219.464.6953 Cell: 219.476.6680 www.valpoathletics.com

Valpo Sports Media Relations Athletics-Recreation Center 1009 Union Street Valparaiso IN 46383

Game #11 Thursday, Dec. 14, 2017 Northwestern 84, Valpo 50

Official Basketball Box Score -- Game Totals -- Final Statistics Valparaiso vs Northwestern 12/14/17 7:00 p.m. at Rosemont, Ill. (Allstate Arena)

				Total	3-Ptr		Ro	boun	ds							
**	Player			FG-FGA	FG-FGA	FT-FTA	Off	Def	Tot	PF	TP	A	TO	Blk	Stl	Min
05	Golder, Markus		f	3-6	2-2	2-2	1	5	6	5	10	- 1	3	0	1	27
10	Burton, Joe		£	3-6	3.5	7-10	- 0	1	1	2	16	2	2	1	0	30
14	Sorolla, Jaume		c	2-4	0.0	0-0	1	1	2	2	- 4	0	3	1	0	18
04	Evelyn, Bakari		8	1-5	0.2	0.0	- 0	1	1	2	2	2	4	0	1	26
33	Kiser, John		8	1-2	0-1	0-0	1	5	6	3	2	-0	0	0	- 0	24
00	Hazen, Parker			0-1	0.0	0.0	- 0	0	- 0	0	0	0	1	0	0	4
01	Bradford, Micah			3-6	2-4	1-5	- 0	- 4	- 4	0	9	3	0	0	1	26
03	Joseph, Max			0-2	0-1	2-2	0	2	2	0	2	0	0	0	0	16
12	Linssen, Marten			0-2	0.0	0-2	1	- 4	5	4	- 0	-0	1	1	1	11
21	Smits, Derrik			1-2	0.0	1-2	1	1	2	2	3	0	3	1	0	10
23	McMillan, Mileek			1-3	0-2	0-0	0	0	0	3	2	0	4	0	0	8
	Team						0	0	0							
	Totals			15-39	7-17	13-23	5	24	29	23	50	- 8	21	- 4	4	200
	PG % Ist Half: 9-21	42.9%	2:	ad half: 6-1	18 33.31	6 Ga	mc:	5-39	38.	5%						Deadhal
3	FG % 1st Half: 4-10	40.0%	21	nd half: 3-	7 42.99	6 Ga	mc:	7-17	41.	2%					3	Rebound
	FT % 1st Half: 4-6	66.7%	2.	ad half: 9-1	7 52.99	6 Ga	-	3-23	56	5%						4

4 Vi 5 De	ayer ic Law		FG-FGA												
6 De				FG-FGA	FT-FTA	Off	Def	Tot	PF	TP	A	TO	Blk	Stl	Min
		f	5-9	5-7	3-3	- 0	- 4	- 4	3	18	3	- 0	0	1	25
n So	ererk Pardon	c	2-7	0.0	5-6	2	4	6	3	9	3	1	0	- 0	20
	ottie Lindsey	8	5-10	2-5	1-2	- 0	1	1	0	13	3	0	0	1	29
00 Br	ryant McIntosh	8	4-7	0.2	0-0	- 0	2	2	1	8	5	1	0	2	25
	aron Falzon	8	2-4	2-2	0-0	- 0	1	1	0	6	2	- 0	2	- 0	15
to Ch	harlie Hall		0-0	0.0	0.0	- 0	0	- 0	0	- 0	0	0	1	0	- 4
	nthony Gaines		2-4	0-0	2-2	- 0	2	2	2	6	2	1	1	2	22
12 Isi	iah Brown		1-1	0-0	2-2	- 0	0	- 0	2	- 4	0	0	0	- 0	11
	rdan Ash		2-5	1-2	0-0	- 1	0	1	1	5	0	0	0	- 0	11
25 Ba	arret Benson		1-3	0-0	1-2	- 1	1	2	5	3	0	1	0	1	11
33 Ti	no Malnati		0-0	0-0	0-0	- 0	2	2	0	0	0	1	0	- 0	3
4 G:	avin Skelly		4-11	2-4	2-4	5	5	10	0	12	- 1	2	1	2	24
Te	cam					- 1	2	3							
Te	otals		28-61	12-22	16-21	10	24	34	17	84	19	7	5	9	200

Officials: Gene Steratore, D.J. Carstensen, Rob Riley Technical fouls: Valparaiso-None. Northwestern-None.

Score by periods	1st	2nd	Total	1
Valparaiso	26	24	50	Points VALP
Northwestern	43	41	84	NU NU

Largot lead - VALPO Ind-03:15, NU 2nd-01:30. Largott lead - VALPO by 41st-1827, NU by 39 2nd-06:41.

Points VALPO	In Paint 10	Off T/O 4	2nd Chance 1	Fast Break 5	Bench 16
NU	28	30	17	15	30

Game #14 Thursday, Dec. 28, 2017 Indiana State 73, Valpo 64

Official Basketball Box Score - Game Totals -- Final Statistics

Indiana State 73 • 6-7, 1-0 MVC

V.	paraiso vs indiana State
12	28-17 7:07 pm (ET) at Hulman Center (Terre Haute, Ind.)

			Total	3-Ptr		Re	boune	ls							
ΑW	Player		FG-FGA	FG-FGA	FT-FTA	Off	Def	Tot	PF	TP	A	TO	Blk	Stl	Min
00	Hazen, Parker	×	0-1	0-1	0-0	0	0	- 0	1	- 0	0	1	0	0	9
02	Walker, Tevonn	×	6-17	2-10	5-8	1	4	5	3	19	1	2	0	1	25
04	Evelyn, Bakari	*	7-8	5-6	0-0	- 0	1	1	2	19	- 1	- 4	0	0	37
05	Golder, Markus	×	0-3	0-2	0-0	- 0	0	0	3	0	0	3	0	2	12
14	Sorolla, Jaume	*	1-1	0-0	0-0	2	0	2	2	2	0	1	0	1	12
01	Bradford, Micah		1-4	1-4	0-0	- 0	2	2	1	3	1	2	0	0	18
03	Joseph, Max		4-6	0-0	5-7	2	5	7	4	13	- 1	3	0	2	32
12	Linssen, Marten		1-2	0-0	0-0	1	4	5	2	2	2	2	0	1	18
21	Smits, Derrik		0-1	0-0	0-2	- 0	1	1	2	- 0	0	3	0	0	7
23	McMillan, Mileek		2-4	0-2	0-0	0	1	1	2	4	- 1	0	0	0	11
33	Kiser, John		1-1	0-0	0-0	- 0	0	0	1	2	- 1	0	0	1	19
	Team					- 0	1	1				-1			
	Totals		23-48	8-25	10-17	6	19	25	23	64	8	22	0	8	200
	FG % 1st Half: 11-19 57.9%	2	nd half: 13	2-29 41.	4% Ga	ime:	23-48		47.9%						Deadbal
	3FG % 1st Half: 4-9 44.4%						8-25		32.0%						Rebound
	FT% 1st Half: 4-6 66.7%	2	nd half: 6	-11 54.	5% Ga	ime:	10-17		58.8%						3

			Total	3-Ptr		Re	boun	ds							
AW	Player		FG-FGA	FG-FGA	FT-FTA	Off	Def	Tot	PF	TP	A	TO	Blk	Stl	Min
02	Barnes, Jordan	*	5-7	4-5	4-7	- 0	5	5	2	18	3	8	- 0	2	32
04	Scott, Brenton	*	5-7	2-3	3-4	-0	4	4	3	15	0	3	0	2	29
13	Hughes, Clayton		2-6	1-5	0-2	0	1	1	3	5	- 1	0	0	2	27
25	Davis, Qiydar		3-3	1-1	4-4	1	4	5	3	11	3	- 1	0	3	29
34	Murphy, Brandon		0-2	0-0	2-4	1	2	3	2	2	0	- 4	0	1	20
05	Kessinger, Bronson		3-4	0-0	2-2	2	0	2	0	8	0	- 1	0	0	14
11	Key, Tyreke		2-8	1-3	4-4	1	3	4	1	9	2	1	0	1	26
24	Deady, Matt		0-0	0-0	0-0	- 0	0	0	1	0	0	- 1	0	0	3
35	Thomas, Devin		1-2	1-1	0-0	- 0	0	0	4	3	- 1	1	0	1	8
41	Rickman, Emondre		1-3	0-0	0-2	1	2	3	0	2	0	0	1	0	12
	Team					- 0	2	2							
	Totals		22-42	10-18	19-29	6	23	29	19	73	10	20	1	12	200
							22-42		52.4%						Deadbal
	3FG % 1st Half: 5-10			5-8 62.			10-18		55.6%						Rebound

Score by periods	1st	2nd	Total	
Valparaiso	30	34	64	Points
Indiana State	27	46	73	VALP



Game #12 Monday, Dec. 18, 2017 Valpo 76, Santa Clara 68

Valparaiso vs Santa Clara 12/18/177 p.m. at Leavey Center (Santa Clara, Calif.)

				Total	3-Ptr		Re	boun	ds							
w	Player			FG-FGA	FG-FGA	FT-FTA	Off	Def	Tot	$_{\mathrm{PF}}$	TP	A	то	Blk	Stl	Mir
5	Golder, Markus		f	4-7	2-3	2-2	- 0	5	5	3	12	- 4	2	1	1	25
0	Burton, Joe		£	5-9	3-6	1-2	- 1	3	- 4	1	14	1	1	0	0	28
4	Sorolla, Jaume		c	2-7	0-0	0-1	3	- 1	- 4	3	4	- 0	- 0	1	- 0	18
	Evelyn, Bakari		g	2-5	1-3	6-7	0	2	2	3	11	4	5	0	2	34
3	Kiser, John		g	2-3	1-2	1-3	0	6	6	2	6	2	- 1	1	1	16
0	Hazen, Parker			1-1	0-0	1-2	1	3	- 4	1	3	0	0	0	1	15
	Bradford, Micah			3-6	2-4	0-0	0	0	0	3	8	1	- 1	0	0	12
3	Joseph, Max			4-6	0-0	0-4	1	1	2	4	8	4	1	0	4	26
2	Linssen, Marten			1-1	0-0	2-2	0	0	0	2	4	- 0	2	0	1	
1	Smits, Derrik			3-3	0-0	0-1	2	0	2	4	6	4	0	0	1	14
3	McMillan, Mileek			0-0	0-0	0-0	0	2	2	1	0	1	1	0	0	7
	Team						0	2	2							
	Totals			27-48	9-18	13-24	8	25	33	27	76	21	14	3	11	200
	PG % for Half 13.24	54.2%		ud half: 14	24 58.35	i Go	٠.	7-48		3%						Sendler
	FG % 1st Half: 13-24	55.6%		nd half: 14 nd half: 4				9.18		3% 0%						Acadbu abound
	FT% Ist Half: 8-11	72.7%		ad half: 5-				13-24		2%						4

S	anta Clara 68 • 3-8														
			Total	3-Ptr		Re	bouna	ds							
ac	Player		FG-FGA	FG-FGA	FT-FTA	Off	Def	Tot	PF	TP	A	TO	Blk	Stl	Min
04	PUGH, Jarvis	f	1-3	0-1	0-0	1	2	3	0	2	1	2	1	- 0	23
13	VRANKIC, Josip	f	3-8	1-4	2-5	- 1	1	2	4	9	2	4	0	2	23
21	CARUSO, Henry	f	6-8	1-1	9-10	- 1	6	7	1	22	- 0	2	0	1	38
10	FEAGIN, KJ	g	8-15	4-7	4-5	- 0	1	1	3	24	1	4	0	1	33
12	HAUSER, Matt	g	1-4	1-4	1-2	- 0	1	1	1	- 4	8	1	0	- 0	36
01	TURNER, Matt		1-3	1-2	0-0	- 0	0	0	3	3	- 0	0	0	0	10
03	JADERSTEN, Henrik		0-2	0-2	2-4	2	5	7	- 4	2	- 0	0	1	- 0	8
22	WALTERS, Shaquille		0-1	0-0	0-0	- 0	0	0	3	0	2	0	0	0	19
25	HEALY, Kai		0-1	0-0	0-0	- 0	0	- 0	0	0	- 0	0	0	- 0	1
50	NDUMANYA, Emmanuel		0-0	0-0	2-4	- 0	1	1	4	2	- 0	0	0	0	9
_	Team					1	2	3							
	Totals		20-45	8-21	20-30	6	19	25	23	68	14	13	2	4	200
	FG % 1st Half: 9-20 45.0%		d half: 11-				0.45	44.							Deadball
	3FG % 1st Half: 2-6 33.3%		nd half: 6-			nc:	8-21	38.						3	acbounds 4.1

Score by periods	1st	2nd	Total
Valparaiso	39	37	76
Santa Clara	26	42	68

	 VALPO 2nd-00:55, SCU 2nd-01:55. 	
Largest	rad - VALPO by 17 2nd-17:16, SCU by 2 1st-17:51.	
VALPO	led for 35:19. SCU led for 00:20. Game was tied for 04:21.	

Point	8	In Paint	Off T/O	2nd Chance	Fast Break	Bench
VAL	PO	34	20	12	6	29
SCU		24	14	6	4	7

Game #15 Sunday, Dec. 31, 2017 Missouri State 67, Valpo 50

Official Basketball Box Score - Game Totals -- Final Statistics

Missouri State vs Valparaiso 12-31-17 3:00 p.m. at Valparaiso, Ind. (ARC)

Missouri State 67 • 12-3 (2-0 MVC)

			1 0031	3-Ptr		RC	:DOUD	as .							
пп	Player		FG-FGA	FG-FGA	FT-FTA	Off	Def	Tot	PF	TP	A	TO	Blk	Stl	Min
(6	Obediah Church	£	5-7	0-0	0-0	-1	3	- 4	0	10	-1	3	4	1	29
15	Jarrid Rhodes	£	5-9	5-9	0-0	- 0	- 1	1	4	15	0	0	- 1	- 1	28
24	Alize Johnson	£	3-8	1-4	4-4	2	10	12	2	11	4	2	0	1	26
11	Jarred Dixon	g	5-10	0-1	0-0	- 1	3	- 4	3	10	3	- 1	- 1	- 0	28
20	Ryan Kreklow	g	1-6	1-4	0-0	3	0	3	2	3	2	- 1	0	2	24
00	Abdul Fofana		0-0	0-0	0-0	- 0	0	0	0	0	0	- 1	0	- 1	4
01	Mustafa Lawrence		0-1	0-1	0-0	- 1	0	1	0	0	0	0	0	- 0	1
02	Reggie Scurry		1-6	0-1	7-8	2	4	6	4	9	0	0	0	- 0	15
14	Ronnie Rousseau III		1-9	0-6	0-1	- 1	- 1	2	2	2	3	0	0	- 0	27
21	Ross Owens		0-0	0-0	0-0	- 0	0	0	0	0	0	0	0	0	1
23	J.T. Miller		2-3	1-2	2-2	0	2	2	3	7	0	- 1	0	2	17
	Team					- 1	4	5							
	Totals		23-59	8-28	13-15	12	28	40	20	67	13	9	6	8	200
	FG % 1st Half: 13-31 41.9% BFG % 1st Half: 4-15 26.7% FT % 1st Half: 7-8 87.5%	2	nd half: 10- nd half: 4-1 nd half: 6-	3 30.89	6 Gar	me:	23-59 8-28 13-15	28	0% 6% 7%						Deadball Rebounds 1

пп	Player		FG-FGA	FG-FGA	FT-FTA	Off	Def	Tot	$_{\mathrm{PF}}$	TP	A	TO	Blk	Stl	Min
23	McMillan, Mileek	f	2-6	1-2	1-2	- 1	2	3	3	6	0	3	- 0	0	30
14	Sorolla, Jaume	c	1-2	0-0	1-2	- 0	- 1	1	1	3	0	- 1	- 1	0	18
((2	Walker, Tevonn	g	3-9	2-7	3-5	- 1	3	- 4	4	11	0	2	0	2	28
03	Joseph, Max	g	4-7	2-3	3-3	- 1	4	5	1	13	2	- 1	0	2	31
04	Evelyn, Bakari	g	0-2	0-1	0-1	- 0	2	2	1	0	1	3	- 1	0	19
00	Hazen, Parker		0-0	0-0	0-0	- 0	0	0	0	0	0	0	0	0	0+
01	Bradford, Micah		1-6	0-4	0-1	0	2	2	2	2	1	0	0	0	22
(6	Golder, Markus		1-5	0-2	0-0	- 0	3	3	0	2	0	2	0	- 1	21
12	Linssen, Marten		1-3	0-0	1-2	- 1	- 1	2	3	3	0	3	0	- 1	12
21	Smits, Derrik		3-6	0-0	4-4	- 1	- 1	2	3	10	- 1	- 1	0	0	19
	Team					2	5	7							
_	Totals		16-46	5-19	13-20	7	24	31	18	50	5	16	2	6	200
	FG % 1st Half: 8-25 32.0% 3FG % 1st Half: 2-12 16.7%	2	nd half: 8-2 nd half: 3-	7 42.95	% Gar	me:	6-46 5-19		8% 3%						Deadball Rebounds

Score by periods	1st	2nd	Total
Missouri State	37	30	67
Valparaiso	21	29	50



Game #13 Wednesday, Dec. 20, 2017 UC Riverside 73, Valpo 60

Official Basketball Box Score -- Game Totals -- Final Statistics Valparaiso vs UC Riverside 12/20/17 7:00 pm at Riverside, CA (SRC Arena)

	dparaiso 60 • 9-4		Total	3-Ptr		Ro	boun	ds							
XIX	Player		FG-FGA	FG-FGA	FT-FTA	Off	Def	Tot	PF	TP	A	ТО	Blk	Stl	Mi
05	Golder, Markus	ſ	1-9	0-4	3-4	2	4	6	5	5	0	1	0	3	2
33	Kiser, John	f	0-3	0-0	0-0	2	2	4	3	0	- 0	2	0	0	1.
14	Sorolla, Jaume	c	2-3	0-0	2-2	3	1	4	2	6	1	2	0	0	1
03	Joseph, Max		5-9	2-6	3-4	- 1	2	3	3	15	3	3	0	3	3.
64	Evelyn, Bakari	8	6-17	1-10	0-0	1	1	2	4	13	3	3	0	3	3.
00	Hazen, Parker		0-0	0-0	1-2	0	0	0	0	1	- 0	0	0	0	
00	Bradford, Micah		1-11	0-10	1-2	1	3	4	5	3	- 1	1	- 1	2	2
12	Linssen, Marten		1-1	0-0	2-2	2	1	3	5	4	- 0	2	0	- 1	
21	Smits, Derrik		3-5	0-0	1-1	2	5	7	4	7	2	4	0	0	2
23	McMillan, Mileek		2-5	1-2	1-2	- 1	1	2	0	6	- 0	0	0	- 1	1.
	Team					3	1	4							
_	Totals		21-63	4-32	14-19	18	21	39	31	60	10	18	-1	13	20
	FG % 1st Half: 6-28						21-63		3.3%						Deadb
	3FG % 1st Half: 1-16					inte	4-32		2.5%					-	Rebour
	FT % 1st Half: 6-10	60.0% 2	ind half: 8	i-9 88.	9% Ga	me	14-19	- 1	3.7%						4

				Total	3-Ptr		Ro	bound	ls							
ana	Player			FG-FGA	FG-FGA	FT-FTA	Off	Def	Tot	PF	TP	A	ТО	$\operatorname{Bl\!k}$	Stl	Min
14	Rosser, Brandon		f	1-3	0-1	3-3	2	0	2	2	5	1	1	2	0	29
21	Larsson, Alex		f	1-5	0-0	3-4	0	1	1	3	5	0	4	0	- 1	14
32	Dijkstra, Menno		с	2-2	0-0	2-2	1	3	4	- 1	6	1	2	0	- 1	27
03	Murray, Chance		g	5-12	2-4	4-5	2	3	5	0	16	3	1	0	3	39
15	Martin, Dikymbe		g	7-12	2-4	14-16	- 0	6	6	3	30	4	4	0	- 4	40
00	Sylvester, DJ			2-7	0-3	3-8	- 1	1	2	4	7	0	2	0	- 1	22
12	Diallo, Idy			0-1	0-0	2-2	1	3	4	4	2	0	3	- 1	- 1	16
25	Jackson, James			1-2	0-0	0-2	- 1	3	4	0	2	0	2	0	0	13
	Team						- 0	3	3							
	Totals			19-44	4-12	31-42	8	23	31	17	73	9	19	3	11	200
	FG % 1st Half: 13-25	52.0%	2	nd half: 6	-19 31.	6% Gs	inc	19-44		43.2%						Deadbal
	3FG % 1st Half: 3-7	42.9%	2	nd half: 1	-5 20.	0% Gs	enc:	4-12		33.3%						Rebound
	FT % 1st Half: 8-14	57.1%	2	nd half: 23	1-28 82	1% Ga	enc	31-42		73.8%						7,2

Officials: David Hall, Bob Staffen, Rob Rorke Technical fouls: Valparaiso-None. UC Riverside-None. Attendance: 454

Score by periods

alparaso	19	41	60	VALPO		-,			
C Riverside	37	36	73	UCR	28 28	23 19	8	6	11
st FG - VALPO 2nd-00:07, UCR 2nd-09:05						e tied - 1			
ngest lead - VALPO None, UCR by 23 2nd-	08:13.				Lead	changed	- 0 times.		
ALPO led for 00:00. UCR led for 39:01. Gas	nc was	tied for 0	I0:59.						

Game #16 Wednesday, Jan. 3, 2018 Bradley 80, Valpo 71

Official Basketball Box Score — Game Totals — Final Statistics Valparaiso vs Bradley 01-03-18 7:02 p.m. at Peoria, Ill. (Carver Arena)

Valnaraiso 71 • 9-7, 0-3 MVC

	P														
			Total	3-Ptr			boun								
nn	Player		FG-FGA	FG-FGA	FT-FTA	Off	Def	Tot	PF	TP	A	TO	Blk	Stl	Min
23	McMillan, Mileek	f	0-3	0-1	0-0	0	4	4	4	0	- 0	2	0	0	14
14	Sorolla, Jaume	с	0-2	0-0	3-4	2	0	2	2	3	0	0	0	1	12
02	Walker, Tevonn	g	6-16	3-8	10-10	- 1	6	7	3	25	2	2	0	2	37
03	Joseph, Max	g	2-7	0-0	0-1	- 1	4	5	4	4	1	1	0	1	26
04	Evelyn, Bakari	g	3-6	2-4	1-2	- 0	1	- 1	2	9	0	1	0	- 0	30
00	Hazen, Parker		0-0	0-0	0-0	- 0	0	0	2	0	0	0	0	0	5
00	Bradford, Micah		2-11	2-6	2-4	- 1	1	2	4	8	3	1	0	2	28
05	Golder, Markus		4-9	1-3	2-2	- 1	2	3	5	11	3	3	1	1	19
12	Linssen, Marten		1-2	0-0	1-2	- 1	0	- 1	0	3	- 0	0	1	- 0	15
21	Smits, Derrik		2-5	0-0	4-6	- 1	1	2	4	8	0	1	0	0	14
	Team					2	- 1	3							
	Totals		20-61	8-22	23-31	10	20	30	30	71	9	11	2	7	200
	FG % 1st Half: 11-30 36.7%	-	nd half: 9-3	31 29.05	6 Ga		10-61	- 12	8%						Deadball
	FG % 1st Half: 6-14 42.9%		nd half: 2-				8-22		4%						Rebound

Bradley 80 • 12-4, 2-1 MVC

			Total	3-Ptr		Re	boun	ds							
222	Player		FG-FGA	FG-FGA	FT-FTA	Off	Def	Tot	PF	TP	A	TO	Blk	Stl	Min
00	Thomas, Donte	f	6-9	0-1	7-8	3	9	12	4	19	1	2	2	0	29
12	Bar, Koch	с	4-6	0-0	6-6	0	7	7	3	14	0	2	2	1	22
05	Brown, Darrell	g	4-12	1-5	3-4	0	2	2	4	12	7	3	0	- 1	34
23	Lautier-Ogunleye, D.	g	2-3	0-1	2-6	2	12	14	4	6	5	3	0	1	37
35	Hodgson, Jayden	g	0-2	0-1	2-3	2	- 1	3	3	2	1	4	0	-0	24
90	Childs, Elijah		4-9	0-1	0-0	2	1	3	2	8	1	0	2	1	20
13	van Bree, Luuk		2-3	1-2	0-0	- 0	1	- 1	0	5	0	0	0	0	9
21	Stipanovich, Ryan		0-0	0-0	0-0	0	0	0	-1	0	0	1	0	0	4
25	Kennell, Nate		3-5	2-3	6-9	- 1	1	2	4	14	1	3	0	0	21
	Team					0	1	- 1							
	Totals		25-49	4-14	26-36	10	35	45	25	80	16	18	6	4	200
	FG % 1st Half: 13-27 48.1%		d half: 12-				5-49		0%						Desdball
	3FG % 1st Half: 3-8 37.5%		d half: 1-				4-14		6%					1	Rebounds
	FT % 1st Half: 4-9 44.4%	20	d half: 22-	27 81.59	6 Gas	ne: 2	56-36	72	2%						*

Score by periods	1st	2nd	Total
Valparaiso	33	38	71
Beadley	33	47	80



2017-18 Crusader

Men's Basketball Game Notes

Contact: AARON LEAVITT Aaron.Leavitt@valpo.edu

Office: 219.464.6953 **Cell:** 219.476.6680 www.valpoathletics.com

Valpo Sports Media Relations Athletics-Recreation Center 1009 Union Street Valparaiso IN 46383

Game #17 Saturday, Jan. 6, 2018 Valpo 83, Southern Illinois 72

				Total	3-Ptr		Re	boun	ds							
nu.	Player			FG-FGA	FG-FGA	FT-FTA	Off	Def	Tot	PF	TP	A	ТО	Blk	Stl	Min
33	Pippen,Kavion		с	7-15	0-0	0-0	1	0	1	5	14	2	1	0	0	22
13	Bartley, Marcus		8	2-5	1-3	2-2	0	2	2	4	7	6	2	1	2	25
10	Cook,Aaron			1-5	1-3	0-0	1	0	1	2	3	2	4	0	2	23
13	Lloyd,Sean		8	1-3	1-1	1-2	1	2	3	1	4	3	1	2	2	34
22	Fletcher, Armon		8	11-19	2-5	8-11	5	9	14	2	32	4	2	0	1	37
11	Smithpeters, Tyler			4-7	2-4	0-1	1	3	4	3	10	- 1	1	0	3	31
15	Weiher, Austin			0-3	0-0	0-0	0	2	2	2	0	0	1	0	0	8
34	Stradnieks,Rudy			0-3	0-2	2-2	0	1	1	3	2	2	1	0	0	11
25	Gooch.Brendon			0-1	0-1	0-0	0	2	2	0	- 0	- 1	0	1	- 0	9
	Team						2	1	3							
	Totals			26-61	7-19	13-18	11	22	33	22	72	21	13	- 4	10	200
	FG % 1st Half: 10-28	35.7%		d half: 16-				56-61		6%						Deadhal
1	FG % 1st Half: 3-11	27.3%		d half: 4				7-19		8%					1	Rebound
	FT % 1st Half: 6-8	75.0%	2:	d half: 7-1	10 70.09	6 Gar	nc: 1	3-18	72	2%						0
Val	paraiso 83 • 10-7 (1-	3 MVC)														
				Total	3-Ptr		Re	boun	ds							
nu.	Player			FG-FGA	FG-FGA	FT-FTA	Off	Def	Tot	PF	TP	A	TO	Blk	Stl	Min
23	McMillan, Mileek		f	0-2	0-0	0-0	- 0	1	1	2	0	- 1	- 0	- 0	0	12
21	Smite Dorrik			4.7	0.0	3.6	2	3	5	- 1	11	- 1	2	2	1	26

			Total	3-Ptr		Re	bouni	ls							
**	Player		FG-FGA	FG-FGA	FT-FTA	Off	Def	Tot	PF	TP	A	TO	Blk	Stl	Min
23	McMillan, Mileek	f	0-2	0-0	0-0	-0	1	- 1	2	0	-1	-0	0	0	12
21	Smits, Derrik	c	4-7	0-0	3-6	2	3	5	1	11	- 1	2	2	1	26
02	Walker, Tevonn	8	1-10	1-4	0-0	1	7	8	4	3	2	2	0	2	27
03	Joseph, Max	8	6-9	3-5	2-3	- 0	7	7	1	17	4	5	0	1	35
04	Evelyn, Bakari	8	5-7	4-5	0-0	- 0	1	1	2	14	4	3	0	1	30
00	Hazen, Parker		0-0	0-0	0-0	- 0	0	0	0	0	0	0	0	0	0+
01	Bradford, Micah		2-8	2-4	2-3	1	4	5	3	8	6	1	0	0	23
05	Golder, Markus		4-5	0-0	5-5	1	3	4	2	13	4	2	1	2	32
12	Linssen, Marten		0-1	0-0	0-0	- 0	0	0	1	0	0	0	0	0	3
14	Sorolla, Jaume		5-6	0-0	7-8	3	2	5	2	17	0	1	0	0	12
	Team					2	1	3							
	Totals		27-55	10-18	19-25	10	29	39	18	83	22	16	3	7	200
	FG % 1st Half: 13-29 44.8% SFG % 1st Half: 6-11 54.5% FT % 1st Half: 11-15 73.3%	21	nd half: 14- nd half: 4- nd half: 8-1	7 57.19	6 Gas	me: 1	7-55 0-18 9-25	49. 55. 76.	6%						Deadhall lebounds 2

Score by periods	İst	2nd	Total
Southern Illinois	29	43	72
Valparaiso	43	40	83

Last FG - SIU 2nd-00:08, VALPO 2nd-03:17. Largest lend - SIU by 9 1st-12:52, VALPO by 22 2nd-04:47. SIU led for 13:12. VALPO led for 25:56. Game was tied for 00:52.

| In Off 2nd Fast | Point T/O Chance | Beack | Bench SIU 34 12 7 6 12 | VALPO 30 13 10 9 38 |

2017-2018 Valparaiso Men's Basketball Valparaiso Combined Team Statistics (as of Jan 08, 2018) All games

RECORD:	OVERALL	HOME	AWAY	NEUTRAL
ALL GAMES	10-7	6-1	2-6	2-0
CONFERENCE	1-3	1-1	0-2	0-0
NON-CONFERENCE	9-4	5-0	2-4	2-0

					Total		3-Poir	nt	F-Thro	W		Rebou	nds									
##	Player	gp-gs	min	avg	fg-fga	fg%	3fg-fga	3fg%	ft-fta	ft%	off	def	tot	avg	pf	dq	a	to	blk	stl	pts	avg
02	Walker, Tevonn	13-13	353	27.2	65-165	.394	21-69	.304	55-69	.797	15	52	67	5.2	26	0	19	20	0	27	206	15.8
10	x-Burton, Joe	10-10	251	25.1	39-81	.481	17-45	.378	20-26	.769	8	26	34	3.4	14	0	8	16	6	1	115	11.5
04	Evelyn, Bakari	17-17	475	27.9	58-126	.460	24-62	.387	37-46	.804	4	43	47	2.8	32	0	52	48	2	18	177	10.4
05	Golder, Markus	17-5	355	20.9	48-110	.436	13-34	.382	35-42	.833	15	52	67	3.9	41	3	23	26	10	17	144	8.5
03	Joseph, Max	17-6	422	24.8	46-92	.500	7-24	.292	28-47	.596	16	62	78	4.6	33	0	34	28	0	24	127	7.5
21	Smits, Derrik	17-3	281	16.5	45-71	.634	0-0	.000	30-48	.625	26	39	65	3.8	42	1	15	36	7	4	120	7.1
01	Bradford, Micah	17-0	269	15.8	32-99	.323	19-66	.288	16-32	.500	3	26	29	1.7	36	1	29	15	1	10	99	5.8
14	Sorolla, Jaume	15-14	239	15.9	32-59	.542	0-1	.000	19-24	.792	28	26	54	3.6	30	0	4	13	10	5	83	5.5
33	Kiser, John	14-3	237	16.9	14-29	.483	5-11	.455	18-26	.692	16	34	50	3.6	22	0	13	8	2	8	51	3.6
23	McMillan, Mileek	17-3	199	11.7	20-51	.392	6-17	.353	9-13	.692	7	25	32	1.9	42	2	7	22	4	2	55	3.2
12	Linssen, Marten	16-0	150	9.4	12-28	.429	0-0	.000	17-31	.548	14	26	40	2.5	33	2	6	15	6	12	41	2.6
00	Hazen, Parker	17-11	169	9.9	6-20	.300	0-6	.000	8-14	.571	8	16	24	1.4	21	0	4	16	1	1	20	1.2
	Team										21	37	58					5				
	Total	17	3400		417-931	.448	112-335	.334	292-418	.699	181	464	645	37.9	372	9	214	268	49	129	1238	72.8
	Opponents	17	3400		376-944	.398	116-373	.311	280-401	.698	171	395	566	33.3	357	9	224	260	52	104	1148	67.5

x-Inactive player

TEAM STATISTICS	VALDO	ODD
SCORING	VALPO 1238	OPP 1148
Points per game	72.8	67.5
Scoring margin	+5.3	-
FIELDGOALS-ATT	417-931	376-944
Field goal pct	.448	.398
3 POINT FG-ATT	112-335	116-373
3-point FG pct	.334	.311
3-pt FG made per game	6.6	6.8
FREE THROWS-ATT	292-418	280-401
Free throw pct	.699	.698
F-Throws made per game	17.2	16.5
REBOUNDS	645	566
Rebounds per game	37.9	33.3
Rebounding margin	+4.6	-
ASSISTS	214	224
Assists per game	12.6	13.2
TURNOVERŠ	268	260
Turnovers per game	15.8	15.3
Turnover margin	-0.5	-
Assist/turnover ratio	0.8	0.9
STEALS	129	104
Steals per game	7.6	6.1
BLOCKS	49	52
Blocks per game	2.9	3.1
ATTENDANCE	18492	37247
71112113711102	7-2642	8-4527
Home games-Avg/Game	1-2042	0-452 <i>1</i> 2-516
Neutral site-Avg/Game	-	2-310

Score by Periods	1st	2nd	Totals
Valparaiso	554	684	1238
Opponents	517	631	1148

_	Date	Opponent		Score	Att.
	11-10-17	NORTH PARK	W	88-46	2682
	11-13-17	TRINITYCHRISTIAN	W	83-46	2545
	11/15/17	at SIUE	W	94-69	1353
Ţ	11-19-17	SELOUISIANA	W	83-50	2651
Ţ	11-21-17	SAMFORD	W	88-67	2259
Ţ	11/24/17	vs Kent State	W	77-67	485
Ţ	11/25/17	vs UNCW	W	79-70	547
	11-28-17	UTAHSTATE	W	72-65	2949
	12/07/17	at #21/21 Purdue	L	50-80	14232
	12/9/17	at Ball State	L	70-71	5009
	12/14/17	at Northwestern	L	50-84	5299
	12/18/17	at Santa Clara	W	76-68	1305
	12/20/17	at UC Riverside	L	60-73	454
*	12-28-17	at Indiana State	L	64-73	3269
*	12-31-17	MISSOURISTATE	L	50-67	2440
*	01-03-18	at Bradley	L	71-80	5294
*	01-06-18	SOUTHÉRNILLINOIS	W	83-72	2966

 $^{!=} Savannah\ Invitational\ (Campus\ sites/Savannah,\ Ga.)$

^{* =} Conference game

2017-2018 Valparaiso Men's Basketball Valparaiso Combined Team Statistics (as of Jan 08, 2018) Conference games only

RECORD:	OVERALL	HOME	AWAY	NEUTRAL
ALL GAMES	1-3	1-1	0-2	0-0
CONFERENCE	1-3	1-1	0-2	0-0
NON-CONFERENCE	0-0	0-0	0-0	0-0

					Tota	I	3-Poi	nt	F-Thre	wc		Rebou	nds									
##	Player	gp-gs	min	avg	fg-fga	fg%	3fg-fga	3fg%	ft-fta	ft%	off	def	tot	avg	pf	dq	a	to	blk	stl	pts	avg
02	Walker, Tevonn	4-4	117	29.3	16-52	.308	8-29	.276	18-23	.783	4	20	24	6.0	14	0	5	8	0	7	58	14.5
03	Joseph, Max	4-3	124	31.0	16-29	.552	5-8	.625	10-14	.714	4	20	24	6.0	10	0	8	10	0	6	47	11.8
04	Evelyn, Bakari	4-4	116	29.0	15-23	.652	11-16	.688	1-3	.333	0	5	5	1.3	7	0	6	11	1	1	42	10.5
21	Smits, Derrik	4-1	66	16.5	9-19	.474	0-0	.000	11-18	.611	4	6	10	2.5	10	0	2	7	2	1	29	7.3
05	Golder, Markus	4-1	84	21.0	9-22	.409	1-7	.143	7-7	1.000	2	8	10	2.5	10	1	7	10	2	6	26	6.5
14	Sorolla, Jaume	4-3	54	13.5	7-11	.636	0-0	.000	11-14	.786	7	3	10	2.5	7	0	0	3	1	2	25	6.3
01	Bradford, Micah	4-0	91	22.8	6-29	.207	5-18	.278	4-8	.500	2	9	11	2.8	10	0	11	4	0	2	21	5.3
23	McMillan, Mileek	4-3	67	16.8	4-15	.267	1-5	.200	1-2	.500	1	8	9	2.3	11	0	2	5	0	0	10	2.5
12	Linssen, Marten	4-0	48	12.0	3-8	.375	0-0	.000	2-4	.500	3	5	8	2.0	6	0	2	5	1	2	8	2.0
33	Kiser, John	1-0	19	19.0	1-1	1.000	0-0	.000	0-0	.000	0	0	0	0.0	1	0	1	0	0	1	2	2.0
00	Hazen, Parker	4-1	14	3.5	0-1	.000	0-1	.000	0-0	.000	0	0	0	0.0	3	0	0	1	0	0	0	0.0
	Team										6	8	14					1				
	Total	4	800		86-210	.410	31-84	.369	65-93	.699	33	92	125	31.3	89	1	44	65	7	28	268	67.0
	Opponents	4	800		96-211	.455	29-79	.367	71-98	.724	39	108	147	36.8	86	1	60	60	17	34	292	73.0

x-Inactive player

TEAM STATISTICS	VALPO	OPP
SCORING	268	292
Points per game	67.0	73.0
Scoring margin	-6.0	-
FIELDGOALS-ATT	86-210	96-211
Field goal pct	.410	.455
3 POINT FG-ATT	31-84	29-79
3-point FG pct	.369	.367
3-pt FG made per game	7.8	7.3
FREE THROWS-ATT	65-93	71-98
Free throw pct	.699	.724
F-Throws made per game	16.3	17.8
REBOUNDS	125	147
Rebounds per game	31.3	36.8
Rebounding margin	-5.5	-
ASSISTS	44	60
Assists per game	11.0	15.0
TURNOVERS	65	60
Turnovers per game	16.3	15.0
Turnover margin	-1.2	-
Assist/turnover ratio	0.7	1.0
STEALS	28	34
Steals per game	7.0	8.5
BLOCKS	7	17
Blocks per game	1.8	4.3
ATTENDANCE	5406	8563
Home games-Avg/Game	2-2703	2-4282
Neutral site-Avg/Game	-	0-0

Score by Periods	1st	2nd	Totals
Valparaiso	127	141	268
Opponents	126	166	292

	Date	Opponent		Score	Att.
*	12-28-17	at Indiana State	L	64-73	3269
*	12-31-17	MISSOURISTATE	L	50-67	2440
*	01-03-18	at Bradley	L	71-80	5294
*	01-06-18	SOUTHERNILLINOIS	W	83-72	2966

^{! =} Savannah Invitational (Campus sites/Savannah, Ga.)
* = Conference game

2017-2018 Valparaiso Men's Basketball Valparaiso Team Game-by-Game (as of Jan 09, 2018) All games

TEAM STATISTICS

				Total		3-Pointers		Free throws		Rebounds										
Opponent	Date	Score		fg-fga	pct	3fg-fga	pct	ft-fta	pct	off	def	tot	avg	pf	a	t/o	blk	stl	pts	avg
NORTH PARK	11-10-1	88-46	W	27-56	.482	5-15	.333	29-46	.630	13	37	50	50.0	18	12	11	3	7	88	88.0
TRINITYCHRISTIAN	11-13-1	83-46	W	27-55	.491	7-20	.350	22-30	.733	16	29	45	47.5	17	14	16	6	16	83	85.5
at SIUE	11/15/1	94-69	W	29-55	.527	9-16	.563	27-37	.730	6	30	36	43.7	24	20	13	2	10	94	88.3
SELOUISIANA	11-19-1	83-50	W	32-58	.552	10-28	.357	9-10	.900	9	24	33	41.0	20	19	15	2	9	83	87.0
SAMFORD	11-21-1	88-67	W	34-65	.523	8-27	.296	12-16	.750	20	30	50	42.8	15	21	13	4	4	88	87.2
vs Kent State	11/24/1	77-67	W	26-53	.491	3-15	.200	22-28	.786	8	25	33	41.2	21	12	16	3	6	77	85.5
vs UNCW	11/25/1	79-70	W	23-55	.418	5-12	.417	28-37	.757	10	36	46	41.9	24	3	16	4	4	79	84.6
UTAHSTATE	11-28-1	72-65	W	26-61	.426	2-13	.154	18-25	.720	16	33	49	42.8	22	10	14	2	8	72	83.0
at #21/21 Purdue	12/07/1	50-80	L	20-60	.333	3-16	.188	7-12	.583	10	28	38	42.2	23	4	18	3	4	50	79.3
at Ball State	12/9/17	70-71	L	24-53	.453	9-22	.409	13-18	.722	9	30	39	41.9	18	16	18	5	5	70	78.4
at Northwestern	12/14/1	50-84	L	15-39	.385	7-17	.412	13-23	.565	5	24	29	40.7	23	8	21	4	4	50	75.8
at Santa Clara	12/18/1	76-68	W	27-48	.563	9-18	.500	13-24	.542	8	25	33	40.1	27	21	14	3	11	76	75.8
at UC Riverside	12/20/1	60-73	L	21-63	.333	4-32	.125	14-19	.737	18	21	39	40.0	31	10	18	1	13	60	74.6
at Indiana State	12-28-1	64-73	L	23-48	.479	8-25	.320	10-17	.588	6	19	25	38.9	23	8	22	0	8	64	73.9
MISSOURISTATE	12-31-1	50-67	L	16-46	.348	5-19	.263	13-20	.650	7	24	31	38.4	18	5	16	2	6	50	72.3
at Bradley	01-03-1	71-80	L	20-61	.328	8-22	.364	23-31	.742	10	20	30	37.9	30	9	11	2	7	71	72.2
SOUTHERNILLINOIS	01-06-1	83-72	W	27-55	.491	10-18	.556	19-25	.760	10	29	39	37.9	18	22	16	3	7	83	72.8
Valparaiso		1238		417-931	.448	112-335	.334	292-418	.699	181	464	645	37.9	372	214	268	49	129	1238	72.8
Opponents		1148		376-944	.398	116-373	.311	280-401	.698	171	395	566	33.3	357	224	260	52	104	1148	67.5

Games played: 17 Points/game: 72.8 FG Pct: 44.8 3FG Pct: 33.4 FT Pct: 69.9 Rebounds/game: 37.9 Assists/game: 12.6 Turnovers/game: 15.8 Assist/turnover ratio: 0.8 Steals/game: 7.6 Blocks/game: 2.9

2017-2018 Valparaiso Men's Basketball Valparaiso Points-Rebounds-Assists (as of Jan 09, 2018) All games

				00	01	02	03	04	05	10
Opponent	Date	Score		HAZEN,PARK	BRADFORD,		JOSEPH,MAX			
NORTH PARK	11-10-17	88-46		2-2-1	20-1-2	7-4-3	10-1-2	4-7-1	12-10-0	DNP
TRINITYCHRISTIAN	11-13-17	83-46		8-1-0	5-0-1	18-3-1	4-5-1	6-3-4	17-4-3	DNP
at SIUE	11/15/17	94-69		0-1-0	8-0-2	22-4-3	5-6-1	14-3-7	10-5-2	7-3-0
SELOUISIANA	11-19-17		W	0-3-1	8-2-1	7-2-1	2-4-2	14-2-4	8-1-1	18-4-3
SAMFORD	11-21-17	88-67		2-0-1	8-4-1	26-9-5	6-5-6	1-1-3	11-6-0	16-5-1
vs Kent State	11/24/17	77-67	W	4-2-0	0-0-1	17-4-1	4-3-2	13-1-6	15-3-1	5-5-0
vs UNCW	11/25/17	79-70	W	0-2-0	5-0-0	16-6-0	4-4-0	30-8-1	5-3-1	1-4-0
UTAHSTATE	11-28-17	72-65	W	0-4-1	1-0-1	25-9-0	6-6-1	10-2-4	5-1-2	2-2-1
at #21/21 Purdue	12/07/17	50-80	L	0-3-0	0-2-2	10-2-0	6-2-1	3-5-1	0-0-0	19-3-0
at Ball State	12/9/17	70-71	L	0-2-0	3-1-2	DNP	8-11-3	14-5-6	8-7-1	17-3-0
at Northwestern	12/14/17	50-84	L	0-0-0	9-4-3	DNP	2-2-0	2-1-2	10-6-1	16-1-2
at Santa Clara	12/18/17	76-68	W	3-4-0	8-0-1	DNP	8-2-4	11-2-4	12-5-4	14-4-1
at UC Riverside	12/20/17	60-73	L	1-0-0	3-4-1	DNP	15-3-3	13-2-3	5-6-0	DNP
at Indiana State	12-28-17	64-73	L	0-0-0	3-2-1	19-5-1	13-7-1	19-1-1	0-0-0	DNP
MISSOURISTATE	12-31-17	50-67	L	0-0-0	2-2-1	11-4-0	13-5-2	0-2-1	2-3-0	DNP
at Bradley	01-03-18	71-80	L	0-0-0	8-2-3	25-7-2	4-5-1	9-1-0	11-3-3	DNP
SOUTHERNILLINOIS	01-06-18	83-72	W	0-0-0	8-5-6	3-8-2	17-7-4	14-1-4	13-4-4	DNP
				12	14	21	23	33		
Opponent	Date	Score		LINSSEN,MA	SOROLLA,JA	SMITS,DERR	MCMILLAN,M	KISER,JOHN		
NORTH PARK	11-10-17	88-46	W	3-5-0	DNP	14-5-0	8-7-1	8-4-2		
TRINITYCHRISTIAN	11-13-17	83-46	W	1-6-2	DNP	10-8-0	5-3-2	9-9-0		
at SIUE	11/15/17	94-69	W	3-3-0	8-1-0	7-4-2	3-0-1	7-1-2		
SELOUISIANA	11-19-17	83-50	W	1-0-1	2-2-0	12-6-3	5-0-0	6-3-2		
SAMFORD	11-21-17	88-67	W	DNP	2-3-1	4-6-0	7-0-0	5-6-3		
vs Kent State	11/24/17	77-67	W	12-7-0	0-0-0	5-3-1	2-2-0	0-0-0		
vs UNCW	11/25/17	79-70	W	0-1-0	8-8-1	5-1-0	2-2-0	3-4-0		
UTAHSTATE	11-28-17	72-65	W	3-2-0	16-8-0	2-2-0	0-2-0	2-4-0		
at #21/21 Purdue	12/07/17	50-80	L	2-0-0	4-10-0	4-3-0	2-2-0	0-2-0		
at Ball State	12/9/17	70-71	L	0-0-1	4-2-1	12-6-1	3-1-0	1-1-1		
at Northwestern	12/14/17	50-84	L	0-5-0	4-2-0	3-2-0	2-0-0	2-6-0		
at Santa Clara	12/18/17	76-68	W	4-0-0	4-4-0	6-2-4	0-2-1	6-6-2		
at UC Riverside	12/20/17	60-73	L	4-3-0	6-4-1	7-7-2	6-2-0	0-4-0		
at Indiana State	12-28-17	64-73	L	2-5-2	2-2-0	0-1-0	4-1-1	2-0-1		
MISSOURISTATE	12-31-17	50-67	L	3-2-0	3-1-0	10-2-1	6-3-0	DNP		

at Bradley

SOUTHERNILLINOIS

01-03-18

01-06-18

71-80 L

83-72 W

3-1-0

0-0-0

3-2-0

17-5-0

8-2-0

11-5-1

0-4-0

0-1-1

DNP

DNP

2017-2018 Valparaiso Men's Basketball Valparaiso Game-by-Game Highs (as of Jan 09, 2018) All games

Opponent	Date	Score	Points	Rebounds	Assists	Steals	Blocked shots
NORTH PARK	11-10-17	88-46	20-Bradford, Micah	10-Golder, Markus	3-Walker, Tevonn	2-Golder, Markus	1-McMillan, Mileek Kiser, John Linssen, Marten
TRINITYCHRISTIAN	11-13-17	83-46	18-Walker, Tevonn	9-Kiser, John	4-Evelyn, Bakari	4-Walker, Tevonn	3-Golder, Markus
at SIUE	11/15/17	94-69	22-Walker, Tevonn	6-Joseph, Max	7-Evelyn, Bakari	4-Walker, Tevonn	1-Golder, Markus McMillan, Mileek
SELOUISIANA	11-19-17	83-50	18-Burton, Joe	6-Smits, Derrik	4-Evelyn, Bakari	2-Evelyn, Bakari Walker, Tevonn	1-Evelyn, Bakari Sorolla, Jaume
SAMFORD	11-21-17	88-67	26-Walker, Tevonn	9-Walker, Tevonn	6-Joseph, Max	3-Walker, Tevonn	1-Burton, Joe McMillan, Mileek Golder, Markus Sorolla, Jaume
vs Kent State	11/24/17	77-67	17-Walker, Tevonn	7-Linssen, Marten	6-Evelyn, Bakari	2-Linssen, Marten Evelyn, Bakari	2-Burton, Joe
vs UNCW	11/25/17	79-70	30-Evelyn, Bakari	8-Sorolla, Jaume Evelyn, Bakari	1-Evelyn, Bakari Golder, Markus Sorolla, Jaume	2-Joseph, Max	2-Sorolla, Jaume
UTAHSTATE	11-28-17	72-65	25-Walker, Tevonn	9-Walker, Tevonn	4-Evelyn, Bakari	2-Walker, Tevonn	2-Sorolla, Jaume
at #21/21 Purdue	12/07/17	50-80	19-Burton, Joe	10-Sorolla, Jaume	2-Bradford, Micah	2-Walker, Tevonn	2-Smits, Derrik
at Ball State	12/9/17	70-71	17-Burton, Joe	11-Joseph, Max	6-Evelyn, Bakari	2-Evelyn, Bakari Joseph, Max	2-Burton, Joe
at Northwestern	12/14/17	50-84	16-Burton, Joe	6-Kiser, John Golder, Markus	3-Bradford, Micah	1-Evelyn, Bakari Linssen, Marten Bradford, Micah Golder, Markus	1-Linssen, Marten Smits, Derrik Burton, Joe Sorolla, Jaume
at Santa Clara	12/18/17	76-68	14-Burton, Joe	6-Kiser, John	4-Joseph, Max Evelyn, Bakari Golder, Markus Smits, Derrik	4-Joseph, Max	1-Sorolla, Jaume Kiser, John Golder, Markus
at UC Riverside	12/20/17	60-73	15-Joseph, Max	7-Smits, Derrik	3-Joseph, Max Evelyn, Bakari	3-Evelyn, Bakari Golder, Markus Joseph, Max	1-Bradford, Micah
at Indiana State	12-28-17	64-73	19-Evelyn, Bakari Walker, Tevonn	7-Joseph, Max	2-Linssen, Marten	2-Joseph, Max Golder, Markus	None
MISSOURISTATE	12-31-17	50-67	13-Joseph, Max	5-Joseph, Max	2-Joseph, Max	2-Joseph, Max Walker, Tevonn	1-Evelyn, Bakari Sorolla, Jaume
at Bradley	01-03-18	71-80	25-Walker, Tevonn	7-Walker, Tevonn	3-Golder, Markus Bradford, Micah	2-Bradford, Micah Walker, Tevonn	1-Linssen, Marten Golder, Markus
SOUTHERNILLINOIS	01-06-18	83-72	17-Sorolla, Jaume Joseph, Max	8-Walker, Tevonn	6-Bradford, Micah	2-Golder, Markus Walker, Tevonn	2-Smits, Derrik

Individual Career History

Bradford, Micah																			
		1	Total		3-Point		F-Throws	Rebounds		ınds								Scoring	
Season	gp-gs	min/avg	fg-fga	pct	fg-fga	pct	ft-fta	pct	off	def	tot	avg	pf	fo	ast	to	blk	stl	pts avg
2016-17 2017-18	33-11 17-0	461/14.0 269/15.8	46-149 32-99	.309 .323	25-85 19-66	.294 .288	14-25 16-32	.560 .500	5 3	42 26	47 29	1.4 1.7	48 36	0 1	26 29	38 15	0 1	12 10	131 4.0 99 5.8
TOTAL	50-11	730/14.6	78-248	.315	44-151	.291	30-57	.526	8	68	76	1.5	84	1	55	53	1	22	230 4.6
					Evelyn, Bakari														
		1	Total		3-Point	3-Point F-Throws				Rebou	ınds	1						- 1	Scoring
Season	gp-gs	min/avg	fg-fga	pct	fg-fga	pct	ft-fta	pct	off	def	tot	avg	pf	fo	ast	to	blk	stl	pts avg
2015-16*	18-0	88/4.9	7-23	.304	2-15	.133		000.1	2	7	9	0.5	14	0	4	8	0	0	24 1.3
2017-18 TOTAL	17-17 17-17	475/27.9 475/27.9	58-126 58-126	.460 .460	24-62 24-62	.387 .387		.804 .804	4 4	43 43	47 47	2.8 2.8	32 32	0	52 52	48 48	2 2	18 18	177 10.4 177 10.4
All*	35-17	563/16.1	65-149	.436	26-77	.338	45-54	.833	6	50	56	1.6	46	0	56	56	2	18	201 5.7
* Statistics from prior team/school																			
							Golder, Ma	arkus											
		1	Total		3-Point		F-Throws			Rebou	ınds							- 1	Scoring
Season	gp-gs	min/avg	fg-fga	pct	fg-fga	pct	ft-fta	pct	off	def	tot	avg	pf	fo	ast	to	blk	stl	pts avg
2017-18	17-5	355/20.9	48-110	.436	13-34	.382	35-42	.833	15 15	52	67	3.9	41	3	23	26	10	17	144 8.5
TOTAL	17-5	355/20.9	48-110	.436	13-34	.382	35-42	.833	15	52	67	3.9	41	3	23	26	10	17	144 8.5
Hazen, Parker																			
			Total		3-Point		F-Throws			Rebou									Scoring
Season 2017-18	gp-gs 17-11	min/avg 169/9.9	fg-fga 6-20	.300	fg-fga 0-6	.000	ft-fta 8-14	.571	off 8	def 16	tot 24	avg 1.4	pf 21	fo 0	ast 4	<u>to</u> 16	blk 1	stl 1	pts avg 20 1.2
TOTAL	17-11	169/9.9	6-20	.300	0-6	.000	8-14	.571	8	16	24	1.4	21	0	4	16	1	1	20 1.2
Joseph, Max														-		10		.1	20 1.2
				•				•		10		•		-	·	10	•	.,	20 1.2
		-	Total	İ	3-Point			Max I		Rebou					•	10	'		Scoring
Season	gp-gs	min/avg	fg-fga	pct	3-Point fg-fga	pct	Joseph, I F-Throws ft-fta	Max	off	Rebou def	ands tot	avg	pf	fo	ast	to	blk	stl	Scoring pts avg
2014-15	28-0	306/10.9	fg-fga 16-37	pct .432	3-Point fg-fga 4-12	pct .333	Joseph, I F-Throws ft-fta 15-28	Max pct	off 9	Rebou def	inds tot 28	1.0	pf 31	fo 1	ast 31	to 27	blk 3	stl_	Scoring pts avg 51 1.8
			fg-fga	pct	3-Point fg-fga	pct	Joseph, I F-Throws ft-fta 15-28 15-23	Max	off	Rebou def	ands tot		pf	fo	ast	to	blk	stl	Scoring pts avg
2014-15 2015-16 2016-17 2017-18	28-0 24-1 32-3 17-6	306/10.9 178/7.4 705/22.0 422/24.8	fg-fga 16-37 9-34 60-145 46-92	pct .432 .265 .414 .500	3-Point fg-fga 4-12 2-14 21-63 7-24	pct .333 .143 .333 .292	Joseph, I F-Throws ft-fta 15-28 15-23 41-57 28-47	pct .536 .652 .719 .596	off 9 8 28 16	Rebou def 19 15 65 62	28 23 93 78	1.0 1.0 2.9 4.6	pf 31 18 77 33	fo 1 0 2 0	ast 31 18 57 34	to 27 11 32 28	blk 3 0 10 0	stl 8 12 27 24	Scoring pts avg 51 1.8 35 1.5 182 5.7 127 7.5
2014-15 2015-16 2016-17	28-0 24-1 32-3 17-6	306/10.9 178/7.4 705/22.0	fg-fga 16-37 9-34 60-145	pct .432 .265 .414	3-Point fg-fga 4-12 2-14 21-63	pct .333 .143 .333	Joseph, I F-Throws ft-fta 15-28 15-23 41-57 28-47 99-155	pct .536 .652 .719 .596 .639	off 9 8 28 16	Rebou def 19 15 65 62	28 23 93	1.0 1.0 2.9	pf 31 18 77 33	fo 1 0 2 0	ast 31 18 57	to 27 11 32	blk 3 0 10	stl 8 12 27	Scoring pts avg 51 1.8 35 1.5 182 5.7
2014-15 2015-16 2016-17 2017-18	28-0 24-1 32-3 17-6	306/10.9 178/7.4 705/22.0 422/24.8	fg-fga 16-37 9-34 60-145 46-92 131-308	pct .432 .265 .414 .500	3-Point fg-fga 4-12 2-14 21-63 7-24 34-113	pct .333 .143 .333 .292	Joseph, I F-Throws ft-fta 15-28 15-23 41-57 28-47 99-155 Kiser, Jo	pct .536 .652 .719 .596 .639	off 9 8 28 16	Rebou def 19 15 65 62 161	28 23 93 78 222	1.0 1.0 2.9 4.6	pf 31 18 77 33	fo 1 0 2 0	ast 31 18 57 34	to 27 11 32 28	blk 3 0 10 0	stl 8 12 27 24	Scoring pts avg 51 1.8 35 1.5 182 5.7 127 7.5 395 3.9
2014-15 2015-16 2016-17 2017-18 TOTAL	28-0 24-1 32-3 17-6 101-10	306/10.9 178/7.4 705/22.0 422/24.8 1611/16.0	fg-fga 16-37 9-34 60-145 46-92 131-308	pct .432 .265 .414 .500 .425	3-Point fg-fga 4-12 2-14 21-63 7-24 34-113	pct .333 .143 .333 .292 .301	Joseph, I F-Throws ft-fta 15-28 15-23 41-57 28-47 99-155 Kiser, Jo	pct .536 .652 .719 .596 .639	off 9 8 28 16 61	Rebou def 19 15 65 62 161	28 23 93 78 222	1.0 1.0 2.9 4.6 2.2	pf 31 18 77 33 159	fo 1 0 2 0 3	31 18 57 34 140	to 27 11 32 28 98	blk 3 0 10 0 13	stl 8 12 27 24 71	Scoring avg pts avg 51 1.8 35 1.5 182 5.7 127 7.5 395 3.9 Scoring Scoring avg avg avg avg avg avg avg avg avg av
2014-15 2015-16 2016-17 2017-18 TOTAL	28-0 24-1 32-3 17-6 101-10	306/10.9 178/7.4 705/22.0 422/24.8 1611/16.0	fg-fga 16-37 9-34 60-145 46-92 131-308	pct .432 .265 .414 .500 .425	3-Point fg-fga 4-12 2-14 21-63 7-24 34-113	pct .333 .143 .333 .292 .301	Joseph, I F-Throws ft-fta 15-28 15-23 41-57 28-47 99-155 Kiser, Jo F-Throws ft-fta	pct .536 .652 .719 .596 .639 .59hn	off 9 8 28 16 61	Rebou def 19 15 65 62 161 Rebou	28 23 93 78 222	1.0 1.0 2.9 4.6 2.2	pf 31 18 77 33 159	fo 1 0 2 0 3 3	ast 31 18 57 34 140	to 27 11 32 28 98	blk 3 0 10 0 13	stl 8 12 27 24 71	Scoring pts avg 51 1.8 35 1.5 182 5.7 127 7.5 395 3.9 Scoring pts avg
2014-15 2015-16 2016-17 2017-18 TOTAL Season 2016-17 2017-18	28-0 24-1 32-3 17-6 101-10 gp-gs 25-1 14-3	306/10.9 178/7.4 705/22.0 422/24.8 1611/16.0 min/avg 245/9.8 237/16.9	fg-fga 16-37 9-34 60-145 46-92 131-308 Total fg-fga 18-32 14-29	pct .432 .265 .414 .500 .425 .563 .483	3-Point fg-fga 4-12 2-14 21-63 7-24 34-113 3-Point fg-fga 1-9 5-11	pct .333 .143 .333 .292 .301 pct .111 .455	Joseph, I F-Throws ft-fta 15-28 15-23 41-57 28-47 99-155 Kiser, Jo F-Throws ft-fta 8-10 18-26	pct .536 .652 .719 .596 .639 .59hn	off 9 8 28 16 61 17 16	Rebou def 19 15 65 62 161 Rebou def 36 34	nds tot 28 23 93 78 222 inds tot 53 50	1.0 1.0 2.9 4.6 2.2 avg 2.1 3.6	pf 31 18 77 33 159 pf 27 22	fo 1 0 2 0 3 3	ast 31 18 57 34 140	to 27 11 32 28 98 to 6 8	blk 3 0 10 0 13 blk 6 2	sttl 8 12 27 24 71 sttl 4 8	Scoring pts avg 51 1.8 35 1.5 182 5.7 127 7.5 395 3.9 Scoring pts avg 45 1.8 51 3.6
2014-15 2015-16 2016-17 2017-18 TOTAL Season 2016-17	28-0 24-1 32-3 17-6 101-10 gp-gs 25-1	306/10.9 178/7.4 705/22.0 422/24.8 1611/16.0 min/avg	fg-fga 16-37 9-34 60-145 46-92 131-308 Total fg-fga 18-32	pct .432 .265 .414 .500 .425 .	3-Point fg-fga 4-12 2-14 21-63 7-24 34-113 3-Point fg-fga 1-9	pct .333 .143 .333 .292 .301 .111 .455 .300	Joseph, I F-Throws ft-fta 15-28 15-23 41-57 28-47 99-155 Kiser, Jo F-Throws ft-fta 8-10 18-26 26-36	pct .536 .652 .719 .596 .639 .692 .722	off 9 8 28 16 61 17 16 33	Rebou def 19 15 65 62 161 Rebou def 36	28 23 93 78 222 ands tot	1.0 1.0 2.9 4.6 2.2 avg 2.1	pf 31 18 77 33 159	fo 1 0 2 0 3 3	ast 31 18 57 34 140	to 27 11 32 28 98 to 6	blk 3 0 10 0 13 blk 6	stl 8 12 27 24 71 stl 4	Scoristry pts avg 51 1.8 35 1.5 182 5.7 127 7.5 395 3.9 Scoristry pts avg 45 1.8
2014-15 2015-16 2016-17 2017-18 TOTAL Season 2016-17 2017-18	28-0 24-1 32-3 17-6 101-10 gp-gs 25-1 14-3	306/10.9 178/7.4 705/22.0 422/24.8 1611/16.0 min/avg 245/9.8 237/16.9	fg-fga 16-37 9-34 60-145 46-92 131-308 Total fg-fga 18-32 14-29	pct .432 .265 .414 .500 .425 .563 .483	3-Point fg-fga 4-12 2-14 21-63 7-24 34-113 3-Point fg-fga 1-9 5-11	pct .333 .143 .333 .292 .301 .111 .455 .300	Joseph, I F-Throws ft-fta 15-28 15-23 41-57 28-47 99-155 Kiser, Jo F-Throws ft-fta 8-10 18-26	pct .536 .652 .719 .596 .639 .692 .722	off 9 8 28 16 61 17 16 33	Rebou def 19 15 65 62 161 Rebou def 36 34	nds tot 28 23 93 78 222 inds tot 53 50	1.0 1.0 2.9 4.6 2.2 avg 2.1 3.6	pf 31 18 77 33 159 pf 27 22	fo 1 0 2 0 3 3	ast 31 18 57 34 140	to 27 11 32 28 98 to 6 8	blk 3 0 10 0 13 blk 6 2	sttl 8 12 27 24 71 sttl 4 8	Scoring pts avg 51 1.8 35 1.5 182 5.7 127 7.5 395 3.9 Scoring pts avg 45 1.8 51 3.6
2014-15 2015-16 2016-17 2017-18 TOTAL Season 2016-17 2017-18	28-0 24-1 32-3 17-6 101-10 gp-gs 25-1 14-3	306/10.9 178/7.4 705/22.0 422/24.8 1611/16.0 min/avg 245/9.8 237/16.9	fg-fga 16-37 9-34 60-145 46-92 131-308 Total fg-fga 18-32 14-29 32-61	pct .432 .265 .414 .500 .425 .563 .483	3-Point fg-fga 4-12 2-14 21-63 7-24 34-113 3-Point fg-fga 1-9 5-11	pct .333 .143 .333 .292 .301 .111 .455 .300	Joseph, I F-Throws ft-fta 15-28 15-23 41-57 28-47 99-155 Kiser, Jo F-Throws ft-fta 8-10 18-26 26-36 Linssen, M F-Throws	pct .536 .652 .719 .596 .639 .692 .722	off 9 8 28 16 61 17 16 33	Rebou def 19 15 65 62 161 Rebou def 36 34 70	nnds tot 28 23 78 222 nnds tot 53 50 103	1.0 1.0 2.9 4.6 2.2 avg 2.1 3.6	pf 31 18 77 33 159 pf 27 22	fo 1 0 2 0 3 3	ast 31 18 57 34 140	to 27 11 32 28 98 to 6 8	blk 3 0 10 0 13 13 blk 6 2 8	stl 8 12 27 24 71 stl 4 8 12	Scoring
2014-15 2015-16 2016-17 2017-18 TOTAL Season 2016-17 2017-18 TOTAL Season	28-0 24-1 32-3 17-6 101-10 gp-gs 25-1 14-3 39-4	306/10.9 178/7.4 705/22.0 422/24.8 1611/16.0 min/avg 245/9.8 237/16.9 482/12.4	fg-fga 16-37 9-34 60-145 46-92 131-308 Total fg-fga 18-32 14-29 32-61 Total fg-fga	pct .432 .265 .414 .500 .425 .563 .483 .525	3-Point fg-fga 4-12 2-14 21-63 7-24 34-113 3-Point fg-fga 1-9 5-11 6-20 3-Point fg-fga	pct .333 .143 .333 .292 .301 .111 .455 .300	Joseph, I F-Throws ft-fta 15-28 15-23 41-57 28-47 99-155 Kiser, Jo F-Throws ft-fta 8-10 18-26 26-36 Linssen, M F-Throws ft-fta	pct .536 .652 .719 .596 .639 .692 .722 .722	off 9 8 28 16 61 17 16 33 1	Rebou def 19 15 65 62 161 Rebou def 36 34 70	nnds tot 28 23 93 78 222 nnds tot 53 50 103 nnds tot	1.0 1.0 2.9 4.6 2.2 avg 2.1 3.6 2.6	pf 31 18 77 33 159 pf 27 22 49	fo 1 0 2 0 3 3 6 o 0 0 0 0 fo	ast 31 18 57 34 140 ast 16 13 29	to 27 11 32 28 98 to 6 8 14	blk 3 0 10 0 13 3 blk 6 2 8 blk	stl 8 12 27 24 71 stl 8 12 stl	Scoring pts avg 51 1.8 35 1.5 182 5.7 127 7.5 395 3.9 Scoring pts avg 45 1.8 51 3.6 96 2.5 Scoring pts avg
2014-15 2015-16 2016-17 2017-18 TOTAL Season 2016-17 2017-18 TOTAL	28-0 24-1 32-3 17-6 101-10 gp-gs 25-1 14-3 39-4	306/10.9 178/7.4 705/22.0 422/24.8 1611/16.0 min/avg 245/9.8 237/16.9 482/12.4	fg-fga 16-37 9-34 60-145 46-92 131-308 Total fg-fga 18-32 14-29 32-61	pct .432 .265 .414 .500 .425 pct .563 .483 .525	3-Point fg-fga 4-12 2-14 21-63 7-24 34-113 3-Point fg-fga 1-9 5-11 6-20	pct .333 .143 .333 .292 .301	Joseph, I F-Throws ft-fta 15-28 15-23 41-57 28-47 99-155 Kiser, Jo F-Throws ft-fta 8-10 18-26 26-36 Linssen, M F-Throws ft-fta 17-31	pct .536 .652 .719 .596 .639 .692 .722 .	off 9 8 28 16 61 17 16 33	Rebou def 19 15 65 62 161 Rebou def 36 34 70	nnds tot 28 23 93 78 222 nnds tot 53 50 103	1.0 1.0 2.9 4.6 2.2 avg 2.1 3.6 2.6	pf 31 18 77 33 159 pf 27 22 49	fo 1 0 2 0 3 3 fo 0 0 0 0	ast 31 18 57 34 140 ast 16 13 29	to 27 11 32 28 98 to 6 8 14	blk 3 0 10 0 13 13 blk 6 2 8	stl 8 12 27 24 71 stl 4 8 12	Scoring
2014-15 2015-16 2016-17 2017-18 TOTAL Season 2016-17 2017-18 TOTAL Season 2017-18 TOTAL	28-0 24-1 32-3 17-6 101-10 gp-gs 25-1 14-3 39-4 gp-gs 16-0	306/10.9 178/7.4 705/22.0 422/24.8 1611/16.0 min/avg 245/9.8 237/16.9 482/12.4	fg-fga 16-37 9-34 60-145 46-92 131-308 Total fg-fga 18-32 14-29 32-61 Total fg-fga 12-28	pct .432 .265 .414 .500 .425 .563 .483 .525 .	3-Point fg-fga 4-12 2-14 21-63 7-24 34-113 3-Point fg-fga 1-9 5-11 6-20 3-Point fg-fga 0-0	pct .333 .292 .301 .111 .455 .300 .000 .000	Joseph, I F-Throws ft-fta 15-28 15-23 41-57 28-47 99-155 Kiser, Jo F-Throws ft-fta 8-10 18-26 26-36 Linssen, M F-Throws ft-fta 17-31	pct .536 .652 .719 .596 .639	off 9 8 28 16 61 17 16 33 1 off 14 14	Rebou def 19 15 65 62 161 Rebou def 36 34 70	nnds tot 28 23 93 78 222 nnds tot 53 50 103 tot 40	1.0 1.0 2.9 4.6 2.2 avg 2.1 3.6 2.6	pf 31 18 77 33 1559 pf 27 22 49 pf 33	fo 1 0 2 0 3 3 fo 0 0 0 0 0 0 0 0 0 0 0 0 0 0 0 0 0 0	ast 31 18 57 34 140 ast 16 13 29	to 27 11 32 28 98 to 6 8 14 to 15	blk 6 blk 6	stl 8 12 27 24 71 stl 4 8 12 stl 12	Scoring pts avg 51 1.8 35 1.5 182 5.7 127 7.5 395 3.9 Scoring pts avg 45 1.8 51 3.6 96 2.5 Scoring pts avg 41 2.6
2014-15 2015-16 2016-17 2017-18 TOTAL Season 2016-17 2017-18 TOTAL Season 2017-18 TOTAL	28-0 24-1 32-3 17-6 101-10 gp-gs 25-1 14-3 39-4 gp-gs 16-0	306/10.9 178/7.4 705/22.0 422/24.8 1611/16.0 min/avg 245/9.8 237/16.9 482/12.4	fg-fga 16-37 9-34 60-145 46-92 131-308 Total fg-fga 18-32 14-29 32-61 Total fg-fga 12-28	pct .432 .265 .414 .500 .425 .563 .483 .525 .	3-Point fg-fga 4-12 2-14 21-63 7-24 34-113 3-Point fg-fga 1-9 5-11 6-20 3-Point fg-fga 0-0	pct .333 .292 .301 .111 .455 .300 .000 .000	Joseph, I F-Throws ft-fta 15-28 15-23 41-57 28-47 99-155 Kiser, Jo F-Throws ft-fta 8-10 18-26 26-36 Linssen, M F-Throws ft-fta 17-31 17-31	pct .536 .652 .719 .596 .639	off 9 8 28 16 61 17 16 33 1 off 14 14	Rebou def 19 15 65 62 161 Rebou def 36 34 70	nnds tot 28 23 93 78 222 nnds tot 53 50 103 tot 40 40	1.0 1.0 2.9 4.6 2.2 avg 2.1 3.6 2.6	pf 31 18 77 33 1559 pf 27 22 49 pf 33	fo 1 0 2 0 3 3 fo 0 0 0 0 0 0 0 0 0 0 0 0 0 0 0 0 0 0	ast 31 18 57 34 140 ast 16 13 29	to 27 11 32 28 98 to 6 8 14 to 15	blk 6 blk 6	stl 8 12 27 24 71 stl 4 8 12 stl 12	Scoring pts avg 51 1.8 35 1.5 182 5.7 127 7.5 395 3.9 Scoring pts avg 45 1.8 51 3.6 96 2.5 Scoring pts avg 41 2.6
2014-15 2015-16 2016-17 2017-18 TOTAL Season 2016-17 2017-18 TOTAL Season 2017-18 TOTAL Season 2017-18 TOTAL	28-0 24-1 32-3 17-6 101-10 gp-gs 25-1 14-3 39-4 gp-gs 16-0 16-0	306/10.9 178/7.4 705/22.0 422/24.8 1611/16.0 min/avg 245/9.8 237/16.9 482/12.4 min/avg 150/9.4 150/9.4	fg-fga 16-37 9-34 60-145 46-92 131-308 Total fg-fga 18-32 14-29 32-61 Total fg-fga 12-28 12-28 Total fg-fga	pct .432 .265 .414 .500 .425 .563 .483 .525 .pct .429 .429	3-Point fg-fga 4-12 2-14 21-63 7-24 34-113 3-Point fg-fga 1-9 5-11 6-20 3-Point fg-fga 0-0 0-0 3-Point fg-fga	pct .333 .143 .333 .292 .301 .111 .455 .300 .000 .000	Joseph, I F-Throws ft-fta 15-28 15-23 41-57 28-47 99-155 Kiser, Jo F-Throws ft-fta 8-10 18-26 26-36 Linssen, M F-Throws ft-fta 17-31 17-31 McMillan, M F-Throws ft-fta	pct .536 .652 .719 .596 .639 bhn	off 9 8 28 16 61 17 16 33 1	Rebou def 19 15 65 62 161 Rebou def 26 26 Rebou def	nnds tot 28 23 93 78 222 nnds tot 40 40 tot	1.0 1.0 2.9 4.6 2.2 2.1 3.6 2.6 avg 2.5 2.5	pf 31 18 77 33 159 pf 27 22 49 pf 33 33 33	fo 1 0 2 0 3 3 6 fo 0 0 0 0 6 fo 2 2 2	ast 31 18 57 34 140 ast 16 13 29 ast 6 6	to 27 11 32 28 98 to 6 8 14 to 15 15 15	blk 6 blk 6	stl 8 12 27 24 71 stl 4 8 12 12 12 stl	Scoristriction Scoristriction
2014-15 2015-16 2015-16 2016-17 2017-18 TOTAL Season 2016-17 2017-18 TOTAL Season 2017-18 TOTAL	28-0 24-1 32-3 17-6 101-10 gp-gs 25-1 14-3 39-4 gp-gs 16-0 16-0	306/10.9 178/7.4 705/22.0 422/24.8 1611/16.0 min/avg 245/9.8 237/16.9 482/12.4 min/avg 150/9.4 150/9.4	fg-fga 16-37 9-34 60-145 46-92 131-308 Total fg-fga 18-32 14-29 32-61 Total fg-fga 12-28 12-28 Total	pct .432 .265 .414 .500 .425 .563 .483 .525 .525 .	3-Point fg-fga 4-12 2-14 21-63 7-24 34-113 3-Point fg-fga 1-9 5-11 6-20 3-Point fg-fga 0-0 0-0	pct .333 .143 .333 .292 .301 .111 .455 .300 .000 .000	Joseph, I F-Throws ft-fta 15-28 15-23 41-57 28-47 99-155 Kiser, Jo F-Throws ft-fta 8-10 18-26 26-36 Linssen, M F-Throws ft-fta 17-31 17-31 McMillan, M F-Throws ft-fta 9-13	pct .536 .652 .719 .596 .639 bhn	off 9 8 28 16 61 17 16 33 1 off 14 14	Rebou def 19 15 65 62 161 Rebou def 26 26 Rebou	nnds tot 28 23 93 78 222 nnds tot 40 40 nnds	1.0 1.0 2.9 4.6 2.2 2.1 3.6 2.6 2.5 2.5	pf 31 18 77 33 159 pf 27 22 49 pf 33 33 33	fo 1 0 2 0 3 3 6 6 0 0 0 0 0 0 0 0 0 0 0 0 0 0 0	ast 31 18 57 34 140 ast 16 13 29 ast 6 6	to 27 11 32 28 98 to 6 8 14 to 15 15	blk 3 0 10 0 13 3 blk 6 2 8 blk 6 6	stl 8 12 27 24 71 stl 4 8 12 21 12 12	Scoring 1.8 35 1.5 1.8 2.7 7.5 3.9 3.9 Scoring pts avg 45 1.8 51 3.6 96 2.5 Scoring pts avg 41 2.6 41 2.6 41 2.6 Scoring Scoring Scoring Scoring 45 46 47 2.6 47 2.6 Scoring Scoring Scoring 45 3.6 46 47 47 47 47 47 47 4

Individual Career History

		1	Total		3-Point F-Throws			Rebo	unds								Scorii	ng		
Season	gp-gs	min/avg	fg-fga	pct	fg-fga	pct	ft-fta	pct	off	def	tot	avg	pf	fo	ast	to	blk	stl	pts	avg
2016-17	33-15	424/12.8	48-100	.480	0-3	.000	16-38	.421	24	47	71	2.2	75	2	25	36	17	4	112	3.4
2017-18	17-3	281/16.5	45-71	.634	0-0	.000	30-48	.625	26	39	65	3.8	42	1	15	36	7	4	120	7.1
TOTAL	50-18	705/14.1	93-171	.544	0-3	.000	46-86	.535	50	86	136	2.7	117	3	40	72	24	8	232	4.6
							Sorolla, J	aume												
			Total		3-Point	3-Point F-Throws				Rebo	unds								Scori	ng
Season	gp-gs	min/avg	fg-fga	pct	fg-fga	pct	ft-fta	pct	off	def	tot	avg	pf	fo	ast	to	blk	stl	pts	avg
2016-17	32-9	611/19.1	65-136	.478	0-1	.000	35-50	.700	51	89	140	4.4	63	1	21	26	30	5	165	5.2
2017-18	15-14	239/15.9	32-59	.542	0-1	.000	19-24	.792	28	26	54	3.6	30	0	4	13	10	5	83	5.5
TOTAL	47-23	850/18.1	97-195	.497	0-2	.000	54-74	.730	79	115	194	4.1	93	1	25	39	40	10	248	5.3
							Walker, T	evonr	1											
							wantor, r	CVOIII												
			Total		3-Point		F-Throw	s		Rebo	unds								Scorii	ng
Season	gp-gs	min/avg	fg-fga	pct	fg-fga	pct	ft-fta	pct	off	def	tot	avg	pf	fo	ast	to	blk	stl	pts	avg
2014-15	34-33	920/27.1	119-268	.444	27-79	.342	84-117	.718	37	78	115	3.4	62	0	57	52	3	37	349	10.3
2015-16	31-26	698/22.5	97-245	.396	28-92	.304	52-80	.650	28	76	104	3.4	75	2	50	41	3	24	274	8.8
2016-17	31-31	889/28.7	120-282	.426	29-100	.290	100-125	.800	45	130	175	5.6	91	2	40	41	1	41	369	11.9
2017-18	13-13	353/27.2	65-165	.394	21-69	.304	55-69	.797	15	52	67	5.2	26	0	19	20	0	27	206	15.8
TOTAL	109-103	2860/26.2	401-960	.418	105-340	.309	291-391	.744	125	336	461	4.2	254	4	166	154	7	129	1198	11.0