

Contact: AARON LEAVITT Aaron.Leavitt@valpo.edu **Office:** 219.464.6953 **Cell:** 219.476.6680 www.valpoathletics.com Valpo Sports Media Relations Athletics-Recreation Center 1009 Union Street Valparaiso IN 46383

2015-16 Schedule and Results

Date	Opponent	Time/Result
Nov. 3	Indianapolis (exhibition)	W 75-67
Nov. 13	IPFW	W 78-64
Nov. 15	Iona !	W 83-58
Nov. 17	at Rhode Island	W 58-55
Nov. 18	IU Kokomo !	W 78-40
Nov. 19	Trinity Christian !	W 89-42
Nov. 22	at #25/rv Oregon	L 73-67
Nov. 24	at Oregon State !	W 63-57
Nov. 28	at Ball State	L 69-66
Dec. 3	Belmont	W 61-57
Dec. 9	at Indiana State	W 69-63
Dec. 11	at Chicago State	W 71-53
Dec. 19	Missouri State	W 74-45
Dec. 28	at Belmont	L 85-81
Jan. 2	UIC *	W 75-47
Jan. 8	at Oakland *	W 84-67
Jan. 10	at Detroit *	W 92-74
Jan. 14	Milwaukee *	W 68-56
Jan. 16	Green Bay *	W 85-70
Jan. 18	at Youngstown State *	W 96-65
Jan. 22	at Wright State *	L 73-62
Jan. 24	at Northern Kentucky *	W 71-46
Jan. 28	Cleveland State *	W 77-52
Jan. 30	Youngstown State *	W 97-68
Feb. 6	at UIC *	W 73-55
Feb. 11	Northern Kentucky *	W 64-52
Feb. 13	Wright State *	L 61-59
Feb. 16	at Cleveland State *	W 66-43
Feb. 19	Oakland *	W 86-84
Feb. 21	Detroit *	W 90-74
Feb. 26	at Milwaukee *	W 80-76 (ot)
Feb. 28	at Green Bay *	W 70-68
Mar. 7	vs. Green Bay #	L 99-92 (ot)
Mar. 15	Texas Southern \$	W 84-73
Mar. 17	Florida State \$	W 81-69
Mar. 22	Saint Mary's \$	W 60-44
Mar. 29	vs. BYU \$	6 p.m.
Mar. 31	vs. George Washington/San Die	go St. \$6 p.m.

All times Central. Home games in bold and played at Athletics-Recreation Center. ! – Beaver Showcase (Campus sites) # - Horizon League Championship (Detroit, Mich.) \$ - 2016 Postseason NIT (Campus Sites/Madison Square Garden) * - indicates Horizon League game

#rv/-- Valparaiso (29-6, 16-2 Horizon) Game #36 - Tuesday, March 29 - 6 p.m. CT vs. BYU (26-10, 13-5 West Coast) Semifinals - 2016 Postseason NIT Madison Square Garden (19,812) - New York, N.Y.

Next Up in Crusader Basketball: The Valparaiso University men's basketball team finds itself one win away from the NIT title game as the Crusaders take to the court at Madison Square Garden Tuesday evening in the semifinals against BYU. One win shy of 30 victories on the season, Valpo is looking to advance to the NIT championship game for the first time in program history.

Last Time Out: The Crusaders punched their ticket to Madison Square Garden and the semifinals of the postseason NIT on Tuesday evening in front of a record-setting sellout crowd at the ARC, locking down defensively in the second half and limiting Saint Mary's to just 13 second-half points in a 60-44 victory over the Gaels in quarterfinal play. With the win, Valpo set new program records for wins in a season (29), home wins in a season (17) and postseason wins in a season (3).

Following the Crusaders: *TV* – ESPN – Bob Wischusen (PxP), Fran Fraschilla (Analyst) and Kaylee Hartung (Sideline Reporter)

Radio – Westwood One (National affiliates/Sirius XM channel 84) - Scott Graham (PxP) and Kelly Tripucka (Analyst)

WVUR (95.1 FM, Valparaiso) - Todd Ickow (PxP)

Links for the video, audio and live stats will be available at ValpoAthletics.com.

Head Coach Bryce Drew: Bryce Drew (123-48) is in his fifth season at the helm of the Crusader men's basketball program in 2015-16. In his first five years, Drew has led Valpo to four Horizon League regular season titles, two Horizon League tournament championships and five postseason berths, including a pair of NCAA Tournament appearances. The 2012, 2015 and 2016 HL Coach of the Year, Drew ascended to the head coaching position on May 17, 2011 after spending six seasons as an assistant and associate head coach with the Crusaders.

Series Notes: Tuesday's meeting is the third matchup all-time between Valpo and BYU. Both prior meetings came back in the 1940's, as the two squads split two contests - Valpo winning in 1946 and BYU winning in 1948. Tuesday will mark the second straight game for the Crusaders against a current West Coast Conference team, as the Crusaders defeated Saint Mary's last time out to improve their record against current WCC programs to 11-4.



@ValpoBasketball
#ValpoGameday
#GoValpo



Valpo Men's Basketball



Valparaiso University Men's Basketball

Contact: AARON LEAVITT Aaron.Leavitt@valpo.edu **Office:** 219.464.6953 **Cell:** 219.476.6680 www.valpoathletics.com

Valpo Sports Media Relations Athletics-Recreation Center 1009 Union Street Valparaiso IN 46383

@ValpoBasketball...

... in the @HorizonLeague preseason projections

- Valpo was picked to win the Horizon League in preseason polling, earning 36 of the 43 first-place votes.

- With the regular season title this year, the Crusaders have not finished worse than their preseason projection in the last six years.

- Junior Alec Peters was named to the preseason First Team All-League for a second straight season.

- Seniors Vashil Fernandez and Darien Walker and sophomore Tevonn Walker all earned spots on the preseason Second Team.

... notes from Saint Mary's

- With the win, the Crusaders set new school records for wins (29) and home wins (17) in a season.

- Valpo claimed the lead for good with a 16-0 run spanning the halftime break, turning a 31-24 deficit into a 40-31 lead.

- The Gaels went 0-for-10 with three turnovers in a nine-minute scoreless stretch - Saint Mary's was stuck on 31 points for 37 minutes in real time (including the 15-minute halftime break).

- Alec Peters paced Valpo in scoring for the tenth straight game and scored at least 20 points for the seventh straight outing, finishing with 20 points on 7-of-11 shooting and matching his career high with five assists.

- Vashil Fernandez finished with nine points, seven rebounds and six blocked shots in his final home game.

- Shane Hammink set a season best with eight rebounds.

- Valpo out-rebounded the Gaels 41-29 and surrendered just two second-chance points to Saint Mary's.

- Valpo is the first Horizon League squad to advance to the semifinals of the NIT in MSG since Detroit in 2001.

...notes from Florida State

- Hosting an ACC team for the first time in program history, the Crusaders never trailed, taking the lead for good 22 seconds into the game - Valpo did not trail in either of the first two NIT games.

- Alec Peters led the Crusaders in scoring for the ninth straight game, finishing with 26 points, and also paced the team in rebounding with nine boards.

- Shane Hammink came up one point shy of his career high with 18 points (6-9 FG) and didn't commit a turnover - the junior committed just one turnover in the first two NIT games.

Valpo assisted on 19 of its 26 field goals, led by six assists from senior Keith Carter.
Jubril Adekoya played a season high (against D-I opposition) 26 minutes, posting 11 points, five rebounds and five assists.

- For the second straight game, the Crusaders limited their opponent to 3-of-15 shooting from 3-point range.

...notes from Texas Southern

- The Crusaders never trailed against the Tigers, taking the lead for good 30 seconds into the game.

- Vashil Fernandez matched his own single-game blocked shots record with eight rejections, surpassing his own single-season record in the process as well.

- Fernandez approached a triple-double against TSU, finishing with eight points and a team-high 10 rebounds in addition to his eight blocks.

- Alec Peters paced Valpo with 28 points.

- Valpo won despite getting out-rebounded 39-35, just the second time this year the Crusaders have come out victorious when being out-rebounded.

The Crusaders finished with 16 assists against just seven turnovers - Keith Carter and Shane Hammink led the way with five assists apiece, the latter matching a season high.
Carter set a season best as well by scoring 17 points.

@BYUBasketball

- BYU enters Tuesday's NIT semifinal at 26-10 overall - the Cougars went 13-5 in West Conast Conference play this year.

- The Cougars advanced to MSG by virtue of home wins over UAB (97-79), Virginia Tech (80-77) and Creighton (88-82).

- BYU is just 10-8 away from home on the season.

- BYU is paced by the NCAA's all-time leader in triple-doubles, Kyle Collinsworth, who averages 15.2 points, 8.3 rebounds and 7.5 assists per game.

- Chase Fischer leads four Cougars in double figures with 18.3 points per game.

Welcome to New York

- This will mark the third time that the Crusaders have played in Madison Square Garden in program history.

- Valpo previously played in "The World's Most Famous Arena" twice in the mid-1940's against Long Island.

- The 1944-45 Crusaders, members of the Valparaiso University Athletics Hall of Fame as the "World's Tallest Team" and immortalized in a famous photo outside of MSG, defeated LIU on Dec. 9, 1944 by a 64-59 final.

- Ironically, the 1944-45 team - despite posting the best winning percentage in program history (21-3, .875) - was not awarded a berth into that season's NIT.

- LIU went on to beat Valpo at MSG the next season on Dec. 5, 1945, downing the Crusaders 60-40.

Most Wins Ever

- The victory over Saint Mary's on Tuesday was Valpo's 29th of the season, setting a new program single-season record for wins.

- Last year's squad won a then-program best 28 wins, finishing the year with a 28-6 overall record.

- Valpo enters the NIT semifinals with 29 wins, one of just nine programs in the nation with 29 or more victories as of the end of play Wednesday.

- The win over the Gaels also marked Valpo's 17th win of the season at the ARC (17-1), setting a new program record for home wins in a single year. - This year's Crusader team reached 20 victories with the win at UIC - the 19th team in Valpo men's basketball history to win at least 20 games and the fourth under Bryce Drew.

Shot Blocker Extraordinaire

- Senior center Vashil Fernandez, the anchor of the Crusader defense, ranks as the nation's most prolific shot-blocker this season.

- Fernandez leads the nation in both total blocks (111) and blocks/game (3.26) as of the end of play Wednesday.

- Fernandez's numbers are even more impressive when looking at advanced stats, as he leads the nation in block percentage at 14.30% - 1.26% better than Navy's Will Kelly, who ranks second nationally.

- Fernandez has blocked five or more shots in 11 games this season, including tying his own single-game record with eight rejections in the first round of the NIT versus Texas Southern.

- Fernandez is just five blocked shots away from matching the Horizon League single-season record for blocks, 116 set by Damian Eargle in 2011-12.

Peters Closing With a Flourish

- Junior forward Alec Peters has been at his best for the Crusaders in the last month of the season, and has moved into second place nationally (>20% possessions used) in Ken Pomeroy's Offensive Rating metric.

- Peters has scored at least 20 points in each of the last seven games.

- Over the last eight games, Peters is averaging 25.3 points and 10.3 rebounds per game on .563/.472/.850 shooting.

Peters was named a USBWA All-District V honoree - one of just 91 honorees nationwide - and was also a member of the Horizon League All-Tournament Team.
 Peters was named CBS Sports National Player of the Week Feb. 22 - the first player in program history to earn the honor from CBS Sports - and was chosen as American Sports Network National Player of the Week Feb. 29.

- Peters earned Horizon League Player of the Week honors from both the league office and College Sports Madness both weeks.

- With his efforts over the last month, Peters has moved into Valpo's single-season top-10 charts in both scoring and rebounding - the only player in Crusader history to rank in the top-10 in both categories for the same season.

Crusader Postseason History

- Valpo has set a new program best in the postseason by winning three games in this year's NIT.

 Previously, Valpo most famously won two games to reach the Sweet Sixteen of the 1998 NCAA Division I Men's Basketball Championship, and also won two games apiece in the 1962 and 1967 NCAA College Division Championships.



Contact: AARON LEAVITT Aaron.Leavitt@valpo.edu Office: 219.464.6953 Cell: 219.476.6680 www.valpoathletics.com Valpo Sports Media Relations Athletics-Recreation Center 1009 Union Street Valparaiso IN 46383

Horizon League Standings (as of Mar. 23) Horizon Overall Pct Team W-L W-L Pct. Valparaiso 16-2 .889 29-6 .829 Oakland 13-5 .722 21-11 .656 Wright State 13-5 .722 22-13 .629 Green Bay 11-7 .611 23-13 .639 Milwaukee .556 10-8 20-13 .606 Detroit 9-9 .500 16-15 .516 11-21 Youngstown State 6-12 .333 .344 Northern Kentucky 5-13 .278 9-21 .300 **Cleveland State** .281 4-14 .222 9-23 .167 .167 UIC 3-15 5-25

Horizon League in the Postseason

NCAA

Friday, March 18 (3) Texas A&M 92, (14) Green Bay 65

NIT

Tuesday, March 15 (1) Valparaiso 84, (8) Texas Southern 73

Thursday, March 17 **Valparaiso 81, (4) Florida State 69**

Tuesday, March 22 Valparaiso 60, (2) Saint Mary's 44

Tuesday, March 29 (**2**) **BYU vs. Valparaiso, 6 p.m.**

Saturday, March 31 Valparaiso vs. George Washington/San Diego St., 6 p.m.

Vegas 16 Monday, March 28 Oakland vs. Towson, 8 p.m. - In its third NIT appearance (2003, 2012), the Crusaders earned their first win in the tournament with the first-round win over Texas Southern.

- Valpo previously lost at Iowa in 2003 and lost at Miami in 2012.

- The Crusaders' last postseason victory prior to this season came in the first round of the 2008 CBI, when Valpo won at Washington.

Back in the Postseason

- With the Horizon League regular season title, the Crusaders secured a berth in the postseason NIT.

- Valpo was one of the 'First Four Out' of the NCAA Tournament, assuring the Crusaders a one seed in the NIT.

- This year is the sixth straight season Valpo has appeared in postseason play and the 15th time in the last 21 years.

- Every four-year senior class since the 1995 class has made at least one postseason trip.

Champions Again

- Valpo clinched a share of the Horizon League league regular season crown with the home win over Oakland, and secured the outright title two days later with the win over Detroit.

- The sweep of the Wisconsin road trip to close the year gave the Crusaders a 16-2 record in Horizon League play.

Valpo won the regular season crown by three games - the first Horizon League team to claim the title by three games or more since the undefeated 2009-10 Butler squad.
The Crusaders have now won four outright regular season titles in Bryce Drew's five years at the helm.

- Valpo has now claimed its conference regular season title in 13 of the last 22 seasons

- the Crusaders now have 16 regular season league titles total in program history.

Four in Five Years

- Valpo's stretch of four regular season titles in five years puts the Crusaders among the top spans of results in Horizon League history.

- Xavier won six regular season championships in an eight-year stretch, including five in six years (1987-88; 89-90; 90-91; 92-93; 93-94; 94-95).

- Butler won four straight regular season titles (1999-2003) and then had another five-year string of championships (2006-2011).

All-League Honorees

- Three Crusaders were honored with Horizon League postseason awards, all of whom earned repeat accolades.

- Head coach Bryce Drew earned Coach of the Year honors for the third time in his career (2011-12; 2014-15).

Drew joins Pete Gillen, Jim Crews, Barry Collier, Bruce Pearl and Todd Lickliter as the only coaches to be named Horizon League Coach of the Year at least three times.
Senior Vashil Fernandez was named Defensive Player of the Year for a second straight year - the first player in league history to earned the honor twice - and also repeated as a member of the league's All-Defensive Team.

- Junior Alec Peters was named a First Team All-Horizon League selection for the second straight season.

Look at the Record Book

- Both senior Vashil Fernandez and junior Alec Peters are moving up the Crusader record books in a number of categories.

- Beyond his school-record block total (now at 281 total blocks), Fernandez also ranks 11th in Crusader history with 664 career rebounds.

Media Relations Information

Requests to cover home men's basketball games should be made through Aaron Leavitt, Assistant Director of Athletics for Media Relations, by contacting 219.464.6953 or Aaron.Leavitt@valpo.edu . Press row seating is available at the ARC for working media only. Updated statistics and notes from both schools will be available in the media room.

During the week, all player and coach interview requests should be directed to Aaron Leavitt. Media planning to attend practice should call ahead to confirm practice time. Game-day interviews prior to the contest are not permitted. Coach Drew and requested players will be available following the game in the media room.



Contact: AARON LEAVITT Aaron.Leavitt@valpo.edu Office: 219.464.6953 Cell: 219.476.6680 www.valpoathletics.com

Valpo Sports Media Relations Athletics-Recreation Center 1009 Union Street Valparaiso IN 46383

- Fernandez also surpassed his own single-season blocked shots record in the NIT opener versus Texas Southern and now has 111 blocks this season.

- Meanwhile, Peters - in just his third season - enters Tuesday's game in fifth place in Crusader history with 1,652 career points - just 23 points shy of Lubos Barton for fourth position.

- Peters also ranks second in 3-point % (43.6%), fourth in 3-pointers made (227), sixth in free throw % (82.6%) and 10th in rebounding (685).

- In addition, senior Keith Carter moved into Valpo's all-time top-20 in assists earlier this year and now is tied for 15th in Crusader history with 290 career assists.

Peters has scored 649 points this year, third-most in a season in program history - the junior passed Bryce Drew's junior (617) and senior (613) years against Florida State and is just 13 points away from Dick Jones' 1966-67 season in second place.
He has already grabbed 294 rebounds as well, good for sixth in a single year and just five rebounds out of fifth position.

- Peters ranks sixth in a single season in 3-pointers made (87), eighth in free throws made (138) and ninth in field goals made (212).

- Carter has cracked the single-season top-10 for both assists (150, 8th) and steals (55, t-6th).

Challenging League Records

- This year's Crusaders have already broken a number of Horizon League records and are in position to potentially set a few others.

- Valpo set the league record for rebounds in league-only play against Detroit, surpassing 2008-09 Milwaukee's previous record of 689 - the Crusaders closed out the league slate with 785 rebounds in league play.

- With the end of the regular season, the Crusaders set new league records for (Valpo final mark in parentheses):

- League-only scoring margin, +13.2, 2009-10 Butler (+14.7)

- League-only rebounding average, 43.2, 1981-82 Loyola (43.6)

- League-only rebounding margin, +11.1, 1986-87 Loyola (+13.0)

- Other records the Crusaders could challenge include (Valpo current mark in parentheses):

- Overall scoring margin, +12.6, 2001-02 Butler (+13.5)

- Overall rebounding average, 41.8, 1990-91 Dayton (41.7)

Glance at the Rankings

- Valpo received three votes in the Mar. 14 AP top-25 poll, the eighth time in the last nine weeks the Crusaders have received votes, and have received votes in the coaches top-25 poll seven times.

- The Crusaders have received votes in 10 editions of the AP poll this season and picked up 30 points Jan. 18 - their highest total of points ever in the AP poll.

The Crusaders earned a season-high 16 points in the Jan. 18 poll, their highest regular-season tally in poll history (Valpo finished ranked #23 in the postseason poll in 1998).
As of Wednesday, Valpo ranked 35th in the nation in RPI.

- Following the road win over Detroit and subsequent results, the Crusaders moved up to #18 in Ken Pomeroy's rankings - their high-water mark this season.

- As of Wednesday, Valpo ranks #32 in the KenPom ratings.

- Valpo closed last season at #61 in the KenPom ratings - its highest year-end ranking was back in 2001-02 (#51).

Getting It Done With Defense

- One of the best defensive teams in the nation last season, the Crusaders have been even stronger defensively this season, highlighted by their effort against one of the nation's most efficient offensive teams in Saint Mary's.

- As of Wednesday, Valpo ranked seventh in the nation in Ken Pomeroy's adjusted defensive efficiency.

- In traditional stats, Valpo ranks ninth nationally in scoring defense (62.2 ppg) and third in field goal percentage defense (38.3%).

- Valpo has held 14 Division I opponents to one of their four worst offensive efficiencies of the season, including four to their worst performance.

- Valpo has given up 47 or fewer points seven times this season - the first time the program has done that in one season since the 1945-46 campaign.

Crashing the Glass

- Combined with their stellar defense has been a tremendous effort on the glass, as Valpo currently ranks sixth nationally with a +9.4 rebound margin.

- Valpo's +31 advantage at Youngstown State was its best against a Division I opponent in at least two decades.

- The Crusaders held the advantage on the glass in 17 of 18 Horizon League games, including a double-figure advantage 11 times.

- Valpo finished league play with an average edge on the boards of +12.9, while Alec Peters (9.2 rpg) and Vashil Fernandez (8.4 rpg) ranked 2-4 in the league in rebounding in league-only action.

Continued Success Within the League

- Valpo has been strong within Horizon League play since joining the league prior to the 2007-08 season.

- The Crusaders own a league record of 101-55 (.647) in nine years as a Horizon League member and have had just one sub-.500 season in league play.

- Valpo has captured four of the last five Horizon League regular season titles.

- In Bryce Drew's fifth season at the helm, the Crusaders are 65-19 (.774) within Horizon League play.

What's Back This Season

- If you said "everything", you'd be close – the Crusaders return nearly all their players from last year's record-setting squad.

- 10 of last year's 11 letterwinners returned for Valpo in 2015-16, comprising 98.8% of its scoring and rebounding and 98.3% of its minutes played from last year's squad.
- Forward David Chadwick, who averaged 2.3 points and 1.3 rebounds per game in 12 appearances last year, was the only loss from last season.

High Praise Entering the Year

- With the glut of returnees from last year's team, the Crusaders were on the receiving end of high praise from a myriad of national outlets entering the season.

- ESPN.com, SI.com, NBCSports.com, NCAA.com and CBSSports.com all listed

Valpo at or near the top of their respective top mid-major teams during the preseason. - The Crusaders were #35 in Ken Pomeroy's preseason ratings and were ranked #41 entering the year by CBSSports.com.

Valpo picked up five points in the preseason AP Top 25 poll.

- Individually, head coach Bryce Drew was tabbed one of 10 Coaches on the Rise by CBSSports.com's Jon Rothstein.

- Vashil Fernandez was listed among the nation's top-seven rim protectors by NCAA.com.

- Alec Peters is one of 20 players on the watch list for the Karl Malone Award, presented to the nation's top power forward, and is also on the watch list for the Lou Henson Award.

The International Flavor

- This year's squad continues the international pipeline that Valpo has cultivated over the past two decades.

- The Crusaders boast five international players on this year's roster from four different countries.

- Represented are Canada (Joseph, T. Walker), Croatia (Skara), Jamaica (Fernandez) and Netherlands (Hammink).

- Over the past two decades, Valpo has welcomed 31 international players from 18 different countries.

NBA Lineage

- Three members of this year's Crusader roster boast fathers who played at the highest level of pro basketball - in the NBA.

- Most notably, Derrik Smits' father, Rik, played 12 seasons with the Indiana Pacers and was an All-Star.

- Chandler Levingston Simon's father, Cliff Levingston, was an 11-year NBA vet who won two titles with the Chicago Bulls.

- Shane Hammink's father, Geert, was a 1993 first-round draft pick who played parts of three seasons in the NBA.

Bryce Drew

- Bryce Drew is in his fifth season as head coach of @ValpoBasketball and is in his 11th season overall on the coaching staff.

- Drew was named HL Coach of the Year in 2014-15, leading Valpo to a school-record 28 victories and the league regular season and tournament titles.



Contact: AARON LEAVITT Aaron.Leavitt@valpo.edu **Office:** 219.464.6953 **Cell:** 219.476.6680 www.valpoathletics.com Valpo Sports Media Relations Athletics-Recreation Center 1009 Union Street Valparaiso IN 46383

- In 2013-14, Drew led the Crusaders to $18\ {\rm wins}$ and their fourth straight postseason berth.

- In 2012-13, Drew guided Valpo to its second straight regular season title, its first tournament title and a then-school record 26 wins.

- Drew was named Horizon League Coach of the Year in 2011-12 in his first season as head coach, winning 22 games and the league regular season title.

- Drew was the first Crusader men's basketball Coach of the Year since 2001-02, when dad Homer won the honor in the Mid-Con.

- Drew ranks second among head coaches in program history in career wins.

- Prior to coaching, Drew spent seven seasons playing professionally, including six seasons in the NBA.

- Drew was a two-time Mid-Con MVP in his playing days with Valparaiso, helping the team to three NCAA tournament appearances.

- Drew hit "The Shot", a buzzer-beating 3-pointer in the first round of the 1998 NCAA tournament, to lift the Crusaders over Ole Miss.

- "The Shot" was named one of the top-35 All-Time Madness Moments by the NCAA as part of the celebration of 75 Years of March Madness.

#DrewFamilyDynasty

- Bryce is the third member of the Drew family to serve as head coach of the Valpo program.

- Father Homer was head coach from 1988-2002, and then returned to lead Valpo from 2003-11.

- Brother Scott (current head coach of Baylor) led the Crusaders during the 2002-03 season after nine seasons as an assistant under Homer.

- A Drew has been at the helm of the Crusaders for the last 27 years.

- The Drew family has combined to lead Valpo to 514 victories and 14 postseason appearances.

- Overall, the trio of Drews owns 1,033 collegiate victories over a combined 47 seasons of head coaching.

#CoachesWhoCanPlay

- Valpo boasts one of the nation's highest-scoring staffs, as a trio of coaches combined for 4,211 points during their D-I careers.

- Head coach Bryce Drew scored 2,142 points during his four-year career with the Crusaders.

- Assistant coach Roger Powell Jr. tallied 1,178 points during his four-year career with Illinois.

- Assistant coach Matt Lottich poured in 891 points over his four-year career at Stanford.

- Assistant coach Luke Gore also played collegiately at NAIA Bethel [Tenn.] College.

Alec Peters

- Peters repeated as a First Team All-Horizon League selection this year.

Peters was named a USBWA All-District V honoree - one of just 91 honorees nationwide - and was also a member of the Horizon League All-Tournament Team.
 Peters enters Tuesday second in the nation (>20% possessions) in Ken Pomeroy's Offensive Rating metric.

Peters has scored in double figures in 33 of 34 games this season, including most recently 20 points on 7-of-11 shooting in the NIT quarterfinal win over Saint Mary's.
Peters has scored 74 points in three NIT games so far.

Peters has scoled 74 points in three NT games so fail.
Peters has tallied 13 double-doubles this year, including most recently a 32-point, 12-rebound performance in the HL semifinal against Green Bay.

- Peters closed the regular season with 25 points and 15 rebounds at Green Bay - setting a new career high for rebounds.

- Peters was named Horizon League Player of the Week for a second straight week and American Sports Network National Player of the Week after averaging 24 points and 10.5 rebounds per game in wins over GB and Milwaukee.

- The previous week, Peters was named CBSSports.com National Player of the Week and Horizon League Player of the Week for a trio of double-doubles in three games, including a 32-point, 11-rebound performance in the win over Detroit.

- Peters posted 21 points and 13 rebounds in the win over Green Bay.

- Peters recorded new career highs with 39 points and 14 rebounds in the win at Detroit, earning league and mid-major Player of the Week honors.

- Peters matched a Valpo program record by going 6-of-6 from 3-point range in the win over Chicago State in a 26-point effort.

- Peters led all players with 28 points at Ball State, hitting five 3-pointers and matching a career high with 10 field goals made.

- Peters opened the season with game highs of 24 points and seven rebounds in the win over IPFW.

- Peters was named to the preseason First Team All-Horizon League this year after earning First Team All-League honors last season.

- Peters was also on the watch list for the Lou Henson Award, awarded to the nation's top mid-major player.

Peters was a First Team NABC All-District 12 honoree last year as a sophomore.
 Peters became the first player in Crusader history to reach the 1,000-point milestone

by the end of his sophomore year. - Peters led the Crusaders in 2014-15, averaging 16.8 points and 6.7 rebounds per game, both of which ranked among the top-six in the league.

- Peters finished ninth in the nation in Ken Pomeroy's Offensive Rating metric among players using at least 20% of their team's possessions.

- Peters was the Horizon League Championship tournament MVP last year and was an All-Freshman Team honoree in 2013-14.

Vashil Fernandez

- Fernandez repeated as Horizon League Defensive Player of the Year, the first twotime honoree in league history.

- Fernandez currently ranks atop the nation in block percentage (14.30%) and blocks/ game (3.26).

- Fernandez finished his final home game with nine points, seven rebounds and six blocks in the NIT quarterfinal win over Saint Mary's.

- Fernandez tied his own single-game record for blocked shots in the win over Texas Southern, tallying eight rejections, and broke his own single-season record with the third block against the Tigers.

- Fernandez approached a triple-double against TSU with eight points, 10 rebounds and eight blocked shots.

- Fernandez has blocked at least five shots 11 times this year.

- Fernandez threw down five dunks in the win over Oakland, finishing with 13 points and six rebounds.

- Fernandez broke Valpo's career blocked shots record at UIC as part of an eightpoint, nine-rebound, six-block performance.

- Fernandez registered 11 points and 13 rebounds for a double-double in the home win over YSU.

- Fernandez tallied his second consecutive double-double with 10 points and 12 rebounds in the win at Youngstown State.

- Fernandez was named #HLMBB Player of the Week following his performances in the wins over Milwaukee and Green Bay.

- Fernandez posted his second double-double of the year, finishing with 13 points (6-7 FG), 11 rebounds and five blocks in the win over Green Bay.

- Fernandez paced the Crusaders with a season-high 14 points and nine rebounds, hitting his first six field goals, in the Milwaukee win.

- Fernandez set a season best with 13 rebounds and blocked six shots in the Crusaders' home win over UIC.

- Fernandez finished just one block shy of his own single-game record versus Iona, registering seven blocks.

- Fernandez was named a Second Team All-Horizon League preseason honoree entering this season.

- Fernandez was granted a fourth season of athletic eligibility by the NCAA over the summer.

- Fernandez was the Horizon League Defensive Player of the Year in 2014-15, blocking a then school-record 98 shots.

- Fernandez ranked 11th in the nation in blocks/game and ranked sixth nationally in block percentage.

Darien Walker

- Walker scored 10 first-half points en route to finishing with 14 points in the NIT first-round win over Texas Southern.

- Walker scored 10 key first-half points and ended up with 15 points, including three 3-pointers, and seven rebounds in the overtime win at Milwaukee.

- Walker scored 12 points and grabbed five rebounds in wins at UIC and at home over Northern Kentucky.

- Walker hit five first-half 3-pointers en route to a team-best 17 points at Wright State.



Valparaiso University Men's Basketball

Contact: AARON LEAVITT Aaron.Leavitt@valpo.edu **Office:** 219.464.6953 **Cell:** 219.476.6680 www.valpoathletics.com

Valpo Sports Media Relations Athletics-Recreation Center 1009 Union Street Valparaiso IN 46383

- Walker went 4-for-5 from the 3-point line in tying for team-high honors with 18 points in the win at Youngstown State.

- Walker narrowly missed a double-double in the victory over Green Bay, coming off the bench with 10 points and nine rebounds.

- Walker scored 12 points in back-to-back Crusader wins over Indiana State and Chicago State.

- Walker hit three 3-pointers in an 11-point, three-steal effort at #25/rv Oregon.

- Walker led the Crusaders with 20 points versus Trinity Christian and also pulled down 10 rebounds.

Walker was a preseason Second Team All-League choice entering this season.
Walker was a finalist for the Riley Wallace Award last year, presented to the nation's top first-year transfer player.

- Walker averaged 10.7 points and 4.6 rebounds per game in his first year as a Crusader in 2014-15.

- Walker finished second on the team in scoring and third in rebounding, ranking among the league's top-20 in both categories.

Tevonn Walker

- Walker finished with 10 points and five rebounds in the win over Oakland.

- Walker hit a pair of 3-pointers in finishing with 13 points and five rebounds in the win at Cleveland State.

- Walker scored 21 points in the win at Detroit, going 8-of-10 from the foul line.

- Walker set a new career high with 24 points in the win at Oakland, going 6-of-8 from 3-point range.

- Walker scored all 13 of his points in the second half at Belmont.

- After missing four games, Walker returned to the lineup in the Missouri State win with 18 points and six rebounds.

- Walker tied for team-high honors with 15 points in the win at Oregon State and led the Crusaders with 14 points at #25/rv Oregon.

- Walker led the Crusaders against Iona with 17 points in just 20 minutes of action.

- Walker was a preseason Second Team All-League choice entering this season.

- Walker earned a spot on the Horizon League All-Freshman Team last year, averaging 10.3 points and 3.4 rebounds per game.

- Walker ranked third on the team in scoring and paced Valpo with 37 steals.

- A two-time league Freshman of the Week, Walker scored in double figures 19 times.

Keith Carter

- Carter posted 13 points, five rebounds and six assists in the Crusaders' second-round NIT victory over Florida State.

- Carter set a season high with 17 points in the NIT first-round win over Texas Southern and also dished out five assists.

- Carter tallied 15 points, four rebounds and five assists in the HL semifinal versus Green Bay.

- Carter finished with 10 points and seven assists, including the helper on the game-winning 3-pointer, in the regular season finale at Green Bay.

- Carter recorded 14 points, including the key 3-pointer late in overtime, five assists and three steals in the win at Milwaukee.

- Carter finished with 13 points, eight assists and a career high-tying five steals in the win over Detroit.

- Carter posted 13 points and handed out seven assists in the win over Oakland.

- Carter scored 10 points and dished out six assists in the home game versus Wright State.

- Carter matched his season high with 16 points and tied a career best with four 3-pointers in the win over NKU.

- Carter set a career high with five steals and handed out eight assists in the win at UIC.
- Carter led the Crusaders and matched his season high with 16 points (4-5 3PT) in the win at NKU, adding six rebounds as well.

- Carter handed out assists on each of Valpo's first five baskets and finished with seven assists in the win at Detroit.

- Carter narrowly missed a double-double in the win over Chicago State, scoring nine points and handing out a career-best nine assists.

- Carter scored 12 of his 14 points in the first half in the home win over Belmont.

- Carter scored in double figures in each of Valpo's first three D-I games this year, including 12 at Rhode Island.

- Carter appeared in 24 games as a junior in 2014-15, missing 10 games in the Horizon League season due to injury.

- Carter averaged 8.4 points, 3.5 rebounds and a team-high 3.7 assists/game.

- Carter paced the Crusaders in assists 15 times and scored in double figures on eight occasions.

E. Victor Nickerson

- Nickerson scored 13 points and grabbed four rebounds in a start in the HL semifinal against Green Bay.

- Nickerson scored seven points in the win over Oakland, including four points in a key stretch midway through the second half.

- Nickerson handed out a career-best five assists in the home win over YSU.

Nickerson posted eight points and four rebounds in the win at Youngstown State.
Nickerson scored all 15 points in the final 20 minutes of the win over Indiana State, while adding seven rebounds as well.

- Nickerson scored all of his 16 points in the second half at Ball State, matching a career high.

- Nickerson returned from offseason wrist surgery in the win over Iona, posting 10 points in 12 minutes off the bench.

- Nickerson appeared in 33 games in his first season as a Crusader in 2014-15, starting the last 17 games.

- Nickerson averaged 6.2 points per game and ranked second on the team with 64 total assists.

- Nickerson earned a spot on the Horizon League All-Tournament Team.

Jubril Adekoya

- Adekoya knocked down a pair of 3-pointers in an 11-point, five-rebound, five-assist effort in the win over Florida State in the second round of the NIT.

- Adekoya finished with 12 points in the win over Oakland, hitting a pair of 3-pointers, and also grabbed six rebounds.

- Adekoya stuffed the stat sheet in the win over Northern Kentucky with eight rebounds, five assists (a season high) and four steals (a career best).

- Adekoya tallied 11 points and six rebounds in the win at UIC.

- Adekoya set a new career best with three made 3-pointers en route to 16 points (6-8 FG) in the home win over Youngstown State.

- For the third time in his career, Adekoya scored in double figures at YSU, finishing with 12 points (4-5 FG, 4-4 FT).

- Adekoya posted eight points and six rebounds in the win over Milwaukee.

- Adekoya hit all four of his field goal attempts to finish with nine points at #25/rv Oregon.
- Adekoya scored a career-high 20 points on 8-of-10 shooting in the win over IU Kokomo.

- Adekoya posted eight points and a game-high seven rebounds off the bench versus IPFW.

- Adekoya was the Horizon League Sixth Man of the Year last season.

- Adekoya averaged 4.7 points and 4.2 rebounds per game as a sophomore, and shot 59.3% from the field during league-only play.

Shane Hammink

- Hammink came up one point shy of his season high, scoring 18 points on 6-of-9 shooting in the Crusaders' second-round NIT win over Florida State.

- Hammink totaled 11 points and matched a season-high with seven rebounds in the HL semifinal against Green Bay.

- Hammink knocked down the game-winning 3-pointer with 2.2 seconds to play at Green Bay, capping an 11-point night.

- Hammink finished with 12 points in the OT win at Milwaukee.

- Hammink hit all three of his 3-point attempts in scoring 14 points off the bench in the win over Detroit.

- Hammink went 5-of-6 from the floor for 12 points and handed out a season-high five assists in the win over Northern Kentucky.

- Hammink contributed 14 points off the bench in the win at NKU.

- Hammink set a new season best and led Valpo with 19 points at Belmont, hitting 7-of-11 from the field.

- Hammink tied for team-high honors with 15 points in the win at Oregon State, including three monster dunks.

- Hammink scored in double figures in four of his first five games as a Crusader, including 16 points in the win over Iona.

- Hammink is eligible to play this season after sitting out last year post-transfer from LSU and has two seasons of eligibility remaining.



2015-16 Valparaiso University Men's Basketball

Contact: AARON LEAVITT Aaron.Leavitt@valpo.edu

Office: 219.464.6953 Cell: 219.476.6680 www.valpoathletics.com Valpo Sports Media Relations Athletics-Recreation Center 1009 Union Street Valparaiso IN 46383

- Hammink scored in double figures in each of the Crusaders' five games on their summer trip to Canada.

David Skara

- Skara returned to action in the HL semifinal versus Green Bay, recording 10 points and five rebounds in 21 minutes. - Skara posted 10 points and five rebounds in the win at Detroit.
- Skara set a new career best with six assists and scored nine points in the win at Oakland.
- Skara hit 5-of-6 from the floor for 13 points while adding five rebounds at Belmont.
- Skara scored 12 points in 27 minutes of action in the win at Indiana State.
 Skara finished the season opener versus IPFW with 14 points and seven rebounds off the bench.

- Skara averaged 5.4 points and 3.2 rebounds per game in 2014-15 as a freshman.
- Skara was a member of the Horizon League All-Tournament Team after pacing Valpo with 12 points in the title game win over GB.

Max Joseph

- Joseph earned his first career start versus IU Kokomo, posting six points, seven rebounds and five assists.

- Joseph averaged 10.9 minutes per game over 28 appearances as a rookie in 2014-15.

- Joseph stepped into the backup point guard role in 10 games Keith Carter missed due to injury, playing 16.4 minutes/game and posting an assist/turnover ratio of better than 2-to-1.

Nick Davidson

- Davidson scored a career-best 13 points in 32 minutes in the win over IU Kokomo and handed out four assists.
- Davidson appeared in 15 games for the Crusaders as a sophomore in 2014-15.
- Davidson scored a season-high eight points at James Madison.

Lexus Williams

- Williams scored a season-high nine points in the win over TCC after tallying eight points/four assists vs. IUK.

- Williams has three seasons of eligibility remaining after receiving a medical redshirt last season for a knee injury.

- Williams was a Horizon League All-Newcomer Team selection as a freshman in 2013-14.

Chandler Levingston Simon

- Levingston Simon debuted for Valpo against IU Kokomo with four points and four rebounds.
- Levingston Simon sat out last season after transferring to Valpo from UMKC.
- Levingston Simon, a walk-on, has three seasons of eligibility remaining.

Derrik Smits

- Smits will redshirt the 2015-16 season as he undergoes surgery to repair two torn ligaments in his ankle.

- Smits, the lone true freshman on this year's team, was an Indiana All-Star last season at Zionsville H.S.
 Smits' father, Rik Smits, played 12 seasons in the NBA for the Indiana Pacers.

Superlatives

Double-Digit Scoring:

Valpo - 117. (Peters - 33; Carter - 18; Hammink - 16; D. Walker - 13: T. Walker - 13: Fernandez - 7; Adekoya - 6; Skara - 6; Nickerson - 4; Davidson - 1) Opponents - 91.

Double-Digit Rebounding:

Valpo - 22. (Peters - 13; Fernandez - 8; D. Walker - 1) Opponents - 11.

Double Doubles:

Valpo - 18. (Peters - 13; Fernandez - 4; D. Walker - 1) Opponents - 9.

Dunks:

Valpo - 86. (Fernandez - 36; Hammink - 23; Nickerson - 11; D. Walker - 8; Skara - 5; Peters - 3) Opponents - 24.

Valpo When...

20	15-16	Under Bryce Drew		2015-16	Under Bryce Drew
Playing at home	17-1	74-13	Outrebounding opponents	27-4	101-19
Playing on the road	12-4	43-31	Outrebounded by opponents	2-2	18-26
Playing at a neutral site	0-1	6-4	Outscoring opponents	29-0	123-0
Playing at night (5 p.m. or later local)	20-4	85-36	Outscored by opponents	0-6	0-48
Playing during the day (noon-4:59 p.m.)	8-2	35-12	Better FG% than opponents	26-0	108-13
Playing during the morning (before noor		3-0	Worse FG% than opponents	3-6	15-35
Leading at halftime	26-2	98-12	Better FT% than opponents	23-3	76-21
Tied at halftime	0-0	0-0	Worse FT% than opponents	5-3	44-26
Trailing at halftime	3-4	25-36			
Playing overtime	1-1	4-3	Fewer turnovers than opponents More turnovers than opponents	17-2 9-4	51-12 58-35
			More turnovers than opponents)-4	50-55
Playing in November	6-2	28-10	Scoring 80 or more points	12-2	39-6
Playing in December	4-1	22-12	Scoring 70-79 points	9-0	45-5
Playing in January	9-1	33-10	Scoring 60-69 points	7-3	30-12
Playing in February	7-1	31-8	Scoring less than 60 points	1-1	9-25
Playing in March	3-1	9-8			
			Opponents score 80 or more points	1-2	5-12
Playing on Sunday	5-1	16-7	Opponents score 70-79 points	5-2 7-2	23-12 33-18
Playing on Monday	1-2	4-4	Opponents score 60-69 points Opponents score less than 60 points	16-0	53-18 62-6
Playing on Tuesday	5-0	18-3	opponents score less than oo points	10-0	02-0
Playing on Wednesday	2-0	12-7	Game decided by 5 points or less	5-3	29-15
Playing on Thursday	6-0	14-5	Game decided by 6-10 points	2-2	24-11
Playing on Friday	5-1	20-11	Game decided by 11-15 points	6-1	22-12
Playing on Saturday	5-2	39-11	Game decided by more than 15 points	16-0	48-10

Valparaiso University Men's Basketball

Contact: AARON LEAVITT Aaron.Leavitt@valpo.edu **Office:** 219.464.6953 **Cell:** 219.476.6680 www.valpoathletics.com Valpo Sports Media Relations Athletics-Recreation Center 1009 Union Street Valparaiso IN 46383

2015-16 Valparaiso Men's Basketball Roster

#	Name	Pos.	Ht.	Wt.	Yr.
0	Keith Carter	G	6-1	180	Sr.
1	E. Victor Nickerson	G/F	6-8	185	R-Sr.
2	Tevonn Walker	G	6-2	200	So.
3	Max Joseph	G	6-1	210	So.
5	Darien Walker	G	6-3	220	Sr.
10	David Skara	F	6-8	205	So.
11	Shane Hammink	G	6-7	210	R-Jr.
14	Vashil Fernandez	F	6-10	260	R-Sr.
15	Lexus Williams	G	6-0	160	R-So.
21	Derrik Smits	С	7-1	235	Fr.
22	Nick Davidson	G	6-4	195	Jr.
23	Jubril Adekoya	F	6-7	230	Jr.
25	Alec Peters	F	6-9	230	Jr.
30	Chandler Levingston Simon	ı F	6-7	230	R-So.

Coaching Staff

Head Coach: **Bryce Drew** (Valparaiso, 1998) – 5th season Assistant Coaches: **Roger Powell Jr.** – 5th season; **Luke Gore** – 14th season; **Matt Lottich** – 3rd season Director of Basketball Operations: **Luke Simons** – 1st season Strength and Conditioning Coach: **Derek Bol** - 4th season

Valpo Versus BYU

Date	Site	W/L	Score
Jan. 5, 1946	Valparaiso, Ind.	W	72-58
Dec. 10, 1948	Valparaiso, Ind.	L	62-57
		_	
	All-time Series: Tied 1		
	At Valparaiso: Tied 1-	1	

_	
	Maywood, Ill./Proviso East [Saint Louis]
	Atlanta, Ga./Norcross [Charlotte]
	Montreal, Quebec/Vanier College
	Montreal, Quebec/Vanier College
	Chicago, Ill./Simeon [John A. Logan/Arizona Western]
	Zadar, Croatia/Ekonomska Skola Zadar
	Millingen aan de Rijn, Netherlands/Oakley College [LSU]
	Kingston, Jamaica/Princeton Day [Md.] Academy
	Chicago, Ill./Marist
	Zionsville, Ind./Zionsville
	Munster, Ind./Andrean
	Tinley Park, Ill./Andrew
	Washington, Ill./Washington
	Vernon Hills, Ill./Stevenson [UMKC]

Hometown/High School [Prev. School]

Pronunciation Guide

Jubril Adekoya: juh-BRILL add-uh-KOY-uh Vashil Fernandez: va-SHEEL Shane Hammink: HAM-ink David Skara: SKAR-uh Tevonn Walker: tuh-VONN (first syllable sounds like the Le in LeBron)

Among the Horizon League Leaders

Individual Leaders (among top 5)				
Keith Carter	Ast./TO Ratio	1st	3.0	
Keith Carter	Assists	3rd	4.4	
Keith Carter	Steals	4th	1.6	
Vashil Fernandez	Blocked Shots	1st	3.3	
Alec Peters	Rebounding	2nd	8.4	
Alec Peters	Free Throw Pct.	2nd	.853	
Alec Peters	3-Point Pct.	4th	.449	
Alec Peters	Scoring	5th	18.3	
Alec Peters	3-Pointers/Game	5th	2.5	
Tea	am Leaders (amon	g top 3)		
Scoring Defense 1st 62.5				
Scoring Margin		1st	+13.5	
Field Goal Pct. I	Defense	1st	.383	
Rebounding Offe	ense	1st	41.8	
Rebounding Mar	gin	1st	+9.5	
3-Point Pct. Defe	ense	2nd	.332	
Blocked Shots	2nd	4.6		
Free Throw Pct.	3rd	.723		
3-Pointers Made	3rd	8.1		
Steals		3rd	6.8	



Contact: AARON LEAVITT Aaron.Leavitt@valpo.edu **Office:** 219.464.6953 **Cell:** 219.476.6680 www.valpoathletics.com Valpo Sports Media Relations Athletics-Recreation Center 1009 Union Street Valparaiso IN 46383



Bryce Drew Head Coach 5th Season 123-48 overall and at Valpo Valparaiso, 1998

A two-time Horizon League Coach of the Year, Bryce Drew was named head coach of the Valparaiso men's basketball program in May of 2011 and is in his fifth season at the helm of the program in 2015-2016.

Drew navigated perhaps his toughest coaching job during the 2014-2015 season, leading the Crusaders to the top of the league despite returning less than half his scoring from the previous year and losing his incumbent starting point guard to injury over the summer. The 2014-2015 campaign saw the Crusaders set a new program single-season record with 28 wins. Along

the way, Valpo earned its third Horizon League regular season title and second league tournament crown in Drew's four seasons, earning Drew Coach of the Year honors for the second time, and returned to the NCAA Tournament for the second time in the last three years. He guided Alec Peters to a First Team All-League campaign, while also coaching the league's Defensive Player of the Year (Vashil Fernandez) and Sixth Man of the Year (Jubril Adekoya), as well as an All-Freshman selection (Tevonn Walker).

Drew reloaded the Valpo program entering the 2013-2014 campaign, as despite returning less than 25% of the scoring from the previous year's squad, the Crusaders won 18 games and earned their fourth consecutive postseason berth. Drew coached a First Team All-League and an All-District selection in Lavonte Dority, while a pair of members of the Crusaders' talented freshman class earned Horizon League All-Freshman Team accolades.

Drew guided the Crusaders to their second straight Horizon League regular season title during the 2012-2013 season and also led Valpo to its first Horizon League Championship crown, returning the Crusaders to the NCAA Tournament for the first time since 2004. Along the way, Valpo won a school-record 26 games, including a record 16 victories at the ARC and a Division I-best 10 true road victories. Drew guided four players who earned postseason honors from the Horizon League, including a pair of All-District honorees in Ryan Broekhoff and Kevin Van Wijk.

Drew led Valpo to 22 victories in his rookie season at the helm of the program, including a 14-4 mark in Horizon League play to capture the league regular season title by two games. He also guided the Crusaders to the Postseason NIT. Drew was honored as the Horizon League Coach of the Year for his efforts on the bench, while he coached two First Team All-League selections in Van Wijk and Broekhoff, the latter of whom was named the league Player of the Year and an Honorable Mention All-American.

Drew, the most decorated player in Crusader men's basketball history, spent the six seasons prior to his hiring as head coach as a member of the Valparaiso coaching staff, including the previous five years as associate head coach. Drew, who helped guide Valpo through their transition into a top-ten league in the Horizon League, became just the fourth new head coach of the Crusader men's basketball program in the last 31 years.

As a student-athlete, Drew cemented himself as the best player in Valparaiso men's basketball history. Drew, who arrived at Valpo after earning Indiana Mr. Basketball honors and being named Indiana Gatorade Player of the Year in 1994, began his career by garnering Mid-Continent Conference Newcomer of the Year and Mid-Con Tournament MVP honors as a freshman. Drew, a four time All-Conference honoree, shined during the conference tournaments, earning All-Tournament Team honors each of his four seasons and picking up three Mid-Continent Conference Tournament MVP awards. He was also twice decorated as Mid-Con Most Valuable Player, one of only four players to be so honored twice in their career. Drew's career culminated as a senior by being named a Third Team All-American by the Basketball Times.

Drew led the Crusaders to four Mid-Continent Conference regular season championships, four tournament titles and three trips to the NCAA Tournament. Drew, the career leader in points (2,142), three-point field goals (364) and assists (626) at Valpo, etched his name into the American consciousness in 1998 when he hit "The Shot" in the first round of the NCAA Tournament to beat Ole Miss. The play, in which Drew caught a tip pass from teammate Bill Jenkins off a full-court feed from Jamie Sykes, won Drew an ESPY award and gave Valpo its first NCAA Tournament win in school history, propelling the Crusaders to the Sweet Sixteen.

Drew also excelled internationally during his time on the court with the Crusaders, playing for the gold-medal winning Team USA at the World University Games in 1997. Following his collegiate career, Drew again made school history when the Houston Rockets drafted him with the 16th pick in the 1998 NBA Draft, the first time a Crusader had been chosen in the first round. Drew's NBA career lasted six seasons with the Rockets, Chicago Bulls, and Charlotte and New Orleans Hornets, with his best season coming in 2000-2001 when he started 41 games for the Bulls, averaging 6.3 points and 3.9 assists per game. A prolific shooter, Drew set a Hornet record when he connected on nine consecutive three-point attempts. He competed in the postseason twice as a pro, with Houston in 1999 and with Charlotte in 2002.

Over the course of his NBA career, Drew scored over 1,000 points and made 37% of his three-point attempts. In 1999, he was honored by the NBA with the Henry P. Iba Citizen Athlete Award for sportsmanship. Drew played alongside 12 NBA All-Stars during his time in the NBA, including three players who were named among the Top 50 NBA Players of All Time. He also played under a quintet of head coaches who have combined for five NBA Championship rings. Following his six seasons in the NBA, Drew played professionally overseas for a season, playing for Reggio Calabria (Italian Serie A) and Pamesa Valencia (Spanish Liga ACB) before returning to the States to join the Crusader coaching staff.

Drew is twice a member of the Valparaiso University Hall of Fame, as he was inducted as an individual in 2003 and as part of the 1997-1998 Sweet Sixteen team in 2009. He also has been honored as one of the 150 most influential people in Valparaiso University's 150 years.

Drew graduated from Valparaiso in 1998 with a bachelor's degree in sports management and a minor in business. He and his wife Tara reside in Valparaiso with their son, Bryson.

Valparaiso University Men's Basketball

Contact: AARON LEAVITT Aaron.Leavitt@valpo.edu **Office:** 219.464.6953 **Cell:** 219.476.6680 www.valpoathletics.com Valpo Sports Media Relations Athletics-Recreation Center 1009 Union Street Valparaiso IN 46383

#0 Keith Carter Guard * 6'1" * 180 lbs. * Senior Maywood, III. * Proviso East [Saint Louis]



2015-16: Opened season with 10 points, four assists and three steals in Nov. 13 win over IPFW, pacing Crusaders in latter two categories ... scored 11 points (3-5 FG) and tied for team-high honors with five assists against just one turnover in win over Iona Nov. 15 ... scored all 12 of his points at Rhode Island Nov. 17 in the second half, going 4-for-4 from the field in the final 20 minutes ... dressed, but DNP-CD Nov. 18 versus IU Kokomo ... scored five points and grabbed five rebounds in Nov. 19 win over Trinity Christian ... scored eight points and

Nov. 18 versus 10 Kokomo ... scored five points and grabbed five rebounds in Nov. 19 win over Trinity Christian ... scored eight points and grabbed seven rebounds Nov. 22 at #25/rv Oregon ... finished with five points, five rebounds and game-high four assists in win at Oregon State Nov. 24 ... posted seven points, five rebounds and four assists at Ball State Nov. 28 ... scored 12 of his 14 points in the first half, helping Valpo to four-point halftime lead in win over Belmont Dec. 3 ... knocked down a pair of 3-pointers in scoring seven points at Indiana State Dec. 9 ... narrowly missed a double-double in win at Chicago State Dec. 11, finishing with nine points and nine assists ... set new career high for assists against the Cougars and also matched career best with four steals ...scored eight points and dished out seven assists in Dec. 19 win over Missouri State ... scored 16 points and handed out five assists Dec. 28 at Belmont ... paced the Crusaders with 15 points (5-8 FG; 3-5 3PT) and added four assists and three steals in Jan. 2 win over UIC ... tied for game-high honors with six assists and added nine points Jan. 8 in win at Oakland ... assisted on Valpo's first five baskets and finished with seven assists in Jan. 216 win over Green Bay ... matched season high with 16 points, four rebounds and three assists Jan. 30 in win over Youngstown State ... set new career high with five steals and handed out eight assists in Feb. 3 win at UIC ... tied season high with team-best 16 points in Feb. 11 win over Northern Kentucky ... finished with seven assists in your oakland Feb. 19 while also blocking two shots ... posted 13 points, four rebounds, eight assists and five steals on Senior Day Feb. 21 against Detroit - matching his career high for steals and coming up just one assist shy ... continued his strong run of play with 14 points, including the key 3-pointer with under 40 seconds remaining in overtime, five rebounds, five assists on the game-winning 3-pointer, in Feb. 28 win at Green Bay to close regular seaso

2014-15: Appeared in 24 games as a junior, starting on 17 occasions ... averaged 8.4 points, 3.5 rebounds and a team-high 3.7 assists per game ... also added 30 steals, second best on the team ... scored in double figures on eight occasions ... led Valpo in assists 15 times ... posted 10 points on 4-of-5 shooting versus IU South Bend Nov. 19 ... set career high with seven assists in win over Arkansas-Pine Bluff on Nov. 21 ... matched career best with seven assists in win at Eastern Kentucky Dec. 3 ... scored 15 points in win over Drake to kick off Challenge in Music City Nov. 28 ... tallied a career-best four steals in win over Murray State the next night, a mark he would match against New Mexico (Dec. 6) and at IPFW (Dec. 20) ... scored 12 points and grabbed seven rebounds Dec. 10 versus Trinity International ... pulled down eight boards and dished out five assists in victory over Ball State Dec. 13 ... scored in double figures five straight games Dec. 20-Jan. 4, including season-best 18-point efforts at IPFW (Dec. 20) and Oakland (Jan. 2) ... went 7-of-11 from the field against the Mastodons, including a perfect 4-of-4 performance from 3-point range ... also connected on four triples against the Golden Grizzlies ... ended string of consecutive double-figure games with 15-point, 10-rebound double in win over Youngstown State Jan. 4, his first career double-double and a career-high rebounding effort ... also handed out four assists without a turnover against the Penguins ... missed 10 games due to injury suffered late in win over YSU, returning Feb. 15 at Milwaukee ... scored eight points, including career-best five free throws (5-6), grabbed seven rebounds and dished out six assists in win over Green Bay Mar. 10 in Horizon League title game ... recorded five assists against just one turnover in NCAA Tournament game against Maryland Mar. 20.

2013-14: Sat out first semester due to NCAA transfer regulations ... debuted for the Crusaders Dec. 21 against Southeastern, scoring eight points and handing out five assists ... appeared in each of the season's final 22 games, averaging 5.7 points and 2.3 assists per game ... connected at a 40% rate from 3-point range on the season ... scored career-high and team-best 19 points Jan. 2 in come-from-behind win over UIC, going 7-of-8 from the field ... scored in double figures three times on the year, also positing 10 points apiece at Oakland (Jan. 4) and against Milvaukee (Jan. 18) ... also grabbed season-best five rebounds at Oakland ... tallied at least four assists on six occasions, including a season-high six helpers versus Youngstown State (Feb. 22) ... registered seven points and five assists without committing a turnover in CIT game against Columbia Mar. 18.

2012-13 (Saint Louis): Appeared in three games for the Billikens as a freshman while dealing with an injury ... scored six points in 21 minutes against Eastern Illinois and three points in 14 minutes versus USC Upstate ... also saw action against Santa Clara ... transferred to Valpo prior to the start of the spring semester.

Prep: A four-year letterwinner for the Pirates ... runner-up for Illinois Mr. Basketball 2012 ... a first-team All-State honoree from both the Associated Press and Chicago Tribune as a senior ... helped lead Proviso East to a runner-up finish in the 4A state championship and a 32-1 record during his final season ... averaged more than 20 points and five assists per game as a senior ... earned All-Conference honors his junior and sophomore seasons ... named MVP of the Proviso West Tournament his senior year after averaging more than 17 ppg during the four-game tourney ... played AAU basketball for Next Level Performance.


CAREER HIGHS (at Valpo)		Personal: Keith is the son of Keith Carter Sr. and	2015-16 SEASON HIGHS		
Points	19, UIC (1/2/14)	Rosalyn Martin major is sports management.	Points	17, Texas Southern (3/15/16)	
Rebounds	10, Youngstown St. (1/4/15)		Rebounds	7, at Oregon (11/22/15)	
Assists	9, at Chicago St. (12/11/15)		Assists	9, at Chicago St. (12/11/15)	
Steals	5, twice (M.R. 2/23/16)		Steals	5, twice (M.R. 2/23/16)	
Blocks	2, Oakland (2/19/16)		Blocks	2, Oakland (2/19/16)	
FG Made	7, three times (M.R. 1/2/15)		FG Made	6, five times (M.R. 3/15/16)	
3PT Made	4, five times (M.R. 2/26/16)		3PT Made	4, three times (M.R. 2/26/16)	
FT Made	6, Florida St. (3/17/16)		FT Made	6, Florida St. (3/17/16)	

Valparaiso University Men's Basketball

Contact: AARON LEAVITT Aaron.Leavitt@valpo.edu

Office: 219.464.6953 Cell: 219.476.6680 www.valpoathletics.com Valpo Sports Media Relations Athletics-Recreation Center 1009 Union Street Valparaiso IN 46383

#1 E. Victor Nickerson G/F * 6'8" * 185 lbs. * R-Senior Atlanta, Ga. * Norcross [Charlotte]



2015-16: Did not dress in season opener versus IPFW Nov. 13 ... returned sooner than expected from offseason wrist surgery Nov. 15 in win over Iona, scoring 10 points (3-6 FG, 4-4 FT) in 12 minutes of action off the bench ... grabbed four rebounds in Nov. 17 victory at Rhode Island ... played career-high 35 minutes Nov. 18 against IU Kokomo, pulling

down career-best nine rebounds to go with four points ... finished with five points and three rebounds in Nov. 19 win over Trinity Christian ... scored seven points in 18 minutes off the bench in Nov. 24 win at Oregon State ... started for the first time this season Nov. 28 at Ball State, tying his career best with 16 points - all of which came in the second half ... also tallied five rebounds and four assists against the Cardinals ... scored nine points and grabbed six rebounds in Dec. 3 win over Belmont ... tied for team-high honors with 15 points in win at Indiana State Dec. 9, scoring all 15 points in the second half ... set a new career high with eight made free throws against the Sycamores while also grabbing seven rebounds ... missed three games Dec. 19-Jan. 2 due to injury ... returned to action Jan. 8 at Oakland ... played team-high 23 minutes in Jan. 18 win at Youngstown State, posting eight points and four rebounds ... handed out three assists in Jan. 28 win over Cleveland State ... set a new career high with five assists Jan. 30 in home victory over Youngstown State ... did not travel to Feb. 16 game at Cleveland State due to injury ... tallied seven points, five of which came on free throws, three rebounds and two steals in Feb. 19 win over Oakland ... made first start of league play Feb. 21 in win over Detroit on Senior Day ... scored seven points at Green Bay in Feb. 28 win ... scored 13 points and grabbed four rebounds Mar. 7 in HL semifinal against Green Bay ... scored seven points in just eight foul-plagued minutes Mar. 17 in second-round NIT win over Florida State, including six straight in key second-half run.

2014-15: Appeared in 33 games in his first season in a Crusader uniform ... started each of the season's final 17 games ... averaged 6.2 points per game ... second on the team with 64 assists ... scored in double figures five times ... led Valpo in scoring three times and in assists on eight occasions ... posted strong effort in second game for the Crusaders at Missouri on Nov. 16, playing 17 minutes off the bench and scoring a team-high 12 points (4-5 FG; 3-3 FT) ... handed out four assists in win over Maine Nov. 23, a season-high mark he would match against Goshen (Dec. 21) and in the Horizon League Championship semifinal win versus Cleveland State (Mar. 7) ... hit 4-of-5 field goal attempts for eight points in just 11 minutes in win over Portland Nov. 30 ... grabbed a season-best six rebounds in back-to-back games Dec. 20 at IPFW and Dec. 21 against Goshen ... scored 10 points and grabbed five boards in nationally-televised league showdown at Green Bay Jan. 23 scored 10 points again Jan. 31 at UIC ... set a season best with 16 points in home win over Oakland Feb. 8, going 7-of-11 from the floor ... named to the Horizon League All-Tournament Team after scoring 11 points in title game win over Green Bay Mar. 10 ... locked down on defense in the tournament as well, helping to limit Trey Lewis and Keifer Sykes to a combined 24 points on 29 field goal attempts ... scored eight points in NCAA Tournament game against Maryland Mar. 20 ... member of Horizon League Academic Honor Roll.

2013-14: Sat out season due to NCAA transfer regulations ... retained two seasons of eligibility.

Charlotte: Appeared in 30 games for the 49ers as a sophomore in 2012-13 ... made 15 starts ... averaged 5.8 points and 2.6 rebounds per game ... scored a career-high 18 points and grabbed a career-best nine rebounds at St. Bonaventure, one of five double-figure scoring efforts on the season ... played in 30 games as a freshman in 2011-12, averaging nearly 17 minutes per game.

Prep: A four-year letterwinner for the Blue Devils ... led Norcross to Georgia 5A state title as a senior ... an Honorable Mention All-State selection, as well as First Team All-Metro and First Team All-County honors ... led team with 15 points in state title game victory ... also helped squad to state championship as a freshman in 2008, as well as quarterfinal appearances as a sophomore and as a junior ... appeared in ESPN's Top 100 ranking of

1 1	<i>,</i> 1	11 1	5 11	1 0
CAREER HIGHS (at Valpo)		players in his class; was ranked as 17th-best	2015	-16 SEASON HIGHS
Points	16, twice (M.R. 11/28/15)	small forward in the nation.	Points	16, at Ball St. (11/28/15)
Rebounds	9, IU Kokomo (11/18/15)		Rebounds	9, IU Kokomo (11/18/15)
Assists	5, Youngstown St. (1/30/16)	Personal: E. Victor is the son of Stephanie	Assists	5, Youngstown St. (1/30/16)
Steals	2, 10 times (M.R. 12/9/15)	Nickerson earned bachelor's degree in	Steals	2, four times (M.R. 12/9/15)
Blocks	2, Youngstown St. (1/4/15)	digital media in May of 2015 currently	Blocks	1, twice (M.R. 1/28/16)
FG Made	7, Oakland (2/8/15)		FG Made	4, three times (M.R. 3/7/16)
3PT Made	2, vs. Maryland (3/20/15)	administration.	3PT Made	1, six times (M.R. 3/7/16)
FT Made	8, at Indiana St. (12/9/15)		FT Made	8, at Indiana St. (12/9/15)

Valparaiso University Men's Basketball

Contact: AARON LEAVITT Aaron.Leavitt@valpo.edu **Office:** 219.464.6953 **Cell:** 219.476.6680 www.valpoathletics.com Valpo Sports Media Relations Athletics-Recreation Center 1009 Union Street Valparaiso IN 46383

#2 Tevonn Walker Guard * 6'2" * 200 lbs. * Sophomore Montreal, Quebec, Canada Vanier College



2015-16: Opened season with eight points in Nov. 13 win over IPFW ... paced Valpo with 17 points (5-8 FG, 6-6 FT) in just 20 minutes of action and handed out three assists in win over Iona Nov. 15 ... finished with 12 points on 6-of-11 shooting and five rebounds in Nov. 17 win at Rhode Island ... played just eight minutes in Nov. 18 victory over IU Kokomo, scoring five points ... scored 10 points on 3-of-4 shooting in just 15 minutes of action Nov. 19 against Trinity Christian ... scored team-high 14 points at #25/rv Oregon Nov.

22 ... tied for team-high honors in Nov. 24 win at Oregon State, scoring 15 points while adding four rebounds and two steals ... missed four games Nov. 28-Dec. 11 due to injury ... returned to action in Dec. 19 win over Missouri State, setting season bests with 18 points and six rebounds ... matched career high with three 3-pointers made against the Bears ... scored 13 points, all in the second half, Dec. 28 at Belmont ... posted new career best with five assists and tied season high with six rebounds in Jan. 2 win over UIC ... set new career high with 24 points Jan. 8 in win at Oakland, going 6-of-8 from 3-point range to double previous career best for 3-pointers made ... also pulled down season-best seven rebounds in the win over the Golden Grizzlies ... scored 21 points in Jan. 10 win at Detroit, going 6-of-14 from the floor and 8-of-10 from the foul line ... matched career best for free throws made against the Titans ... became first Valpo player on the season to score 20+ points in back-to-back games ... scored 11 points and grabbed six rebounds in Jan. 14 win over Milwaukee ... tallied season highs with nine rebounds and three steals in Jan. 18 win at Youngstown State ... scored 10 points and grabbed four rebounds in Jan. 24 win at Northern Kentucky ... finished with seven points, four rebounds and three assists in home win over Youngstown State Jan. 30 ... scored 13 points and grabbed five rebounds in Feb. 16 win at Cleveland State ... registered 10 points and five rebounds in win over Oakland Feb. 19 ... came off bench for first time in league play Feb. 21 in win over Detroit, posting six points, three rebounds and three assists ... missed Mar. 7 HL semifinal versus Green Bay and Mar. 15 NIT opener against Texas Southern due to injury suffered in regular season finale ... returned to action Mar. 17 in second-round NIT win over Florida State, playing 13 minutes ... scored six points in 16 minutes of action in Mar. 22 NIT quarterfinal win over Saint Mary's.

2014-15: Appeared in all 34 games in his freshman season at Valpo, making 33 starts ... named to the Horizon League All-Freshman Team ... averaged 10.3 points and 3.4 rebounds per game ... ranked third on the team in scoring and led the Crusaders with 37 steals ... finished the season 14th in the league in steals, 15th in free throw percentage and 20th in scoring ... scored in double figures 19 times ... led Valpo in scoring three times and in assists on seven occasions ... opened career with 16-point effort in win over East Tennessee State Nov. 14, going 8-of-8 from the free throw line ... posted season-high four steals Nov. 21 against Arkansas-Pine Bluff, a mark he matched Feb. 15 at Milwaukee ... scored 16 points in just 17 minutes of action in win over Maine Nov. 23 ... recorded season-best four assists in back-to-back games Dec. 20 at IPFW and Dec. 21 versus Goshen ... poured in season-high 22 points at Oakland in Horizon League opener Jan. 2, going 8-of-13 from the field ... named Horizon League Freshman of the Week Jan. 5 ... pulled down a Valpo season-best 13 rebounds at Green Bay Jan. 23 ... scored in double figures in six consecutive games Jan. 26-Feb. 15 ... scored 19 points and extender with 12 points and six rebounds ... two of his points against the Panthers came on a fast-break dunk over Milwaukee's 6'10'' JJ Panoske, a play which. 15 at Milwaukee with 12 points and six rebounds ... two of his points against the Panthers came on a fast-break dunk over Milwauke's 6'10'' JJ Panoske, a play which. 15 at Milwaukee with 12 points and six rebounds ... two of his field goal attempts in regular season title-clinching win at Cleveland State Feb. 27 ... matched season high with three 3-pointers in the NCAA Tournament against Maryland Mar. 20, finishing with 14 points.

Prep: Most recently played for Vanier College ... one of just ten players named to the CCAA All-Canadian Team in 2013-14 ... ranked eighth in his class by Hoopstars Canada and tenth by North Pole Hoops ... named RSEQ Player of the Year last year and repeated as a member of the RSEQ First Team All-Star squad ... teamed up with fellow Crusader Max Joseph to lead 2013-14 Cheetahs to a 16-2 record in the regular season and the RSEQ league championship ... Vanier went on to win Provincial Championship as well and advanced to bronze medal match at CCAA National Championship ... led the league and ranked 14th nationally, averaging 20.8 points per game ... finished fourth in the league with 2.6 steals/game as well ... averaged 16.4 points/game, fourth-best in the league, in 2012-13 ... helped Vanier to seventh-place finish nationally in 2011-12 ... named team MVP each of his final two seasons ... previously played at Lauren Hill Academy, where he was team MVP and helped to three straight championships ... also played football, where he was an All-League running back ... played AAU for Brookwood Elite (2012-2013) and Red Rush (2009-2011).

Personal: Tevonn is the son of Alicea Walker ... major is marketing with a computer science minor.

CAREER HIGHS		2015-16 SEASON HIGHS
Points	24, at Oakland (1/8/16)	Points 24, at Oakland (1/8/16)
Rebounds	13, at Green Bay (1/23/15)	Rebounds 9, at Youngstown St. (1/18/16)
Assists	4, twice (M.R. 12/21/14)	Assists 5, UIC (1/2/16)
Steals	4, twice (M.R. 2/15/15)	Steals 3, at Youngstown St. (1/18/16)
Blocks	1, six times (M.R. 2/13/16)	Blocks 1, three times (M.R. 2/13/16)
FG Made	8, at Oakland (1/2/15)	FG Made 7, twice (M.R. 1/8/16)
3PT Made	6, at Oakland (1/8/16)	3PT Made 6, at Oakland (1/8/16)
FT Made	8. twice (M.R. 1/10/16)	FT Made 8. at Detroit (1/10/16)

Valparaiso University Men's Basketball

Contact: AARON LEAVITT Aaron.Leavitt@valpo.edu

Office: 219.464.6953 Cell: 219.476.6680 www.valpoathletics.com Valpo Sports Media Relations Athletics-Recreation Center 1009 Union Street Valparaiso IN 46383

#3 Max Joseph Guard * 6'1" * 210 lbs. * Sophomore Montreal, Quebec, Canada Vanier College



2015-16: Grabbed two rebounds and handed out two assists in Nov. 13 season-opening win over IPFW ... pulled down five rebounds and set career best with five assists while committing just one turnover in victory over Iona Nov. 15 ... earned first career start Nov. 18 against IU Kokomo, playing 35 minutes ... scored six

points, matched career high with five assists and set new career high with seven rebounds against the Cougars ... matched career best with nine points Nov. 19 in win over Trinity Christian, including a 4-for-4 effort from the foul line ... posted two points, two assists, one rebound and one steal Jan. 18 in victory at Youngstown State ... scored six points, including going 4-of-5 at the foul line, and tallied a steal in Jan. 30 win over Youngstown State ... hit a pair of shots from the field for four points in Feb. 16 win at Cleveland State.

2014-15: Appeared in 28 games in his first season as a Crusader ... averaged 10.9 minutes per game off the bench ... debuted Nov. 14 against East Tennessee State with three points in 14 minutes ... played 22 minutes against IU South Bend Nov. 19, grabbing four rebounds and handing out three assists ... scored seven points, grabbed four rebounds and tallied four steals - the latter two season highs - in win over Trinity International Dec. 10 ... stepped up as the backup point guard following Keith Carter's injury, averaging 16.4 minutes per game in the 10 games Carter missed, nine of which were Valpo wins ... had assist-to-turnover ratio of better than 2-to-1, committing just nine turnovers in 164 minutes, during that stretch ... had season-best nine points in season-high 26 minutes of playing time in win over UIC Jan. 8, going a perfect 3-of-3 from the field, including two 3-pointers ... also grabbed three rebounds and dished out three assists against the Flames ... also had three assists Jan. 10 versus Cleveland State, Jan. 20 at Youngstown State and Jan. 31 at UIC ... went on Athletes in Action trip to Poland during summer of 2015.

Prep: Joined forces with fellow Crusader Tevonn Walker at Vanier College last year ... helped Cheetahs to a 16-2 record in the regular season and the RSEQ league championship ... Vanier went on to win Provincial Championship as well and advanced to bronze medal match at CCAA National Championship ... earned First Team All-Star honors at the national tournament ... a RSEQ Second Team All-Star ... averaged 10 points, 5.9 rebounds and 3.4 assists per game, the latter mark ranking fifth in the league ... led league in assist/turnover ratio and ranked second in free throw percentage (76.4%) ... won Provincial title as well in 2012 while at Ahuntsic and helped squad to fifth-place finish nationally ... previously played for the Parc Ex Knights ... ranked 22nd in his class nationally by North Pole Hoops ... played AAU basketball for Brookwood Elite.

Personal: Max is the son of Nadege Joseph ... undecided on major.

CAREER HIGHS **Points** 9, twice (M.R. 11/19/15) Rebounds 7, IU Kokomo (11/18/15) Assists Steals **Blocks**

5, twice (M.R. 11/18/15) 4, Trinity International (12/10/14) 1, three times (M.R. 1/31/15) FG Made 3, twice (M.R. 1/8/15) **3PT Made** 2, UIC (1/8/15) 4, twice (M.R. 1/30/16) FT Made

2015-16 SEASON HIGHS

Points	9, Trinity Christian (11/19/15)
Rebounds	7, IU Kokomo (11/18/15)
Assists	5, twice (M.R. 11/18/15)
Steals	3, Iona (11/15/15)
Blocks	
FG Made	2, three times (M.R. 2/16/16)
3PT Made	1, twice (M.R. 11/19/15)
FT Made	4, twice (M.R. 1/30/16)

Valparaiso University Men's Basketball

Contact: AARON LEAVITT Aaron.Leavitt@valpo.edu **Office:** 219.464.6953 **Cell:** 219.476.6680 www.valpoathletics.com Valpo Sports Media Relations Athletics-Recreation Center 1009 Union Street Valparaiso IN 46383

#5 Darien Walker Guard * 6'3" * 220 lbs. * Senior Chicago, III. * Simeon [John A. Logan/Arizona Western]



5, Green Bay (1/16/16)

2015-16: Grabbed a pair of rebounds in season opener against IPFW Nov. 13 ... scored four points in win over Iona Nov. 15 ... led the Crusaders with nine rebounds in win at Rhode Island Nov. 17 ... did not dress Nov. 18 against IU Kokomo (ankle) ... returned to starting lineup Nov. 19 in win over Trinity Christian, finishing one point off his career high with 20 points and also grabbing 10 rebounds for a double-double ... hit nine shots from the field against the Trolls, setting a new career best ... posted 11 points, hitting three 3-pointers,

and tallied a career-best three steals Nov. 22 at #25/rv Oregon ... paced Crusaders with eight rebounds Nov. 28 at Ball State ... scored 12 points and grabbed three rebounds Dec. 9 in win at Indiana State ... knocked down four 3-pointers for 12 points in win Dec. 11 at Chicago State ... also handed out four assists against the Cougars ... hit a pair of triples in six-point, four-rebound effort in Dec. 19 victory over Missouri State ... scored 11 points off the bench Jan. 2 in league-opening win over UIC ... chipped in eight points and seven rebounds Jan. 8 in win at Oakland ... scored seven second-half points in Jan. 10 win at Detroit ... knocked down a pair of first-half 3-pointers in Jan. 14 win over Milwaukee ... narrowly missed a double-double in win over Green Bay Jan. 16, finishing with 10 points and nine rebounds off the bench ... drained four first-half 3-pointers, going 4-of-5 from downtown in sharing for team-high honors with 18 points in win at Youngstown State Jan. 18 ... connected on five first-half 3-pointers, scoring 15 of Valpo's 25 first-half points, and finished with team-high 17 points at Wright State Jan. 22 ... scored 12 points and grabbed five rebounds in return to Chicago Feb. 6 in win at UIC ... registered 12 points and five rebounds for the second straight game in Feb. 11 win over Northern Kentucky ... scored 10 points in just 14 minutes Feb. 13 against Wright State ... started on Senior Day in Feb. 21 win over Detroit, finishing with seven points and four rebounds ... scored 10 key first half-point en route to a 15-point, seven-rebound effort off the bench in overtime win at Milwaukee Feb. 26 ... went 3-for-4 from 3-point range against the Panthers ... finished with eight points and five rebounds Feb. 28 at Green Bay ... scored 14 points in start in NIT opener, 10 of which came in the first half, against Texas Southern Mar. 15 ... tallied eight points and handed out a pair of assists in Mar. 22 NIT quarterfinal win over Saint Mary's.

2014-15: Appeared in all 34 games in his first season as a Crusader, starting on 29 occasions ... national finalist for the Riley Wallace Award, presented annually to the nation's top first-year transfer player ... averaged 10.7 points and 4.6 rebounds per game ... ranked second on the team in scoring and third in rebounding, and was among the top-20 in the Horizon League in both categories ... finished year 11th in the league in 3-point percentage (36.1%) ... scored in double figures 21 times ... led Valpo in scoring four times, in rebounding in six games and in assists on seven occasions ... opened career at Valpo with a bang, scoring 20 points and grabbing eight rebounds in a win over East Tennessee State on Nov. 14 ... went 5-of-7 from downtown in the season-opening win, a season-high for made triples ... scored in double figures in all three of Valpo's wins at the Challenge in Music City Nov. 28-30, earning All-Tournament Team honors ... averaged 16.7 points per game in the three victories, shooting better than 54% from the floor and hitting eight 3-pointers ... led Valpo with 19 points in the tournament-opening win over Drake Nov. 28 ... hit 4-of-5 3-point attempts the next night en route to 18 points in a rout of Murray State ... grabbed nine rebounds in win over Goshen Dec. 21 ... handed out season-best seven assists Dec. 29 at James Madison in winning effort ... went 7-of-8 from the foul line down the stretch in Horizon League win over Youngstown State Jan. 4, finishing with 12 points and eight rebounds ... scored in double figures six straight games Jan. 2-20 ... posted first double-double as a Crusader Jan. 31 at UIC, going for 11 points and 12 rebounds ... scored the net for season-high 21 points versus Detroit Feb. 4, a mark he would match at Detroit on Feb. 25 ... over last seven games of regular season, averaged 15 points per game on 48.5% shooting from the 3-point line ... posted 18 points on 6-of-9 shooting in win at Milwaukee Feb. 15 ... closed out regular season with 13 points and eight reb

2013-14 (John A. Logan): A First Team All-Region 24 and First Team All-Conference selection ... ranked among team leaders, averaging 13.4 points and 5.5 rebounds per game ... shot at a 50% clip from the floor and 77.4% from the foul line ... helped team to 20-win season.

2012-13 (Arizona Western): Averaged 11.1 points and 4.4 rebounds per game ... helped AWC to 25 victories and a spot in the nation's top-25.

FT Made

7, Youngstown St. (1/4/15)

Prep: A two-year letterwinner for the Wolverines ... helped the Chicago Public League powerhouse to back-to-back Illinois class 4A state titles ... played AAU basketball for Meanstreets (2009-2010), Warriors (2008) and Chicago Hawks (2007).

		Personal: Darien is the son of Felton and Ruby		
CAREER HIGHS (at Valpo)		Walker major is communication.	2015-16 SEASON HIGHS	
Points	21, twice (M.R. 2/25/15)		Points	20, Trinity Christian (11/19/15)
Rebounds	12, at UIC (1/31/15)		Rebounds	10, Trinity Christian (11/19/15)
Assists	7, at James Madison (12/29/14)		Assists	4, at Chicago St. (12/11/15)
Steals	3, at Oregon (11/22/15)		Steals	3, at Oregon (11/22/15)
Blocks	2, Youngstown St. (1/4/15)		Blocks	1, three times (M.R. 1/8/16)
FG Made	9, Trinity Christian (11/19/15)		FG Made	9, Trinity Christian (11/19/15)
3PT Made	5, twice (M.R. 1/22/16)		3PT Made	5, at Wright St. (1/22/16)

FT Made

Valparaiso University Men's Basketball

Contact: AARON LEAVITT Aaron.Leavitt@valpo.edu **Office:** 219.464.6953 **Cell:** 219.476.6680 www.valpoathletics.com Valpo Sports Media Relations Athletics-Recreation Center 1009 Union Street Valparaiso IN 46383

#10 David Skara Forward * 6'8" * 205 lbs. * Sophomore Zadar, Croatia Ekonomska Skola Zadar



2015-16: Played 27 minutes off the bench in season-opening win over IPFW, scoring 14 points and tying for game-high honors with seven rebounds ... did not travel with Valpo to Rhode Island Nov. 17 due to injury (ankle) ... did not dress for Nov. 18 or Nov. 19 games ... dressed for #25/rv Oregon game Nov. 22 and Oregon State game Nov. 24, but did not

play in either contest ... returned to action Nov. 28 at Ball State, but played just three minutes, handing out an assist ... saw 26 minutes off the bench in Dec. 3 win over Belmont, scoring seven points and grabbed five rebounds ... pulled down pair of offensive rebounds on single possession with under two minutes to play against the Bruins, going back up and converting a 3-point play following the second board ... scored 12 points on 4-of-6 shooting off the bench in Dec. 9 win at Indiana State ... went 5-of-6 from the floor for 13 points and added five rebounds Dec. 28 at Belmont ... made first start of season Jan. 2 in win over UIC, scoring nine points ... matched career high and tied for game-high honors with six assists to go with nine points in Jan. 8 win at Oakland ... finished with 10 points (4-6 FG) and five rebounds in Jan. 10 victory at Detroit ... went 4-for-6 from the field for eight points Jan. 14 in home win over Milwaukee ... tallied eight points and grabbed three offensive boards in Jan. 28 win over Cleveland State ... posted seven points, five rebounds and three assists Feb. 15 versus Wright State ... knocked down a pair of 3-pointers as part of a 9-point, 3-assist effort at Cleveland State in Feb. 16 victory ... injured early in Feb. 19 game against Oakland, did not dress for Feb. 21, 26 or 28 games ... returned to action in HL semifinal against Green Bay Mar. 7, finishing with 10 points and five rebounds in 21 minutes off the bench ... chipped in seven points in NIT opener Mar. 15 versus Texas Southern.

2014-15: Appeared in all 34 games for the Crusaders as a freshman, making the majority of his appearances off the bench ... earned one start, making first career starting appearance Dec. 10 against Trinity International ... averaged 5.4 points and 3.2 rebounds per game as a rookie ... tied for third on the team in both assists (60) and blocked shots, and ranked second with an .809 free throw percentage ... scored in double figures on eight occasions ... led Valpo in scoring twice, rebounding three times and assists in five games ... earned All-Tournament Team honors at the Horizon League Champion-ship as he led Valpo with 12 points in its 54-44 title game win over Green Bay ... went 5-for-8 from the floor in the win over the Phoenix and hit a pair of 3-pointers ... debuted Nov. 14 against East Tennessee State with 11 points and five rebounds in 15 minutes off the bench ... scored season-bigh nine rebounds in win at Eastern Kentucky Dec. 3 ... scored 11 points in his start against Trinity International ... filled up stat sheet in win over Goshen Dec. 21, posting nine points, seven rebounds and four assists ... grabbed seven rebounds in Horizon League win at Wright State Jan. 17 ... scored 14 points on 4-of-5 shooting from the field and a perfect 5-of-5 effort from the foul line Jan. 26 in win over Milwaukee ... played a season-high 29 minutes in win over Oakland Feb. 8, scoring 14 points to match his season high within league play ... handed out four assists without committing a turnover in NCAA Tournament game against Maryland Mar. 20.

Prep: Attended Ekonomska Skola Zadar in Croatia ... represented Croatia at the 2012 FIBA U17 World Championship, helping team capture bronze medal ... appeared in four games at the U17 World Championship, scoring ten points and grabbing five rebounds in a win over South Korea ... played final prep season for Don Bosco Prep (formerly MEPBA) in Indiana, averaging 16 points and eight rebounds per game.

Personal: David is the son of Mladen and Slavica Skara ... major is international business.

CAREER HIGHS		2015-	16 SEASON HIGHS
Points	17, IU South Bend (11/19/14)	Points	14, IPFW (11/13/15)
Rebounds	9, at Eastern Kentucky (12/3/14)	Rebounds	7, IPFW (11/13/15)
Assists	6, twice (M.R. 1/8/16)	Assists	6, at Oakland (1/8/16)
Steals	3, Detroit (2/4/15)	Steals	1, 10 times (M.R. 2/16/16)
Blocks	2, four times (M.R. 11/13/15)	Blocks	2, IPFW (11/13/15)
FG Made	6, IU South Bend (11/19/14)	FG Made	5, twice (M.R. 12/28/15)
3PT Made	2, eight times (M.R. 3/7/16)	3PT Made	2, four times (M.R. 3/7/16)
FT Made	5, Milwaukee (1/26/15)	FT Made	4, twice (M.R. 1/8/16)

Valparaiso University Men's Basketball

Contact: AARON LEAVITT Aaron.Leavitt@valpo.edu **Office:** 219.464.6953 **Cell:** 219.476.6680 www.valpoathletics.com

Valpo Sports Media Relations Athletics-Recreation Center 1009 Union Street Valparaiso IN 46383

#11 Shane Hammink Guard * 6'7" * 210 lbs. * R-Junior Millingen aan de Rijn, Netherlands Oakley College [LSU]



2015-16: Debuted Nov. 13 against IPFW, scoring 10 points, including a 6-of-8 effort from the foul line ... exploded for 16 points in just 18 minutes off the bench in win over Iona Nov. 15 ... went 4-of-6 from the floor, including two 3-pointers, and 6-of-8 from the foul line for the second straight game ... also tied for team-high honors with seven rebounds ...

did not dress for Nov. 18 or Nov. 19 games (suspension) ... scored 10 points and handed out a team-high four assists Nov. 22 at #25/rv Oregon ... shot 6-of-9 from the field in tying for team-high honors with 15 points Nov. 24 in win at Oregon State ... also grabbed six rebounds against the Beavers ... threw down a trio of monster dunks in first half to spark Valpo to nine-point halftime lead at OSU ... tallied four points, three rebounds and two assists in win at Indiana State Dec. 9 ... posted seven points and four rebounds and tied season-high with three steals Dec. 11 in win at Chicago State ... went 7-of-11 from the field for team-high 19 points off the bench Dec. 28 at Belmont ... scored 13 points in 22 minutes in league-opening win over UIC Jan. 2... posted nine points and four rebounds in win over Milwaukee Jan. 14... went 4-for-5 from the floor and from the foul line for 12 points in Jan. 16 victory against Green Bay ... scored 14 points in 21 minutes off the bench Jan. 26 in win at Northern Kentucky ... knocked down a pair of 3-pointers in 10-point, three-assist effort Jan. 28 in victory against Cleveland State ... hit 5-of-6 from the field, including pair of 3-pointers, in 12-point performance Feb. 11 in win over Northern Kentucky ... also handed out a season-best five assists against the Norse ... made first start as a Crusader in Feb. 16 win at Cleveland State ... posted 11 points and three assists in Feb. 19 win over Oakland ... went 5-of-7 from the floor, including a perfect 3-of-3 mark from 3-point range, for 14 points in Feb. 21 victory against Detroit ... tallied 12 points on 5-of-7 shooting inside the arc in overtime win at Milwaukee Feb. 26 ... scored 11 points, knocking down game-winning 3-pointer with 2.2 seconds to play, in Feb. 28 win at Green Bay ... played season-high 41 minutes in HL semifinal Mar. 7 against Green Bay, finishing with 11 points and matching season best with seven rebounds ... went for five points, five rebounds and five assists - matching his season high in assists - in Mar. 15 NIT opener versus Texas Southern ... finished one point off his season high, posting 18 points on 6-of-9 shooting and hitting both of his 3-point attempts, in second-round NIT win over Florida State Mar. 17 ... scored six points and pulled down a season-best eight rebounds Mar. 22 in NIT quarterfinal victory over Saint Mary's.

2014-15: Sat out season as a redshirt ... maintained two seasons of eligibility.

Summer of 2014: Key component of the Netherlands' team at Division B of the FIBA U20 European Championship ... averaged 10.9 points and a team-best 6.0 rebounds per game as the Dutch went 5-1 in group play at the tournament ... later received his first call-up to the Dutch senior squad as the team prepared for European Championship qualifiers ... made his senior international debut in a friendly against the Czech Republic in early August, chipping in six points and six rebounds.

International: Has worked his way up through the Netherlands' youth teams over the years ... played for the Oranje at the U16 European Championship in 2009 (10.9 ppg, 6.3 rpg) and 2010 (17.8 ppg, 8.9 rpg) ... moved up to the U18 European Championship squad in 2011 (12.7 ppg, 7.3 rpg) and 2012 (11.5 ppg, 7.4 rpg) ... made his mark playing for the Canarias Basketball Academy, as he was named Tournament MVP at the 2012 U23 Tournament in Tourcoing, France, averaging 14 points per game ... also was tabbed Best Defensive Player at the 2012 Nike Euroleague International Junior Classification Tournament in Kaunas, Lithuania.

LSU: Appeared in 47 games over his two seasons with the Tigers, scoring 74 points and grabbing 64 rebounds ... scored in double figures twice.

Personal: Shane is the son of Geert and Rhonda Hammink father was drafted in the first round	2015-	16 SEASON HIGHS
(26th overall) by the Orlando Magic in the 1993 NBA Draft father played 11 years of professional	Points	19, at Belmont (12/28/15)
basketball, including stints with the Magic and Golden State Warriors.	Rebounds	8, Saint Mary's (3/22/16)
	Assists	5, twice (M.R. 3/15/16)
	Steals	3, twice (M.R. 12/11/15)
	Blocks	1, four times (M.R. 3/15/16)
	FG Made	7, at Belmont (12/28/15)
	3PT Made	3, twice (M.R. 2/28/16)
	FT Made	6, twice (M.R. 11/15/15)

Valparaiso University Men's Basketball

Contact: AARON LEAVITT Aaron.Leavitt@valpo.edu **Office:** 219.464.6953 **Cell:** 219.476.6680 www.valpoathletics.com Valpo Sports Media Relations Athletics-Recreation Center 1009 Union Street Valparaiso IN 46383

#14 Vashil Fernandez Center * 6'10" * 260 lbs. * R-Senior Kingston, Jamaica Princeton Day [Md.] Academy



2015-16: Repeat Horizon League Defensive Player of the Year ... scored four points and grabbed three rebounds in 19 foul-plagued minutes in season-opening win over IPFW Nov. 13 ... rejected seven shots in Nov. 15 win over IPFW, one off his own single-game program record, and tied for team-high honors with seven rebounds ... matched career best with six field goals made, scoring 12 points in Valpo's win at Rhode Island Nov. 17 ... dressed for Nov. 18 game versus IU Kokomo, but DNP-CD ... returned to starting lineup Nov. 19 in win over Timity Christian, posting double-double with 11 points (5-6 FG) and 10 rebounds ... led Crusaders with seven rebounds and four blocked shots at #25/rv Oregon Nov. 22 ... scored seven points at Ball State Nov. 28 ... paced all players with eight rebounds in Dec. 3 win over Belmont ... grabbed eight rebounds Dec. 28 at Belmont ... set season high with 13 rebounds and blocked six shots in Horizon League opener against UIC Jan. 2 ... led all players with 12 rebounds and added nine points as dhoeked shots in the viscour diving the three blocked shots in the former to represent the three blocked shots with 20 for all blocked shots in the to four the blocked shots the three blocked shots in bot 10 four blocked shots in the four point at Defensite the three blocked shots in the to four the tot with the blocked shots in the tot serve the tot with the blocked shots in blocked shots in the tot with the blocked shots in the tot serve the tot with the blocked shots in the tot serve the tot with the blocked shots in the tot with

with seven rebounds and four blocked shots at #25/rv Oregon Nov. 22 ... scored seven points at Ball State Nov. 28 ... paced all players with eight rebounds in Dec. 3 win over Belmont ... grabbed eight rebounds Dec. 28 at Belmont ... set season high with 13 rebounds and blocked six shots in Horizon League opener against UIC Jan. 2 ... led all players with 2 rebounds and added nine points and three blocks in 19 foul-plagued minutes in Jan. 10 win at Detroit ... hit his first six shots from the floor, leading the Crusaders in scoring a season-best 14 points Jan. 14 in win over Milwaukee ... also tied for team-high honors with nine rebounds against the Panthers ... went 6-for-7 from the field for the second straight game, posting a double-double with 13 points and 11 rebounds in Jan. 16 win over Green Bay ... also blocked five shots against the Phoenix ... named Horizon League Player of the Week for his efforts against Milwaukee and Green Bay ... recorded second consecutive double-double Jan. 18 in victory at Youngstown State with 10 points and 12 rebounds and scored 11 points for a double-double in Jan. 30 win over Youngstown State ... set Valpo's career blocked shots record with second rejection at UIC Feb. 6, breaking Raitis Grafs' mark of 228 blocks ... finished win over the Flames with eight points, nie rebounds and six blocks ... tallied six more blocks snext time out in win over Northern Kentucky Feb. 11 ... rejected six more blocks next time out in win over the Flames with eight points, repletive fort in Feb. 29 win over Okaland ... celebrated Senior Day win over Detroit Feb. 21 with eight points (2-3 FG, 4-4 FT), nine rebounds and five blocks ... third block of the game against the Tigers broke his own Valpo single-season blocks record ... approached triple-double versus TSU with eight points, 10 rebounds and eight blocks ... finished with nine points, seven rebounds and five blocks in final home game of career in NIT quarterfinal win over Saint Mary's Mar. 22.

2014-15: Appeared in all 34 of Valpo's games, starting 32 times ... named Horizon League Defensive Player of the Year ... blocked a program single-season record 98 shots ... averaged 2.9 blocked shots/game, good for 11 thin the nation ... posted a block percentage of 12.97%, ranking sixth nationally ... also set Valpo's single-game blocked shots record, breaking a mark which he had shared, by rejecting eight shots against Goshen on Dec. 21 ... ranks second in Valpo history through three seasons in career blocks, having tallied 170 career rejections - 58 shy of the record ... averaged 6.9 points and 5.9 rebounds per game as well ... ranked seventh in the Horizon League in rebounding and tied for third in offensive rebounding (2.3/game) ... connected at a 56.4% clip from the field ... scored in double figures on seven occasions ... paced Valpo in scoring twice and in rebounds ... blocked multiple shots in 28 of his 34 games, including four or more 11 times ... posted a double-double in win over IU South Bend Nov. 19, registering 13 points and 10 rebounds ... scored 11 points and blocked five shots in victory Nov. 21 over Arkansas Pine Buff ... closed out the Central Michigan Tournament two days later with six points, six blocks and four steals in win against Maine ... named to All-Tournament Team at CMU for his efforts against UAPB and Maine ... grabbed 10 rebounds to close Challenge in Music City against Portland Nov. 30 ... went a perfect 6-for-6 from the floor for 12 points in win at Eastern Kentucky Dec. 3 ... tallied six blocked shots Dec. 20 in win at IPFW, less than 24 hours before his record-setting performance against Goshen ... pulled down a season-best 13 rebounds in Horizon League win over Youngstown State Jan. 4 ... scored a season-high 15 points on a perfect 6-for-6 effort from the field the next time out, Jan. 8 in win over UIC ... approached double-double again in victory at Wright State Jan. 17, hitting 6-of-8 from the floor for 14 points and nine rebounds ... blocked four shots in league win at

2013-14: Appeared in all 34 games for the Crusaders, starting 17 times ... started 15 of Valpo's 16 Horizon League games ... averaged 4.3 points and 5.1 rebounds per game ... led Valpo in rebounding nine times ... tallied 58 blocked shots, fourth-most in a single season in Crusader history ... ranked third in the league with 1.7 blocks/game ... averaged 2.4 blocks/game within league play, second-most among Horizon League players ... shot 57.8% from the floor on the season ... registered at least three blocks on nine occasions, including a program record-tying seven rejections Jan. 25 at UIC ... opened season with career-high 14-point effort in win over Murray State (Nov. 8) ... pulled down eight rebounds Nov. 10 versus North Park ... registered first career double-double Nov. 30 versus Cincinati Christian, tallying 11 points and 12 rebounds are gistered double-double at East Tennessee State Dec. 29, playing a career-high 31 minutes and finishing with 10 points and a career-best 14 rebounds ... eight of his 14 rebounds at ETSU came on the offensive glass ... blocked five shots and grabbed seven rebounds Jan. 10 against Wright State ... tallied eight rebounds in worver Youngstown State Feb. 25 ... tallied nine points and seven rebounds, including six offensive, Mar. 18 in CIT game versus Columbia ... member of Horizon League Academic Honor Roll.

2012-13: Made 27 appearances off the bench in his first year playing for the Crusaders ... scored 30 points and grabbed 38 rebounds on the season ... averaged one blocked shot per 11 minutes of playing time ... opened Crusader career with five points, including a pair of dunks, and three rebounds in win over Georgia Southern Nov. 9 ... blocked season-high four shots in front of a national TV audience against Northern Illinois Nov. 13 ... blocked two shots in win at Kent State Nov. 18 ... grabbed five rebounds at Saint Louis Dec. 2 ... set season high with six rebounds in victory over Partem Centure Dec. 22, a mark he would match in just 10 minutes in BracketBusters win over Eastern Kentucky Feb. 23 ... combined to go 5-of-7 from the floor, including three dunks, in wins over Milwaukee and IEC in early February ... named to the NABC Honors Court ... member of Horizon League Academic Honor Roll.

2011-12: Sat out his first season at Valparaiso.

International: Made senior international debut for Jamaica at 2012 FIBA Central American and Caribbean Basketball Championship (Centrobasket) ... helped Jamaica to bronze medal, the country's top-ever finish at the tournament ... also played for Jamaica at 2013 FIBA Americas Championship (the country's first-ever trip to the tournament) and 2014 Centrobasket ... has traveled with Athletes in Action squads to New Zealand and China.

Prep: Concluded high school career at Princeton Day Academy in Maryland ... came on strong later in the season, posting a double-double over the second half of the year while also registering nearly five blocks per game ... helped Princeton Day to National Christian Schools Athletics Association (NCSAA) regional title ... previously played at Calabar H.S. in Jamaica ... averaged nearly a triple-double in points, rebounds and blocked shots ..., one 2015-16 SEASON HIGHS

	CAREER HIGHS
Points	15, UIC (1/8/15)
Rebounds	14, at East Tennessee St. (12/29/13)
Assists	2, six times (M.R. 3/7/16)
Steals	4, vs. Maine (11/23/14)
Blocks	8, twice (M.R. 3/15/16)
FG Made	6, five times (M.R. 1/14/16)
3PT Made	
FT Made	5, three times (M.R. 11/21/14)

points, rebounds and blocked shots ... led conference during 2009-10 season in both rebounds and blocked shots ... one of the founding players of the Jamaica Basketball Academy ... academically, ranked first in class in both 2008-09 and 2009-10.

Point Rebo

Assis

Steal

Block FG M

3PT I FT M

Personal: Vashil is the son of Sophia Green ... graduated with bachelor's degree in international business in May of 2014 ... earned master's degree in international commerce & policy in May of 2015 ... currently pursuing second master's degree in international economics & finance.

2013-1	0 SLASON HIGHS
ts	14, Milwaukee (1/14/16)
ounds	13, twice (M.R. 1/30/16)
ts	2, three times (M.R. 3/7/16)
s	3, at Wright St. (1/22/16)
ks	8, Texas Southern (3/15/16)
/Iade	6, three times (M.R. 1/16/16)
Made	
Iade	4, twice (M.R. 3/15/16)

Valparaiso University Men's Basketball

Contact: AARON LEAVITT Aaron.Leavitt@valpo.edu **Office:** 219.464.6953 **Cell:** 219.476.6680 www.valpoathletics.com Valpo Sports Media Relations Athletics-Recreation Center 1009 Union Street Valparaiso IN 46383

#15 Lexus Williams Guard * 6'0" * 160 lbs. * R-Sophomore Chicago, III. Marist H.S.



2015-16: Returned to the court in final seconds of season-opening win over IPFW Nov. 13 ... grabbed a rebound while playing four minutes in win over Iona Nov. 15 ... played 34 minutes in Nov. 18 win over IU Kokomo, finishing with eight points, four assists, and matching his career best with four steals ... scored

nine points and handed out a pair of assists Nov. 19 in victory against Trinity Christian ... grabbed three rebounds and scored two points Jan. 18 in win at Youngstown State ... pulled down two rebounds in Feb. 16 win at Cleveland State.

2014-15: Missed entire season due to injury ... retained three seasons of eligibility.

2013-14: Earned spot on the Horizon League All-Freshman Team for his rookie season ... appeared in all 34 games for the Crusaders, making 23 starts ... averaged 6.5 points and 2.4 assists per game, the latter ranking second on the team ... paced Valpo with 35 steals on the year ... scored in double figures eight times ... debuted with eight points in win over Murray State Nov. 8 ... earned first career start Nov. 23 versus James Madison and scored in double digits for the first time, hitting 5-of-7 from the floor for 12 points to go with season-high four steals ... played 51 minutes in triple-overtime contest against Mercer Nov. 29, scoring 15 points ... earned Horizon League Freshman of the Week honor Dec. 2 for performances against UCF (Nov. 26 - 10 points, four assists), Mercer and Cincinnati Christian (Nov. 30 - 11 points, career-high eight rebounds) ... scored 11 points in back-to-back games to kick off league play Jan. 2 against UIC and Jan. 4 at Oakland ... paced the Crusaders with a season-best 22 points in win at Detroit Jan. 15 ... hit 5-of-7 from the floor and 10-of-12 from the free throw line against the Titans ... followed with 12 points the next game versus Milwaukee Jan. 18 ... earned HL Freshman of the Week accolades for the second time Jan. 20 ... dished out season-high eight assists in win over Green Bay Jan. 29.

Prep: A four-year letterwinner for the Redhawks ... earned All-Conference honors as a senior ... led Marist to regional final during his final season after helping program capture the regional championship as a junior ... set program record for assists as a senior ... named SouthtownStar Boys Basketball Player of the Week in November of 2012 after averaging better than 26 points per game in leading Marist to the District 218 tournament title ... played AAU basketball for the D-Rose All-Stars for two years after previously playing with Ferrari.

Personal: Lexus is the son of Reggie and Annetta Williams ... major is accounting.

	CAREER HIGHS
Points	22, at Detroit (1/15/14)
Rebounds	8, Cincinnati Christian (11/30/13)
Assists	8, Green Bay (1/29/14)
Steals	4, three times (M.R. 11/18/15)
Blocks	1, three times (M.R. 2/1/14)
FG Made	6, Mercer (11/29/13)
3PT Made	3, twice (M.R. 1/4/14)
FT Made	10, at Detroit (1/15/14)

2015-16 SEASON HIGHS

Points	9, Trinity Christian (11/19/15)
Rebounds	3, at Youngstown St. (1/18/16)
Assists	4, IU Kokomo (11/18/15)
Steals	4, IU Kokomo (11/18/15)
Blocks	
FG Made	3, twice (M.R. 11/19/15)
3PT Made	2, IU Kokomo (11/18/15)
FT Made	2, Trinity Christian (11/19/15)

Valparaiso University Men's Basketball

Contact: AARON LEAVITT Aaron.Leavitt@valpo.edu **Office:** 219.464.6953 **Cell:** 219.476.6680 www.valpoathletics.com Valpo Sports Media Relations Athletics-Recreation Center 1009 Union Street Valparaiso IN 46383

#21 Derrik Smits Center * 7'1" * 235 lbs. * Freshman Zionsville, Ind. Zionsville H.S.

2015-16: Announced Nov. 18 that he would be having surgery to repair two torn ligaments in his ankle ... will redshirt and maintain four seasons of eligibility.

Prep: Named an Indiana All-Star following his senior year at Zionsville H.S. ... had eight points, five rebounds and three blocks in Indiana's win over Kentucky to clinch two-game series sweep ... averaged 14.9 points, 5.8 rebounds and 2.6 blocks per game as a senior, helping lead Zionsville to 19 wins ... scored 10.6 points per game as a junior ... a two-time All-Conference honoree ... played AAU for Spiece Indy Heat.

Personal: Son of Rik and Candice Smits ... father played 12 seasons in the NBA for the Indiana Pacers and was an NBA All-Star in 1998.

2015-16 SEASON HIGHS Points Rebounds Assists Steals Blocks FG Made 3PT Made FT Made





Valparaiso University Men's Basketball

Contact: AARON LEAVITT Aaron.Leavitt@valpo.edu **Office:** 219.464.6953 **Cell:** 219.476.6680 www.valpoathletics.com Valpo Sports Media Relations Athletics-Recreation Center 1009 Union Street Valparaiso IN 46383

#22 Nick Davidson Guard * 6'4" * 195 lbs. * Junior Munster, Ind. Andrean H.S.



2015-16: Appeared in final seconds of Nov. 13 win over IPFW to open season ... saw four minutes of action in Nov. 15 win over Iona ... set new career high with 13 points in 32 minutes of playing time in Nov. 18 win over IU Kokomo ... hit four field goals and went 5-of-6 from the foul line against the Cougars ... also

handed out four assists without committing a turnover ... played 12 minutes in win Nov. 19 over Trinity Christian, finishing with two points and two steals ... scored five points in eight minutes of action, including a 3-pointer, in Jan. 18 win at Youngstown State ... scored five points on a 3-pointer and two free throws in Jan. 30 home victory over Youngstown State.

2014-15: Made 15 appearances for the Crusaders as a sophomore ... earned first career start Dec. 10 against Trinity International ... tallied three points and two steals in win over IU South Bend Nov. 19 ... connected on a pair of 3-pointers against Maine Nov. 23 ... scored four points, handed out two assists and grabbed a pair of rebounds Dec. 10 against Trinity International ... scored career-high eight points in just seven minutes of action in Dec. 29 win at James Madison ... hit both of his 3-point attempts against the Dukes and also was 2-of-2 at the foul line ... scored four points in 11 minutes of action in Horizon League win over UIC Jan. 8 ... member of Horizon League Academic Honor Roll.

2013-14: Appeared in 14 games off the bench during his freshman season ... debuted Nov. 10 against North Park with five points and three rebounds ... scored season-best seven points versus Cincinnati Christian Nov. 30, including a perfect 4-of-4 effort from the foul line ... also tallied five assists against CCU ... knocked down 3-pointer at UCF Dec. 22 ... scored four points at Cleveland State Jan. 25.

Prep: A four-year letterwinner for the 59ers ... named Player of the Year by both the NWI Times and the Post-Tribune as a senior ... helped squad capture regional title in 2013 ... First Team All-Area in each of his final two seasons ... named an Indiana Junior All-Star following his junior season ... a four-time First Team All-Conference honoree ... helped Andrean earn sectional championships in each of his four seasons ... played AAU basketball for Meanstreets Basketball, along with teammate Jubril Adekoya ... Meanstreets won a number of tournaments, including adidas Invitational and Nike Best of the Midwest Tournament.

Personal: Nick is the son of Greg Davidson and Kathy Korwek ... major is nursing.

	CAREER HIGHS
Points	13, IU Kokomo (11/18/15)
Rebounds	3, North Park (11/10/13)
Assists	5, Cincinnati Christian (11/30/13)
Steals	2, three times (M.R. 11/19/15)
Blocks	
FG Made	4, IU Kokomo (11/18/15)
3PT Made	2, twice (M.R. 12/29/14)
FT Made	5, IU Kokomo (11/18/15)

2015-16 SEASON HIGHS

Points	13, IU Kokomo (11/18/15)
Rebounds	2, IU Kokomo (11/18/15)
Assists	4, IU Kokomo (11/18/15)
Steals	2, Trinity Christian (11/19/15)
Blocks	
FG Made	4, IU Kokomo (11/18/15)
3PT Made	1, twice (M.R. 1/30/16)
FT Made	5, IU Kokomo (11/18/15)

Valparaiso University Men's Basketball

Contact: AARON LEAVITT Aaron.Leavitt@valpo.edu **Office:** 219.464.6953 **Cell:** 219.476.6680 www.valpoathletics.com Valpo Sports Media Relations Athletics-Recreation Center 1009 Union Street Valparaiso IN 46383

#23 Jubril Adekoya Forward * 6'7" * 230 lbs. * Junior Tinley Park, III. Andrew H.S.



2015-16: Scored eight points and tied for game-high honors with seven rebounds off the bench in season-opening win over IPFW Nov. 13 ... posted four points and four rebounds in Nov. 15 win against Iona ... set new career best with 20 points in win over IU Kokomo Nov. 18, going 8-of-10 from the field and 3-of-4 from the foul line ... also grabbed

eight rebounds while playing 33 minutes in the starting assignment against the Cougars ... scored six points and pulled down three rebounds in Nov. 19 victory over Trinity Christian ... connected on all four of his field goal attempts, including a 3-pointer, for nine points Nov. 22 at #25/rv Oregon ... went a perfect 4-for-4 from the foul line in a six-point, four-rebound effort in Nov. 24 win at Oregon State ... posted six points and six rebounds Dec. 11 in win at Chicago State ... tallied five rebounds and three steals in Jan. 2 win to start Horizon League play against UIC ... matched season high with eight rebounds in win at Detroit Jan. 10 ... posted eight points and six rebounds in win over Milwaukee Jan. 14 ... finished with six points and five rebounds in Jan. 16 victory against Green Bay ... went 4-for-5 from the field and 4-for-4 from the foul line in 12-point effort in Jan. 18 win at Youngstown State ... recorded seven points and five rebounds Jan. 28 in win over Cleveland State ... set new career best with three made 3-pointers and went 6-of-8 from the field in 16-point effort Jan. 30 in victory over Youngstown State ... knocked down five shots from the floor in 11-point, six-rebound effort in Feb. 6 win at UIC ... posted strong all-around effort in win over Northern Kentucky Feb. 11, matching season high with eight rebounds, setting a new season best with five assists and tying his career high with four steals ... registered nine points, four rebounds and two assists in Feb. 16 win at Cleveland State ... finished with 12 points and six rebounds in Feb. 19 win over Oakland ... went 4-of-6 from the field for nine points in Feb. 21 win over Detroit ... tallied 11 points, hitting a pair of 3-pointers, grabbed five rebounds and tied season high with five assists in Mar. 17 second-round NIT victory versus Florida State ...

2014-15: Appeared in 32 games for Valpo during his sophomore season, starting on four occasions ... named Horizon League Sixth Man of the Year ... averaged 4.7 points and 4.2 rebounds per game ... scored in double figures twice ... led the Crusaders in rebounding three times ... opened season with eight points and six rebounds in Nov. 14 win over East Tennessee State ... grabbed eight rebounds at Missouri Nov. 16 ... went 4-of-5 from the floor in eight-point, six-rebound effort Nov. 19 versus IU South Bend ... scored seven points, pulled down nine boards and handed out four assists without committing a turnover in Horizon League opener Jan. 2 at Oakland ... narrowly missed double-double in Jan. 8 win over UIC, going 4-of-5 from the field and finishing with 10 points and nine rebounds ... set a new career high Jan. 20 at Youngstown State, scoring 14 points on 7-of-8 shooting in just 19 minutes of action ... finished Horizon League play shooting 59.3% from the field ... member of Horizon League Academic Honor Roll ... went on Athletes in Action trip to Poland during summer of 2015.

2013-14: Saw action in all 34 games for the Crusaders as a freshman, starting 24 times ... averaged 5.8 points and 3.4 rebounds per game ... shot 53.7% from the floor on the season ... led Valpo in rebounding on four occasions ... went a perfect 4-for-4 from the floor for 11 points in second career game, Nov. 10 versus North Park - first of seven double-figure efforts on the year ... played 14 second-half minutes in comeback effort Nov. 20 at Evansville, recording four points, three rebounds and season-high six assists ... tallied seven points and eight rebounds in win over Cincinnati Christian Nov. 30 ... followed with 12-point, eight-rebound effort in Dec. 4 win at Ball State, going 5-of-6 from the floor ... narrowly missed double-double at Detroit Jan. 15, recording 11 points and nine rebounds ... scored season-best 13 points Jan. 23 at Youngstown State ... followed two games later with 5-of-6 effort from the field for 12 points in Jan. 29 win over Green Bay ... scored 11 points in return showdown with the Phoenix in Green Bay Feb. 20.

Prep: A four-year letterwinner for the Thunderbolts ... a Third Team All-State honoree as a senior ... two-time All-Area and three-time All-Conference honoree ... finished career as school's all-time leading scorer and rebounder ... also set program records for single-game and single-season rebound totals, as well as mark for most free throws in a game and most field goals in a career ... three-time First Team All-Tournament honoree at Kankakee Holiday Tournament, earning MVP honors in 2012 ... also earned two letters in track and field, setting freshman and sophomore distance records in the discus and shot put ... played AAU basketball for Meanstreets Basketball, along with teammate Nick Davidson ... Meanstreets won a number of tournaments,

and shot put	played AAU basketball for Meanstre	eets Basketball, along with teammate Nick Dav	idson Meanst	reets won a number of tournaments,
	CAREER HIGHS	including adidas Invitational and Nike Best	2015	-16 SEASON HIGHS
Points	20, IU Kokomo (11/18/15)	of the Midwest Tournament.	Points	20, IU Kokomo (11/18/15)
Rebounds	9, three times (M.R. 1/8/15)	Personal: Jubril is the son of Ade and Sade	Rebounds	8, three times (M.R. 2/11/16)
Assists	6, at Evansville (11/20/13)		Assists	5, twice (M.R. 3/17/16)
Steals	4, twice (M.R. 2/11/16)	a business minor.	Steals	4, Northern Kentucky (2/11/16)
Blocks	2, three times (M.R. 2/28/16)		Blocks	2, twice (M.R. 2/28/16)
FG Made	8, IU Kokomo (11/18/15)		FG Made	8, IU Kokomo (11/18/15)
3PT Made	3, Youngstown St. (1/30/16)		3PT Made	3, Youngstown St. (1/30/16)
FT Made	5, twice (M.R. 1/23/14)		FT Made	4, twice (M.R. 1/18/16)

Valparaiso University Men's Basketball

Contact: AARON LEAVITT Aaron.Leavitt@valpo.edu

Office: 219.464.6953 Cell: 219.476.6680 www.valpoathletics.com Valpo Sports Media Relations Athletics-Recreation Center 1009 Union Street Valparaiso IN 46383

#25 Alec Peters Forward * 6'9" * 230 lbs. * Junior Washington, III. Washington H.S.



2015.16: Earned First Team All Leggie hones for a second straight season ... opend season with game-high 24 points and seven rebounds in Nov. 15 win your IPFW, hitting a pair of 3-pointers and going 4-of-4 from the foul line ... tied for team-high hones for second straight game with seven rebounds ... scored 14 points in Key 15 win seven rebounds in Nov. 15 win your IPFW, hitting a pair of 3-pointers and going 4-of-4 from the foul line ... tied for team-high hones for second straight game with seven rebounds ... scored 14 points in Key 23 PT 4-5 FT J and lally four rebounds in Nov. 18 win over TU Kokono ... scored 10 points (S-8 FG); grabbed six rebounds and handed or regon State, finishing with 11 points and 12 rebounds... led all players with 22 points in the win ... needed just 12 minutes in victory over Tinity Christian Nov. 19 ... scored 13 points including three 3-pointers, at #25'r Oregon Nov. 22 ... claimed first double-double of the year in Nov. 24 win at T rebounds in Nov. 19 ... scored 13 points including three 3-pointers, at #25'r Oregon Nov. 22 ... claimed first double-double-double of the year in Nov. 24 win at 1 rebounds ... matched Valop oregam record, goin 6-for-form 3-point range in Dec. 11 win over Chicago State ... matched Valop oregam record, goin 6-for-form 3-point range in Dec. 11 win over Chicago State ... and a Valop player in at least the last 30 seasons ... went 12-of-20 from the foul in e... scored 13 of his points in the first half ... tallied 13 points and 10 rebounds bec. 28 at Belmont ... finished with 12 points (1-160 HG) and year sponters with 13 points and 10 rebounds in Nov. 19 win over Clicage State ... ted for his points in Ha with 14 points and 10 rebounds State. Yearbing and year perfect 11-of-11 from the foul line ... scored 25 of his points in the first half ... tallied 13 points and 10 rebounds Bec. 28 at Belmont ... firsthed with 14 points and 10 rebounds Bec. 28 at Belmont ... firsthed with 14 points and 11 rebounds 14 year and year perfect 11-of-11 from the foul

2014-15: Started all 34 games for Valpo as a sophomore ... a First Team All-Horizon League honoree and NABC First Team All-District 12 ... named Horizon League Championship tournament MVP ... became first Crusader in program history to score 1,000 points by the end of their sophomore season, cracking the milestone in the NCAA Tournament against Maryland ... led the Crusaders, averaging 16.8 points rank 6.7 rebounds per game ... arakef doubt in the league in a scoring and sixth in rebounding, the only Horizon League player to rank in the top-six in both categories ... also ranked third in the league in 3-pointers/game (2.4) and 3-point percentage (46.6%), fourth in free throw percentage (82.9%) and ninth in field goal percentage (48.9%) ... closed sophomore year among top-100 in the country in scoring, field goal percentage (ree throw percentage and 3-pointers/game ... finished season ninth in the nation in Ken Pomeroy's Offensive Rating metric (124.7) among players who used at least 20% of their team's possessions ... scored in double figures on 28 occasions, including 11 games of at least 20 points ... posted six points-rebounds double-doubles on the year ... led Valpo in scoring in 20 games and in rebounding 17 times ... opened season with 27-point effort to lead Valpo to vin in season opener Nov. 14 against East Tennessee State ... scored 50 points over Valpo's two wins at the Central Michigan Tournament, earning All-Tournament Team honors ... shot 69.2% (18-of-26) from the floor in the two games at CMU ... closed tournament with career-high 31-point effort in just 21 minutes of action against Maine Nov. 23 ... scored 12 opints ... scored 22 opints and eight rebounds in rout of Murray State Nov. 29 ... scored 22 opints and viny over Portland ... knocked down career-high seven 3-pointers/61 in just 21 minutes the next day in win over Goshen ... named Horizon League Player of the Week Nov. 24 ... named Tournament MVP the next weekend 20 opints the next day in win over Portland ... knocked down career-high se

2013-14: Appeared in all 34 of the Crusaders' games as a freshman ... named to Horizon League All-Freshman Team ... four-time league Freshman of the Week ... averaged 12.7 points and 4.8 rebounds per game on the season ... highest-scoring Valpo freshman since Lubos Barton in 1998-99 ... posted most rebounds by a Crusader freshman of the Week ... averaged 12.7 points and 4.8 rebounds and in rebounding on nine occasions ... finished season 10th in the league in field goal percentage (.490), 3-point percentage (.383) and 3-pointers/game (1.7) ... also ranked among league's top-15 in scoring and free throw percentage (.773) ... debuted with 12 points and eight rebounds in vin over Murray State Nov. 8 ... earned first league Freshman of the Week award Nov. 11 ... registered a double-double at Ohio Nov. 17 with 16 points and a season-high 13 rebounds ... followed by scoring 30 points at Evansville Nov. 20 ... hit 10-of-15 from the floor, including seven 3-pointers, against the Purple Aces ... 30 points matched the most by a Valpo freshman since Grafs in January of 2000 ... followed with a 15-point effort versus James Madison next time out ... picked up HL Freshman of the Week honors Nov. 25 ... narrowly missed double-double at 0hio Nov. 29 ... tallied second 30-point effort of the season Dec. 14 in win over Loyola Marymount, going 9-16 from the field (4-7 3PT) and 8-of-9 from the foul line ... became just the fifth Crusader in the past two decades to score 30+ points at least twice in a career ... awarded league Player of the Week honor from College Sports Madness and earned third HL Freshman of the Week accolade Dec. 16 ... closed season strong, scoring in double figures in eight of the Crusaders' last ten games and leading Valpo in scoring eight times ... score out in opening round of Horizon League Championship in the Crusaders' win over Youngstown State Feb. 22 ... received final HL Freshman of the Week accolade Dec. 16 ... closed season strong, scoring in double figures in eight of the Crusaders' test the Atthe

Points	39, at Detroit (1/10/16)
Rebounds	15, at Green Bay (2/28/16)
Assists	5, twice (M.R. 3/22/16)
Steals	4, Ball St. (12/13/14)
Blocks	2, three times (M.R. 3/7/16)
FG Made	12, at Detroit (1/10/16)
3PT Made	7, twice (M.R. 12/3/14)
FT Made	13, twice (M.R. 3/7/16)

Prep: A four-year letterwinner for the Panthers ... finished fifth in Illinois Mr. Basketball voting as a senior ... led Wash-ington to 28 wins and a spot in the regional finals in his final season ... a First Team All-State selection in each of his final two seasons ... also twice earned First Team All-Conference honors ... team led squad to title at State Farm Tournament of Champions as a sensitive autor of the abuse full for MVP honors ... played AAU basketball for Peoria Irish ... also earned two letters in football.

Personal: Alec is the son of Jeff and Carrie Peters ... major is sports management

Points	39, at Detroit (1/10/16)
Rebounds	15, at Green Bay (2/28/16)
Assists	5, Saint Mary's (3/22/16)
Steals	3, Iona (11/15/15)
Blocks	2, vs. Green Bay (3/7/16)
FG Made	12, at Detroit (1/10/16)
3PT Made	6, at Chicago St. (12/11/15)
FT Made	13, twice (M.R. 3/7/16)

Valparaiso University Men's Basketball

Contact: AARON LEAVITT Aaron.Leavitt@valpo.edu Office: 219.464.6953 Cell: 219.476.6680 www.valpoathletics.com Valpo Sports Media Relations Athletics-Recreation Center 1009 Union Street Valparaiso IN 46383

#30 Chandler Levingston Simon Forward * 6'7" * 230 lbs. * R-Sophomore Vernon Hills, III. * Stevenson [UMKC]



2015-16: Made his debut in a Valpo uniform Nov. 18 against IU Kokomo, scoring four points and grabbing four rebounds in 11 minutes ... played 12 minutes in Nov. 19 win over Trinity Christian, finishing with two points and four rebounds ... grabbed a rebound in four minutes of playing time in Jan. 18 win at Youngstown State ... knocked

down only field goal attempt in victory over Cleveland State Jan. 28 ... tallied two rebounds and an assist in Jan. 30 win over Youngstown State.

2014-15: Joined Crusader program as a walk-on ... sat out season due to NCAA transfer regulations ... retained three seasons of eligibility.

2013-14 (UMKC): Appeared in eight games in his freshman season with the Kangaroos.

Prep: Spent one season prior to his collegiate career at St. John's [Wis.] Military Academy, serving as team captain ... a two-year letterwinner for the Patriots ... helped Stevenson to a regional title in 2010 ... played AAU for First Class (2011), helping team to Sweet 16 at nationals, and Indiana Dawgs (2012).

Personal: Chandler is the son of Cliff Levingston and Denice Simon ... Cliff played 11 seasons in the NBA and won a pair of NBA championships in the early 1990's with the Chicago Bulls ... older siblings David and Kelsey both played Division I basketball as well ... major is business.

2015-16 SEASON HIGHS

oints Rebounds Assists	 4, IU Kokomo (11/18/15) 4, twice (M.R. 11/19/15) 1, twice (M.R. 1/30/16)
teals Bocks G Made PT Made T Made	2, IU Kokomo (11/18/15)

R A St B F

31 F



Men's Basketball Game Notes

Contact: AARON LEAVITT Aaron.Leavitt@valpo.edu Office: 219.464.6953 Cell: 219.476.6680 www.valpoathletics.com

Valpo Sports Media Relations Athletics-Recreation Center 1009 Union Street Valparaiso IN 46383

Exhibition Game Tuesday, Nov. 3, 2015 Valpo 75, Ulndy 67

Ind	lianapolis 67														
			Total	3-Ptr			oun								
44	Player				FT-FTA			Tot	PF	TP			Blk	Stl	Mit
10	RAMBO, Tyler	f	5-17	0-3	4-4	4	3	7	3	14	1	4	0	0	25
32	SLAVIK, Andrej	с	0-3	0-0	0-0	0	5	5	3	0	0	1	2	2	11
03	LOYD, Jordan	9	4-13	0-6	6-8	2	9	11	4	14	3	2	0	2	3
11	BARKER, Lucas	9	3-11	1-4	4-6	0	5	5	1	11	7	2	0	2	3
30	DAVIDSON, Eric	g	4-8	3-5	2-2	0	2	2	2	13	1	1	0	1	31
22	BOND-FLOURNOY, J.		0-0	0-0	1-2	0	0	0	0	1	0	1	0	1	
24	RETIC, Joe		1-6	0-3	0-0	0	0	0	2	2	1	1	0	1	1.
44	KEMPSON, Jesse		3-5	2-4	2-3	2	2	4	5	10	0	0	0	0	2
45	CROCKER, Jamel		1-4	0-0	0-0	2	1	3	3	2	0	0	0	0	
	Team					3	2	5							
	Totals		21-67	6-25	19-25	13	29	42	23	67	13	12	2	9	20
Val	paraiso 75		Total	3-Ptr		Rol	oun	de							
	Di l				er er l				0.5	TO				~	L
	Player		FG-FGA	FG-FGA		Off	Def	Tot	PF	TP		то	Blk	Stl	
25	PETERS, Alec	f	FG-FGA 10-17	FG-FGA 2-4	12-15	Off 2	Def 4	Tot 6	0	34	1	1	1	0	2
25 14	PETERS, Alec FERNANDEZ, Vashil	с	FG-FGA 10-17 1-2	FG-FGA 2-4 0-0	12-15 5-10	Off 2 2	Def 4 4	Tot 6 6	0	34 7	1 0	1 3	1	0	2
25 14 00	PETERS, Alec FERNANDEZ, Vashil CARTER, Keith	c g	FG-FGA 10-17 1-2 3-6	FG-FGA 2-4 0-0 2-3	12-15 5-10 0-0	0ff 2 2 0	4 4 3	Tot 6 6 3	0 2 3	34 7 8	1 0 2	1 3 3	1 4 1	000000000000000000000000000000000000000	2
25 14 00 02	PETERS, Alec FERNANDEZ, Vashil CARTER, Keith WALKER, Tevonn	c 9 9	FG-FGA 10-17 1-2 3-6 1-5	FG-FGA 2-4 0-0 2-3 0-2	12-15 5-10 0-0 1-2	Off 2 2 0 0	Def 4 3 2	Tot 6 3 2	0 2 3 4	34 7 8 3	1 0 2 1	1 3 3 1	1 4 1 0	0 0 0 2	2 2 2 2
25 14 00 02 05	PETERS, Alec FERNANDEZ, Vashil CARTER, Keith WALKER, Tevonn WALKER, Darien	c g	FG-FGA 10-17 1-2 3-6 1-5 3-9	FG-FGA 2-4 0-0 2-3 0-2 0-2	12-15 5-10 0-0 1-2 3-3	Off 2 2 0 0 0	Def 4 4 3 2 8	Tot 6 3 2 8	0 2 3 4 2	34 7 8 3 9	1 0 2 1 3	1 3 3 1	1 4 1 0	0 0 2 1	2 2 2 2 2 2
25 14 00 02 05 03	PETERS, Alec FERNANDEZ, Vashil CARTER, Keith WALKER, Tevonn WALKER, Darien JOSEPH, Max	c 9 9	FG-FGA 10-17 1-2 3-6 1-5 3-9 1-3	FG-FGA 2-4 0-0 2-3 0-2 0-2 0-2 0-0	12-15 5-10 0-0 1-2 3-3 0-0	Off 2 2 0 0 0 1	Def 4 3 2 8 2	Tot 6 3 2 8 3	0 2 3 4 2 2	34 7 8 3 9 2	1 0 2 1 3 4	1 3 3 1 1 2	1 4 1 0 1 0	0 0 2 1	2 2 2 2 2 2 1
25 14 00 02 05 03 10	PETERS, Alec FERNANDEZ, Vashil CARTER, Keith WALKER, Tevonn WALKER, Darien JOSEPH, Max SKARA, David	c 9 9	FG-FGA 10-17 1-2 3-6 1-5 3-9 1-3 1-5	FG-FGA 2-4 0-0 2-3 0-2 0-2 0-2 0-0 0-2	12-15 5-10 0-0 1-2 3-3 0-0 0-0	Off 2 2 0 0 0 1	Def 4 3 2 8 2 2	Tot 6 3 2 8 3 3	0 2 3 4 2 2 1	34 7 8 3 9 2 2	1 0 2 1 3 4	1 3 1 1 2 0	1 4 1 0 1 0 0	0 0 2 1 1 0	2 2 2 2 2 1 1
25 14 00 02 05 03 10 11	PETERS, Alec FERNANDEZ, Vashil CARTER, Keith WALKER, Tevonn WALKER, Darien JOSEPH, Max SKARA, David HAMMINK, Shane	c 9 9	FG-FGA 10-17 1-2 3-6 1-5 3-9 1-3 1-5 1-5 1-4	FG-FGA 2-4 0-0 2-3 0-2 0-2 0-2 0-0 0-2 0-0	12-15 5-10 0-0 1-2 3-3 0-0 0-0 0-0 0-0	Off 2 2 0 0 1 1 1 0	Def 4 3 2 8 2 2 3	Tot 6 3 2 8 3 3 3 3	0 2 3 4 2 2 1 0	34 7 8 3 9 2 2 2	1 0 2 1 3 4 1 1	1 3 1 1 2 0 1	1 4 1 0 1 0 0 1	0 0 2 1 1 0	2 2 2 2 2 1 1 1 1 1
25 14 00 02 05 03 10 11 15	PETERS, Alec FERNANDEZ, Vashil CARTER, Keith WALKER, Tevonn WALKER, Darien JOSEPH, Max SKARA, David HAMMINK, Shane WILLIAMS, Lexus	c 9 9	FG-FGA 10-17 1-2 3-6 1-5 3-9 1-3 1-5 1-4 0-0	FG-FGA 2-4 0-0 2-3 0-2 0-2 0-2 0-0 0-2 0-0 0-2 0-0 0-0	12-15 5-10 0-0 1-2 3-3 0-0 0-0 0-0 0-0 0-0	Off 2 0 0 0 1 1 1 0 0	Def 4 3 2 8 2 2 3 0	Tot 6 3 2 8 3 3 3 0	0 2 3 4 2 2 1 0 0	34 7 8 3 9 2 2 2 2 0	1 2 1 3 4 1 1 0	1 3 1 1 2 0 1 0	1 4 1 0 1 0 0 1 0	0 0 2 1 1 0 1 0	2 2 2 2 1 1 1 1 1 0
25 14 00 02 05 03 10 11 15 21	PETERS, Alec FERNANDEZ, Vashil CARTER, Keith WALKER, Tevonn WALKER, Darien JOSEPH, Max SKARA, David HAMMINK, Shane WILLIAMS, Lexus SMITS, Derrik	c 9 9	FG-FGA 10-17 1-2 3-6 1-5 3-9 1-3 1-5 1-4 0-0 2-6	FG-FGA 2-4 0-0 2-3 0-2 0-2 0-0 0-2 0-0 0-2 0-0 0-0 0-0 0-0	12-15 5-10 0-0 1-2 3-3 0-0 0-0 0-0 0-0 0-0 0-0 0-0 0-0	Off 2 2 0 0 1 1 1 0 0 1	Def 4 3 2 8 2 2 3 0 2	Tot 6 3 2 8 3 3 3 3 0 3	0 2 3 4 2 2 1 0 0 1	34 7 8 3 9 2 2 2 2 0 4	1 0 2 1 3 4 1 1 0 1	1 3 1 1 2 0 1 0 0	1 4 1 0 1 0 0 1 0 1 0	0 0 2 1 1 0 1 0	2 2 2 2 1 1 1 1 1 1 1 1 1 1 1 1 1 1
25 14 00 02 05 03 10 11 15 21 22	PETERS, Alec FERNANDEZ, Vashil CARTER, Keith WALKER, Tevonn WALKER, Tevonn JOSEPH, Max SKARA, David HAMMINK, Shane WILLIAMS, Lexus SMITS, Derrik DAVIDSON, Nick	c 9 9	FG-FGA 10-17 1-2 3-6 1-5 3-9 1-3 1-5 1-4 0-0 2-6 0-0	FG-FGA 2-4 0-0 2-3 0-2 0-2 0-2 0-0 0-2 0-0 0-0 0-0 0-0 0-0	12-15 5-10 0-0 1-2 3-3 0-0 0-0 0-0 0-0 0-0 0-0 0-0 0-0	Off 2 0 0 1 1 0 0 1 0 0 1 0 0	Def 4 3 2 8 2 2 3 0 2 0 2 0	Tot 6 3 2 8 3 3 3 0 3 0 3 0	0 2 3 4 2 2 1 0 0 0 1 0	34 7 8 3 9 2 2 2 2 0 4 0	1 2 1 3 4 1 1 0 1 0	1 3 1 1 2 0 1 0 0 0 0 0	1 4 1 0 1 0 1 0 1 0 1 0	002110000000000000000000000000000000000	Mi 2 2 2 2 2 2 2 1 1 1 1 1 1 1 1 1 1 1 1
25 14 00 02 05 03 10 11 15 21 22	PÉTERS, Alec FERNANDEZ, Vashil CARTER, Keth WALKER, Darien JOSEPH, Max SKARA, David HAMMIINK, Shane WILLIAMS, Lexus SMITS, Derrik DAVIDSON, Nick ADEKOYA, Jubril	c 9 9	FG-FGA 10-17 1-2 3-6 1-5 3-9 1-3 1-5 1-4 0-0 2-6	FG-FGA 2-4 0-0 2-3 0-2 0-2 0-0 0-2 0-0 0-2 0-0 0-0 0-0 0-0	12-15 5-10 0-0 1-2 3-3 0-0 0-0 0-0 0-0 0-0 0-0 0-0 0-0	Off 2 0 0 1 1 0 0 1 0 0 1 0 3	Def 4 4 3 2 8 2 2 3 0 2 3 0 2 0 3 3	Tot 6 3 2 8 3 3 3 3 3 0 3 0 3 0 0 5 0 6	0 2 3 4 2 2 1 0 0 1	34 7 8 3 9 2 2 2 2 0 4	1 0 2 1 3 4 1 1 0 1	1 3 1 1 2 0 1 0 0	1 4 1 0 1 0 0 1 0 1 0	0 0 2 1 1 0 1 0	2 2 2 2 1 1 1 1 1 1 1 1 1 1 1 1 1 1
25 14 00 02 05 03 10 11 15 21 22	PETERS, Alec FERNANDEZ, Vashil CARTER, Keith WALKER, Tevonn JOSEPH, Max SKARA, David HAMMINK, Shane WILLIAMS, Lexus SMITS, Derrik DAVIDSON, Nick ADEKOYA, Jubril Team	c 9 9	FG-FGA 10-17 1-2 3-6 1-5 3-9 1-3 1-5 1-4 0-0 2-6 0-0 2-5	FG-FGA 2-4 0-0 2-3 0-2 0-2 0-2 0-0 0-2 0-0 0-0 0-0 0-0 0-0	12-15 5-10 0-0 1-2 3-3 0-0 0-0 0-0 0-0 0-0 0-0 0-0 0-0	Off 2 2 0 0 1 1 1 0 0 1 0 1 0 3 2	Def 4 3 2 8 2 2 3 0 2 3 0 2 0 3 3 3 3	Tot 6 3 2 8 3 3 3 3 3 0 3 0 3 0 5	0 2 3 4 2 2 1 0 0 1 0 4	34 7 8 3 9 2 2 2 2 0 4 0 4 0 4	1 2 1 3 4 1 1 0 1 0 0 0	1 3 1 1 2 0 1 0 0 0 0 1	1 4 1 0 1 0 1 0 1 0 1 0	0 0 2 1 1 1 0 0 0 0 0 0	2 2 2 2 2 2 2 2 1 1 1 1 1 1 1 1 1 1 1 1
25 14 00 02 05 03 10 11 15 21 22 23	PÉTERS, Alec FERNANDEZ, Vashil CARTER, Keith WALKER, Tevonn WALKER, Darien JOSEPH, Max SKARA, David HAMMINK, Shane WILLIAMS, Lexus SMITS, Derrik ADXIDSON, Nick ADEKOYA, Jubril Team Totals	с 9 9 9	FG-FGA 10-17 1-2 3-6 1-5 3-9 1-3 1-5 1-4 0-0 2-6 0-0 2-5 25-62	FG-FGA 2-4 0-0 2-3 0-2 0-2 0-0 0-2 0-0 0-0 0-0 0-0 0-0 0-0	12-15 5-10 0-0 1-2 3-3 0-0 0-0 0-0 0-0 0-0 0-0 0-0 0-0 0-0	Off 2 2 0 0 0 1 1 1 0 0 1 0 1 0 3 2 12	Def 4 4 2 8 2 2 3 0 2 3 0 2 0 3 3 3 6	Tot 6 3 2 8 3 3 3 3 0 3 0 3 0 5 48	0 2 3 4 2 2 1 0 0 1 0 4	34 7 8 3 9 2 2 2 2 0 4 0	1 2 1 3 4 1 1 0 1 0	1 3 1 1 2 0 1 0 0 0 0 0	1 4 1 0 1 0 0 1 0 1 0 0 0	0 0 2 1 1 0 0 0 0 0 5	2 2 2 2 1 1 1 1 1 1 1 1 1 1 1 1 1 1 20
25 14 00 02 05 03 10 11 15 21 22 23	PETERS, Alec FERNANDEZ, Vashil CARTER, Keith WALKER, Tevonn WALKER, Davien JOSEPH, Max SKARA, David HAMMINK, Shane WILLIAMS, Lexus SMITS, Demik DAVIDSON, Nick ADEKOYA, Jubril Team Totals F6% tst Hait: 15:37 40.5%	c 9 9 9 9 9 9 2	FG-FGA 10-17 1-2 3-6 1-5 3-9 1-3 1-5 1-4 0-0 2-6 0-0 2-5 25-62 d hall: 10	FG-FGA 2-4 0-0 2-3 0-2 0-2 0-0 0-2 0-0 0-0 0-0 0-0 0-0 0-1 4-14 -25 40.0	12-15 5-10 0-0 1-2 3-3 0-0 0-0 0-0 0-0 0-0 0-0 0-0	Off 2 2 0 0 0 1 1 1 0 0 1 1 0 0 3 2 12 12	Def 4 4 3 2 8 2 2 3 0 2 3 0 2 0 3 3 3 6 5-62	Tot 6 3 2 8 3 3 3 3 0 3 0 3 0 5 48 48	0 2 3 4 2 2 1 0 0 1 0 4 19	34 7 8 3 9 2 2 2 2 0 4 0 4 0 4	1 2 1 3 4 1 1 0 1 0 0 0	1 3 1 1 2 0 1 0 0 0 0 1	1 4 1 0 1 0 0 1 0 1 0 0 0	0 0 2 1 1 0 1 0 0 0 0 5	2 2 2 2 1 1 1 1 1 1 1 1 1 1 1 1 1 1 1 1
25 14 00 02 05 03 10 11 15 21 22 23	PÉTERS, Alec FERNANDEZ, Vashil CARTER, Keith WALKER, Tevonn WALKER, Darien JOSEPH, Max SKARA, David HAMMINK, Shane WILLIAMS, Lexus SMITS, Derrik ADXIDSON, Nick ADEKOYA, Jubril Team Totals	с 9 9 9	FG-FGA 10-17 1-2 3-6 1-5 3-9 1-3 1-5 1-4 0-0 2-6 0-0 2-5 25-62	FG-FGA 2-4 0-0 2-3 0-2 0-2 0-0 0-2 0-0 0-0 0-0 0-0 0-0 0-0	12-15 5-10 0-0 1-2 3-3 0-0 0-0 0-0 0-0 0-0 0-0 0-0 0-0 0-0	Off 2 2 0 0 0 1 1 1 0 0 1 0 1 0 3 2 12	Def 4 4 2 8 2 2 3 0 2 3 0 2 0 3 3 3 6	Tot 6 3 2 8 3 3 3 3 0 3 0 3 0 5 48	0 2 3 4 2 2 1 0 0 1 0 4	34 7 8 3 9 2 2 2 2 0 4 0 4 0 4	1 2 1 3 4 1 1 0 1 0 0 0	1 3 1 1 2 0 1 0 0 0 0 1	1 4 1 0 1 0 0 1 0 1 0 0 0	0 0 2 1 1 0 0 0 0 0 5	2
25 14 00 02 03 10 11 15 21 22 23 0 0 flic Tech Amer	PÉTERS, Alec FERNANDEZ, Vashil CARTER, Keith WALKER, Tevonn WALKER, Darien JOSEPH, Max SKARA, David HAMMINK, Shane WILLIAMS, Lexus SMITS, Derrik ADXIDSON, Nick ADEKOYA, Jubril Team Totals	c 9 9 9 9 9 9 9 9 9 9 9 9 9 9 9 9	FG-FGA 10-17 1-2 3-6 1-5 3-9 1-3 1-5 1-4 0-0 2-6 0-0 2-5 25-62 d hall: 10 d hall: 10 d hall: 10 d hall: 10 d hall: 10	FG-FGA 2-4 0-0 2-3 0-2 0-2 0-0 0-2 0-0 0-0 0-0 0-0 0-0 0-0	12-15 5-10 0-0 1-2 3-3 0-0 0-0 0-0 0-0 0-0 0-0 0-0	Off 2 2 0 0 0 1 1 1 0 0 1 0 1 0 3 2 12	Def 4 4 3 2 8 2 2 3 0 2 0 3 3 3 6 15-62 4-14	Tot 6 6 3 2 8 3 3 3 3 3 0 3 0 6 5 48 48 41 2	0 2 3 4 2 2 1 0 0 1 0 4	34 7 8 3 9 2 2 2 2 0 4 0 4 0 4	1 2 1 3 4 1 1 0 1 0 0 0	1 3 1 1 2 0 1 0 0 0 0 1	1 4 1 0 1 0 0 1 0 1 0 0 0	0 0 2 1 1 0 1 0 0 0 0 5	2 2 2 2 1 1 1 1 0 1 0 1 0 1 0 20 20 20
25 14 00 02 03 10 11 15 21 22 23 21 31 0 Dffic Tech Exhi	PETERS. Alec. FERNANDEZ. Vashil CARTER, Kath WALKER, Revon WALKER, Darien JOSEPH, Max SKRA, David HALMMANS, Skrau SKRA, SKRA, SKRA, SKRA, SKRA, SKRA, SKRA, SKRA, SKRA, SK	c g g q a q a q a q a q a q a q a q a q a	FG-FGA 10-17 1-2 3-6 1-5 3-9 1-3 1-5 1-4 0-0 2-6 0-0 2-5 25-62 d hall: 10 d hall: 10 d hall: 10 d hall: 10 d hall: 10 d hall: 10	FG-FGA 2-4 0-0 2-3 0-2 0-2 0-0 0-2 0-0 0-0 0-0 0-0 0-0 0-0	12-15 5-10 0-0 1-2 3-3 0-0 0-0 0-0 0-0 0-0 0-0 0-0	Off 2 2 0 0 0 0 1 1 1 0 0 1 1 0 3 2 12 ne: 2	Def 4 4 3 2 8 2 2 3 0 2 0 3 3 3 6 15-62 4-14	Tot 6 6 3 2 8 3 3 3 3 3 0 3 0 6 5 48 48 41 2	0 2 3 4 2 2 1 0 0 0 1 0 4 19 0.3%	34 7 8 3 9 2 2 2 2 2 0 4 0 4 75	1 2 1 3 4 1 1 0 0 0 1 1 4	1 3 1 1 2 0 1 0 0 1 1 13	1 4 1 0 1 0 1 0 1 0 0 9	0 0 2 1 1 0 0 0 0 5	2 2 2 2 2 2 2 2 2 2 1 1 1 1 1 1 1 1 1 1
25 14 00 02 05 03 10 11 15 21 22 23 31 21 22 23 31 0 Diffic Tech Atter Exhil	PETERS, Alec FERNANDEZ, Vashil CARTER, Keith WALKER, Reinon WALKER, Darien JOSEPH, Max SKARA, David HAMMINK, Levus SKARA, David HAMMINKS, Levus SKARA, David HAMMINKS, Levus SKARA, David HAMMINKS, Levus SKARA, David HAMMINKS, Levus SKARA, John Team DAVIDSON, Nick ADEKOYA, Juhni Team Totals FG % Inteller 140 400 FT % FT %	c 9 9 9 9 9 9 9 9 9 9 9 9 9 9 9 9	FG-FGA 10-17 1-2 3-6 1-5 3-9 1-3 1-5 1-4 0-0 2-5 1-4 0-0 2-5 25-62 d hall: 10 d hall: 10	FG-FGA 2-4 0-0 2-3 0-2 0-2 0-0 0-2 0-0 0-0 0-0 0-0 0-0 0-0	12-15 5-10 0-0 1-2 3-3 0-0 0-0 0-0 0-0 0-0 0-0 0-0	Off 2 2 0 0 0 1 1 0 0 1 1 0 0 1 1 0 0 1 1 0 0 3 2 12 ne: 2 2 0 0 0 0 1 1 1 0 0 0 1 1 1 0 0 0 0 0	Def 4 4 3 2 8 2 2 3 0 2 0 3 3 3 6 15-62 4-14	Tot 6 6 3 2 8 3 3 2 8 3 3 0 3 0 3 0 3 0 5 48 41 21 71	0 2 3 4 2 2 1 0 0 1 0 4 19 3.8%	34 7 8 3 9 2 2 2 2 0 4 0 4 0 4	1 0 2 1 3 4 1 1 0 0 0 14	1 3 1 1 2 0 1 0 0 0 0 1	1 4 1 0 1 0 1 0 1 0 9	0 0 2 1 1 0 0 0 0 5 F	2 2 2 2 2 2 2 2 2 2 1 1 1 1 1 1 1 1 1 1

Game #3 Tuesday, Nov. 17, 2015 Valpo 58, Rhode Island 55

Official Basketball Box Score – Game Totals – Final Statistics Valparaiso vs Rhode Island 11/17/15 10:00 AM at Kingston, R.I. (Thomas M. Ryan Center) Valparaiso 58 • 3-0
 Rebounds

 2
 2
 4
 4
 12
 0
 4
 2

 0
 5
 5
 3
 14
 1
 2
 3
 0

 0
 5
 5
 2
 12
 2
 3
 0

 1
 4
 5
 3
 12
 2
 1
 1

 1
 4
 5
 3
 12
 2
 1
 1

 0
 0
 4
 1
 0
 0
 1
 0
 1
 0
 1
 0
 1
 0
 1
 0
 1
 0
 1
 0
 1
 0
 1
 0
 1
 0
 1
 0
 1
 0
 1
 0
 1
 0
 1
 0
 1
 0
 1
 0
 1
 0
 1
 0
 1
 0
 1
 0
 1
 0
 1
 0
 1
 0
 0
 0
 1
 0
 < Player FERNANDEZ, Vashil Min 29 37 34 31 24 10 FG-FG/ 6-12 4-12 4-7 6-11 0-4 0-3 0-1 1-3 1-1 0-1 5-5 2-2 0-1 2-2 0-0 0-0 0-0 0-0 2-2 FERNANDEZ, Vashil PETERS, Alec CARTER, Keith WALKER, Tevonn WALKER, Darien NICKERSON, E. Victor JOSEPH, Max HAMMINK, Shane ADEKOYA, Jubril Team 15 14 3 1 4 9 32 41 Team Totals 22-54 3-11 11-13 3 200
 FG % 1st Hall:
 8-30
 26.7%
 2nd hall:
 14-24
 58.3%
 Game:
 22-54
 40.7%

 3FG % 1st Hall:
 0-7
 0.0%
 2nd hall:
 3-4
 75.0%
 Game:
 3-11
 27.3%

 FT % 1st Hall:
 2-3
 65.7%
 2nd hall:
 3-4
 75.0%
 Game:
 11-11
 27.3%

 FT % 1st Hall:
 2-3
 65.7%
 2nd hall:
 9-0
 90.0%
 Game:
 11-11
 28.6%
 Deadball Rebounds Rhode Island 55 • 1-1 Player
 MARTIN, Hassan
 IVERSON, Kuran
 GARRETT, Jarvis
 McGLYNN, Four
 TERRELL, Jared
 THOMPSON, Christion
 W047SON, Earl Min 38 21 37 35 36 10 21 2 WATSON, Earl AKELE, Nicola 8 200
 FG % 1st Hall:
 6-25
 24.0%
 2nd hall:
 12-26
 46.2%
 Game:
 18-51
 35.3%

 3FG % 1st Hall:
 3-7
 42.9%
 2nd hall:
 3-7
 42.9%
 Game:
 6-14
 42.9%

 FT % 1st Hall:
 5-12
 41.7%
 2nd hall:
 8-12
 68.7%
 Game:
 13-24
 54.2%
 Deadball Rebounds 4 Is: Tony Chiazza, Tony Crisp, Nathan Farrell iical fouls: Valparaiso-None. Rhode Island-None. fance: 481
 1st
 2nd
 Total

 18
 40
 58

 20
 35
 55
 In Off 2nd Fast Points Paint T/O Chance Break Bench VALPO 32 9 4 5 6 URI 22 16 7 3 4 de Island Last FG - VALPO 2nd-01:17, URI 2nd-00:34. Largest lead - VALPO by 9 2nd-04:33, URI by 3 1st-02:06. VALPO led for 29:03. URI led for 07:26. Game was led for 03:31 Score tied - 4 times. Lead changed - 7 times

Game #1 Friday, Nov. 13, 2015 Valpo 78, IPFW 64

Official Basketball Box Score – Game Totals – Final Statistics IPFW vs Valparaiso 11/13/15 7:30 p.m. at Valparaiso, Ind. (ARC) IPFW 64 • 0-1





Score by periods fst Ind Total IPFW 29 35 64 Valgarsiso 34 44 78 Lase FG - IPFW and 001-18, VALPO 2nd 00244 78 100 PW last Incl K-WALPO 2nd 00244 Case was last Incl 00244 100 PW last Incl K-VALPO by 15 and 00244 Case was last for 03014 100

Game #4 Wednesday, Nov. 18, 2015 Valpo 78, IU Kokomo 40

Score tied - 4 times. Lead changed - 8 times.

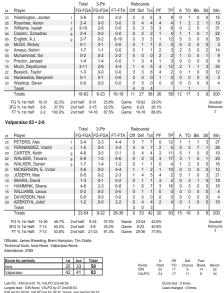
Official Basketball Box Score – Game Totals – Final Statistics IU Kokomo vs Valparaiso 11/18/157:00 p.m. at Valparaiso, Ind. (ARC) IU Kokomo 40 • 0-4 Total 3-Pir Rebounds # Player FG-FGA/FG-FAT Ctd Del Tot| F TO A. TO. Bik. SS Min. # Player FG-FGA/FG-FAT Ctd Del Tot| F TO A. TO. Bik. SS Min.

42	Micah Pier	c	3-4	0-0	2-3	1	0	1	3	8	0	0	0	0	18
11	Devon Burton	9	0-2	0-1	0-0	1	0	1	1	0	1	0	0	0	11
20	Trent Elliot	9	3-14	1-6	0-0	1	2	3	2	7	1	4	0	0	30
24	Jerome Campbell	9	2-6	0-0	0-0	0	4	4	2	4	4	5	0	1	27
33	Christian Smith		2-8	1-5	2-2	0	1	1	1	7	0	1	0	1	24
04	Jonathan Hurt		0-2	0-2	2-2	0	2	2	1	2	1	0	0	0	13
21	Bryan Powell		0-4	0-4	0-0	1	9	10	1	0	0	2	0	0	30
22	David Kelly		2-5	1-3	3-4	0	3	3	4	8	0	1	1	0	18
41	Toby Vanliew		1-3	0-2	2-3	1	0	1	0	4	0	0	1	0	14
50	Stephen Calhoun		0-1	0-0	0-1	0	0	0	3	0	0	1	0	0	15
	Team					1	2	3							
	Totals		13-49	3-23	11-15	6	23	29	18	40	7	14	2	2	200
	FG % 1st Half: 6-27 22.2%	20	d half: 7	-22 31.	8% Ga	me:	13.40	2	6.5%						Deadball
	FG % 1st Half: 2-12 16.7%						3-23		3.0%						ebounds
	FT % 1st Half: 4-4 100.0%	21	d half: 7	-11 63.	6% Ga	me:	11-15	7	3.3%						1
Val	Iparaiso 78 • 4-0														
			Total	3-Ptr	i.		boun								
44	Player				FT-FTA		Def			TP	A	TO	Blk	Sti	Min
01	NICKERSON, E. Victor	f	1-4	0-2	2-4	0	9	9	0	4	1	4	0	2	35
23	ADEKOYA, Jubril	f	8-10	1-1	3-4	1	7	8	4	20	1	1	0	0	33
25	PETERS, Alec	f	6-8	2-3	4-5	0	4	- 4	1	18	2	0	0	1	12
02	WALKER, Tevonn	9	2-3	1-2	0-1	0	0	0	1	5	0	0	1	0	8
03	JOSEPH, Max	g	2-6	1-3	1-3	3	4	7	1	6	5	0	0	2	35
15	WILLIAMS, Lexus		3-9	2-6	0-0	1	1	2	0	8	- 4	1	0	4	34
22	DAVIDSON, Nick		4-12	0-4	5-6	0	2	2	3	13	- 4	0	0	1	32
30	LEVINGSTON SIMON, C		2-3	0-0	0-0	2	2	4	5	4	0	1	0	0	11
_	Team					2	3	5							
	Totals		28-55	7-21	15-23	9	32	41	15	78	17	7	1	10	200
	FG % 1st Half: 18-29 62 1%	20	d balf 10	1-26 38	5% Ga	mer	28.55	5	0.9%						hadhall
	FG % 1st Half: 5-12 41.7%			2-9 22.			7-21		3.3%						ebounds
	FT % 1st Half: 12-19 63.2%	21	d half: 3	8-4 75.	0% Ga	me:	15-23	6	5.2%						3,1
			-												
	cials: Jeffrey Smith, Tyler Kumpf, hnical fouls: IU Kokomo-None. V														
	ndance: 1340	upuru	30 100110.												
	are by periods	1st		otal			Point		In Paint	Of		2nd hance	Fa		Bench
	Kokomo	18		40			Point	5	Paint 14	10		2 2	Bre		Bench 14
Valp	paraiso	53	25	78			VALF	0	32	15		5	ŝ		25
	FG - IUK 2nd-01:44. VALPO 2nd-03:									ore tie					
	est lead - IUK None, VALPO by 41 2r		6.							one tie ad cha			05.		
	led for 00:00. VALPO led for 38:26. G			01:00.											

Game #2 Sunday, Nov. 15, 2015 Valpo 83, Iona 58

Official Basketball Box Score -- Game Totals -- Final Statistics Iona vs Valparaiso 11/15/15 1:30 p.m. at Valparaiso, Ind. (ARC)

11/15/15 1:30 p.m. at Valparaiso, Ind. (ARC) Iona 58 • 0-1 Total 3-Ptr



Game #5 Thursday, Nov. 19, 2015 Valpo 89, Trinity Christian 42

Official Basketball Box Score -- Game Totals -- Final Statistics

Tri	inity Christian 42														
			Total	3-Ptr			oun								
u.	Player			FG-FGA				Tot	PF	TP	Α	TO	Blk	Stl	Min
24	Perry, Jordan	f	7-21	1-5	2-5	2	2	- 4	3	17	1	2	1	0	33
50	Garrett, Nari	с	1-7	0-0	0-0	2	2	- 4	2	2	1	1	1	0	22
21	Cantu, Christian	g	0-1	0-0	0-0	1	2	3	3	0	1	0	0	0	13
22	Jonkman, Caleb	g	3-9	3-7	1-2	0	2	2	3	10	2	- 4	0	1	29
23	Birgans, Myles	g	1-6	1-4	0-2	0	0	0	0	3	0	2	0	0	21
10	Tubbs, Ryan		1-1	0-0	0-1	2	2	- 4	1	2	6	3	0	1	23
20	Veldheer, Matt		0-1	0-1	0-0	0	0	0	0	0	0	0	0	0	2
30	Johnson, Aaron		0-3	0-3	0-0	0	0	0	2	0	0	0	0	2	8
32	Buffham, David		0-0	0-0	0-0	0	2	2	2	0	1	0	0	0	10
35	Austell, Zack		2-7	2-5	0-0	1	2	3	2	6	1	3	1	1	19
40	Zylstra, Tyler		0-1	0-0	0-0	1	0	1	0	0	0	0	0	0	2
45	Haan, Aaron		0-0	0-0	0-0	0	1	1	0	0	0	0	0	0	2
51	Brinks, Ben		1-1	0-0	0-2	1	2	3	4	2	0	0	0	0	16
	Team		16-58	7-25	3-12	2	2	4	22	42	13	15	3	5	200
	8FG % 1st Hall: 4-10 40.0%			-15 20.			7-25		8.0%						
/a	FT % 1st Hall: 3-7 42.9%						3-12		8.0% 5.0%					•	3
/a	FT % 1st Hall: 3-7 42.9%		id half: (Total	0-5 0. 3-Ptr	0% Ga	ne: Rel	3-12 boun	25 ds	6.0%						
Va	FT % 1st Hall: 3-7 42.9%		id half: (Total	0-5 0.	0% Ga	ne: Rel	3-12 boun	25 ds		TP	A	то	Bik	Sti	3 Min
u	FT % 1st Hall: 3-7 42.9% Iparaiso 89 • 5-0		id half: (Total	0-5 0. 3-Ptr	0% Ga	ne: Rel	3-12 boun	25 ds	6.0%	TP 10	A 3	<u>T0</u>	Bik 0		3 Mir
15	FT % 1st Hall: 3-7 42.9% Iparaiso 89 • 5-0 Player	2r	Total	3-Ptr	0% Ga	ne: Rel Off	3-12 boun Def 3 7	25 ds Tot	.0% PF	10 11	3 2			Stl	3 Mir 18
	FT % 1st Half: 3-7 42.9% Iparaiso 89 • 5-0 Player PETERS, Alec FERNANDEZ, Vashil CARTER, Keith	2r f	Total FG-FGA 5-8 5-6 2-4	3-Ptr FG-FGA 0-1 0-0 0-2	0% Ga FT-FTA 0-0 1-3 1-2	Rel Off 3 3 0	3-12 boun Def 3 7 5	25 ds Tot 6 10 5	PF 1 0	10 11 5	3 2 3	1 0 2	0 1 1	Stl 0 2 0	3 Mir 18 21
5 4 0	FT% 1st Half: 3-7 42.9% Iparaiso 89 • 5-0 Player PETERS, Alec FERNANDEZ, Vashil CARTER, Keith WALKER, Tevonn	2r f c	Total FG-FGA 5-8 5-6 2-4 3-4	3-Ptr FG-FGA 0-1 0-0 0-2 1-2	0% Ga FT-FTA 0-0 1-3 1-2 3-4	Rel Off 3 3 0 0	3-12 boun Def 3 7 5 3	25 ds Tot 6 10 5 3	PF 1 0 1 3	10 11 5 10	3 2 3 2	1 0 2 1	0 1 1 0	Sti 0 2 0	3 Mir 18 21 15 15
14 14 12 15	FT% 1st Half: 3-7 42.9% Iparaiso 89 • 5-0 Player PETERS, Alec FERNANDEZ, Vashil CARTER, Keith WALKER, Tervonn WALKER, Darien	2r f c g	Total FG-FGA 5-8 5-6 2-4 3-4 9-17	3-Ptr FG-FGA 0-1 0-0 0-2 1-2 1-7	FT-FTA 0-0 1-3 1-2 3-4 1-1	Rel Off 3 3 0 0	3-12 boun Def 3 7 5 3 9	25 ds Tot 6 10 5 3 10	PF 1 0 1 3 1	10 11 5 10 20	3 2 3 2 1	1 0 2 1	0 1 1 0 0	Stl 0 2 0 1	3 Mir 18 21 15 15 31
14 14 12 15	FT % 1st Half: 3-7 42.9% Iparaiso 89 • 5-0 PETERS, Alec FERNANDEZ, Vashil CARTER, Keith WALKER, Tevonn WALKER, Darien NICKERSON, E. Victor	2r f g g	Total FG-FGA 5-8 5-6 2-4 3-4 9-17 1-5	3-Ptr FG-FGA 0-1 0-0 0-2 1-2 1-7 0-2	0% Ga FT-FTA 0-0 1-3 1-2 3-4 1-1 3-4	Rel Off 3 3 0 0 1 2	3-12 boun Def 3 7 5 3 9 1	25 Tot 6 10 5 3 10 3	PF 1 0 1 3 1 3	10 11 5 10 20 5	3 2 3 2 1 2	1 0 2 1 1 3	0 1 1 0 0 0	Stl 0 2 0 1 1 0	3 Mir 18 21 15 15 31 21
5 4 2 5	PT % tat Hait: 3-7 42.9% Iparaiso 89 • 5-0 Piayer PETERS, Alec FERNANDEZ, Vashil CARTER, Keith WALKER, Tervonn WALKER, Darien NICKERSON, E. Victor JOSEPH, Max	2r f g g	Total FG-FGA 5-8 5-6 2-4 3-4 9-17 1-5 2-6	3-Ptr FG-FGA 0-1 0-0 0-2 1-2 1-7 0-2 1-4	FT-FTA 0-0 1-3 1-2 3-4 1-1 3-4 4-4	Rel Off 3 3 0 0 1 2 0	3-12 boun Def 3 7 5 3 9 1	25 Tot 6 10 5 3 10 3 10 3	PF 1 0 1 3 1 3 2	10 11 5 10 20 5 9	3 2 3 2 1 2 0	1 0 2 1 1 3 0	0 1 1 0 0 0 0	Stl 0 2 0 1 1 0	3 Mir 18 21 15 31 21 29
14 14 10 12 15 15	FT % 1st Hait: 3-7 42.9% Iparaiso 89 • 5-0 Player PETERS, Alec FERNANDEZ, Vashil CARTER, Keith WALKER, Tevonn NICKERSON, E. Victor JOSEPH, Max WILLIAMS, Lexus	2r c g g	Total FG-FGA 5-8 5-6 2-4 3-4 9-17 1-5 2-6 3-5	3-Ptr FG-FGA 0-1 0-0 0-2 1-2 1-7 0-2 1-4 1-3	63 FT-FTA 0-0 1-3 1-2 3-4 1-1 3-4 4-4 2-3	Rel Off 3 3 0 0 1 2 0 1	3-12 boun Def 3 7 5 3 9 1 1 1	25 Tot 6 10 5 3 10 3 10 3 12	PF 1 0 1 3 1 3 2 1	10 11 5 10 20 5 9 9	3 2 3 2 1 2 0 2	1 0 2 1 1 3 0 0	0 1 1 0 0 0 0 0	Sti 0 2 0 1 1 0 1	3 Mir 18 21 15 31 21 29 13
14 14 10 12 15 15 12	TT % 1st Hait 3-7 42.9% Iparaiso 89 • 5-0 Player PETERS, Alec FERNANDEZ, Vashil CARTER, Keith WALKER, Tavonn WALKER, Darien NICKERSON, E. Victor JOSEPH, Max WILLIAMS, Lavus DAVIDSON, Nick	2r c g g	Total FG-FGA 5-8 5-6 2-4 3-4 9-17 1-5 2-6 3-5 1-2	3-Ptr FG-FGA 0-1 0-0 0-2 1-2 1-7 0-2 1-4 1-3 0-0	63 FT-FTA 0-0 1-3 1-2 3-4 1-1 3-4 4-4 2-3 0-0	Rel Off 3 3 0 0 1 2 0 1 2 0 1 0	3-12 Doun Def 3 7 5 3 9 1 1 1 1	25 Tot 6 10 5 3 10 3 10 3 1 2 1	PF 1 0 1 3 1 3 2 1 1 1	10 11 5 10 20 5 9 9 2	3 2 3 2 1 2 0 2 1	1 0 2 1 1 3 0 0 0 0	0 1 1 0 0 0 0 0 0 0	Stl 0 2 0 1 1 1 1 2	3 Mir 18 21 15 31 21 29 13 12
14 14 10 12 15 15 15 12 13	FT % tat Hait 3-7 42.9% paratise 89 • 5-0 Player PETERS, Aloc FERNANDEZ, Vashil CARTER, Keith WALKER, Darion MICKERSON, E. Victor JOSEPH, Max WILLIAMS, Lexus DAVIDSON, Nick ADEKOYA, Judnil	2r c g g	Total FG-FGA 5-8 5-6 2-4 3-4 9-17 1-5 2-6 3-5 1-2 2-3	3-Ptr FG-FGA 0-1 0-0 0-2 1-2 1-7 0-2 1-4 1-3 0-0 0-0	FT-FTA 0-0 1-3 1-2 3-4 1-1 3-4 4-4 2-3 0-0 2-2	Rel Off 3 3 0 0 1 2 0 1 0 2	3-12 coun Def 3 7 5 3 9 1 1 1 1 1 1	25 ds Tot 6 10 5 3 10 3 10 3 1 2 1 3	PF 1 0 1 3 1 3 2 1 1 1 1	10 11 5 10 20 5 9 9 2 6	3 2 3 2 1 2 0 2 1 1	1 0 2 1 1 3 0 0 0 0	0 1 1 0 0 0 0 0 0 0 0 0 0	Sti 0 2 0 1 1 1 0 1 1 2 1	3 Mir 18 21 15 15 15 31 21 29 13 12 13
5 4 2 5 1 3 5 2	TT % tat Hair 3-7 42.9% paratise 88 • 5-0 Player PETERS, Alec FERNANDEZ, Vashil CARTER, Keith WALKER, Tevorn WALKER, Tevorn NICKERSON, E. Victor JOSEPH, Max WILLIAMS, Levus DAVIDSON, Nick ADEKOYA, Jubril LEVINGSTON SIMON, C.	2r c g g	Total FG-FGA 5-8 5-6 2-4 3-4 9-17 1-5 2-6 3-5 1-2	3-Ptr FG-FGA 0-1 0-0 0-2 1-2 1-7 0-2 1-4 1-3 0-0	63 FT-FTA 0-0 1-3 1-2 3-4 1-1 3-4 4-4 2-3 0-0	Rel Off 3 3 0 0 1 2 0 1 2 0 1 0 2 1	3-12 Def 3 7 5 3 9 1 1 1 1 3	25 ds Tot 6 10 5 3 10 3 10 3 1 1 2 1 3 4	PF 1 0 1 3 1 3 2 1 1 1	10 11 5 10 20 5 9 9 2	3 2 3 2 1 2 0 2 1	1 0 2 1 1 3 0 0 0 0	0 1 1 0 0 0 0 0 0 0	Stl 0 2 0 1 1 1 1 2	3 Mir 18 21 15 31 21 29 13 12
5 4 0 2 5 1 3 5 2 3	FT % 1st Hait 3-7 42.9% paraise 89 • 5-0 Player PETERS, Aloc FERNANDEZ, Vashil CARER, Darlen WALKER, Tevron WALKER, Darlen UNCKERSON, E. Victor JOSEPH, Max WILLIAMS, Levus DAVIDSON, Nick ADEKOYA, Judnil LEVINGSTON SIMON, C. Team	2r c g g	Total FG-FGA 5-8 5-6 2-4 3-4 9-17 1-5 2-6 3-5 1-2 2-3 1-2	3-Ptr FG-FGA 0-1 0-0 0-2 1-2 1-7 0-2 1-4 1-3 0-0 0-0 0-0	FT-FTA 0-0 1-3 1-2 3-4 1-1 3-4 4-4 2-3 0-0 2-2 0-0	Rel Off 3 3 0 0 1 2 0 1 2 0 1 0 2 1 1	3-12 Def 3 7 5 3 9 1 1 1 1 1 3 1 1 1 1 1 1 1 1 1 1	25 Tot 6 10 5 3 10 3 10 3 1 2 1 3 4 2	PF 1 0 1 3 1 3 2 1 1 1 1 2	10 11 5 10 20 5 9 9 9 2 6 2	3 2 3 2 1 2 0 2 1 1 1	1 0 2 1 1 3 0 0 0 0 1 0	0 1 1 0 0 0 0 0 0 0 0 0	Sti 0 2 0 1 1 1 1 2 1 0	3 Mir 18 21 15 31 22 13 12 13 12
5 4 2 5 1 3 5 2 3 0	TT % tat Hair 3-7 42.9% paratise 88 • 5-0 Player PETERS, Alec FERNANDEZ, Vashil CARTER, Keith WALKER, Tevorn WALKER, Tevorn NICKERSON, E. Victor JOSEPH, Max WILLIAMS, Levus DAVIDSON, Nick ADEKOYA, Jubril LEVINGSTON SIMON, C.	2r f g g g g 2r 2r	Total FG-FGA 5-8 5-6 2-4 3-4 9-17 1-5 2-6 3-5 1-2 2-3 1-2 2-3 1-2 34-62 34-62 d hall: 19 dd hall: 19	3-Ptr FG-FGA 0-1 0-0 0-2 1-2 1-7 0-2 1-4 1-3 0-0 0-0	FT-FTA 0-0 1-3 1-2 3-4 1-1 3-4 2-3 4-4 2-3 0-0 2-2 0-0 2-2 0-0 2-2 0-0 2-2 0-0 2-2 0-0 2-3 17-23 6% 5% Ga 5% Ga	Rel Off 3 3 3 0 0 1 2 0 1 2 0 1 0 2 1 1 4 1 4 me:	3-12 Def 3 7 5 3 9 1 1 1 1 1 1 3 6 14-62 4-21	25 ds Tot 6 10 5 3 10 3 10 3 10 3 1 2 1 3 4 2 50 5 5 5 5 5 5 5 5 5 5 5 5 5 5 5 5 5	PF 1 0 1 3 1 3 2 1 1 1 1	10 11 5 10 20 5 9 9 2 6	3 2 3 2 1 2 0 2 1 1	1 0 2 1 1 3 0 0 0 0	0 1 1 0 0 0 0 0 0 0 0 0 0	Stl 0 2 0 1 1 0 1 1 2 1 0 9	3 Mir 18 21 15 15 15 15 15 15 15 15 15 15 15 15 15
5 4 2 5 2 3 0 3 6 1 3 5 2 3 0 3 6 1 3 6 1 3 6 1 3 5 2 3 0 1 3 6 1 3 1 3 1 3 1 3 1 3 1 3 1 3 1 3 1	TT % trike: 3-7 42.9% Iparaiso 89 - 50 Pistger PETERS, Alac- PETERS, Alac- PETERS, Alac- PETERS, Alac- PETERS, Alac- PETERN, Keith WALKER, Tevonn WALKER, Tevonn WALKER, Tevonn WALKER, Darien NICKERSON, E. Vickor JOSEPH, Max WALKER, Crewonn WALKER, Darien MUCKERSON, E. Vickor JOSEPH, Max MULKER, Const. Science ADECOYA, Juhril LEVINGSTON SIMON, C. Team PG % triket: 1-10 10.0% PT % triket: 1-934 65.9% PT % % % % % % % % % % % % % % % % % % %	2r f c g g g g g g g g g g g g z r 2r 2r 2r 2r 2r 2r 2r	Total FG-FGA 5-8 5-6 2-4 3-4 9-17 1-5 2-6 3-5 1-2 2-3 1-2 2-3 1-2 34-62 34-62 3-62 3-63 3-62 3-63 3-62 3-63 3-62 3-63 3-62 3-63 3-63	3-Ptr FG-FGA 0-1 0-0 0-2 1-2 1-2 1-7 0-2 1-4 1-3 0-0 0-0 0-0 0-0 0-0 0-0 0-0 1-2 1-4 1-3 0-0 0-0 0-0 1-2 1-4 1-3 0-0 0-0 0-0 0-1 0-2 1-2 1-2 1-4 1-3 0-0 0-0 0-0 0-2 1-2 1-4 1-3 0-0 0-0 0-0 0-2 1-2 1-4 1-3 0-0 0-0 0-0 0-2 1-4 1-3 0-0 0-0 0-0 0-2 1-4 1-3 0-0 0-0 0-0 0-0 0-0 0-2 1-4 1-3 0-0 0-0 0-0 0-0 0-0 0-0 0-0 0	FT-FTA 0-0 1-3 1-2 3-4 1-1 3-4 2-3 4-4 2-3 0-0 2-2 0-0 2-2 0-0 2-2 0-0 2-2 0-0 2-2 0-0 2-3 17-23 6% 5% Ga 5% Ga	Rel Off 3 3 3 0 0 1 2 0 1 2 0 1 2 1 1 1 4 1 4	3-12 Def 3 7 5 3 9 1 1 1 1 1 1 3 6 14-62 4-21	25 ds Tot 6 10 5 3 10 3 10 3 10 3 1 2 1 3 4 2 50 5 5 5 5 5 5 5 5 5 5 5 5 5 5 5 5 5	PF 1 0 1 3 1 1 3 2 1 1 1 2 16 18% 10% 8.9%	10 11 5 10 20 5 9 9 9 2 6 2 89	3 2 3 2 1 2 0 2 1 1 1 1 1 1 8	1 0 2 1 1 3 0 0 0 1 0 9	0 1 1 0 0 0 0 0 0 0 2	Stil 0 2 0 1 1 1 1 2 1 0 9	3 Min 18 21 15 15 15 15 15 15 15 15 15 15 15 15 15
5 4 5 5 5 3 5 2 3 0 3 6 6 1 3 5 2 3 0 3 6 6 1 3 5 2 3 0 3 6 1 3 5 2 3 0 3 6 1 3 5 2 3 0 1 3 5 5 2 3 0 1 3 5 5 1 3 5 5 5 1 3 5 1 5 5 1 5 5 1 5 5 1 5 5 1 5 5 5 5	PTTS tarthes: 3-7 42.9% Iparaiso 89 - 50 Player PETERS, Alac PETERS,	2r f c g g g g g g g g g g g g g g g s t les, l i	Total FG-FGA FG-FGA 5-8 5-8 5-6 2-4 3-4 9-17 1-5 2-6 3-4 1-5 2-6 3-4-62 2-3 1-2 2-3 34-62 3-4 34-62 3-4 2-8 3-4 3-1-2 3-4 2-3 1-2 3-4-62 3-6 2-6 3-6 2-7 3-4 3-4-62 3-6 2-7 3-4 3-4-62 3-6 2-8 3-4 3-4-62 3-6 2-8 3-4 3-4-62 3-6 2-8 3-4 3-9 3-4 3-9 3-4 3-9 3-4 3-9 3-4 3-9 3-4 3-9 3-4 3-9 3-4 3-9 3-4 <td>3-Ptr FG-FGA 0-1 0-0 0-2 1-7 0-2 1-7 0-2 1-7 0-2 1-7 0-2 1-7 0-2 1-7 0-2 1-7 0-2 1-7 0-2 1-7 0-0 0-0 0-0 0-2 1-7 0-2 1-7 0-2 1-7 0-2 1-7 0-2 1-7 0-2 1-7 0-2 1-7 0-2 1-7 0-2 1-7 0-0 0-0 0-0 0-2 1-7 0-2 1-7 0-0 0-0 0-2 1-7 0-2 1-7 0-2 1-7 0-2 1-7 0-2 1-7 0-2 1-7 0-2 1-7 0-2 1-7 0-0 0-0 0-0 0-2 1-7 0-2 1-7 0-2 1-7 0-2 1-7 0-0 0-0 0-0 0-0 0-2 1-7 0-0 0-0 0-0 0-2 1-7 0-2 1-7 0-0 0-0 0-0 0-0 0-0 0-0 0-0 0</td> <td>FT-FTA 0-0 1-3 1-2 3-4 1-1 3-4 2-3 4-4 2-3 0-0 2-2 0-0 2-2 0-0 2-2 0-0 2-2 0-0 2-2 0-0 2-3 17-23 6% 5% Ga 5% Ga</td> <td>Rel Off 3 3 3 0 0 1 2 0 1 2 0 1 2 1 1 1 4 1 4</td> <td>3-12 Def 3 7 5 3 9 1 1 1 1 1 1 3 6 14-62 4-21</td> <td>25 ds Tot 6 10 5 3 10 3 10 3 11 2 1 3 4 2 50 56 19 73</td> <td>PF 1 0 1 3 3 1 1 1 1 1 2 1 1 1 1 2 1 1 1 1 1 2 1 1 1 1 1 2 1 1 1 1 5 2 1 1 1 1</td> <td>10 11 5 10 20 5 9 9 9 2 6 2</td> <td>3 2 3 2 1 2 0 2 1 1 1 1 1 1 8</td> <td>1 0 2 1 1 3 0 0 0 0 1 0</td> <td>0 1 1 0 0 0 0 0 0 0 0 2</td> <td>Stl 0 2 0 1 1 1 2 1 0 9 9</td> <td>3 Mir 18 21 15 15 31 21 29 13 12 13 12 200 Deadba Reboun 1</td>	3-Ptr FG-FGA 0-1 0-0 0-2 1-7 0-2 1-7 0-2 1-7 0-2 1-7 0-2 1-7 0-2 1-7 0-2 1-7 0-2 1-7 0-2 1-7 0-0 0-0 0-0 0-2 1-7 0-2 1-7 0-2 1-7 0-2 1-7 0-2 1-7 0-2 1-7 0-2 1-7 0-2 1-7 0-2 1-7 0-0 0-0 0-0 0-2 1-7 0-2 1-7 0-0 0-0 0-2 1-7 0-2 1-7 0-2 1-7 0-2 1-7 0-2 1-7 0-2 1-7 0-2 1-7 0-2 1-7 0-0 0-0 0-0 0-2 1-7 0-2 1-7 0-2 1-7 0-2 1-7 0-0 0-0 0-0 0-0 0-2 1-7 0-0 0-0 0-0 0-2 1-7 0-2 1-7 0-0 0-0 0-0 0-0 0-0 0-0 0-0 0	FT-FTA 0-0 1-3 1-2 3-4 1-1 3-4 2-3 4-4 2-3 0-0 2-2 0-0 2-2 0-0 2-2 0-0 2-2 0-0 2-2 0-0 2-3 17-23 6% 5% Ga 5% Ga	Rel Off 3 3 3 0 0 1 2 0 1 2 0 1 2 1 1 1 4 1 4	3-12 Def 3 7 5 3 9 1 1 1 1 1 1 3 6 14-62 4-21	25 ds Tot 6 10 5 3 10 3 10 3 11 2 1 3 4 2 50 56 19 73	PF 1 0 1 3 3 1 1 1 1 1 2 1 1 1 1 2 1 1 1 1 1 2 1 1 1 1 1 2 1 1 1 1 5 2 1 1 1 1	10 11 5 10 20 5 9 9 9 2 6 2	3 2 3 2 1 2 0 2 1 1 1 1 1 1 8	1 0 2 1 1 3 0 0 0 0 1 0	0 1 1 0 0 0 0 0 0 0 0 2	Stl 0 2 0 1 1 1 2 1 0 9 9	3 Mir 18 21 15 15 31 21 29 13 12 13 12 200 Deadba Reboun 1
# 5 4 0 2 5 5 1 3 5 2 3 0 0 3 6 fin fin fin fin fin fin fin fin fin fin	TT % trainer: 3-7 42.9% lparaiso 89 - 50 Filiger PETERS, Alac. Filiger CARTER, Keith WALKER, Toreon WALKER, Tervon WALKER, Lewis DAVIDSON, Nick. Lewis DAVIDSON, Nick. Lewis DAVIDSON, Nick. Lewis DAVIDSON, Nick. Totals DOS In their: 10-34 55.0% PET Stathat: 10-34 63.3% PET Stathat: 10-34 64.3% Scar, Rizhard Chard, Mail Monaliner. 142 Scarebase 2 Scarebase 2	2r f c g g g g g g g g g g g g z r 2r 2r 2r 2r 2r 2r 2r	Total FG-FGA 5-8 5-6 2-4 9-17 1-5 2-6 1-7 3-5 1-2 3-3 1-2 34-62 34-62 at halt: 14 dhalt: 34-62 2-3 1-2 34-62 2-3 1-2 34-62 2-3 1-5 2-6 1-7 2-3 1-2 2-3 34-62 2-3 34-62 2-6 1-7 2-7 34-62 2-8 2-9 3-10 2-10 2-11	3-Ptr FG-FGA 0-1 0-0 0-2 1-2 1-2 1-7 0-2 1-4 1-3 0-0 0-0 0-0 0-0 0-0 0-0 0-0 1-2 1-4 1-3 0-0 0-0 0-0 1-2 1-4 1-3 0-0 0-0 0-0 0-1 0-2 1-2 1-2 1-4 1-3 0-0 0-0 0-0 0-2 1-2 1-4 1-3 0-0 0-0 0-0 0-2 1-2 1-4 1-3 0-0 0-0 0-0 0-2 1-4 1-3 0-0 0-0 0-0 0-2 1-4 1-3 0-0 0-0 0-0 0-0 0-0 0-2 1-4 1-3 0-0 0-0 0-0 0-0 0-0 0-0 0-0 0	FT-FTA 0-0 1-3 1-2 3-4 1-1 3-4 2-3 4-4 2-3 0-0 2-2 0-0 2-2 0-0 2-2 0-0 2-2 0-0 2-2 0-0 2-3 17-23 6% 5% Ga 5% Ga	Rel Off 3 3 3 0 0 1 2 0 1 2 0 1 2 1 1 1 4 1 4	3-12 Doun Def 3 7 5 3 9 1 1 1 1 3 6 4-62 4-21 7-23	25 dls Tot 6 10 5 3 10 3 12 1 3 4 2 50 56 56 56 56 56 56 56 56 56 56 56 56 56	PF 1 0 1 3 3 1 1 3 2 1 1 1 2 1 1 1 2 1 1 1 2 1 1 1 2 1 1 1 2 1 1 1 2 1 1 1 2 1 1 1 2 1 1 1 1 2 1	10 11 5 10 20 5 9 9 2 6 2 89	3 2 3 2 1 2 0 2 1 1 1 1 1 18	1 0 2 1 1 3 0 0 0 0 1 0 9 9	0 1 1 0 0 0 0 0 0 0 0 2	Sti 0 2 0 1 1 0 1 1 2 1 0 9 9	3 Mir 18 21 15 15 31 21 29 13 12 200 200 Deadbic Reboun



Men's Basketball Game Notes

Contact: AARON LEAVITT Aaron.Leavitt@valpo.edu

Office: 219.464.6953 Cell: 219.476.6680 www.valpoathletics.com

Valpo Sports Media Relations Athletics-Recreation Center 1009 Union Street Valparaiso IN 46383

Game #6 Sunday, Nov. 21, 2015 #25/rv Oregon 73, Valpo 67

Baekothall Box Score -- Game Totale -- Final Statistic

Va	Iparaiso 67 • 5-1														
			Total	3-Ptr			boun								
44	Player		FG-FGA	FG-FGA	FT-FTA	Off	Def	Tot	PF	TP	Α	TO	Blk	Stl	Mir
25	PETERS, Alec	f	4-9	3-7	2-3	1	2	3	2	13	2	3	0	1	35
14	FERNANDEZ, Vashil	с	1-4	0-0	0-0	3	- 4	7	4	2	0	0	4	0	2
00	CARTER, Keith	9	3-9	1-5	1-1	3	- 4	7	4	8	2	2	1	1	3
02	WALKER, Tevonn	9	6-13	2-7	0-0	1	2	3	2	14	2	1	0	0	31
05	WALKER, Darien	g	3-9	3-7	2-2	0	- 4	- 4	2	11	1	2	0	3	2
01	NICKERSON, E. Victor		0-1	0-1	0-0	0	0	0	2	0	0	2	0	0	1
03	JOSEPH, Max		0-0	0-0	0-0	0	0	0	1	0	1	1	0	0	1
11	HAMMINK, Shane		5-11	0-4	0-0	0	3	3	1	10	4	4	0	1	2
23	ADEKOYA, Jubril		4-4	1-1	0-0	1	1	2	3	9	0	1	0	0	23
_	Team					1	1	2							
	Totals		26-60	10-32	5-6	10	21	31	21	67	12	16	5	6	20
	egon 73 • 4-0														
Or	egon 73 • 4-0		Total	3-Ptr		Rel	boun	ds							
Or	Player				FT-FTA		boun Def		PF	TP	A	то	Blk	Stl	Mi
		f			FT-FTA 7-7				PF 3	TP 13	A 3	<u>TO</u> 2	Blk 0	Stl	
	Player	f	FG-FGA	FG-FGA		Off	Def	Tot						2	3
## 23	Player Cook, Elgin		FG-FGA 3-9	FG-FGA 0-2	7-7	Off 1	Def 3	Tot 4 13 9	3 3 0	13 26 3	3	2	0 0 3	2 1 2	3
23 24	Player Cook, Elgin Brooks, Dillon	f	FG-FGA 3-9 12-24	FG-FGA 0-2 0-3	7-7 2-2	Off 1 8	Def 3 5	Tot 4 13	3	13 26	3 0	2	0	2	34
23 24 25	Player Cook, Elgin Brooks, Dillon Boucher, Chris	f c	FG-FGA 3-9 12-24 0-5	FG-FGA 0-2 0-3 0-1	7-7 2-2 3-5	Off 1 8 1	Def 3 5 8	Tot 4 13 9	3 3 0	13 26 3	3 0 1	2 3 1	0 0 3	2 1 2 0 2	34 31 32
23 24 25 02	Player Cook, Elgin Brooks, Dillon Boucher, Chris Benson, Casey	f c g	FG-FGA 3-9 12-24 0-5 2-4	FG-FGA 0-2 0-3 0-1 1-2	7-7 2-2 3-5 1-4	Off 1 8 1 0	Def 3 5 8 1	Tot 4 13 9	3 3 0 3	13 26 3 6	3 0 1 4	2 3 1 0	0 0 3 0	2 1 2 0 2 2	34 31 32 34 34
23 24 25 02 05	Player Cook, Elgin Brooks, Dillon Boucher, Chris Benson, Casey Dorsey, Tyler	f c g	FG-FGA 3-9 12-24 0-5 2-4 7-9	FG-FGA 0-2 0-3 0-1 1-2 3-4	7-7 2-2 3-5 1-4 4-5	Off 1 8 1 0	Def 3 5 8 1 4	Tot 4 13 9 1 5 1 0	3 3 0 3 1 1 0	13 26 3 6 21 0 4	3 0 1 4	2 3 1 0 4	0 3 0 0 0 0	2 1 2 0 2 2 0	Mi 34 35 34 35 35 35 35 35 35 35 35 35 35 35 35 35
23 24 25 02 05 00	Player Cook, Elgin Brooks, Dillon Boucher, Chris Benson, Casey Dorsey, Tyler Benjamin, Dwayne Small, Kendall Manuel, Trevor	f c g	FG-FGA 3-9 12-24 0-5 2-4 7-9 0-5	FG-FGA 0-2 0-3 0-1 1-2 3-4 0-3	7-7 2-2 3-5 1-4 4-5 0-0	Off 1 8 1 0 1 0 0 0 0	Def 3 5 8 1 4 1 0 1	Tot 4 13 9 1 5 1 0 1	3 3 0 3 1 1 0 0	13 26 3 6 21 0 4 0	3 0 1 4 1 0 0 0	2 3 1 0 4 0 3 0	0 3 0 0 0 0 0	2 1 2 0 2 2 0 0	3/ 3/ 3/ 3/ 3/ 1/
23 24 25 02 05 00 21	Player Cook, Elgin Brooks, Dillon Boucher, Chris Benson, Casey Dorsey, Tyler Benjamin, Dwayne Small, Kendall Manuel, Trevor Sorkin, Roman	f c g	FG-FGA 3-9 12-24 0-5 2-4 7-9 0-5 2-2	FG-FGA 0-2 0-3 0-1 1-2 3-4 0-3 0-0	7-7 2-2 3-5 1-4 4-5 0-0 0-1	Off 1 8 1 0 1 0 0 0 0 0	Def 3 5 8 1 4 1 0 1 0	Tot 4 13 9 1 5 1 0 1 0	3 3 0 3 1 1 0	13 26 3 6 21 0 4	3 0 1 4 1 0 0	2 3 1 0 4 0 3	0 3 0 0 0 0	2 1 2 0 2 2 0	34 31 34 34 35 35 35 35 35 35 35 35 35 35 35 35 35
23 24 25 02 05 00 21 35	Player Cook, Elgin Brooks, Dillon Boucher, Chris Benson, Casey Dorsey, Tyler Benjamin, Dwayne Smail, Kendali Manuel, Trevor Sorkin, Roman Team	f c g	FG-FGA 3-9 12-24 0-5 2-4 7-9 0-5 2-2 0-0 0-0 0-0	FG-FGA 0-2 0-3 0-1 1-2 3-4 0-3 0-0 0-0 0-0 0-0	7-7 2-2 3-5 1-4 4-5 0-0 0-1 0-0 0-1 0-0 0-0	Off 1 8 1 0 1 0 0 0 0 0 3	Def 3 5 8 1 4 1 0 1 0 1	Tot 4 13 9 1 5 1 0 1 0 4	3 3 0 3 1 1 0 0 0	13 26 3 6 21 0 4 0 0	3 0 1 4 1 0 0 0 0	2 3 1 0 4 0 3 0 0	0 3 0 0 0 0 0 0 0	2 1 2 2 2 0 0 0	34 38 34 34 34 31 11
23 24 25 02 05 00 21 35	Player Cook, Elgin Brooks, Dillon Boucher, Chris Benson, Casey Dorsey, Tyler Benjamin, Dwayne Small, Kendall Manuel, Trevor Sorkin, Roman	f c g	FG-FGA 3-9 12-24 0-5 2-4 7-9 0-5 2-2 0-0	FG-FGA 0-2 0-3 0-1 1-2 3-4 0-3 0-0 0-0	7-7 2-2 3-5 1-4 4-5 0-0 0-1 0-0	Off 1 8 1 0 1 0 0 0 0 0	Def 3 5 8 1 4 1 0 1 0	Tot 4 13 9 1 5 1 0 1 0	3 3 0 3 1 1 0 0 0	13 26 3 6 21 0 4 0	3 0 1 4 1 0 0 0	2 3 1 0 4 0 3 0	0 3 0 0 0 0 0	2 1 2 0 2 2 0 0	34 38 34 34 34 31 11
23 24 25 02 05 00 21 35 41	Player Cook, Elgin Brooks, Dillon Boucher, Chris Benson, Casey Dorsey, Tyler Benjamin, Dwayne Smail, Kendali Manuel, Trevor Sorkin, Roman Team	f g g	FG-FGA 3-9 12-24 0-5 2-4 7-9 0-5 2-2 0-0 0-0 0-0	FG-FGA 0-2 0-3 0-1 1-2 3-4 0-3 0-0 0-0 0-0 0-0 4-15	7-7 2-2 3-5 1-4 4-5 0-0 0-1 0-0 0-0 0-0 17-24	Off 1 8 1 0 1 0 0 0 0 0 3	Def 3 5 8 1 4 1 0 1 0 1 24	Tot 4 13 9 1 5 1 0 1 0 4 38	3 3 0 3 1 1 0 0 0	13 26 3 6 21 0 4 0 0	3 0 1 4 1 0 0 0 0	2 3 1 0 4 0 3 0 0	0 3 0 0 0 0 0 0 0	2 1 2 0 2 2 0 0 0 0 9	34 38 33 33 33 33 31 11 4 4 33 33 33 33 33 33 33 33 33 33 34 34
23 24 25 02 05 00 21 35 41	Player Cook, Elgin Brooks, Dillon Boucher, Chris Benson, Casey Dorsey, Tyler Benjarnin, Dwayne Small, Kendal Manuel, Trevor Sorkin, Roman Team Totals	f g g 2r	FG-FGA 3-9 12-24 0-5 2-4 7-9 0-5 2-2 0-0 0-0 26-58 ad half: 15	FG-FGA 0-2 0-3 0-1 1-2 3-4 0-3 0-0 0-0 0-0 0-0 4-15	7-7 2-2 3-5 1-4 4-5 0-0 0-1 0-0 0-0 0-0 17-24 0% Gar	Off 1 8 1 0 1 0 0 0 0 0 3 14 me: 2	Def 3 5 8 1 4 1 0 1 0 1 24	Tot 4 13 9 1 5 1 0 1 0 4 38 4	3 3 0 3 1 1 0 0 0 0	13 26 3 6 21 0 4 0 0	3 0 1 4 1 0 0 0 0	2 3 1 0 4 0 3 0 0	0 3 0 0 0 0 0 0 0	2 1 2 0 2 2 0 0 0 0 9	34 38 34 33 34 35 34 35 34 35 45 45 45 45 45 45 45 45 45 45 45 45 45
23 24 25 02 05 00 21 35 41	Player Cook, Elgin Brooks, Dillon Boucher, Chris Benson, Casey Dorsey, Tvler Benjamin, Dwayne Small, Kendal Manuel, Trevor Sorkin, Roman Team Totals Fo's tst Hait: 11-28 39.3%	f c g g 2r 2r 2r	FG-FGA 3-9 12-24 0-5 2-4 7-9 0-5 2-2 0-0 0-0 0-0 26-58 nd halt: 15 nd halt: 15	FG-FGA 0-2 0-3 0-1 1-2 3-4 0-3 0-0 0-0 0-0 0-0 4-15 i-30 50.0	7-7 2-2 3-5 1-4 4-5 0-0 0-1 0-0 0-0 0-0 17-24 0% Gam	Off 1 8 1 0 1 0 0 0 0 0 3 14 me: 2	Def 3 5 8 1 4 1 0 1 0 1 24 26-58 4-15	Tot 4 13 9 1 5 1 0 1 0 1 0 4 38 4 2	3 3 1 1 0 0 0 0 11	13 26 3 6 21 0 4 0 0	3 0 1 4 1 0 0 0 0	2 3 1 0 4 0 3 0 0	0 3 0 0 0 0 0 0 0	2 1 2 0 2 2 0 0 0 0 9	34 38 33 31 33 31 31 4 33 31 31 31 31 31 31 31 31 31 31 31 31
23 24 25 02 05 00 21 35 41	Player Cook, Elgin Brocks, Dillon Boucher, Chris Benson, Casey Dorsey, Tyler Benjamin, Dwayne Small, Kendal Manuel, Trevor Small, Kendal Manuel, Trevor Small, Kendal Manuel, Trevor Sorkin, Roman Team Totals	f c g q q 2r 2r 2r 2r	FG-FGA 3-9 12-24 0-5 2-4 7-9 0-5 2-2 0-0 0-0 0-0 26-58 ad hall: 15 ad hall: 3 ad hall: 7	FG-FGA 0-2 0-3 0-1 1-2 3-4 0-3 0-0 0-0 0-0 0-0 0-0 4-15 	7-7 2-2 3-5 1-4 4-5 0-0 0-1 0-0 0-0 0-0 17-24 0% Gam	Off 1 8 1 0 1 0 1 0 0 0 0 0 0 0 0 1 1 4 ne: 2 ne: 2 ne: 2 1 0 0 0 0 0 0 0 0 0 0 0 0 0	Def 3 5 8 1 4 1 0 1 0 1 24 26-58 4-15	Tot 4 13 9 1 5 1 0 1 0 1 0 4 38 4 2	3 3 1 1 0 0 0 0 11 4.8% 8.7%	13 26 3 6 21 0 4 0 0	3 0 1 4 1 0 0 0 0	2 3 1 0 4 0 3 0 0	0 3 0 0 0 0 0 0 0	2 1 2 0 2 2 0 0 0 0 9	3 3 3 3 3 3 3 3 1 1 20 Deadt
23 24 25 02 05 00 21 35 41 35 41 35	Player Cook, Elgin Brooks, Dilon Boucher, Chris Benson, Casey Dorsev, Tyler Benjamin, Dwayne Small, Kendal Manuel, Trevor Small, Kendal Manuel, Casey Manuel, Casey	f g g g g g g r 2r 2r 2r 2r 2r 2r	FG-FGA 3-9 12-24 0-5 2-4 7-9 0-5 2-2 0-0 0-0 0-0 26-58 nd halt: 15 nd halt: 3 nd halt: 7 k Batsell	FG-FGA 0-2 0-3 0-1 1-2 3-4 0-3 0-0 0-0 0-0 0-0 0-0 4-15 	7-7 2-2 3-5 1-4 4-5 0-0 0-1 0-0 0-0 0-0 17-24 0% Gam	Off 1 8 1 0 1 0 1 0 0 0 0 0 0 0 0 1 1 4 ne: 2 ne: 2 ne: 2 1 0 0 0 0 0 0 0 0 0 0 0 0 0	Def 3 5 8 1 4 1 0 1 0 1 24 26-58 4-15	Tot 4 13 9 1 5 1 0 1 0 1 0 4 38 4 2	3 3 1 1 0 0 0 0 11 4.8% 8.7%	13 26 3 6 21 0 4 0 0	3 0 1 4 1 0 0 0 0	2 3 1 0 4 0 3 0 0	0 3 0 0 0 0 0 0 0	2 1 2 0 2 2 0 0 0 0 9	34 38 34 33 34 35 34 35 34 35 45 45 45 45 45 45 45 45 45 45 45 45 45
23 24 25 02 05 00 21 35 41 35 41 35 41 35 41	Payer Cook, Elgin Brocks, Dillon Boucher, Chris Benson, Casey Dorsey, Tyler Bonall, Koal Manuel, Trevor Sorkin, Roman Team Totals FG % tri Hait: 11-28 39.5% FG % tri Hait: 10-5 68.7%	f g g g r 2r 2r 2r 2r gon-	FG-FGA 3-9 12-24 0-5 2-4 7-9 0-5 2-2 0-0 0-0 26-58 ad hall: 15 d hall: 3 ad hall: 7 k Batsell None.	FG-FGA 0-2 0-3 0-1 1-2 3-4 0-3 0-0 0-0 0-0 0-0 4-15 i-30 50,1 10 30,0 9 77,1	7-7 2-2 3-5 1-4 4-5 0-0 0-1 0-0 0-0 0-0 17-24 0% Gam	Off 1 8 1 0 1 0 1 0 0 0 0 0 0 0 0 1 1 4 ne: 2 ne: 2 ne: 2 1 0 0 0 0 0 0 0 0 0 0 0 0 0	Def 3 5 8 1 4 1 0 1 0 1 24 26-58 4-15	Tot 4 13 9 1 5 1 0 1 0 1 0 4 38 4 2	3 3 0 3 1 1 1 0 0 0 0 1 1 1 1 4.8% 8.7% 0.8%	13 26 3 6 21 0 4 0 0 73	3 0 1 4 1 0 0 0 0 9	2 3 1 0 4 0 3 0 0 0	0 0 3 0 0 0 0 0 0 0 3	2 1 2 2 0 0 0 9	34 38 34 33 34 35 34 35 34 35 45 45 45 45 45 45 45 45 45 45 45 45 45
23 24 25 02 05 00 21 35 41 35 41 35 41 30 Diffit Teck	Pager Cock, Elpin Bouchar, Chris Benson, Caley Darser, Chris Bengarim, Dwayne Small, Kandal Manuel, Treor Sorkin, Roman Tealan Totala Grö Ist Hatt. 1:3 Grö Ist Hatt. 1:3 Bender Größer Heimen note allow Taylanas-Nono Erektore. 575	f c g g g t Ric gon- Ist	FG-FGA 3-9 12-24 0-5 2-4 7-9 0-5 2-2 0-0 0-0 0-0 26-58 ad hall: 15 ad hall: 3 ad hall: 7 & Batsell None. 2nd Tr	FG-FGA 0-2 0-3 0-1 1-2 3-4 0-3 0-0 0-0 0-0 0-0 4-15 i-30 500 10 300 -9 770 500 10 300 10 300 10 9 770 10 10 10 10 10 10 10 10 10 10 10 10 10	7-7 2-2 3-5 1-4 4-5 0-0 0-1 0-0 0-0 0-0 17-24 0% Gam	Off 1 8 1 0 1 0 1 0 0 0 0 0 0 0 0 1 1 4 ne: 2 ne: 2 ne: 2 1 0 0 0 0 0 0 0 0 0 0 0 0 0	Def 3 5 8 1 4 1 0 1 0 1 24 26-58 4-15	Tot 4 13 9 1 5 1 0 1 0 4 38 4 2 7	3 3 1 1 0 0 0 0 11 4.8% 8.7%	13 26 3 6 21 0 4 0 0	3 0 1 4 1 0 0 0 0 0 9	2 3 1 0 4 0 3 0 0	0 0 0 0 0 0 0 3	2 1 2 2 0 0 0 9	34 38 38 38 38 38 38 38 38 38 38 38 38 38
23 24 25 02 05 00 21 35 41 35 41 35 41 35 41 30 Diffic Teck Aute Score Val	Player Cook, Elgin Boods, Dillon Boucher, Chris Banson, Casey Darsen, Yiker Benjamin, Dawyne Smail, Kothal Chris Benjamin, Dawyne Smail, Kothal Chris Sandar, Kothal Chris Chr	f g g g r 2r 2r 2r 2r gon-	FG-FGA 3-9 12-24 0-5 2-4 7-9 0-5 2-2 0-0 2-6-58 od hall: 12 12 0-0 2-6-58 od hall: 3-2 26-58	FG-FGA 0-2 0-3 0-1 1-2 3-4 0-3 0-0 0-0 0-0 0-0 4-15 i-30 50,1 10 30,0 9 77,1	7-7 2-2 3-5 1-4 4-5 0-0 0-1 0-0 0-0 0-0 17-24 0% Gam	Off 1 8 1 0 1 0 1 0 0 0 0 0 0 0 0 1 1 4 ne: 2 ne: 2 ne: 2 1 0 0 0 0 0 0 0 0 0 0 0 0 0	Def 3 5 8 1 4 1 0 1 0 1 24 28-58 4-15 17-24	Tot 4 13 9 1 5 1 0 1 0 4 38 4 2 7 5 5 5 5 5 5 5 5 7 5 5 5 5 5 5 5 5 5 5 5 5 5	3 3 0 3 1 1 1 0 0 0 0 111 4.8% 6.7% 5.0.8%	13 26 3 6 21 0 4 0 0 73	3 0 1 4 1 0 0 0 0 0 9	2 3 1 0 4 0 3 0 0 1 3 13	0 0 0 0 0 0 0 3	2 1 2 2 0 0 0 0 9 9	34 38 34 33 34 35 34 35 34 35 45 45 45 45 45 45 45 45 45 45 45 45 45

Game #9

Thursday, Dec. 3, 2015

Game #7 Tuesday, Nov. 23, 2015 Valpo 63, Oregon State 57

Official Basketball Box Score – Game Totals – Final Statistics Valparaiso vs Oregon State 11/24/15 6:00 PM at Corvallis, Ore. (Gill Coliseum) Valparaiso 63 • 6-1 Player FERNANDEZ, Vashil FERNANDEZ, Vashil ZPETERS, Alec CARTER, Keith WALKER, Tayonn WALKER, Tayonn WALKER, Tayonn WALKER, Tayonn WALKER, Tayonn WALKER, Tayonn MAIMINK, Shane ADEKOYA, Jubril Team FG-FGA FG-FGA FT-FTA Off Def Tot PF TP A TO Blk Stl Min Team FG % 1st Hall: 14-30 46.7% 2nd hall: 7-21 33.3% Game: 21-51 41.2% 3FG % 1st Hall: 4-9 44.4% 2nd hall: 0-7 0.0% Game: 4-16 25.0% FT % 1st Hall: 2-4 50.0% 2nd hall: 15-19 78.9% Game: 17-23 73.9% Deadball Rebounds Oregon State 57 • 4-1 Player Eubanks, Drew Schaftenaar, Olaf Paytonil, Gary Duvivier, Malcolm Morris-Walker, Langs Thompson Jr, Stephen Tinkle, Tres Bruce, Derrick Mrdiave Cheikh N'diaye, Cheikh Rakocevic, Gliforije Team 21-56 4-13 11-17 8 22 30 19 57 7 12 6 7 200 FG % 1st Hall: 9-27 33.3% 2nd hall: 12-29 41.4% Game: 21-56 37.5% 3FG % 1st Hall: 1-6 16.7% 2nd hall: 37 42.9% Game: 4-13 30.8% FT % 1st Hall: 1-6 16.7% 2nd hall: 5-7 62.0% Game: 11-17 64.7% Deadball Rebounds Officials: Randy McCall, Bob Staffen, Kevin Brill Technical fouls: Valparaiso-None. Oregon State-None. Attendance: 5235 Score by periods 1st 2nd Total Valparaiso 34 29 63 Oregon State 25 32 57 In Off 2nd Fast Points Paint T/O Chance Break Bench VALPO 32 12 4 2 28 OSU 30 12 7 6 20 Last FG - VALPO 2nd-05:05, OSU 2nd-00:09. Largest lead - VALPO by 17 2nd-12:28, OSU by 2 1st-14:22. VALPO led for 35:06. OSU led for 02:21. Game was tied for 02:15. Score tied - 0 times. Lead changed - 7 times

Game #10 Wednesday, Dec. 9, 2015 Valpo 69, Indiana State 63

Official Basketball Box Score -- Game Totals -- Final Statistics Valparaiso vs Indiana State 12/09/15 7:05 pm at Hulman Center

	paraiso 69 • 8-2		Total	3-Ptr		Ro	houn	de							
	Player		FG-EGA		FT-FTA			Tot	PF	трl	A	то	Blk	St	Mir
00	CARTER, Keith		2-9	2-6	1-2	0	0	0	3	7	2	2	0	2	25
01	NICKERSON, E. Victo	r •	3-9	1-2	8-11	0	7	7	2	15	1	1	0	2	
05	WALKER, Darien		4-8	0-3	4-6	0	3	3	2	12	0	0	0	1	28
14	FERNANDEZ, Vashil		0-1	0-0	2-3	1	5	6	5	2	0	1	2	0	
25	PETERS Alec		4-12	3-7	4-6	1	10	11	3	15	0	4	0	2	36
25 03	JOSEPH, Max		0-0	0-0	0-0	0	0	0	0	0	0	0	0	0	
10	SKARA, David		4-6	2-3	2-2	1	0	1	1	12	1	0	1	1	2
11	HAMMINK, Shane		2-3	0-0	0-0	1	2	3	3	4	2	2	0	1	1
23	ADEKOYA, Jubril		0-1	0-0	2-2	1	2	3	0	2	2	1	0	0	1
25	Team		0-1	0-0	2-2	3	2	5	0	- 4	- 2		0	0	
-	Totals		19-49	8-21	23-32	8	31	39	19	69	8	11	3	9	20
	TUIdia		10-40	0-21	20-02	0	51	29	10	091	0		5	9	20
	FG % 1st Half: 12-28 42.			-21 33.3		me:			8.8%						Dead
	FG % 1st Half: 5-10 50.			-11 27.3		me:			B.1%					F	Rebou 5
	FT % 1st Half: 2-3 66.	/% 2r	id half: 21	1-29 72.4	4% Gai	me: 3	z3-32	7	1.9%						ь
Ind	iana State 63 • 3-5														
	ana otato 33 - 3-3		Total	3-Ptr		Ro	houn	de							
	Discuss			FG-FGA	CT CTA			Tot	PF	трl		то	Dill.	Sti	
	Player										A			31	
00	Clemons, Everett		1-4	0-0	0-0	2	4	6	3	2	2	1	0		2
01	Smith, Khristian		0-5	0-1	6-10	0	4	4	4	6	3	3	0	0	3
	Brown, Devonte		1-7	0-2	2-3	2	6	8	4	- 4	3	5	0	2	3
11 30	Van Scyoc, Matt	•	6-11	5-8	3-6	1	4	5	3	20	1	0	0	1	
30 34	Van Scyoc, Matt Murphy, Brandon		6-11 1-4	0-0	2-2	3	0	3	4	4	0	2	1	1	1
30 34 04	Van Scyoc, Matt Murphy, Brandon Scott, Brenton		6-11 1-4 7-15	0-0 2-6	2-2 0-0	3 1	0	3 4	4	4 16	0	2	1	1	1:
30 34 04 12	Van Scyoc, Matt Murphy, Brandon Scott, Brenton Bunschoten, Niels		6-11 1-4 7-15 2-2	0-0 2-6 1-1	2-2 0-0 0-0	3 1 0	030	3 4 0	4 2 4	4 16 5	0300	2 1 0	1	1 0 0	1:
30 34 04 12 20	Van Scyoc, Matt Murphy, Brandon Scott, Brenton Bunschoten, Niels Prusator, Grant		6-11 1-4 7-15 2-2 0-3	0-0 2-6 1-1 0-3	2-2 0-0 0-0 0-0	3 1 0	0 3 0 1	3 4 0 1	4 2 4 0	4 16 5 0	030000000000000000000000000000000000000	2 1 0 0	1 1 1 0	1 0 0	1:
30 34 04 12 20	Van Scyoc, Matt Murphy, Brandon Scott, Brenton Bunschoten, Niels Prusator, Grant Burnett, Brandon		6-11 1-4 7-15 2-2 0-3 1-3	0-0 2-6 1-1 0-3 0-1	2-2 0-0 0-0 0-0 2-3	3 1 0 0	0 3 0 1	3 4 0 1	4 2 4 0 0	4 16 5 0 4	030000000000000000000000000000000000000	2 1 0 0	1 1 1 0 0	1 0 0 0	1:
30 34 04 12 20 22	Van Scyoc, Matt Murphy, Brandon Scott, Brenton Bunschoten, Niels Prusator, Grant Burnett, Brandon Paige, Laquarious		6-11 1-4 7-15 2-2 0-3	0-0 2-6 1-1 0-3	2-2 0-0 0-0 0-0 2-3 0-0	3 1 0 0 0	0 3 0 1 0	3 4 0 1 0 0	4 2 4 0 0 0	4 16 5 0 4 0	030000000000000000000000000000000000000	2 1 0 0 1	1 1 0 0 0	1 0 0 1	1:
30	Van Scyoc, Matt Murphy, Brandon Scott, Brenton Bunschoten, Niels Prusator, Grant Burnett, Brandon		6-11 1-4 7-15 2-2 0-3 1-3	0-0 2-6 1-1 0-3 0-1	2-2 0-0 0-0 0-0 2-3	3 1 0 0 0 0 0	0 3 0 1 0 0 0	3 4 0 1 0 0	4 2 4 0 0	4 16 5 0 4	030000000000000000000000000000000000000	2 1 0 0	1 1 1 0 0	1 0 0 0	1:
30 34 04 12 20 22 32	Van Scyoc, Matt Murphy, Brandon Scott, Brenton Bunschoten, Niels Prusator, Grant Burnett, Brandon Paige, Laquarious Rickman, Emondre Team		6-11 1-4 7-15 2-2 0-3 1-3 0-0 1-3	0-0 2-6 1-1 0-3 0-1 0-0 0-0	2-2 0-0 0-0 2-3 0-0 0-0	3 1 0 0 0 0 0 3	0 3 0 1 0 0 1 3	3 4 0 1 0 0 1 6	4 2 4 0 0 0 2	4 16 5 0 4 0 2	030000000000000000000000000000000000000	2 1 0 0 1	1 1 0 0 0	1 0 0 1 0	1:
30 34 04 12 20 22 32	Van Scyoc, Matt Murphy, Brandon Scott, Brenton Bunschoten, Niels Prusator, Grant Burnett, Brandon Paige, Laquarious Rickman, Emondre		6-11 1-4 7-15 2-2 0-3 1-3 0-0	0-0 2-6 1-1 0-3 0-1 0-0	2-2 0-0 0-0 0-0 2-3 0-0	3 1 0 0 0 0 0	0 3 0 1 0 0 0	3 4 0 1 0 0	4 2 4 0 0 0 2	4 16 5 0 4 0	030000000000000000000000000000000000000	2 1 0 0 1	1 1 0 0 0	1 0 0 1	1:
30 34 04 12 20 22 32 41	Van Scyoc, Matt Murphy, Brandon Scott, Brenton Bunschoten, Niels Prusator, Grant Burnett, Brandon Paige, Laquarious Rickman, Emondre Team Totals		6-11 1-4 7-15 2-2 0-3 1-3 0-0 1-3 20-57	0-0 2-6 1-1 0-3 0-1 0-0 0-0 8-22	2-2 0-0 0-0 2-3 0-0 0-0 15-24	3 1 0 0 0 0 3 12	0 3 0 1 0 0 1 3 26	3 4 0 1 0 0 1 6 38	4 2 4 0 0 2 2	4 16 5 0 4 0 2	030000000000000000000000000000000000000	2 1 0 1 0 0	1 1 0 0 0	1 0 0 1 0 0 8	1: 3: 1: 1: 20
30 34 04 12 20 22 32 41	Van Scyoc, Matt Murphy, Brandon Scott, Brenton Bunschoten, Niels Prusator, Grant Burnett, Brandon Paige, Laquarious Rickman, Emondre Team	5% 2r	6-11 1-4 7-15 2-2 0-3 1-3 0-0 1-3 20-57 d half: 15	0-0 2-6 1-1 0-3 0-1 0-0 0-0 8-22	2-2 0-0 0-0 2-3 0-0 0-0 15-24 0% Gai	3 1 0 0 0 0 0 3	0 3 0 1 0 1 3 26 20-57	3 4 0 1 0 1 6 38 38	4 2 4 0 0 0 2	4 16 5 0 4 0 2	030000000000000000000000000000000000000	2 1 0 1 0 0	1 1 0 0 0	1 0 0 1 0 0 8	1: 3: 1: 1: 20 Deadt
30 34 04 12 20 22 32 41	Van Scyoc, Matt Murphy, Brandon Scott, Brenton Bunschoten, Niels Prusator, Grant Burnett, Brandon Paige, Laquarious Rickman, Emondre Team Totals FG % 1st Hatt. 5-27 18.	5% 2r 2% 2r	6-11 1-4 7-15 2-2 0-3 1-3 0-0 1-3 20-57 d half: 15	0-0 2-6 1-1 0-3 0-1 0-0 0-0 8-22 5-30 50.1 -11 54.3	2-2 0-0 0-0 2-3 0-0 0-0 15-24 0% Gas 5% Gas	3 1 0 0 0 0 3 12 me: 3	0 3 0 1 0 1 3 26 20-57 8-22	3 4 0 1 0 1 6 38 3 3	4 2 4 0 0 2 26 5.1%	4 16 5 0 4 0 2	030000000000000000000000000000000000000	2 1 0 1 0 0	1 1 0 0 0	1 0 0 1 0 0 8	1: 3: 1: 1: 20 Deadt
30 34 04 12 20 22 32 41	Van Scyoc, Matt Murphy, Brandon Scott, Brenton Bunschoten, Niels Prusator, Grant Burnett, Brandon Paige, Laquarious Rickman, Emondre Totals FG % 1st Hait: 5-27 18. FG % 1st Hait: 5-11 18. FT % 1st Hait: 9-13 69.	- 5% 2r 2% 2r 2% 2r	6-11 1-4 7-15 2-2 0-3 1-3 0-0 1-3 20-57 cd half: 15 cd half: 6 cd half: 6	0-0 2-6 1-1 0-3 0-1 0-0 0-0 8-22 8-22 8-30 50.1 -11 54.3	2-2 0-0 0-0 2-3 0-0 0-0 15-24 0% Gas 5% Gas	3 1 0 0 0 0 3 12 me: :	0 3 0 1 0 1 3 26 20-57 8-22	3 4 0 1 0 1 6 38 3 3	4 2 4 0 0 2 26 5.1% 8.4%	4 16 5 0 4 0 2	030000000000000000000000000000000000000	2 1 0 1 0 0	1 1 0 0 0	1 0 0 1 0 0 8	1: 3: 1: 1: 20 Deadt Rebou
30 34 04 12 20 22 32 41 3 0 Diffic	Van Scyoc, Matt Murphy, Brandon Scott, Brenton Bunschoten, Niels Prusator, Grant Burnett, Brandon Paige, Laquarious Rickman, Emondre Team Totals EG % tst Hait: 5-27 18. EG % tst Hait: 5-27 18. EG % tst Hait: 5-27 18. EG % tst Hait: 5-13 69. stats: Mark Whitehead, Gerry 1	- 5% 2r 2% 2r 2% 2r Pollard, F	6-11 1-4 7-15 2-2 0-3 1-3 0-0 1-3 20-57 d half: 15 d half: 6 d half: 6	0-0 2-6 1-1 0-3 0-1 0-0 0-0 8-22 5-30 50.1 -11 54.3 -11 54.3	2-2 0-0 0-0 2-3 0-0 0-0 15-24 0% Gas 5% Gas	3 1 0 0 0 0 3 12 me: :	0 3 0 1 0 1 3 26 20-57 8-22	3 4 0 1 0 1 6 38 3 3	4 2 4 0 0 2 26 5.1% 8.4%	4 16 5 0 4 0 2	030000000000000000000000000000000000000	2 1 0 1 0 0	1 1 0 0 0	1 0 0 1 0 0 8	15 36 15 15 15 200 Deadb
30 34 04 12 20 22 32 41 3 0 Diffic Tech	Van Scyoc, Matt Murphy, Brandon Scott, Brenton Bunschoten, Niels Prusator, Grant Burnett, Brandon Paige, Laquarious Rickman, Emondre Team Totals FG % ta Hait: 5-27 FG % ta Hait: 9-13 Bit Hait: 9-13 Baie: Mark Whitehead, Gerry	- 5% 2r 2% 2r 2% 2r Pollard, F	6-11 1-4 7-15 2-2 0-3 1-3 0-0 1-3 20-57 d half: 15 d half: 6 d half: 6	0-0 2-6 1-1 0-3 0-1 0-0 0-0 8-22 5-30 50.1 -11 54.3 -11 54.3	2-2 0-0 0-0 2-3 0-0 0-0 15-24 0% Gas 5% Gas	3 1 0 0 0 0 3 12 me: :	0 3 0 1 0 1 3 26 20-57 8-22	3 4 0 1 0 1 6 38 3 3	4 2 4 0 0 2 26 5.1% 8.4%	4 16 5 0 4 0 2	030000000000000000000000000000000000000	2 1 0 1 0 0	1 1 0 0 0	1 0 0 1 0 0 8	1: 3: 1: 1: 20 Deadt Rebou
30 34 04 12 20 22 32 41 3 0 Diffic Tech	Van Scyoc, Matt Murphy, Brandon Scott, Brenton Bunschoten, Niels Prusator, Grant Burnett, Brandon Paige, Laquarious Rickman, Emondre Team Totals EG % tst Hait: 5-27 18. EG % tst Hait: 5-27 18. EG % tst Hait: 5-27 18. EG % tst Hait: 5-13 69. stats: Mark Whitehead, Gerry 1	- 5% 2r 2% 2r 2% 2r Pollard, F	6-11 1-4 7-15 2-2 0-3 1-3 0-0 1-3 20-57 d half: 15 d half: 6 d half: 6	0-0 2-6 1-1 0-3 0-1 0-0 0-0 8-22 5-30 50.1 -11 54.3 -11 54.3	2-2 0-0 0-0 2-3 0-0 0-0 15-24 0% Gas 5% Gas	3 1 0 0 0 0 3 12 me: :	0 3 0 1 0 1 3 26 20-57 8-22	3 4 0 1 0 1 6 38 3 3	4 2 4 0 0 2 26 5.1% 8.4%	4 16 5 0 4 0 2	030000000000000000000000000000000000000	2 1 0 1 0 0	1 1 0 0 0	1 0 0 1 0 0 8	15 36 15 15 15 200 Deadb
30 34 04 12 20 22 32 41 3 2 21 32 41 3 0 Titic Tech Atter	Van Scyoc, Matt Murphy, Brandon Scott, Brenton Bunschoten, Niels Prusator, Grant Burnett, Brandon Paige, Laquarious Rickman, Emondre Team Totals FG % ta Hait: 5-27 FG % ta Hait: 9-13 Bit Hait: 9-13 Baie: Mark Whitehead, Gerry	- 5% 2r 2% 2r 2% 2r Pollard, F	6-11 1-4 7-15 2-2 0-3 1-3 1-3 20-57 ad half: 16 ad half: 6 tandy Heim State-None	0-0 2-6 1-1 0-3 0-1 0-0 0-0 8-22 5-30 50.1 -11 54.3 -11 54.3	2-2 0-0 0-0 2-3 0-0 0-0 15-24 0% Gas 5% Gas	3 1 0 0 0 0 3 12 me: :	0 3 0 1 0 1 3 26 20-57 8-22	3 4 0 1 0 1 6 38 3 3	4 2 4 0 0 2 26 5.1% 8.4%	4 16 5 0 4 0 2	030000000000000000000000000000000000000	2 1 0 1 0 0	1 1 0 0 0	1 0 0 1 0 8	1: 3: 1: 1: 20 Deadt Rebou
30 34 04 12 20 22 32 41 3 0 ffic Tech Atter Sco	Van Scyoc, Mait Murphy, Brandon Scott, Brenton Bunschoten, Niels Prusator, Grant Burnett, Brandon Paige, Laquarious Rickman, Emondre Totals FG % ts Hait. 5-27 18 % ts Hait. 5-27 18 % ts Hait. 5-27 18 % ts Hait. 5-37 18 % ts Hait. 5-37	5% 2r 2% 2r 2% 2r Pollard, F Indiana	6-11 1-4 7-15 2-2 0-3 1-3 0-0 1-3 20-57 id half: 16 id half: 6 id half: 6 id half: 6 id half: 6 id half: 6 id half: 7 20 20 20 3 1-3 1-3 1-3 1-3 1-3 1-3 1-3	0-0 2-6 1-1 0-3 0-1 0-0 0-0 8-22 5-30 50.1 -11 54.3 serman	2-2 0-0 0-0 2-3 0-0 0-0 15-24 0% Gas 5% Gas	3 1 0 0 0 0 3 12 me: :	0 3 0 1 0 0 1 3 26 20-57 8-22 15-24	3 4 0 1 0 0 1 6 38 3 6	4 2 4 0 0 0 2 26 5.1% 8.4% 2.5%	4 16 5 0 4 0 2 63	0 3 0 0 0 0 0 0 0 12	2 1 0 0 1 0 0 1 3 13	1 1 1 0 0 0 0 1 1 4	1 0 0 1 0 0 8 8 8	Deadb Rebour 3
30 34 12 20 22 41 32 41 3 0 Diffic Tech Atter Sco	Van Scyoc, Matt Murphy, Brandon Soth, Brenich Bunschoten, Niels Dunschoten, Niels Pursator, Grant Burnett, Brandon Paige, Laquarious Rickman, Ermondre Team Totals RG % tst Mat. 5-27 R6 % tst Mat. 5-21 R6 % tst Mat. 5-21 R6 % tst Mat. 5-21 R6 % tst Mat. 5-21 R6 % tst Mat. 5-21 Mathemat. 5-21 R6 % tst Mat. 5-21	5% 2r 2% 2r 2% 2r Pollard, F Indiana	6-11 1-4 7-15 2-2 0-3 1-3 1-3 1-3 20-57 id half: 16 id half: 6 id half: 6 id half: 6 id half: 7 State-None	0-0 2-6 1-1 0-3 0-1 0-0 0-0 8-22 5-30 50.1 -11 54.3 -11 54.3 -11 54.3 -11 54.3	2-2 0-0 0-0 2-3 0-0 0-0 15-24 0% Gas 5% Gas	3 1 0 0 0 0 3 12 me: :	0 3 0 1 0 0 1 3 26 20-57 8-22 15-24	3 4 0 1 0 0 1 6 38 3 6	4 2 4 0 0 0 2 2 5.1% 8.4% 5.5%	4 16 5 0 4 0 2 63	0 3 0 0 0 0 0 0 0 12	2 1 0 1 0 0 1 3 2nd	1 1 1 0 0 0 1 4	1 0 0 1 0 0 8 8 8 8 8 8 8 8 8 8 8 8 8 8	1: 3: 1: 1: 20 Deadt Rebou

Last FG - VALPO 2nd-00:08, INS 2nd-00:11. Largest lead - VALPO by 12 1st-01:30, INS by 2 1st-12:52. VAI PO led for 36:33, INS led for 00:16. Game, was lied for 03:11.

Game #8 Saturday, Nov. 28, 2015 Ball State 69, Valpo 66

Official Basketball Box Score -- Game Totals -- Final Statistics Valparaiso vs Ball State 11/28/15 2 p.m. at Muncie, Ind. (Worthen Arena) Valparaiso 66 • 6-2 Player PETERS, Alec FERNANDEZ, Vashil 44 FG-FGA FG-FGA FT-FTA Off Def Tot PF Off Def Tot PF 2 3 5 2 1 3 1 4 5 2 0 5 5 4 2 6 8 2 0 1 1 1 0 0 0 0 0 1 1 2 1 2 3 2 1 0 0 0 0 1 1 2 1 2 3 2 1 2 3 2 1 2 3 2 1 0 1 1 9 23 32 22 Io-FGA FG-FGA 10-18 5-9 3-5 0-0 3-12 1-5 4-8 1-3 1-6 0-1 0-1 0-1 0-0 0-0 1-3 0-1 1-4 0-0 3-3 1-3 0-2 CARTER, Keit NICKERSON, E. Victor 0-2 7-10 2-2 0-0 0-0 0-1 0-0 NICKERSON, E. Vi WALKER, Darien JOSEPH, Max SKARA, David HAMMINK, Shane ADEKOYA, Jubril Team Totals 23-57 7-20 13-21 9 23 5 200 FG % 1st Half: 8-26 30.8% 2nd half: 15-31 48.4% Game: 23-57 40.4% 3FG % 1st Half: 3-10 30.0% 2nd half: 4-10 40.0% Game: 7-20 35.0% FT % 1st Half: 4-8 50.0% 2nd half: 9-13 68.2% Game: 13-21 61.9% Deadball Rebounds Ball State 69 • 5-2 Player CALHOUN, BO HOUSE, Franko WEBER, Ryan KIAPWAY, Francis SMITH, Naiel TYLER, Jaremie DAVIS, Jeremiah SELLERS, Sean MOSES, Trey WELLS, Nate Team 23-50 7-19 16-23 4 200 FG % 1st Hall: 11-27 40.7% 2nd hall: 12-23 52.2% Game: 23-50 46.0% 3FG % 1st Hall: 4-12 33.3% 2nd hall: 3-7 42.9% Game: 7-19 38.8% FT % 1st Hall: 3-5 60.0% 2nd hall: 13-18 7.22% Game: 16-23 68.8% Deadball Rebounds 4 Officials: Glenn Mayborg, Lewis Garrison, Todd Williams Technical fouls: Valparaiso-None. Ball State-None. Attendance: 2447 Ball State #15 Fouled Out at 6:01 & #12 Fouled out at :49.9 Valoaraiso #11 Fouled Out at 5:14 1st 2nd Total 23 43 66 29 40 69 In Off 2nd Fast Points Paint T/O Chance Break Bench VALPO 28 7 7 2 4 BSU 16 7 7 5 24 Last FG - VALPO 2nd-02:11, BSU 2nd-00:21. Largest lead - VALPO by 2 1st-19:09, BSU by 12 1st-04:53. VALPO led for 00:51. BSU led for 36:31. Game was tied for 02:38. Score tied - 3 times. Lead changed - 3 times

Game #11 Friday, Dec. 11, 2015 Valpo 71, Chicago State 53

Official Basketball Box Score -- Game Totals -- Final Statistic

Val	paraiso vs Chicago State 1/15 7:05 p.m. at Jones	9	ocation	Center -	Chicago), IL									
Val	paraiso 71 • 9-2														
			Total	3-Ptr			oun								
44	Player			FG-FGA				Tot	PF	TP	Α	TO		Stl	Min
00	CARTER, Keith		3-9	1-3	2-3	0	3	3	2	9	9	1	0	- 4	27
01	NICKERSON, E. Victor		0-1	0-1	0-0	0	0	0	1	0	1	3	0	0	12
05	WALKER, Darien		4-11	4-9	0-0	0	3	3	2	12	4	2	1	2	24
14	FERNANDEZ, Vashil		2-4	0-0	1-2	1	6	7	3	5	0	0	2	1	27
25	PETERS, Alec		8-11	6-6	4-4	2	5	7	1	26	0	0	1	- 1	32
03	JOSEPH, Max		0-0	0-0	0-0	0	0	0	0	0	1	2	0	0	10
10	SKARA, David		1-4	1-4	3-4	0	4	- 4	3	6	2	1	0	1	16
11	HAMMINK, Shane		3-6	1-2	0-0	2	2	4	0	7	1	1	0	3	23
15	WILLIAMS, Lexus		0-2	0-1	0-0	0	0	0	0	0	0	1	0	0	5
22	DAVIDSON, Nick		0-0	0-0	0-0	0	0	0	0	0	0	0	0	0	2
23	ADEKOYA, Jubril		2-8	1-1	1-2	3	3	6	3	6	0	2	0	0	21
30	LEVINGSTON SIMON, O	<i>j</i> .	0-0	0-0	0-0	0	0	0	1	0	0	0	0	0	1
_	Team					0	1	_1							
	Totals		23-56	14-27	11-15	8	27	35	16	71	18	13	4	12	200
	FG % 1st Hall: 14-34 41.29			-22 40.		me: 2			1.1%						Deadball
	FG % 1st Hall: 9-18 50.09			5-9 55.		me: 1			1.9%					F	lebounds 0
	FT % 1st Half: 2-3 66.79	6 21	nd half: 9	-12 75.	0% Ga	me: 1	1-15	73	3.3%						0
Chi	cago State 53 • 3-7														
0	ougo otato oo o i		Total	3-Ptr		Rol	oun	de							
**	Plaver			FG-FGA	FT-FTA	Off		Tot	PF	TP	А	то	Blk	Sti	Min
00	Adekoya, Jawad		1-4	1-2	2-2	1	1	2	1	5	1	2	0	0	28
03	Cole, Elliott		0-5	0-4	0-0	0	1	1	1	ō	1	1	0	1	15
15	Palmer, Travvon		3-6	0-2	2-4	4	6	10	3	8	0	1	1	-1	38
21	Batson, Joshua		3-4	0-1	0-0	0	1	1	3	6	2	4	0	Ó	24
44	Davis, Quron		0-3	0-0	2-2	0	1	-1	1	2	0	0	0	0	12
01	Woods, Kieran		5-12	1-3	3-4	0	2	2	1	14	5	4	0	Ō	28
05	Eaves, Anthony		3-5	3-4	0-0	0	4	4	0	9	0	2	0	0	12
10	Sims Jr., Fred		0-2	0-1	0-0	0	2	2	0	ō	0	1	1	0	5
14	Dixon, Delundre		0-0	0-0	0-0	0	1	- 1	1	ō	0	2	0	1	9
32	Byrd, Montana		0-0	0-0	0-0	0	1	1	0	Ó	0	0	0	0	2
33	Madrid-Andrews, J.		2-4	0-0	0-0	0	4	4	4	4	0	0	1	0	21
35	Friend, Devon		2-3	0-0	1-3	0	0	o	0	5	0	0	1	Ő	6
	Team					0	4	- 4							
_	Totals		19-48	5-17	10-15	5	28	33	15	53	9	17	4	3	200
						· .									
	G % 1st Half: 6-27 22.29 G % 1st Half: 3-12 25.09		nd half: 1 nd half:	3-21 61. 2-5 40.		me: 1 me:			9.6% 9.4%						Deadball lebounds
	FT % 1st Hall: 8-8 100.09			2-7 28.		me: 1			3.7%						3
	ials: Tom Oneill, Eric Curry, Da			~											
Atter	nical fouls: Valparaiso-None. C idance: 1733	hicago	State-Nor	с.											
Atter	nical fouls: Valparaiso-None. C idance: 1733	hicago													
Sco	idance: 1733 re by periods	1st	2nd T	otal					In	0		2nd	Fi		
Sco Valp	re by periods araiso	1st 39	2nd T 32	otal 71			Point		In Paint 18	0 T/	D C	2nd Shanci 12		sak	Bench
Sco Valp	idance: 1733 re by periods	1st	2nd T 32	otal				0	Paint	Τ/	50	hanci	Bre	sak 5	

_	23	3	30	53
05:4	2nd-01: 47, CHIS	πN		
	47, CHIS			

Valpo 61, Belmont 57 Official Basketball Box Score – Game Totals – Final Statistics Belmont vs Valparaiso 12/03/15 7:00 p.m. at Valparaiso, Ind. (ARC) Belmont 57 • 5-4
 Total
 3-Pir
 Rebounds

 F0-FGA
 FG-FGA
 FT-FTA
 Off Def Tot
 PF
 TP
 A
 TO
 Bik
 Sti
 Min

 r
 3-6
 2-4
 2-2
 0
 1
 1
 2
 10
 1
 4
 0
 0
 25

 r
 3-5
 0-1
 5-7
 1
 7
 8
 4
 11
 2
 3
 0
 0
 35
 32 EGEKEZE, Amanze 75 BRADDS, Evan

35	BRADDS, Evan	1	3-5	0-1	5-7	11		ö	4	11	2	- 3	0	U	34
01	LUKE, Austin	g	3-6	2-5	2-2	0	1	1	3	10	3	3	0	0	19
20	BARNETTE, Taylor	g	1-5	1-4	0-0	0	3	3	0	3	0	0	0	0	25
23	BRADSHAW, Craig	g	5-11	2-6	0-2	2	3	5	3	12	4	5	1	2	34
03	WINDLER, Dylan		2-3	0-1	1-1	0	6	6	4	5	1	2	1	- 1	24
05	LAIDIG, Jeff		0-0	0-0	0-0	0	0	0	0	0	0	0	0	0	3
21	SAMPSON, Burton		0-0	0-0	0-0	0	1	1	0	0	0	1	0	- 1	6
25	MERCER, Mack		2-6	0-2	0-0	1	3	4	2	4	0	0	1	0	14
30	McCLAIN, Kevin		1-5	0-2	0-0	0	2	2	0	2	0	1	1	0	16
	Team					1	5	6							
	Totals		20-47	7-25	10-14	5	32	37	18	57	11	19	4	4	200
31	FG % 1st Hall: 10-24 41.7% FG % 1st Hall: 2-10 20.0% FT % 1st Hall: 4-6 66.7% paraiso 61 • 7-2	2		0-23 43. i-15 33. 8-8 75.	3% Ga	me: 1 me: me: 1	7-25	28	2.6% 3.0% 1.4%						Deadball tebounds 0
			Total	3-Ptr		Rel	boun	ds							
**	Plaver		FG-FGA	FG-FGA	FT-FTA	Off	Def	Tot	PF	TP	A	то	Blk	Stl	Min
25	PETERS, Alec	f	4-13	2-8	7-8	2	3	5	3	17	3	1	0	1	32
14	FERNANDEZ, Vashil	0	1-5	0-0	0-1	2	6	8	1	2	1	1	2	0	28
00	CARTER, Keith	9	6-14	2-6	0-0	1	3	4	4	14	1	1	0	1	33
01	NICKERSON, E. Victor	a	4-15	1-5	0-0	3	3	6	4	9	2	1	0	2	30
05	WALKER, Darien	9	2-4	0-1	0-0	1	2	3	0	4	1	2	0	0	15
10	SKARA, David		3-5	0-2	1-1	2	3	5	2	7	0	1	0	1	26
11	HAMMINK, Shane		2-6	1-3	0-0	0	2	2	4	5	0	2	0	0	17
23	ADEKOYA, Jubril		1-3	0-0	1-2	1	2	3	2	3	0	1	0	1	19
	Team					0	2	2							
	Totals		23-65	6-25	9-12	12	26	38	20	61	8	10	2	6	200
3i Offic Tect	FG % 1st Half: 13-35 37.19 FG % 1st Half: 4-14 28.69 FT % 1st Half: 0-0 0.09 ials: Bo Boroski, Paul Szelc, La nical fouls: Belmont-None. Valp dance: 3379	21 21 mont \$	nd half: 9 Simpson	-11 18.	2% Ga		23-65 6-25 9-12	2	5.4% 4.0% 5.0%						Deadball Rebounds 1
	re by periods	1st		otal			Point		In Paint	Of T/		2nd Thano	Fa		Bench
Belr		26		57			BELN	ION	Paint 24	18		8			Bench 11
Valp	araiso	30	31	61			VALF	0	30	18		12	1		15
	FG - BELMONT 2nd-02:55, VALPO est lead - BELMONT by 4 2nd-07:15			0:44.						core tie sad cha			mes.		

Largest lead - BELMONT by 4 2nd-07:15, VALPO by 5 152-10:44. BELMONT led for 11:07. VALPO led for 23:44. Game was tied for 05:05



Men's Basketball Game Notes

Contact: AARON LEAVITT Aaron.Leavitt@valpo.edu

Office: 219.464.6953 Cell: 219.476.6680 www.valpoathletics.com

Valpo Sports Media Relations Athletics-Recreation Center 1009 Union Street Valparaiso IN 46383

Game #12 Saturday, Dec. 19, 2015 Valpo 74, Missouri State 45

Mi	ssouri State 45 • 4-7														
			Total	3-Ptr		Ret	bound	İs							
**	Player		FG-FG	A FG-FGA	FT-FTA	Off	Def	Tot	PF	TP	А	то	Blk	Stl	Min
05	Obediah Church	f	3-7	0-0	0-0	1	3	4	2	6	0	3	2	0	21
30	Camvn Boone	f	3-8	0-0	2-3	1	3	4	1	8	1	1	1	1	20
04	Dequon Miller	9	4-12	0-3	4-4	0	5	5	3	12	1	2	0	1	33
23	Dorrian Williams	9	1-5	0-2	0-0	0	2	2	3	2	2	4	0	0	19
33	Chris Kendrix	a	0-1	0-0	1-2	1	0	1	2	1	1	2	0	0	13
01	Robin Thompson		1-2	0-0	0-2	0	0	0	0	2	0	0	0	0	4
03	Loomis Gerring		2-6	0-1	1-2	0	0	0	1	5	0	0	0	1	15
11	Jarred Dixon		2-4	0-0	0-2	0	2	2	0	4	1	2	0	2	25
20	Ryan Kreklow		1-6	1-4	0-0	1	5	6	0	3	3	1	1	1	31
25	Jordan Martin		0-1	0-0	2-4	1	0	1	4	2	1	0	1	1	9
50	Tyler McCullough		0-1	0-0	0-0	2	4	6	0	0	0	0	2	0	10
	Team					2	0	2							
	Totals		17-53	3 1-10	10-19	9	24	33	16	45	10	15	7	7	200
Va	Iparaiso 74 • 10-2		Total	3-Ptr		Rel	hound	ts.							
					FT-FTA		bound Def		PF	TP	A	то	Blk	Sti	Min
**	Player	ť		A FG-FGA		Off	Def	Tot	PF 3	TP 19	A	<u>то</u> 1	Bik	Sti	Min 27
Va ## 25 14	Player PETERS, Alec	f	FG-FG	A FG-FGA	FT-FTA 2-2 0-0				PF 3	TP 19	A 0		Bik 0	0	27
## 25	Player PETERS, Alec FERNANDEZ, Vashil	с	FG-FG 7-14	A FG-FGA 3-6	2-2	Off 3	Def 7	Tot 10	3 3	19 4	0	1	0	0	27 26
## 25 14	Player PETERS, Alec	c q	FG-FG 7-14 2-4	A FG-FGA 3-6 0-0 2-4	2-2 0-0	Off 3 2	Def 7 5	Tot 10 7	3	19	0	1	0	0	27 26 27
25 14 00 02	Player PETERS, Alec FERNANDEZ, Vashil CARTER, Keith	с я 9	FG-FG 7-14 2-4 3-5	A FG-FGA 3-6 0-0 2-4	2-2 0-0 0-0	Off 3 2 0	Def 7 5 1	Tot 10 7 1	3 3 0	19 4 8	0 0 7	1 2 2	0 1 0	0 2 2	27 26 27 22
## 25 14 00	Player PETERS, Alec FERNANDEZ, Vashil CARTER, Keith WALKER, Tevonn	c q	FG-FG 7-14 2-4 3-5 7-13	A FG-FGA 3-6 0-0 2-4 3-5	2-2 0-0 0-0 1-2	Off 3 2 0 2	Def 7 5 1 4	Tot 10 7 1 6	3 3 0 1	19 4 8 18	0 0 7 2	1 2 2 1	0 1 0 0	0 2 2 2	27 26 27 22 19
25 14 00 02 05	Player PETERS, Alec FERNANDEZ, Vashil CARTER, Keith WALKER, Tevonn WALKER, Darien	с я 9	FG-FG 7-14 2-4 3-5 7-13 2-7	A FG-FGA 3-6 0-0 2-4 3-5 2-4	2-2 0-0 0-0 1-2 0-0	Off 3 2 0 2 2 2	Def 7 5 1 4 2	Tot 10 7 1 6 4	3 0 1 0	19 4 8 18 6	0 0 7 2 1	1 2 2 1 0	0 1 0 0	0 2 2 2 1	27 26 27 22 19 7
## 25 14 00 02 05 03	Player PETERS, Alec FERNANDEZ, Vashil CARTER, Keith WALKER, Tevonn WALKER, Darien JOSEPH, Max	с я 9	FG-FG 7-14 2-4 3-5 7-13 2-7 0-2	A FG-FGA 3-6 0-0 2-4 3-5 2-4 0-0	2-2 0-0 1-2 0-0 0-0 0-0	Off 3 2 0 2 2 2 0	Def 7 5 1 4 2 1	Tot 10 7 1 6 4 1	3 0 1 0 2	19 4 18 6 0	0 0 7 2 1 0	1 2 2 1 0 0	0 1 0 0 1	0 2 2 2 1	27 26 27 22 19 7 21
25 14 00 02 05 03 10	Player PETERS, Alec FERNANDEZ, Vashil CARTER, Keith WALKER, Tevonn WALKER, Darien JOSEPH, Max SKARA, David	с я 9	FG-FG 7-14 2-4 3-5 7-13 2-7 0-2 1-6	A FG-FGA 3-6 0-0 2-4 3-5 2-4 0-0 1-4	2-2 0-0 0-0 1-2 0-0 0-0 1-2	Off 3 2 0 2 2 0 1	Def 7 5 1 4 2 1 3	Tot 10 7 1 6 4 1 4	3 0 1 0 2 4	19 4 18 6 0 4 7 2	0 0 7 2 1 0 1	1 2 1 0 0 2	0 1 0 1 1 0 1	0 2 2 2 1 0 0	Min 27 26 27 22 19 7 21 20 8
25 14 00 02 05 03 10 11	Player PETERS, Alec FERNANDEZ, Vashil CARTER, Keith WALKER, Tevonn WALKER, Darien JOSEPH, Max SKARA, David HAMMINK, Shane	с я 9	FG-FG 7-14 2-4 3-5 7-13 2-7 0-2 1-6 3-9	A FG-FGA 3-6 0-0 2-4 3-5 2-4 0-0 1-4 1-4	2-2 0-0 0-0 1-2 0-0 0-0 1-2 0-0	Off 3 2 0 2 2 0 1 0	Def 7 5 1 4 2 1 3 0	Tot 10 7 1 6 4 1 4 0	3 0 1 0 2 4 2	19 4 8 18 6 0 4 7	0 7 2 1 0 1 3	1 2 1 0 0 2 3	0 1 0 1 0 1 0	0 2 2 1 0 0	27 26 27 22 19 7 21 21 20 8
25 14 00 02 05 03 10 11 15	Player PETERS, Alec FERNANDEZ, Vashil CARTER, Keith WALKER, Tevonn WALKER, Darien JOSEPH, Max SKARA, David HAMMINK, Shane WILLIAMS, Lexus	с я 9	FG-FG 7-14 2-4 3-5 7-13 2-7 0-2 1-6 3-9 1-3	A FG-FGA 3-6 0-0 2-4 3-5 2-4 0-0 1-4 1-4 0-2	2-2 0-0 0-0 1-2 0-0 0-0 1-2 0-0 0-0 0-0	Off 3 2 0 2 2 0 1 0 1 0 0 1 2	Def 7 5 1 4 2 1 3 0 0	Tot 10 7 1 6 4 1 4 0 0 1 6	3 0 1 0 2 4 2 1 0 2	19 4 8 18 6 0 4 7 2 2 4	0 0 7 2 1 0 1 3 0	1 2 1 0 0 2 3 0	0 1 0 1 0 1 0 1 0 0	0 2 2 1 0 0 1	27 26 27 22 19 7 21 20 8 5 16
25 14 00 02 05 03 10 11 15 22	Player PETERS, Alec FERNANDEZ, Vashil CARTER, Keith WALKER, Tevonn WALKER, Darien JOSEPH, Max SKARA, Darien JOSEPH, Max SKARA, Darien JOSEPH, Max SKARA, Darien JOSEN, Nick ADEKOYA, Jubril LEVINGSTON SIMON,	с 9 9	FG-FG 7-14 2-4 3-5 7-13 2-7 0-2 1-6 3-9 1-3 0-0	A FG-FGA 3-6 0-0 2-4 3-5 2-4 0-0 1-4 1-4 0-2 0-0	2-2 0-0 0-0 1-2 0-0 0-0 1-2 0-0 0-0 0-0 2-2	Off 3 2 0 2 2 0 1 0 1 0 0 1 2 1 2 1	Def 7 5 1 4 2 1 3 0 0 0 0 4 0	Tot 10 7 1 6 4 1 4 0 0 1 6 1 6	3 0 1 0 2 4 2 1 0	19 4 8 18 6 0 4 7 2 2	0 7 2 1 0 1 3 0 1	1 2 1 0 2 3 0 0 0	0 1 0 1 0 1 0 0 0 0	0 2 2 1 0 0 1 1 0	27 26 27 22 19 7 21 20
25 14 00 02 03 10 11 15 22 23	Petrens, Alec Petrens, Alec FERNANDEZ, Vashil VALKER, Tevonn WALKER, Tevonn WALKER, Darien JOSEPH, Max SKARA, David HAMMINK, Shane WILLIAMS, Lexus DAVIDSON, Nick ADEKOYA, Jubril LEVINGSTON SIMON, Team	с 9 9	FG-FG 7-14 2-4 3-5 7-13 2-7 0-2 1-6 3-9 1-3 0-0 1-4 0-0	A FG-FGA 3-6 0-0 2-4 3-5 2-4 0-0 1-4 1-4 1-4 0-0 0-0 0-0 0-0	2-2 0-0 1-2 0-0 1-2 0-0 1-2 0-0 0-0 2-2 2-3 0-0	Off 3 2 0 2 2 0 1 0 1 0 1 2 1 2 1 3	Def 7 5 1 4 2 1 3 0 0 0 0 4 0 4	Tot 10 7 1 6 4 1 4 0 0 1 6 1 7	3 0 1 0 2 4 2 1 0 2 0	19 4 18 6 0 4 7 2 2 4 0	0 0 7 2 1 0 1 3 0 1 3 0 1 0 0	1 2 1 0 2 3 0 0 1 0 0	0 1 0 1 0 1 0 0 0 0 0 0	0 2 2 2 1 0 0 1 1 0 0 0 0 0	27 26 27 22 19 7 21 20 8 5 16 2
25 14 00 02 03 10 11 15 22 23	Player PETERS, Alec FERNANDEZ, Vashil CARTER, Keith WALKER, Tevonn WALKER, Darien JOSEPH, Max SKARA, Darien JOSEPH, Max SKARA, Darien JOSEPH, Max SKARA, Darien JOSEN, Nick ADEKOYA, Jubril LEVINGSTON SIMON,	с 9 9	FG-FG 7-14 2-4 3-5 7-13 2-7 0-2 1-6 3-9 1-3 0-0 1-4	A FG-FGA 3-6 0-0 2-4 3-5 2-4 0-0 1-4 1-4 1-4 0-0 0-0 0-0 0-0	2-2 0-0 1-2 0-0 0-0 1-2 0-0 0-0 0-0 2-2 2-3	Off 3 2 0 2 2 0 1 0 1 0 0 1 2 1 2 1	Def 7 5 1 4 2 1 3 0 0 0 0 4 0	Tot 10 7 1 6 4 1 4 0 0 1 6 1 6	3 0 1 0 2 4 2 1 0 2	19 4 8 18 6 0 4 7 2 2 4	0 0 7 2 1 0 1 3 0 1 3 0 1 0 0	1 2 1 0 2 3 0 0 1	0 1 0 1 0 1 0 0 0 0 0 0	0 2 2 1 0 0 1 1 0 0	27 26 27 22 19 7 21 20 8 8 5 10 20 8
25 14 00 02 03 10 11 15 22 23 30	Persers, Alec PETERS, Alec FERNANDEZ, Vashil CARTER, Keith WALKER, Tevorn WALKER, Darien JOSEPH, Max SKARA, David HAMMINK, Stava WILLIAMS, Lexus DAVIDSON, Nick ADEKOYA, Jubril LEVINGSTON SIMON, Team Totals F5% tsthat. 158 38	C.	FG-FG 7-14 2-4 3-5 7-13 2-7 0-2 1-6 3-9 1-3 0-0 1-4 0-0 1-4 0-0 27-67 nd halt:	A FG-FGA 3-6 0-0 2-4 3-5 2-4 0-0 1-4 1-4 0-0 1-4 1-4 0-0 0-0 0-0 0-0 0-0 0-0 13-31 41. 5-13 38	2-2 0-0 1-2 0-0 1-2 0-0 0-0 2-2 2-3 0-0 8-11 9% Ga 5% Ga	Off 3 2 0 2 2 0 1 0 0 1 2 1 3 17 me: 2 me: 1	Def 7 5 1 4 2 1 3 0 0 0 4 0 4 3 1 27-67 12-29	Tot 10 7 1 6 4 1 4 0 1 6 1 7 48 4 4	3 3 0 1 0 2 4 2 1 0 2 0 18 .3%	19 4 18 6 0 4 7 2 2 4 0	0 0 7 2 1 0 1 3 0 1 3 0 1 0 0	1 2 1 0 2 3 0 0 1 0 0	0 1 0 1 0 1 0 0 0 0 0 0	0 2 2 1 0 0 1 1 0 0 0 0 9	2 2 2 2 1 2 2 2 2 1 2 2 0 2 0 20 20 20 20 20 20 20 20 20 20
25 14 00 02 05 03 10 11 15 22 23 30 30 0ffic Ted Atte	Parger PETERS, Alec FERNANDEZ, Vashil CARTER, Keith WALKER, Torivon WALKER, Davien JOSEPH, Max SKARA, David HAMMINK, Shane WILLIANS, Lexus DAVIDSON, Nick ADEKOTA, Jubri LEVINGSTON SMON, Team Totals FG's transf. 156, 33, 35, 75 stransf. 156, 3	C. % 21 % 21	FG-FG 7-14 2-4 3-5 7-13 3-5 7-13 2-7 0-2 1-6 3-9 1-3 0-0 1-4 0-0 1-4 0-0 1-4 0-0 27-67 d half: 27-67 d half: 3-9 9-1-4 3-9 9-1-4 3-9 1-3 1-3 1-3 1-3 1-3 1-3 1-3 1-3 1-3 1-3	A FG-FGA 3-6 0-0 2-4 3-5 2-4 0-0 1-4 1-4 0-2 0-0 0-0 0-0 0-0 0-0 0-0 0-0	2-2 0-0 1-2 0-0 1-2 0-0 0-0 2-2 2-3 0-0 8-11 9% Ga 5% Ga	Off 3 2 0 2 2 0 1 0 0 1 2 1 3 17 me: 2 me: 1	Def 7 5 1 4 2 1 3 0 0 0 4 0 4 0 4 31 27-67	Tot 10 7 1 6 4 1 4 0 1 6 1 7 48 4 4	3 3 0 1 0 2 4 2 1 0 2 0 18 .3%	19 4 18 6 0 4 7 2 2 4 0	0 0 7 2 1 0 1 3 0 1 3 0 1 0 0	1 2 1 0 2 3 0 0 1 0 0	0 1 0 1 0 1 0 0 0 0 0 0	0 2 2 1 0 0 1 1 0 0 0 0 9	21 21 22 21 21 21 21 21 21 21 21 21 21 2
25 14 00 05 03 10 11 15 22 23 30 30 0ffit Tec Atte	Player PETERS, Alec FERNANDEZ, Vashil CARTER, Keith WALKER, Tevoran WALKER, Darien JOSEPH, Mark WALKER, Darien JOSEPH, Mark MAMMWC, Shane MAMMWC, Shane MAMMWC, Shane MAMMWC, Shane MAMMWC, Shane MAMMWC, Shane MALLANS, Lexus DAVIDSON, Nick ADEKOYA, Jubril LEVINGSTON SIMON, Team Totals Cost Ist hart. 76 d. 38. 67 % Ist hart. 76 d. 30. 305 With Heineman, Lary resident dats. Manogal.	c q g g g g c. C. % 21 % 21 % 22 % 23 % 23	FG-FG 7-14 2-4 3-5 7-13 2-7 1-6 3-9 1-3 0-0 1-4 0-0 1-4 0-0 27-67 nd half: ad half: John Mo cansiso-N	A FG-FGA 3-6 0-0 2-4 3-5 2-4 3-5 2-4 0-0 1-4 1-4 1-4 0-2 0-0 0-0 0-0 0-0 7 12-29 13-31 41. 5-13 38 8-11 72 coe coe Total	2-2 0-0 1-2 0-0 1-2 0-0 0-0 2-2 2-3 0-0 8-11 9% Ga 5% Ga	Off 3 2 0 2 2 0 1 0 0 1 2 1 3 17 me: 2 me: 1	Def 7 5 1 4 2 1 3 0 0 0 4 0 4 0 4 3 1 27-67 12-29 8-11	Tot 10 7 1 6 4 1 4 0 1 6 1 7 48 4 4 7	3 3 0 1 0 2 4 2 1 0 2 0 18 1.4% 2.7%	19 4 8 6 0 4 7 2 2 4 0 74	0 7 2 1 0 1 3 0 1 3 0 1 0 0 1 5	1 2 2 1 0 0 2 3 0 0 1 0 12 2nd	0 1 0 1 0 1 0 0 0 0 0 0 3	0 2 2 2 1 0 0 0 1 1 1 0 0 0 9 9	21 26 21 21 21 21 21 20 8 8 8 20 200 200 200 200 200 200 200
25 14 00 02 05 03 10 11 15 22 23 30 30 0ffic Ted Atte	Parger PETERS, Alec FERNANDEZ, Vashil CARTER, Keith WALKER, Torivon WALKER, Davien JOSEPH, Max SKARA, David HAMMINK, Shane WILLIANS, Lexus DAVIDSON, Nick ADEKOTA, Jubri LEVINGSTON SMON, Team Totals FG's transf. 156, 33, 35, 75 stransf. 156, 3	c , g , g , g , g , g , g , g , g	FG-FG 7-14 2-4 3-5 7-13 3-5 7-13 2-7 0-2 1-6 3-9 1-3 0-0 1-4 0-0 1-4 0-0 1-4 0-0 27-67 d half: 27-67 d half: 3-9 9-1-4 3-9 9-1-4 3-9 1-3 1-3 1-3 1-3 1-3 1-3 1-3 1-3 1-3 1-3	A FG-FGA 3-6 0-0 2-4 3-5 2-4 0-0 1-4 1-4 0-2 0-0 0-0 0-0 0-0 0-0 0-0 0-0	2-2 0-0 1-2 0-0 1-2 0-0 0-0 2-2 2-3 0-0 8-11 9% Ga 5% Ga	Off 3 2 0 2 2 0 1 0 0 1 2 1 3 17 me: 1 17	Def 7 5 1 4 2 1 3 0 0 0 4 0 4 3 1 27-67 12-29	Tot 10 7 1 6 4 1 4 0 1 6 1 7 48 4 4 7	3 3 0 1 2 4 4 2 1 0 2 0 1 8 0. 3% 1.4% 2.7%	19 4 8 6 0 4 7 2 2 4 0 74	0 0 7 2 1 0 1 3 0 1 0 0 1 5 15	1 2 2 1 0 0 2 3 0 0 1 0 1 2 3 0 0 1 1 2	0 1 0 1 0 1 0 0 0 0 0 3	0 2 2 2 1 0 0 1 1 1 0 0 0 0 9 9	27 26 27 22 19 7 21 20 8 8 8 8 10 20 200 200 200 200 200

Last FG - MSU 2nd-00:59, VALPO 2nd-01:08. Largest lead - MSU by 3 1st-17:36, VALPO by 31 2nd-07:06. MSU led for 00:59, VALPO led for 26:55, Game was tied for 01:37.

Game #15 Friday, Jan. 8, 2016 Valpo 84, Oakland 67

Official Basketball Box Score – Game Totals – Final Statistics Valparaiso vs Oakland 01/08/16 7:00 p.m. at Rochester, Mich.(Blacktop at the O'rena)

val	paraiso 84 • 12-3, 2-0													
		Total	3-Ptr			boun								
44	Player		FG-FGA			Def			TP	A	TO		Stl	Min
10	SKARA, David f	2-4	1-2	4-6	1	1	2	3	9	6	1	0	0	22
25	PETERS, Alec f	6-10	0-2	3-4	4	7	11	0	15	1	1	0	1	32
14	FERNANDEZ, Vashil c	4-9	0-0	1-2	5	7	12	4	9	1	2	3	0	33
00	CARTER, Keith g	3-6	1-3	2-2	0	2	2	3	9	6	3	0	- 1	33
02	WALKER, Tevonn g	7-13	6-8	4-4	1	6	7	2	24	2	1	0	0	28
01	NICKERSON, E. Victor	1-2	0-1	0-0	0	0	0	0	2	0	2	1	0	6
03	JOSEPH, Max	0-0	0-0	0-0	0	0	0	0	0	0	0	0	0	1
05	WALKER, Darien	3-5	1-2	1-2	1	6	7	1	8	2	1	1	0	19
11	HAMMINK, Shane	1-3	0-1	2-2	1	2	3	1	4	0	3	0	0	12
23	ADEKOYA, Jubril	1-5	0-1	2-2	1	3	4	4	4	0	2	1	1	14
	Team				0	1	1				1			
_	Totals	28-57	9-20	19-24	14	35	49	18	84	18	17	6	3	200
3F F	G % 1st Half: 5-13 38.5% 2	nd half: 14 nd half: 4 nd half: 15	1-7 57. 5-16 93.	1% Ga	me:	9-20 19-24	4	9.1% 5.0% 9.2%						Deadba Reboun: 2
		Total	3-Ptr			boun	ds							
**	Player	FG-FGA	FG-FGA	FT-FTA	Off	Def	Tot	PF	TP	Α	то	Blk	Stl	Min
04	HAYES, Jalen f	5-12	0-0	3-6	3	3	6	4	13	2	1	3	3	35
24	GIBSON, Percy o	1-4	0-0	0-0	1	2	3	3	2	1	1	0	1	18
20	FELDER, Kay	8-28	2-10	2-4	0	2	2	3	20	6	2	0	1	39
30	DORSEY-WALKER, S.	4-7	2-3	1-2	1	3	4	2	11	2	1	0	0	31
35	WALKER, Martez	1-3	0-1	1-2	4	2	6	2	3	0	2	0	0	22
02	DANIELS, Nick	1-8	0-4	4-4	0	2	2	3	6	1	1	0	2	25
10	HOOPER, Max	4-7	4-7	0-0	0	4	4	2	12	0	0	0	1	23
13	BRECHTING, Brad	0-0	0-0	0-0	0	0	0	0	0	0	0	0	0	2
14	HILL-MAIS, Xavier	0-1	0-0	0-0	0	0	0	2	0	0	0	0	0	5
1.4	Team	0-1	0-0	0-0	4	0	4	-		0	0	0	0	5
-	Totals	24-70	8-25	11-18	13	18	31	21	67	12	8	3	8	200
3F	G % 1st Half: 5-17 29.4% 2		2-33 36. 3-8 37. -10 60.	5% Ga	me: : me: me:	8-25	3	4.3% 2.0% 1.1%						Deadba Reboun: 5
Tech Atten Large	als: Chris Beaver, John Hampton, Pe nical fouls: Valparaiso-None. Oakland dance: 4110 stst crowd in O'rena history re by periods 1st araiso 37 and 34	None.	otal 84 67			Point VAL9 OAK	20	In Paint 32 18	01 TA 12 10	00	2nd hano 14 9		nak 2	Bench 18 18
Large	G - VALPO 2nd-02:50, OAK 2nd-00:34. st lead - VALPO by 20 2nd-00:45, OAK by 0 led for 27:07, OAK led for 05:53, Game								ore tie ad cha			105.		

Game #13 Monday, Dec. 28, 2015 Belmont 85, Valpo 81

Official Basketball Box Score – Game Totals – Final Statistics Valparaiso vs Belmont 12/28/15 7:00pm at Nashville, Tenn. (Curb Event Center) Valparaiso 81 • 10-3 Player 14 FERNANDEZ, V 25 PETERS, Alec 00 CARTER, Keith WALKER, Tevonn WALKER, Tevonn KARA, David HAMMINK, Shane ADEKOYA, Jubril Team 27-60 9-22 18-27 9 27 36 25 81 9 12 4 8 200 FG % 1st Hall: 11-30 36.7% 2nd hall: 16-30 53.3% Game: 27-60 45.0% 3FG % 1st Hall: 3-10 30.0% 2nd hall: 6-12 50.0% Game: 9-22 40.9% FT % 1st Hall: 8-13 61.5% 2nd hall: 10-14 71.4% Game: 18-27 68.7% Deadball Rebounds Belmont 85 • 8-6 PF TP A TO E 5 7 2 3 0 26 2 1 1 1 5 6 4 1 1 1 20 1 4 2 1 1 1 16 2 0 1 4 2 1 1 16 2 0 1 4 2 1 1 10 0 3 1 0 0 1 0 0 1 0 0 1 0 0 5 1 2 0 1 0 0 5 1 2 0 Total 3-Pr FG-FGA/FG-FGA FT-FTA 23 1-2 22 11-17 0-1 4-7 113 1-2 2-2 6-10 4-7 0-0 5-13 2-6 9-10 0-40 0-0 0-0 1-4 0-3 1-1 0-10 0-0 0-0 1-2 0-1 0-1 0-3 0-1 1-2 0-3 0-1 0-0 # Player 32 EGEKEZE, Amanze 35 BRADDS, Evan 1LIKE, Austin BARNETTE, Taylor 2 BRADSHW, Craig 30 MITH, Nick 0 WINDLER, Dylan 6 LADIG, Jeff 25 MRCCER, Mack 30 MCCLAIN, Kevin 4 HADDEN, Tyler Team Team Rebounds PF 0ff Def Tot PF 1 2 S 2 8 10 0 0 4 4 1 1 5 6 4 0 1 1 2 1 5 6 4 0 1 1 2 1 2 3 3 0 0 0 0 1 1 2 3 0 0 0 1 1 2 2 1 Min 19 34 30 34 35 4 17 3 11 6 7 0 1 1 3 34 20 29-58 8-24 200 19-25 FG % 1st Half: 13-30 43.3% 2nd half: 16-28 57.1% Game: 29-58 50.0% 3FG % 1st Half: 6-15 40.0% 2nd half: 2-9 22.2% Game: 8-24 33.3% FT % 1st Half: 2-4 50.0% 2nd half: 17-21 81.0% Game: 19-25 78.0% Officials: Tim Gattis, Bret Smith, Jeb Hartness Technical fouls: Valparaiso-None. Belmont-None Score by periods In Off 2nd Fast Points Paint T/O Chance Break Bench VALPO 32 10 11 4 35 BEL 42 11 8 2 10 1st 2nd Total 33 48 81 34 51 85

Last FG - VALPO 2nd-00:01, BEL 2nd-02:21. Largest lead - VALPO by 5 1st-02:35, BEL by 12 2nd-08:46. VAI PO led for 05:58, BFL led for 29:01. Game, was lied for 0

Game #16 Sunday, Jan. 10, 2016 Valpo 92, Detroit 74


Official Basketball Box Score – Game Totals – Final Statistics Valparaiso vs Detroit 01/10/16 1:05 PM at Calihan Hall - Detroit, Mich.

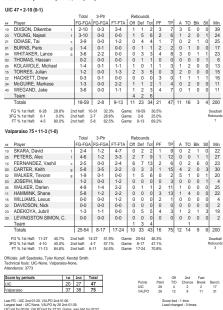
Last FG - VALPO 2nd 02:28, DETROIT 2nd-00:32. Largest lead - VALPO by 27 1st-02:44, DETROIT by 1 1st-16:23. VALPO led for 38:32. DETROIT led for 00:12. Game was tied for 00:16.

Val	paraiso 92 • 13-3 (3-0 HL)														
			Total	3-Ptr		Re	boun	ds							
	Player		FG-FGA	FG-FGA	FT-FTA	Off	Def	Tot	PF	TP	Α	то	Blk	Stl	Min
10	SKARA, David	f	4-6	0-2	2-2	2	3	5	3	10	1	2	0	0	28
25		t	12-20	4-10	11-11	5	9	14	3	39	2	0	1	0	37
14	FERNANDEZ, Vashil	с	0-0	0-0	0-0	4	3	7	5	0	0	1	3	0	19
00	CARTER, Keith	g	1-11	1-8	4-4	0	1	1	1	7	7	0	1	2	33
02			6-14	1-4	8-10	1	2	3	3	21	2	0	0	0	28
01	NICKERSON, E. Victor		0-1	0-1	2-2	0	0	0	1	2	0	1	0	1	5
03	JOSEPH, Max		0-0	0-0	0-0	0	0	0	0	0	0	0	0	0	1
05	WALKER, Darien		3-8	1-2	0-0	0	0	0	4	7	0	2	0	1	12
11	HAMMINK, Shane		1-3	0-1	0-0	1	4	5	2	2	2	2	0	0	13
23	ADEKOYA, Jubril		1-2	0-0	2-4	1	7	8	1	4	0	1	0	0	24
	Team					1	1	2				1			
	Totals		28-65	7-28	29-33	15	30	45	23	92	14	10	5	4	200
31	FG % 1st Half: 4-16 25.0%	21	d half: 10 d half: 3 d half: 19	-12 25.	0% Gar	me: 2 me: me: 2	7-28	2	3.1% 5.0% 7.9%						Deadba Ieboun 1
Det	troit 74 • 9-6 (3-1 HL)		Total	3-Ptr FG-FGA	CT CTA		boun Def		PF	тр	A	то	Dik	St	Min
21	HOGAN, Jaleel	1	3-6	0-0	0-3	2	2	4	4	6	0	2	0	0	21
25		÷	2-2	0-0	0-0	2	4	6	2	4	0	0	2	0	23
20		9	5.7	4-5	9-9	1	2	3	4	23	0	3	2	0	34
04		a	3-8	0-0	2-2	2	3	5	4	8	0	0	0	0	26
23		9	0-5	0-0	2-2	0	0	0	5	2	1	0	0	0	14
00	JENKINS, Chris	8	4-10	3-5	2-2	1	4	5	5	13	4	1	0	0	28
05	GRANT, Matthew		0-2	0-0	0-0	1	1	2	0	0	0	0	0	1	7
11	WILLIAMS, Jarod		1-1	0-0	0-0	0	0	0	0	2	0	2	0	0	6
15	FOSTER-SMITH, Aaron		0-0	0-0	0-0	0	0	0	0	0	0	0	0	0	6
35	BASS, Paris		5-18	0-0	6-12	2	8	10	4	16	3	4	1	0	35
30	Team		3-10	0-1	0-12	1	1	2	4	10	9	- 4		0	33
	Totals	-	23-59	7-13	21-30	12	25	37	28	74	8	12	5	1	200
31	FG % 1st Half: 3-7 42.9% FT % 1st Half: 6-12 50.0%	2n 2n	d half: 18	I-6 66. 5-18 83.	7% Gar	me: me: me:	7-13	5	9.0% 3.8% 0.0%						Deadba teboun 3
Tech Atter	ials: Tim Gattis (R), Kevin Mathis (U mical fouls: Valparaiso-None. Detroi ndance: 1513	i-N	ICFOLLEY	, Josh.											
	re by periods 1st			otal					In	0		2nd	Fa		
	xaraiso 50			92			Point		Paint 42	T/0 14		Chano 19	e Bri		Bench 15
Detr	roit 29	9	45	74			DETI		30	7		13	- 6		31
	FG - VALPO 2nd-02:28, DETROIT 2nd-0 est lead - VALPO by 27 1st-02:44, DETR			5:23.						core tie ad cha			105.		

Game #14 Saturday, Jan. 2, 2016

Valpo 75, UIC 47





Game #17 Thursday, Jan. 14, 2016 Valpo 68, Milwaukee 56

Official Basketball Box Score – Game Totals – Final Statistics Milwaukee vs Valparaiso 01/14/16 7:00 p.m. at Valparaiso, Ind. (ARC) Milwaukee 56 • 12-6 (3-2)

			I Otal	3-Pfr			DOUN								
44	Player		FG-FGA		FT-FTA	Off	Def	Tot	PF	TP	Α	TO	Blk	Stl	Min
23	PANOSKE, J.J.	f	3-7	1-3	0-0	0	1	1	4	7	2	2	0	0	17
31	TIBY, Matt	f	5-13	3-5	2-2	2	9	11	2	15	2	1	0	0	35
34	ARIANS, Austin	f	1-3	0-2	0-0	0	1	1	0	2	0	1	0	0	28
01	JOHNSON, Jordan	g	7-13	2-7	3-4	0	2	2	4	19	6	2	0	0	39
02	SPRINGS, Akeem	g	5-9	3-5	0-1	0	3	3	4	13	1	3	0	0	37
03	STULL, Brock		0-0	0-0	0-0	0	0	0	0	0	0	2	0	0	1
05	WICHMANN, Cody		0-1	0-1	0-0	0	1	1	2	0	0	0	0	0	6
11	McCLOUD, JayQuan		0-4	0-2	0-0	1	0	1	1	0	0	1	0	- 1	20
30	LYLE, J.R.		0-1	0-1	0-2	0	0	0	0	0	0	0	0	1	16
50	PRAHL, Brett		0-0	0-0	0-0	0	1	1	1	0	0	0	0	0	1
	Team					1	0	1							
	Totals		21-51	9-26	5-9	4	18	22	18	56	11	12	0	2	200
	G % 1st Hall: 11-27 40.7%	24	d half: 10	-24 41.	78/ Con	me:	21 51		1.2%						hadhall
	G % 1st Half: 6-18 33.3%			-8 37.		me:	9-26		1.6%						lebounds
	FT % 1st Half: 2-2 100.0%	2r	d half: 3	-7 42.	9% Gar	me:	5-9	58	5.6%						1
Val	paraiso 68 • 14-3 (4-0)														
			Total	3-Ptr			boun								
44	Player				FT-FTA		Def			TP	Α	TO	Blk	Stl	Min
10	SKARA, David	f	4-6	0-0	0-0	2	1	3	0	8	1	1	1	0	26
25	PETERS, Alec	f	3-10	1-4	0-2	1	8	9	3	7	2	3	0	1	34
14	FERNANDEZ, Vashil	с	6-7	0-0	2-3	4	5	9	3	14	0	1	2	0	26
00	CARTER, Keith	g	1-6	1-4	2-8	1	2	3	2	5	1	1	1	0	28
02	WALKER, Tevonn	g	5-10	1-3	0-0	1	5	6	3	11	3	3	0	2	33
01	NICKERSON, E. Victor		0-0	0-0	0-0	0	0	0	1	0	0	1	0	0	2
05	WALKER, Darien		2-4	2-3	0-0	1	2	3	0	6	1	0	0	2	14
11	HAMMINK, Shane		4-6	0-1	1-2	2	2	- 4	3	9	0	3	0	1	17
23	ADEKOYA, Jubril		3-7	0-1	2-2	4	2	6	1	8	1	1	0	0	20
	Team					2	2	- 4							
	Totals		28-56	5-16	7-17	18	29	47	16	68	9	14	4	6	200
	G % 1st Hall: 15-28 53.6%	24	d half: 12	-28 46	4¥ Con	me:	28-56		0.0%						hadhall
	G % 1st Half: 3-8 37.5%			-8 25.			5-16		1.3%						lebounds
	FT % 1st Half: 5-10 50.0%			7 28.			7-17		1.2%						2
	ials: Terry Wymer, Peter Juzena nical fouls: Milwaukee-None. Va														
	dance: 2619	iipuiui	JU 110110.												
	re by periods	1st		otal					In	0		2nd	Fa		
	aukee	30		56			Point		Paint 16	T/ 1		Chanc 0	e Bre		Bench
Valp	araiso	38	30 0	58			VAL		40	- 10		20			23
	FG - UWM 2nd-01:23, VALPO 2nd-0 st lead - UWM by 5 1st-18:45, VALF		7 204.02-15							core tie ad cha					
	lied for 11:47 VAI PO led for 25:04									and Cills	- 960				

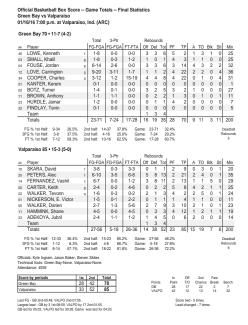


Men's Basketball Game Notes

Contact: AARON LEAVITT Aaron.Leavitt@valpo.edu Office: 219.464.6953 Cell: 219.476.6680 www.valpoathletics.com

Valpo Sports Media Relations Athletics-Recreation Center 1009 Union Street Valparaiso IN 46383

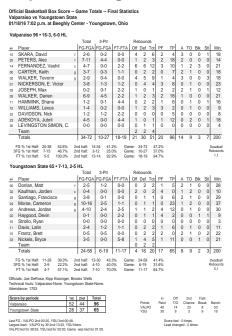
Game #18 Saturday, Jan. 16, 2016 Valpo 85, Green Bay 70



Game #21 Sunday, Jan. 24, 2016 Valpo 71, Northern Kentucky 46

Va	lparaiso 71 • 17-4, 7-1 HL														
			Total	3-Ptr			boun								
84	Player			FG-FGA			Def		PF	TP	Α	TO	Blk	Stl	Mir
10	SKARA, David	f	1-5	1-2	0-0	2	2	4	0	3	3	0	0	0	25
14	FERNANDEZ, Vashil	f	1-3	0-0	2-2	6	5	11	3	4	0	1	1	1	24
25	PETERS, Alec	f	4-10	2-6	2-2	2	3	5	4	12	1	1	1	- 1	26
00	CARTER, Keith	9	5-8	4-5	2-4	0	6	6	0	16	2	4	0	0	2
12	WALKER, Tevonn	R	3-9	0-3	4-4	1	3	4	2	10	3	2	0	2	17
01	NICKERSON, E. Victor		0-1	0-0	4-6	1	2	3	2	4	1	0	0	1	13
33	JOSEPH, Max		0-0	0-0	0-0	0	0	0	0	0	0	0	0	0	- 1
05	WALKER, Darien		2-9	0-4	0-0	0							0		11
11	HAMMINK, Shane		5-8 0-0	0-2	4-5 0-0	2	0	2	0	14	1	0	1	0	2
15	WILLIAMS, Lexus		0-0	0-0	0-0	0	1	1	0	0	0	0	0	0	
22	DAVIDSON, Nick					0	1	1	3	4	1	3		1	2
23	ADEKOYA, Jubril		2-4	0-0	0-0								2		
30	LEVINGSTON SIMON, C.		0-0	0-0	0-0	0	0	0	1	0	0	0	0	0	-
_	Team Totals	_	23-57	7-22	18-23	1	3 28	43	17	71	14	12	5	7	20
10	rthern Kentucky 46 • 7-12, 3	-5		2 Der		Rol	hour		8.3%						
No		-5	Total	3-Ptr	FT-FTA		boun Def	ds	PF	TP	A	то	Blk	Sti	м
	Player	-5	Total		FT-FTA 3-4					TP 3	A	<u>TO</u>	Blk	Stl	
No	Player GARNETT, Jordan		Total FG-FGA	FG-FGA		Off	Def	ds Tot	PF				-		1
40	Player	f f	Total FG-FGA 0-4	FG-FGA 0-0	3-4	Off 0	Def 3	ds Tot 3	PF 2	3	0	1	0	1	1
Vo 11 13	Player GARNETT, Jordan BILLUPS, Jalen WHITE, Tyler	f f g	Total FG-FGA 0-4 7-15	FG-FGA 0-0 0-0	3-4 3-3	Off 0 4	Def 3 4	ds Tot 3	PF 2 1	3	0	1 4	0	1	1 2 3
NO 11 13	Player GARNETT, Jordan BILLUPS, Jalen WHITE, Tyler	f f g g	Total FG-FGA 0-4 7-15 1-8	FG-FGA 0-0 0-0 1-7	3-4 3-3 1-2	0 4 0	Def 3 4 2	ds Tot 3 8 2	PF 2 1	3 17 4	0 1 2	1 4 2	0 1 0	1 1 0	1 2 3 2
NO 11 21 11 25	Player GARNETT, Jordan BILLUPS, Jalen WHITE, Tyler HOLLAND II, Lavone	f f g	Total FG-FGA 0-4 7-15 1-8 4-9	FG-FGA 0-0 0-0 1-7 2-3	3-4 3-3 1-2 0-1	Off 0 4 0	Def 3 4 2 0	ds Tot 3 8 2 0	PF 2 1 3	3 17 4 10	0 1 2 2	1 4 2 2	0 1 0 0	1 1 0	1 2 3 2 2
NO 11 13 13 13 13	Player GARNETT, Jordan BILLUPS, Jalen WHITE, Tyler HOLLAND II, Lavone MURRAY, Cole	f f g g	Total FG-FGA 0-4 7-15 1-8 4-9 0-1	FG-FGA 0-0 0-0 1-7 2-3 0-1	3-4 3-3 1-2 0-1 0-0	Off 0 4 0 0 0	Def 3 4 2 0 4	ds Tot 3 8 2 0 4	PF 2 1 1 3 2	3 17 4 10 0	0 1 2 2 1	1 4 2 2 0	0 1 0 0	1 1 0 1	1 2 3 2 2
No 10 11 11 13 20	Player GARNETT, Jordan BILLUPS, Jalen WHITE, Tyler HOLLAND II, Lavone MURRAY, Cole GILLIS, Brennan	f f g g	Total FG-FGA 0-4 7-15 1-8 4-9 0-1 0-1	FG-FGA 0-0 0-0 1-7 2-3 0-1 0-1	3-4 3-3 1-2 0-1 0-0 2-2	Off 0 4 0 0 0 1	Def 3 4 2 0 4 0	ds Tot 3 2 0 4 1 2 0	PF 2 1 1 3 2 1	3 17 4 10 0 2	0 1 2 2 1 1	1 4 2 2 0	0 1 0 0 1 0	1 1 0 1 0	1 2 3 2 2
No	Piayer GARNETT, Jordan BILLUPS, Jalen WHITE, Tyler HOLLAND II, Lavone MURRAY, Cole GILLIS, Brennan GIESLER, Jake	f f g g	Total FG-FGA 0-4 7-15 1-8 4-9 0-1 0-1 0-1 0-1	FG-FGA 0-0 0-0 1-7 2-3 0-1 0-1 0-0	3-4 3-3 1-2 0-1 0-0 2-2 0-0	Off 0 4 0 0 0 1	Def 3 4 2 0 4 0 4 0 1	ds Tot 3 2 0 4 1 2	PF 2 1 1 3 2 1 2	3 17 4 10 0 2 0	0 1 2 2 1 1 0	1 4 2 2 0 1	0 1 0 1 1 0 0	1 1 0 1 0 0 0	Mi 1 2 3 2 2 1 1 1
No 11 13 13 13 10 12 13	Player GARNETT, Jordan BILLUPS, Jalen WHITE, Tyler HOLLAND II, Lavone MURRAY, Cole GILLIS, Brennan GIESLER, Jake ROSENWINKEL, Matt	f f g g	Total FG-FGA 0-4 7-15 1-8 4-9 0-1 0-1 0-1 0-1 0-1	FG-FGA 0-0 0-0 1-7 2-3 0-1 0-1 0-0 0-1	3-4 3-3 1-2 0-1 0-0 2-2 0-0 0-0 0-0 0-0 3-4	Off 0 4 0 0 0 1 1 0	Def 3 4 2 0 4 0 4 0 1 0	ds Tot 3 2 0 4 1 2 0	PF 2 1 1 3 2 1 2 1 2	3 17 4 10 0 2 0 0	0 1 2 2 1 1 0 0	1 4 2 2 0 1 0 0	0 1 0 1 0 0 0 0 0	1 1 0 1 0 0 0 0	1 2 3 2 2 1 1
1 1 3 1 5 3 0 2 3 4	Player GARNETT, Jordan BILLUPS, Jalen WHITE, Tyler HOLLAND II, Lavone MURRAY, Cole GILLIS, Brennan GIESLER, Jake ROSENWINKEL, Matt JOHNSON, Todd MCDDNALD, Drew DANOS, Dean	f f g g	Total FG-FGA 0-4 7-15 1-8 4-9 0-1 0-1 0-1 0-1 0-1 0-1 0-0	FG-FGA 0-0 0-0 1-7 2-3 0-1 0-1 0-0 0-1 0-0 0-1 0-0	3-4 3-3 1-2 0-1 0-0 2-2 0-0 0-0 0-0 0-0	Off 0 4 0 0 1 1 1 0 0 3 0 3	Def 3 4 2 0 4 0 1 0 0 1 0 0 3 1	ds Tot 3 8 2 0 4 1 2 0 0 0 0 0 1	PF 2 1 1 3 2 1 2 1 2 1 1	3 17 4 10 0 2 0 0 0	0 1 2 1 1 0 0 0	1 4 2 0 1 0 1 0 1 3 0	0 1 0 1 0 0 0 0 0 0	1 1 0 1 0 0 0 0	1 2 3 2 2 1 1
1 1 3 1 5 3 0 2 3 4	Player GARNETT, Jordan BILLUPS, Jalen WHTE, Tyler HOLLAND II, Lavone MURRAY, Cole GILLIS, Brennan GIESLER, Jake ROSENWINKEL, Matt JOHNSON, Todd MCDONALD, Drew DANOS, Dean Team	f f g g	Total FG-FGA 0-4 7-15 1-8 4-9 0-1 0-1 0-1 0-1 0-1 0-1 0-1 0-0 2-9 1-2	FG-FGA 0-0 0-0 1-7 2-3 0-1 0-1 0-0 0-1 0-0 0-0 1-2	3-4 3-3 1-2 0-1 0-0 2-2 0-0 0-0 0-0 0-0 3-4 0-0	Off 0 4 0 0 1 1 1 0 0 3 0 0 0	Def 3 4 2 0 4 0 1 0 0 3 1 0 0	ds Tot 3 8 2 0 4 1 2 0 0 6 1 0	PF 2 1 1 3 2 1 2 1 1 1 1 1 2	3 17 4 10 0 2 0 0 0 7 3	0 1 2 2 1 1 0 0 0 2 0 0	1 4 2 0 1 0 0 1 3 0 1 3 0	0 1 0 1 0 0 0 0 0 0 0	1 1 0 0 0 0 0 1 0 0 0	1 2 3 2 2 2 1 1 1 2 1
NO 11 13 13 13 13 14	Player GARNETT, Jordan BILLUPS, Jalen WHITE, Tyler HOLLAND II, Lavone MURRAY, Cole GILLIS, Brennan GIESLER, Jake ROSENWINKEL, Matt JOHNSON, Todd MCDDNALD, Drew DANOS, Dean	f f g g	Total FG-FGA 0-4 7-15 1-8 4-9 0-1 0-1 0-1 0-1 0-1 0-0 2-9	FG-FGA 0-0 0-0 1-7 2-3 0-1 0-1 0-1 0-0 0-1 0-0 0-0 0-0	3-4 3-3 1-2 0-1 0-0 2-2 0-0 0-0 0-0 0-0 3-4	Off 0 4 0 0 1 1 1 0 0 3 0 3	Def 3 4 2 0 4 0 1 0 0 1 0 0 3 1	ds Tot 3 8 2 0 4 1 2 0 0 0 0 0 1	PF 2 1 3 2 1 2 1 2 1 1 1 1	3 17 4 10 0 2 0 0 0 7	0 1 2 1 1 0 0 0 2	1 4 2 0 1 0 1 0 1 3 0	0 1 0 1 0 0 0 0 0 0 0 0	1 1 0 1 0 0 0 0 1	1 2 3 2 2 1 1 1 2 1
NO 11 13 13 13 14 14	Player GARNETT, Jordan BILLUPS, Jahen WHITE, Tyler HOLLAND II, Lavone MURRAY, Cole GILLUS, Brennan GIESLER, Jake GULLS, Brennan GIESLER, Jake NGSENWINKEL, Matt JOHNSON, Todd MCCONALD, Drew DANOS, Dean Team Totals	f f g g g 2r	Total FG-FGA 0-4 7-15 1-8 4-9 0-1 0-1 0-1 0-1 0-1 0-0 2-9 1-2 15-51 d halt: 6	FG-FGA 0-0 0-0 1-7 2-3 0-1 0-1 0-1 0-1 0-0 0-1 0-0 0-0 1-2 4-15 20 300	3-4 3-3 1-2 0-1 0-0 2-2 0-0 0-0 0-0 0-0 3-4 0-0 12-16 0% Ga	Off 0 4 0 0 0 1 1 1 0 0 3 0 0 9 9 me:	Def 3 4 2 0 4 0 1 0 0 3 1 0 18 15-51	ds Tot 3 8 2 0 4 1 2 0 6 1 0 27 27	PF 2 1 1 3 2 1 2 1 1 2 1 1 1 2 1 7 9.4%	3 17 4 10 0 2 0 0 0 7 3	0 1 2 2 1 1 0 0 0 2 0 0	1 4 2 0 1 0 0 1 3 0 1 3 0	0 1 0 1 0 0 0 0 0 0 0	1 1 0 1 0 0 0 0 1 0 0 4	11 2 3 2 2 2 11 1. 2 1 1 1. 2 1 1 2 0 Deadt
NO 11 13 13 13 14 14 14	Player GARNETT, Jordan BILLUPS, Jalen WHTE, Tyler HOLLAND II, Lavone MURRAY, Cole GILLS, Brennan GIESLER, Jake ROSENWINKEL, Matt JOHNSON, Deen Team Team Totals F0% tst hat - 331 223%	f g g 2 r 2 r	Total FG-FGA 0-4 7-15 1-8 4-9 0-1 0-1 0-1 0-1 0-1 0-1 0-1 0-1	FG-FGA 0-0 1-7 2-3 0-1 0-1 0-0 0-1 0-0 0-0 1-2 4-15 -20 300-4 250	3-4 3-3 1-2 0-1 0-0 2-2 0-0 0-0 0-0 0-0 3-4 0-0 12-16	Off 0 4 0 0 0 1 1 1 0 0 3 0 0 9 9 me: me:	Def 3 4 2 0 4 0 1 0 0 3 1 0 18 15-51 4-15	ds Tot 3 8 2 0 4 1 2 0 0 6 1 0 27 27 2 2	PF 2 1 3 2 1 2 1 1 2 1 1 1 2 1 1 1 2 1 7 9.4%	3 17 4 10 0 2 0 0 0 7 3	0 1 2 2 1 1 0 0 0 2 0 0	1 4 2 0 1 0 0 1 3 0 1 3 0	0 1 0 1 0 0 0 0 0 0 0	1 1 0 1 0 0 0 0 1 0 0 4	11 2 3 2 2 2 11 1. 2 1 1 1. 2 1 1 2 0 Deadt
NO 9 11 13 13 13 14 14 14 14	Player GARNETT, Jordan BILLUPS, Jalan WHITE, Tyler HOLLAND II, Lavone MURRAY, Cole GILLUS, Brennan GIESLER, Jake GULLS, Brennan GIESLER, Jake NGCONALD, Drew DANOS, Dean Team Totals For Statistic Stat 27 3%	f f g g g 2r 2r 2r	Total FG-FGA 0-4 7-15 1-8 4-9 0-1 0-1 0-1 0-1 0-1 0-1 0-1 0-1	FG-FGA 0-0 0-0 1-7 2-3 0-1 0-1 0-0 0-1 0-0 0-0 1-2 4-15 -20 30, -4 25, -13 84,	3-4 3-3 1-2 0-1 0-0 2-2 0-0 0-0 0-0 0-0 3-4 0-0 12-16	Off 0 4 0 0 0 1 1 1 0 0 3 0 0 9 9 me:	Def 3 4 2 0 4 0 1 0 0 3 1 0 18 15-51 4-15	ds Tot 3 8 2 0 4 1 2 0 0 6 1 0 27 27 2 2	PF 2 1 1 3 2 1 2 1 1 2 1 1 1 2 1 7 9.4%	3 17 4 10 0 2 0 0 0 7 3	0 1 2 2 1 1 0 0 0 2 0 0	1 4 2 0 1 0 0 1 3 0 1 3 0	0 1 0 1 0 0 0 0 0 0 0	1 1 0 1 0 0 0 0 1 0 0 4	11 2 3 2 2 2 10 11 1. 2 1 20 Deadt
NO 11 13 13 13 14 14 3 14 14 3 15 13 14 14 14 15 13 14 14 14 14 14 14 14 14 15 15 15 15 15 16 16 16 16 16 16 16 16 16 16	Player GARNETT, Jordan BLILUPS, Jalen WHITE, Tyler HOLLAND II, Lavone MURRAY, Cole GELUS, Brennan GELUS, Brennan GELUS, Brennan GELUS, Brennan GOLAND, Draw DANOS, Dean Team Team Team Team Team Totals FG % terker 3-1 22.0% Ff % terker 3-1 22.3% Ff % terker 3-1 22.3%	f f g g g 2r 2r 2r 2r	Total FG-FGA 0-4 7-15 1-8 4-9 0-1 0-1 0-1 0-1 0-1 0-1 0-1 0-1	FG-FGA 0-0 0-0 1-7 2-3 0-1 0-1 0-1 0-0 0-1 0-0 0-1 0-0 0-1 1-2 4-15 -20 300, -4 250, -13 84J haley	3-4 3-3 1-2 0-1 0-0 2-2 0-0 0-0 0-0 0-0 3-4 0-0 12-16	Off 0 4 0 0 0 1 1 1 0 0 3 0 0 9 9 me: me:	Def 3 4 2 0 4 0 1 0 0 3 1 0 18 15-51 4-15	ds Tot 3 8 2 0 4 1 2 0 0 6 1 0 27 27 2 2	PF 2 1 3 2 1 2 1 1 2 1 1 1 2 1 1 1 2 1 7 9.4%	3 17 4 10 0 2 0 0 0 7 3	0 1 2 2 1 1 0 0 0 2 0 0	1 4 2 0 1 0 0 1 3 0 1 3 0	0 1 0 1 0 0 0 0 0 0 0	1 1 0 1 0 0 0 0 1 0 0 4	11 2 3 2 2 2 10 11 1. 2 1 20 Deadt
NO 11 13 13 13 13 13 13 13 14 14 14 13 13 10 12 13 14 14 14 15 13 14 14 14 15 13 14 14 15 13 14 15 13 14 15 13 14 15 13 14 15 13 14 15 13 14 15 15 15 15 15 15 15 15 15 15	Player GARNETT, Jordan BILLUPS, Jahn WHITE, Tyler HOLLAND II, Lavone MURRAY, Cole GILLUS, Brennan GIESLER, Jake GILLUS, Brennan GIESLER, Jake NGSENWINKEL, Matt JOHNSON, Todd MCCONALD, Drew DANOS, Dean Todals MCCONALD, Drew DANOS, Dean Todals Todals Todals Todals Todals Todals Todals Gistafiata 531 223%	f f g g g 2r 2r 2r 2r	Total FG-FGA 0-4 7-15 1-8 4-9 0-1 0-1 0-1 0-1 0-1 0-1 0-1 0-1	FG-FGA 0-0 0-0 1-7 2-3 0-1 0-1 0-1 0-0 0-1 0-0 0-1 0-0 0-1 1-2 4-15 -20 300, -4 250, -13 84J haley	3-4 3-3 1-2 0-1 0-0 2-2 0-0 0-0 0-0 0-0 3-4 0-0 12-16	Off 0 4 0 0 0 1 1 1 0 0 3 0 0 0 9 9 me: me:	Def 3 4 2 0 4 0 1 0 0 3 1 0 18 15-51 4-15	ds Tot 3 8 2 0 4 1 2 0 0 6 1 0 27 27 2 2	PF 2 1 3 2 1 2 1 1 2 1 1 1 2 1 1 1 2 1 7 9.4%	3 17 4 10 0 2 0 0 0 7 3	0 1 2 2 1 1 0 0 0 2 0 0	1 4 2 0 1 0 0 1 3 0 1 3 0	0 1 0 1 0 0 0 0 0 0 0	1 1 0 1 0 0 0 0 1 0 0 4	1 2 3 2 2 2 1 1 1 1 2 0 20 Dead
NO 11 13 13 13 13 13 13 13 14 14 14 13 13 10 12 13 14 14 14 15 13 14 14 14 15 13 14 14 15 13 14 15 13 14 15 13 14 15 13 14 15 13 14 15 13 14 15 15 15 15 15 15 15 15 15 15	Player GARNETT, Jordan BLILUPS, Jalen WHITE, Tyler HOLLAND II, Lavone MURRAY, Cole GELUS, Brennan GELUS, Brennan GELUS, Brennan GELUS, Brennan GOLAND, Draw DANOS, Dean Team Team Team Team Team Totals FG % terker 3-1 22.0% Ff % terker 3-1 22.3% Ff % terker 3-1 22.3%	f f g g g 2r 2r 2r 2r	Total FG-FGA 0-4 7-15 1-8 4-9 0-1 0-1 0-1 0-1 0-1 0-1 0-1 0-1	FG-FGA 0-0 0-0 1-7 2-3 0-1 0-1 0-1 0-0 0-1 0-0 0-1 0-0 0-1 1-2 4-15 -20 300, -4 250, -13 84J haley	3-4 3-3 1-2 0-1 0-0 2-2 0-0 0-0 0-0 0-0 3-4 0-0 12-16	Off 0 4 0 0 0 1 1 1 0 0 3 0 0 0 9 9 me: me:	Def 3 4 2 0 4 0 1 0 0 3 1 0 18 15-51 4-15	ds Tot 3 8 2 0 4 1 2 0 0 6 1 0 27 27 2 2	PF 2 1 3 2 1 2 1 1 2 1 1 1 2 1 1 1 2 1 7 9.4%	3 17 4 10 0 2 0 0 0 7 3	0 1 2 2 1 1 0 0 0 2 0 0	1 4 2 0 1 0 0 1 3 0 1 3 0	0 1 0 1 0 0 0 0 0 0 0	1 1 0 1 0 0 0 0 1 0 0 4	11 2 3 2 2 2 10 11 1. 2 1 20 Deadt
11 11 13 13 14 14 14 13 14 14 15 13 14 14 15 13 14 14 15 13 14 14 15 13 14 14 15 13 14 14 15 15 15 15 15 15 15 15 15 15	Player GARNET, Jordan BILLUPS, Jalan WHITE, Tyler HOLLAND II, Lavone MURRAY, Cole GILLUS, Brennan GIESLER, Jake GULLS, Brennan GIESLER, Jake Society, Michael Schull, Charl MCCONALD, Drew DANOS, Dean Team Totals Cole Star Hart, S-11 27 34, MCCONALD, Drew DANOS, Dean Totals Totals For Star Hart, S-11 27 34, For Star Hart, S-11 27 34, Cole	f f g g g g 2r 2r 2r 2r 2r	Total FG-FGA 0-4 7-15 1-8 4-9 0-1 0-1 0-1 0-1 0-1 0-1 0-1 0-1	FG-FGA 0-0 0-0 1-7 2-3 0-1 0-1 0-1 0-0 0-1 0-0 1-2 4-15 -20 300 -4 255 -13 84J haley None.	3-4 3-3 1-2 0-1 0-0 2-2 0-0 0-0 0-0 0-0 3-4 0-0 12-16	Off 0 4 0 0 0 1 1 1 0 0 3 0 0 0 9 9 me: me:	Def 3 4 2 0 4 0 1 0 0 3 1 18 15-51 12-16	ds Tot 3 8 2 0 4 1 2 0 6 1 0 27 7 7	PF 2 1 1 3 2 1 1 2 1 1 1 2 1 1 1 2 1 1 1 2 1 1 1 2 1 1 1 1 2 1 1 1 1 2 1 1 1 1 2 1 1 1 1 1 2 1	3 17 4 10 0 2 0 0 0 7 3 46	0 1 2 2 1 1 1 0 0 0 2 0 9	1 4 2 2 0 1 0 0 1 3 0 1 15	0 1 0 0 1 0 0 0 0 0 0 0 2	1 1 0 0 0 0 0 0 1 0 0 0 4	1: 2 3 2 2 2 1 1: 1: 2 1 20 20 20 20 2,1
10 11 11 13 11 15 33 14 44 33 44 44 33 66 66 66 66 67 66 67 67 67 67	Player GARNETT, Jordan BILLUPS, Jalan WHITE, Tyler HOLLAND II, Lavone MURRAY, Cole GLESS, Eventual ROSENWINKEL, Matt ROSENWINKEL, Matt ROSENWINKEL, Matt JOHNSON, Dean Team Team Totals FG % tri Hat - 31 - 20 /% f % tri Hat - 31 - 20 /% FG % tri Hat - 31 - 20 /% FG % tri Hat - 31 - 20 /% FG % tri Hat - 31 - 20 /% FT % tri Hat - 31 - 20 /%	f f g g g 2r 2r 2r	Total FG-FGA 0-4 7-15 1-8 4-9 0-1 0-1 0-1 0-1 0-1 0-1 0-1 0-1	FG-FGA 0-0 0-0 1-7 2-3 0-1 0-1 0-1 0-1 0-1 0-0 0-0 0-0 1-2 4-15 -20 300 -4 250 -13 84J haley None.	3-4 3-3 1-2 0-1 0-0 2-2 0-0 0-0 0-0 0-0 3-4 0-0 12-16	Off 0 4 0 0 0 1 1 1 0 0 3 0 0 0 9 9 me: me:	Def 3 4 2 0 4 0 1 0 0 3 1 0 18 15-51 4-15	ds Tot 3 8 2 0 4 1 2 0 0 6 1 0 27 2 27 7 5 5	PF 2 1 1 3 2 1 2 1 1 2 1 1 2 1 1 2 1 1 2 1 1 2 .7% 5.0%	3 17 4 10 0 2 0 0 0 0 7 3 46	0 1 2 2 1 1 0 0 0 2 0 9	1 4 2 2 0 1 0 0 1 3 0 1 15	0 1 0 0 1 0 0 0 0 0 0 0 2	1 1 0 1 0 0 0 0 1 0 0 4 5 5 5 5 5 5 5 5 5 5 5 5 5 5 5 5 5	1 2 3 2 2 1 1 1 20 20 20 20 20 20

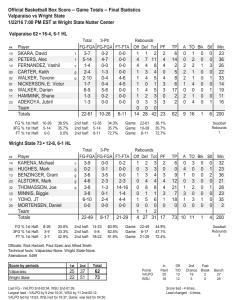
Game #19 Monday, Jan. 18, 2016 Valpo 96, Youngstown State 65



Game #22 Thursday, Jan. 28, 2016 Valpo 77, Cleveland State 52

Official Basketball Box Score – Game Totals – Final Statistics Cleveland State vs Valparaiso 01/28/16 7:00 p.m. at Valparaiso, Ind. (ARC) Cleveland State 52 • 7-15 (2-7) TP A TO ## Player 05 BLOUNT, Jibri 05 BLOUNT, Jibri 05 BLOUNT, Jibri 05 EDWARDS, Rob 06 CARPENTER, Kenny 01 HALES, Tarrall 05 SLOAN, Derek 11 HALES, Inorallan 14 HASBARCEN, Tim 14 MASWEL, Notastan 14 KASBARCEN, Tim 14 MASWEL, Nelson 22 SCALES, Aaron 34 ROGERES, Jaron 34 ROGULO, Vinny Taam Taam 1-2 5-12 4-8 4-7 0-1 1-1 0-0 1-2 0-4 0-1 0-0 2-6 Team Totals 18-44 200 FG % 1st Half: 8-22 36.4% 2nd half: 10-22 45.5% Game: 18-44 40.9% 3FG % 1st Half: 1-4 25.0% 2nd half: 2-6 33.3% Game: 3-10 30.0% FT % 1st Half: 6-9 66.7% 2nd half: 7-14 50.0% Game: 13-25.5% Valparaiso 77 • 18-4 (8-1) Player SKARA, David PETERS, Alec PETERS, Alec CARTER, Keith WALKER, Tevonn NICKERSON, E. Victor JOSEPH, Max WAL TP 10 18 8 7 Min 20 29 26 24 Off Def Tot 3 0 3 2 4 6 3 5 8 0 5 5 1 0 1 0 0 0 1 1 2 1 3 4 0 2 2 0 0 0 1 3 4 0 0 0 2 3 5 0 0 0 2 3 5 0 0 0 3 2 5 16 25 41 2 5 0 0 1 3 0 1 0 0 5 0 7 1 0 1 0 16 1 14 1 5 0 19 1 20 0 4 0 3 WILKERSON, E. Vic JOSEPH, Max WALKER, Darien HAMMINK, Shane WILLIAMS, Lexus DAVIDSON, Nick ADEKOYA, Jubril LEVINGSTON SIMC Team Team 29-58 11-24 8-14 200 FG % 1st Hall: 14-30 48.7% 2nd hall: 15-28 53.6% Game: 29-58 50.0% 3FG % 1st Hall: 6-13 46.2% 2nd hall: 5-11 45.5% Game: 11-24 45.8% FT % 1st Hall: 2-6 33.3% 2nd hall: 6-8 75.0% Game: 8-14 57.1% ials: Joe DeRosa, William Jacobson, Larry Martin mical fouls: Cleveland State-None. Valparaiso-None. rdance: 2313 1st 2nd Total 23 29 52 36 41 77 Score by periods In Off 2nd Fast Points Paint T/O Chance Break Bench CSU 22 6 3 2 16 VALPO 36 12 20 6 31 Last FG - CSU 2nd-06:40, VALPO 2nd-01:42. Largest lead - CSU by 2 1st-19:24, VALPO by 27 2nd-01:21. CSU led for 00:53. VALPO led for 37:34. Game was tied for 01:31. Score tied - 1 time. Lead changed - 1 time

Game #20 Friday, Jan. 22, 2016 Wright State 73, Valpo 62



Game #23 Saturday, Jan. 30, 2016 Valpo 97, Youngstown State 68

Backathall Box Score -- Came Totale -- Final S

You	icial Basketball Box Score Ingstown State vs Valparai 30/16 7:00 p.m. at Valparais	iso			nal Stati	stics									
Yo	ungstown State 68 • 9-14 (4	1-6)													
			Total	3-Ptr			oun								
88	Player				FT-FTA			Tot		TP	Α	TO	Blk	Stl	Min
00	Donlan, Matt	f	2-7	2-5	6-6	0	2	2	2	12	1	0	0	1	34
32	Kaufman, Jorden	с	2-5	0-0	2-3	1	2	3	4	6	0	0	1	0	15
12	Morse, Cameron	g	8-15	2-5	9-10	0	3	3	0	27	2	2	0	0	36
23	Santiago, Francisco	g	2-3	0-1	0-2	0	0	0	3	- 4	0	2	0	0	16
25	Andrews, Jordan	g	1-7	1-4	4-4	1	5	6	4	7	1	2	0	0	23
02	Haygood, Devin		0-0	0-0	2-4	0	0	0	2	2	0	0	0	0	6
10	Strollo, Ryan		1-1	1-1	0-0	0	0	0	0	3	0	0	0	0	3
11	Davis, Latin		1-6	0-1	0-0	2	1	3	2	2	3	0	0	1	27
14	Warford, Tyler		0-0	0-0	0-0	0	0	0	0	0	0	0	0	0	2
15	Frantz, Brett		0-2	0-2	3-4	0	1	1	1	3	0	2	0	1	15
33	Nickels, Bryce		1-8	0-0	0-2	0	5	5	3	2	1	0	1	0	23
	Team					1	2	3							
	Totals		18-54	6-19	26-35	5	21	26	21	68	8	8	2	3	200
3	FG % 1st Half: 8-27 29.6% FG % 1st Half: 4-11 36.4% FT % 1st Half: 12-14 85.7% paraiso 97 • 19-4 (9-1)	2r	id half: 14	1-8 25. 1-21 66.	0% Ga	ne: 2	6-19 26-35	3	3.3% 1.6% 4.3%						Deadbal Iebound 3
			Total	3-Ptr			oun								
44	Player			FG-FGA				Tot		TP		TO	Blk	Stl	Min
10	SKARA, David	f	1-6	0-1	1-1	1	3	4	5	3	3	1	0	1	17
25	PETERS, Alec	f	7-10	1-3	3-3	3	4	7	3	18	0	1	0	1	21
14	FERNANDEZ, Vashil	c	5-8	0-0	1-5	3	10	13	2	11	0	0	2	0	23
00	CARTER, Keith	g	5-9	2-4	1-1	0	4	- 4	2	13	3	0	0	0	19
02	WALKER, Tevonn	g	3-5	0-1	1-2	0	4	4	3	7	3	0	0	1	22
01	NICKERSON, E. Victor		1-2	0-0	0-0	0	2	2	2	2	5	1	0	1	13
03	JOSEPH, Max		1-3	0-1	4-5	0	0	0	1	6	0	1	0	1	9
05	WALKER, Darien		2-4	2-2	2-2	0	3	3	4	8	1	- 4	0	0	24
11	HAMMINK, Shane		2-4	0-0	4-4	0	0	0	1	8	1	1	0	0	18
15	WILLIAMS, Lexus		0-1	0-0	0-0	0	0	0	0	0	0	0	0	0	5
22	DAVIDSON, Nick		1-2	1-2	2-2	0	1	1	2	5	0	1	0	0	4
23	ADEKOYA, Jubril		6-8	3-4	1-1	2	2	4	1	16	2	1	0	0	22
30	LEVINGSTON SIMON, C.		0-0	0-0	0-0	1	1	2	1	0	1	0	0	0	3
	Team					0	3	3							
3	Totals FG % 1st Half: 21-36 58.3% FG % 1st Half: 4-8 50.0% FT % 1st Half: 8-8 100.0%	2r		9-18 -26 50. -10 50. -18 66.	0% Ga	10 me: 3 me: 1 me: 2	9-18	5	27 4.8% 0.0% 6.9%	97	19	11	2		200 Deadba Iebound 3
Tech Atter	ials: Jeff Spedoske, Jeffrey Smith, inical fouls: Youngstown State-Nor idance: 4520 re by periods 1	st	/alparaiso-	otal					In	Of		2nd	Fr	ist	
You	ngstown State 3			68			Point YSU	5	Paint 16	T/C 11		hanci 5	Bre		Bench 12
Valp	varaiso 5	4	43 !	97			VALF	0	48	4		5 15		2	12 45
Laro	FG - YSU 2nd-00:45, VALPO 2nd-02:3 ist lead - YSU None, VALPO by 32 2nd led for 00:00. VALPO led for 38:50. Ga	601:	19. was tied for	01:10.					Si	core tie ad cha		imes.			



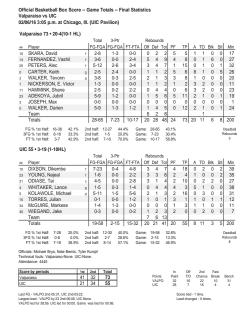
Men's Basketball Game Notes

Contact: AARON LEAVITT Aaron.Leavitt@valpo.edu

Office: 219.464.6953 Cell: 219.476.6680 www.valpoathletics.com

Valpo Sports Media Relations Athletics-Recreation Center 1009 Union Street Valparaiso IN 46383

Game #24 Saturday, Feb. 6, 2016 Valpo 73, UIC 55

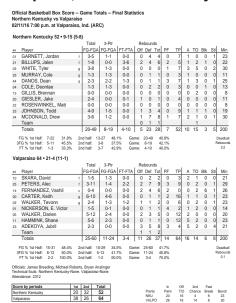


Game #27

Tuesday, Feb. 16, 2016

Valpo 66, Cleveland State 43

Game #25 Thursday, Feb. 11, 2016 Valpo 64, Northern Kentucky 52



Game #28 Friday, Feb. 19, 2016 Valpo 86, Oakland 84

Score tied - 1 time.

Official Basketball Box Score – Game Totals – Final Statistics Valparaiso vs Cleveland State 2/16/16 7:00 pm at Cleveland, Ohio - Quicken Loans Arena Valparaiso 66 • 22-5, 12-2 HL Total 3-PF Rebonds Serial F-Grad perton for 1 01 dot for 1 PF TP A 05 88 5 Serial F-Grad perton for 1 01 dot for 1 07 15 0 0 0 2 2 5 5 1 1 15 0 0 0 2 2 5 5 0 1 15 0 0 0 2 2 4 1 3 0 0 0 2 2 4 1 3 0 0 0 0 0 0 1 1 1 1 0 0 0 1 1 1 1 0 0 0 0 0 0 1 1 1 1 0 0 0 1 1 1 1 0 1 0 1 0 1 0 1 0 0 0 0 0 0 0 0 A TO Blk Sti 0 0 0 1 1 3 6 1 4 0 0 0 2 1 0 1 2 4 0 1 1 1 0 1 Player PETERS, Alec PETERS, Alec FERNANDEZ, Vashil CARTER, Keith WALKER, Tevronn JOSEPH, Max JOSEPH, Max SKARA, David SKARA, David SKARA, David DAVIDSON, Nick DAVEKOVA, Jubril CONCREVANGING Min 28 27 25 27 24 5 21 18 6-10 2-5 3-8 5-10 1-4 2-4 1-6 3-5 0-0 0-0 4-7 0-0 2 18 2 23 ADEKOYA, Jubril 30 LEVINGSTON SIMON, C. 27-59 6-18 6-11 15 26 41 19 66 Team Totals 7 200 FG % 1st Hall: 12-32 37.5% 2nd hall: 15-27 55.6% Game: 27-59 45.8% 3FG % 1st Hall: 2-10 20.0% 2nd hall: 4-8 50.0% Game: 6-18 33.3% FT % 1st Hall: 3-4 75.0% 2nd hall: 3-7 42.9% Game: 6-11 54.5% Deadball Cleveland State 43 • 8-19, 3-11 HL Player SLOAN, Derek FLANNIGAN, Demonte YATES, Andre EDWARDS, Rob HALES, Terrell CARPENTER, Kenny IANISEN, Jenethen A TO Bik Sti 0 2 0 1 3 6 2 0 Off Def Tot FG-FGA 0-0 0-1 1-2 1-3 0-0 2-5 0-0 1-1 1-1 1-1 0-0 0-0 Min 28 28 32 31 10 31 2 12 2-7 3-10 2-10 3-7 0-1 2-7 0-0 1-1 1-2 0-3 0-1 0-3 0-0 4-4 0-0 0-0 0-0 2-2 0-0 0-0 0-0 0-0 0-0 13 JANSSEN, Jonathar 14 HASBARGEN, Tim 14 MAXWELL, Nelson 15 CALES, Aaron 14 DOCEDO, Jonathar 4 12 10 ROGERS, Jeron Team 14-49 6-13 3 200 9-13 FG % 1st Half: 7-28 25.0% 2nd half: 7-21 33.3% Game: 14-49 28.6% 3FG % 1st Half: 2-5 40.0% 2nd half: 4-8 50.0% Game: 6-13 48.2% FT % 1st Half: 1-5 20.0% 2nd half: 8-8 100.0% Game: 9-13 69.2% Officials: Bret Smith, Tim Gattis, Kevin Mathis Technical fouls: Valparaiso-None. Cleveland State-None Amendance: 1545 Score by periods In Off 2nd Fast Points Paint T/O Chance Break Bench VALPO 38 15 21 4 25 CSU 14 11 10 2 14 1st 2nd Total 29 37 66 17 26 43 araiso eland State

Score tied - 1 time.

Last FG - VALPO 2nd-01:38, CSU 2nd-00:01. Largest lead - VALPO by 28 2nd-01:38, CSU None. VALPO led for 38:09. CSU led for 00:00. Game was

	Oal	cial Basketball Box Sco kland vs Valparaiso 19/16 7:00 p.m. at Valpar				nal Stati	stics	
	Oal	kland 84 • 19-10 (11-5)						
				Total	3-Ptr		Rel	boun
		Player		FG-FGA	FG-FGA	FT-FTA	Off	Def
	04	HAYES, Jalen	f	5-10	1-1	8-10	1	7
	13	BRECHTING, Brad	c	0-0	0-0	0-0	0	1
	02	DANIELS, Nick	9	1-1	1-1	0-0	0	4
	20	FELDER, Kay	9	9-21	3-9	5-9	1	5
	30	DORSEY-WALKER, S.	9	0-1	0-1	2-2	1	0
	10	HOOPER, Max		0-2	0-2	3-3	0	0
	14	HILL-MAIS, Xavier		0-0	0-0	0-0	0	0
	21	CUMBERLAND, Jaevin		0-0	0-0	0-0	0	0
	24	GIBSON, Percy		6-12	1-2	1-4	4	8
	25	OLUJOBI, Femi		0-0	0-0	0-0	0	0
	35	WALKER, Martez		5-9	2-4	5-8	0	1
		Team					4	4
_		Totals		26-56	8-20	24-36	11	30

Last FG - NKU 2nd-01:27, VALPO 2nd-02:30. Largest lead - NKU by 4 1st-17:08, VALPO by 22 2nd-12:57. NKU led for 07:22, VALPO led for 35:22, Game, was led for 01:16

 Rebounds
 Pf
 < 8 1 41 24

5 200 84 13 14 FG % 1st Hall: 11-21 52.4% 2nd hall: 15-35 42.9% Game: 28-56 46.4% 3FG % 1st Hall: 4-8 50.0% 2nd hall: 4-12 33.3% Game: 8-20 40.0% FT % 1st Hall: 12-18 68.7% 2nd hall: 12-18 68.7% Game: 24-36 68.7% Valparaiso 86 • 23-5 (13-2) 3-Pt
 India
 3+1
 THEMORIDA

 FG-FGA
 FT-FTA
 Off Def Tot

 t
 6-77
 2-3
 2-3
 3
 11
 14

 c
 5-9
 0-0
 3-4
 4
 2
 6

 a
 6-12
 1-4
 0-0
 1
 1
 2

 g
 4-13
 1-3
 1-6
 2
 3
 5
 Player
 PETERS, Alec
 FERNANDEZ, Vashil
 CARTER, Keith
 WALKER, Tevonn
 WALKER, Tevonn
 PF
 TP
 A
 TO
 Bik
 Sti
 Min

 2
 16
 0
 1
 0
 0
 33

 4
 13
 1
 0
 3
 0
 28

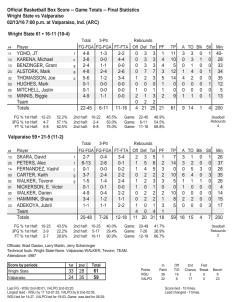
 5
 13
 7
 1
 2
 1
 29

 4
 10
 0
 1
 0
 0
 30
 Alec DEZ, Vashil

11	HAMMINK, Shane	9	4-12	0-2	3-3	0	2	2	2	11	3	1	0	1	24
01	NICKERSON, E. Victor		1-2	0-0	5-7	1	2	3	2	7	2	0	0	1	11
05	WALKER, Darien		1-6	0-4	2-2	2	0	2	1	4	1	0	0	0	23
10	SKARA, David		0-0	0-0	0-0	1	0	1	0	0	0	0	0	0	2
23	ADEKOYA, Jubril		4-9	2-4	2-2	1	5	6	3	12	0	2	1	0	20
	Team					0	3	3							
	Totals		31-70	6-20	18-27	15	29	44	23	86	14	6	6	3	200
3	FG % 1st Half: 17-36 47.2% FG % 1st Half: 4-11 36.4% FT % 1st Half: 8-10 80.0%	2r	d half: 2	I-34 41. 2-9 22.)-17 58.	2% Ga	me:	31-70 6-20 18-27	3	4.3% 0.0% 8.7%						Deadball Iebounds 3
Ted	ials: Brent Hampton, Alfred Smit mical fouls: Oakland-TEAM. Valj idance: 4863														

Score by periods	1st	2nd	Total
Oakland	38	46	84
Valparaiso	46	40	86
st FG - OAK 2nd-00:01, VA rgest lead - OAK by 2 1st-1 VK led for 00:37, VALPO lec	3:03, VALPO by 1		

Game #26 Saturday, Feb. 13, 2016 Wright State 61, Valpo 59



Game #29 Sunday, Feb. 21, 2016 Valpo 90, Detroit 74

Official Basketball Box Score -- Game Totals -- Final Statistic

	roit vs Valparaiso 21/16 1:30 p.m. at Valpa	raiso,	Ind. (AF	tC)											
Det	troit 74 • 15-13 (9-7)														
			Total	3-Ptr			boun								
44	Player		FG-FGA	FG-FGA	FT-FTA	Off	Def	Tot	PF	TP		TO	Blk	Sti	Min
00	JENKINS, Chris	f	2-5	2-3	0-0	0	4	- 4	2	6	2	2	1	0	30
21	HOGAN, Jaleel	f	1-2	0-0	2-6	1	1	2	3	- 4	3	3	0	0	30
35	BASS, Paris	f	10-17	2-2	6-11	3	4	7	3	28	0	6	1	4	36
01	WILSON, Anton	g	5-11	4-10	3-3	1	3	- 4	4	17	2	0	0	1	36
04	BRUNDIDGE, Carlton	g	7-11	1-1	4-4	0	4	4	2	19	4	1	0	2	33
11	WILLIAMS, Jarod		0-0	0-0	0-1	0	0	0	1	0	2	1	0	0	6
15	FOSTER-SMITH, Aaror	1	0-2	0-1	0-0	0	0	0	1	0	0	0	0	1	8
23	MCFOLLEY, Josh		0-0	0-0	0-2	0	1	1	2	0	0	0	0	2	12
25	BLACKSHEAR, Gerald		0-0	0-0	0-0	0	0	0	2	0	0	1	0	0	9
	Team					0	2	2							
_	Totals		25-48	9-17	15-27	5	19	24	20	74	13	14	2	10	200
	FG % 1st Hall: 15-25 60.0	~ ^	nd balf: 1	0-23 43		me: :			2 1%				-		Deadball
	FG % 1st Half: 6-9 66.7			3-8 37		me:			2.176						Rebound
	FT % 1st Half: 1-3 33.3		nd half: 1			me:			5.6%						5
Val	paraiso 90 • 24-5 (14-2)		Total	3-Ptr		0.	boun								
	~			JFG-FGA					0.00	-		-		-	
88	Player							Tot		TP	A	TO	Blk	Stl	Min
25	PETERS, Alec	f	7-12	5-8	13-15	7	4	11	1	32	2	3	0	0	34
14	FERNANDEZ, Vashil	c	2-3	0-0	4-4	3	6	9	3	8	0	1	5	0	27
00	CARTER, Keith	9	4-9	3-4	2-4	0	4	- 4	4	13	8	1	0	5	36
01	NICKERSON, E. Victor	9	0-5	0-3	1-2	0	2	2	3	1	1	1	0	0	22
05	WALKER, Darien	g	3-7	0-2	1-2	2	2	4	0	7	1	2	0	2	15
02	WALKER, Tevonn		2-9	0-5	2-3	1	2	3	3	6	3	2	0	2	28
03	JOSEPH, Max		0-0	0-0	0-0	0	0	0	0	0	0	1	0	0	0+
11	HAMMINK, Shane		5-7	3-3	1-1	1	3	- 4	5	14	3	1	0	0	19
15	WILLIAMS, Lexus		0-0	0-0	0-0	0	0	0	0	0	0	0	0	0	0+
22	DAVIDSON, Nick		0-0	0-0	0-0	0	0	0	0	0	0	0	0	0	0+
23	ADEKOYA, Jubril		4-6	1-1	0-0	1	1	2	2	9	2	0	0	0	19
30	LEVINGSTON SIMON,	C.	0-0	0-0	0-0	0	0	0	0	0	0	0	0	0	0+
	Team					0	0	0				1			
	Totals		27-58	12-26	24-31	15	24	39	21	90	20	13	5	9	200
	FG % 1st Hall: 15-30 50.0	× 2	nd half 1	2-28 42	P% G9	me: 3	27.58		8.6%						Deadball
	FG % 1st Half: 7-15 46.7		nd half: 5			me:			6.2%						Rebound
	FT % 1st Half: 11-13 84.6	% 2	nd half: 1	3-18 72.	2% Ga	me: 3	24-31	7	7.4%						4,1
Tech Atter	ials: Doug Sirmons, Paul Szek inical fouls: Detroit-None. Valp idance: 4151 araiso clinches outright 2016 F	araiso-l	None.	gular seaso	n title.										
Scc	re by periods	1st	2nd 1	otal					In	c	er .	2nd	P	ast	
Detr		37		74			Poin		Paint			hanc		eak	Bench
	araiso	48		90			DET		22	1		3		4	0
- all		1-10	76				VAL	20	25	2	4	10	1	4	29
Large	FG - DETROIT 2nd-00:04, VALPO sst lead - DETROIT None, VALPO ROIT led for 00:00. VALPO led for	by 21 21	nd-07:22.	ied for 01:22.						icore ti .ead ch			nes.		



Men's Basketball Game Notes

Contact: AARON LEAVITT Aaron.Leavitt@valpo.edu

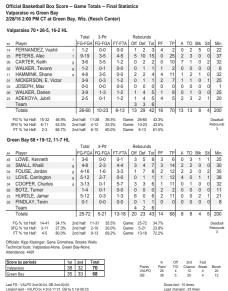
Office: 219.464.6953 Cell: 219.476.6680 www.valpoathletics.com

Valpo Sports Media Relations Athletics-Recreation Center 1009 Union Street Valparaiso IN 46383

Game #30 Friday, Feb. 26, 2016 Valpo 80, Milwaukee 76 (ot)

w Pinyer Fordal 3-Pir Rebounds as PETERS, Alec 6 1-5 6-11 2-2 2 4 6 0-23 2 0 0 4 5 8 M 8 PETERS, Alec 6 1-5 6-11 2-2 2 4 6 0-23 2 0 0 2 0<	Va	Iparaiso 80 • 25-5, 15-2 H	L												
21 PETERS, Alec 1 8-15 6-11 2-2 2 4 6 0.23 2 0 0 A 20 CATER, Kein 9 4-13 4-8 2-2 0 5 5 4 1 1 3 0 2 20 CATER, Kein 9 4-13 4-8 2-2 0 5 5 4 1 1 3 0 2 0 0 2 0				Total	3-Ptr		Reb	ounds	s						
21 PETERS, Alec 1 8-15 6-11 2-2 2 4 6 0.23 2 0 0 A 20 CATER, Kein 9 4-13 4-8 2-2 0 5 5 4 1 1 3 0 2 20 CATER, Kein 9 4-13 4-8 2-2 0 5 5 4 1 1 3 0 2 0 0 2 0	**	Player		EG-EGA	EG-EGA	FT-FTA	Off	Def 1	Tot P	F TP	A	то	Blk	Stl	Mi
Interpretation Constraint Con	25		1												4
$ \begin{array}{cccccccccccccccccccccccccccccccccccc$	14														2
WALKER, Tennon a 1.6 1.2 2.2 0 2 2 3 5 2 0 0 INLARER, Tennon 1.5 0.2 2.2 1 3 5 2 0 0 1 2 0 0 1 2 2 0 1 2 2 0	00														3
$ \begin{array}{c c c c c c c c c c c c c c c c c c c $	02														3
INICRESSON E. Victor 13 0.0 1.2 1 2.3 3 3 0 2 0 0 00 WALKER, Dation 4.6 3.4 4.7 3 3 1 2 0 <td< td=""><td>11</td><td></td><td></td><td>5.9</td><td>0.2</td><td>2.2</td><td>1</td><td>3</td><td>4</td><td>4 12</td><td>2</td><td>2</td><td>0</td><td>0</td><td>3</td></td<>	11			5.9	0.2	2.2	1	3	4	4 12	2	2	0	0	3
$ \begin{array}{c c c c c c c c c c c c c c c c c c c $			н												1
DECKOYA, Jubril 2-4 O-1 2-2 2 3 5 3 6 0 0 0 2 Team 24-651 15-28 15-17 14 24-33 24 801 13 1 3 3 1 3 1 4 13 1 3 3 1 3 1 3 1 3 1 3 1 3 1 3 1 3 1 3 1 3 1 3 1 3 1 3 1 3 1 3 1 3															2
$ \begin{array}{ c c c c c c c c c c c c c c c c c c c$															2
Totals 28-61 13-28 15-17 14 29-43 24 80 13 3 3 765 Ns Hult 14-77 24-78 76 Ns Hult 15-37 25-37	دء			2-4	0.1	2.2				- U	0	0	0	0	2
Tight Site Tight S	-			26,61	13,28	15,17				4 80	13	10	3	3	22
3FG % Ishuit: 6-14 42.9% Abdust 6-17 Abdust													-		22
TT % tellule: 5-7 71-66 2nd-Max 4-4 100.0% OT: 6-6 100.0% Came: 16-17 88.26 1 Milwackee 75 • 18-12, 9-8 LL Total 3-Pr Rebounds Re															Deadb
Milwaukee 76 • 18-12,9-B HL ** Fet_FGA Fet_FGA Fet_FGA Fet_FA Off bet Tel PF TP A TO Bk St M 21 PANOSKE, J.J. 1 4 8-8 4-5 0 1 1 0 15 1 0 12 21 PANOSKE, J.J. 1 4 4-8 5-6 4-5 0 1 1 0 15 1 1 0 1 0 0 1 34 RAINAS, Austin 1 24 1.6 2.2 3 0 3 7 1 1 0 0 2 34 ARIAN, Austin 1 24 1.6 2.2 3 0 3 7 1 1 0 0 2 34 ARIAN, Austin 2 48 1.6 2.2 3 0 1 1 0 0 2 35 MELL, Bett 0 0 2.0 1 0 0 0	3														
111 111 <th></th> <th></th> <th></th> <th>Total</th> <th>3-Ptr</th> <th></th> <th>Ret</th> <th>bounds</th> <th>5</th> <th></th> <th></th> <th></th> <th></th> <th></th> <th></th>				Total	3-Ptr		Ret	bounds	5						
ai: ARMANS, Austin 1 2.6 1.6.6 2.2.3 3 3 7 1 1 0 2 UDMINSO, Modem 6 4.9 0.2.3 3 3 7 1 1 0 2 2 32: SPRINES, Akeem p 6.44 0.4 2.3 0 3 3 0 1.1 1 0 2 2 30: SULL, Brock 0.3 0.1 1 2.3 0 1 0 0 0 0 0 0 1 0 <td< td=""><td>-</td><td></td><td></td><td>FG-FGA</td><td>FG-FGA</td><td></td><td>Off</td><td>Def 1</td><td>Tot P</td><td></td><td></td><td></td><td></td><td></td><td></td></td<>	-			FG-FGA	FG-FGA		Off	Def 1	Tot P						
u. DVHSQN, Jordan i 4.49 0.2 3.4 1 5 6 5 11 7 3 0 4 us SPRINGS, Allowen 6 4.4 4.4 2.3 0 3 1 1 0 0 3 3 3 0 1 1 0 0 3 3 3 0 1 1 0 0 3 3 3 0 1 1 0 0 3 3 3 0 0 1 1 0 0 3 3 0 0 1 0 0 3 3 3 0 0 1 0 0 3 3 3 0 0 1 0 0 3 3 3 1 5 6 6 1 0 0 0 0 0 0 0 0 0 0 0 0 0 0 <td< td=""><td>## 23</td><td>PANOSKE, J.J.</td><td></td><td>FG-FGA 4-8</td><td>FG-FGA 3-6</td><td>4-5</td><td>Off</td><td>Def 1 1</td><td>Tot P</td><td>0 15</td><td>1</td><td>1</td><td>0</td><td>0</td><td>2</td></td<>	## 23	PANOSKE, J.J.		FG-FGA 4-8	FG-FGA 3-6	4-5	Off	Def 1 1	Tot P	0 15	1	1	0	0	2
Description 0 44 0.4 2.3 0 3 0 14 0	23 31	PANOSKE, J.J. TIBY, Matt	f	FG-FGA 4-8 6-14	FG-FGA 3-6 2-4	4-5 7-9	Off 0 2	Def 1 1 4	Tot P 1 6	0 15 4 21	1 2	1 3	0	0	2
ms STULL Brock 0.3 0.4 0.0 1 2 3 0 1 1 0 0 2 w UCHMANN, Cody 2-6 2-6 2-6 0 0 2 2 1 2 0 0 0 0 3 2 av LVLS, J.R. 0-0 0-0 0.2 2 3 0	23 31 34	PANOSKE, J.J. TIBY, Matt ARIANS, Austin	f	FG-FGA 4-8 6-14 2-8	FG-FGA 3-6 2-4 1-6	4-5 7-9 2-2	0ff 0 2 3	Def 1 1 4 0	Tot P 1 6 3	0 15 4 21 3 7	1 2 1	1 3 1	0 0 1	010	2) 3 2
DVCMMANN, Cody 2-6 2-5 0-0 0 2 2 3 6 1 0	23 31 34 01	PANOSKE, J.J. TIBY, Matt ARIANS, Austin JOHNSON, Jordan	f f g	FG-FGA 4-8 6-14 2-8 4-9	FG-FGA 3-6 2-4 1-6 0-2	4-5 7-9 2-2 3-4	0ff 2 3 1	Def 1 1 4 0 5	Tot P 1 6 3 6	0 15 4 21 3 7 5 11	1 2 1 7	1 3 1 3	0 0 1 0	0 1 0 2	2 3 2 40
DVLL, J.R. 0-0 0-0 2-3 0 2 1 2 0	23 31 34 01 02	PANOSKE, J.J. TIBY, Matt ARIANS, Austin JOHNSON, Jordan SPRINGS, Akeem	f f g	FG-FGA 4-8 6-14 2-8 4-9 6-14	FG-FGA 3-6 2-4 1-6 0-2 0-4	4-5 7-9 2-2 3-4 2-3	0ff 2 3 1	Def 1 4 0 5 3	Tot P 1 6 3 6 3	0 15 4 21 3 7 5 11 0 14	1 2 1 7	1 3 1 3 0	0 0 1 0 0	0 1 0 2 3	2) 3: 2: 40 3:
So PRAHL, Brett 0-0 0-0 0-0 0	23 31 34 01 02 03	PANOSKE, J.J. TIBY, Matt ARIANS, Austin JOHNSON, Jordan SPRINGS, Akeem STULL, Brock	f f g	FG-FGA 4-8 6-14 2-8 4-9 6-14 0-3	FG-FGA 3-6 2-4 1-6 0-2 0-4 0-1	4-5 7-9 2-2 3-4 2-3 0-0	0ff 2 3 1 0	Def 1 1 4 0 5 3 2	Tot P 1 6 3 6 3 3	0 15 4 21 3 7 5 11 0 14 0 0	1 2 1 7 1	1 3 1 3 0	0 0 1 0 0 0	0 1 0 2 3 0	2 3 2 40 3 2
Team 4 3 7 1 Totals 24-66 8-28 20-26 11 12 33 16 76 14 10 1 92 FG% tsHatHat 1:122 30/H 76 14 10 1 92 36 76 16 16 10 1 92 SFG% tsHatt 27 28/H 204487 73 21.5% 07 610 60.7% Game: 2462 38.7% base TFS tstrist<1-67	23 31 34 01 02 03 05	PANOSKE, J.J. TIBY, Matt ARIANS, Austin JOHNSON, Jordan SPRINGS, Akeem STULL, Brock WICHMANN, Cody	f f g	FG-FGA 4-8 6-14 2-8 4-9 6-14 0-3 2-6	FG-FGA 3-6 2-4 1-6 0-2 0-4 0-1 2-5	4-5 7-9 2-2 3-4 2-3 0-0 0-0	Off 0 2 3 1 0 1 0	Def 1 1 4 0 5 3 2 2	Tot P 1 6 3 6 3 3 2	0 15 4 21 3 7 5 11 0 14 0 0 3 6	1 2 1 7 1 1	1 3 1 3 0 1 0	0 1 0 0 0 0	0 1 0 2 3 0 3	2) 32 40 31 22 22
Totals 24-62 8-28 20-26 11 22 33 16 76 14 10 1 22 FG % tenult: 11-22 50/% 2m1 bat 7.30 23.3% 01: 61/6 60.0% Game: 24.42 38/% Dace FG % tenult: 7.2 26.5% 2m1 bat 316 88.6% 01: 3.6% 62.6% Reino 62.6% Reino <td>23 31 34 01 02 03 05 30</td> <td>PANOSKE, J.J. TIBY, Matt ARIANS, Austin JOHNSON, Jordan SPRINGS, Akeem STULL, Brock WICHMANN, Cody LYLE, J.R.</td> <td>f f g</td> <td>FG-FGA 4-8 6-14 2-8 4-9 6-14 0-3 2-6 0-0</td> <td>FG-FGA 3-6 2-4 1-6 0-2 0-4 0-1 2-5 0-0</td> <td>4-5 7-9 2-2 3-4 2-3 0-0 0-0 2-3</td> <td>Off 0 2 3 1 0 1 0 0 0</td> <td>Def 1 1 4 0 5 3 2 2 2 2</td> <td>Fot P 1 6 3 6 3 3 2 2</td> <td>0 15 4 21 3 7 5 11 0 14 0 0 3 6 1 2</td> <td>1 2 1 7 1 1 1 0</td> <td>1 3 1 3 0 1 0 0</td> <td>0 0 1 0 0 0 0 0</td> <td>0 1 2 3 0 3 0</td> <td>2) 3) 40 3) 2) 2) 2)</td>	23 31 34 01 02 03 05 30	PANOSKE, J.J. TIBY, Matt ARIANS, Austin JOHNSON, Jordan SPRINGS, Akeem STULL, Brock WICHMANN, Cody LYLE, J.R.	f f g	FG-FGA 4-8 6-14 2-8 4-9 6-14 0-3 2-6 0-0	FG-FGA 3-6 2-4 1-6 0-2 0-4 0-1 2-5 0-0	4-5 7-9 2-2 3-4 2-3 0-0 0-0 2-3	Off 0 2 3 1 0 1 0 0 0	Def 1 1 4 0 5 3 2 2 2 2	Fot P 1 6 3 6 3 3 2 2	0 15 4 21 3 7 5 11 0 14 0 0 3 6 1 2	1 2 1 7 1 1 1 0	1 3 1 3 0 1 0 0	0 0 1 0 0 0 0 0	0 1 2 3 0 3 0	2) 3) 40 3) 2) 2) 2)
FG % tst Half: 11-22 50.0% 2vat half: 7-30 23.3% OT: 6-10 60.0% Game: 24-62 38.7% Dext 3FG % tst Half: 2-7 28.6% 2vat half: 3-16 18.8% OT: 3-5 60.0% Game: 8-28 28.6% Rebo FT % tst Half: 14-20 70.0% Znd half: 6-6 100.0% OT: 0-0 0.0% Game: 20-28 76.9% 4	23 31 34 01 02 03 05 30	PANOSKE, J.J. TIBY, Matt ARIANS, Austin JOHNSON, Jordan SPRINGS, Akeem STULL, Brock WICHMANN, Cody LYLE, J.R. PRAHL, Brett	f f g	FG-FGA 4-8 6-14 2-8 4-9 6-14 0-3 2-6 0-0	FG-FGA 3-6 2-4 1-6 0-2 0-4 0-1 2-5 0-0	4-5 7-9 2-2 3-4 2-3 0-0 0-0 2-3	Off 0 2 3 1 0 1 0 0 0 0	Def 1 4 0 5 3 2 2 2 0	Fot P 1 6 3 6 3 3 2 2 2 0	0 15 4 21 3 7 5 11 0 14 0 0 3 6 1 2	1 2 1 7 1 1 1 0	1 3 1 3 0 1 0 0 0 0	0 0 1 0 0 0 0 0	0 1 2 3 0 3 0	2) 3) 40 3) 2) 2) 2)
3FG % 1st Half: 2-7 28.6% 2nd half: 3-16 18.8% OT: 3-5 60.0% Game: 8-28 28.6% Rebot FT % 1st Half: 14-20 70.0% 2nd half: 6-6 100.0% OT: 0-0 0.0% Game: 20-26 78.9% 4	23 31 34 01 02 03 05 30	PANOSKE, J.J. TIBY, Matt ARIANS, Austin JOHNSON, Jordan SPRINGS, Akeem STULL, Brock WICHMANN, Cody LYLE, J.R. PRAHL, Brett Team	f f g	FG-FGA 4-8 6-14 2-8 4-9 6-14 0-3 2-6 0-0 0-0 0-0	FG-FGA 3-6 2-4 1-6 0-2 0-4 0-1 2-5 0-0 0-0	4-5 7-9 2-2 3-4 2-3 0-0 0-0 2-3 0-0	Off 0 2 3 1 0 1 0 0 0 0 4	Def 1 4 0 5 3 2 2 2 0 3	Fot P 1 6 3 6 3 2 2 2 0 7	0 15 4 21 3 7 5 11 0 14 0 0 3 6 1 2 0 0	1 2 1 7 1 1 1 0 0	1 3 1 3 0 1 0 0 0 0 1	0 0 1 0 0 0 0 0 0	0 1 2 3 0 3 0 0 0	2) 3) 2) 40 3) 2) 2) 2) 2) 2) 3) 0
FT % 1st Half: 14-20 70.0% 2nd half: 6-6 100.0% OT: 0-0 0.0% Game: 20-26 76.9% 4	23 31 34 01 02 03 05 30 50	PANOSKE, J.J. TIBY, Matt ARIANS, Austin JOHNSON, Jordan SPRINGS, Akeem STULL, Brock WICHMANN, Cody LYLE, J.R. PRAHL, Brett Team Totals	f f g g	FG-FGA 4-8 6-14 2-8 4-9 6-14 0-3 2-6 0-0 0-0 0-0 24-62	FG-FGA 3-6 2-4 1-6 0-2 0-4 0-1 2-5 0-0 0-0 8-28	4-5 7-9 2-2 3-4 2-3 0-0 0-0 2-3 0-0 2-26	Off 0 2 3 1 0 1 0 0 0 4 11	Def 1 4 0 5 3 2 2 2 0 3 22 3	Fot P 1 6 3 6 3 3 2 2 2 0 7 33 1	0 15 4 21 3 7 5 11 0 14 0 0 3 6 1 2 0 0 6 76	1 2 1 7 1 1 1 0 0 1 4	1 3 0 1 0 0 0 1 10	0 0 1 0 0 0 0 0 0	0 1 0 2 3 0 3 0 0 0 9	Mi 2 3 2 40 3 2 2 2 2 2 2 2 2 2 2 2 2 2 2 2 2 2 2
	23 31 34 01 02 03 05 30 50	PANOSKE, J.J. TIBY, Matt ARIANS, Austin JOHNSON, Jordan SPRINGS, Akeem STULL, Brock WICHMANN, Cody LYLE, J.R. PRAHL, Brett Team Totals F6 % tst Hell: 11-22 50.0%	f f g g	FG-FGA 4-8 6-14 2-8 4-9 6-14 0-3 2-6 0-0 0-0 0-0 24-62 24-62 ad half: 7	FG-FGA 3-6 2-4 1-6 0-2 0-4 0-1 2-5 0-0 0-0 8-28 -30 23.	4-5 7-9 2-2 3-4 2-3 0-0 0-0 2-3 0-0 20-26 3% 0T:	Off 0 2 3 1 0 1 0 0 0 0 4 11 8-10	Def 1 4 0 5 3 2 2 2 0 3 22 3 2 2 0 3 60	Fot P 1 6 3 6 3 2 2 2 0 7 33 1 0.0% 20%	0 15 4 21 3 7 5 11 0 14 0 0 3 6 1 2 0 0 6 76 Game:	1 2 1 7 1 1 1 0 0 0	1 3 1 3 0 1 0 0 1 10 52	0 0 1 0 0 0 0 0 0 1 38.79	0 1 0 2 3 0 3 0 0 0 9 6	2) 32 40 31 22 22 0 0 222 Deadt
	23 31 34 01 02 03 05 30 50	PANOSKE, J.J. TIBY, Matt ARIANS, Austin JOHNSON, Jordan SPRINGS, Akeem STULL, Brock WICHMANN, Cody LYLE, J.R. PRAHL, Brett Team Totals	f f g g	FG-FGA 4-8 6-14 2-8 4-9 6-14 0-3 2-6 0-0 0-0 0-0 24-62	FG-FGA 3-6 2-4 1-6 0-2 0-4 0-1 2-5 0-0 0-0 8-28	4-5 7-9 2-2 3-4 2-3 0-0 0-0 2-3 0-0 2-26	Off 0 2 3 1 0 1 0 0 0 4 11	Def 1 4 0 5 3 2 2 2 0 3 22 3	Fot P 1 6 3 6 3 3 2 2 2 0 7 33 1	0 15 4 21 3 7 5 11 0 14 0 0 3 6 1 2 0 0 6 76	1 2 1 7 1 1 1 0 0 1 4	1 3 0 1 0 0 0 1 10	0 0 1 0 0 0 0 0 0	0 1 0 2 3 0 3 0 0 0 9	2
	23 31 34 01 02 03 05 30 50 30 50 30 50	PANDSKE, J.J. TIBY, Matt ARIANS, Austin JOHNSON, Jordan STULL, Brock WICHMANN, Cody LYLE, J.R. PRAHL, Brott Team Totals FG % 1st Hall: 11-22 FG	f f g g g 2r 2r 2r 2r 2r 2r	FG-FGA 4-8 6-14 2-8 4-9 6-14 0-3 2-6 0-0 0-0 24-62 d halt: 7 d halt: 3 d halt: 3	FG-FGA 3-6 2-4 1-6 0-2 0-4 0-1 2-5 0-0 0-0 8-28 *30 23: *46 18. 8-6 100.	4-5 7-9 2-2 3-4 2-3 0-0 2-3 0-0 2-3 0-0 20-26 3% 0T: 5% 0T:	Off 0 2 3 1 0 1 0 0 0 0 4 11 6-10 3-5	Def 1 4 0 5 3 2 2 0 3 22 3 22 6 6 6 6	Fot P 1 6 3 6 3 2 2 2 0 7 33 1 0.0% 0.0%	0 15 4 21 3 7 5 11 0 14 0 0 3 6 1 2 0 0 6 76 Game: Game:	1 2 1 7 1 1 1 1 0 0 0 14 24-1 8-2	1 3 1 3 0 1 0 0 1 10 82 8	0 0 1 0 0 0 0 0 0 1 38.7%	0 1 0 2 3 0 3 0 0 0 9 9	2 3 2 40 3 2 2 2 2 0 0 22 0 22 0 22 20 0 0
Wendance: 4137 JWM #01 Jordan Johnson fouled out with 1:30 remaining in overtime	23 31 34 01 02 03 05 30 50 30 50 30 50	PANDSKE, J.J. TIBY, Matt ARIANS, Austin JOHNSON, Jordan SPRINGS, Akeem SPRINGS, Akeem STULL, Brock YICHMANN, Cody LYEL JR. PRAHL, Brett Team Totals FG % to Hait: 11-22 50.0% FG % to Hait: 12-2 Subscience, JM Spectrum FG % to Hait: 12-2 Subscience, JM Spectrum	f f g g g	FG-FGA 4-8 6-14 2-8 4-9 6-14 0-3 2-6 0-0 0-0 0-0 24-62 d hall: 3 d hall: 3 Jeffrey Sn ee-None.	FG-FGA 3-6 2-4 1-6 0-2 0-4 0-1 2-5 0-0 0-0 8-28 -30 23 -16 18, 18 -6 100, nith	4-5 7-9 2-2 3-4 2-3 0-0 2-3 0-0 2-3 0-0 20-26 3% 0T: 3% 0T: 3% 0T:	Off 0 2 3 1 0 1 0 0 0 0 4 11 6-10 3-5	Def 1 4 0 5 3 2 2 0 3 22 3 22 6 6 6 6	Fot P 1 6 3 6 3 2 2 2 0 7 33 1 0.0% 0.0%	0 15 4 21 3 7 5 11 0 14 0 0 3 6 1 2 0 0 6 76 Game: Game:	1 2 1 7 1 1 1 1 0 0 0 14 24-1 8-2	1 3 1 3 0 1 0 0 1 10 82 8	0 0 1 0 0 0 0 0 0 1 38.7%	0 1 0 2 3 0 3 0 0 0 9 9	2 3 2 40 3 2 2 2 2 0 0 22 0 22 0 22 20 0 0
JWM #01 Jondan Johnson fouled out with 1:30 remaining in overtime Score by periods 1st 2nd 07 Total In Off 2nd Fast	23 31 34 01 02 03 05 30 50 30 50 30 50 30 50 30 50 30 50 50 50 50 50 50 50 50 50 50 50 50 50	PANOSKE, J.J. TIBY, Matt ARIANS, Austin JOHNSON, Jordan SPRINGS, Akeem STULL, Brock STULL, Brock STULL, Brock LYLE, J.R. PRAHL, Brett Team Totals FG % tat Hatt: 11-22 50.0% FG % tat Hatt: 27 20.0% FG % tat Hatt: 27 20.0% F	f f g g g g 2r 2r 2r 2r toske, iwauk	FG-FGA 4-8 6-14 2-8 4-9 6-14 0-3 2-6 0-0 0-0 24-62 d hall: 7 dd hall: 3 dd hall: 3 Jeffrey Sn ee-None. 1:30 remai	FG-FGA 3-6 2-4 1-6 0-2 0-4 0-1 2-5 0-0 0-0 8-28 -30 23. -16 18. 8-6 100. -11 -12 -10 -12 -12 -12 -12 -12 -12 -12 -12	4-5 7-9 2-2 3-4 2-3 0-0 2-3 0-0 2-3 0-0 20-26 3% 0T: 3% 0T: 3% 0T:	Off 0 2 3 1 0 1 0 0 0 0 4 11 6-10 3-5	Def 1 1 4 0 5 3 2 2 2 2 2 0 3 2 2 2 2 0 3 2 2 2 0 60 60 60 0 0	Fot P 1 6 3 6 3 3 2 2 2 0 7 7 0 7 7 0 0 7 0 0 7 0 0 5 3 3 1 0.0%	0 15 4 21 3 7 5 11 0 14 0 0 3 6 1 2 0 0 6 76 Game: Game: Game:	1 2 1 7 1 1 1 1 1 0 0 0 14 24-1 8-2 20-3	1 3 0 1 0 0 0 1 10 62 8 26 2nd	0 0 1 0 0 0 0 0 0 0 0 0 0 0 0 0 0 0 0 0	0 1 2 3 0 3 0 0 9 6 6 6	2) 33 2) 40 33 2) 22 2) 22 20 0 0 222 20 0 222 20 22 20 22 20 22 20 22 20 22 20 22 20 22 20 20
JWM 801 Jordan Johnson fouled out with 1:30 remaining in overtime Score by periods 1st 2nd 0T Total Valvansition 33 26 10 RD Points Paint TOC Rance Break Ben	23 31 34 01 02 03 05 30 50 30 50 30 50 30 50 30 50 30 50 30 50 30 50 30 50 50 30 50 50 50 30 50 50 50 50 50 50 50 50 50 50 50 50 50	PANOSKE J.J. TIDY, Matt TARI, Anstin JOHNSON, Jordan SPRINGS, Aussim JOHNSON, Jordan SPRINGS, Aussim SPRINGS, Aussim SPRING, Aussim Totals Totals PRAHL, Bott Taam Totals Fig. Istehell 127 28,09 Fig.	f f g g g g	FG-FGA 4-8 6-14 2-8 4-9 6-14 0-3 2-6 0-0 0-0 2-6 0-0 0-0 24-62 d halt: 3 d halt: 3 d halt: 1 Jeffrey Sn ee-None. 1:30 remai	FG-FGA 3-6 2-4 1-6 0-2 0-4 0-1 2-5 0-0 0-0 8-28 -30 23: 1-16 18. 8-6 100.1 nith ning in ove	4-5 7-9 2-2 3-4 2-3 0-0 2-3 0-0 2-3 0-0 20-26 3% 0T: 3% 0T: 3% 0T:	Off 0 2 3 1 0 1 0 0 0 0 4 11 6-10 3-5	Def 1 1 4 0 5 3 2 2 2 2 0 3 2 2 2 0 60 60 60 60 0 7 9 9 1	Fot P 1 6 3 6 6 3 3 3 2 2 2 0 7 7 3 3 1 0.0% 0.0%	0 15 4 21 3 7 5 11 0 14 0 0 3 6 1 2 0 0 0 6 76 Game: Game: Game:	1 2 1 7 1 1 1 1 1 1 0 0 0 1 4 4 2 20: 3	1 3 1 0 1 0 0 0 1 10 62 8 26	0 0 0 0 0 0 0 0 0 0 0 0 0 0 0 0 0 0 0	0 1 2 3 0 3 0 3 0 0 9 6 6 6 8 6 6 8 8 8 8 8 8 8 8 8 8 8 8 8	21 33 21 40 31 22 21 22 0 0 22 22 22 22 22 22 22 22 22 22 22

Game #31 Sunday, Feb. 28, 2016 Valpo 70, Green Bay 68



Last FG - VALPO 2nd-00:04, GB 2nd-00:20. Largest lead - VALPO by 4 2nd-11:31, GB by 5 1st-06:23. VALPO led for 12:09, GB led for 16:59. Game was led for 10:51

Game #33 Tuesday, Mar. 15, 2016 Valpo 84, Texas Southern 73

Official Basketball Box Score – Game Totals – Final Statistics Texas Southern vs Valparaiso 03/15/16 8:15 p.m. at Valparaiso, Ind. (ARC) Texas Southern 73 • 18-15
 Total
 3-Pr
 Resolunds

 07540
 FCFA0
 SCFA0
 Player
 Thomas, Chris
 Riley, Malcolm
 Coleman, Orlan
 Blanks, David
 Carev, Brian
 Bynum, Tyree
 Griffin, Derrick Team Min 39 37 18 32 15 21 38
 7-9
 0-0
 4-6
 4
 4
 8
 2

 29-65
 3-15
 12-17
 13
 26
 39
 20
 Team Totals 3 200 73 13 8 FG % 1st Hall: 15-31 48.4% 2nd hall: 14-34 41.2% Game: 29-65 44.6% 3FG % 1st Hall: 3-7 42.9% 2nd hall: 0-8 0.0% Game: 3-15 20.0% FT % 1st Hall: 2-4 50.0% 2nd hall: 10-13 76.9% Game: 12-17 70.6% Deadball Valparaiso 84 • 27-6
 Total
 3*P*
 Resounds
 TP
 A
 TO
 Bit
 Sit
 Min

 0-16
 3-7
 7*9
 2
 5
 7
 2
 28
 10
 0
 1
 1
 38
 Min
 6
 16
 3-7
 7*9
 2
 25
 7
 2
 28
 10
 1
 1
 18
 0
 1
 1
 88
 81
 Min
 6
 16
 10
 1
 1
 88
 18
 0
 27
 6
 16
 2
 2
 2
 2
 2
 2
 1
 4
 8
 0
 1
 8
 10
 1
 1
 8
 0
 27
 6
 16
 0
 0
 1
 0
 1
 0
 0
 1
 0
 0
 1
 0
 0
 1
 0
 0
 1
 0
 1
 0
 1
 0
 1
 0
 1
 0
 1
 0
 1
 0
 Player
 Player
 Player
 PETERS, Alec
 If
 FERNANDEZ, Vashil
 Concentration
 Concentration
 Concentration
 NICKERSON, E. Victor
 SKARA, David
 SKARA, David
 DockOYA, Jubril
 Team Team Totals <u>1 1 2</u> 30-61 7-20 17-24 10 25 35 17 84 16 7 10 4 200 FG% 1st Hall: 16-32 50.0% 2nd hall: 14-29 48.3% Game: 30-61 42.2% 3FG% 1st Hall: 6-9 66.7% 2nd hall: 1-11 9.1% Game: 7-20 35.0% FT% 1st Hall: 3-6 50.0% 2nd hall: 14-18 77.8% Game: 17-24 70.8% Deadball Rebounds cials: Bo Boroski, Chris Beaver, Lewis Garrison hnical fouls: Texas Southern-Thomas, Chris; Riley, Ma Valparaiso-None. Attendance: 2912 First Round - 2016 Pos In Off 2nd Fast Points Paint T/O Chance Break Bench TSU 42 4 13 10 22 VALPO 44 12 15 6 12 Score by periods
 1st
 2nd
 Total

 35
 38
 73

 41
 43
 84
 xas Southern Last FG - TSU 2nd-00:29, VALPO 2nd-01:35. Largest lead - TSU None, VALPO by 13 2nd-01:25. TSU led for 00:00. VALPO led for 39:30. Game was tied for 00:30. Score tied - 0 times. Lead changed - 0 times

Game #34 Thursday, Mar. 17, 2016 Valpo 81, Florida State 69

Official Basketball Box Score – Game Totals – Final Statistics Florida State vs Valparaiso 03/17/16 6:00 p.m. at Valparaiso, Ind. (ARC) Florida State 69 • 20-14

	1100 01010 00 20 14														
			Total	3-Ptr			boun								
44	Player		FG-FGA	FG-FGA	FT-FTA	Off				TP	Α	TO	Blk	Stl	Min
15	Bojanovsky, Boris	с	0-0	0-0	0-0	0	2	2	2	0	0	0	1	0	12
04	Bacon, Dwayne	g	5-12	0-3	4-7	2	4	6	4	14	4	4	0	3	34
05	Beasley, Malik	g	6-11	1-4	1-1	1	4	5	4	14	1	2	1	0	29
22	Rathan-Mayes, Xavier	g	6-13	2-5	5-6	0	1	1	1	19	2	1	0	0	32
32	Brandon, Montay	g	1-2	0-0	0-0	0	0	0	3	2	0	2	0	1	11
01	Bookert, Devon		1-9	0-3	0-0	0	2	2	3	2	- 1	2	0	2	32
03	Bell, Benji		0-1	0-0	1-2	0	0	0	1	1	0	0	0	0	6
14	Mann, Terance		4-7	0-0	2-4	1	5	6	3	10	3	0	1	2	26
23	Smith, Jarquez		1-4	0-0	5-6	1	1	2	4	7	1	1	2	0	18
	Team					6	2	8							
	Totals		24-59	3-15	18-26	11	21	32	25	69	12	12	5	8	200
	FG % 1st Half: 10-29 34.5%	2.	d balf 14	-30 46	78 Co	mer : 2			0.7%						Deadball
	FG % 1st Half: 1-7 14.3%			-30 40.		me: a			0.0%						lebounds
-	FT % 1st Half: 8-11 72.7%	21	d half: 10	-15 66.	7% Ga	me: 1	8-26	6	9.2%						5
Val	paraiso 81 • 28-6														
			Total	3-Ptr			boun								
	Player		FG-FGA	FG-FGA	FT-FTA	Off	Def	Tot	PF	TP	Α	TO	Blk	Stl	Min
25	PETERS, Alec	f	9-14	2-4	6-7	2	7	9	3	26	2	3	1	0	39
14	FERNANDEZ, Vashil	с	1-2	0-0	0-0	4	2	6	4	2	0	1	1	0	13
00	CARTER, Keith	g	3-11	1-4	6-8	0	5	5	1	13	6	3	0	1	33
05	WALKER, Darien	g	1-5	0-2	0-0	0	1	1	2	2	3	0	0	0	20
11	HAMMINK, Shane	g	6-9	2-2	4-5	0	0	0	2	18	1	0	0	1	26
01	NICKERSON, E. Victor		2-3	0-0	3-4	1	0	1	4	7	0	0	0	0	8
02	WALKER, Tevonn		0-3	0-0	0-0	1	1	2	1	0	0	1	0	0	13
10	SKARA, David		1-2	0-1	0-0	0	2	2	2	2	2	2	0	0	22
23	ADEKOYA, Jubril		3-6	2-3	3-3	1	4	5	5	11	5	2	0	2	26
	Team					1	4	5							
_	Totals		26-55	7-16	22-27	10	26	36	24	81	19	12	2	4	200
	FG % 1st Half: 13-24 54.2%		d balf: 13	-31 41		mer :			7 3%						Deadball
	FG % 1st Hall: 13-24 54.2%			-10 40		me: 4 me:			3.8%						lebounds
	FT % 1st Half: 10-13 76.9%		d half: 12			me: 2			1.5%						3,1
	ials: Randy Heimerman, Steve McJ														
	mical fouls: Florida State-None. Val adance: 4991	pa	also-None.												
	and Round - 2016 Postseason NIT														
	re by periods 1s			otal					In	01		2nd	Fa		
Flor	ida State 29			59			Point	5	Paint 34	T/0 15		Chano 10	e Bri 1		Bench 20
Valp	varaiso 39	9	42 8	31			VALF	0	38	13		8	- 3		20
				-											
	FG - FS 2nd-00:28, VALPO 2nd-01:24. ast lead - FS None, VALPO by 16 2nd-0									core tie ad cha					
	d for 00:00. VALPO led for 39:38. Game			1:22.					L	neu cha	n geo	- U tin	100.		
	and a second second second second second														

Game #32 Monday, Mar. 7, 2016 Green Bay 99, Valpo 92 (ot)

Official Basketball Box Score -- Game Totals -- Final Statistics Green Bay vs Valparaiso 03/07/16 7:00pm at Joe Louis Arena (Detroit, Mich.) Green Bay 99 • 22-12 Player LOWE, Kenneth SMALL, Khalil FOUSE, Jordan LOVE, Carrington COOPER, Charles BOTZ, Turner HURDLE, Jamar FINDLAY, Tevin Team FG-FGA FG-FGA FG 7-12 3-5 6 4-11 1-2 19 0-1 0-0 2 3-6 2-4 9 0-2 0-0 0 FFTA Off Def Tot PF $\begin{array}{c|crcrcr} 1FeFGA (FFFA (01 \mbox{ bet} \ rot \ \ rot \ rot \ rot \ rot \ rot \$ Team Totals FG % 1s1 Maft 112 20 30 μ/4 31 μ/4 31 μ/4 32 μ/2 32 μ/4 <th Valparaiso 92 • 26-6 Player NICKERSON, E. Victor FERNANDEZ, Vashi PETERS, Alec CARTER, Keith HAMMINK, Shane JOSEPH, Max WALKER, Darien SKARA, David WILLIAMS, Lexus ADEKOYA, Jubril Team G-FGA FG-FGA FT-FTA Off Def Tot PF Team Totals FG % 1st Half: 12-32 37.5% 2nd half: 13-32 40.6% OT: 3-9 33.3% Game: 28-73 38.4% Deadball 3FG % 1st Half: 2-8 25.0% 2nd half: 8-16 37.5% OT: 1-5 20.0% Game: 2-38 31.0% Rebound: FT % 1st Half: 6-12 50.0% 2nd half: 15-16 93.8% OT: 6-8 75.0% Game: 2-38 75.0% 7.71 Officials: Technical fouls: Green Bay-None. Valparaiso-None. Attendance: Game 7 of Modor City Madness FOULED OUT: CARTER (VALPO) :52 2nd HALF, ADEKOYA (VALPO) :3:04 1st OT SKARA (VALPO) 1:25 1st OT, FOUSE (GB) :55 1st OT HURDLE (GB) :37 1st OT, WALKER (VALPO) :22 1st OT Score by periods 1st 2nd OT Total Green Bay 35 44 20 99 Valparaiso 32 47 13 92 In Off 2nd Fast Paint T/O Chance Break 26 18 19 16 38 16 22 8 Bench 15 19 Points GB VALPO Score tied - 6 times. Lead changed - 9 times

Last FG - GB OT-01:16, VALPO OT-00:06. Largest lead - GB by 10 OT-01:16, VALPO by 8 1st-09:06. GB led for 24:44 VAI PO led for 15:42. Game was led for 04:34

Official Basketball Box Score -- Game Totals -- Final Statistics

Game #35 Tuesday, Mar. 22, 2016 Valpo 60, Saint Mary's 44

	int Mary's 44 • 29-6														
			Total	3-Ptr			oun	ds .							
н	Player		FG-FGA	FG-FGA	FT-FTA	Off	Def	Tot	PF	TP	Α	TO	Blk	Stl	Min
22	Pineau,Dane	f	5-8	0-0	1-2	2	2	4	3	11	1	3	1	1	34
24	Hermanson,Calvin	f	1-8	1-3	0-0	0	3	3	1	3	0	0	0	0	18
21	Fitzner,Evan	c	1-7	1-5	0-0	2	4	6	2	3	0	1	1	1	29
33	Naar,Emmett	g	4-9	0-3	0-0	0	5	5	2	8	5	3	0	1	36
25	Rahon, Joe	g	2-9	0-0	0-1	0	2	2	0	- 4	5	1	0	0	38
31	Hunter, Jordan		0-1	0-0	0-0	1	1	2	0	0	0	0	0	0	2
32	Gonzalez,Stefan		3-5	3-5	0-1	1	0	1	1	9	0	0	0	0	10
11	Biebel, Jack		0-0	0-0	0-0	0	1	1	1	0	0	0	0	0	6
33	Clark,Kyle		0-3	0-3	0-0	0	1	1	0	0	1	0	0	0	15
34	Landale, Jock		3-6	0-0	0-1	0	2	2	4	6	0	1	0	1	11
43	Porter, Franklin		0-0	0-0	0-0	0	0	0	0	0	0	0	0	0	1
_	Team					2	0	2					-		
	Totals		19-56	5-19	1-5	8	21	29	14	44	12	9	2	4	200
	FG % 1st Hall: 13-27 48.1%			-29 20.		ne: 1			.9%						Deadbal
3	FG % 1st Half: 4-8 50.0%						5-19		.3%					F	Rebound 1
	FT % 1st Half: 1-2 50.0%	2	nd half: (0-3 0.	0% Gar	ne:	1-5	20	.0%						1
/a	Iparaiso 60 • 29-6														
			Total	3-Ptr		Reb	ouni	ds							
u.	Plaver		FG-FGA	FG-FGA	FT-FTA	Off	Def	Tot	PF	TP	А	то	Blk	Stl	Min
25	PETERS, Alec	f	7-11	2-5	4-5	0	8	8	3	20	5	0	0	0	36
14	FERNANDEZ, Vashil	c	3-4	0-0	3-4	2	5	7	2	9	0	1	6	0	27
00	CARTER, Keith	9	5-11	1-6	0-1	0	2	2	2	11	2	5	0	2	33
25	WALKER, Darien	9	3-5	2-4	0-0	0	0	0	0	8	2	0	Ō	0	21
11	HAMMINK, Shane	g	3-7	0-1	0-1	2	6	8	1	6	2	1	0	2	32
21	NICKERSON, E. Victor		0-4	0-0	0-0	1	1	2	0	0	2	0	0	0	6
02	WALKER, Tevonn		2-4	0-2	2-3	0	1	1	3	6	0	1	0	0	16
13	JOSEPH, Max		0-0	0-0	0-0	0	0	0	0	0	0	0	0	0	1
10	SKARA, David		0-3	0-1	0-0	1	1	2	0	0	0	0	0	0	12
	WILLIAMS, Lexus		0-0	0-0	0-0	0	0	0	1	0	0	0	0	0	0+
15			0-0	0-0	0-0	0	0	0	0	0	0	0	0	0	0+
	DAVIDSON, Nick					1	5	6	3	ol	0	3	0	1	16
22	DAVIDSON, Nick ADEKOYA, Jubril		0-1	0-0	0-0				3						
2	ADEKOYA, Jubril Team					3	2	5		_		1		_	
22	ADEKOYA, Jubril	_	0-1 23-50	0-0	0-0 9-14				15	60	13	1	6	5	200
22	ADEKOYA, Jubril Team	2	23-50		9-14	3	2	5 41		_	13		6		Deadba
15 22 23	ADEKOYA, Jubril Team Totals FG % 1st Haif: 12-28 42.9% FG % 1st Haif: 4-10 40.0%	2	23-50 nd half: 1 nd half:	5-19 1-22 50. 1-9 11.	9-14 0% Gar 1% Gar	3 10 ne: 2 ne: 1	2 31 3-50 5-19	5 41 46 26	15	_	13		6		Deadbal Rebound
22	ADEKOYA, Jubril Team Totals FG % 1st Hall: 12-28 42.9%	2	23-50 nd half: 1 nd half:	5-19	9-14 0% Gar 1% Gar	3 10 ne: 2 ne: 1	2 31 3-50	5 41 46 26	15	_	13		6		Deadba
22	ADEKOYA, Jubril Team Totals FG % 1st Haif: 12-28 42.9% FG % 1st Haif: 4-10 40.0%	2	23-50 nd half: 1 nd half: 8 nd half: 8	5-19 1-22 50. 1-9 11. -11 72.	9-14 0% Gar 1% Gar	3 10 ne: 2 ne: 1	2 31 3-50 5-19	5 41 46 26	15	_	13		6		Deadbal Rebound
22 23 0ffi Tec	ADEKOYA, Jubril Team Totals FG % 1st Half: FG % 1st Half: 1:3 3:3% cist: inical fould: sint similar 1:3: sint: 1:3: 1:3: 1:3: 1:3: 1:3: 1:3: 1:3: 1:3: 1:3: 1:3: 1:3: 1:4: 1:5: 1:5: 1:5: 1:5: 1:1:5: 1:1:5: 1:1:5: 1:1:5: 1:1:5:5:5:5:5:5:5:5:5:5:5:5:5:5:5:5:5:5	2 2 , Lan	23-50 nd half: 1 nd half: 8 nd half: 8	5-19 1-22 50. 1-9 11. -11 72. on	9-14 0% Gar 1% Gar	3 10 ne: 2 ne: 1	2 31 3-50 5-19	5 41 46 26	15	_	13		6		Deadbal Rebound
22 23 0ffi Tec	ADEKOYA, Jubril Team Totals FG % 1st Half: 12-28 FG % 1st Half: 4-10 FT % 1st Half: 1-3 sials: James Breeding, Bert Smith Inicial focks: Saim Mary's-None. V Indance: 5444	2 2 , Lan	23-50 nd half: 1 nd half: 8 nd half: 8	5-19 1-22 50. 1-9 11. -11 72. on	9-14 0% Gar 1% Gar	3 10 ne: 2 ne: 1	2 31 3-50 5-19	5 41 46 26	15	_	13		6		Deadba
22 23 23 20fi Fec 2us	ADEKOYA, Jubril Team Totals FG % 1st Half: FG % 1st Half: 12 400 FG % 1st Half: 14 33 15 41 15 41 16 33 17 % 1st Half: 13 33.3% 13 13 11 14 11 15 11 16 11 17 11 18 11 18 12 19 12 10 12 10 12 10 12 11 12 11 12 12 13 12 14 13 15 14 14 14 14 12 12 12 14 13 15 14 15 14 14 14 14 14 14 14 14 14 14 14 14 14 14 14 14 14 14 14 14 14 14 14 14	2 2 , Lan 'alpar	23-50 nd half: 1 nd half: 8 nont Simps aiso-None.	5-19 1-22 50, 1-9 11, -11 72; on	9-14 0% Gar 1% Gar 7% Gar	3 10 ne: 2 ne: 1	2 31 3-50 5-19	5 41 46 26	15	_	13		6		Deadbal Rebound
22 23 23 20fi Fec 2us	ADEKOYA, Jubril Team Totals FG % 1st Half: 12-28 FG % 1st Half: 4-10 FT % 1st Half: 1-3 sials: James Breeding, Bert Smith Inicial focks: Saim Mary's-None. V Indance: 5444	2 2 , Lan 'alpar	23-50 nd half: 1 nd half: 8 nont Simps aiso-None. IRC (previo	5-19 1-22 50.1 1-9 11. -11 72.1 on	9-14 0% Gar 1% Gar 7% Gar	3 10 ne: 2 ne: 1	2 31 3-50 5-19	5 41 46 26	15	60			6		Deadbal Rebound
22 23 23 26 20 16 20 20 20 20 20 20 20 20 20 20 20 20 20	ADEKOYA, Jubril Team Totals FG % 1st Half: 12-28 42.9% FG % 1st Half: 12-28 42.9% FG % 1st Half: 1-10 40.0% FT % 1st Half: 1-3 33.3% cials: James Breeding, Bert Smith Mary S-None. V nindance: 544 -2016 Postseason NIT attendance record for a game at ardendance stefmidance stefmidance stefmidance stefmidance	2 2 Lan alpar the /	23-50 ad half: 1 ad half: 8 inont Simps aiso-None. IRC (previo 2nd T	5-19 1-22 50.) 1-9 11. -11 72. on ous record	9-14 0% Gar 1% Gar 7% Gar	3 10 ne: 2 ne: 1	2 31 13-50 5-19 9-14	5 41 46 64	15 .0% .3%	60	f	12 2nd	Fa	F	Deadbal Rebound 1,1
22 23 23 23 23 23 23 23 23 23 23 23 23 2	ADEKOYA, Jubril Team Totals FG % tel Hai: 12.28 42.9% FG % tel Hai: 10.28 43.9% FT % tal Hai: 1.3 33.5% FT % tal Hai: 1.3 33.5% ET % tal Hai: 1.3 33.5% Address Steeding, Berl Smith address Steeding, Berl Smith Hernial Joix: Smith Mary-None. V address Feb 2015 Postsesson NIT admendance record for a game at one by periods to Harys	2 2 Lan alpai	23-50 nd half: 1 nd half: 8 nont Simps aiso-None. JRC (previo 2nd T 13	5-19 1-22 50.1 1-9 11. -11 72.1 on	9-14 0% Gar 1% Gar 7% Gar	3 10 ne: 2 ne: 1	2 31 3-50 5-19	5 41 46 64	15 .0% .3%	60	1	12	Fa	F	Deadbal Rebound

2015-2016 Valparaiso Men's Basketball Valparaiso Combined Team Statistics (as of Mar 24, 2016) All games

Overall record: 29-6 Conf: 16-2 Home: 17-1 Away: 12-4 Neutral: 0-1

					Total		3-Poir	nt	F-Thro	w		Rebou	inds									
##	Player	gp-gs	min	avg	fg-fga	fg%	3fg-fga	3fg%	ft-fta	ft%	off	def	tot	avg	pf	dq	а	to	blk	stl	pts	avg
25	PETERS, Alec	35-35	1112	31.8	212-415	.511	87-194	.448	138-162	.852	90	204	294	8.4	73	0	42	56	11	24	649	18.5
00	CARTER, Keith	34-34	978	28.8	119-289	.412	58-152	.382	53-87	.609	19	93	112	3.3	76	4	150	55	7	55	349	10.3
02	WALKER, Tevonn	29-26	663	22.9	93-233	.399	27-87	.310	52-80	.650	26	72	98	3.4	74	2	48	38	3	24	265	9.1
11	HAMMINK, Shane	33-8	717	21.7	107-205	.522	20-62	.323	59-74	.797	20	85	105	3.2	69	2	56	65	5	23	293	8.9
05	WALKER, Darien	34-16	695	20.4	98-251	.390	38-113	.336	39-52	.750	28	98	126	3.7	52	1	37	37	3	20	273	8.0
10	SKARA, David	27-13	534	19.8	61-138	.442	18-57	.316	32-43	.744	32	48	80	3.0	57	3	42	32	8	10	172	6.4
23	ADEKOYA, Jubril	35-1	662	18.9	78-155	.503	18-31	.581	48-61	.787	41	107	148	4.2	83	3	34	48	11	28	222	6.3
14	FERNANDEZ, Vashil	34-34	847	24.9	80-157	.510	0-0	.000	35-68	.515	96	156	252	7.4	105	3	16	44	111	15	195	5.7
01	NICKERSON, E. Victor	30-7	457	15.2	38-129	.295	6-38	.158	54-77	.701	17	51	68	2.3	60	0	36	45	2	15	136	4.5
22	DAVIDSON, Nick	14-0	76	5.4	7-18	.389	2-8	.250	13-14	.929	1	4	5	0.4	6	0	6	1	0	3	29	2.1
15	WILLIAMS, Lexus	15-0	91	6.1	9-28	.321	3-17	.176	3-5	.600	3	8	11	0.7	11	0	6	4	0	6	24	1.6
03	JOSEPH, Max	23-1	177	7.7	9-34	.265	2-14	.143	15-23	.652	8	15	23	1.0	18	0	17	11	0	12	35	1.5
30	LEVINGSTON SIMON,	11-0	41	3.7	4-6	.667	0-0	.000	0-0	.000	5	7	12	1.1	11	1	2	1	0	0	8	0.7
	Team										61	63	124		1			8				
	Total	35	7050		915-2058	.445	279-773	.361	541-746	.725				41.7	696	19	492	445	161	235	2650	75.7
	Opponents	35	7050		743-1942	.383	210-643	.327	481-741	.649	325	804	1129	32.3	685	-	370	451	122	193	2177	62.2
	AM STATISTICS		VAL	-	OP	_			Date	0	ppone	ent							Scor	e		<u>Att.</u>
	ORING			650	217				11/13/15	IP	FW						W		78-6	4	4	117
	oints per game			5.7	62	.2			11/15/15	10	NA						W		83-5	8	2	769
	coring margin			3.5		-			11/17/15	at	Rhod	e Islai	nd				W		58-5	5	48	881
	ELD GOALS-ATT		915-20		743-194				11/18/15	IU	KOK	OMO					W		78-4	0	1	340
	ield goal pct			445	.38				11/19/15	TF	RINIT	ү снғ	RISTIA	N			W		89-4	2	14	422
	POINT FG-ATT		279-		210-64				11-22-15	at	Oreg	on					L		67-7	3	5	752
	point FG pct			361	.32				11/24/15	at	Oreg	on Sta	ite				W		63-5	7	52	235
	pt FG made per game			8.0	6				11/28/15	at	Ball	State					L		66-6	9	24	447
	EE THROWS-ATT		541-		481-74				12/03/15	BE	ELMO	NT					W		61-5	7	3	379
F	ree throw pct			725	.64	19			12/09/15	at	India	na Sta	te				W		69-6	3	3	621

FIELD GOALS-ATT	915-2058	743-1942		11/18/15	Ιυ κοκομο	W	78-40	1340
Field goal pct	.445	.383		11/19/15	TRINITY CHRISTIAN	W	89-42	1422
3 POINT FG-ATT	279-773	210-643		11-22-15	at Oregon	L	67-73	5752
3-point FG pct	.361	.327		11/24/15	at Oregon State	W	63-57	5235
3-pt FG made per game	8.0	6.0		11/28/15	at Ball State	L	66-69	2447
FREE THROWS-ATT	541-746	481-741		12/03/15	BELMONT	W	61-57	3379
Free throw pct	.725	.649		12/09/15	at Indiana State	W	69-63	3621
F-Throws made per game	15.5	13.7		12/11/15	at Chicago State	W	71-53	1733
REBOUNDS	1458	1129		12/19/15	MISSOURI STATE	W	74-45	3458
Rebounds per game	41.7	32.3		12/28/15	at Belmont	L	81-85	3024
Rebounding margin	+9.4	-	*	01/02/16	UIC	W	75-47	3773
ASSISTS	492	370	*	01/08/16	at Oakland	W	84-67	4110
Assists per game	14.1	10.6	*	01/10/16	at Detroit	W	92-74	1513
TURNOVERS	445	451	*	01/14/16	MILWAUKEE	W	68-56	2619
Turnovers per game	12.7	12.9	*	01/16/16	GREEN BAY	W	85-70	4939
Turnover margin	+0.2	-	*	01/18/16	at Youngstown State	W	96-65	1703
Assist/turnover ratio	1.1	0.8	*	1/22/16	at Wright State	L	62-73	5499
STEALS	235	193	*	01/24/16	at Northern Kentucky	W	71-46	2079
Steals per game	6.7	5.5	*	01/28/16	CLEVELAND STATÉ	W	77-52	2313
BLOCKS	161	122	*	01/30/16	YOUNGSTOWN STATE	W	97-68	4520
Blocks per game	4.6	3.5	*	02/06/16	at UIC	W	73-55	4445
ATTENDANCE	64309	62772	*	02/11/16	NORTHERN KENTUCKY	W	64-52	2312
Home games-Avg/Game	18-3573	16-3513	*	02/13/16	WRIGHT STATE	L	59-61	4987
Neutral site-Avg/Game	-	1-6557	*	2/16/16	at Cleveland State	W	66-43	1545
			*	02/19/16	OAKLAND	W	86-84	4863
Score by Periods 1st		otals	*	02/21/16	DETROIT	W	90-74	4151
		2650	*	2/26/16	at Milwaukee	Wot	80-76	4137
Opponents 970	1172 35 2	2177	*	2/28/16	at Green Bay	W	70-68	4491
			#	03/07/16	vs Green Bay	Lot	92-99	6557
			\$	03/15/16	TEXAS SOUTHERN	W	84-73	2912

- 2016 Horizon League Championship (Detroit, Mich.)

FLORIDA STATE

SAINT MARY'S

81-69

60-44

W

W

4991

5444

\$ 03/17/16

\$ 03/22/16

\$ - 2016 Postseason NIT
* - Horizon League game

2015-2016 Valparaiso Men's Basketball Valparaiso Combined Team Statistics (as of Mar 24, 2016) **Conference games**

	RECOR	RD:			ov	'ERAL	_L	н	OME		Α	WAY			NEU	TRA	L	_				
	ALL GA	-				16-2			8-1			8-1			-	-0		_				
	CONFE			_		16-2			8-1			8-1				-0						
	NON-C	ONFE	RENC	E		0-0			0-0			0-0			0	-0						
					Total		3-Poir	nt	F-Thro	w		Rebou	inds									
##	Player	gp-gs	min	avg	fg-fga	fg%	3fg-fga	3fg%	ft-fta	ft%	off	def	tot	avg	pf	dq	а	to	blk	stl	pts	avg
25	PETERS, Alec	18-18	562	31.2	111-212	.524	45-97	.464	56-67	.836	57	109	166	9.2	33	0	20	30	3	10	323	17.9
00	CARTER, Keith	18-18	498	27.7	60-138	.435	33-77	.429	28-44	.636	6	48	54	3.0	38	3	84	26	5	28	181	10.1
05	WALKER, Darien	18-1	360	20.0	59-135	.437	25-59	.424	24-31	.774	20	51	71	3.9	30	0	19	19	1	10	167	9.3
11	HAMMINK, Shane	18-4	360	20.0	57-103	.553	12-32	.375	30-33	.909	12	38	50	2.8	33	1	32	34	3	6	156	8.7
02	WALKER, Tevonn	18-17	433	24.1	50-148	.338	15-58	.259	32-52	.615	21	51	72	4.0	47	1	35	26	1	15	147	8.2
23	ADEKOYA, Jubril	18-0	346	19.2	47-90	.522	12-22	.545	21-27	.778	23	56	79	4.4	45	1	21	27	8	17	127	7.1
14	FERNANDEZ, Vashil	18-18	459	25.5	47-91	.516	0-0	.000	20-36	.556	62	89	151	8.4	57	1	8	27	68	6	114	6.3
10	SKARA, David	15-13	305	20.3	34-84	.405	8-33	.242	19-26	.731	19	23	42	2.8	29	2	28	20	2	5	95	6.3
01	NICKERSON, E. Victor	16-1	198	12.4	14-55	.255	1-18	.056	21-30	.700	6	18	24	1.5	32	0	20	22	2	6	50	3.1
22	DAVIDSON, Nick	7-0	21	3.0	2-4	.500	2-4	.500	6-6	1.000	0	1	1	0.1	2	0	0	1	0	0	12	1.7
03	JOSEPH, Max	11-0	41	3.7	4-11	.364	0-3	.000	8-11	.727	2	1	3	0.3	5	0	3	4	0	5	16	1.5
15	WILLIAMS, Lexus	7-0	27	3.9	2-7	.286	0-3	.000	1-2	.500	1	5	6	0.9	6	0	0	2	0	0	5	0.7
30	LEVINGSTON SIMON,	7-0	15	2.1	1-1	1.000	0-0	.000	0-0	.000	1	2	3	0.4	3	0	1	0	0	0	2	0.3
	Team										31	32	63		1			5				
	Total	18	3625		488-1079	.452	153-406	.377	266-365	.729	261	524	785	43.6	361	9	271	243	93	108	1395	77.5
	Opponents	18	3625		381-1005	.379	112-320	.350	257-396	.649	170	381	551	30.6	348	-	175	220	48	92	1131	62.8
	AM STATISTICS		VAL	-	OP				Date	0	opone	ent							Scor	е		Att.
	CORING			395	113				01/02/16	UI							W		75-4			773
	oints per game coring margin			7.5 4.7	62	.ŏ			01/08/16		Oakla						W		84-6			110
	ELD GOALS-ATT		488-10		381-100)5			01/10/16 01/14/16		Detro ILWA						W		92-7 68-5			513 619

Points per game	77.5	62.8	*	01/08/16	at Oakland	W	84-67	4110
Scoring margin	+14.7	-	*	01/10/16	at Detroit	W	92-74	1513
FIELD GOALS-ATT	488-1079	381-1005	*	01/14/16	MILWAUKEE	W	68-56	2619
Field goal pct	.452	.379	*	01/16/16	GREEN BAY	W	85-70	4939
3 POINT FG-ATT	153-406	112-320	*	01/18/16	at Youngstown State	W	96-65	1703
3-point FG pct	.377	.350	*	1/22/16	at Wright State	L	62-73	5499
3-pt FG made per game	8.5	6.2	*	01/24/16	at Northern Kentucky	W	71-46	2079
FREE THROWS-ATT	266-365	257-396	*	01/28/16	CLEVELAND STATÉ	W	77-52	2313
Free throw pct	.729	.649	*	01/30/16	YOUNGSTOWN STATE	W	97-68	4520
F-Throws made per game	14.8	14.3	*	02/06/16	at UIC	W	73-55	4445
REBOUNDS	785	551	*	02/11/16	NORTHERN KENTUCKY	W	64-52	2312
Rebounds per game	43.6	30.6	*	02/13/16	WRIGHT STATE	L	59-61	4987
Rebounding margin	+13.0	-	*	2/16/16	at Cleveland State	W	66-43	1545
ASSISTS	271	175	*	02/19/16	OAKLAND	W	86-84	4863
Assists per game	15.1	9.7	*	02/21/16	DETROIT	W	90-74	4151
TURNOVERS	243	220	*	2/26/16	at Milwaukee	Wot	80-76	4137
Turnovers per game	13.5	12.2	*	2/28/16	at Green Bay	W	70-68	4491
Turnover margin	-1.3	-			,			
Assist/turnover ratio	1.1	0.8	#	- 2016 Horizo	on League Championship (Detroit,	Mich.)		
STEALS	108	92		- 2016 Posts				

\$ - 2016 Postseason NIT

* - Horizon League game

Score by Periods	1st	2nd	ОТ	Totals
Valparaiso	693	683	19	1395
Opponents	507	609	15	1131

6.0

93

5.2

-

34477

9-3831

5.1

48

2.7

0-0

29522

9-3280

BLOCKS

Steals per game

Blocks per game

Home games-Avg/Game

Neutral site-Avg/Game

ATTENDANČE

2015-2016 Valparaiso Men's Basketball Valparaiso Team Game-by-Game (as of Mar 24, 2016) All games

TEAM STATISTICS

						12700	51711	01100												
				Total	1	3-Point	ers	Free thr	ows		Rebou	unds								
Opponent	Date	Score		fg-fga	pct	3fg-fga	pct	ft-fta	pct	off	def	tot	avg	pf	а	t/o	blk	stl	pts	avg
IPFW	11/13/15	78-64	W	24-50	.480	5-16	.313	25-38	.658	11	28	39	39.0	15	13	12	4	10	78	78.0
IONA	11/15/15	83-58	W	23-54	.426	9-22	.409	28-36	.778	9	33	42	40.5	20	15	16	9	8	83	80.5
at Rhode Island	11/17/15	58-55	W	22-54	.407	3-11	.273	11-13	.846	9	32	41	40.7	19	6	17	4	8	58	73.0
Ι ΚΟΚΟΜΟ	11/18/15	78-40	W	28-55	.509	7-21	.333	15-23	.652	9	32	41	40.8	15	17	7	1	10	78	74.2
TRINITY CHRISTIAN	11/19/15	89-42	W	34-62	.548	4-21	.190	17-23	.739	14	36	50	42.6	16	18	9	2	9	89	77.2
at Oregon	11-22-15	67-73	L	26-60	.433	10-32	.313	5-6	.833	10	21	31	40.7	21	12	16	5	6	67	75.5
at Oregon State	11/24/15	63-57	W	21-51	.412	4-16	.250	17-23	.739	10	30	40	40.6	20	8	13	3	8	63	73.7
at Ball State	11/28/15	66-69	L	23-57	.404	7-20	.350	13-21	.619	9	23	32	39.5	22	14	7	1	5	66	72.8
BELMONT	12/03/15	61-57	W	23-65	.354	6-25	.240	9-12	.750	12	26	38	39.3	20	8	10	2	6	61	71.4
at Indiana State	12/09/15	69-63	W	19-49	.388	8-21	.381	23-32	.719	8	31	39	39.3	19	8	11	3	9	69	71.2
at Chicago State	12/11/15	71-53	W	23-56	.411	14-27	.519	11-15	.733	8	27	35	38.9	16	18	13	4	12	71	71.2
MISSOURI STATE	12/19/15	74-45	W	27-67	.403	12-29	.414	8-11	.727	17	31	48	39.7	18	15	12	3	9	74	71.4
at Belmont	12/28/15	81-85	L	27-60	.450	9-22	.409	18-27	.667	9	27	36	39.4	25	9	12	4	8	81	72.2
UIC	01/02/16	75-47	W	25-54	.463	8-17	.471	17-24	.708	10	33	43	39.6	16	12	14	9	9	75	72.4
at Oakland	01/08/16	84-67	W	28-57	.491	9-20	.450	19-24	.792	14	35	49	40.3	18	18	17	6	3	84	73.1
at Detroit	01/10/16	92-74	W	28-65	.431	7-28	.250	29-33	.879	15	30	45	40.6	23	14	10	5	4	92	74.3
MILWAUKEE	01/14/16	68-56	W	28-56	.500	5-16	.313	7-17	.412	18	29	47	40.9	16	9	14	4	6	68	73.9
GREEN BAY	01/16/16	85-70	W	27-56	.482	5-18	.278	26-36	.722	14	38	52	41.6	23	15	19	7	6	85	74.6
at Youngstown State	01/18/16	96-65	W	34-72	.472	10-27	.370	18-19	.947	21	30	51	42.1	20	14	9	3	7	96	75.7
at Wright State	1/22/16	62-73	L	22-61	.361	10-28	.357	8-11	.727	14	28	42	42.0	23	9	16	1	6	62	75.0
at Northern Kentucky	01/24/16	71-46	W	23-57	.404	7-22	.318	18-23	.783	15	28	43	42.1	17	14	12	5	7	71	74.8
CLEVELAND STATE	01/28/16	77-52	W	29-58	.500	11-24	.458	8-14	.571	16	25	41	42.0	19	19	14	6	6	77	74.9
YOUNGSTOWN STATE	01/30/16	97-68	W	34-62	.548	9-18	.500	20-26	.769	10	37	47	42.3	27	19	11	2	5	97	75.9
at UIC	02/06/16	73-55	W	28-65	.431	7-23	.304	10-17	.588	20	28	48	42.5	24	20	11	6	8	73	75.8
NORTHERN KENTUCKY	02/11/16	64-52	W	25-60	.417	11-24	.458	3-4	.750	11	26	37	42.3	14	16	14	6	8	64	75.3
WRIGHT STATE	02/13/16	59-61	L	20-48	.417	7-26	.269	12-18	.667	11	20	31	41.8	18	16	15	4	7	59	74.7
at Cleveland State	2/16/16	66-43	W	27-59	.458	6-18	.333	6-11	.545	15	26	41	41.8	19	16	16	7	7	66	74.3
OAKLAND	02/19/16	86-84	W	31-70	.443	6-20	.300	18-27	.667	15	29	44	41.9	23	14	6	6	3	86	74.8
DETROIT	02/21/16	90-74	W	27-58	.466	12-26	.462	24-31	.774	15	24	39	41.8	21	20	13	5	9	90	75.3
at Milwaukee	2/26/16	80-76	Wot	26-61	.426	13-28	.464	15-17	.882	14	29	43	41.8	24	13	19	3	3	80	75.4
at Green Bay	2/28/16	70-68	W	26-60	.433	10-23	.435	8-13	.615	13	29	42	41.8	16	13	13	8	4	70	75.3
vs Green Bay	03/07/16	92-99	Lot	28-73	.384	9-29	.310	27-36	.750	21	28	49	42.1	33	12	16	5	6	92	75.8
TEXAS SOUTHERN	03/15/16	84-73	W	30-61	.492	7-20	.350	17-24	.708	10	25	35	41.8	17	16	7	10	4	84	76.0
FLORIDA STATE	03/17/16	81-69	W	26-55	.473	7-16	.438	22-27	.815	10	26	36	41.7	24	19	12	2	4	81	76.2
SAINT MARY'S	03/22/16	60-44	W	23-50	.460	5-19	.263	9-14	.643	10	31	41	41.7	15	13	12	6	5	60	75.7
Valparaiso		2650		915-2058	.445	279-773	.361	541-746	.725	447	1011	1458	41.7	696	492	445	161	235	2650	75.7
Opponents		2177		743-1942	.383	210-643	.327	481-741	.649	325	804	1129	32.3	685	370	451	122	193	2177	62.2

Games played: 35 Points/game: 75.7 FG Pct: 44.5 3FG Pct: 36.1 FT Pct: 72.5 Rebounds/game: 41.7 Assists/game: 14.1 Turnovers/game: 12.7 Assist/turnover ratio: 1.1 Steals/game: 6.7 Blocks/game: 4.6

2015-2016 Valparaiso Men's Basketball Valparaiso Points-Rebounds-Assists (as of Mar 24, 2016) All games

				00	01	02	03	05	10	11
Opponent	Date	Score		CARTER,KEI	NICKERSON,	WALKER, TEV	JOSEPH,MAX	WALKER,DAR	SKARA,DAVI	HAMMINK,SH
IPFW	11/13/15	78-64	W	10-1-4	DNP	8-1-1	0-2-2	0-2-1	14-7-3	10-3-0
IONA at Dhada Jalawal	11/15/15	83-58	W	11-4-5	10-2-0	17-0-3	2-5-5	4-1-1	2-1-0	16-7-0
at Rhode Island IU KOKOMO	11/17/15 11/18/15	58-55 78-40	W	12-5-2 DNP	0-4-0 4-9-1	12-5-2 5-0-0	0-2-0 6-7-5	2-9-0 DNP	DNP DNP	2-3-1 DNP
TRINITY CHRISTIAN	11/19/15	89-42	W	5-5-3	5-3-2	10-3-2	9-1-0	20-10-1	DNP	DNP
at Oregon	11-22-15	67-73	L	8-7-2	0-0-0	14-3-2	0-0-1	11-4-1	DNP	10-3-4
at Oregon State	11/24/15	63-57	W	5-5-4	7-0-1	15-4-1	DNP	0-0-0	DNP	15-6-0
at Ball State BELMONT	11/28/15 12/03/15	66-69 61-57	L W	7-5-4 14-4-1	16-5-4 9-6-2	DNP DNP	0-1-0 DNP	4-8-1 4-3-1	0-0-1 7-5-0	2-1-1 5-2-0
at Indiana State	12/09/15	69-63	W	7-0-2	15-7-1	DNP	0-0-0	12-3-0	12-1-1	4-3-2
at Chicago State	12/11/15	71-53	W	9-3-9	0-0-1	DNP	0-0-1	12-3-4	6-4-2	7-4-1
MISSOURI STATE	12/19/15	74-45	W	8-1-7	DNP	18-6-2	0-1-0	6-4-1	4-4-1	7-0-3
at Belmont UIC	12/28/15 01/02/16	81-85 75-47	L	16-3-5 15-3-4	DNP DNP	13-1-0 2-6-5	DNP 3-0-0	2-1-0 11-1-1	13-5-1 9-2-0	19-3-2 13-0-1
at Oakland	01/08/16	84-67	W	9-2-6	2-0-0	24-7-2	0-0-0	8-7-2	9-2-6	4-3-0
at Detroit	01/10/16	92-74	W	7-1-7	2-0-0	21-3-2	0-0-0	7-0-0	10-5-1	2-5-2
MILWAUKEE GREEN BAY	01/14/16 01/16/16	68-56 85-70	W	5-3-1 8-2-4	0-0-0 4-1-1	11-6-3 2-3-2	DNP DNP	6-3-1 10-9-2	8-3-1 9-1-0	9-4-0 12-3-1
at Youngstown State	01/18/16	96-65	W	0-2-4 7-2-2	4-1-1 8-4-0	2-3-2 4-9-3	2-1-2	18-3-1	4-6-3	6-2-0
at Wright State	1/22/16	62-73	L	5-4-2	6-1-1	8-5-2	DNP	17-5-0	6-2-0	2-3-2
at Northern Kentucky	01/24/16	71-46	W	16-6-2	4-3-1	10-4-3	0-0-0	4-2-2	3-4-3	14-2-1
CLEVELAND STATE YOUNGSTOWN STATE	01/28/16 01/30/16	77-52 97-68	W	7-5-7 13-4-3	0-0-3 2-2-5	3-1-1 7-4-3	1-2-0 6-0-0	7-4-1 8-3-1	10-3-2 3-4-3	10-2-3 8-0-1
at UIC	02/06/16	73-55	W	6-2-8	2-2-3	8-3-1	0-0-0	12-5-2	5-2-1	6-4-3
NORTHERN KENTUCKY	02/11/16	64-52	W	16-1-1	2-1-1	6-2-0	DNP	12-5-2	3-2-2	12-1-5
WRIGHT STATE	02/13/16	59-61	L	10-2-6	0-1-1	5-3-1	DNP	10-2-0	7-5-3	8-2-2
at Cleveland State OAKLAND	2/16/16 02/19/16	66-43 86-84	W	7-4-4 13-2-7	DNP 7-3-2	13-5-2 10-5-0	4-0-1 DNP	3-4-1 4-2-1	9-0-3 0-1-0	2-5-2 11-2-3
DETROIT	02/21/16	90-74	W	13-4-8	1-2-1	6-3-3	0-0-0	7-4-1	DNP	14-4-3
at Milwaukee	2/26/16	80-76	W	14-5-5	3-3-0	5-2-2	DNP	15-7-1	DNP	12-4-2
at Green Bay	2/28/16	70-68	W	10-2-7 15-4-5	7-1-1	2-1-0 DNP	0-0-0 2-1-0	8-5-0 5-4-0	DNP	11-4-1
vs Green Bay TEXAS SOUTHERN	03/07/16 03/15/16	92-99 84-73	L W	15-4-5	13-4-1 0-1-1	DNP	DNP	5-4-0 14-2-2	10-5-2 7-2-1	11-7-2 5-5-5
FLORIDA STATE	03/17/16	81-69	W	13-5-6	7-1-0	0-2-0	DNP	2-1-3	2-2-2	18-0-1
SAINT MARY'S	03/22/16	60-44	W	11-2-2	0-2-2	6-1-0	0-0-0	8-0-2	0-2-0	6-8-2
				14	15	22	23	25	30	
Opponent	Date	Score		14 Fernandez,	15 WILLIAMS,L	22 DAVIDSON,N	23 ADEKOYA,JU	25 PETERS,ALE	30 LEVINGSTON	-
IPFW	11/13/15	78-64	W	FERNANDEZ, 4-3-1	WILLIAMS,L 0-0-0	DAVIDSON,N 0-0-0	ADEKOYA,JU 8-7-1	PETERS,ALE 24-7-0	LEVINGSTON DNP	
IPFW IONA	11/13/15 11/15/15	78-64 83-58	W	FERNANDEZ, 4-3-1 5-7-0	WILLIAMS,L 0-0-0 0-1-0	DAVIDSON,N 0-0-0 0-0-0	ADEKOYA,JU 8-7-1 4-4-0	PETERS,ALE 24-7-0 12-7-1	LEVINGSTON DNP DNP	-
IPFW IONA at Rhode Island	11/13/15 11/15/15 11/17/15	78-64 83-58 58-55	W W	FERNANDEZ, 4-3-1 5-7-0 12-4-0	WILLIAMS,L 0-0-0 0-1-0 DNP	DAVIDSON,N 0-0-0 0-0-0 DNP	ADEKOYA,JU 8-7-1 4-4-0 4-0-0	PETERS,ALE 24-7-0 12-7-1 14-5-1	LEVINGSTON DNP DNP DNP	-
IPFW IONA	11/13/15 11/15/15 11/17/15 11/18/15 11/19/15	78-64 83-58 58-55 78-40 89-42	W	FERNANDEZ, 4-3-1 5-7-0	WILLIAMS,L 0-0-0 0-1-0 DNP 8-2-4 9-2-2	DAVIDSON,N 0-0-0 0-0-0 DNP 13-2-4 2-1-1	ADEKOYA,JU 8-7-1 4-4-0 4-0-0 20-8-1 6-3-1	PETERS,ALE 24-7-0 12-7-1 14-5-1 18-4-2 10-6-3	LEVINGSTON DNP DNP DNP 4-4-0 2-4-1	-
IPFW IONA at Rhode Island IU KOKOMO TRINITY CHRISTIAN at Oregon	11/13/15 11/15/15 11/17/15 11/18/15 11/19/15 11-22-15	78-64 83-58 58-55 78-40 89-42 67-73	W W W W	FERNANDEZ, 4-3-1 5-7-0 12-4-0 DNP 11-10-2 2-7-0	WILLIAMS,L 0-0-0 0-1-0 DNP 8-2-4 9-2-2 DNP	DAVIDSON,N 0-0-0 DNP 13-2-4 2-1-1 DNP	ADEKOYA,JU 8-7-1 4-4-0 4-0-0 20-8-1 6-3-1 9-2-0	PETERS,ALE 24-7-0 12-7-1 14-5-1 18-4-2 10-6-3 13-3-2	LEVINGSTON DNP DNP 4-4-0 2-4-1 DNP	-
IPFW IONA at Rhode Island IU KOKOMO TRINITY CHRISTIAN at Oregon at Oregon State	11/13/15 11/15/15 11/17/15 11/18/15 11/19/15 11/22-15 11/24/15	78-64 83-58 58-55 78-40 89-42 67-73 63-57	W W W	FERNANDEZ, 4-3-1 5-7-0 12-4-0 DNP 11-10-2 2-7-0 4-4-1	WILLIAMS,L 0-0-0 DNP 8-2-4 9-2-2 DNP DNP	DAVIDSON,N 0-0-0 DNP 13-2-4 2-1-1 DNP DNP	ADEKOYA,JU 8-7-1 4-4-0 20.8-1 6-3-1 9-2-0 6-4-0	PETERS,ALE 24-7-0 12-7-1 14-5-1 18-4-2 10-6-3 13-3-2 11-12-1	LEVINGSTON DNP DNP 4-4-0 2-4-1 DNP DNP	
IPFW IONA at Rhode Island IU KOKOMO TRINITY CHRISTIAN at Oregon at Oregon State at Ball State	11/13/15 11/15/15 11/17/15 11/17/15 11/18/15 11/19/15 11/22-15 11/24/15 11/28/15	78-64 83-58 58-55 78-40 89-42 67-73 63-57 66-69	W W W L W	FERNANDEZ, 4-3-1 5-7-0 12-4-0 DNP 11-10-2 2-7-0 4-4-1 7-3-0	WILLIAMS,L 0-0-0 DNP 8-2-4 9-2-2 DNP DNP DNP	DAVIDSON,N 0-0-0 DNP 13-2-4 2-1-1 DNP DNP DNP DNP	ADEKOYA,JU 8-7-1 4-4-0 20-8-1 6-3-1 9-2-0 6-4-0 2-3-2	PETERS,ALE 24-7-0 12-7-1 14-5-1 18-4-2 10-6-3 13-3-2 11-12-1 28-5-1	LEVINGSTON DNP DNP 4-4-0 2-4-1 DNP DNP DNP	
IPFW IONA at Rhode Island IU KOKOMO TRINITY CHRISTIAN at Oregon at Oregon State at Ball State BELMONT at Indiana State	11/13/15 11/15/15 11/17/15 11/18/15 11/19/15 11/24/15 11/24/15 11/28/15 12/03/15 12/09/15	78-64 83-58 58-55 78-40 89-42 67-73 63-57 66-69 61-57 69-63	W W W W	FERNANDEZ, 4-3-1 5-7-0 12-4-0 DNP 11-10-2 2-7-0 4-4-1 7-3-0 2-8-1 2-6-0	WILLIAMS,L 0-0-0 DNP 8-2-4 9-2-2 DNP DNP DNP DNP DNP DNP DNP	DAVIDSON,N 0-0-0 DNP 13-2-4 2-1-1 DNP DNP DNP DNP DNP DNP DNP DNP	ADEKOYA,JU 8-7-1 4-4-0 20-8-1 6-3-1 9-2-0 6-4-0 2-3-2 3-3-0 2-3-2	PETERS,ALE 24-7-0 12-7-1 14-5-1 18-4-2 10-6-3 13-3-2 11-12-1 28-5-1 17-5-3 15-11-0	LEVINGSTON DNP DNP 4-4-0 2-4-1 DNP DNP DNP DNP DNP DNP DNP	
IPFW IONA at Rhode Island IU KOKOMO TRINITY CHRISTIAN at Oregon at Oregon State at Ball State BELMONT at Indiana State at Chicago State	11/13/15 11/15/15 11/17/15 11/18/15 11/19/15 11/22-15 11/24/15 11/28/15 12/03/15 12/09/15 12/11/15	78-64 83-58 58-55 78-40 89-42 67-73 63-57 66-69 61-57 69-63 71-53	W W W U U U U U W W W	FERNANDEZ, 4-3-1 5-7-0 12-4-0 DNP 11-10-2 2-7-0 4-4-1 7-3-0 2-8-1 2-8-1 2-6-0 5-7-0	WILLIAMS,L 0-0-0 DNP 8-2-4 9-2-2 DNP DNP DNP DNP DNP DNP DNP 0-0-0	DAVIDSON,N 0-0-0 DNP 13-2-4 2-1-1 DNP DNP DNP DNP DNP DNP DNP 0-0-0	ADEKOYA,JU 8-7-1 4-4-0 20-8-1 6-3-1 9-2-0 6-4-0 2-3-2 3-3-0 2-3-2 3-3-0 2-3-2 6-6-0	PETERS,ALE 24-7-0 12-7-1 14-5-1 18-4-2 10-6-3 13-3-2 11-12-1 28-5-1 17-5-3 15-11-0 26-7-0	LEVINGSTON DNP DNP 4-4-0 2-4-1 DNP DNP DNP DNP DNP DNP DNP 0-0-0	
IPFW IONA at Rhode Island IU KOKOMO TRINITY CHRISTIAN at Oregon at Oregon State at Ball State BELMONT at Indiana State at Chicago State MISSOURI STATE	11/13/15 11/15/15 11/17/15 11/18/15 11/19/15 11/22/15 11/24/15 12/03/15 12/03/15 12/09/15 12/11/15 12/19/15	78-64 83-58 58-55 78-40 89-42 67-73 63-57 66-69 61-57 69-63 71-53 74-45	W W W U U U U U W W W W W	FERNANDEZ, 4-3-1 5-7-0 12-4-0 DNP 11-10-2 2-7-0 4-4-1 7-3-0 2-8-1 2-8-1 2-6-0 5-7-0 4-7-0	WILLIAMS,L 0-0-0 DNP 8-2-4 9-2-2 DNP DNP DNP DNP DNP DNP DNP 0-0-0 2-0-0	DAVIDSON,N 0-0-0 DNP 13-2-4 2-1-1 DNP DNP DNP DNP DNP DNP 0-0-0 2-1-1	ADEKOYA,JU 8-7-1 4-4-0 20-8-1 6-3-1 9-2-0 6-4-0 2-3-2 3-3-0 2-3-2 6-6-0 4-6-0	PETERS,ALE 24-7-0 12-7-1 14-5-1 18-4-2 10-6-3 13-3-2 11-12-1 28-5-1 17-5-3 15-11-0 26-7-0 19-10-0	LEVINGSTON DNP DNP 4-4-0 2-4-1 DNP DNP DNP DNP DNP DNP DNP 0-0-0 0-1-0	
IPFW IONA at Rhode Island IU KOKOMO TRINITY CHRISTIAN at Oregon at Oregon State at Ball State BELMONT at Indiana State at Chicago State	11/13/15 11/15/15 11/17/15 11/18/15 11/19/15 11/22/15 11/24/15 11/28/15 12/03/15 12/09/15 12/11/15	78-64 83-58 58-55 78-40 89-42 67-73 63-57 66-69 61-57 69-63 71-53	W W W U U U U U W W W	FERNANDEZ, 4-3-1 5-7-0 12-4-0 DNP 11-10-2 2-7-0 4-4-1 7-3-0 2-8-1 2-8-1 2-6-0 5-7-0	WILLIAMS,L 0-0-0 DNP 8-2-4 9-2-2 DNP DNP DNP DNP DNP DNP DNP 0-0-0	DAVIDSON,N 0-0-0 DNP 13-2-4 2-1-1 DNP DNP DNP DNP DNP DNP DNP 0-0-0	ADEKOYA,JU 8-7-1 4-4-0 20-8-1 6-3-1 9-2-0 6-4-0 2-3-2 3-3-0 2-3-2 3-3-0 2-3-2 6-6-0	PETERS,ALE 24-7-0 12-7-1 14-5-1 18-4-2 10-6-3 13-3-2 11-12-1 28-5-1 17-5-3 15-11-0 26-7-0	LEVINGSTON DNP DNP 4-4-0 2-4-1 DNP DNP DNP DNP DNP DNP DNP 0-0-0	
IPFW IONA at Rhode Island IU KOKOMO TRINITY CHRISTIAN at Oregon at Oregon State at Ball State BELMONT at Indiana State at Chicago State MISSOURI STATE at Belmont UIC at Oakland	11/13/15 11/15/15 11/17/15 11/18/15 11/19/15 11/22-15 11/24/15 11/28/15 12/03/15 12/09/15 12/11/15 12/19/15 12/28/15 01/02/16 01/08/16	78-64 83-58 58-55 78-40 89-42 67-73 63-57 69-63 71-53 74-45 81-85 75-47 84-67	W W W U W U W W W W W U W W W W W	FERNANDEZ, 4-3-1 5-7-0 12-4-0 DNP 11-10-2 2-7-0 4-4-1 7-3-0 2-8-1 2-6-0 5-7-0 4-7-0 2-8-1 6-13-0 9-12-1	WILLIAMS,L 0-0-0 DNP 8-2-4 9-2-2 DNP DNP DNP DNP DNP 0-0-0 2-0-0 DNP 1-0-0 DNP	DAVIDSON,N 0-0-0 DNP 13-2-4 2-1-1 DNP DNP DNP DNP DNP 0-0-0 2-1-1 DNP 0-0-0 2-1-1 DNP 0-0-0 DNP	ADEKOYA,JU 8-7-1 4-4-0 20-8-1 6-3-1 9-2-0 6-4-0 2-3-2 3-3-0 2-3-2 6-6-0 4-6-0 3-4-0 3-5-1 4-4-0	PETERS,ALE 24-7-0 12-7-1 14-5-1 18-4-2 10-6-3 13-3-2 11-12-1 28-5-1 17-5-3 15-11-0 26-7-0 19-10-0 13-10-0 12-9-0 15-11-1	LEVINGSTON DNP DNP 4-4-0 2-4-1 DNP DNP DNP DNP DNP 0-0-0 0-1-0 DNP 0-1-0 DNP 0-0-0 DNP	
IPFW IONA at Rhode Island IU KOKOMO TRINITY CHRISTIAN at Oregon State at Oregon State at Ball State BELMONT at Indiana State at Chicago State MISSOURI STATE at Belmont UIC at Oakland at Detroit	11/13/15 11/15/15 11/17/15 11/18/15 11/19/15 11/22/15 11/24/15 11/28/15 12/03/15 12/09/15 12/19/15 12/19/15 12/19/15 12/28/15 01/02/16 01/08/16 01/10/16	78-64 83-58 58-55 78-40 89-42 67-73 63-57 69-63 71-53 74-45 81-85 75-47 84-67 92-74	W W W U U U U W W W W U U U W W W W W W	FERNANDEZ, 4-3-1 5-7-0 12-4-0 DNP 11-10-2 2-7-0 4-4-1 7-3-0 2-8-1 2-6-0 5-7-0 4-7-0 2-8-1 6-13-0 9-12-1 0-7-0	WILLIAMS,L 0-0-0 D-1-0 DNP 8-2-4 9-2-2 DNP DNP DNP DNP DNP DNP 0-0-0 2-0-0 DNP 1-0-0 DNP 1-0-0 DNP 1-0-0 DNP	DAVIDSON,N 0-0-0 DNP 13-2-4 2-1-1 DNP DNP DNP DNP DNP 0-0-0 2-1-1 DNP 0-0-0 DNP 0-0-0 DNP 0-0-0 DNP 0-0-0 DNP	ADEKOYA,JU 8-7-1 4-4-0 20.8-1 6-3-1 9-2-0 6-4-0 2-3-2 3-3-0 2-3-2 6-6-0 4-6-0 3-4-0 3-4-0 3-5-1 4-4-0 4-8-0	PETERS,ALE 24-7-0 12-7-1 14-5-1 18-4-2 10-6-3 13-3-2 11-12-1 28-5-1 17-5-3 15-11-0 26-7-0 19-10-0 13-10-0 13-10-0 12-9-0 15-11-1 39-14-2	LEVINGSTON DNP DNP 4-4-0 2-4-1 DNP DNP DNP DNP DNP 0-0-0 0 0-1-0 DNP 0-0-0 DNP 0-0-0 DNP 0-0-0 DNP	
IPFW IONA at Rhode Island IU KOKOMO TRINITY CHRISTIAN at Oregon at Oregon State at Ball State BELMONT at Indiana State at Chicago State MISSOURI STATE at Belmont UIC at Oakland at Detroit MILWAUKEE	11/13/15 11/15/15 11/17/15 11/18/15 11/19/15 11/24/15 11/28/15 12/03/15 12/03/15 12/19/15 12/19/15 12/19/15 12/28/15 01/02/16 01/10/16 01/10/16	78-64 83-58 58-55 78-40 89-42 67-73 63-57 66-69 61-57 69-63 71-53 71-53 71-45 81-85 75-47 84-67 92-74 68-56	W W U U U U U U U U U U U U U U U U U U	FERNANDEZ, 4-3-1 5-7-0 12-4-0 DNP 11-10-2 2-7-0 4-4-1 7-3-0 2-8-1 2-6-0 5-7-0 4-7-0 2-8-1 6-13-0 9-12-1 0-7-0 14-9-0	WILLIAMS,L 0-0-0 DNP 8-2-4 9-2-2 DNP DNP DNP DNP DNP 0-0-0 2-0-0 DNP 1-0-0 DNP 1-0-0 DNP DNP	DAVIDSON,N 0-0-0 DNP 13-2-4 2-1-1 DNP DNP DNP DNP DNP 0-0-0 2-1-1 DNP 0-0-0 DNP 0-0-0 DNP 0-0-0 DNP 0-0-0 DNP 0-0-0 DNP	ADEKOYA,JU 8-7-1 4-4-0 20-8-1 6-3-1 9-2-0 6-4-0 2-3-2 3-3-0 2-3-2 3-3-0 2-3-2 6-6-0 4-6-0 3-4-0 3-5-1 4-4-0 4-8-0 8-6-1	PETERS,ALE 24-7-0 12-7-1 14-5-1 18-4-2 10-6-3 13-3-2 11-12-1 28-5-1 17-5-3 15-11-0 26-7-0 19-10-0 13-10-0 12-9-0 15-11-1 39-14-2 7-9-2	LEVINGSTON DNP DNP 4-4-0 2-4-1 DNP DNP DNP DNP DNP 0-0-0 0-1-0 DNP 0-1-0 DNP 0-0-0 DNP 0-0-0 DNP 0-0-0 DNP 0-0-0 DNP	
IPFW IONA at Rhode Island IU KOKOMO TRINITY CHRISTIAN at Oregon at Oregon State at Ball State BELMONT at Indiana State at Chicago State MISSOURI STATE at Belmont UIC at Oakland at Detroit MILWAUKEE GREEN BAY at Youngstown State	11/13/15 11/15/15 11/17/15 11/18/15 11/19/15 11/24/15 11/24/15 11/28/15 12/03/15 12/09/15 12/11/15 12/19/15 12/19/15 12/28/15 01/02/16 01/08/16 01/16/16 01/18/16	78-64 83-58 58-55 78-40 89-42 67-73 63-57 69-63 71-53 74-45 81-85 75-47 84-67 92-74	W W W U U U U W W W W U U U W W W W W W	FERNANDEZ, 4-3-1 5-7-0 12-4-0 DNP 11-10-2 2-7-0 4-4-1 7-3-0 2-8-1 2-8-1 2-8-1 2-6-0 5-7-0 4-7-0 2-8-1 6-13-0 9-12-1 0-7-0 14-9-0 13-11-1 10-12-1	WILLIAMS,L 0-0-0 DNP 8-2-4 9-2-2 DNP DNP DNP DNP DNP 0-0-0 2-0-0 DNP 1-0-0 DNP 1-0-0 DNP DNP 2-3-0	DAVIDSON,N 0-0-0 DNP 13-2-4 2-1-1 DNP DNP DNP DNP DNP 0-0-0 2-1-1 DNP 0-0-0 2-1-1 DNP 0-0-0 DNP DNP DNP 0-0-0 DNP 0-0-0 DNP 0-0-0 DNP 0-0-0 DNP 0-0-0 0 0 0 0 0 0 0 0 0 0 0 0 0	ADEKOYA,JU 8-7-1 4-4-0 20-8-1 6-3-1 9-2-0 6-4-0 2-3-2 3-3-0 2-3-2 6-6-0 4-6-0 3-4-0 3-5-1 4-4-0 4-8-0 8-6-1 6-5-2 12-1-0	PETERS,ALE 24-7-0 12-7-1 14-5-1 18-4-2 10-6-3 13-3-2 11-12-1 28-5-1 17-5-3 15-11-0 26-7-0 19-10-0 13-10-0 13-10-0 12-9-0 15-11-1 39-14-2 7-9-2 21-13-2 18-3-2	LEVINGSTON DNP DNP 4-4-0 2-4-1 DNP DNP DNP DNP DNP 0-0-0 0-1-0 DNP 0-0-0-0 DNP 0-0-0-0 DNP 0-0-0-0 DNP 0-0-0-0 DNP 0-0-0-0 DNP 0-0-0-0 DNP 0-0-0-0 DNP 0-0-0-0 DNP 0-0-0-0 DNP 0-0-0-0 DNP 0-0-0-0 DNP 0-0-0-0 DNP 0-0-0-0 DNP 0-0-0-0 DNP 0-0-0-0 DNP 0-0-0-0 DNP 0-0-0-0 DNP	
IPFW IONA at Rhode Island IU KOKOMO TRINITY CHRISTIAN at Oregon at Oregon State at Ball State BELMONT at Indiana State at Chicago State MISSOURI STATE at Belmont UIC at Oakland at Detroit MILWAUKEE GREEN BAY at Youngstown State at Wright State	11/13/15 11/15/15 11/17/15 11/18/15 11/19/15 11/22/15 11/24/15 11/28/15 12/03/15 12/03/15 12/09/15 12/11/15 12/19/15 12/28/15 01/02/16 01/08/16 01/10/16 01/16/16 01/16/16 1/22/16	78-64 83-58 58-55 78-40 89-42 67-73 63-57 69-63 71-53 74-45 81-85 75-47 84-67 92-74 68-50 85-70 96-65 62-73	W W W U U U U U U U U U U U U U U U U U	FERNANDEZ, 4-3-1 5-7-0 12-4-0 DNP 11-10-2 2-7-0 4-4-1 7-3-0 2-8-1 2-6-0 5-7-0 4-7-0 2-8-1 6-13-0 9-12-1 0-7-0 14-9-0 14-9-0 14-9-0 13-11-1 10-12-1 2-8-2	WILLIAMS,L 0-0-0 DNP 8-2-4 9-2-2 DNP DNP DNP DNP DNP 0-0-0 2-0-0 DNP 1-0-0 DNP 1-0-0 DNP DNP DNP 2-3-0 DNP DNP	DAVIDSON,N 0-0-0 DNP 13-2-4 2-1-1 DNP DNP DNP DNP 0-0-0 2-1-1 DNP 0-0-0 2-1-1 DNP 0-0-0 DNP 0-0-0 DNP 0-0-0 DNP 0-0-0 DNP 0-0-0 DNP 0-0-0 DNP 0-0-0 DNP 0-0-0 0 0 0 0 0 0 0 0 0 0 0 0 0	ADEKOYA,JU 8-7-1 4-4-0 20-8-1 6-3-1 9-2-0 6-4-0 2-3-2 3-3-0 2-3-2 6-6-0 4-6-0 3-4-0 3-5-1 4-4-0 4-8-0 8-6-1 6-5-2 12-1-0 2-3-0	PETERS,ALE 24-7-0 12-7-1 14-5-1 18-4-2 10-6-3 13-3-2 11-12-1 28-5-1 17-5-3 15-11-0 26-7-0 19-10-0 13-10-0 13-10-0 12-9-0 15-11-1 39-14-2 7-9-2 21-13-2 18-3-2 14-11-0	LEVINGSTON DNP DNP 4-4-0 2-4-1 DNP DNP DNP DNP 0-0-0 0-0-0 0-1-0 DNP 0-0-0 DNP 0-0-0 DNP 0-0-0 DNP 0-0-0 DNP 0-1-0 DNP 0-1-0 DNP	
IPFW IONA at Rhode Island IU KOKOMO TRINITY CHRISTIAN at Oregon at Oregon State at Ball State BELMONT at Indiana State at Chicago State MISSOURI STATE at Belmont UIC at Oakland at Detroit MILWAUKEE GREEN BAY at Youngstown State at Wright State at Northern Kentucky	11/13/15 11/15/15 11/17/15 11/18/15 11/19/15 11-22-15 11/24/15 12/03/15 12/03/15 12/09/15 12/11/15 12/19/15 12/28/15 01/02/16 01/08/16 01/16/16 01/18/16 1/22/16 01/24/16	78-64 83-58 58-55 78-40 89-42 67-73 63-57 66-69 61-53 71-53 71-53 71-53 71-45 81-85 75-47 84-67 92-74 68-56 85-70 85-70 85-70 85-70	W W W U U W W W W W W W W W W U U W W	FERNANDEZ, 4-3-1 5-7-0 12-4-0 DNP 11-10-2 2-7-0 4-4-1 7-3-0 2-8-1 2-6-0 5-7-0 4-7-0 2-8-1 6-13-0 9-12-1 0-7-0 14-9-0 13-11-1 10-12-1 2-8-2 4-11-0	WILLIAMS,L 0-0-0 D-1-0 DNP 8-2-4 9-2-2 DNP DNP DNP DNP DNP 0-0-0 2-0-0 DNP 1-0-0 DNP 1-0-0 DNP DNP DNP DNP 2-3-0 DNP 0-1-0	DAVIDSON,N 0-0-0 DNP 13-2-4 2-1-1 DNP DNP DNP DNP 0-0-0 2-1-1 DNP 0-0-0 2-1-1 DNP 0-0-0 DNP 0-0-0 DNP DNP 0-0-0 DNP	ADEKOYA,JU 8-7-1 4-4-0 20-8-1 6-3-1 9-2-0 6-4-0 2-3-2 3-3-0 2-3-2 6-6-0 4-6-0 3-4-0 3-5-1 4-4-0 3-5-1 4-4-0 8-6-1 6-5-2 12-1-0 2-3-0 4-1-1	PETERS,ALE 24-7-0 12-7-1 14-5-1 18-4-2 10-6-3 13-3-2 11-12-1 28-5-1 17-5-3 15-11-0 26-7-0 19-10-0 13-10-0 13-10-0 13-10-0 13-10-0 12-9-0 15-11-1 39-14-2 7-9-2 21-13-2 18-3-2 14-11-0 12-5-1	LEVINGSTON DNP DNP 4-4-0 2-4-1 DNP DNP DNP DNP 0-0-0 0-1-0 DNP 0-0-0 DNP 0-0-0 DNP 0-0-0 DNP 0-0-0 DNP 0-1-0 DNP 0-1-0 DNP 0-1-0 DNP 0-1-0 DNP	
IPFW IONA at Rhode Island IU KOKOMO TRINITY CHRISTIAN at Oregon at Oregon State at Ball State BELMONT at Indiana State at Chicago State MISSOURI STATE at Belmont UIC at Oakland at Detroit MILWAUKEE GREEN BAY at Youngstown State at Wright State	11/13/15 11/15/15 11/17/15 11/18/15 11/19/15 11-22-15 11/24/15 12/03/15 12/03/15 12/09/15 12/19/15 12/19/15 12/28/15 01/02/16 01/08/16 01/18/16 01/28/16 01/28/16	78-64 83-58 58-55 78-40 89-42 67-73 63-57 66-69 61-57 69-63 71-53 71-53 71-45 81-85 75-47 84-67 92-74 68-56 85-70 96-65 92-73 71-46 77-52	W W W U U U U U U U U U U U U U U U U U	FERNANDEZ, 4-3-1 5-7-0 12-4-0 DNP 11-10-2 2-7-0 4-4-1 7-3-0 2-8-1 2-6-0 5-7-0 4-7-0 2-8-1 6-13-0 9-12-1 0-7-0 14-9-0 14-9-0 14-9-0 13-11-1 10-12-1 2-8-2	WILLIAMS,L 0-0-0 DNP 8-2-4 9-2-2 DNP DNP DNP DNP DNP 0-0-0 2-0-0 DNP 1-0-0 DNP 1-0-0 DNP DNP DNP 2-3-0 DNP DNP	DAVIDSON,N 0-0-0 DNP 13-2-4 2-1-1 DNP DNP DNP DNP 0-0-0 2-1-1 DNP 0-0-0 2-1-1 DNP 0-0-0 DNP 0-0-0 DNP DNP 0-0-0 DNP 0-0-0 DNP 0-0-0 DNP 0-0-0 DNP 0-0-0 DNP 0-0-0	ADEKOYA,JU 8-7-1 4-4-0 20-8-1 6-3-1 9-2-0 6-4-0 2-3-2 3-3-0 2-3-2 6-6-0 4-6-0 3-4-0 3-5-1 4-4-0 4-8-0 8-6-1 6-5-2 12-1-0 2-3-0 4-1-1 7-5-1	PETERS,ALE 24-7-0 12-7-1 14-5-1 18-4-2 10-6-3 13-3-2 11-12-1 28-5-1 17-5-3 15-11-0 26-7-0 15-11-0 26-7-0 19-10-0 13-10-0 13-10-0 13-10-0 13-10-0 13-11-1 39-14-2 7-9-2 21-13-2 18-3-2 14-11-0 12-5-1 18-6-1	LEVINGSTON DNP DNP 4-4-0 2-4-1 DNP DNP DNP DNP 0-0-0 0-1-0 DNP 0-0-0 DNP 0-0-0 DNP DNP DNP DNP 0-1-0 DNP 0-1-0 DNP 0-1-0 DNP 0-1-0 DNP 0-1-0 0 DNP	
IPFW IONA at Rhode Island IU KOKOMO TRINITY CHRISTIAN at Oregon at Oregon State at Ball State BELMONT at Indiana State at Chicago State MISSOURI STATE at Belmont UIC at Oakland at Detroit MILWAUKEE GREEN BAY at Youngstown State at Wright State at Northern Kentucky CLEVELAND STATE YOUNGSTOWN STATE at UIC	11/13/15 11/15/15 11/17/15 11/18/15 11/19/15 11/24/15 11/28/15 12/03/15 12/03/15 12/09/15 12/19/15 12/19/15 12/19/15 12/28/15 01/02/16 01/08/16 01/10/16 01/18/16 1/22/16 01/28/16 01/30/16 02/06/16	78-64 83-58 58-55 78-40 89-42 67-73 63-57 69-63 71-53 71-53 71-53 71-45 81-85 75-47 84-67 92-74 68-56 85-70 96-65 62-73 71-46 77-52 97-68 73-55	W W W U U W W W W W W W W W W W W W W W	FERNANDEZ, 4-3-1 5-7-0 12-4-0 DNP 11-10-2 2-7-0 4-4-1 7-3-0 2-8-1 2-6-0 5-7-0 4-7-0 2-8-1 0-7-0 13-11-1 10-12-1 2-8-2 4-11-0 8-8-0 11-13-0 8-9-0	WILLIAMS,L 0-0-0 DNP 8-2-4 9-2-2 DNP DNP DNP DNP 0-0-0 DNP 0-0-0 DNP 1-0-0 DNP DNP DNP 0-0-0 DNP 1-0-0 DNP 0-0-0 DNP 0-0-0 0-0-0 0-0-0 0-0-0 0-1-0 0-0-0 0-	DAVIDSON,N 0-0-0 0-0-0 DNP 13-2-4 2-1-1 DNP DNP DNP DNP 0-0-0 2-1-1 DNP 0-0-0 2-1-1 DNP 0-0-0 2-1-1 DNP 0-0-0 DNP DNP DNP 0-0-0 DNP DNP 0-0-0 DNP 0-0-0 DNP 0-0-0 DNP 0-0-0 0-0-0 DNP 0-0-0 0-	ADEKOYA,JU 8-7-1 4-4-0 20-8-1 6-3-1 9-2-0 6-4-0 2-3-2 3-3-0 2-3-2 6-6-0 4-6-0 3-4-0 3-5-1 4-4-0 3-5-1 4-4-0 8-6-1 6-5-2 12-1-0 2-3-0 4-1-1 7-5-1 16-4-2 11-6-2	PETERS,ALE 24-7-0 12-7-1 14-5-1 18-4-2 10-6-3 13-3-2 11-12-1 28-5-1 17-5-3 15-11-0 26-7-0 19-10-0 13-10-0 13-10-0 13-10-0 13-10-0 13-11-1 39-14-2 7-9-2 21-13-2 18-3-2 14-11-0 12-5-1 18-6-1 18-7-0 15-7-0	LEVINGSTON DNP DNP 4-4-0 2-4-1 DNP DNP DNP DNP DNP 0-0-0 0-1-0 DNP 0-0-0 DNP 0-0-0 DNP 0-1-0 DNP DNP DNP DNP DNP DNP 0-1-0 DNP 0-1-0 DNP 0-1-0 DNP 0-1-0 DNP 0-1-0 DNP	
IPFW IONA at Rhode Island IU KOKOMO TRINITY CHRISTIAN at Oregon at Oregon State at Ball State BELMONT at Indiana State at Chicago State MISSOURI STATE at Belmont UIC at Oakland at Detroit MILWAUKEE GREEN BAY at Youngstown State at Wright State at UIC NORTHERN KENTUCKY	11/13/15 11/15/15 11/15/15 11/17/15 11/19/15 11/24/15 11/24/15 11/28/15 12/03/15 12/09/15 12/11/15 12/19/15 12/19/15 12/19/15 12/19/15 12/19/15 01/02/16 01/10/16 01/14/16 01/18/16 1/22/16 01/24/16 01/28/16 01/30/16 02/06/16 02/11/16	78-64 83-58 58-55 78-40 89-42 67-73 63-57 69-63 71-53 71-53 71-45 81-85 75-47 84-67 92-74 68-56 85-70 96-65 62-73 71-46 77-52 97-68 73-55 64-52	W W U U U U U U U U U U U U U U U U U U	FERNANDEZ, 4-3-1 5-7-0 12-4-0 DNP 11-10-2 2-7-0 4-4-1 7-3-0 2-8-1 2-6-0 5-7-0 4-7-0 2-8-1 6-13-0 9-12-1 0-7-0 14-9-0 13-11-1 10-12-1 2-8-2 4-11-0 8-8-0 11-13-0 8-9-0 0-6-0	WILLIAMS,L 0-0-0 DNP 8-2-4 9-2-2 DNP DNP DNP DNP DNP 0-0-0 2-0-0 DNP 1-0-0 DNP 1-0-0 DNP DNP 0-0-0 2-0-0 DNP 0-0-0 DNP 0-0-0	DAVIDSON,N 0-0-0 DNP 13-2-4 2-1-1 DNP DNP DNP DNP DNP 0-0-0 2-1-1 DNP 0-0-0 2-1-1 DNP 0-0-0 DNP DNP DNP DNP DNP DNP DNP DNP	ADEKOYA,JU 8-7-1 4-4-0 20-8-1 6-3-1 9-2-0 6-4-0 2-3-2 3-3-0 2-3-2 6-6-0 4-6-0 3-4-0 3-5-1 4-4-0 4-8-0 8-6-1 6-5-2 12-1-0 2-3-0 4-1-1 7-5-1 16-4-2 11-6-2 4-8-5	PETERS,ALE 24-7-0 12-7-1 14-5-1 18-4-2 10-6-3 13-3-2 11-12-1 28-5-1 17-5-3 15-11-0 26-7-0 19-10-0 13-10-0 13-10-0 13-10-0 15-11-1 39-14-2 7-9-2 21-13-2 18-3-2 14-11-0 12-5-1 18-6-1 18-7-0 15-7-0 9-9-0	LEVINGSTON DNP DNP 4-4-0 2-4-1 DNP DNP DNP DNP DNP 0-0-0 0-1-0 DNP 0-0-0 DNP DNP DNP DNP DNP DNP 0-0-0 DNP DNP 0-0-0 DNP 0-0-0 2-0-0 0-2-0 0 0-2-1 DNP	
IPFW IONA at Rhode Island IU KOKOMO TRINITY CHRISTIAN at Oregon at Oregon State at Ball State BELMONT at Indiana State at Chicago State MISSOURI STATE at Belmont UIC at Oakland at Detroit MILWAUKEE GREEN BAY at Youngstown State at Wright State at Northern Kentucky CLEVELAND STATE YOUNGSTOWN STATE at UIC NORTHERN KENTUCKY WRIGHT STATE	11/13/15 11/15/15 11/17/15 11/18/15 11/19/15 11/24/15 11/28/15 12/03/15 12/09/15 12/19/15 12/19/15 12/19/15 12/19/15 12/19/15 12/19/15 12/19/15 01/02/16 01/10/16 01/14/16 01/18/16 1/22/16 01/28/16 01/28/16 02/06/16 02/11/16 02/11/16	78-64 83-58 58-55 78-40 89-42 67-73 63-57 69-63 71-53 74-45 81-85 75-47 84-67 92-74 68-56 85-70 96-65 62-73 71-46 77-52 97-65 64-52 59-61	W W U U U U U U U U U U U U U U U U U U	FERNANDEZ, 4-3-1 5-7-0 12-4-0 DNP 11-10-2 2-7-0 4-4-1 7-3-0 2-8-1 2-8-1 2-8-1 2-8-1 2-8-1 0-7-0 4-7-0 2-8-1 0-13-0 9-12-1 0-7-0 14-9-0 13-11-1 10-12-1 2-8-2 4-11-0 8-8-0 11-13-0 8-9-0 0-6-0 0-5-0	WILLIAMS,L 0-0-0 DNP 8-2-4 9-2-2 DNP DNP DNP DNP DNP 0-0-0 2-0-0 DNP 1-0-0 DNP 1-0-0 DNP 1-0-0 DNP 0-0-0 DNP 0-0-0 DNP 0-0-0 DNP 0-0-0-0 0-0-0	DAVIDSON,N 0-0-0 DNP 13-2-4 2-1-1 DNP DNP DNP DNP DNP 0-0-0 2-1-1 DNP 0-0-0 2-1-1 DNP 0-0-0 DNP DNP DNP DNP DNP DNP 0-0-0 2-1-1 DNP 0-0-0 2-1-1 DNP 0-0-0 DNP DNP DNP DNP DNP DNP DNP DNP	ADEKOYA,JU 8-7-1 4-4-0 20-8-1 6-3-1 9-2-0 6-4-0 2-3-2 3-3-0 2-3-2 6-6-0 4-6-0 3-4-0 3-5-1 4-4-0 3-5-1 4-4-0 8-6-1 6-5-2 12-1-0 2-3-0 4-1-1 7-5-1 16-4-2 11-6-2 4-8-5 5-1-0	PETERS,ALE 24-7-0 12-7-1 14-5-1 18-4-2 10-6-3 13-3-2 11-12-1 28-5-1 17-5-3 15-11-0 26-7-0 19-10-0 13-10-0 13-10-0 13-10-0 15-11-1 39-14-2 7-9-2 21-13-2 18-3-2 14-11-0 12-5-1 18-6-1 18-7-0 15-7-0 9-9-0 14-6-3	LEVINGSTON DNP DNP 4-4-0 2-4-1 DNP DNP DNP DNP DNP 0-0-0 0-1-0 DNP 0-0-0 DNP 0-0-0 DNP 0-0-0 DNP 0-0-0 DNP 0-0-0 DNP 0-0-0 DNP 0-0-0 2-0-0 0-2-1 0 DNP 0-2-1 0 DNP	
IPFW IONA at Rhode Island IU KOKOMO TRINITY CHRISTIAN at Oregon at Oregon State at Ball State BELMONT at Indiana State at Chicago State MISSOURI STATE at Belmont UIC at Oakland at Detroit MILWAUKEE GREEN BAY at Youngstown State at Wright State at UIC NORTHERN KENTUCKY	11/13/15 11/15/15 11/15/15 11/17/15 11/19/15 11/24/15 11/24/15 11/28/15 12/03/15 12/09/15 12/11/15 12/19/15 12/19/15 12/19/15 12/19/15 12/19/15 01/02/16 01/10/16 01/14/16 01/18/16 1/22/16 01/24/16 01/28/16 01/30/16 02/06/16 02/11/16	78-64 83-58 58-55 78-40 89-42 67-73 63-57 69-63 71-53 71-53 71-45 81-85 75-47 84-67 92-74 68-56 85-70 96-65 62-73 71-46 77-52 97-68 73-55 64-52	W W U U U U U U U U U U U U U U U U U U	FERNANDEZ, 4-3-1 5-7-0 12-4-0 DNP 11-10-2 2-7-0 4-4-1 7-3-0 2-8-1 2-6-0 5-7-0 4-7-0 2-8-1 6-13-0 9-12-1 0-7-0 14-9-0 13-11-1 10-12-1 2-8-2 4-11-0 8-8-0 11-13-0 8-9-0 0-6-0	WILLIAMS,L 0-0-0 DNP 8-2-4 9-2-2 DNP DNP DNP DNP 0-0-0 2-0-0 DNP 0-0-0 2-0-0 DNP 1-0-0 DNP 0-0-0 DNP DNP DNP DNP DNP DNP DNP DNP	DAVIDSON,N 0-0-0 DNP 13-2-4 2-1-1 DNP DNP DNP DNP DNP 0-0-0 2-1-1 DNP 0-0-0 2-1-1 DNP 0-0-0 DNP DNP DNP DNP DNP DNP DNP DNP	ADEKOYA,JU 8-7-1 4-4-0 20-8-1 6-3-1 9-2-0 6-4-0 2-3-2 3-3-0 2-3-2 6-6-0 4-6-0 3-4-0 3-5-1 4-4-0 3-5-1 4-4-0 8-6-1 6-5-2 12-1-0 2-3-0 4-1-1 7-5-1 16-4-2 11-6-2 4-8-5 5-1-0 9-4-2 12-6-0	PETERS,ALE 24-7-0 12-7-1 14-5-1 18-4-2 10-6-3 13-3-2 11-12-1 28-5-1 17-5-3 15-11-0 26-7-0 19-10-0 13-10-0 12-9-0 15-11-1 39-14-2 7-9-2 21-13-2 18-3-2 14-11-0 12-5-1 18-6-1 18-7-0 15-7-0 9-9-0 14-6-3 15-10-0 16-14-0	LEVINGSTON DNP DNP 4-4-0 2-4-1 DNP DNP DNP DNP 0-0-0 0-0-0 0-1-0 DNP 0-0-0 DNP 0-0-0 DNP 0-0-0 DNP 0-0-0 DNP 0-1-0 DNP 0-1-0 DNP 0-1-0 DNP 0-1-0 DNP 0-1-0 DNP 0-1-0 DNP 0-2-1 DNP 0-2-1 DNP 0-2-1 DNP 0-0-0 DNP 0-0-0 DNP	
IPFW IONA at Rhode Island IU KOKOMO TRINITY CHRISTIAN at Oregon at Oregon State at Ball State BELMONT at Indiana State at Chicago State MISSOURI STATE at Belmont UIC at Oakland at Detroit MILWAUKEE GREEN BAY at Youngstown State at Wright State at Northern Kentucky CLEVELAND STATE YOUNGSTOWN STATE at UIC NORTHERN KENTUCKY WRIGHT STATE at Cleveland State OAKLAND DETROIT	11/13/15 11/15/15 11/17/15 11/17/15 11/19/15 11/24/15 11/24/15 12/03/15 12/03/15 12/09/15 12/11/15 12/19/15 12/28/15 01/02/16 01/08/16 01/10/16 01/18/16 01/24/16 01/28/16 01/28/16 01/20/16 02/11/16 02/11/16 02/19/16 02/19/16 02/21/16	78-64 83-58 58-55 78-40 89-42 67-73 63-57 69-63 71-53 74-45 81-85 75-47 84-67 92-74 68-50 85-70 85-70 85-70 85-70 85-70 85-75 64-52 97-68 73-55 64-52 59-643 86-84 90-74	W W W U U W W W W W W W W W W W W W W W	FERNANDEZ, 4-3-1 5-7-0 12-4-0 DNP 11-10-2 2-7-0 4-4-1 7-3-0 2-8-1 2-6-0 5-7-0 4-7-0 2-8-1 6-13-0 9-12-1 0-7-0 14-9-0 13-11-1 10-12-1 2-8-2 4-11-0 8-8-0 11-13-0 8-9-0 0-6-0 0-5-0 4-2-1 13-6-1 8-9-0	WILLIAMS,L 0-0-0 DNP 8-2-4 9-2-2 DNP DNP DNP DNP 0-0-0 2-0-0 DNP 0-0-0 2-0-0 DNP 1-0-0 DNP DNP DNP 0-0-0 DNP 0-1-0 DNP 0-1-0 2-0-0 DNP 0-1-0 DNP 0-1-0 DNP 0-1-0 DNP 0-1-0 DNP 0-1-0 DNP 0-0-0 DNP DNP DNP DNP DNP DNP DNP DNP	DAVIDSON,N 0-0-0 DNP 13-2-4 2-1-1 DNP DNP DNP DNP 0-0-0 2-1-1 DNP 0-0-0 2-1-1 DNP 0-0-0 DNP	ADEKOYA,JU 8-7-1 4-4-0 20-8-1 6-3-1 9-2-0 6-4-0 2-3-2 3-3-0 2-3-2 3-3-0 2-3-2 6-6-0 4-6-0 3-4-0 3-5-1 4-4-0 3-5-1 4-4-0 8-6-1 6-5-2 12-1-0 2-3-0 4-1-1 7-5-1 16-4-2 11-6-2 4-8-5 5-1-0 9-4-2 12-6-0 9-2-2	PETERS,ALE 24-7-0 12-7-1 14-5-1 18-4-2 10-6-3 13-3-2 11-12-1 28-5-1 17-5-3 15-11-0 26-7-0 19-10-0 13-10-0 13-10-0 13-10-0 13-10-0 13-10-0 13-10-0 13-10-0 13-10-0 13-10-0 13-10-0 12-9-0 13-11-1 39-14-2 7-9-2 21-13-2 18-3-2 14-11-0 12-5-1 18-6-1 18-7-0 15-7-0 9-9-0 14-6-3 15-10-0 16-14-0 32-11-2	LEVINGSTON DNP DNP 4-4-0 2-4-1 DNP DNP DNP DNP 0-0-0 0-1-0 DNP 0-0-0 DNP 0-0-0 DNP 0-0-0 DNP 0-0-0 DNP 0-1-0 DNP 0-1-0 DNP 0-1-0 DNP 0-1-0 DNP 0-1-0 DNP 0-1-0 DNP 0-1-0 DNP 0-1-0 DNP 0-1-0 DNP 0-0-0 0-2-1 DNP 0-0-0 0-2-1 DNP 0-0-0 0-2-1 DNP 0-0-0 0-0-0 0-2-1 DNP 0-0-0 0-0-0 0-2-1 DNP 0-0-0 0-2-1 DNP 0-0-0 0-2-1 DNP 0-0-0 0-2-1 DNP 0-0-0 0-2-1 DNP 0-0-0 0-2-1 DNP 0-0-0 0-2-1 DNP 0-0-0 0-2-1 DNP 0-0-0 0-2-1 DNP 0-0-0 0-2-1 DNP 0-0-0 0-2-1 DNP 0-0-0 0-2-1 DNP 0-0-0 0-2-1 DNP 0-0-0 0-2-1 DNP 0-0-0 0-2-1 DNP 0-2-0 0-2-1 DNP 0-2-0 0 DNP 0-0-0 0 DNP 0-1-0 DNP 0-0-0 DNP 0-1-0 DNP 0-0-0 DNP 0-0-0 DNP 0-1-0 DNP 0-0-0 0 0-0-0 DNP 0-0-0 DNP 0-0-0 0 0-0-0 DNP 0-0-0 0 0-2-1 DNP 0 DNP 0-0-0 0 0-2-1 0 DNP 0 DNP 0-0-0 0 0-2-1 0 DNP 0 DNP 0-0-0 0 0 0 0 0-0 0 0 0 0 0 0 0 0 0 0	
IPFW IONA at Rhode Island IU KOKOMO TRINITY CHRISTIAN at Oregon at Oregon State at Ball State BELMONT at Indiana State at Chicago State MISSOURI STATE at Belmont UIC at Oakland at Detroit MILWAUKEE GREEN BAY at Youngstown State at Wright State at Wright State at Northern Kentucky CLEVELAND STATE YOUNGSTOWN STATE at UIC NORTHERN KENTUCKY WRIGHT STATE at Cleveland State OAKLAND DETROIT at Milwaukee	11/13/15 11/15/15 11/15/15 11/17/15 11/19/15 11/24/15 11/24/15 12/03/15 12/03/15 12/09/15 12/11/15 12/19/15 12/28/15 01/02/16 01/08/16 01/10/16 01/16/16 01/18/16 01/28/16 01/28/16 01/20/16 02/11/16 02/11/16 02/19/16 02/19/16 02/21/16 2/26/16	78-64 83-58 58-55 78-40 89-42 67-73 63-57 66-69 61-57 69-63 71-53 71-53 71-53 71-53 71-45 81-85 75-47 84-67 92-74 68-56 85-65 62-73 71-46 77-52 97-68 73-55 64-52 59-61 66-84 90-74 80-76	W W W U W W W W W W W W W W W W W W W W	FERNANDEZ, 4-3-1 5-7-0 12-4-0 DNP 11-10-2 2-7-0 4-4-1 7-3-0 2-8-1 2-6-0 5-7-0 4-7-0 2-8-1 6-13-0 9-12-1 0-7-0 14-9-0 13-11-1 0-12-1 2-8-2 4-11-0 8-8-0 11-13-0 8-9-0 0-6-0 0-5-0 4-2-1 13-6-1 8-9-0 2-5-0	WILLIAMS,L 0-0-0 DNP 8-2-4 9-2-2 DNP DNP DNP DNP 0-0-0 2-0-0 DNP 0-0-0 2-0-0 DNP 0-0-0 DNP 0-1-0 DNP 0-1-0 2-3-0 DNP 0-1-0 2-3-0 DNP 0-1-0 2-3-0 DNP 0-1-0 DNP DNP 0-1-0 DNP DNP 0-1-0 DNP DNP 0-1-0 DNP DNP 0-1-0 DNP DNP DNP 0-1-0 DNP DNP DNP 0-1-0 DNP DNP DNP DNP DNP DNP DNP DNP	DAVIDSON,N 0-0-0 DNP 13-2-4 2-1-1 DNP DNP DNP DNP 0-0-0 2-1-1 DNP 0-0-0 2-1-1 DNP 0-0-0 DNP	ADEKOYA,JU 8-7-1 4-4-0 20-8-1 6-3-1 9-2-0 6-4-0 2-3-2 3-3-0 2-3-2 6-6-0 4-6-0 3-4-0 3-5-1 4-4-0 3-5-1 4-4-0 3-5-1 4-4-0 3-5-1 6-5-2 12-1-0 2-3-0 4-1-1 7-5-1 16-4-2 11-6-2 4-8-5 5-1-0 9-4-2 12-6-0 9-2-2 6-5-0	PETERS,ALE 24-7-0 12-7-1 14-5-1 18-4-2 10-6-3 13-3-2 11-12-1 28-5-1 17-5-3 15-11-0 26-7-0 19-10-0 13-10-0 13-10-0 13-10-0 13-10-0 13-10-0 13-10-0 13-10-0 13-10-0 13-10-0 13-10-0 12-5-1 18-6-1 18-6-1 18-7-0 15-7-0 9-9-0 14-6-3 15-10-0 16-14-0 32-11-2 23-6-2	LEVINGSTON DNP DNP DNP 2-4-10 2-4-1 DNP DNP DNP DNP 0-0-0 0-1-0 DNP 0-0-0 DNP 0-0-0 DNP 0-0-0 DNP 0-1-0 DNP 0-1-0 DNP 0-1-0 DNP 0-1-0 DNP 0-1-0 DNP 0-1-0 DNP 0-1-0 DNP 0-1-0 DNP 0-1-0 DNP 0-0-0 0-2-1 DNP 0-0-0 DNP 0-0-0 DNP	
IPFW IONA at Rhode Island IU KOKOMO TRINITY CHRISTIAN at Oregon at Oregon State at Ball State BELMONT at Indiana State at Chicago State MISSOURI STATE at Belmont UIC at Oakland at Detroit MILWAUKEE GREEN BAY at Youngstown State at Wright State at Northern Kentucky CLEVELAND STATE YOUNGSTOWN STATE at UIC NORTHERN KENTUCKY WRIGHT STATE at Cleveland State OAKLAND DETROIT at Milwaukee at Green Bay	11/13/15 11/15/15 11/17/15 11/18/15 11/19/15 11/24/15 11/28/15 12/03/15 12/03/15 12/19/15 12/19/15 12/19/15 12/19/15 12/19/15 12/28/15 01/02/16 01/08/16 01/10/16 01/18/16 1/22/16 01/28/16 01/28/16 02/19/16 02/19/16 02/19/16 02/19/16 02/28/16	78-64 83-58 58-55 78-40 89-42 67-73 63-57 69-63 71-53 71-53 71-45 81-85 75-47 84-67 92-74 68-56 85-70 96-65 62-73 71-46 77-52 97-68 73-55 64-52 59-61 66-43 86-84 90-74 80-76 70-68	W W U U U U U U U U U U U W W W W W W W	FERNANDEZ, 4-3-1 5-7-0 12-4-0 DNP 11-10-2 2-7-0 4-4-1 7-3-0 2-8-1 2-6-0 5-7-0 4-7-0 2-8-1 6-13-0 9-12-1 0-7-0 14-9-0 13-11-1 10-12-1 2-8-2 4-11-0 8-8-0 11-13-0 8-9-0 0-6-0 0-5-0 4-2-1 13-6-1 8-9-0 2-5-0	WILLIAMS,L 0-0-0 0-1-0 DNP 8-2-4 9-2-2 DNP DNP DNP DNP 0-0-0 2-0-0 DNP 0-0-0 2-0-0 DNP 0-0-0 DNP 0-0-0 DNP 0-0-0 DNP 0-0-0 DNP 0-1-0 2-3-0 0-0 0-0 0-0 0-0 0-0 0-0 0-0	DAVIDSON,N 0-0-0 0-0-0 DNP 13-2-4 2-1-1 DNP DNP DNP 0-0-0 2-1-1 DNP 0-0-0 2-1-1 DNP 0-0-0 DNP DNP DNP 0-0-0 DNP DNP DNP DNP DNP DNP DNP DNP	ADEKOYA,JU 8-7-1 4-4-0 20-8-1 6-3-1 9-2-0 6-4-0 2-3-2 3-3-0 2-3-2 6-6-0 4-6-0 3-4-0 3-5-1 4-4-0 3-5-1 4-4-0 8-6-1 6-5-2 12-1-0 2-3-0 4-1-1 7-5-1 16-4-2 11-6-2 4-8-5 5-1-0 9-4-2 12-6-0 9-2-2 6-5-0 5-5-2	PETERS,ALE 24-7-0 12-7-1 14-5-1 18-4-2 10-6-3 13-3-2 11-12-1 28-5-1 17-5-3 15-11-0 26-7-0 19-10-0 13-10-0 13-10-0 13-10-0 13-10-0 13-10-0 13-10-0 13-10-0 13-10-0 13-10-0 13-10-0 13-10-0 13-10-0 12-5-1 18-3-2 19-19-0 19-19-19-0 19-19-19-0 1	LEVINGSTON DNP DNP 4-4-0 2-4-1 DNP DNP DNP DNP DNP 0-0-0 0-1-0 DNP 0-0-0 DNP 0-0-0 DNP 0-1-0 DNP 0-1-0 DNP 0-1-0 DNP 0-1-0 DNP 0-1-0 DNP 0-1-0 DNP 0-1-0 DNP 0-1-0 DNP 0-1-0 DNP 0-1-0 DNP 0-1-0 DNP 0-0-0 DNP 0-0-0 DNP 0-0-0 DNP 0-0-0 DNP	
IPFW IONA at Rhode Island IU KOKOMO TRINITY CHRISTIAN at Oregon at Oregon State at Ball State BELMONT at Indiana State at Chicago State MISSOURI STATE at Belmont UIC at Oakland at Detroit MILWAUKEE GREEN BAY at Youngstown State at Wright State at Northern Kentucky CLEVELAND STATE at UIC NORTHERN KENTUCKY WRIGHT STATE at Cleveland State OAKLAND DETROIT at Milwaukee at Green Bay vs Green Bay TEXAS SOUTHERN	11/13/15 11/15/15 11/15/15 11/17/15 11/19/15 11/24/15 11/24/15 11/28/15 12/03/15 12/09/15 12/11/15 12/19/15 12/19/15 12/19/15 12/19/15 12/19/16 01/08/16 01/10/16 01/14/16 01/18/16 1/22/16 01/28/16 02/06/16 02/11/16 02/11/16 02/19/16 02/21/16 02/21/16 02/21/16 02/28/16 03/07/16 03/07/16 03/15/16	78-64 83-58 58-55 78-40 89-42 67-73 63-57 69-63 71-53 74-45 81-85 75-47 81-85 75-47 84-67 92-74 68-56 85-70 96-65 62-73 71-46 77-52 97-65 62-73 71-46 77-52 97-65 64-52 59-61 66-43 86-84 90-74 80-76 70-68 82-99 84-73	W W W U W W W W W W W W W W W W W W W W	FERNANDEZ, 4-3-1 5-7-0 12-4-0 DNP 11-10-2 2-7-0 4-4-1 7-3-0 2-8-1 2-8-1 2-8-1 2-8-1 2-8-1 0-7-0 4-7-0 2-8-1 0-12-1 0-7-0 14-9-0 13-11-1 10-12-1 2-8-2 4-11-0 8-8-0 11-13-0 8-9-0 0-6-0 0-5-0 4-2-1 3-6-1 8-9-0 2-7-1 2-8-1 3-6-1 8-9-0 2-7-1 3-6-1 8-9-0 2-7-1 3-6-1 8-9-0 2-7-1 3-6-1 8-9-0 2-7-1 2-8-0 2-7-1	WILLIAMS,L 0-0-0 DNP 8-2-4 9-2-2 DNP DNP DNP DNP DNP 0-0-0 2-0-0 DNP 1-0-0 DNP 1-0-0 DNP 0-0-0 DNP 0-0-0 DNP 0-1-0 2-0-0 0NP 0-1-0 2-0-0 0NP 0-1-0 2-0-0 0NP 0-1-0 2-0-0 0NP 0-1-0 2-0-0 0NP 0-0-0 DNP DNP DNP DNP DNP DNP DNP DNP	DAVIDSON,N 0-0-0 DNP 13-2-4 2-1-1 DNP DNP DNP DNP DNP 0-0-0 2-1-1 DNP 0-0-0 2-1-1 DNP 0-0-0 DNP DNP DNP DNP DNP DNP DNP DNP	ADEKOYA,JU 8-7-1 4-4-0 20-8-1 6-3-1 9-2-0 6-4-0 2-3-2 3-3-0 2-3-2 6-6-0 4-6-0 3-4-0 3-5-1 4-4-0 4-8-0 8-6-1 6-5-2 12-1-0 2-3-0 4-1-1 7-5-1 16-4-2 12-6-2 4-8-5 5-1-0 9-4-2 12-6-0 9-2-2 6-5-0 5-5-2 2-3-0 5-2-1	PETERS,ALE 24-7-0 12-7-1 14-5-1 18-4-2 10-6-3 13-3-2 11-12-1 28-5-1 17-5-3 15-11-0 26-7-0 19-10-0 13-10-0 13-10-0 15-11-1 39-14-2 7-9-2 21-13-2 18-3-2 14-11-0 12-5-1 18-6-1 18-7-0 15-7-0 9-9-0 14-6-3 15-10-0 15-7-0 9-9-0 14-6-3 15-10-0 15-7-0 9-9-0 14-6-3 15-10-0 16-14-0 32-11-2 23-6-2 25-15-25-25-25-25-25-25	LEVINGSTON DNP DNP DNP 4-4-0 2-4-1 DNP DNP DNP DNP 0-0-0 0-1-0 DNP 0-0-0 DNP 0-0-0 DNP 0-0-0 DNP 0-0-0 DNP 0-0-0 DNP 0-1-0 DNP 0-1-0 DNP 0-1-0 DNP 0-0-0 2-0-0 0-2-1 DNP 0-2-1 DNP 0-0-0 DNP 0-0-0 DNP 0-0-0 DNP DNP 0-0-0 DNP DNP 0-0-0 DNP DNP 0-0-0 DNP DNP 0-0-0 DNP DNP 0-0-0 DNP DNP 0-0-0 DNP DNP 0-0-0 DNP DNP 0-0-0 DNP DNP 0-0-0 DNP DNP DNP 0-0-0 DNP DNP DNP DNP DNP DNP DNP DNP DNP DNP	
IPFW IONA at Rhode Island IU KOKOMO TRINITY CHRISTIAN at Oregon at Oregon State at Ball State BELMONT at Indiana State at Chicago State MISSOURI STATE at Belmont UIC at Oakland at Detroit MILWAUKEE GREEN BAY at Youngstown State at Wright State at Northern Kentucky CLEVELAND STATE at UIC NORTHERN KENTUCKY WRIGHT STATE at Cleveland State OAKLAND DETROIT at Milwaukee at Green Bay vs Green Bay	11/13/15 11/15/15 11/15/15 11/17/15 11/19/15 11/24/15 11/28/15 12/03/15 12/09/15 12/19/15 12/19/15 12/19/15 12/28/15 01/02/16 01/10/16 01/18/16 01/24/16 01/24/16 01/24/16 01/24/16 01/24/16 01/24/16 02/11/16 02/11/16 02/19/16 02/19/16 02/19/16 02/19/16 02/19/16 02/19/16 02/19/16 02/19/16 02/19/16 02/19/16 02/28/16 03/07/16	78-64 83-58 58-55 78-40 89-42 67-73 63-57 69-63 71-53 71-53 71-45 81-85 75-47 84-65 75-47 84-65 85-70 96-65 62-73 71-46 85-70 96-65 62-73 71-46 85-70 96-65 62-73 71-46 87-52 97-68 73-55 64-52 59-61 66-43 86-84 90-74 80-76 80-76 80-76 80-76 80-76 80-74 80-76 80-76 80-76 80-76 80-74 80-76 80-74 80-76 80-74 80-76 80-74 80-76 80-74 80-76 80-74 80-76 80-74 80-76 80-74 80-76 80-74 80-76 80-74 80-76 80-74 80-76 80-74 80-76 80-77 80-76 80-77 80-76 80-77 80-77 80-77 80-77 80-77 80-76 80-770	W W W U U W W W W W W W W W W W W W W W	FERNANDEZ, 4-3-1 5-7-0 12-4-0 DNP 11-10-2 2-7-0 4-4-1 7-3-0 2-8-1 2-6-0 5-7-0 4-7-0 2-8-1 6-13-0 9-12-1 0-7-0 14-9-0 13-11-1 10-12-1 2-8-2 4-11-0 8-8-0 11-13-0 8-8-0 0-5-0 4-2-1 13-6-1 8-9-0 0-6-0 0-5-0 4-2-1 13-6-1 8-9-0 2-7-1 2-3-0 2-4-2	WILLIAMS,L 0-0-0 DNP 8-2-4 9-2-2 DNP DNP DNP DNP DNP 0-0-0 2-0-0 DNP 1-0-0 DNP 1-0-0 DNP 0-0-0 DNP 0-0-0 DNP 0-0-0 DNP 0-0-0 DNP 0-1-0 2-3-0 DNP 0-1-0 2-3-0 DNP 0-1-0 2-0-0 DNP 0-1-0 2-0-0 DNP 0-1-0 0-0-0 DNP 0-1-0 0-0-0 DNP 0-1-0 0-0-0 DNP 0-0-0-0 0-0-0 0-0-0 0-0-0 0-0-0 0-0-0 0-0-0-0 0-0-0 0-0-0 0-0-0 0-0-0 0-0-0 0-0-0 0-0-0 0-0-0-0 0-0-0 0-0-0 0-0-0 0-0-0 0-0-0 0-0-0 0-0-0 0-0	DAVIDSON,N 0-0-0 DNP 13-2-4 2-1-1 DNP DNP DNP DNP DNP 0-0-0 2-1-1 DNP 0-0-0 2-1-1 DNP 0-0-0 DNP DNP DNP DNP DNP DNP DNP DNP	ADEKOYA,JU 8-7-1 4-4-0 20-8-1 6-3-1 9-2-0 6-4-0 2-3-2 3-3.0 2-3-2 6-6-0 4-6-0 3-4-0 3-5-1 4-4-0 3-5-1 4-4-0 8-6-1 6-5-2 12-1-0 2-3.0 4-1-1 7-5-1 16-4-2 11-6-2 4-8-5 5-1-0 9-4-2 12-6-0 9-2-2 6-5-0 5-5-2 2-3-0	PETERS,ALE 24-7-0 12-7-1 14-5-1 18-4-2 10-6-3 13-3-2 11-12-1 28-5-1 17-5-3 15-11-0 26-7-0 19-10-0 13-10-0 13-10-0 15-11-1 39-14-2 7-9-2 21-13-2 18-3-2 14-11-0 12-5-1 18-6-1 18-7-0 9-9-0 14-6-3 15-70-0 9-9-0 14-6-3 15-10-0 16-14-0 32-11-2 23-6-2 25-15-2 32-12-0	LEVINGSTON DNP DNP DNP 4-4-0 2-4-1 DNP DNP DNP DNP DNP 0-0-0 0-1-0 DNP 0-0-0 0 DNP 0-0-0 DNP 0-0-0 DNP 0-0-0 DNP 0-0-0 DNP 0-0-0 2-0-0 0 2-0-0 0 DNP 0-0-0 DNP DNP DNP DNP DNP DNP DNP DNP DNP DNP	

2015-2016 Valparaiso Men's Basketball Valparaiso Game-by-Game Highs (as of Mar 24, 2016) All games

Opponent	Date	Score	Points	Rebounds	Assists	Steals	Blocked shots
IPFW	11/13/15	78-64	24-PETERS, Alec	7-ADEKOYA, Jubril PETERS, Alec SKARA, David	4-CARTER, Keith	3-CARTER, Keith	2-SKARA, David
IONA	11/15/15	83-58	17-WALKER, Tevonn	7-PETERS, Alec FERNANDEZ, Vashi HAMMINK, Shane	5-CARTER, Keith JOSEPH, Max	3-JOSEPH, Max PETERS, Alec	7-FERNANDEZ, Vas
at Rhode Island	11/17/15	58-55	14-PETERS, Alec	9-WALKER, Darien	2-WALKER, Tevonn CARTER, Keith	3-CARTER, Keith	2-FERNANDEZ, Vas
IU KOKOMO	11/18/15	78-40	20-ADEKOYA, Jubril	9-NICKERSON, E. Vi	5-JOSEPH, Max	4-WILLIAMS, Lexus	1-WALKER, Tevonn
TRINITY CHRISTIAN	11/19/15	89-42	20-WALKER, Darien	10-WALKER, Darien	3-CARTER, Keith	2-FERNANDEZ, Vas	1-CARTER, Keith
at Oregon	11-22-15	67-73	14-WALKER, Tevonn	FERNANDEZ, Vashi 7-FERNANDEZ, Vas CARTER, Keith	PETERS, Alec 4-HAMMINK, Shane	DAVIDSON, Nick 3-WALKER, Darien	FERNANDEZ, Vashi 4-FERNANDEZ, Vas
at Oregon State	11/24/15	63-57	15-HAMMINK, Shane WALKER, Tevonn		4-CARTER, Keith	3-HAMMINK, Shane	2-FERNANDEZ, Vas
at Ball State	11/28/15	66-69	28-PETERS, Alec	8-WALKER, Darien	4-CARTER, Keith NICKERSON, E. Vic		1-FERNANDEZ, Vas
BELMONT at Indiana State	12/03/15 12/09/15		17-PETERS, Alec 15-NICKERSON, E. V PETERS, Alec	8-FERNANDEZ, Vas 11-PETERS, Alec	3-PETERS, Alec 2-HAMMINK, Shane CARTER, Keith ADEKOYA, Jubril	2-NICKERSON, E. Vi 2-CARTER, Keith NICKERSON, E. Vic PETERS, Alec	2-FERNANDEZ, Vas 2-FERNANDEZ, Vas
at Chicago State	12/11/15	71-53	26-PETERS, Alec	7-FERNANDEZ, Vas PETERS, Alec	9-CARTER, Keith	4-CARTER, Keith	2-FERNANDEZ, Vas
MISSOURI STATE	12/19/15	74-45	19-PETERS, Alec	10-PETERS, Alec	7-CARTER, Keith	2-CARTER, Keith FERNANDEZ, Vashi WALKER, Tevonn	1-SKARA, David FERNANDEZ, Vashi WALKER, Darien
at Belmont	12/28/15	81-85	19-HAMMINK, Shane	10-PETERS, Alec	5-CARTER, Keith	3-CARTER, Keith	1-FERNANDEZ, Vas SKARA, David ADEKOYA, Jubril PETERS, Alec
UIC	01/02/16	75-47	15-CARTER, Keith	13-FERNANDEZ, Vas	5-WALKER, Tevonn	3-CARTER, Keith ADEKOYA, Jubril	6-FERNANDEZ, Vas
at Oakland	01/08/16	84-67	24-WALKER, Tevonn	12-FERNANDEZ, Vas	SKARA, David	1-CARTER, Keith PETERS, Alec ADEKOYA, Jubril	3-FERNANDEZ, Vas
at Detroit	01/10/16		39-PETERS, Alec	14-PETERS, Alec	7-CARTER, Keith	2-CARTER, Keith	3-FERNANDEZ, Vas
MILWAUKEE	01/14/16	68-56	14-FERNANDEZ, Vas	9-FERNANDEZ, Vas PETERS, Alec	3-WALKER, Tevonn	2-WALKER, Darien WALKER, Tevonn	2-FERNANDEZ, Vas
GREEN BAY	01/16/16	85-70	21-PETERS, Alec	13-PETERS, Alec	4-CARTER, Keith	1-WALKER, Tevonn CARTER, Keith PETERS, Alec WALKER, Darien SKARA, David HAMMINK, Shane	5-FERNANDEZ, Vas
at Youngstown State	01/18/16	96-65	18-WALKER, Darien PETERS, Alec	12-FERNANDEZ, Vas	3-SKARA, David WALKER, Tevonn	3-WALKER, Tevonn	3-FERNANDEZ, Vas
at Wright State	1/22/16	62-73	17-WALKER, Darien	11-PETERS, Alec	2-WALKER, Tevonn FERNANDEZ, Vashi HAMMINK, Shane CARTER, Keith		1-FERNANDEZ, Vas
at Northern Kentucky	01/24/16	71-46	16-CARTER, Keith	11-FERNANDEZ, Vas		2-WALKER, Tevonn	2-ADEKOYA, Jubril
CLEVELAND STATE	01/28/16	77-52	18-PETERS, Alec	8-FERNANDEZ, Vas	7-CARTER, Keith	1-NICKERSON, E. VI	5-FERNANDEZ, Vas

2015-2016 Valparaiso Men's Basketball Valparaiso Game-by-Game Highs (as of Mar 24, 2016) All games

Opponent	Date	Score	Points	Rebounds	Assists	Steals	Blocked shots
						CARTER, Keith ADEKOYA, Jubril PETERS, Alec JOSEPH, Max HAMMINK, Shane	
YOUNGSTOWN STATE	01/30/16	97-68	18-PETERS, Alec	13-FERNANDEZ, Vas	5-NICKERSON, E. Vi	1-WALKER, Tevonn NICKERSON, E. Vic SKARA, David PETERS, Alec JOSEPH, Max	2-FERNANDEZ, Vas
at UIC	02/06/16		15-PETERS, Alec	9-FERNANDEZ, Vas	8-CARTER, Keith	5-CARTER, Keith	6-FERNANDEZ, Vas
NORTHERN KENTUCKY	02/11/16	64-52	16-CARTER, Keith	9-PETERS, Alec	5-ADEKOYA, Jubril HAMMINK, Shane	4-ADEKOYA, Jubril	6-FERNANDEZ, Vas
WRIGHT STATE	02/13/16	59-61	14-PETERS, Alec	6-PETERS, Alec	6-CARTER, Keith	3-ADEKOYA, Jubril CARTER, Keith	3-FERNANDEZ, Vas
at Cleveland State	2/16/16	66-43	15-PETERS, Alec	10-PETERS, Alec	4-CARTER, Keith	1-HAMMINK, Shane SKARA, David JOSEPH, Max FERNANDEZ, Vashi WALKER, Darien WALKER, Tevonn PETERS, Alec	6-FERNANDEZ, Vas
OAKLAND	02/19/16	86-84	16-PETERS, Alec	14-PETERS, Alec	7-CARTER, Keith	1-CARTER, Keith NICKERSON, E. Vic HAMMINK, Shane	3-FERNANDEZ, Vas
DETROIT	02/21/16	90-74	32-PETERS, Alec	11-PETERS, Alec	8-CARTER, Keith	5-CARTER, Keith	5-FERNANDEZ, Vas
at Milwaukee	2/26/16	80-76	23-PETERS, Alec	7-FERNANDEZ, Vas WALKER, Darien	5-CARTER, Keith	3-CARTER, Keith	3-FERNANDEZ, Vas
at Green Bay	2/28/16	70-68	25-PETERS, Alec	15-PETERS, Alec	7-CARTER, Keith	2-CARTER, Keith	5-FERNANDEZ, Vas
vs Green Bay	03/07/16	92-99	32-PETERS, Alec	12-PETERS, Alec	5-CARTER, Keith	2-ADEKOYA, Jubril	2-PETERS, Alec FERNANDEZ, Vashi
TEXAS SOUTHERN	03/15/16	84-73	28-PETERS, Alec	10-FERNANDEZ, Vas	5-CARTER, Keith HAMMINK, Shane	2-CARTER, Keith	8-FERNANDEZ, Vas
FLORIDA STATE	03/17/16	81-69	26-PETERS, Alec	9-PETERS, Alec	6-CARTER, Keith	2-ADEKOYA, Jubril	1-FERNANDEZ, Vas PETERS, Alec
SAINT MARY'S	03/22/16	60-44	20-PETERS, Alec	8-PETERS, Alec HAMMINK, Shane	5-PETERS, Alec	2-CARTER, Keith HAMMINK, Shane	6-FERNANDEZ, Vas

Individual Career History

ADEKOYA, Jubril

			Total		3-Point		F-Throw	s		Rebo	ounds								Scorii	ng
Season	gp-gs	min/avg	fg-fga	pct	fg-fga	pct	ft-fta	pct	off	def	tot	avg	pf	fo	ast	to	blk	stl	pts	avg
2013-14	34-24	650/19.1	73-136	.537	5-29	.172	45-73	.616	24	93	117	3.4	73	2	43	43	2	15	196	5.8
2014-15	32-4	633/19.8	56-117	.479	1-3	.333	38-68	.559	50	84	134	4.2	73	0	21	29	8	17	151	4.7
2015-16	35-1	662/18.9	78-155	.503	18-31	.581	48-61	.787	41	107	148	4.2	83	3	34	48	11	28	222	6.3
TOTAL	101-29	1945/19.3	207-408	.507	24-63	.381	131-202	.649	115	284	399	4.0	229	5	98	120	21	60	569	5.6

CARTER, Keith

			Total		3-Poin	t	F-Throw	s		Rebo	ounds								Scori	ng
Season	gp-gs	min/avg	fg-fga	pct	fg-fga	pct	ft-fta	pct	off	def	tot	avg	pf	fo	ast	to	blk	stl	pts	avg
2012-13*	3-0	39/13.0	3-4	.750	2-2	1.000	1-3	.333	0	3	3	1.0	3	0	3	1	0	1	9	3.0
2013-14	22-4	407/18.5	43-101	.426	18-45	.400	22-33	.667	3	36	39	1.8	47	1	51	37	3	23	126	5.7
2014-15	24-17	662/27.6	74-161	.460	32-86	.372	21-31	.677	12	72	84	3.5	48	2	89	43	6	30	201	8.4
2015-16	34-34	978/28.8	119-289	.412	58-152	.382	53-87	.609	19	93	112	3.3	76	4	150	55	7	55	349	10.3
TOTAL	80-55	2047/25.6	236-551	.428	108-283	.382	96-151	.636	34	201	235	2.9	171	7	290	135	16	108	676	8.5
All*	83-55	2086/25.1	239-555	.431	110-285	.386	97-154	.630	34	204	238	2.9	174	7	293	136	16	109	685	8.3

* Statistics from prior team/school

						DAVIDSON, Nick														
			Total		3-Point		F-Throv	vs		Rebo	unds								Scorii	ng
Season	gp-gs	min/avg	fg-fga	pct	fg-fga	pct	ft-fta	pct	off	def	tot	avg	pf	fo	ast	to	blk	stl	pts	avg
2013-14	14-0	67/4.8	7-15	.467	2-5	.400	6-6	1.000	2	6	8	0.6	1	0	10	3	0	3	22	1.6
2014-15	15-1	94/6.3	8-22	.364	6-14	.429	6-6	1.000	3	5	8	0.5	3	0	6	6	0	3	28	1.9
2015-16	14-0	76/5.4	7-18	.389	2-8	.250	13-14	.929	1	4	5	0.4	6	0	6	1	0	3	29	2.1
TOTAL	43-1	237/5.5	22-55	.400	10-27	.370	25-26	.962	6	15	21	0.5	10	0	22	10	0	9	79	1.8

FERNANDEZ, Vashil

			Total		3-Point		F-Throw	s		Rebo	ounds								Scori	ng
Season	gp-gs	min/avg	fg-fga	pct	fg-fga	pct	ft-fta	pct	off	def	tot	avg	pf	fo	ast	to	blk	stl	pts	avg
2012-13	27-0	197/7.3	13-22	.591	0-0	.000	4-14	.286	10	28	38	1.4	29	0	4	18	14	2	30	1.1
2013-14	34-17	655/19.3	52-90	.578	0-0	.000	41-86	.477	53	120	173	5.1	101	7	6	36	58	13	145	4.3
2014-15	34-32	841/24.7	93-165	.564	0-0	.000	48-94	.511	78	123	201	5.9	94	2	11	32	98	15	234	6.9
2015-16	34-34	847/24.9	80-157	.510	0-0	.000	35-68	.515	96	156	252	7.4	105	3	16	44	111	15	195	5.7
TOTAL	129-83	2540/19.7	238-434	.548	0-0	.000	128-262	.489	237	427	664	5.1	329	12	37	130	281	45	604	4.7

					HAMMINK, Shane															
		1	Total	ĺ	3-Point		F-Throw	s		Rebo	unds								Scorii	ng
Season	gp-gs	min/avg	fg-fga	pct	fg-fga	pct	ft-fta	pct	off	def	tot	avg	pf	fo	ast	to	blk	stl	pts	avg
2012-13*	26-2	281/10.8	19-55	.345	5-22	.227	11-19	.579	24	19	43	1.7	29	0	20	20	3	4	54	2.1
2013-14*	21-0	121/5.8	9-16	.563	0-3	.000	2-7	.286	10	11	21	1.0	15	0	4	10	1	2	20	1.0
2015-16	33-8	717/21.7	107-205	.522	20-62	.323	59-74	.797	20	85	105	3.2	69	2	56	65	5	23	293	8.9
TOTAL	33-8	717/21.7	107-205	.522	20-62	.323	59-74	.797	20	85	105	3.2	69	2	56	65	5	23	293	8.9
All*	80-10	1119/14.0	135-276	.489	25-87	.287	72-100	.720	54	115	169	2.1	113	2	80	95	9	29	367	4.6

* Statistics from prior team/school

					JOSEPH, Max															
			Total		3-Point		F-Throw	is		Rebo	unds								Scorii	ng
Season	gp-gs	min/avg	fg-fga	pct	fg-fga	pct	ft-fta	pct	off	def	tot	avg	pf	fo	ast	to	blk	stl	pts	avg
2014-15	28-0	306/10.9	16-37	.432	4-12	.333	15-28	.536	9	19	28	1.0	31	1	31	27	3	8	51	1.8
2015-16	23-1	177/7.7	9-34	.265	2-14	.143	15-23	.652	8	15	23	1.0	18	0	17	11	0	12	35	1.5
TOTAL	51-1	483/9.5	25-71	.352	6-26	.231	30-51	.588	17	34	51	1.0	49	1	48	38	3	20	86	1.7

Individual Career History

LEVINGSTON SIMON, C.

			Total		3-Point	:	F-Throw	s		Rebo	unds								Scori	ng
Season	gp-gs	min/avg	fg-fga	pct	fg-fga	pct	ft-fta	pct	off	def	tot	avg	pf	fo	ast	to	blk	stl	pts	avg
2013-14*	8-0	18/2.3	0-2	.000	0-0	.000	0-0	.000	0	3	3	0.4	5	0	1	0	0	2	0	0.0
2015-16	11-0	41/3.7	4-6	.667	0-0	.000	0-0	.000	5	7	12	1.1	11	1	2	1	0	0	8	0.7
TOTAL	11-0	41/3.7	4-6	.667	0-0	.000	0-0	.000	5	7	12	1.1	11	1	2	1	0	0	8	0.7
All*	19-0	59/3.1	4-8	.500	0-0	.000	0-0	.000	5	10	15	0.8	16	1	3	1	0	2	8	0.4

* Statistics from prior team/school

						NICKERSON, E. Victor														
			Total	1	3-Point		F-Throws		Rebounds		Rebounds								Scorii	ng
Season	gp-gs	min/avg	fg-fga	pct	fg-fga	pct	ft-fta	pct	off	def	tot	avg	pf	fo	ast	to	blk	stl	pts	avg
2011-12*	30-4	506/16.9	30-93	.323	3-19	.158	29-53	.547	25	37	62	2.1	52	1	24	32	6	23	92	3.1
2012-13*	30-15	674/22.5	54-151	.358	11-47	.234	54-80	.675	22	57	79	2.6	60	1	34	50	4	20	173	5.8
2014-15	33-17	628/19.0	70-170	.412	13-43	.302	53-75	.707	18	53	71	2.2	60	1	64	68	5	23	206	6.2
2015-16	30-7	457/15.2	38-129	.295	6-38	.158	54-77	.701	17	51	68	2.3	60	0	36	45	2	15	136	4.5
TOTAL	63-24	1085/17.2	108-299	.361	19-81	.235	107-152	.704	35	104	139	2.2	120	1	100	113	7	38	342	5.4
All*	123-43	2265/18.4	192-543	.354	33-147	.224	190-285	.667	82	198	280	2.3	232	3	158	195	17	81	607	4.9

* Statistics from prior team/school

						PETERS, Alec														
			Total		3-Point		F-Throws		Rebounds		Rebounds								Scori	ng
Season	gp-gs	min/avg	fg-fga	pct	fg-fga	pct	ft-fta	pct	off	def	tot	avg	pf	fo	ast	to	blk	stl	pts	avg
2013-14	34-34	1006/29.6	154-314	.490	57-149	.383	68-88	.773	33	131	164	4.8	75	0	49	65	5	29	433	12.7
2014-15	34-34	1039/30.6	195-399	.489	83-178	.466	97-117	.829	64	163	227	6.7	67	0	42	49	11	24	570	16.8
2015-16	35-35	1112/31.8	212-415	.511	87-194	.448	138-162	.852	90	204	294	8.4	73	0	42	56	11	24	649	18.5
TOTAL	103-103	3157/30.7	561-1128	.497	227-521	.436	303-367	.826	187	498	685	6.7	215	0	133	170	27	77	1652	16.0

			Total		3-Point		F-Throw	F-Throws		Rebounds									Scori	ng
Season	gp-gs	min/avg	fg-fga	pct	fg-fga	pct	ft-fta	pct	off	def	tot	avg	pf	fo	ast	to	blk	stl	pts	avg
2014-15	34-1	673/19.8	66-140	.471	14-48	.292	38-47	.809	28	80	108	3.2	64	4	60	46	10	20	184	5.4
2015-16	27-13	534/19.8	61-138	.442	18-57	.316	32-43	.744	32	48	80	3.0	57	3	42	32	8	10	172	6.4
TOTAL	61-14	1207/19.8	127-278	.457	32-105	.305	70-90	.778	60	128	188	3.1	121	7	102	78	18	30	356	5.8

		1	Total		3-Point		F-Throws		Rebound		Rebounds								Scori	ng
Season	gp-gs	min/avg	fg-fga	pct	fg-fga	pct	ft-fta	pct	off	def	tot	avg	pf	fo	ast	to	blk	stl	pts	avg
2014-15	34-29	924/27.2	129-333	.387	53-147	.361	53-83	.639	31	124	155	4.6	52	0	60	56	10	26	364	10.7
2015-16	34-16	695/20.4	98-251	.390	38-113	.336	39-52	.750	28	98	126	3.7	52	1	37	37	3	20	273	8.0
TOTAL	68-45	1619/23.8	227-584	.389	91-260	.350	92-135	.681	59	222	281	4.1	104	1	97	93	13	46	637	9.4

					WALKER, Tevonn															
			Total		3-Point		F-Throws		Rebounds		ounds								Scori	ng
Season	gp-gs	min/avg	fg-fga	pct	fg-fga	pct	ft-fta	pct	off	def	tot	avg	pf	fo	ast	to	blk	stl	pts	avg
2014-15	34-33	920/27.1	119-268	.444	27-79	.342	84-117	.718	37	78	115	3.4	62	0	57	52	3	37	349	10.3
2015-16	29-26	663/22.9	93-233	.399	27-87	.310	52-80	.650	26	72	98	3.4	74	2	48	38	3	24	265	9.1
TOTAL	63-59	1583/25.1	212-501	.423	54-166	.325	136-197	.690	63	150	213	3.4	136	2	105	90	6	61	614	9.7

					WILLIAMS, Lexus															
			Total		3-Point		F-Throw	s	Rebounds										Scorii	ng
Season	gp-gs	min/avg	fg-fga	pct	fg-fga	pct	ft-fta	pct	off	def	tot	avg	pf	fo	ast	to	blk	stl	pts	avg
2013-14	34-23	796/23.4	71-187	.380	28-83	.337	52-66	.788	12	58	70	2.1	70	2	81	59	3	35	222	6.5
2015-16	15-0	91/6.1	9-28	.321	3-17	.176	3-5	.600	3	8	11	0.7	11	0	6	4	0	6	24	1.6
TOTAL	49-23	887/18.1	80-215	.372	31-100	.310	55-71	.775	15	66	81	1.7	81	2	87	63	3	41	246	5.0