2015-16



Valparaiso University Men's Basketball

Contact: AARON LEAVITT Aaron.Leavitt@valpo.edu Office: 219.464.6953 Cell: 219.476.6680 www.valpoathletics.com

Valpo Sports Media Relations Athletics-Recreation Center 1009 Union Street Valparaiso IN 46383

2015-16 Schedule and Results

_2013	10 ochicadic ana	
Date	Opponent	Time/Result
Nov. 3	Indianapolis (exhibition)	W 75-67
Nov. 13	IPFW	W 78-64
Nov. 15	Iona!	W 83-58
Nov. 17	at Rhode Island	W 58-55
Nov. 18	IU Kokomo!	W 78-40
Nov. 19	Trinity Christian!	W 89-42
Nov. 22	at #25/rv Oregon	L 73-67
Nov. 24	at Oregon State!	W 63-57
Nov. 28	at Ball State	L 69-66
Dec. 3	Belmont	W 61-57
Dec. 9	at Indiana State	W 69-63
Dec. 11	at Chicago State	W 71-53
Dec. 19	Missouri State	W 74-45
Dec. 28	at Belmont	L 85-81
Jan. 2	UIC *	W 75-47
Jan. 8	at Oakland *	W 84-67
Jan. 10	at Detroit *	W 92-74
Jan. 14	Milwaukee *	W 68-56
Jan. 16	Green Bay *	W 85-70
Jan. 18	at Youngstown State *	W 96-65
Jan. 22	at Wright State *	L 73-62
Jan. 24	at Northern Kentucky *	W 71-46
Jan. 28	Cleveland State *	W 77-52
Jan. 30	Youngstown State *	W 97-68
Feb. 6	at UIC *	W 73-55
Feb. 11	Northern Kentucky *	W 64-52
Feb. 13	Wright State *	L 61-59
Feb. 16	at Cleveland State *	W 66-43
Feb. 19	Oakland *	W 86-84
Feb. 21	Detroit *	W 90-74
Feb. 26	at Milwaukee *	W 80-76 (ot)
Feb. 28	at Green Bay *	W 70-68
Mar. 7	vs. Green Bay #	L 99-92 (ot)
Mar. 15	Texas Southern \$	8:15 p.m.

All times Central.

Home games in bold and played at Athletics-Recreation Center.

- ! Beaver Showcase (Campus sites)
- # Horizon League Championship (Detroit, Mich.)
 - \$ 2016 Postseason NIT (Campus Sites)
 - * indicates Horizon League game

Valparaiso (26-6, 16-2 Horizon) Game #33 - Tuesday, March 15 - 8:15 p.m. Texas Southern (18-14, 16-2 SWAC) First Round - 2016 Postseason NIT Athletics-Recreation Center (5,000) - Valparaiso, Ind.

Next Up in Crusader Basketball: The Valparaiso University men's basketball team earned a berth into the postseason for the sixth straight year and will appear in the Postseason NIT for the third time in program history, as the Crusaders received a one seed and will host eighth-seeded Texas Southern in first-round action Tuesday evening at the ARC at 8:15 p.m.

Last Time Out: It seemed like destiny would again be on the side of Valparaiso last Monday evening in its Horizon League Men's Basketball Championship semifinal game versus Green Bay in Detroit, Mich., as Jubril Adekoya hit Alec Peters with a 80-foot baseball pass for a game-tying layup with 0.5 seconds to play in regulation. But the Phoenix would prevail in overtime, out-scoring Valpo 20-13 in the extra session as the Crusaders fell 99-92.

Following the Crusaders: *Video* – ESPN3 – Jordan Bernfield (PxP) and Mark Adams (Color)

Radio – WVUR (95.1 FM, Valparaiso) - Todd Ickow (PxP), David Huseman (Color) and Brandon Vickrey (Sidelines)

Links for the video, audio and live stats will be available at ValpoAthletics.com.

Head Coach Bryce Drew: Bryce Drew (120-48) is in his fifth season at the helm of the Crusader men's basketball program in 2015-16. In his first five years, Drew has led Valpo to four Horizon League regular season titles, two Horizon League tournament championships and five postseason berths, including a pair of NCAA Tournament appearances. The 2012, 2015 and 2016 HL Coach of the Year, Drew ascended to the head coaching position on May 17, 2011 after spending six seasons as an assistant and associate head coach with the Crusaders.

Series Notes: Tuesday will be the first meeting all-time between the Valpo and Texas Southern men's basketball programs. The Crusaders have played just two current SWAC schools in program history, winning 70-68 over Mississippi Valley State in December of 1986 and defeating Arkansas-Pine Bluff last season at Central Michigan's tournament, 59-46.



@ValpoBasketball #ValpoGameday #GoValpo



Valpo Men's Basketball





Contact: AARON LEAVITT Aaron.Leavitt@valpo.edu Office: 219.464.6953 Cell: 219.476.6680 www.valpoathletics.com

Valpo Sports Media Relations Athletics-Recreation Center 1009 Union Street Valparaiso IN 46383

@ValpoBasketball...

- ...in the @HorizonLeague preseason projections
- Valpo was picked to win the Horizon League in preseason polling, earning 36 of the 43 first-place votes.
- With the regular season title this year, the Crusaders have not finished worse than their preseason projection in the last six years.
- Junior Alec Peters was named to the preseason First Team All-League for a second straight season.
- Seniors Vashil Fernandez and Darien Walker and sophomore Tevonn Walker all earned spots on the preseason Second Team.

...notes from Green Bay tournament game

- The Crusaders lost in the semifinals of the Horizon League Championship for the first time in their four years as a number one seed in the tournament.
- Valpo forced overtime on an 80-foot baseball pass from Jubril Adekoya to Alec Peters for a layup with 0.5 seconds remaining in regulation.
- The Crusaders rallied from down six points with 1:11 to play in regulation to force overtime.
- Peters led Valpo with his fifth double-double in the Crusaders' last six games, posting 32 points and 12 rebounds.
- Peters matched his career high with 13 made free throws, going 13-of-14 from the foul line.
- Valpo shot just 38.4% from the field and 31% from 3-point range, versus 46.6% and 54.5%, respectively, for Green Bay.
- The Crusaders out-rebounded the Phoenix by a 49-38 margin, pulling down 21 offensive rebounds.
- David Skara returned from injury to record 10 points and five rebounds in 21 minutes of action.

Heading to the Postseason Again

- With the Horizon League regular season title, the Crusaders secured a berth in the postseason NIT.
- Valpo was one of the 'First Four Out' of the NCAA Tournament, assuring the Crusaders a one seed in the NIT.
- This year is the sixth straight season Valpo will appear in postseason play and the 15th time in the last 21 years.
- Every four-year senior class since the 1995 class has made at least one postseason trip.

Crusader Postseason History

- Valpo is looking for its first win in the NIT in its third appearance in the tournament the Crusaders previously lost at Iowa in 2003 and lost at Miami in 2012.
- The Crusaders' last postseason victory came in the first round of the 2008 CBI, when Valpo won at Washington.
- Valpo also owns a pair of wins in the 1998 NCAA Division I Men's Basketball Championship, and also won postseason games in 1938, 1962 (2), 1966, 1967 (2), 1969 and 1973.

Champions Again

- Valpo clinched a share of the Horizon League league regular season crown with the home win over Oakland, and secured the outright title two days later with the win over Detroit.
- The sweep of the Wisconsin road trip to close the year gave the Crusaders a 16-2 record in Horizon League play.
- Valpo won the regular season crown by three games the first Horizon League team to claim the title by three games or more since the undefeated 2009-10 Butler squad.

- The Crusaders have now won four outright regular season titles in Bryce Drew's five years at the helm.
- Valpo has now claimed its conference regular season title in 13 of the last 22 seasons the Crusaders now have 16 regular season league titles total in program history.

Four in Five Years

- Valpo's stretch of four regular season titles in five years puts the Crusaders among the top spans of results in Horizon League history.
- Xavier won six regular season championships in an eight-year stretch, including five in six years (1987-88; 89-90; 90-91; 92-93; 93-94; 94-95).
- Butler won four straight regular season titles (1999-2003) and then had another five-year string of championships (2006-2011).

All-League Honorees

- Three Crusaders were honored with Horizon League postseason awards, all of whom earned repeat accolades.
- Head coach Bryce Drew earned Coach of the Year honors for the third time in his career (2011-12; 2014-15).
- Drew joins Pete Gillen, Jim Crews, Barry Collier, Bruce Pearl and Todd Lickliter as the only coaches to be named Horizon League Coach of the Year at least three times.
- Senior Vashil Fernandez was named Defensive Player of the Year for a second straight year the first player in league history to earned the honor twice and also repeated as a member of the league's All-Defensive Team.
- Junior Alec Peters was named a First Team All-Horizon League selection for the second straight season.

Peters Closing With a Flourish

- Junior forward Alec Peters has been at his best for the Crusaders in the last three weeks.
- Over the last three weeks, Peters has posted five double-doubles in six games and is averaging 23.8 points and 11.3 rebounds per game on .543/.475/.878 shooting.
- Peters was named a USBWA All-District V honoree one of just 91 honorees nationwide and was also a member of the Horizon League All-Tournament Team.
- Peters was named CBS Sports National Player of the Week Feb. 22 the first player in program history to earn the honor from CBS Sports and was chosen as American Sports Network National Player of the Week Feb. 29.
- Peters earned Horizon League Player of the Week honors from both the league office and College Sports Madness both weeks.
- With his last three weeks, Peters has moved into Valpo's single-season top-10 charts in both scoring and rebounding the only player in Crusader history to rank in the top-10 in both categories for the same season.

Rolling in the Wins

- This year's Crusader team reached 20 victories with the win at UIC the 19th team in Valpo men's basketball history to win at least 20 games and the fourth under Bryce Drew.
- The victory in the regular season finale at Green Bay was Valpo's 26th of the season, just the third time in program history the Crusaders have won at least 26 games.
- Last year's squad won a school-record 28 wins, while the 2012-13 team finished 26-8.
- Valpo enters the postseason with 26 wins, one of just 26 programs in the nation with 26 or more victories through the end of league tournaments.





Contact: AARON LEAVITT Aaron.Leavitt@valpo.edu Office: 219.464.6953 Cell: 219.476.6680 www.valpoathletics.com

Valpo Sports Media Relations Athletics-Recreation Center 1009 Union Street Valparaiso IN 46383

Horizon League Standings

(through end of regular season)

Н	lorizon	Ü	Overall	
<u>Team</u>	W-L	Pct.	W-L	Pct.
Valparaiso	16-2	.889	26-6	.813
Oakland	13-5	.722	21-11	.656
Wright State	13-5	.722	22-13	.629
Green Bay	11-7	.611	23-12	.657
Milwaukee	10-8	.556	20-13	.606
Detroit	9-9	.500	16-15	.516
Youngstown State	6-12	.333	11-21	.344
Northern Kentucky	5-13	.278	9-21	.300
Cleveland State	4-14	.222	9-23	.281
UIC	3-15	.167	5-25	.167

Horizon League in the Postseason

NCAA

Friday, March 18

(14) Green Bay vs. (3) Texas A&M, 6:20 p.m.

NIT

Tuesday, March 15

(8) Texas Southern at (1) Valparaiso, 8:15 p.m.

Challenging League Records

- This year's Crusaders have already broken a number of Horizon League records and are in position to potentially set a few others.
- Valpo set the league record for rebounds in league-only play against Detroit, surpassing 2008-09 Milwaukee's previous record of 689 the Crusaders closed out the league slate with 785 rebounds in league play.
- With the end of the regular season, the Crusaders set new league records for (Valpo final mark in parentheses):
- League-only scoring margin, +13.2, 2009-10 Butler (+14.7)
- League-only rebounding average, 43.2, 1981-82 Loyola (43.6)
- League-only rebounding margin, +11.1, 1986-87 Loyola (+13.0)
- Other records the Crusaders could challenge include (Valpo current mark in parentheses):
- Overall scoring margin, +12.6, 2001-02 Butler (+13.6)
- Overall rebounding average, 41.8, 1990-91 Dayton (42.1)
- Overall rebounding margin, +10.4, 1989-90 Xavier (+9.9)

Glance at the Rankings

- Valpo received three votes in the AP top-25 poll this week, the eighth time in the last nine weeks the Crusaders have received votes, and have received votes in the coaches top-25 poll seven times.
- The Crusaders have received votes in 10 editions of the AP poll this season and picked up 30 points Jan. 18 their highest total of points ever in the AP poll.
- The Crusaders earned a season-high 16 points in the Jan. 18 poll, their highest regular-season tally in poll history (Valpo finished ranked #23 in the postseason poll in 1998).
- As of Sunday, Valpo ranked 49th in the nation in RPI.
- Following the win over Detroit and subsequent results, the Crusaders moved up to #18 in Ken Pomeroy's rankings their high-water mark this season.
- As of Sunday, Valpo ranks #36 in the KenPom ratings, #40 in the KPI ratings and #42 in ESPN's BPI ratings.
- Valpo closed last season at #61 in the KenPom ratings its highest yearend ranking was back in 2001-02 (#51).

Getting It Done With Defense

- One of the best defensive teams in the nation last season, the Crusaders have been even stronger defensively this season.
- As of Sunday, Valpo ranked 10th in the nation in Ken Pomeroy's adjusted defensive efficiency.
- In traditional stats, Valpo ranks ninth nationally in scoring defense (62.2 ppg) and third in field goal percentage defense (38.1%).
- Valpo has held 12 Division I opponents to one of their three worst offensive efficiencies of the season.
- Valpo has given up 47 or fewer points six times this season the first time the program has done that in one season since the 1946-47 campaign.
- Anchoring the defense is senior center Vashil Fernandez, who owns a school-record 266 career blocked shots.

Media Relations Information

Requests to cover home men's basketball games should be made through Aaron Leavitt, Assistant Director of Athletics for Media Relations, by contacting 219.464.6953 or Aaron.Leavitt@valpo.edu . Press row seating is available at the ARC for working media only. Updated statistics and notes from both schools will be available in the media room.

During the week, all player and coach interview requests should be directed to Aaron Leavitt. Media planning to attend practice should call ahead to confirm practice time. Game-day interviews prior to the contest are not permitted. Coach Drew and requested players will be available following the game in the media room.





Contact: AARON LEAVITT Aaron.Leavitt@valpo.edu Office: 219.464.6953 Cell: 219.476.6680 www.valpoathletics.com Valpo Sports Media Relations Athletics-Recreation Center 1009 Union Street Valparaiso IN 46383

Crashing the Glass

- Combined with their stellar defense has been a tremendous effort on the glass, as Valpo currently ranks sixth nationally with a +9.9 rebound margin.
- Valpo's +31 advantage at Youngstown State was its best against a Division I opponent in at least two decades.
- The Crusaders held the advantage on the glass in 17 of 18 Horizon League games, including a double-figure advantage $11 \, {\rm times}$.
- Valpo finished league play with an average edge on the boards of +12.9, while Alec Peters (9.2 rpg) and Vashil Fernandez (8.4 rpg) ranked 2-4 in the league in rebounding in league-only action.

Continued Success Within the League

- Valpo has been strong within Horizon League play since joining the league prior to the 2007-08 season.
- The Crusaders own a league record of 101-55 (.647) in nine years as a Horizon League member and have had just one sub-.500 season in league play.
- Valpo has captured four of the last five Horizon League regular season titles.
- In Bryce Drew's fifth season at the helm, the Crusaders are 65-19 (.774) within Horizon League play.

Look at the Record Book

- Both senior Vashil Fernandez and junior Alec Peters are moving up the Crusader record books in a number of categories.
- Beyond his school-record block total (now at 266 total blocks), Fernandez also is tied for 13th in Crusader history with 641 career rebounds.
- Meanwhile, Peters is closing in on sixth place in Valpo history in career scoring, as he enters Tuesday's game with 1,578 career points just 13 points behind Ryan Broekhoff.
- Peters also ranks second in 3-point % (43.6%), fourth in 3-pointers made (220), seventh in free throw % (82.7%) and 11th in rebounding (661, just one shy of Darryl Ashby for 10th).
- In addition, senior Keith Carter moved into Valpo's all-time top-20 in assists at UIC and now ranks 18th in Crusader history with 277 career assists.
- With his two blocks last time out, Fernandez has 96 blocks this season
- second on the single-season charts, behind only his 98-block mark from last year.
- Peters has scored 575 points this year, seventh-most in a year in program history and just two behind Dan Oppland's 2004-05 campaign for sixth.
- He has already grabbed 270 rebounds as well, good for ninth in a single year, and has hit 80 3-pointers, eighth-most in a single season.
- Carter is just one steal and six assists outside of the respective top-10s in Crusader single-season history as well.

What's Back This Season

- If you said "everything", you'd be close the Crusaders return nearly all their players from last year's record-setting squad.
- 10 of last year's 11 letterwinners returned for Valpo in 2015-16, comprising 98.8% of its scoring and rebounding and 98.3% of its minutes played from last year's squad.
- Forward David Chadwick, who averaged 2.3 points and 1.3 rebounds per game in 12 appearances last year, was the only loss from last season.

High Praise Entering the Year

- With the glut of returnees from last year's team, the Crusaders were on the receiving end of high praise from a myriad of national outlets entering the season.
- ESPN.com, SI.com, NBCSports.com, NCAA.com and CBSSports.com all listed Valpo at or near the top of their respective top mid-major teams during the preseason.

- The Crusaders were #35 in Ken Pomeroy's preseason ratings and were ranked #41 entering the year by CBSSports.com.
- Valpo picked up five points in the preseason AP Top 25 poll.
- Individually, head coach Bryce Drew was tabbed one of 10 Coaches on the Rise by CBSSports.com's Jon Rothstein.
- Vashil Fernandez was listed among the nation's top-seven rim protectors by NCAA.com.
- Alec Peters is one of 20 players on the watch list for the Karl Malone Award, presented to the nation's top power forward, and is also on the watch list for the Lou Henson Award.

The International Flavor

- This year's squad continues the international pipeline that Valpo has cultivated over the past two decades.
- The Crusaders boast five international players on this year's roster from four different countries.
- Represented are Canada (Joseph, T. Walker), Croatia (Skara), Jamaica (Fernandez) and Netherlands (Hammink).
- Over the past two decades, Valpo has welcomed 31 international players from 18 different countries.

NBA Lineage

- Three members of this year's Crusader roster boast fathers who played at the highest level of pro basketball in the NBA.
- Most notably, Derrik Smits' father, Rik, played 12 seasons with the Indiana Pacers and was an All-Star.
- Chandler Levingston Simon's father, Cliff Levingston, was an 11-year NBA vet who won two titles with the Chicago Bulls.
- Shane Hammink's father, Geert, was a 1993 first-round draft pick who played parts of three seasons in the NBA.

Brvce Drew

- Bryce Drew is in his fifth season as head coach of @ValpoBasketball and is in his 11th season overall on the coaching staff.
- Drew was named HL Coach of the Year in 2014-15, leading Valpo to a school-record 28 victories and the league regular season and tournament titles
- In 2013-14, Drew led the Crusaders to 18 wins and their fourth straight postseason berth.
- In 2012-13, Drew guided Valpo to its second straight regular season title, its first tournament title and a then-school record 26 wins.
- Drew was named Horizon League Coach of the Year in 2011-12 in his first season as head coach, winning 22 games and the league regular season title.
- Drew was the first Crusader men's basketball Coach of the Year since 2001-02, when dad Homer won the honor in the Mid-Con.
- Drew ranks second among head coaches in program history in career wins.
- Prior to coaching, Drew spent seven seasons playing professionally, including six seasons in the NBA.
- Drew was a two-time Mid-Con MVP in his playing days with Valparaiso, helping the team to three NCAA tournament appearances.
- Drew hit "The Shot", a buzzer-beating 3-pointer in the first round of the 1998 NCAA tournament, to lift the Crusaders over Ole Miss.
- "The Shot" was named one of the top-35 All-Time Madness Moments by the NCAA as part of the celebration of 75 Years of March Madness.

#DrewFamilyDynasty

- Bryce is the third member of the Drew family to serve as head coach of the Valpo program.
- Father Homer was head coach from 1988-2002, and then returned to lead Valpo from 2003-11.



Contact: AARON LEAVITT Aaron.Leavitt@valpo.edu Office: 219.464.6953 Cell: 219.476.6680 www.valpoathletics.com

Valpo Sports Media Relations Athletics-Recreation Center 1009 Union Street Valparaiso IN 46383

- Brother Scott (current head coach of Baylor) led the Crusaders during the 2002-03 season after nine seasons as an assistant under Homer.
- A Drew has been at the helm of the Crusaders for the last 27 years.
- The Drew family has combined to lead Valpo to 511 victories and 14 postseason appearances.
- Overall, the trio of Drews owns 1,030 collegiate victories over a combined 47 seasons of head coaching.

#CoachesWhoCanPlay

- Valpo boasts one of the nation's highest-scoring staffs, as a trio of coaches combined for 4,211 points during their D-I careers.
- Head coach Bryce Drew scored 2,142 points during his four-year career with the Crusaders.
- Assistant coach Roger Powell Jr. tallied 1,178 points during his four-year career with Illinois.
- Assistant coach Matt Lottich poured in 891 points over his four-year career at Stanford.
- Assistant coach Luke Gore also played collegiately at NAIA Bethel [Tenn.] College.

Alec Peters

- Peters repeated as a First Team All-Horizon League selection this year.
- Peters was named a USBWA All-District V honoree one of just 91 honorees nationwide and was also a member of the Horizon League All-Tournament Team.
- Peters enters the postseason fourth in the nation (>20% possessions) in Ken Pomeroy's Offensive Rating metric.
- Peters has scored in double figures in 30 of 32 games this season.
- Peters has tallied 13 double-doubles this year, including most recently a 32-point,
- 12-rebound performance in the HL semifinal against Green Bay.
- Peters closed the regular season with 25 points and 15 rebounds at Green Bay setting a new career high for rebounds.
- Peters was named Horizon League Player of the Week for a second straight week and American Sports Network National Player of the Week after averaging 24 points and 10.5 rebounds per game in wins over GB and Milwaukee.
- The previous week, Peters was named CBSSports.com National Player of the Week and Horizon League Player of the Week for a trio of double-doubles in three games, including a 32-point, 11-rebound performance in the win over Detroit.
- Peters posted 21 points and 13 rebounds in the win over Green Bay.
- Peters recorded new career highs with 39 points and 14 rebounds in the win at Detroit, earning league and mid-major Player of the Week honors.
- Peters matched a Valpo program record by going 6-of-6 from 3-point range in the win over Chicago State in a 26-point effort.
- Peters led all players with 28 points at Ball State, hitting five 3-pointers and matching a career high with 10 field goals made.
- Peters opened the season with game highs of 24 points and seven rebounds in the win over IPFW.
- Peters was named to the preseason First Team All-Horizon League this year after earning First Team All-League honors last season.
- Peters was also on the watch list for the Lou Henson Award, awarded to the nation's top mid-major player.
- Peters was a First Team NABC All-District 12 honoree last year as a sophomore.
- Peters became the first player in Crusader history to reach the 1,000-point milestone by the end of his sophomore year.
- Peters led the Crusaders in 2014-15, averaging 16.8 points and 6.7 rebounds per game, both of which ranked among the top-six in the league.
- Peters finished ninth in the nation in Ken Pomeroy's Offensive Rating metric among players using at least 20% of their team's possessions.
- Peters was the Horizon League Championship tournament MVP last year and was an All-Freshman Team honoree in 2013-14.

Vashil Fernandez

- Fernandez repeated as Horizon League Defensive Player of the Year, the first two-time honoree in league history.

- Fernandez enters the postseason atop the nation in block percentage (13.67%).
- Fernandez has blocked at least five shots nine times this year, including most recently tallying five blocks in the regular season finale at Green Bay.
- Fernandez threw down five dunks in the win over Oakland, finishing with 13 points and six rebounds.
- Fernandez broke Valpo's career blocked shots record at UIC as part of an eightpoint, nine-rebound, six-block performance and currently has 264 career blocks.
- -Fernandez registered 11 points and 13 rebounds for a double-double in the home win over YSU.
- Fernandez registered 11 points and 13 rebounds for a double-double in the nome win over 150.
 Fernandez tallied his second consecutive double-double with 10 points and 12
- rebounds in the win at Youngstown State.
- Fernandez was named #HLMBB Player of the Week following his performances in the wins over Milwaukee and Green Bay.
- Fernandez posted his second double-double of the year, finishing with 13 points (6-7 FG), 11 rebounds and five blocks in the win over Green Bay.
- Fernandez paced the Crusaders with a season-high 14 points and nine rebounds, hitting his first six field goals, in the Milwaukee win.
- Fernandez set a season best with 13 rebounds and blocked six shots in the Crusaders' home win over UIC.
- Fernandez finished just one block shy of his own single-game record versus Iona, registering seven blocks.
- Fernandez was named a Second Team All-Horizon League preseason honoree entering this season.
- Fernandez was granted a fourth season of athletic eligibility by the NCAA over the summer.
- Fernandez was the Horizon League Defensive Player of the Year in 2014-15, blocking a school-record 98 shots.
- Fernandez ranked 11th in the nation in blocks/game and ranked sixth nationally in block percentage.

Darien Walker

- Walker scored 10 key first-half points and ended up with 15 points, including three 3-pointers, and seven rebounds in the overtime win at Milwaukee.
- Walker scored 12 points and grabbed five rebounds in wins at UIC and at home over Northern Kentucky.
- Walker hit five first-half 3-pointers en route to a team-best 17 points at Wright State.
- Walker went 4-for-5 from the 3-point line in tying for team-high honors with 18 points in the win at Youngstown State.
- Walker narrowly missed a double-double in the victory over Green Bay, coming off the bench with 10 points and nine rebounds.
- Walker scored 12 points in back-to-back Crusader wins over Indiana State and Chicago State.
- Walker hit three 3-pointers in an 11-point, three-steal effort at #25/rv Oregon.
- Walker led the Crusaders with 20 points versus Trinity Christian and also pulled down 10 rebounds.
- Walker was a preseason Second Team All-League choice entering this season.
- Walker was a finalist for the Riley Wallace Award last year, presented to the nation's top first-year transfer player.
- Walker averaged 10.7 points and 4.6 rebounds per game in his first year as a Crusader in 2014-15.
- Walker finished second on the team in scoring and third in rebounding, ranking among the league's top-20 in both categories.

Tevonn Walker

- Walker finished with 10 points and five rebounds in the win over Oakland.
- Walker hit a pair of 3-pointers in finishing with 13 points and five rebounds in the win at Cleveland State.
- Walker scored 21 points in the win at Detroit, going 8-of-10 from the foul line.
- Walker set a new career high with 24 points in the win at Oakland, going 6-of-8 from 3-point range.
- Walker scored all 13 of his points in the second half at Belmont.
- After missing four games, Walker returned to the lineup in the Missouri State win with 18 points and six rebounds.
- Walker tied for team-high honors with 15 points in the win at Oregon State and led the Crusaders with 14 points at #25/rv Oregon.
- Walker led the Crusaders against Iona with 17 points in just 20 minutes of action.
- Walker was a preseason Second Team All-League choice entering this season.





Contact: AARON LEAVITT Aaron.Leavitt@valpo.edu Office: 219.464.6953 Cell: 219.476.6680 www.valpoathletics.com Valpo Sports Media Relations Athletics-Recreation Center 1009 Union Street Valparaiso IN 46383

- Walker earned a spot on the Horizon League All-Freshman Team last year, averaging 10.3 points and 3.4 rebounds per game.
- Walker ranked third on the team in scoring and paced Valpo with 37 steals.
- A two-time league Freshman of the Week, Walker scored in double figures 19 times.

Keith Carter

- Carter tallied 15 points, four rebounds and five assists in the HL semifinal versus Green Bay last time out.
- Carter finished with 10 points and seven assists, including the helper on the game-winning 3-pointer, in the regular season finale at Green Bay.
- Carter recorded 14 points, including the key 3-pointer late in overtime, five assists and three steals in the win at Milwaukee.
- Carter finished with 13 points, eight assists and a career high-tying five steals in the win over Detroit.
- Carter posted 13 points and handed out seven assists in the win over Oakland.
- Carter scored 10 points and dished out six assists in the home game versus Wright State
- Carter matched his season high with 16 points and tied a career best with four 3-pointers in the win over NKU.
- Carter set a career high with five steals and handed out eight assists in the win at UIC.
- Carter led the Crusaders and matched his season high with 16 points (4-5 3PT) in the win at NKU, adding six rebounds as well.
- Carter handed out assists on each of Valpo's first five baskets and finished with seven assists in the win at Detroit.
- Carter paced the Crusaders with 15 points in their home win over UIC.
- Carter set a season best at Belmont with 16 points while also dishing out five assists.
- Carter narrowly missed a double-double in the win over Chicago State, scoring nine points and handing out a career-best nine assists.
- Carter scored 12 of his 14 points in the first half in the home win over Belmont.
- Carter scored in double figures in each of Valpo's first three D-I games this year, including 12 at Rhode Island.
- Carter appeared in 24 games as a junior in 2014-15, missing 10 games in the Horizon League season due to injury.
- Carter averaged 8.4 points, 3.5 rebounds and a team-high 3.7 assists/game.
- Carter paced the Crusaders in assists 15 times and scored in double figures on eight occasions.

E. Victor Nickerson

- Nickerson scored 13 points and grabbed four rebounds in a start last time out in the HL semifinal against Green Bay.
- Nickerson scored seven points in the win over Oakland, including four points in a key stretch midway through the second half.
- Nickerson handed out a career-best five assists in the home win over YSU.
- Nickerson posted eight points and four rebounds in the win at Youngstown State.
- Nickerson scored all 15 points in the final 20 minutes of the win over Indiana State, while adding seven rebounds as well.
- Nickerson scored all of his 16 points in the second half at Ball State, matching a career high.
- Nickerson returned from offseason wrist surgery in the win over Iona, posting 10 points in 12 minutes off the bench.
- Nickerson appeared in 33 games in his first season as a Crusader in 2014-15, starting the last 17 games.
- Nickerson averaged 6.2 points per game and ranked second on the team with 64 total assists.
- Nickerson earned a spot on the Horizon League All-Tournament Team.

Jubril Adekova

- Adekoya finished with 12 points in the win over Oakland, hitting a pair of 3-pointers, and also grabbed six rebounds.
- Adekoya stuffed the stat sheet in the win over Northern Kentucky with eight rebounds, five assists (a season high) and four steals (a career best).
- Adekoya tallied 11 points and six rebounds in the win at UIC.
- Adekoya set a new career best with three made 3-pointers en route to 16 points (6-8 FG) in the home win over Youngstown State.

- For the third time in his career, Adekoya scored in double figures at YSU, finishing with 12 points (4-5 FG, 4-4 FT).
- Adekoya posted eight points and six rebounds in the win over Milwaukee.
- Adekoya hit all four of his field goal attempts to finish with nine points at #25/ry Oregon.
- Adekoya scored a career-high 20 points on 8-of-10 shooting in the win over IU Kokomo.
- Adekoya posted eight points and a game-high seven rebounds off the bench versus IPFW
- Adekoya was the Horizon League Sixth Man of the Year last season.
- Adekoya averaged 4.7 points and 4.2 rebounds per game as a sophomore, and shot 59.3% from the field during league-only play.

Shane Hammink

- Hammink totaled 11 points and matched a season-high with seven rebounds last time out in the HL semifinal against Green Bay.
- Hammink knocked down the game-winning 3-pointer with 2.2 seconds to play at Green Bay, capping an 11-point night.
- Hammink finished with 12 points in the OT win at Milwaukee.
- Hammink hit all three of his 3-point attempts in scoring 14 points off the bench in the win over Detroit.
- Hammink went 5-of-6 from the floor for 12 points and handed out a season-high five assists in the win over Northern Kentucky.
- Hammink contributed 14 points off the bench in the win at NKU.
- Hammink set a new season best and led Valpo with 19 points at Belmont, hitting 7-of-11 from the field.
- Hammink tied for team-high honors with 15 points in the win at Oregon State, including three monster dunks.
- Hammink scored in double figures in four of his first five games as a Crusader, including 16 points in the win over Iona.
- Hammink is eligible to play this season after sitting out last year post-transfer from LSU and has two seasons of eligibility remaining.
- Hammink scored in double figures in each of the Crusaders' five games on their summer trip to Canada.

David Skara

- Skara returned to action last time out in the HL semifinal versus Green Bay, recording 10 points and five rebounds in 21 minutes off the bench.
- Skara posted 10 points and five rebounds in the win at Detroit.
- Skara set a new career best with six assists and scored nine points in the win at Oakland.
- Skara hit 5-of-6 from the floor for 13 points while adding five rebounds at Belmont.
- Skara scored 12 points in 27 minutes of action in the win at Indiana State.
- Skara finished the season opener versus IPFW with 14 points and seven rebounds off the bench.
- Skara averaged 5.4 points and 3.2 rebounds per game in 2014-15 as a freshman.
- Skara was a member of the Horizon League All-Tournament Team after pacing Valpo with 12 points in the title game win over Green Bay.

Max Joseph

- Joseph earned his first career start versus IU Kokomo, posting six points, seven rebounds and five assists.
- Joseph averaged 10.9 minutes per game over 28 appearances as a rookie in 2014-15.
- Joseph stepped into the backup point guard role in 10 games Keith Carter missed due to injury, playing 16.4 minutes/game and posting an assist/turnover ratio of better than 2-to-1.

Nick Davidson

- Davidson scored a career-best 13 points in 32 minutes in the win over IU Kokomo and handed out four assists.
- Davidson appeared in 15 games for the Crusaders as a sophomore in 2014-15.
- Davidson scored a season-high eight points at James Madison.



Contact: AARON LEAVITT Aaron.Leavitt@valpo.edu Office: 219.464.6953 Cell: 219.476.6680 www.valpoathletics.com

Valpo Sports Media Relations Athletics-Recreation Center 1009 Union Street Valparaiso IN 46383

Lexus Williams

- Williams scored a season-high nine points in the win over TCC after tallying eight points/four assists vs. IUK.
- Williams has three seasons of eligibility remaining after receiving a medical redshirt last season for a knee injury.
- Williams was a Horizon League All-Newcomer Team selection as a freshman in 2013-14.

Chandler Levingston Simon

- Levingston Simon debuted for Valpo against IU Kokomo with four points and four rebounds.
- Levingston Simon sat out last season after transferring to Valpo from UMKC.
- Levingston Simon, a walk-on, has three seasons of eligibility remaining.

Derrik Smits

- Smits will redshirt the 2015-16 season as he undergoes surgery to repair two torn ligaments in his ankle.
- Smits, the lone true freshman on this year's team, was an Indiana All-Star last season at Zionsville H.S.
- Smits' father, Rik Smits, played 12 seasons in the NBA for the Indiana Pacers.

Superlatives

Double-Digit Scoring:

Valpo - 108. (Peters - 30; Carter - 15; Hammink - 15; T. Walker - 13; D. Walker - 12; Fernandez - 7; Skara - 6; Adekoya - 5; Nickerson - 4; Davidson - 1) Opponents - 83.

Double-Digit Rebounding:

Valpo - 21. (Peters - 13; Fernandez - 7; D. Walker - 1) Opponents - 10.

Double Doubles:

Valpo - 18. (Peters - 13; Fernandez - 4; D. Walker - 1) Opponents - 8.

Dunks:

Valpo - 75. (Fernandez - 33; Hammink - 19; Nickerson - 10; Skara - 5; D. Walker - 5; Peters - 3) Opponents - 19.

		Valpo V	When		
Playing at home	2015-16	Under Bryce Drew		2015-16 25-4	Under Bryce Drew
Playing on the road	12-4	43-31	Outrebounded by opponents	1-2	17-26
Playing at a neutral site Playing at night (5 p.m. or later		6-4 82-36	Outscoring opponents Outscored by opponents	26-0 0-6	120-0 0-48
Playing during the day (noon-4: Playing during the morning (bef		35-12 3-0	Better FG% than opponents Worse FG% than opponents	23-0 3-6	105-13 15-35
Leading at halftime Tied at halftime Trailing at halftime	24-2 0-0 2-4	96-12 0-0 24-36	Better FT% than opponents Worse FT% than opponents	20-3 5-3	73-21 44-26
Playing overtime	1-1	4-3	Fewer turnovers than opponents More turnovers than opponents	16-2 8-4	50-12 57-35
Playing in November Playing in December Playing in January Playing in February	6-2 4-1 9-1 7-1	28-10 22-12 33-10 31-8	Scoring 80 or more points Scoring 70-79 points Scoring 60-69 points Scoring less than 60 points	10-2 9-0 6-3 1-1	37-6 45-5 29-12 9-25
Playing in March Playing on Sunday Playing on Monday	0-1 5-1 1-2	6-8 16-7 4-4	Opponents score 80 or more points Opponents score 70-79 points Opponents score 60-69 points Opponents score less than 60 points	1-2 4-2 6-2 15-0	5-12 22-12 32-18 61-6
Playing on Tuesday Playing on Wednesday Playing on Thursday Playing on Friday Playing on Saturday	3-0 2-0 5-0 5-1 5-2	16-3 12-7 13-5 20-11 39-11	Game decided by 5 points or less Game decided by 6-10 points Game decided by 11-15 points Game decided by more than 15 points	5-3 2-2 4-1	29-15 24-11 20-12 47-10





Contact: AARON LEAVITT Aaron.Leavitt@valpo.edu **Office:** 219.464.6953 **Cell:** 219.476.6680 www.valpoathletics.com

Valpo Sports Media Relations Athletics-Recreation Center 1009 Union Street Valparaiso IN 46383

2015-16 Valparaiso Men's Basketball Roster

#	Name	Pos.	Ht.	Wt.	Yr.	Hometown/High School [Prev. School]
0	Keith Carter	G	6-1	180	Sr.	Maywood, Ill./Proviso East [Saint Louis]
1	E. Victor Nickerson	G/F	6-8	185	R-Sr.	Atlanta, Ga./Norcross [Charlotte]
2	Tevonn Walker	G	6-2	200	So.	Montreal, Quebec/Vanier College
3	Max Joseph	G	6-1	210	So.	Montreal, Quebec/Vanier College
5	Darien Walker	G	6-3	220	Sr.	Chicago, Ill./Simeon [John A. Logan/Arizona Western]
10	David Skara	F	6-8	205	So.	Zadar, Croatia/Ekonomska Skola Zadar
11	Shane Hammink	G	6-7	210	R-Jr.	Millingen aan de Rijn, Netherlands/Oakley College [LSU]
14	Vashil Fernandez	F	6-10	260	R-Sr.	Kingston, Jamaica/Princeton Day [Md.] Academy
15	Lexus Williams	G	6-0	160	R-So.	Chicago, Ill./Marist
21	Derrik Smits	C	7-1	235	Fr.	Zionsville, Ind./Zionsville
22	Nick Davidson	G	6-4	195	Jr.	Munster, Ind./Andrean
23	Jubril Adekoya	F	6-7	230	Jr.	Tinley Park, Ill./Andrew
25	Alec Peters	F	6-9	230	Jr.	Washington, Ill./Washington
30	Chandler Levingston Simo	on F	6-7	230	R-So.	Vernon Hills, Ill./Stevenson [UMKC]

Coaching Staff

Head Coach: **Bryce Drew** (Valparaiso, 1998) – 5th season Assistant Coaches: **Roger Powell Jr.** – 5th season; **Luke Gore** – 14th season; **Matt Lottich** – 3rd season Director of Basketball Operations: **Luke Simons** – 1st season Strength and Conditioning Coach: **Derek Bol** – 4th season

Pronunciation Guide

Jubril Adekoya: juh-BRILL add-uh-KOY-uh Vashil Fernandez: va-SHEEL Shane Hammink: HAM-ink David Skara: SKAR-uh

Tevonn Walker: tuh-VONN (first syllable sounds like the Le in LeBron)

$\begin{array}{cccc} \textbf{Valpo Versus Texas Southern} \\ \textbf{Date} & \begin{array}{ccc} \textbf{Site} & \textbf{W/L} & \textbf{Score} \\ & & First \, Meeting \end{array}$

Among the Horizon League Leaders

XXX



2015-16

Valparaiso University Men's Basketball

Contact: AARON LEAVITT Aaron.Leavitt@valpo.edu Office: 219.464.6953 Cell: 219.476.6680 www.valpoathletics.com Valpo Sports Media Relations Athletics-Recreation Center 1009 Union Street Valparaiso IN 46383



Bryce Drew

Head Coach
5th Season
120-48 overall and at Valpo
Valparaiso, 1998

A two-time Horizon League Coach of the Year, Bryce Drew was named head coach of the Valparaiso men's basketball program in May of 2011 and is in his fifth season at the helm of the program in 2015-2016.

Drew navigated perhaps his toughest coaching job during the 2014-2015 season, leading the Crusaders to the top of the league despite returning less than half his scoring from the previous year and losing his incumbent starting point guard to injury over the summer. The 2014-2015 campaign saw the Crusaders set a new program single-season record with 28 wins. Along

over the summer. The 2014-2015 campaign saw the Crusaders set a new program single-season record with 28 wins. Along the way, Valpo earned its third Horizon League regular season title and second league tournament crown in Drew's four seasons, earning Drew Coach of the Year honors for the second time, and returned to the NCAA Tournament for the second time in the last three years. He guided Alec Peters to a First Team All-League campaign, while also coaching the league's Defensive Player of the Year (Vashil Fernandez) and Sixth Man of the Year (Jubril Adekoya), as well as an All-Freshman selection (Tevonn Walker).

Drew reloaded the Valpo program entering the 2013-2014 campaign, as despite returning less than 25% of the scoring from the previous year's squad, the Crusaders won 18 games and earned their fourth consecutive postseason berth. Drew coached a First Team All-League and an All-District selection in Lavonte Dority, while a pair of members of the Crusaders' talented freshman class earned Horizon League All-Freshman Team accolades.

Drew guided the Crusaders to their second straight Horizon League regular season title during the 2012-2013 season and also led Valpo to its first Horizon League Championship crown, returning the Crusaders to the NCAA Tournament for the first time since 2004. Along the way, Valpo won a school-record 26 games, including a record 16 victories at the ARC and a Division I-best 10 true road victories. Drew guided four players who earned postseason honors from the Horizon League, including a pair of All-District honorees in Ryan Broekhoff and Kevin Van Wijk.

Drew led Valpo to 22 victories in his rookie season at the helm of the program, including a 14-4 mark in Horizon League play to capture the league regular season title by two games. He also guided the Crusaders to the Postseason NIT. Drew was honored as the Horizon League Coach of the Year for his efforts on the bench, while he coached two First Team All-League selections in Van Wijk and Broekhoff, the latter of whom was named the league Player of the Year and an Honorable Mention All-American.

Drew, the most decorated player in Crusader men's basketball history, spent the six seasons prior to his hiring as head coach as a member of the Valparaiso coaching staff, including the previous five years as associate head coach. Drew, who helped guide Valpo through their transition into a top-ten league in the Horizon League, became just the fourth new head coach of the Crusader men's basketball program in the last 31 years.

As a student-athlete, Drew cemented himself as the best player in Valparaiso men's basketball history. Drew, who arrived at Valpo after earning Indiana Mr. Basketball honors and being named Indiana Gatorade Player of the Year in 1994, began his career by garnering Mid-Continent Conference Newcomer of the Year and Mid-Con Tournament MVP honors as a freshman. Drew, a four time All-Conference honoree, shined during the conference tournaments, earning All-Tournament Team honors each of his four seasons and picking up three Mid-Continent Conference Tournament MVP awards. He was also twice decorated as Mid-Con Most Valuable Player, one of only four players to be so honored twice in their career. Drew's career culminated as a senior by being named a Third Team All-American by the Basketball Times.

Drew led the Crusaders to four Mid-Continent Conference regular season championships, four tournament titles and three trips to the NCAA Tournament. Drew, the career leader in points (2,142), three-point field goals (364) and assists (626) at Valpo, etched his name into the American consciousness in 1998 when he hit "The Shot" in the first round of the NCAA Tournament to beat Ole Miss. The play, in which Drew caught a tip pass from teammate Bill Jenkins off a full-court feed from Jamie Sykes, won Drew an ESPY award and gave Valpo its first NCAA Tournament win in school history, propelling the Crusaders to the Sweet Sixteen.

Drew also excelled internationally during his time on the court with the Crusaders, playing for the gold-medal winning Team USA at the World University Games in 1997. Following his collegiate career, Drew again made school history when the Houston Rockets drafted him with the 16th pick in the 1998 NBA Draft, the first time a Crusader had been chosen in the first round. Drew's NBA career lasted six seasons with the Rockets, Chicago Bulls, and Charlotte and New Orleans Hornets, with his best season coming in 2000-2001 when he started 41 games for the Bulls, averaging 6.3 points and 3.9 assists per game. A prolific shooter, Drew set a Hornet record when he connected on nine consecutive three-point attempts. He competed in the postseason twice as a pro, with Houston in 1999 and with Charlotte in 2002.

Over the course of his NBA career, Drew scored over 1,000 points and made 37% of his three-point attempts. In 1999, he was honored by the NBA with the Henry P. Iba Citizen Athlete Award for sportsmanship. Drew played alongside 12 NBA All-Stars during his time in the NBA, including three players who were named among the Top 50 NBA Players of All Time. He also played under a quintet of head coaches who have combined for five NBA Championship rings. Following his six seasons in the NBA, Drew played professionally overseas for a season, playing for Reggio Calabria (Italian Serie A) and Pamesa Valencia (Spanish Liga ACB) before returning to the States to join the Crusader coaching staff.

Drew is twice a member of the Valparaiso University Hall of Fame, as he was inducted as an individual in 2003 and as part of the 1997-1998 Sweet Sixteen team in 2009. He also has been honored as one of the 150 most influential people in Valparaiso University's 150 years.

Drew graduated from Valparaiso in 1998 with a bachelor's degree in sports management and a minor in business. He and his wife Tara reside in Valparaiso with their son, Bryson.





Contact: AARON LEAVITT Aaron.Leavitt@valpo.edu **Office:** 219.464.6953 **Cell:** 219.476.6680 www.valpoathletics.com

Valpo Sports Media Relations Athletics-Recreation Center 1009 Union Street Valparaiso IN 46383

#0 Keith Carter

Guard * 6'1" * 180 lbs. * Senior Maywood, III. * Proviso East [Saint Louis]

2015-16: Opened season with 10 points, four assists and three steals in Nov. 13 win over IPFW, pacing Crusaders in latter two categories ... scored 11 points (3-5 FG) and tied for team-high honors with five assists against just one turnover in win over Iona Nov. 15 ... scored all 12 of his points at Rhode Island Nov. 17 in the second half, going 4-for-4 from the field in the final 20 minutes ... dressed, but DNP-CD Nov. 18 versus IU Kokomo ... scored five points and grabbed five rebounds in Nov. 19 win over Trinity Christian ... scored eight points and



grabbed seven rebounds Nov. 22 at #25/rv Oregon ... finished with five points, five rebounds and game-high four assists in win at Oregon State Nov. 24 ... posted seven points, five rebounds and four assists at Ball State Nov. 28 ... scored 12 of his 14 points in the first half, helping Valpo to four-point halftime lead in win over Belmont Dec. 3 ... knocked down a pair of 3-pointers in scoring seven points at Indiana State Dec. 9 ... narrowly missed a double-double in win at Chicago State Dec. 11, finishing with nine points and nine assists ... set new career high for assists against the Cougars and also matched career best with four steals ... scored eight points and dished out seven assists in Dec. 19 win over Missouri State ... scored 16 points and handed out five assists Dec. 28 at Belmont ... paced the Crusaders with 15 points (5-8 FG; 3-5 3PT) and added four assists and three steals in Jan. 2 win over UIC ... tied for game-high honors with six assists and added nine points Jan. 8 in win at Oakland ... assisted on Valpo's first five baskets and finished with seven assists and seven points in win at Detroit Jan. 10 ... tallied eight points and four assists in Jan. 16 win over Green Bay ... matched season high with 16 points, hitting 4-of-5 3-pointers, in Jan. 24 win at Northern Kentucky ... finished with seven points, five rebounds and seven assists in win over Cleveland State Jan. 28 ... recorded 13 points, four rebounds and three assists Jan. 30 in win over Youngstown State ... set new career high with five steals and handed out eight assists in Feb. 3 win at UIC ... tied season high with team-best 16 points in Feb. 11 win over Northern Kentucky, including going 4-of-6 from 3-point range to match a career best ... scored 10 points and dished out six assists Feb. 13 versus Wright State ... tallied 13 points and seven assists in win over Oakland Feb. 19 while also blocking two shots ... posted 13 points, four rebounds, eight assists and five steals on Senior Day Feb. 21 against Detroit - matching his career

2014-15: Appeared in 24 games as a junior, starting on 17 occasions ... averaged 8.4 points, 3.5 rebounds and a team-high 3.7 assists per game ... also added 30 steals, second best on the team ... scored in double figures on eight occasions ... led Valpo in assists 15 times ... posted 10 points on 4-of-5 shooting versus IU South Bend Nov. 19 ... set career high with seven assists in win over Arkansas-Pine Bluff on Nov. 21 ... matched career best with seven assists in win at Eastern Kentucky Dec. 3 ... scored 15 points in win over Drake to kick off Challenge in Music City Nov. 28 ... tallied a career-best four steals in win over Murray State the next night, a mark he would match against New Mexico (Dec. 6) and at IPFW (Dec. 20) ... scored 12 points and grabbed seven rebounds Dec. 10 versus Trinity International ... pulled down eight boards and dished out five assists in victory over Ball State Dec. 13 ... scored in double figures five straight games Dec. 20-Jan. 4, including season-best 18-point efforts at IPFW (Dec. 20) and Oakland (Jan. 2) ... went 7-of-11 from the field against the Mastodons, including a perfect 4-of-4 performance from 3-point range ... also connected on four triples against the Golden Grizzlies ... ended string of consecutive double-figure games with 15-point, 10-rebound double-double in win over Youngstown State Jan. 4, his first career double-double and a career-high rebounding effort ... also handed out four assists without a turnover against the Penguins ... missed 10 games due to injury suffered late in win over YSU, returning Feb. 15 at Milwaukee ... scored eight points, including career-best five free throws (5-6), grabbed seven rebounds and dished out six assists in win over Green Bay Mar. 10 in Horizon League title game ... recorded five assists against just one turnover in NCAA Tournament game against Maryland Mar. 20.

2013-14: Sat out first semester due to NCAA transfer regulations ... debuted for the Crusaders Dec. 21 against Southeastern, scoring eight points and handing out five assists ... appeared in each of the season's final 22 games, averaging 5.7 points and 2.3 assists per game ... connected at a 40% rate from 3-point range on the season ... scored career-high and team-best 19 points Jan. 2 in come-from-behind win over UIC, going 7-of-8 from the field ... scored in double figures three times on the year, also posting 10 points apiece at Oakland (Jan. 4) and against Milwaukee (Jan. 18) ... also grabbed season-best five rebounds at Oakland ... tallied at least four assists on six occasions, including a season-high six helpers versus Youngstown State (Feb. 22) ... registered seven points and five assists without committing a turnover in CIT game against Columbia Mar. 18.

2012-13 (Saint Louis): Appeared in three games for the Billikens as a freshman while dealing with an injury ... scored six points in 21 minutes against Eastern Illinois and three points in 14 minutes versus USC Upstate ... also saw action against Santa Clara ... transferred to Valpo prior to the start of the spring semester.

Prep: A four-year letterwinner for the Pirates ... runner-up for Illinois Mr. Basketball 2012 ... a first-team All-State honoree from both the Associated Press and Chicago Tribune as a senior ... helped lead Proviso East to a runner-up finish in the 4A state championship and a 32-1 record during his final season ... averaged more than 20 points and five assists

CAREER	HIGHS (at Valpo)
Points	19, UIC (1/2/14)
Rebounds	10, Youngstown St. (1/4/15)
Assists	9, at Chicago State (12/11/15)
Steals	5, twice (M.R. 2/23/16)
Blocks	2, Oakland (2/19/16)
FG Made	7, three times (M.R. 1/2/15)
3PT Made	4, five times (M.R. 2/26/16)
FT Made	5, twice (M.R. 11/14/15)

per game as a senior ... earned All-Conference honors his junior and sophomore seasons ... named MVP of the Proviso West Tournament his senior year after averaging more than 17 ppg during the four-game tourney ... played AAU basketball for Next Level Performance.

Personal: Keith is the son of Keith Carter Sr. and Rosalyn Martin ... major is sports management.

2015-16 SEASON HIGHS			
Points	16, three times (M.R. 2/11/16)		
Rebounds	7, at Oregon (11/22/15)		
Assists	9, at Chicago State (12/11/15)		
Steals	5, twice (M.R. 2/23/16)		
Blocks	2, Oakland (2/19/16)		
FG Made	6, four times (M.R. 3/7/16)		
3PT Made	4, three times (M.R. 2/26/16)		
FT Made	5, IPFW (11/13/15)		



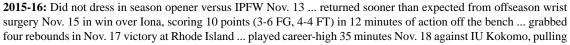



Contact: AARON LEAVITT Aaron.Leavitt@valpo.edu

Office: 219.464.6953 Cell: 219.476.6680 www.valpoathletics.com Valpo Sports Media Relations Athletics-Recreation Center 1009 Union Street Valparaiso IN 46383

#1 E. Victor Nickerson

G/F * 6'8" * 185 lbs. * R-Senior Atlanta, Ga. * Norcross [Charlotte]





down career-best nine rebounds to go with four points ... finished with five points and three rebounds in Nov. 19 win over Trinity Christian ... scored seven points in 18 minutes off the bench in Nov. 24 win at Oregon State ... started for the first time this season Nov. 28 at Ball State, tying his career best with 16 points - all of which came in the second half ... also tallied five rebounds and four assists against the Cardinals ... scored nine points and grabbed six rebounds in Dec. 3 win over Belmont ... tied for team-high honors with 15 points in win at Indiana State Dec. 9, scoring all 15 points in the second half ... set a new career high with eight made free throws against the Sycamores while also grabbing seven rebounds ... missed three games Dec. 19-Jan. 2 due to injury ... returned to action Jan. 8 at Oakland ... played team-high 23 minutes in Jan. 18 win at Youngstown State, posting eight points and four rebounds ... handed out three assists in Jan. 28 win over Cleveland State ... set a new career high with five assists Jan. 30 in home victory over Youngstown State ... did not travel to Feb. 16 game at Cleveland State due to injury ... tallied seven points, five of which came on free throws, three rebounds and two steals in Feb. 19 win over Oakland ... made first start of league play Feb. 21 in win over Detroit on Senior Day ... scored seven points at Green Bay in Feb. 28 win ... scored 13 points and grabbed four rebounds Mar. 7 in HL semifinal against Green Bay.

2014-15: Appeared in 33 games in his first season in a Crusader uniform ... started each of the season's final 17 games ... averaged 6.2 points per game ... second on the team with 64 assists ... scored in double figures five times ... led Valpo in scoring three times and in assists on eight occasions ... posted strong effort in second game for the Crusaders at Missouri on Nov. 16, playing 17 minutes off the bench and scoring a team-high 12 points (4-5 FG; 3-3 FT) ... handed out four assists in win over Maine Nov. 23, a season-high mark he would match against Goshen (Dec. 21) and in the Horizon League Championship semifinal win versus Cleveland State (Mar. 7) ... hit 4-of-5 field goal attempts for eight points in just 11 minutes in win over Portland Nov. 30 ... grabbed a season-best six rebounds in back-to-back games Dec. 20 at IPFW and Dec. 21 against Goshen ... scored 10 points and grabbed five boards in nationally-televised league showdown at Green Bay Jan. 23 scored 10 points again Jan. 31 at UIC ... set a season best with 16 points in home win over Oakland Feb. 8, going 7-of-11 from the floor ... named to the Horizon League All-Tournament Team after scoring 11 points in title game win over Green Bay Mar. 10 ... locked down on defense in the tournament as well, helping to limit Trey Lewis and Keifer Sykes to a combined 24 points on 29 field goal attempts ... scored eight points in NCAA Tournament game against Maryland Mar. 20 ... member of Horizon League Academic Honor Roll.

2013-14: Sat out season due to NCAA transfer regulations ... retained two seasons of eligibility.

Charlotte: Appeared in 30 games for the 49ers as a sophomore in 2012-13 ... made 15 starts ... averaged 5.8 points and 2.6 rebounds per game ... scored a career-high 18 points and grabbed a career-best nine rebounds at St. Bonaventure, one of five double-figure scoring efforts on the season ... played in 30 games as a freshman in 2011-12, averaging nearly 17 minutes per game.

Prep: A four-year letterwinner for the Blue Devils ... led Norcross to Georgia 5A state title as a senior ... an Honorable Mention All-State selection, as well as First Team All-Metro and First Team All-County honors ... led team with 15 points in state title game victory ... also helped squad to state championship as a freshman in 2008, as well as quarterfinal appearances as a sophomore and as a junior ... appeared in ESPN's Top 100 ranking of players in his class; was ranked as 17th-best small forward in the nation.

CAREE	ik niene (at vaipe)
Points	16, twice (M.R. 11/28/15)
Rebounds	9, IU Kokomo (11/18/15)
Assists	5, Youngstown St. (1/30/16)
Steals	2, 10 times (M.R. 12/9/15)
Blocks	2, Youngstown St. (1/4/15)
FG Made	7, Oakland (2/8/15)
3PT Made	2, vs. Maryland (3/20/15)
FT Made	8, at Indiana St. (12/9/15)

CAREER HIGHS (at Valno)

Personal: E. Victor is the son of Stephanie Nickerson ... earned bachelor's degree in digital media in May of 2015 ... currently working towards master's degree in sports administration.

2015-1	2015-16 SEASON HIGHS		
Points	16, at Ball St. (11/28/15)		
Rebounds	9, IU Kokomo (11/18/15)		
Assists	5, Youngstown St. (1/30/16)		
Steals	2, four times (M.R. 12/9/15)		
Blocks	1, twice (M.R. 1/28/16)		
FG Made	4, three times (M.R. 3/7/16)		
3PT Made	1, six times (M.R. 3/7/16)		
FT Made	8, at Indiana St. (12/9/15)		



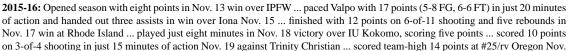


Contact: AARON LEAVITT Aaron.Leavitt@valpo.edu **Office:** 219.464.6953 **Cell:** 219.476.6680 www.valpoathletics.com

Valpo Sports Media Relations Athletics-Recreation Center 1009 Union Street Valparaiso IN 46383

#2 Tevonn Walker

Guard * 6'2" * 200 lbs. * Sophomore Montreal, Quebec, Canada Vanier College





22 ... tied for team-high honors in Nov. 24 win at Oregon State, scoring 15 points while adding four rebounds and two steals ... missed four games Nov. 28-Dec. 11 due to injury ... returned to action in Dec. 19 win over Missouri State, setting season bests with 18 points and six rebounds ... matched career high with three 3-pointers made against the Bears ... scored 13 points, all in the second half, Dec. 28 at Belmont ... posted new career best with five assists and tied season high with six rebounds in Jan. 2 win over UIC ... set new career high with 24 points Jan. 8 in win at Oakland, going 6-of-8 from 3-point range to double previous career best for 3-pointers made ... also pulled down season-best seven rebounds in the win over the Golden Grizzlies ... scored 21 points in Jan. 10 win at Detroit, going 6-of-14 from the floor and 8-of-10 from the foul line ... matched career best for free throws made against the Titans ... became first Valpo player on the season to score 20+ points in back-to-back games ... scored 11 points and grabbed six rebounds in Jan. 14 win over Milwaukee ... tallied season highs with nine rebounds and three steals in Jan. 18 win at Youngstown State ... scored 10 points and grabbed four rebounds in Jan. 24 win at Northern Kentucky ... finished with seven points, four rebounds and three assists in home win over Youngstown State Jan. 30 ... scored 13 points and grabbed five rebounds in Feb. 16 win at Cleveland State ... registered 10 points and five rebounds in win over Oakland Feb. 19 ... came off bench for first time in league play Feb. 21 in win over Detroit, posting six points, three rebounds and three assists ... missed Mar. 7 HL semifinal versus Green Bay due to injury suffered in regular season finale.

2014-15: Appeared in all 34 games in his freshman season at Valpo, making 33 starts ... named to the Horizon League All-Freshman Team ... averaged 10.3 points and 3.4 rebounds per game ... ranked third on the team in scoring and led the Crusaders with 37 steals ... finished the season 14th in the league in steals, 15th in free throw percentage and 20th in scoring ... scored in double figures 19 times ... led Valpo in scoring three times and in assists on seven occasions ... opened career with 16-point effort in win over East Tennessee State Nov. 14, going 8-of-8 from the free throw line ... posted season-high four steals Nov. 21 against Arkansas-Pine Bluff, a mark he matched Feb. 15 at Milwaukee ... scored 16 points in just 17 minutes of action in win over Maine Nov. 23 ... recorded season-best four assists in back-to-back games Dec. 20 at IPFW and Dec. 21 versus Goshen ... poured in season-high 22 points at Oakland in Horizon League opener Jan. 2, going 8-of-13 from the field ... named Horizon League Freshman of the Week Jan. 5 ... pulled down a Valpo season-best 13 rebounds at Green Bay Jan. 23 ... scored in double figures in six consecutive games Jan. 26-Feb. 15 ... scored 19 points in league win over Detroit Feb. 4 ... led Valpo with 20 points in home win over Green Bay Feb. 13 ... capped streak of six straight games in double figures Feb. 15 at Milwaukee with 12 points and six rebounds ... two of his points against the Panthers came on a fast-break dunk over Milwaukee's 6'10" JJ Panoske, a play which ranked #9 on SportsCenter's Top 10 Plays of the Day ... named league Freshman of the Week for a second time Feb. 16, as well as the Lou Henson Award National Player of the Week ... closed the regular season by scoring 11 points, hitting all four of his field goal attempts in regular season title-clinching win at Cleveland State Feb. 27 ... matched season high with three 3-pointers in the NCAA Tournament against Maryland Mar. 20, finishing with 14 points.

Prep: Most recently played for Vanier College ... one of just ten players named to the CCAA All-Canadian Team in 2013-14 ... ranked eighth in his class by Hoopstars Canada and tenth by North Pole Hoops ... named RSEQ Player of the Year last year and repeated as a member of the RSEQ First Team All-Star squad ... teamed up with fellow Crusader Max Joseph to lead 2013-14 Cheetahs to a 16-2 record in the regular season and the RSEQ league championship ... Vanier went on to win Provincial Championship as well and advanced to bronze medal match at CCAA National Championship ... led the league and ranked 14th nationally, averaging 20.8 points per game ... finished fourth in the league with 2.6 steals/game as well ... averaged 16.4 points/game, fourth-best in the league, in 2012-13 ... helped Vanier to seventh-place finish nationally in 2011-12 ... named team MVP each of his final two seasons ... previously played at Lauren Hill Academy, where he was team MVP and helped to three straight championships ... also played football, where he was an All-League running back ... played AAU for Brookwood Elite (2012-2013) and Red Rush (2009-2011).

Personal: Tevonn is the son of Alicea Walker ... major is marketing with a computer science minor.

	CAREER HIGHS
Points	24, at Oakland (1/8/16)
Rebounds	13, at Green Bay (1/23/15)
Assists	4, twice (M.R. 12/21/14)
Steals	4, twice (M.R. 2/15/15)
Blocks	1, six times (M.R. 2/13/16)
FG Made	8, at Oakland (1/2/15)
3PT Made	6, at Oakland (1/8/16)
FT Made	8, twice (M.R. 1/10/16)

2015-	16 SEASON HIGHS
Points	24, at Oakland (1/8/16)
Rebounds	9, at Youngstown St. (1/18/16)
Assists	5, UIC (1/2/16)
Steals	3, at Youngstown St. (1/18/16)
Blocks	1, three times (M.R. 2/13/16)
FG Made	7, twice (M.R. 1/8/16)
3PT Made	6, at Oakland (1/8/16)
FT Made	8, at Detroit (1/10/16)

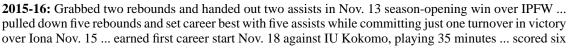


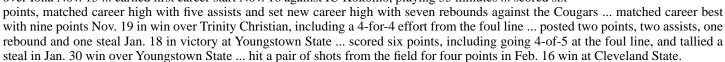


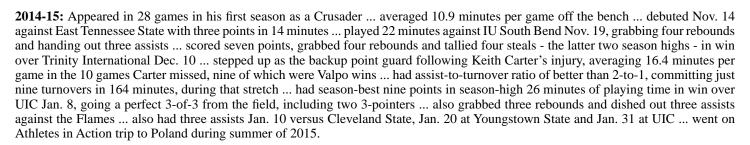
Contact: AARON LEAVITT Aaron.Leavitt@valpo.edu Office: 219.464.6953 Cell: 219.476.6680 www.valpoathletics.com Valpo Sports Media Relations Athletics-Recreation Center 1009 Union Street Valparaiso IN 46383

#3 Max Joseph

Guard * 6'1" * 210 lbs. * Sophomore Montreal, Quebec, Canada Vanier College







Prep: Joined forces with fellow Crusader Tevonn Walker at Vanier College last year ... helped Cheetahs to a 16-2 record in the regular season and the RSEQ league championship ... Vanier went on to win Provincial Championship as well and advanced to bronze medal match at CCAA National Championship ... earned First Team All-Star honors at the national tournament ... a RSEQ Second Team All-Star ... averaged 10 points, 5.9 rebounds and 3.4 assists per game, the latter mark ranking fifth in the league ... led league in assist/turnover ratio and ranked second in free throw percentage (76.4%) ... won Provincial title as well in 2012 while at Ahuntsic and helped squad to fifth-place finish nationally ... previously played for the Parc Ex Knights ... ranked 22nd in his class nationally by North Pole Hoops ... played AAU basketball for Brookwood Elite.

Personal: Max is the son of Nadege Joseph ... undecided on major.

	CAREER HIGHS
Points	9, twice (M.R. 11/19/15)
Rebounds	7, IU Kokomo (11/18/15)
Assists	5, twice (M.R. 11/18/15)
Steals	4, Trinity International (12/10/14)
Blocks	1, three times (M.R. 1/31/15)
FG Made	3, twice (M.R. 1/8/15)
3PT Made	2, UIC (1/8/15)
FT Made	4, twice (M.R. 1/30/16)

2015-1	16 SEASON HIGHS
Points	9, Trinity Christian (11/19/15)
Rebounds	7, IU Kokomo (11/18/15)
Assists	5, twice (M.R. 11/18/15)
Steals	3, Iona (11/15/15)
Blocks	
FG Made	2, three times (M.R. 2/16/16)
3PT Made	1, twice (M.R. 11/19/15)
FT Made	4, twice (M.R. 1/30/16)



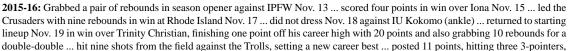


Contact: AARON LEAVITT Aaron.Leavitt@valpo.edu Office: 219.464.6953 Cell: 219.476.6680 www.valpoathletics.com

Valpo Sports Media Relations Athletics-Recreation Center 1009 Union Street Valparaiso IN 46383

#5 Darien Walker

Guard * 6'3" * 220 lbs. * Senior Chicago, III. * Simeon [John A. Logan/Arizona Western]





and tallied a career-best three steals Nov. 22 at #25/rv Oregon ... paced Crusaders with eight rebounds Nov. 28 at Ball State ... scored 12 points and grabbed three rebounds Dec. 9 in win at Indiana State ... knocked down four 3-pointers for 12 points in win Dec. 11 at Chicago State ... also handed out four assists against the Cougars ... hit a pair of triples in six-point, four-rebound effort in Dec. 19 victory over Missouri State ... scored 11 points off the bench Jan. 2 in league-opening win over UIC ... chipped in eight points and seven rebounds Jan. 8 in win at Oakland ... scored seven second-half points in Jan. 10 win at Detroit ... knocked down a pair of first-half 3-pointers in Jan. 14 win over Milwaukee ... narrowly missed a double-double in win over Green Bay Jan. 16, finishing with 10 points and nine rebounds off the bench ... drained four first-half 3-pointers, going 4-of-5 from downtown in sharing for team-high honors with 18 points in win at Youngstown State Jan. 18 ... connected on five first-half 3-pointers, scoring 15 of Valpo's 25 first-half points, and finished with team-high 17 points at Wright State Jan. 22 ... scored 12 points and grabbed five rebounds in return to Chicago Feb. 6 in win at UIC ... registered 12 points and five rebounds for the second straight game in Feb. 11 win over Northern Kentucky ... scored 10 points in just 14 minutes Feb. 13 against Wright State ... started on Senior Day in Feb. 21 win over Detroit, finishing with seven points and four rebounds ... scored 10 key first half-point en route to a 15-point, seven-rebound effort off the bench in overtime win at Milwaukee Feb. 26 ... went 3-for-4 from 3-point range against the Panthers ... finished with eight points and five rebounds Feb. 28 at Green Bay.

2014-15: Appeared in all 34 games in his first season as a Crusader, starting on 29 occasions ... national finalist for the Riley Wallace Award, presented annually to the nation's top first-year transfer player ... averaged 10.7 points and 4.6 rebounds per game ... ranked second on the team in scoring and third in rebounding, and was among the top-20 in the Horizon League in both categories ... finished year 11th in the league in 3-point percentage (36.1%) ... scored in double figures 21 times ... led Valpo in scoring four times, in rebounding in six games and in assists on seven occasions ... opened career at Valpo with a bang, scoring 20 points and grabbing eight rebounds in a win over East Tennessee State on Nov. 14 ... went 5-of-7 from downtown in the season-opening win, a season-high for made triples ... scored in double figures in all three of Valpo's wins at the Challenge in Music City Nov. 28-30, earning All-Tournament Team honors ... averaged 16.7 points per game in the three victories, shooting better than 54% from the floor and hitting eight 3-pointers ... led Valpo with 19 points in the tournament-opening win over Drake Nov. 28 ... hit 4-of-5 3-point attempts the next night en route to 18 points in a rout of Murray State ... grabbed nine rebounds in win over Goshen Dec. 21 ... handed out season-best seven assists Dec. 29 at James Madison in winning effort ... went 7-of-8 from the foul line down the stretch in Horizon League win over Youngstown State Jan. 4, finishing with 12 points and eight rebounds ... scored in double figures six straight games Jan. 2-20 ... posted first double-double as a Crusader Jan. 31 at UIC, going for 11 points and 12 rebounds ... scored the net for season-high 21 points versus Detroit Feb. 4, a mark he would match at Detroit on Feb. 25 ... over last seven games of regular season, averaged 15 points per game on 48.5% shooting from the 3-point line ... posted 18 points on 6-of-9 shooting in win at Milwaukee Feb. 15 ... closed out regular season with 13 points and eight rebou

2013-14 (John A. Logan): A First Team All-Region 24 and First Team All-Conference selection ... ranked among team leaders, averaging 13.4 points and 5.5 rebounds per game ... shot at a 50% clip from the floor and 77.4% from the foul line ... helped team to 20-win season.

2012-13 (Arizona Western): Averaged 11.1 points and 4.4 rebounds per game ... helped AWC to 25 victories and a spot in the nation's top-25.

Prep: A two-year letterwinner for the Wolverines ... helped the Chicago Public League powerhouse to back-to-back Illinois class 4A state titles ... played AAU basketball for Meanstreets (2009-2010), Warriors (2008) and Chicago Hawks (2007).

Personal: Darien is the son of Felton and Ruby Walker ... major is communication.

CAREER HIGHS (at Valpo)	
Points	21, twice (M.R. 2/25/15)
Rebounds	12, at UIC (1/31/15)
Assists	7, at James Madison (12/29/14)
Steals	3, at Oregon (11/22/15)
Blocks	2, Youngstown St. (1/4/15)
FG Made	9, Trinity Christian (11/19/15)
3PT Made	5, twice (M.R. 1/22/16)
FT Made	7, Youngstown St. (1/4/15)

2015-16 SEASON HIGHS	
Points	20, Trinity Christian (11/19/15)
Rebounds	10, Trinity Christian (11/19/15)
Assists	4, at Chicago St. (12/11/15)
Steals	3, at Oregon (11/22/15)
Blocks	1, three times (M.R. 1/8/16)
FG Made	9, Trinity Christian (11/19/15)
3PT Made	5, at Wright St. (1/22/16)
FT Made	5, Green Bay (1/16/16)

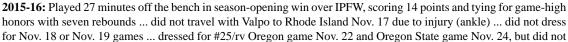




Contact: AARON LEAVITT Aaron.Leavitt@valpo.edu Office: 219.464.6953 Cell: 219.476.6680 www.valpoathletics.com Valpo Sports Media Relations Athletics-Recreation Center 1009 Union Street Valparaiso IN 46383

#10 David Skara

Forward * 6'8" * 205 lbs. * Sophomore Zadar, Croatia Ekonomska Skola Zadar





play in either contest ... returned to action Nov. 28 at Ball State, but played just three minutes, handing out an assist ... saw 26 minutes off the bench in Dec. 3 win over Belmont, scoring seven points and grabbed five rebounds ... pulled down pair of offensive rebounds on single possession with under two minutes to play against the Bruins, going back up and converting a 3-point play following the second board ... scored 12 points on 4-of-6 shooting off the bench in Dec. 9 win at Indiana State ... went 5-of-6 from the floor for 13 points and added five rebounds Dec. 28 at Belmont ... made first start of season Jan. 2 in win over UIC, scoring nine points ... matched career high and tied for game-high honors with six assists to go with nine points in Jan. 8 win at Oakland ... finished with 10 points (4-6 FG) and five rebounds in Jan. 10 victory at Detroit ... went 4-for-6 from the field for eight points Jan. 14 in home win over Milwaukee ... tallied eight points as well in the Jan. 16 win over Green Bay ... contributed four points, six rebounds and three assists in Jan. 18 win at Youngstown State ... tallied 10 points and grabbed three offensive boards in Jan. 28 win over Cleveland State ... posted seven points, five rebounds and three assists Feb. 15 versus Wright State ... knocked down a pair of 3-pointers as part of a 9-point, 3-assist effort at Cleveland State in Feb. 16 victory ... injured early in Feb. 19 game against Oakland, did not dress for Feb. 21, 26 or 28 games ... returned to action in HL semifinal against Green Bay Mar. 7, finishing with 10 points and five rebounds in 21 minutes off the bench.

2014-15: Appeared in all 34 games for the Crusaders as a freshman, making the majority of his appearances off the bench ... earned one start, making first career starting appearance Dec. 10 against Trinity International ... averaged 5.4 points and 3.2 rebounds per game as a rookie ... tied for third on the team in both assists (60) and blocked shots, and ranked second with an .809 free throw percentage ... scored in double figures on eight occasions ... led Valpo in scoring twice, rebounding three times and assists in five games ... earned All-Tournament Team honors at the Horizon League Champion-ship as he led Valpo with 12 points in its 54-44 title game win over Green Bay ... went 5-for-8 from the floor in the win over the Phoenix and hit a pair of 3-pointers ... debuted Nov. 14 against East Tennessee State with 11 points and five rebounds in 15 minutes off the bench ... scored season-best 17 points and also handed out a season-high six assists without committing a turnover in Nov. 19 win over IU South Bend ... grabbed a season-high nine rebounds in win at Eastern Kentucky Dec. 3 ... scored 11 points in his start against Trinity International ... filled up stat sheet in win over Goshen Dec. 21, posting nine points, seven rebounds and four assists ... grabbed seven rebounds in Horizon League win at Wright State Jan. 17 ... scored 14 points on 4-of-5 shooting from the field and a perfect 5-of-5 effort from the foul line Jan. 26 in win over Milwaukee ... played a season-high 29 minutes in win over Oakland Feb. 8, scoring 14 points to match his season high within league play ... handed out four assists without committing a turnover in NCAA Tournament game against Maryland Mar. 20.

Prep: Attended Ekonomska Skola Zadar in Croatia ... represented Croatia at the 2012 FIBA U17 World Championship, helping team capture bronze medal ... appeared in four games at the U17 World Championship, scoring ten points and grabbing five rebounds in a win over South Korea ... played final prep season for Don Bosco Prep (formerly MEPBA) in Indiana, averaging 16 points and eight rebounds per game.

Personal: David is the son of Mladen and Slavica Skara ... major is international business.

CAREER HIGHS	
Points	17, IU South Bend (11/19/14)
Rebounds	9, at Eastern Kentucky (12/3/14)
Assists	6, twice (M.R. 1/8/16)
Steals	3, Detroit (2/4/15)
Blocks	2, four times (M.R. 11/13/15)
FG Made	6, IU South Bend (11/19/14)
3PT Made	2, eight times (M.R. 3/7/16)
FT Made	5, Milwaukee (1/26/15)

2015-16 SEASON HIGHS	
Points	14, IPFW (11/13/15)
Rebounds	7, IPFW (11/13/15)
Assists	6, at Oakland (1/8/16)
Steals	1, 10 times (M.R. 2/16/16)
Blocks	2, IPFW (11/13/15)
FG Made	5, twice (M.R. 12/28/15)
3PT Made	2, four times (M.R. 3/7/16)
FT Made	4, twice (M.R. 1/8/16)





Contact: AARON LEAVITT Aaron.Leavitt@valpo.edu **Office:** 219.464.6953 **Cell:** 219.476.6680 www.valpoathletics.com

Valpo Sports Media Relations Athletics-Recreation Center 1009 Union Street Valparaiso IN 46383

#11 Shane Hammink

Guard * 6'7" * 210 lbs. * R-Junior Millingen aan de Rijn, Netherlands Oakley College [LSU]

2015-16: Debuted Nov. 13 against IPFW, scoring 10 points, including a 6-of-8 effort from the foul line ... exploded for 16 points in just 18 minutes off the bench in win over Iona Nov. 15 ... went 4-of-6 from the floor, including two 3-pointers, and 6-of-8 from the foul line for the second straight game ... also tied for team-high honors with seven rebounds ...



did not dress for Nov. 18 or Nov. 19 games (suspension) ... scored 10 points and handed out a team-high four assists Nov. 22 at #25/rv Oregon ... shot 6-of-9 from the field in tying for team-high honors with 15 points Nov. 24 in win at Oregon State ... also grabbed six rebounds against the Beavers ... threw down a trio of monster dunks in first half to spark Valpo to nine-point halftime lead at OSU ... tallied four points, three rebounds and two assists in win at Indiana State Dec. 9 ... posted seven points and four rebounds and tied season-high with three steals Dec. 11 in win at Chicago State ... went 7-of-11 from the field for team-high 19 points off the bench Dec. 28 at Belmont ... scored 13 points in 22 minutes in league-opening win over UIC Jan. 2 ... posted nine points and four rebounds in win over Milwaukee Jan. 14 ... went 4-for-5 from the floor and from the foul line for 12 points in Jan. 16 victory against Green Bay ... scored 14 points in 21 minutes off the bench Jan. 26 in win at Northern Kentucky ... knocked down a pair of 3-pointers in 10-point, three-assist effort Jan. 28 in victory against Cleveland State ... hit 5-of-6 from the field, including pair of 3-pointers, in 12-point performance Feb. 11 in win over Northern Kentucky ... also handed out a season-best five assists against the Norse ... made first start as a Crusader in Feb. 16 win at Cleveland State ... posted 11 points and three assists in Feb. 19 win over Oakland ... went 5-of-7 from the floor, including a perfect 3-of-3 mark from 3-point range, for 14 points in Feb. 21 victory against Detroit ... tallied 12 points on 5-of-7 shooting inside the arc in overtime win at Milwaukee Feb. 26 ... scored 11 points, knocking down game-winning 3-pointer with 2.2 seconds to play, in Feb. 28 win at Green Bay ... played season-high 41 minutes in HL semifinal Mar. 7 against Green Bay, finishing with 11 points and matching season best with seven rebounds.

2014-15: Sat out season as a redshirt ... maintained two seasons of eligibility.

Summer of 2014: Key component of the Netherlands' team at Division B of the FIBA U20 European Championship ... averaged 10.9 points and a team-best 6.0 rebounds per game as the Dutch went 5-1 in group play at the tournament ... later received his first call-up to the Dutch senior squad as the team prepared for European Championship qualifiers ... made his senior international debut in a friendly against the Czech Republic in early August, chipping in six points and six rebounds.

International: Has worked his way up through the Netherlands' youth teams over the years ... played for the Oranje at the U16 European Championship in 2009 (10.9 ppg, 6.3 rpg) and 2010 (17.8 ppg, 8.9 rpg) ... moved up to the U18 European Championship squad in 2011 (12.7 ppg, 7.3 rpg) and 2012 (11.5 ppg, 7.4 rpg) ... made his mark playing for the Canarias Basketball Academy, as he was named Tournament MVP at the 2012 U23 Tournament in Tourcoing, France, averaging 14 points per game ... also was tabbed Best Defensive Player at the 2012 Nike Euroleague International Junior Classification Tournament in Kaunas, Lithuania.

LSU: Appeared in 47 games over his two seasons with the Tigers, scoring 74 points and grabbing 64 rebounds ... scored in double figures twice.

Personal: Shane is the son of Geert and Rhonda Hammink ... father was drafted in the first round (26th overall) by the Orlando Magic in the 1993 NBA Draft ... father played 11 years of professional basketball, including stints with the Magic and Golden State Warriors.

2015-16 SEASON HIGHS	
Points	19, at Belmont (12/28/15)
Rebounds	7, twice (M.R. 3/7/16)
Assists	5, Northern Kentucky (2/11/16)
Steals	3, twice (M.R. 12/11/15)
Blocks	1, three times (M.R. 1/24/16)
FG Made	7, at Belmont (12/28/15)
3PT Made	3, twice (M.R. 2/28/16)
FT Made	6, twice (M.R. 11/15/15)






Contact: AARON LEAVITT Aaron.Leavitt@valpo.edu

Office: 219.464.6953 Cell: 219.476.6680 www.valpoathletics.com

Valpo Sports Media Relations Athletics-Recreation Center 1009 Union Street Valparaiso IN 46383

#14 Vashil Fernandez

Center * 6'10" * 260 lbs. * R-Senior Kingston, Jamaica Princeton Day [Md.] Academy



2015-16: Repeat Horizon League Defensive Player of the Year ... scored four points and grabbed three rebounds in 19 foul-plagued minutes in season-opening win over IPFW Nov. 13 ... rejected seven shots in Nov. 15 win over IPFW, one off his own single-game program record, and tied for team-high honors with seven rebounds ... matched career best with six field goals made, scoring 12 points in Valpo's win at Rhode Island Nov. 17 ... dressed for Nov. 18 game versus IU Kokomo, but DNP-CD ... returned to starting lineup Nov. 19 in win over Trinity Christian, posting double-double with 11 points (5-6 FG) and 10 rebounds ... led Crusaders with seven rebounds and four blocked shots at #25/rv Oregon Nov. 22 ... scored seven points at Ball State Nov. 28 ... paced all players with eight rebounds in Dec. 3 win over Belmont ... grabbed eight rebounds Dec. 28 at Belmont ... set season high with 13 rebounds and blocked six shots in Horizon League opener against UIC Jan. 2 ... led all players with 12 rebounds and added nine points and three blocked shots in win at Oakland Jan. 8 ... finished with seven rebounds and three blocks in 19 foul-plagued minutes in Jan. 10 win at Detroit ... hit his first six shots from the floor, leading the Crusaders in scoring a season-best 14 parties. "The Purphers" went 6 for 7 from the field for them player with purphers went 6 for 7 from the field for them player with purphers. "The Purphers" went 6 for 7 from the field for them player with purphers went 6 for 7 from the field for them players with purphers." with a Cakaland and a .a. ... missiled with seven feedom as and three which seven feedom as and three which seven feedom as the missiled with seven feedom and the points Jan. 14 in win over Milwaukee ... also fied for team-high honors with nine rebounds against the Panthers ... went 6-for-7 from the field for the second straight game, posting a double-double with 13 points and 11 rebounds in Jan. 16 win over Green Bay ... also blocked five shots against the Phoenix ... named Horizon League Player of the Week for his efforts against Milwaukee and Green Bay ... recorded second consecutive double-double Jan. 18 in victory at Youngstown State with 10 points and 12 rebounds ... pulled down 11 rebounds in win at Northern Kentucky Jan. 24 ... posted eight points, eight rebounds and blocked shots in Jan. 28 win over Cleveland State ... fied season best with 13 rebounds and scored 11 points for a double-double in Jan. 30 win over Youngstown State ... set Valpo's career blocked shots record with second rejection at UIC Feb. 6, breaking Raitis Grafs' mark of 228 blocks ... finished win over the Flames with eight points, nine rebounds and six blocks ... tallied six more blocks nor to with with a second rejection at UIC Feb. 11 ... rejected six more shots Feb. 16 in win at Cleveland State ... recorded five dunks in 13-point, six-rebound, three-block effort in Feb. 19 win over Oakland ... celebrated Senior Day with over the Player season finally. win over Detroit Feb. 21 with eight points (2-3 FG, 4-4 FT), nine rebounds and five blocks ... tallied five more blocked shots in win at Green Bay in Feb. 28 regular season finale.

2014-15: Appeared in all 34 of Valpo's games, starting 32 times ... named Horizon League Defensive Player of the Year ... blocked a program single-season record 98 shots ... averaged 2.9 blocked shots/game, good for 11th in the nation ... posted a block percentage of 12.97%, ranking sixth nationally ... also set Valpo's single-game blocked shots record, breaking a mark which he had shared, by rejecting eight shots against Goshen on Dec. 21 ... ranks second in Valpo history through three seasons in career blocks, having tallied 170 career rejections - 58 shy of the record ... averaged 6.9 points and 5.9 rebounds per game against Goshen on Dec. 21 ... ranks second in Valpo history through three seasons in career blocks, having tallied 170 career rejections - 58 shy of the record ... averaged 6.9 points and 5.9 rebounds per game well ... ranked seventh in the Horizon League in rebounding and tied for third in offensive rebounding (2.3/game) ... connected at a 56.4% clip from the field ... scored in double figures on seven occasions ... paced Valpo in scoring twice and in rebounding nine times ... blocked multiple shots in 28 of his 34 games, including four or more 11 times ... posted a double-double in win over IU South Bend Nov. 19, registering 13 points and 10 rebounds ... scored 11 points and blocked five shots in victory Nov. 21 over Arkansas Pine Bluff ... closed out the Central Michigan Tournament two days later with its ix points, six blocks and four steals in win against Maine ... named to All-Tournament Team at CMU for his efforts against UAPB and Maine ... grabbed 10 rebounds to close Challenge in Music City against Portland Nov. 30 ... went a perfect 6-for-6 from the floor for 12 points in win at Eastern Kentucky Dec. 3 ... tallied six blocked shots Dec. 20 in win at IPFW, less than 24 hours before his record-setting performance against Goshen ... pulled down a season-best 13 rebounds in Horizon League win over Youngstown State Jan. 4 ... scored a season-high 15 points on a perfect 6-of-6 effort from the field the next time out, Jan. 8 in win over UIC ... approached double-double against the Flames with eight rebounds while also blocking four shots ... approached double-double again in victory at Wright State Jan. 17, hitting 6-of-8 from the floor for 14 points and nine rebounds ... blocked four shots in league win at UIC Jan. 31, the third of which broke Valpo's previous single-season record of 71 blocked shots ... hit all five of his field goal attempts for 11 points in win over Oakland Feb. 8 ... tallied nine points and eight rebounds with locks over two games, just one shy of the tournament trecord ... nejected fiv Championship title game against Green Bay Mar. 10 ... finished tournament with eight blocks over two games, just one shy of the tournament record ... named to the Horizon League Academic All-League Team ... member of Horizon League Academic Honor Roll.

2013-14: Appeared in all 34 games for the Crusaders, starting 17 times ... started 15 of Valpo's 16 Horizon League games ... averaged 4.3 points and 5.1 rebounds per game ... led Valpo in rebounding nine times ... tallied 58 blocked shots, fourth-most in a single season in Crusader history ... ranked third in the league with 1.7 blocks/game ... averaged 2.4 blocks/game within league play, second-most among Horizon League players ... shot 57.8% from the floor on the season ... registered at least three blocks on nine occasions, including a program record-tying seven rejections Jan. 25 at UIC ... opened season with career-high 14-point effort in win over Murray State (Nov. 8) ... pulled down eight rebounds Nov. 10 versus North Park ... registered first career double-double Nov. 30 versus Cincinnati Christian, tallying 11 points and 12 rebounds ... registered double-double at East Tennessee State Dec. 29, playing a career-high 31 minutes and finishing with 10 points and a career-best 14 rebounds ... eight of his 14 rebounds at ETSU came on the offensive glass ... blocked five shots and grabbed seven rebounds Jan. 10 against Wright State ... tallied eight rebounds in win over Youngstown State Feb. 22 ... shot perfect 4-for-4 from the floor for 10 points at Wright State Feb. 25 ... tallied nine points and seven rebounds, including six offensive, Mar. 18 in CTT game versus Columbia ... member of Horizon League Academic Honor Roll.

2012-13: Made 27 appearances off the bench in his first year playing for the Crusaders ... scored 30 points and grabbed 38 rebounds on the season ... averaged one blocked shot per 11 minutes of playing time ... opened Crusader career with five points, including a pair of dunks, and three rebounds in win over Georgia Southern Nov. 9... blocked season-high four shots in front of a national TV audience against Northern Illinois Nov. 13 ... blocked two shots in win at Kent State Nov. 18... grabbed five rebounds at Saint Louis Dec. 2 ... set season high with six rebounds in victory over Purdue Calumet Dec. 22, a mark lewould match in just 10 minutes in BracketBusters win over Eastern Kentucky Feb. 23 ... combined to go 5-of-7 from the floor, including three dunks, in wins over Milwaukee Jan. 12 and Feb. 1 ... blocked two shots apiece in back-to-back league games against Milwaukee and UIC in early February ... named to the NABC Honors Court ... member of Horizon League Academic Honor Roll.

2011-12: Sat out his first season at Valparaiso

International: Made senior international debut for Jamaica at 2012 FIBA Central American and Caribbean Basketball Championship (Centrobasket) ... helped Jamaica to bronze medal, the country's top-ever finish at the tournament ... also played for Jamaica at 2013 FIBA Americas Championship (the country's first-ever trip to the tournament) and 2014 Centrobasket ... has traveled with Athletes in Action squads to New Zealand and China.

Prep: Concluded high school career at Princeton Day Academy in Maryland ... came on strong later in the season, posting a double-double over the second half of the year while also registering nearly five blocks per game ... helped Princeton Day to National Christian Schools Athletics Association (NCSAA) regional title ... previously played at Calabar H.S. in Jamaica ... averaged nearly a triple-double in points, rebounds and blocked shots ... led conference during 2009-10 season in both rebounds and blocked shots ... one of the founding players of the Jamaica Basketball Academy ... academically, ranked first in class in both 2008-09 and 2009-10.

	CAREER HIGHS
Points	15, UIC (1/8/15)
Rebounds	14, at East Tennessee St. (12/29/13)
Assists	2, six times (M.R. 3/7/16)
Steals	4, vs. Maine (11/23/14)
Blocks	8, Goshen (12/21/14)
FG Made	6, five times (M.R. 1/14/16)
3PT Made	
FT Made	5, three times (M.R. 11/21/14)

Personal: Vashil is the son of Sophia Green ... graduated with bachelor's degree in international business in May of 2014 ... earned master's degree in international commerce & policy in May of 2015 ... currently pursuing second master's degree in international economics & finance.

2015-16 SEASON HIGHS	
Points	14, Milwaukee (1/14/16)
Rebounds	13, twice (M.R. 1/30/16)
Assists	2, three times (M.R. 3/7/16)
Steals	3, at Wright St. (1/22/16)
Blocks	7, Iona (11/15/15)
FG Made	6, three times (M.R. 1/16/16)
3PT Made	
FT Made	4, Detroit (2/21/16)



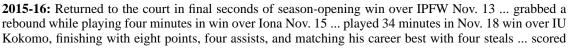


Contact: AARON LEAVITT Aaron.Leavitt@valpo.edu **Office:** 219.464.6953 **Cell:** 219.476.6680 www.valpoathletics.com

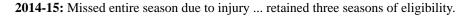
Valpo Sports Media Relations Athletics-Recreation Center 1009 Union Street Valparaiso IN 46383

#15 Lexus Williams

Guard * 6'0" * 160 lbs. * R-Sophomore Chicago, III. Marist H.S.



nine points and handed out a pair of assists Nov. 19 in victory against Trinity Christian ... grabbed three rebounds and scored two points Jan. 18 in win at Youngstown State ... pulled down two rebounds in Feb. 16 win at Cleveland State.



2013-14: Earned spot on the Horizon League All-Freshman Team for his rookie season ... appeared in all 34 games for the Crusaders, making 23 starts ... averaged 6.5 points and 2.4 assists per game, the latter ranking second on the team ... paced Valpo with 35 steals on the year ... scored in double figures eight times ... debuted with eight points in win over Murray State Nov. 8 ... earned first career start Nov. 23 versus James Madison and scored in double digits for the first time, hitting 5-of-7 from the floor for 12 points to go with season-high four steals ... played 51 minutes in triple-overtime contest against Mercer Nov. 29, scoring 15 points ... earned Horizon League Freshman of the Week honor Dec. 2 for performances against UCF (Nov. 26 - 10 points, four assists), Mercer and Cincinnati Christian (Nov. 30 - 11 points, career-high eight rebounds) ... scored 11 points in back-to-back games to kick off league play Jan. 2 against UIC and Jan. 4 at Oakland ... paced the Crusaders with a season-best 22 points in win at Detroit Jan. 15 ... hit 5-of-7 from the floor and 10-of-12 from the free throw line against the Titans ... followed with 12 points the next game versus Milwaukee Jan. 18 ... earned HL Freshman of the Week accolades for the second time Jan. 20 ... dished out season-high eight assists in win over Green Bay Jan. 29.

Prep: A four-year letterwinner for the Redhawks ... earned All-Conference honors as a senior ... led Marist to regional final during his final season after helping program capture the regional championship as a junior ... set program record for assists as a senior ... named SouthtownStar Boys Basketball Player of the Week in November of 2012 after averaging better than 26 points per game in leading Marist to the District 218 tournament title ... played AAU basketball for the D-Rose All-Stars for two years after previously playing with Ferrari.

Personal: Lexus is the son of Reggie and Annetta Williams ... major is accounting.

CAREER HIGHS	
Points	22, at Detroit (1/15/14)
Rebounds	8, Cincinnati Christian (11/30/13)
Assists	8, Green Bay (1/29/14)
Steals	4, three times (M.R. 11/18/15)
Blocks	1, three times (M.R. 2/1/14)
FG Made	6, Mercer (11/29/13)
3PT Made	3, twice (M.R. 1/4/14)
FT Made	10, at Detroit (1/15/14)

2015-16 SEASON HIGHS	
Points	9, Trinity Christian (11/19/15)
Rebounds	3, at Youngstown St. (1/18/16)
Assists	4, IU Kokomo (11/18/15)
Steals	4, IU Kokomo (11/18/15)
Blocks	
FG Made	3, twice (M.R. 11/19/15)
3PT Made	2, IU Kokomo (11/18/15)
FT Made	2, Trinity Christian (11/19/15)



2015-16

Valparaiso University Men's Basketball

Contact: AARON LEAVITT Aaron.Leavitt@valpo.edu Office: 219.464.6953 Cell: 219.476.6680 www.valpoathletics.com

Valpo Sports Media Relations Athletics-Recreation Center 1009 Union Street Valparaiso IN 46383

#21 Derrik Smits

Center * 7'1" * 235 lbs. * Freshman Zionsville, Ind. Zionsville H.S.

2015-16: Announced Nov. 18 that he would be having surgery to repair two torn ligaments in his ankle ... will redshirt and maintain four seasons of eligibility.



Prep: Named an Indiana All-Star following his senior year at Zionsville H.S. ... had eight points, five rebounds and three blocks in Indiana's win over Kentucky to clinch two-game series sweep ... averaged 14.9 points, 5.8 rebounds and 2.6 blocks per game as a senior, helping lead Zionsville to 19 wins ... scored 10.6 points per game as a junior ... a two-time All-Conference honoree ... played AAU for Spiece Indy Heat.

Personal: Son of Rik and Candice Smits ... father played 12 seasons in the NBA for the Indiana Pacers and was an NBA All-Star in 1998.

2015-16 SEASON HIGHS

Points Rebounds

Assists

Steals

Blocks

FG Made

3PT Made

FT Made



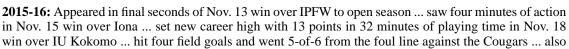


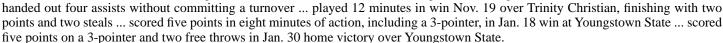
Contact: AARON LEAVITT Aaron.Leavitt@valpo.edu Office: 219.464.6953 Cell: 219.476.6680 www.valpoathletics.com

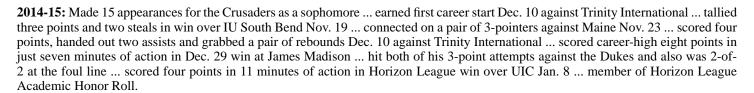
Valpo Sports Media Relations Athletics-Recreation Center 1009 Union Street Valparaiso IN 46383

#22 Nick Davidson

Guard * 6'4" * 195 lbs. * Junior Munster, Ind. Andrean H.S.







2013-14: Appeared in 14 games off the bench during his freshman season ... debuted Nov. 10 against North Park with five points and three rebounds ... scored season-best seven points versus Cincinnati Christian Nov. 30, including a perfect 4-of-4 effort from the foul line ... also tallied five assists against CCU ... knocked down 3-pointer at UCF Dec. 22 ... scored four points at Cleveland State Jan. 25.

Prep: A four-year letterwinner for the 59ers ... named Player of the Year by both the NWI Times and the Post-Tribune as a senior ... helped squad capture regional title in 2013 ... First Team All-Area in each of his final two seasons ... named an Indiana Junior All-Star following his junior season ... a four-time First Team All-Conference honoree ... helped Andrean earn sectional championships in each of his four seasons ... played AAU basketball for Meanstreets Basketball, along with teammate Jubril Adekoya ... Meanstreets won a number of tournaments, including adidas Invitational and Nike Best of the Midwest Tournament.

Personal: Nick is the son of Greg Davidson and Kathy Korwek ... major is nursing.

CAREER HIGHS	
Points	13, IU Kokomo (11/18/15)
Rebounds	3, North Park (11/10/13)
Assists	5, Cincinnati Christian (11/30/13)
Steals	2, three times (M.R. 11/19/15)
Blocks	
FG Made	4, IU Kokomo (11/18/15)
3PT Made	2, twice (M.R. 12/29/14)
FT Made	5, IU Kokomo (11/18/15)

2015-16 SEASON HIGHS		
Points	13, IU Kokomo (11/18/15)	
Rebounds	2, IU Kokomo (11/18/15)	
Assists	4, IU Kokomo (11/18/15)	
Steals	2, Trinity Christian (11/19/15)	
Blocks		
FG Made	4, IU Kokomo (11/18/15)	
3PT Made	1, twice (M.R. 1/30/16)	
FT Made	5, IU Kokomo (11/18/15)	



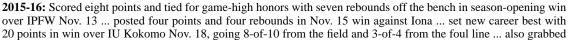




Contact: AARON LEAVITT Aaron.Leavitt@valpo.edu Office: 219.464.6953 Cell: 219.476.6680 www.valpoathletics.com Valpo Sports Media Relations Athletics-Recreation Center 1009 Union Street Valparaiso IN 46383

#23 Jubril Adekoya

Forward * 6'7" * 230 lbs. * Junior Tinley Park, III. Andrew H.S.





eight rebounds while playing 33 minutes in the starting assignment against the Cougars ... scored six points and pulled down three rebounds in Nov. 19 victory over Trinity Christian ... connected on all four of his field goal attempts, including a 3-pointer, for nine points Nov. 22 at #25/rv Oregon ... went a perfect 4-for-4 from the foul line in a six-point, four-rebound effort in Nov. 24 win at Oregon State ... posted six points and six rebounds Dec. 11 in win at Chicago State ... tallied five rebounds and three steals in Jan. 2 win to start Horizon League play against UIC ... matched season high with eight rebounds in win at Detroit Jan. 10 ... posted eight points and six rebounds in win over Milwaukee Jan. 14 ... finished with six points and five rebounds in Jan. 16 victory against Green Bay ... went 4-for-5 from the field and 4-for-4 from the foul line in 12-point effort in Jan. 18 win at Youngstown State ... recorded seven points and five rebounds Jan. 28 in win over Cleveland State ... set new career best with three made 3-pointers and went 6-of-8 from the field in 16-point effort Jan. 30 in victory over Youngstown State ... knocked down five shots from the floor in 11-point, six-rebound effort in Feb. 6 win at UIC ... posted strong all-around effort in win over Northern Kentucky Feb. 11, matching season high with eight rebounds, setting a new season best with five assists and tying his career high with four steals ... registered nine points, four rebounds and two assists in Feb. 16 win at Cleveland State ... finished with 12 points and six rebounds in Feb. 19 win over Oakland ... went 4-of-6 from the field for nine points in Feb. 21 win over Detroit.

2014-15: Appeared in 32 games for Valpo during his sophomore season, starting on four occasions ... named Horizon League Sixth Man of the Year ... averaged 4.7 points and 4.2 rebounds per game ... scored in double figures twice ... led the Crusaders in rebounding three times ... opened season with eight points and six rebounds in Nov. 14 win over East Tennessee State ... grabbed eight rebounds at Missouri Nov. 16 ... went 4-of-5 from the floor in eight-point, six-rebound effort Nov. 19 versus IU South Bend ... scored seven points, pulled down nine boards and handed out four assists without committing a turnover in Horizon League opener Jan. 2 at Oakland ... narrowly missed double-double in Jan. 8 win over UIC, going 4-of-5 from the field and finishing with 10 points and nine rebounds ... set a new career high Jan. 20 at Youngstown State, scoring 14 points on 7-of-8 shooting in just 19 minutes of action ... finished Horizon League play shooting 59.3% from the field ... member of Horizon League Academic Honor Roll ... went on Athletes in Action trip to Poland during summer of 2015.

2013-14: Saw action in all 34 games for the Crusaders as a freshman, starting 24 times ... averaged 5.8 points and 3.4 rebounds per game ... shot 53.7% from the floor on the season ... led Valpo in rebounding on four occasions ... went a perfect 4-for-4 from the floor for 11 points in second career game, Nov. 10 versus North Park - first of seven double-figure efforts on the year ... played 14 second-half minutes in comeback effort Nov. 20 at Evansville, recording four points, three rebounds and season-high six assists ... tallied seven points and eight rebounds in win over Cincinnati Christian Nov. 30 ... followed with 12-point, eight-rebound effort in Dec. 4 win at Ball State, going 5-of-6 from the floor ... narrowly missed double-double at Detroit Jan. 15, recording 11 points and nine rebounds ... scored season-best 13 points Jan. 23 at Youngstown State ... followed two games later with 5-of-6 effort from the field for 12 points in Jan. 29 win over Green Bay ... scored 11 points in return showdown with the Phoenix in Green Bay Feb. 20.

Prep: A four-year letterwinner for the Thunderbolts ... a Third Team All-State honoree as a senior ... two-time All-Area and three-time All-Conference honoree ... finished career as school's all-time leading scorer and rebounder ... also set program records for single-game and single-season rebound totals, as well as mark for most free throws in a game and most field goals in a career ... three-time First Team All-Tournament honoree at Kankakee Holiday Tournament, earning MVP honors in 2012 ... also earned two letters in track and field, setting freshman and sophomore distance records in the discus and shot put ... played AAU basketball for Meanstreets Basketball, along with teammate Nick Davidson ... Meanstreets won a number of tournaments, including adidas Invitational and Nike Best of the Midwest Tournament.

	CAREER HIGHS
Points	20, IU Kokomo (11/18/15)
Rebounds	9, three times (M.R. 1/8/15)
Assists	6, at Evansville (11/20/13)
Steals	4, twice (M.R. 2/11/16)
Blocks	2, three times (M.R. 2/28/16)
FG Made	8, IU Kokomo (11/18/15)
3PT Made	3, Youngstown St. (1/30/16)
FT Made	5, twice (M.R. 1/23/14)

CAREER HIGHS

Personal: Jubril is the son of Ade and Sade Adekoya ... major is sports management with a business minor.

2015-	16 SEASON HIGHS
Points	20, IU Kokomo (11/18/15)
Rebounds	8, three times (M.R. 2/11/16)
Assists	5, Northern Kentucky (2/11/16)
Steals	4, Northern Kentucky (2/11/16)
Blocks	2, twice (M.R. 2/28/16)
FG Made	8, IU Kokomo (11/18/15)
3PT Made	3, Youngstown St. (1/30/16)
FT Made	4, twice (M.R. 1/18/16)





Contact: AARON LEAVITT Aaron.Leavitt@valpo.edu

Office: 219.464.6953 Cell: 219.476.6680 www.valpoathletics.com

Valpo Sports Media Relations Athletics-Recreation Center 1009 Union Street Valparaiso IN 46383

#25 Alec Peters

Forward * 6'9" * 230 lbs. * Junior Washington, III. Washington H.S.





2015-16: Earned First Team All-League honors for a second straight season ... opened season with game-high 24 points and seven rebounds in win over IPFW Nov. 13 ... hit 7-of-12 from the floor and tied career high with nine free throws made ... needed just four field goal attempts for 12 points in Nov. 15 win over IPFW Nov. 13 ... hit 7-of-12 from the floor and tied career high with nine free throws made ... needed just four field goal attempts for 12 points in Nov. 15 win over IPFW Nov. 13 ... hit 7-of-12 from the floor and going 4-of-4 from the foul line ... it offer team-high honors for second straight game with seven rebounds. ... scored 14 points, including 10 in the second half, to lead Cnusaders in Nov. 17 win at Rhode Island ... scored Valpo's final five points of the win ... needed just 12 minutes to score 18 points (6-8 FG): 23 3PT; 4-5 FT) and tally four rebounds in Nov. 18 win over TU Kokonon. scored 14 opints (6-8 FG): 23 3PT; 4-5 FT) and tally four rebounds in Nov. 18 win over TU Kokonon. Scored 14 opints (6-8 FG): 23 3PT; 4-5 FT) and tally four rebounds in Nov. 18 win over Turnity Christian Nov. 19 ... scored 13 points, including three 3-pointers, at #25/rv Oregon Nov. 22 ... claimed first double-double of the year in Nov. 24 win at Oregon State, finishing with 11 points, scoring 14 in the second half of Dec. 3 win over Belmont ... posted second double-double of the season Dec. 9 in win at Indiana State, registering team highs with 15 points and 11 rebounds ... matched Valpo program record, going 6-fo-f from 3-point range in Dec. 11 win over Chicago State ... finished with 26 points and seven rebounds in the win over the Cougans ... points with 19 points and 10 rebounds ... scored 14 of his points in the first half ... tallied 13 points and 10 rebounds bec. 28 at Belmont ... finished with 12 points (4-6 FG) and nine rebounds in Jan. 2 league-opening win over UIC ... posted double-double Jan. 8 in win at Okaland, going 6-f-8 inside the arc in 15-point, 11-rebound effort ... exploded for 5-point spa

2014-15: Started all 34 games for Valpo as a sophomore ... a First Team All-Horizon League honoree and NABC First Team All-District 12 ... named Horizon League Championship tournament MVP ... became first Crusader in program history to score 1,000 points by the end of their sophomore season, cracking the milestone in the NCAA Tournament against Maryland ... led the Crusaders, averaging 16.8 points and 6.7 rebounds per game ... ranked fourth in the league in a 3-pointers/game (2.4) and 3-point percentage (46.6%), fourth in free throw percentage (82.9%) and ninth in field goal percentage (48.9%) ... closed sophomore year among top-100 in the country in scoring, field goal percentage, free throw percentage and 3-pointers/game ... finished season ninth in the nation in Ken Pomeroy's Offensive Rating metric (124.7) among players who used at least 20% of their team's possessions ... scored in double figures on 28 occasions, including 11 games of at least 20 points ... posted six points-rebounds double-doubles on the year ... led Valpo in scoring in 20 games and in rebounding 17 times ... opened season with 27-point effort to lead Valpo to win in season opener Nov. 14 against East Tennessee State ... scored 50 points over Valpo's two wins at the Central Michigan Tournament, earning All-Tournament Team honors ... shot 69.2% (18-of-26) from the floor in the two games at CMU ... closed tournament with career-high 31-point effort in just 21 minutes of action against Maine in the first half, helping stake Valpo to 25-point halftime lead ... named Horizon League Player of the Week Nov. 24 ... named Tournament MVP the next weekend at the Challenge in Music City, averaging 18.7 ppg and 5.7 rpg over three Valpo wins and hitting 58.8% of his 3-point attempts ... went for 26 points and eight rebounds in rout of Murray State Nov. 29 ... scored 20 points the next day in win over Portland ... knocked down career-high seven 3-pointers (7-of-8) in Dec. 3 win at Eastern Kentucky ... posted first double-double of year (23 points, 10 re 2014-15: Started all 34 games for Valpo as a sophomore ... a First Team All-Horizon League honoree and NABC First Team All-District 12 ... named Horizon League Championship tournament MVP

2013-14: Appeared in all 34 of the Crusaders' games as a freshman ... named to Horizon League All-Freshman Team ... four-time league Freshman of the Week ... averaged 12.7 points and 4.8 rebounds per game on the season ... highest-scoring Valpo freshman since Lubos Barton in 1998-99 ... posted most rebounds by a Crusader freshman since Raitis Grafs in 1999-2000 ... led Crusaders in scoring 12 times and in rebounding on nine occasions ... finished season 10th in the league in field goal percentage (.490), 3-point percentage (.383) and 3-pointers/game (1.7) ... also ranked among league's top-15 in scoring and free in rebounding on nine occasions ... finished season 10th in the league in field goal percentage (.490), 3-point percentage (.383) and 3-pointers/game (1.7) ... also ranked among league's top-15 in scoring and free throw percentage (.773) ... debuted with 12 points and eight rebounds in win over Murray State Nov. 8 ... earned first league Freshman of the Week award Nov. 11 ... registered a double-double at Ohio Nov. 17 with 16 points and a season-high 13 rebounds ... followed by scoring 30 points at Evansville Nov. 20 ... hit 10-of-15 from the floor, including seven 3-pointers, against the Purple Aces ... 30 points matched the most by a Valpo freshman since Grafs in January of 2000 ... followed with a 15-point effort versus James Madison next time out ... picked up HL Freshman of the Week honors Nov. 25 ... narrowly missed double-double with 22 points and nine rebounds in triple-OT outing against Mercer Nov. 29 ... tallied second 30-point effort of the season Dec. 14 in win over Loyola Marymount, going 9-16 from the field (4-7 3PT) and 8-of-9 from the foul line ... became just the fifth Crusader in the past two decades to score 30+ points at least twice in a career ... awarded league Player of the Week accolade Dec. 16 ... closed season strong, scoring in double figures in eight of the Crusaders' last ten games and leading Valpo in scoring eight times ... opened stretch with 16-point effort against Detroit Feb. 7 ... poured in 22 points, including five 3-pointers, in win over Youngstown State Feb. 22 ... received final HL Freshman of the Week accolade Feb. 29 points, just one shy of his season high ... set new HL Championship in the Crusaders' win over UIC Mar. 4 ... missed just one shot from the floor, going 10-of-11, while also going 7-of-10 from the foul line for 29 points, just one shy of his season high ... set new HL Championship precord for field goal percentage in a game (.909) ... also paced the Crusaders versus the Flames with eight rebounds ... followed with 18 points in second-round action against Mi Columbia Mar. 18 with 14 points.

CA	P	E	Е	P	ш	C	HS
UH	\mathbf{n}			\mathbf{r}	п	re i	

Points 39, at Detroit (1/10/16) 15, at Green Bay (2/28/16) Rebounds **Assists** 5, Mercer (11/29/13) **Steals** 4, Ball St. (12/13/14) **Blocks** 2, three times (M.R. 3/7/16) **FG Made** 12, at Detroit (1/10/16) **3PT Made** 7, twice (M.R. 12/3/14) FT Made 13, twice (M.R. 3/7/16)

Prep: A four-year letterwinner for the Panthers ... finished fifth in Illinois Mr. Basketball voting as a senior ... led Washington to 28 wins and a spot in the regional finals in his final season ... a First Team All-State selection in each of his final two seasons ... also twice earned First Team All-Conference honors ... team led squad to title at State Farm Tournament of Champions as a senior, earning tournament MVP honors ... played AAU basketball for Peoria Irish ... also earned two letters in football.

Personal: Alec is the son of Jeff and Carrie Peters ... major is sports management

2015-1	6 SEASON HIGHS
Points	39, at Detroit (1/10/16)
Rebounds	15, at Green Bay (2/28/16)
Assists	3, three times (M.R. 2/13/16)
Steals	3, Iona (11/15/15)
Blocks	2, vs. Green Bay (3/7/16)
FG Made	12, at Detroit (1/10/16)
3PT Made	6, at Chicago State (12/11/15)
FT Made	13, twice (M.R. 3/7/16)



2015-16

Valparaiso University Men's Basketball

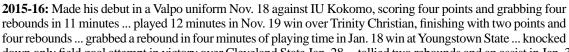
Contact: AARON LEAVITT Aaron.Leavitt@valpo.edu

Office: 219.464.6953 Cell: 219.476.6680 www.valpoathletics.com

Valpo Sports Media Relations Athletics-Recreation Center 1009 Union Street Valparaiso IN 46383

#30 Chandler Levingston Simon

Forward * 6'7" * 230 lbs. * R-Sophomore Vernon Hills, III. * Stevenson [UMKC]





down only field goal attempt in victory over Cleveland State Jan. 28 ... tallied two rebounds and an assist in Jan. 30 win over Youngstown State. 2014-15: Joined Crusader program as a walk-on ... sat out season due to NCAA transfer regulations ... retained three seasons of eligibility.

2013-14 (UMKC): Appeared in eight games in his freshman season with the Kangaroos.

Prep: Spent one season prior to his collegiate career at St. John's [Wis.] Military Academy, serving as team captain ... a two-year letterwinner for the Patriots ... helped Stevenson to a regional title in 2010 ... played AAU for First Class (2011), helping team to Sweet 16 at nationals, and Indiana Dawgs (2012).

Personal: Chandler is the son of Cliff Levingston and Denice Simon ... Cliff played 11 seasons in the NBA and won a pair of NBA championships in the early 1990's with the Chicago Bulls ... older siblings David and Kelsey both played Division I basketball as well ... major is business.

2015-16	SEASON	HIGHS

Points 4, IU Kokomo (11/18/15) Rebounds 4, twice (M.R. 11/19/15) **Assists** 1, twice (M.R. 1/30/16)

Steals Blocks

FG Made 2, IU Kokomo (11/18/15) **3PT Made**

FT Made





Men's Basketball Game Notes

Contact: AARON LEAVITT Aaron.Leavitt@valpo.edu

Office: 219.464.6953 Cell: 219.476.6680 www.valpoathletics.com Valpo Sports Media Relations Athletics-Recreation Center 1009 Union Street Valparaiso IN 46383

Exhibition Game Tuesday, Nov. 3, 2015 Valpo 75, Ulndy 67

Official Basketball Box Score -- Game Totals -- Final Statistics Indianapolis vs Valparaiso 11/03/15 7:00 p.m. at Valparaiso, Ind. (ARC)

IIIu	iai iapolio 01														
			Total	3-Ptr		Re	boun	ds							
**	Player		FG-FGA	FG-FGA	FT-FTA	Off	Def	Tot	PF	TP	Α	TO	Blk	Stl	Min
10	RAMBO, Tyler	f	5-17	0-3	4-4	4	3	7	3	14	1	4	0	0	29
32	SLAVIK, Andrej	С	0-3	0-0	0-0	0	5	5	3	0	0	- 1	2	2	18
03	LOYD, Jordan	9	4-13	0-6	6-8	2	9	11	4	14	3	2	0	2	36
11	BARKER, Lucas	9	3-11	1-4	4-6	0	5	5	1	11	7	2	0	2	36
30	DAVIDSON, Eric	g	4-8	3-5	2-2	0	2	2	2	13	- 1	- 1	0	-1	30
22	BOND-FLOURNOY, J.		0-0	0-0	1-2	0	0	0	0	- 1	0	- 1	0	- 1	6
24	RETIC, Joe		1-6	0-3	0-0	0	0	0	2	2	1	1	0	- 1	14
44	KEMPSON, Jesse		3-5	2-4	2-3	2	2	4	5	10	0	0	0	0	22
45	CROCKER, Jamel		1-4	0-0	0-0	2	- 1	3	3	2	0	0	0	0	9
	Team					3	2	5							
	Totals		21-67	6-25	19-25	13	29	42	23	67	13	12	2	9	200

FG % 1st Half:	6-31	19.4%	2nd half:	15-36	41.7%	Game:	21-67	31.3%	De
3FG % 1st Half:	4-10	40.0%	2nd half:	2-15	13.3%	Game:	6-25	24.0%	Reb
FT % 1st Half:	12-15	80.0%	2nd half:	7-10	70.0%	Game:	19-25	76.0%	

Valparaiso 75	5

88	Player		FG-FGA	FG-FGA	FT-FTA	Off	Def	Tot	PF	TP	Α	TO	Blk	Stl	Min
25	PETERS, Alec	f	10-17	2-4	12-15	2	4	6	0	34	1	1	1	0	28
14	FERNANDEZ, Vashil	О	1-2	0-0	5-10	2	4	6	2	7	0	3	4	0	24
00	CARTER, Keith	9	3-6	2-3	0-0	0	3	3	3	8	2	3	1	0	24
02	WALKER, Tevonn	9	1-5	0-2	1-2	0	2	2	4	3	1	- 1	0	2	28
05	WALKER, Darien	g	3-9	0-2	3-3	0	8	8	2	9	3	- 1	1	1	24
03	JOSEPH, Max		1-3	0-0	0-0	1	2	3	2	2	4	2	0	-1	16
10	SKARA, David		1-5	0-2	0-0	1	2	3	1	2	1	0	0	0	18
11	HAMMINK, Shane		1-4	0-0	0-0	0	3	3	0	2	1	- 1	1	- 1	12
15	WILLIAMS, Lexus		0-0	0-0	0-0	0	0	0	0	0	0	0	0	0	0+
21	SMITS, Derrik		2-6	0-0	0-0	1	2	3	1	4	1	0	1	0	12
22	DAVIDSON, Nick		0-0	0-0	0-0	0	0	0	0	0	0	0	0	0	0+
23	ADEKOYA, Jubril		2-5	0-1	0-0	3	3	6	4	4	0	1	0	0	14
	Team					2	3	5							
	Totals		25-62	4-14	21-30	12	36	48	19	75	14	13	9	5	200
38	FG % 1st Half: 15-37 40.5% FG % 1st Half: 4-10 40.0% FT % 1st Half: 5-6 83.3%	2r	nd half: 0	1-25 40.0 1-4 0.0 1-24 66.1	0% Ga	me:	25-62 4-14 21-30	2	0.3% 8.6% 0.0%						Deadball Rebounds 5

Score by periods	1st	2nd	Total
Indianapolis	28	39	67
Valparaiso	39	36	75

Last FG - UINDY 2nd-00:34, VALPO 2nd-03:59. Largest lead - UINDY None, VALPO by 14 1st-05:41. I IINDY led for 00:00. VALPO led for 38:25. Game was tied for 01:35

Points	In Paint	Off T/O	2nd Chance	Fast Break	Bench
UINDY	24	10	9	8	15
VALPO	36	8	14	11	14

Game #3 Tuesday, Nov. 17, 2015 Valpo 58, Rhode Island 55

Official Basketball Box Score -- Game Totals -- Final Statistic Valparaiso vs Rhode Island 11/17/15 10:00 AM at Kingston, R.I. (Thomas M. Ryan Center)

Valparaiso 58 • 3-0

##	Player		FG-FGA	FG-FGA	FT-FTA	Off	Def	Tot	PF	TP	A	TO	Blk	Stl	Min
14	FERNANDEZ, Vashil	f	6-12	0-0	0-1	2	2	4	4	12	0	4	2	1	29
25	PETERS, Alec	f	4-12	1-5	5-5	0	5	5	3	14	1	3	0	0	37
00	CARTER, Keith	g	4-7	2-4	2-2	0	5	5	2	12	2	3	0	3	34
02	WALKER, Tevonn	g	6-11	0-1	0-1	1	4	5	3	12	2	- 1	1	2	31
05	WALKER, Darien	g	0-4	0-1	2-2	- 1	8	9	1	2	0	1	0	- 1	24
01	NICKERSON, E. Victor		0-3	0-0	0-0	0	4	4	1	0	0	2	0	0	10
03	JOSEPH, Max		0-1	0-0	0-0	-1	- 1	2	1	0	0	- 1	0	0	6
11	HAMMINK, Shane		1-3	0-0	0-0	-1	2	3	2	2	1	- 1	1	- 1	15
23	ADEKOYA, Jubril		1-1	0-0	2-2	0	0	0	2	4	0	0	0	0	14
	Team					3	- 1	4				- 1			
	Totals		22-54	3-11	11-13	9	32	41	19	58	6	17	4	8	200
	FG % 1st Half: 8-30 26.7% 3FG % 1st Half: 0-7 0.0%	21		I-24 58:	0% Ga	me:	22-54 3-11	2	0.7%						Deadball Debounds

Rhode Island 55 • 1-1

**	Player		FG-FGA	FG-FGA	FT-FTA	Off	Def	Tot	PF	TP	Α	TO	Blk	Stl	Min
12	MARTIN, Hassan	f	4-11	0-0	2-6	4	6	10	2	10	0	5	6	- 1	38
23	IVERSON, Kuran	f	2-6	0-0	2-2	-1	- 1	2	4	6	- 1	3	- 1	- 1	21
01	GARRETT, Jarvis	g	3-7	1-2	4-7	0	2	2	1	11	3	2	0	- 1	37
04	McGLYNN, Four	g	4-11	3-7	2-3	0	2	2	1	13	2	0	0	3	35
32	TERRELL, Jared	д	4-14	2-5	1-2	0	6	6	3	11	- 1	2	- 1	- 1	36
25	THOMPSON, Christion		0-0	0-0	0-0	0	0	0	0	0	0	0	0	0	10
33	WATSON, Earl		1-2	0-0	2-4	0	5	5	1	4	0	2	- 1	1	21
45	AKELE, Nicola		0-0	0-0	0-0	0	0	0	1	0	0	0	0	0	2
	Team					3	3	6							
	Totals		18-51	6-14	13-24	8	25	33	13	55	7	14	9	8	200
	FG % 1st Half: 6-25 24.0% 3FG % 1st Half: 3-7 42.9% FT % 1st Half: 5-12 41.7%	21	d half: 3	1-26 46. 1-7 42. 1-12 66.	9% Ga	me:	18-51 6-14 13-24	- 4	5.3% 2.9% 4.2%						Deadba teboun: 4

Score by periods	1st	2nd	Total		In	Off	2nd	F
Valparaiso	18	40	58	Points VALPO	Paint 32	T/O	Chance	Bro
Rhode Island	20	35	55	URI	22	16	7	3

Game #1 Friday, Nov. 13, 2015 Valpo 78, IPFW 64

Official Basketball Box Score -- Game Totals -- Final Statistics IPFW vs Valparaiso 11/13/15 7:30 p.m. at Valparaiso, Ind. (ARC)

IPFW 64 • 0-1

						Reboullus									
	Player		FG-FGA	FG-FGA	FT-FTA	Off	Def	Tot	PF	TP	Α	TO	Blk	Stl	Min
44	Joe Reed	f	3-7	1-3	0-1	1	1	2	4	7	2	2	0	0	26
45	Brent Calhoun	c	0-1	0-0	0-0	0	3	3	5	0	- 1	0	0	0	19
00	Mo Evans	g	6-10	2-4	3-4	0	- 1	- 1	3	17	3	5	0	0	28
04	John Konchar	9	4-6	0-1	3-6	0	3	3	4	11	- 1	- 1	0	2	28
10	Max Landis	9	5-9	3-6	1-2	0	4	4	3	14	4	4	0	3	39
02	DeAngelo Stewart		0-0	0-0	0-0	0	2	2	-1	0	0	0	- 1	0	11
05	Charles Ruise Jr.		2-7	2-3	2-2	0	2	2	3	8	- 1	0	0	- 1	16
12	Michael Calder		3-5	1-2	0-0	0	0	0	2	7	- 1	2	0	0	13
34	Racine Talla		0-6	0-3	0-0	1	3	4	2	0	0	4	- 1	0	18
50	Andrew Poulter		0-1	0-0	0-0	0	0	0	0	0	0	0	0	0	2
	Team					5	3	8							
	Totals		23-52	9-22	9-15	7	22	29	27	64	13	18	2	6	200
FG % 1st Hall: 11-26 42.3% 2nd hall: 12-26 46.2% Game: 23-52 44.2% Deadball 3FG % 1st Hall: 5-10 50.0% 2nd hall: 4-12 33.3% Game: 9-22 40.9% Rebounds															

Valparaiso 78 • 1-0

	Player		FG-FGA	FG-FGA	FT-FTA	Off	Def	Tot	PF	TP	Α	TO	Blk	Stl	Min
25	PETERS, Alec	- 1	7-12	1-4	9-10	3	4	7	1	24	0	1	0	1	32
14	FERNANDEZ, Vashil	С	2-2	0-0	0-2	1	2	3	4	4	- 1	3	- 1	1	19
00	CARTER, Keith	g	2-5	1-2	5-7	1	0	- 1	3	10	4	1	0	3	30
02	WALKER, Tevonn	g	3-8	1-2	1-3	0	- 1	- 1	-1	8	- 1	- 1	0	1	24
05	WALKER, Darien	9	0-4	0-2	0-0	0	2	2	-1	0	- 1	1	0	1	19
03	JOSEPH, Max		0-1	0-1	0-2	0	2	2	1	0	2	2	0	1	11
10	SKARA, David		5-8	2-3	2-2	2	5	7	3	14	3	0	2	1	27
11	HAMMINK, Shane		2-3	0-1	6-8	0	3	3	1	10	0	2	0	1	16
15	WILLIAMS, Lexus		0-0	0-0	0-0	0	0	0	0	0	0	0	0	0	0+
22	DAVIDSON, Nick		0-0	0-0	0-0	0	0	0	0	0	0	0	0	0	0+
23	ADEKOYA, Jubril		3-7	0-1	2-4	2	5	7	0	8	- 1	1	- 1	0	22
	Team					2	4	6							
	Totals		24-50	5-16	25-38	11	28	39	15	78	13	12	4	10	200
3	FG % 1st Half: 1-8 12	.5% 2n	d half: 4	-24 54.: -8 50.	0% Ga	me:	24-50 5-16	3	8.0% 1.3%						Deadball lebounds
									5.8%						6

Officials: Bryan Anslinger, Larry Martin, Michael Brya Technical fouls: IPFW-None. Valparaiso-None. Attendance: 4117

Score by periods	1st	2nd	Total
IPFW	29	35	64
Valparaiso	34	44	78

Last FG - IPFW 2nd-01:18, VALPO 2nd-00:44. Largest lead - IPFW by 2 1st-17:57, VALPO by 14 2nd-00:24. IPFW led for 08:18, VALPO led for 30:09. Game was field for 03:01

	In	Off	2nd	Fast	
Points	Paint	T/O	Chance	Break	Bench
IPFW	24	9	6	5	15
VALPO	30	21	11	12	32
			4 times.		

Game #4 Wednesday, Nov. 18, 2015 Valpo 78, IU Kokomo 40

IU Kokomo 40 • 0-4

	Player		FG-FGA	FG-FGA	FT-FTA	Off	Def	Tot	PF	TP	Α	TO	Blk	Stl	Min
42	Micah Pier		3-4	0-0	2-3	1	0	1	3	8	0	0	0	0	18
11	Devon Burton	9	0-2	0-1	0-0	- 1	0	- 1	-1	0	-1	0	0	0	11
20	Trent Elliot	9	3-14	1-6	0-0	- 1	2	3	2	7	-1	4	0	0	30
24	Jerome Campbell	9	2-6	0-0	0-0	0	4	4	2	4	4	5	0	-1	27
33	Christian Smith		2-8	1-5	2-2	0	- 1	- 1	-1	7	0	- 1	0	- 1	24
04	Jonathan Hurt		0-2	0-2	2-2	0	2	2	-1	2	-1	0	0	0	13
21	Bryan Powell		0-4	0-4	0-0	- 1	9	10	-1	0	0	2	0	0	30
22	David Kelly		2-5	1-3	3-4	0	3	3	4	8	0	1	- 1	0	18
41	Toby Vanliew		1-3	0-2	2-3	- 1	0	- 1	0	4	0	0	- 1	0	14
50	Stephen Calhoun		0-1	0-0	0-1	0	0	0	3	0	0	1	0	0	15
	Team					1	2	3							
	Totals		13-49	3-23	11-15	6	23	29	18	40	7	14	2	2	200
3	FG % 1st Half: 6-27 FG % 1st Half: 2-12 FT % 1st Half: 4-4	16.7% 2	nd half: 1	-22 31. -11 9. -11 63.	1% Gar	me:	13-49 3-23 11-15	1	6.5% 3.0% 3.3%						Deadba lebound

			Total	3-Ptr		Re	boun	ds							
**	Player		FG-FGA	FG-FGA	FT-FTA	Off	Def	Tot	PF	TP	Α	TO	Blk	Stl	Min
01	NICKERSON, E. Victor	f	1-4	0-2	2-4	0	9	9	0	4	1	4	0	2	35
23	ADEKOYA, Jubril	f	8-10	1-1	3-4	- 1	7	8	4	20	- 1	1	0	0	33
25	PETERS, Alec	f	6-8	2-3	4-5	0	4	4	1	18	2	0	0	1	12
02	WALKER, Tevonn	g	2-3	1-2	0-1	0	0	0	1	5	0	0	- 1	0	8
03	JOSEPH, Max	я	2-6	1-3	1-3	3	4	7	1	6	5	0	0	2	35
15	WILLIAMS, Lexus		3-9	2-6	0-0	- 1	- 1	2	0	8	4	1	0	4	34
22	DAVIDSON, Nick		4-12	0-4	5-6	0	2	2	3	13	4	0	0	1	32
30	LEVINGSTON SIMON, C.		2-3	0-0	0-0	2	2	4	5	4	0	1	0	0	11
	Team					2	3	5							
	Totals		28-55	7-21	15-23	9	32	41	15	78	17	7	1	10	200
3	FG % 1st Half: 18-29 62.1% FG % 1st Half: 5-12 41.7% FT % 1st Half: 12-19 63.2%	21	d half: 2	1-26 38.5 1-9 22.3 1-4 75.6	2% Gar	me:	28-55 7-21 15-23	3	0.9% 3.3% 5.2%						Deadball tebounds 3,1

Score by periods	1st	2nd	Total
IU Kokomo	18	22	40
Valparaiso	53	25	78



Game #2 Sunday, Nov. 15, 2015 Valpo 83, Iona 58

Official Basketball Box Score — Game Totals — Final Statistics lona vs Valparaiso 11/15/15 1:30 p.m. at Valparaiso, Ind. (ARC)

Iona 58 • 0-1

			Total	3-Ptr			boun	ds							
**	Player		FG-FGA	FG-FGA	FT-FTA	Off	Def	Tot	PF	TP	Α	TO	Blk	Stl	Mi
23	Washington, Jordan	f	3-8	0-0	2-2	2	3	5	3	8	0	- 1	0	0	15
25	Rountree, Aaron	f	2-4	0-0	0-0	0	4	4	4	4	1	2	2	- 1	- 19
01	Williams, Isaiah	9	3-10	2-6	0-0	0	3	3	3	8	0	2	0	- 1	3
04	Casimir, Schadrac	9	2-4	0-0	0-0	0	2	2	1	4	- 1	- 1	0	- 1	2
05	English, A.J.	g	2-7	0-2	8-10	0	3	3	- 1	12	5	3	0	0	3
00	McGill, Rickey		0-1	0-1	0-0	0	- 1	- 1	0	0	0	2	0	0	
02	Amayo, Kelvin		1-7	1-1	0-0	0	- 1	- 1	2	3	2	3	0	2	- 1
03	Muhammad, Ibn		0-2	0-2	2-2	0	0	0	2	2	1	0	0	- 1	
13	Proctor, Jahaad		1-4	1-4	0-0	- 1	3	4	- 1	3	0	0	0	0	
15	Much, Deyshonne		3-11	2-6	4-4	1	4	5	4	12	2	- 1	- 1	3	2
22	Bessick, Taylor		1-3	0-0	0-0	3	3	6	4	2	0	- 1	0	0	13
24	Nwokeabia, Benjamin		0-1	0-1	0-0	0	0	0	1	0	0	0	0	0	
33	Westrop, Saren		0-0	0-0	0-0	0	0	0	0	0	0	0	0	0	
	Team					4	0	4				- 1			
	Totals		18-62	6-23	16-18	11	27	38	26	58	12	17	3	9	20

FG % 1st Half: 10-31 32.3% 2nd half: 8-31 25.8% Game: 18-62 29.0% 3FG % 1st Half: 3-8 37.5% 2nd half: 3-15 20.0% Game: 6-23 26.1% FT % 1st Half: 2-2 100.0% 2nd half: 14-16 87.5% Game: 18-18 88.9%

Valparaiso 83 • 2-0

	•		Total	3-Ptr		Re	boun	ds							
**	Player		FG-FGA	FG-FGA	FT-FTA	Off	Def	Tot	PF	TP	Α	TO	Blk	Stl	Min
25	PETERS, Alec	f	3-4	2-3	4-4	0	7	7	0	12	1	- 1	1	3	27
14	FERNANDEZ, Vashil	С	1-5	0-0	3-4	3	4	7	2	5	0	2	7	- 1	26
00	CARTER, Keith	9	4-6	3-5	0-1	0	- 4	4	2	11	5	- 1	0	0	19
02	WALKER, Tevonn	9	5-8	1-2	6-6	0	0	0	3	17	3	- 1	0	- 1	20
05	WALKER, Darien	9	1-7	1-4	1-2	0	- 1	- 1	0	4	- 1	2	0	0	16
01	NICKERSON, E. Victor		3-6	0-0	4-4	1	- 1	2	1	10	0	0	0	0	12
03	JOSEPH, Max		0-5	0-2	2-3	- 1	4	5	4	2	5	- 1	0	3	21
10	SKARA, David		1-3	0-1	0-2	0	- 1	- 1	3	2	0	3	1	0	18
11	HAMMINK, Shane		4-6	2-3	6-8	- 1	6	7	3	16	0	3	0	0	18
15	WILLIAMS, Lexus		0-2	0-2	0-0	0	- 1	- 1	0	0	0	0	0	0	4
22	DAVIDSON, Nick		0-0	0-0	0-0	0	0	0	0	0	0	0	0	0	4
23	ADEKOYA, Jubril		1-2	0-0	2-2	0	4	4	2	4	0	- 1	0	0	15
	Team					3	0	3				- 1			
	Totals		23-54	9-22	28-36	9	33	42	20	83	15	16	9	8	200
	FG % 1st Half: 14-30 46.7% 3FG % 1st Half: 7-14 50.0% FT % 1st Half: 7-13 53.8%	2r	d half: 2	-24 37. 9-8 25. 1-23 91.	0% Ga	me:	23-54 9-22 28-36	4	2.6% 0.9% 7.8%						Deadba tebound 3

Officials: James Breeding, Brent Hampton, Tim Gattis Technical fouls: Iona-None. Valparaiso-None.

Score by periods	1st	2nd	Total
lona	25	33	58
Valparaiso	42	41	83

Game #5 Thursday, Nov. 19, 2015 Valpo 89, Trinity Christian 42

Official Basketball Box Score -- Game Totals -- Final S Trinity Christian vs Valparaiso 11/19/15 7:00 p.m. at Valparaiso, Ind. (ARC)

Trinity Christian 42

111	ility Cilibudii 42														
			Total	3-Ptr		Re	boun	ids							
**	Player		FG-FGA	FG-FGA	FT-FTA	Off	Def	Tot	PF	TP	Α	TO	Blk	Stl	Min
24	Perry, Jordan	f	7-21	1-5	2-5	2	2	4	3	17	1	2	1	0	33
50	Garrett, Nari	c	1-7	0-0	0-0	2	2	4	2	2	- 1	- 1	- 1	0	22
21	Cantu, Christian	g	0-1	0-0	0-0	- 1	2	3	3	0	- 1	0	0	0	13
22	Jonkman, Caleb	g	3-9	3-7	1-2	0	2	2	3	10	2	4	0	1	29
23	Birgans, Myles	g	1-6	1-4	0-2	0	0	0	0	3	0	2	0	0	21
10	Tubbs, Ryan		1-1	0-0	0-1	2	2	4	1	2	6	3	0	- 1	23
20	Veldheer, Matt		0-1	0-1	0-0	0	0	0	0	0	0	0	0	0	2
30	Johnson, Aaron		0-3	0-3	0-0	0	0	0	2	0	0	0	0	2	8
32	Buffham, David		0-0	0-0	0-0	0	2	2	2	0	- 1	0	0	0	10
35	Austell, Zack		2-7	2-5	0-0	1	2	3	2	6	- 1	3	- 1	- 1	19
40	Zylstra, Tyler		0-1	0-0	0-0	- 1	0	- 1	0	0	0	0	0	0	2
45	Haan, Aaron		0-0	0-0	0-0	0	1	- 1	0	0	0	0	0	0	2
51	Brinks, Ben		1-1	0-0	0-2	1	2	3	4	2	0	0	0	0	16
	Team					2	2	4							
	Totals	П	16-58	7-25	3-12	12	19	31	22	42	13	15	3	5	200

FG % 1st Half: 10-28 35.7% 2nd half: 6-30 20.0% Game: 16-58 27.6% 3FG % 1st Half: 4-10 40.0% 2nd half: 3-15 20.0% Game: 7-25 28.0% FS % 1st Half: 3-7 4.0% 2nd half: 3-15 0.0% Game: 7-25 28.0% G

0.0	Player		FG-FGA	FG-FGA	FT-FTA	Off	Def	Tot	PF	TP	Α	TO	Blk	Stl	Min
25	PETERS, Alec	t	5-8	0-1	0-0	3	3	6	1	10	3	1	0	0	18
14	FERNANDEZ, Vashil	С	5-6	0-0	1-3	3	7	10	0	11	2	0	- 1	2	21
00	CARTER, Keith	g	2-4	0-2	1-2	0	5	5	1	5	3	2	1	0	15
02	WALKER, Tevonn	g	3-4	1-2	3-4	0	3	3	3	10	2	- 1	0	- 1	15
05	WALKER, Darien	g	9-17	1-7	1-1	- 1	9	10	1	20	- 1	- 1	0	- 1	31
01	NICKERSON, E. Victor		1-5	0-2	3-4	2	1	3	3	5	2	3	0	0	21
03	JOSEPH, Max		2-6	1-4	4-4	0	- 1	- 1	2	9	0	0	0	- 1	29
15	WILLIAMS, Lexus		3-5	1-3	2-3	- 1	1	2	1	9	2	0	0	- 1	13
22	DAVIDSON, Nick		1-2	0-0	0-0	0	- 1	- 1	1	2	1	0	0	2	12
23	ADEKOYA, Jubril		2-3	0-0	2-2	2	1	3	1	6	- 1	- 1	0	- 1	13
30	LEVINGSTON SIMON, C.		1-2	0-0	0-0	- 1	3	4	2	2	- 1	0	0	0	12
	Team					- 1	1	2							
	Totals		34-62	4-21	17-23	14	36	50	16	89	18	9	2	9	200

Score by periods	1st	2nd	Total
Trinity Christian	27	15	42
Valparaiso	48	41	89

FG % 1st Half: 19-34 55.9% 2nd half: 15-28 53.8% Game: 34-62 54.8% \$FG % 1st Half: 1-10 10.0% 2nd half: 3-11 27.3% Game: 4-21 19.0% FT % 1st Half: 9-14 64.3% 2nd half: 8-9 88.9% Game: 17-23 73.9%





Men's Basketball Game Notes

Contact: AARON LEAVITT Aaron.Leavitt@valpo.edu

Office: 219.464.6953 Cell: 219.476.6680 www.valpoathletics.com Valpo Sports Media Relations Athletics-Recreation Center 1009 Union Street Valparaiso IN 46383

Game #8

Saturday, Nov. 28, 2015

Ball State 69, Valpo 66

FG-FGA FG-FGA FT-FTA Off Def Tot PF

4 200

Score tied - 3 times. I ead changed - 3 times

FG % 1st Half: 8-26 30.8% 2nd half: 15-31 48.4% Game: 23-57 40.4% 3FG % 1st Half: 3-10 30.0% 2nd half: 4-10 40.0% Game: 7-20 35.0% FT % 1st Half: 4-8 50.0% 2nd half: 9-13 68.2% Game: 13-21 61.9%

Game #6 Sunday, Nov. 21, 2015 #25/rv Oregon 73, Valpo 67

Official Basketball Box Score -- Game Totals -- Final Statistics Valparaiso vs Oregon 11-22-15 3:02 PM at Matthew Knight Arena, Eugene, Ore.

va	Iparaiso	67 • 3	5-1	

		Total	3-1-0		Re	DOUI	us							
##	Player	FG-FGA	FG-FGA	FT-FTA	Off	Def	Tot	PF	TP	Α	TO	Blk	Stl	Min
25	PETERS, Alec f	4-9	3-7	2-3	1	2	3	2	13	2	3	0	1	35
14	FERNANDEZ, Vashil	1-4	0-0	0-0	3	4	7	4	2	0	0	4	0	21
00	CARTER, Keith 9	3-9	1-5	1-1	3	4	7	4	8	2	2	- 1	- 1	30
02	WALKER, Tevonn g	6-13	2-7	0-0	1	2	3	2	14	2	-1	0	0	30
05	WALKER, Darien	3-9	3-7	2-2	0	4	4	2	11	- 1	2	0	3	22
01	NICKERSON, E. Victor	0-1	0-1	0-0	0	0	0	2	0	0	2	0	0	5
03	JOSEPH, Max	0-0	0-0	0-0	0	0	0	1	0	1	1	0	0	11
11	HAMMINK, Shane	5-11	0-4	0-0	0	3	3	1	10	4	4	0	- 1	23
23	ADEKOYA, Jubril	4-4	1-1	0-0	- 1	- 1	2	3	9	0	- 1	0	0	23
	Team				- 1	- 1	2							
	Totals	26-60	10-32	5-6	10	21	31	21	67	12	16	5	6	200

FG % 1st Hall: 15-33 45.5% 2nd half: 11-27 40.7% Game: 26-60 43.3% 3FG % 1st Hall: 4-14 28.6% 2nd half: 6-18 33.3% Game: 10-32 31.3% FT % 1st Hall: 1-2 50.0% 2nd half: 4-4 100.0% Game: 5-6 83.3%

Oregon 73 • 4-0

**	Player		FG-FGA	FG-FGA	FT-FTA	Off	Def	Tot	PF	TP	Α	TO	Blk	Stl	Min
23	Cook, Elgin	f	3-9	0-2	7-7	1	3	4	3	13	3	2	0	2	34
24	Brooks, Dillon	f	12-24	0-3	2-2	8	5	13	3	26	0	3	0	- 1	36
25	Boucher, Chris	С	0-5	0-1	3-5	-1	8	9	0	3	- 1	- 1	3	2	35
02	Benson, Casey	9	2-4	1-2	1-4	0	- 1	- 1	3	6	4	0	0	0	34
05	Dorsey, Tyler	g	7-9	3-4	4-5	- 1	4	5	1	21	- 1	4	0	2	33
00	Benjamin, Dwayne		0-5	0-3	0-0	0	- 1	- 1	1	0	0	0	0	2	19
21	Small, Kendall		2-2	0-0	0-1	0	0	0	0	4	0	3	0	0	6
35	Manuel, Trevor		0-0	0-0	0-0	0	- 1	- 1	0	0	0	0	0	0	2
41	Sorkin, Roman		0-0	0-0	0-0	0	0	0	0	0	0	0	0	0	- 1
	Team					3	- 1	4							
	Totals		26-58	4-15	17-24	14	24	38	11	73	9	13	3	9	200
	3FG % 1st Half: 1-5 20	0.0% 2r	d half: 3	i-30 50.1 -10 30.1 '-9 77.1	0% Ga	me:	26-58 4-15 17-24	2	4.8% 6.7% 0.8%						Deadball tebounds 4,1

Officials: Dick Cartmell, Gregory Nixon, Rick Batsell Technical fouls: Valparaiso-None. Oregon-None. Attendance: 5752



Game #7 Tuesday, Nov. 23, 2015 Valpo 63, Oregon State 57

Official Basketball Box Score – Game Totals – Final Statistics Valparaiso vs Oregon State 11/24/15 6:00 PM at Corvallis, Ore. (Gill Coliseum)

Valparaiso 63 • 6-1

			Total	3-PU		. Re	DOUL	us							
44	Player		FG-FGA	FG-FGA	FT-FTA	Off	Def	Tot	PF	TP	Α	TO	Blk	Stl	Min
14	FERNANDEZ, Vashil	f	2-3	0-0	0-0	2	2	4	5	4	- 1	0	2	0	26
25	PETERS, Alec	f	3-12	2-7	3-4	3	9	12	3	11	- 1	3	- 1	- 1	38
00	CARTER, Keith	9	2-8	0-4	1-5	- 1	4	5	1	5	4	- 1	0	0	32
02	WALKER, Tevonn	9	5-9	1-2	4-4	0	4	4	4	15	- 1	3	0	2	27
05	WALKER, Darien	g	0-3	0-1	0-0	0	0	0	2	0	0	- 1	0	0	10
01	NICKERSON, E. Victor		2-3	1-1	2-2	0	0	0	2	7	-1	3	0	0	18
11	HAMMINK, Shane		6-9	0-1	3-4	- 1	5	6	2	15	0	2	0	3	33
23	ADEKOYA, Jubril		1-4	0-0	4-4	0	4	4	1	6	0	0	0	2	16
	Team					3	2	5							
	Totals		21-51	4-16	17-23	10	30	40	20	63	8	13	3	8	200
	FG % 1st Half: 14-30 46.7% 3FG % 1st Half: 4-9 44.4% FT % 1st Half: 2-4 50.0%	2r	d half: 0	-21 33. i-7 0. i-19 78.	0% Gar	me:	21-51 4-16 17-23	2	1.2% 5.0% 3.9%						Deadball tebounds 4

Oregon State 57 • 4-1

11	Player		FG-FGA	FG-FGA	FT-FTA	Off	Def	Tot	PF	TP	Α	TO	Blk	Stl	Min
12	Eubanks, Drew	f	0-1	0-0	0-0	- 1	6	7	1	0	0	2	5	- 1	30
30	Schaftenaar, Olaf	f	1-4	1-3	0-0	0	3	3	3	3	2	- 1	0	0	19
01	Paytonll, Gary	g	11-25	0-2	3-5	6	5	11	1	25	2	2	0	3	40-
11	Duvivier, Malcolm	9	3-5	0-1	2-2	0	- 1	- 1	2	8	0	- 1	0	0	30
13	Morris-Walker, Langs	9	0-3	0-1	1-2	0	2	2	2	- 1	2	- 1	0	0	19
02	Thompson Jr, Stephen		3-7	2-4	1-3	0	0	0	4	9	0	- 1	0	0	18
03	Tinkle, Tres		2-8	1-2	2-3	- 1	- 1	2	3	7	- 1	- 1	- 1	2	22
04	Bruce, Derrick		0-1	0-0	2-2	0	0	0	0	2	0	2	0	- 1	12
05	N'diaye, Cheikh		0-0	0-0	0-0	0	0	0	0	0	0	0	0	0	3
23	Rakocevic, Gliforije		1-2	0-0	0-0	0	- 1	- 1	3	2	0	- 1	0	0	7
	Team					0	3	3							
	Totals		21-56	4-13	11-17	8	22	30	19	57	7	12	6	7	200
3	FG % 1st Half: 9-27 33.3% FG % 1st Half: 1-6 16.7% FT % 1st Half: 6-7 85.7%	2r	d half: 3	-29 41. -7 42.1 -10 50.1	9% Gar	ne:	21-56 4-13 11-17	3	7.5% 0.8% 4.7%						Deadball ebounds 3

Total 3-Ptr

Officials: Randy McCall, Bob Staffen, Kevin Brill Technical fouls: Valparaiso-None. Oregon State-None. Attendance: 5235

Score by periods	1st	2nd	Total
Valparaiso	34	29	63
Oregon State	25	32	57

Last FG + VALPO 2nd-05:05, OSU 2nd-00:09. Largest lead + VALPO by 17 2nd-12:28, OSU by 2 1st-14:22.



Game #10 Wednesday, Dec. 9, 2015 Valpo 69, Indiana State 63

Official Basketball Box Score – Game Totals – Final Statistics Valparaiso vs Indiana State 12/09/15 7:05 pm at Hulman Center

Player
CARTER, Keith
NICKERSON, E. Victor
WALKER, Darien
FERNANDEZ, Vashil
PETERS, Alec
JOSEPH, Max
SKARA, David
HAMMINK, Shane
ADEKOYA, Jubril
Team

Indiana State 63 • 3-5

Player
Clemons, Everett
Smith, Khristian
Brown, Devonte
Van Scyor, Matt
Murphy, Brandon
Scott, Brenton
Drustor, Grant
Burnschoen, Niels
Prusator, Grant
Burnett, Brandon
Paige, Laouarious
Paige, Laouarious

Official Basketball Box Score – Game Totals – Final Statistics Belmont vs Valparaiso 12/03/15 7:00 p.m. at Valparaiso, Ind. (ARC)

**	Player		FG-FGA	FG-FGA	FT-FTA	Off	Def	Tot	PF	TP	Α	TO	Blk	Stl	Min
32	EGEKEZE, Amanze	f	3-6	2-4	2-2	0	- 1	1	2	10	1	4	0	0	25
35	BRADDS, Evan	f	3-5	0-1	5-7	1	7	8	4	11	2	3	0	0	34
01	LUKE, Austin	g	3-6	2-5	2-2	0	- 1	- 1	3	10	3	3	0	0	19
20	BARNETTE, Taylor	g	1-5	1-4	0-0	0	3	3	0	3	0	0	0	0	25
23	BRADSHAW, Craig	g	5-11	2-6	0-2	2	3	5	3	12	4	5	1	2	34
03	WINDLER, Dylan		2-3	0-1	1-1	0	6	6	4	5	1	2	1	-1	24
05	LAIDIG, Jeff		0-0	0-0	0-0	0	0	0	0	0	0	0	0	0	3
21	SAMPSON, Burton		0-0	0-0	0-0	0	- 1	- 1	0	0	0	- 1	0	-1	6
25	MERCER, Mack		2-6	0-2	0-0	- 1	3	4	2	4	0	0	1	0	14
30	McCLAIN, Kevin		1-5	0-2	0-0	0	2	2	0	2	0	- 1	1	0	16
	Team					- 1	5	6							
	Totals		20-47	7-25	10-14	5	32	37	18	57	11	19	4	4	200
	FG % 1st Half: 10-24 41.7% 3FG % 1st Half: 2-10 20.0%			1-23 43.1 -15 33.1			20-47		2.6%						Deadbal
	FT % 1st Half: 4-6 66.7%			-8 75.1			10-14		1.4%						0

Game #9

Thursday, Dec. 3, 2015

Valpo 61, Belmont 57

Valparaiso 61 • 7-2

			Total	3-Ptr		Re	boun	ds							
**	Player		FG-FGA	FG-FGA	FT-FTA	Off	Def	Tot	PF	TP	Α	TO	Blk	Stl	Min
25	PETERS, Alec	f	4-13	2-8	7-8	2	3	5	3	17	3	- 1	0	1	32
14	FERNANDEZ, Vashil	О	1-5	0-0	0-1	2	6	8	1	2	- 1	- 1	2	0	28
00	CARTER, Keith	g	6-14	2-6	0-0	1	3	4	4	14	1	- 1	0	- 1	33
01	NICKERSON, E. Victor	g	4-15	1-5	0-0	3	3	6	4	9	2	- 1	0	2	30
05	WALKER, Darien	g	2-4	0-1	0-0	1	2	3	0	4	- 1	2	0	0	15
10	SKARA, David		3-5	0-2	1-1	2	3	5	2	7	0	- 1	0	- 1	26
11	HAMMINK, Shane		2-6	1-3	0-0	0	2	2	4	5	0	2	0	0	17
23	ADEKOYA, Jubril		1-3	0-0	1-2	1	2	3	2	3	0	- 1	0	- 1	19
_	Team					0	2	2							
	Totals		23-65	6-25	9-12	12	26	38	20	61	8	10	2	6	200
:	FG % 1st Half: 13-35 37.1% 3FG % 1st Half: 4-14 28.6% FT % 1st Half: 0-0 0.0%	2r	d half: 2	1-30 33: -11 18: -12 75:	2% Ga	ne:	23-65 6-25 9-12	2	5.4% 4.0% 5.0%						Deadball Rebounds 1

Score by periods	1st	2nd	Total
Belmont	26	31	57
Valparaiso	30	31	61



Score by periods

0-5 1-7 6-11 1-4 7-15 2-2 0-3 1-3 0-0 1-3

20-57 8-22 15-24

Game #11 Friday, Dec. 11, 2015 Valpo 71, Chicago State 53

Official Basketball Box Score – Game Totals – Final Statistics Valparaiso vs Chicago State 12/11/15 7:05 p.m. at Jones Convocation Center - Chicago, IL

Valparaiso 66 • 6-2

CARTER, Kei NICKERSON, E. Victor NICKERSON, E. VI WALKER, Darien JOSEPH, Max SKARA, David HAMMINK, Shane ADEKOYA, Jubril Team Totals

Ball State 69 • 5-2

Player
CALHOUN, BO
HOUSE, Franko
WEBER, Ryan
KIAPWAY, Francis
SMITH, Naiel
TYLER, Jeremie
DAVIS, Jeremiah
SELLERS, Sean
MOSES, Trey
WELLS, Nate
Team

Officials: Glenn Mayborg, Lewis Garrison, Todd Williams Technical fouls: Valgarasio-None. Ball State-None. Attendance: 2447 Ball State #15 Fouled Out at 6:01 & #12 Fouled out at :49.9 Valgarasio #11 Fouled Out at 5:14

			Total	3-Ptr		Re	boun	ds							
**	Player		FG-FGA	FG-FGA	FT-FTA	Off	Def	Tot	PF	TP	Α	TO	Blk	Stl	Min
00	CARTER, Keith		3-9	1-3	2-3	0	3	3	2	9	9	- 1	0	4	27
01	NICKERSON, E. Victor	٠	0-1	0-1	0-0	0	0	0	1	0	1	3	0	0	12
05	WALKER, Darien	٠	4-11	4-9	0-0	0	3	3	2	12	4	2	- 1	2	24
14	FERNANDEZ, Vashil		2-4	0-0	1-2	1	6	7	3	5	0	0	2	- 1	27
25	PETERS, Alec	٠	8-11	6-6	4-4	2	5	7	1	26	0	0	- 1	- 1	32
03	JOSEPH, Max		0-0	0-0	0-0	0	0	0	0	0	-1	2	0	0	10
10	SKARA, David		1-4	1-4	3-4	0	4	4	3	6	2	- 1	0	- 1	16
11	HAMMINK, Shane		3-6	1-2	0-0	2	2	4	0	7	1	- 1	0	3	23
15	WILLIAMS, Lexus		0-2	0-1	0-0	0	0	0	0	0	0	- 1	0	0	5
22	DAVIDSON, Nick		0-0	0-0	0-0	0	0	0	0	0	0	0	0	0	2
23	ADEKOYA, Jubril		2-8	1-1	1-2	3	3	6	3	6	0	2	0	0	21
30	LEVINGSTON SIMON, C.		0-0	0-0	0-0	0	0	0	1	0	0	0	0	0	1
	Team					0	1	- 1							
	Totals		23-56	14-27	11-15	8	27	35	16	71	18	13	4	12	200
	FG % 1st Half: 14-34 41.2%	2r		-22 40.		me:	23-56	4	1.1%						Deadball
	FG % 1st Half: 9-18 50.0%			9 55.			14-27		1.9%					F	Rebounds
	FT % 1st Half: 2-3 66.7%	2r	d half: 9	-12 75.	0% Ga	me:	11-15	7	3.3%						0

Chicago State 53 • 3-7

		LOGI	3-PI		Ke	DOUL	us							
**	Player	FG-FGA	FG-FGA	FT-FTA	Off	Def	Tot	PF	TP	Α	TO	Blk	Sti	Min
00	Adekoya, Jawad	1-4	1-2	2-2	1	1	2	1	5	1	2	0	0	28
03	Cole, Elliott	0-5	0-4	0-0	0	- 1	- 1	1	0	1	1	0	- 1	15
15	Palmer, Trayvon	3-6	0-2	2-4	4	6	10	3	8	0	-1	1	-1	38
21	Batson, Joshua	3-4	0-1	0-0	0	1	- 1	3	6	2	4	0	0	24
44	Davis, Quron	0-3	0-0	2-2	0	1	- 1	1	2	0	0	0	0	12
01	Woods, Kieran	5-12	1-3	3-4	0	2	2	1	14	5	4	0	0	28
05	Eaves, Anthony	3-5	3-4	0-0	0	4	4	0	9	0	2	0	0	12
10	Sims Jr., Fred	0-2	0-1	0-0	0	2	2	0	0	0	- 1	- 1	0	5
14	Dixon, Delundre	0-0	0-0	0-0	0	- 1	- 1	1	0	0	2	0	- 1	9
32	Byrd, Montana	0-0	0-0	0-0	0	1	- 1	0	0	0	0	0	0	2
33	Madrid-Andrews, J.	2-4	0-0	0-0	0	4	4	4	4	0	0	- 1	0	21
35	Friend, Devon	2-3	0-0	1-3	0	0	0	0	5	0	0	- 1	0	6
	Team				0	- 4	4							
	Totals	19-48	5-17	10-15	5	28	33	15	53	9	17	4	3	200

FG % 1st Half: 6-27 22.2% 2nd half: 13-21 61.9% Game: 19-48 39.6% 2nd half: 2-5 40.0% Game: 5-17 29.4% FT % 1st Half: 8-8 100.0% 2nd half: 2-5 40.8% Game: 10-15 68.7%

| In OH 2nd Fast | Points | Paint T/O Chance Break Bench | VALPO 18 13 12 6 19 | CHIST 26 8 11 2 32



2015-16 Crusader

Men's Basketball Game Notes

Contact: AARON LEAVITT Aaron.Leavitt@valpo.edu

Office: 219.464.6953 Cell: 219.476.6680 www.valpoathletics.com Valpo Sports Media Relations Athletics-Recreation Center 1009 Union Street Valparaiso IN 46383

Game #12 Saturday, Dec. 19, 2015 Valpo 74, Missouri State 45

Official Basketball Box Score – Game Totals – Final Statistics Missouri State vs Valparaiso 12/19/15 1:30 p.m. at Valparaiso, Ind. (ARC)

MIS	SSOURI State 45 • 4-7														
			Total	3-Ptr		Re	boun	ds							
**	Player		FG-FGA	FG-FGA	FT-FTA	Off	Def	Tot	PF	TP	Α	TO	Blk	Stl	Min
05	Obediah Church	f	3-7	0-0	0-0	1	3	4	2	6	0	3	2	0	21
30	Camyn Boone	f	3-8	0-0	2-3	-1	3	4	1	8	1	- 1	1	- 1	20
04	Dequon Miller	9	4-12	0-3	4-4	0	5	5	3	12	- 1	2	0	- 1	33
23	Dorrian Williams	9	1-5	0-2	0-0	0	2	2	3	2	2	4	0	0	19
33	Chris Kendrix	я	0-1	0-0	1-2	- 1	0	- 1	2	- 1	- 1	2	0	0	13
01	Robin Thompson		1-2	0-0	0-2	0	0	0	0	2	0	0	0	0	4
03	Loomis Gerring		2-6	0-1	1-2	0	0	0	1	5	0	0	0	- 1	15
11	Jarred Dixon		2-4	0-0	0-2	0	2	2	0	4	1	2	0	2	25
20	Ryan Kreklow		1-6	1-4	0-0	- 1	5	6	0	3	3	- 1	- 1	- 1	31
25	Jordan Martin		0-1	0-0	2-4	-1	0	- 1	-4	2	1	0	1	- 1	9
50	Tyler McCullough		0-1	0-0	0-0	2	4	6	0	0	0	0	2	0	10
	Team					2	0	2							
	Totale		47 F2	4.40	10.10	0	24	22	40	AE	40	45	7	7	200

/ / 200	/	15	45 10	33 16	3 24	J-19 S	-10 10	3 1	17-5			lotais
Deadbal Rebound 5,1				10.0%	1-10	Game:	25.0%	1-4	2nd half: 2nd half: 2nd half:	0.0%	0-6	FG % 1st Half: 3FG % 1st Half: FT % 1st Half:

**	Player		FG-FGA	FG-FGA	FT-FTA	Off	Def	Tot	PF	TP	Α	TO	Blk	Stl	Min
25	PETERS, Alec	f	7-14	3-6	2-2	3	7	10	3	19	0	1	0	0	27
14	FERNANDEZ, Vashil	c	2-4	0-0	0-0	2	5	7	3	4	0	2	1	2	26
00	CARTER, Keith	g	3-5	2-4	0-0	0	- 1	1	0	8	7	2	0	2	27
02	WALKER, Tevonn	g	7-13	3-5	1-2	2	4	6	1	18	2	- 1	0	2	22
05	WALKER, Darien	9	2-7	2-4	0-0	2	2	4	0	6	1	0	1	- 1	19
03	JOSEPH, Max		0-2	0-0	0-0	0	- 1	- 1	2	0	0	0	0	0	7
10	SKARA, David		1-6	1-4	1-2	- 1	3	4	4	4	- 1	2	1	0	21
11	HAMMINK, Shane		3-9	1-4	0-0	0	0	0	2	7	3	3	0	- 1	20
15	WILLIAMS, Lexus		1-3	0-2	0-0	0	0	0	1	2	0	0	0	- 1	8
22	DAVIDSON, Nick		0-0	0-0	2-2	1	0	- 1	0	2	1	0	0	0	5
23	ADEKOYA, Jubril		1-4	0-0	2-3	2	4	6	2	4	0	- 1	0	0	16
30	LEVINGSTON SIMON, C.		0-0	0-0	0-0	1	0	1	0	0	0	0	0	0	2
	Team					3	4	7							
	Totals		27-67	12-29	8-11	17	31	48	18	74	15	12	3	9	200
3	FG % 1st Half: 14-36 38.9% FG % 1st Half: 7-16 43.8% FT % 1st Half: 0-0 0.0%	21	nd half: 5	1-31 41.1 -13 38.1 -11 72.1	5% Ga	me:	27-67 12-29 8-11	- 4	0.3% 1.4% 2.7%						Deadball Rebounds

Officials: Randy Heimerman, Larry Martin, John Moore Technical fouls: Missouri State-None. Valparaiso-None. Attendance: 345R

Score by periods	1st	2nd	Total		In	Off	2nd	Fast	
Missouri State	23	22	45	Points MSU	Paint 22	T/O	Chance	Break 10	Ben 16
Valparaiso	35	39	74	VALPO	22	7	17	10	16

Game #15 Friday, Jan. 8, 2016 Valpo 84, Oakland 67

Official Basketball Box Score – Game Totals – Final Statistics Valparaiso vs Oakland 01/08/16 7:00 p.m. at Rochester, Mich.(Blacktop at the O'rena)

Valparaiso 84 • 12-3, 2-0

			Total 3-Ptr Rebounds												
**	Player		FG-FGA	FG-FGA	FT-FTA	Off	Def	Tot	PF	TP	Α	TO	Blk	Stl	Min
10	SKARA, David	f	2-4	1-2	4-6	1	1	2	3	9	6	1	0	0	22
25	PETERS, Alec	f	6-10	0-2	3-4	4	7	11	0	15	- 1	- 1	0	- 1	32
14	FERNANDEZ, Vashil	С	4-9	0-0	1-2	5	7	12	4	9	- 1	2	3	0	33
00	CARTER, Keith	9	3-6	1-3	2-2	0	2	2	3	9	6	3	0	- 1	33
02	WALKER, Tevonn	я	7-13	6-8	4-4	1	6	7	2	24	2	- 1	0	0	28
01	NICKERSON, E. Victor		1-2	0-1	0-0	0	0	0	0	2	0	2	1	0	6
03	JOSEPH, Max		0-0	0-0	0-0	0	0	0	0	0	0	0	0	0	- 1
05	WALKER, Darien		3-5	1-2	1-2	1	6	7	1	8	2	- 1	1	0	19
11	HAMMINK, Shane		1-3	0-1	2-2	- 1	2	3	1	4	0	3	0	0	12
23	ADEKOYA, Jubril		1-5	0-1	2-2	1	3	4	4	4	0	2	1	- 1	14
	Team					0	- 1	- 1				- 1			
	Totals		28-57	9-20	19-24	14	35	49	18	84	18	17	6	3	200
	EG % 1et Holf: 14-31 45.2%	20	without 1	L26 53	8% Ga	ma:	28-57		0 1%						Daarba

FG % 1st Half: 5-13 38.5% 2nd half: 4-7 57.1% Game: 9-20 45.0% FT % 1st Half: 4-8 50.0% 2nd half: 15-16 93.8% Game: 19-24 79.2% Oakland 67 • 9-7, 1-2

		Total	3-Ptr		Re	boun	ds							
Player		FG-FGA	FG-FGA	FT-FTA	Off	Def	Tot	PF	TP	Α	TO	Blk	Stl	Min
HAYES, Jalen	f	5-12	0-0	3-6	3	3	6	4	13	2	-1	3	3	35
GIBSON, Percy	О	1-4	0-0	0-0	-1	2	3	3	2	1	- 1	0	-1	18
FELDER, Kay	g	8-28	2-10	2-4	0	2	2	3	20	6	2	0	1	39
DORSEY-WALKER, S.	g	4-7	2-3	1-2	1	3	4	2	11	2	-1	0	0	31
WALKER, Martez	g	1-3	0-1	1-2	4	2	6	2	3	0	2	0	0	22
DANIELS, Nick		1-8	0-4	4-4	0	2	2	3	6	1	- 1	0	2	25
HOOPER, Max		4-7	4-7	0-0	0	4	4	2	12	0	0	0	-1	23
BRECHTING, Brad		0-0	0-0	0-0	0	0	0	0	0	0	0	0	0	2
HILL-MAIS, Xavier		0-1	0-0	0-0	0	0	0	2	0	0	0	0	0	5
Team					4	0	4							
Totals		24-70	8-25	11-18	13	18	31	21	67	12	8	3	8	200
FG % 1st Half: 5-17 29.4%	2r	nd half: 3	-8 37.	5% Ga	me:	8-25	3	2.0%						Deadbal Rebound
	HAYES, Jalen GIBSON, Percy FELDER, Kay DORSEY-WALKER, S. WALKER, Martez DANIELS, Nick HOOPER, Max BRECHTING, Brad HILL-MAIS, Xavier Team Totals FG % 1st Half: 12-37 32.4%	HAYES, Jalen I GIBSON, Percy c GIBSON, Percy c FELDER, Kay 9 9 DORSEY-WALKER, S. 9 WALKER, Martez a DANIELS, Nick a DROPER, Max BRECHTING, Brad HILL-MAIS, Xavier Tearn Totals 15% 518 Hail: 12-37 32.4% 27-6% fist Hail: 12-37 23.4% 27-6% fist Hail: 17-7 23	Pipper F.G-FGA HAVES Jalain 1 5-12 GIBSON Petroy 5 2-8 GIBSON Petroy 5 2-8 GIBSON Petroy 5 2-8 GIBSON Petroy 5 2-8 4-7 WALKER, Marca 1-3 3 2-8 2-8 4-7 WALKER, Marca 1-3 ADANIELS, Nick 4-7 BRECHTING, Brad 4-7 7-8 Petroy 4-8 4-7 7-7 7-8 1-8 4-7 7-8 1-8 4-7 7-8 1-8 4-7 7-8 1-8 4-7 7-8 1-8 4-7 7-8 1-8 1-8 7-8 1-8 1-8 7-8 1-8	Pluyer	Pigwer	Pluyer	Piliper	Pipper	Pluyer	Player	Pinyer	Pluyer	Piliper	Pinyer

1st	2nd	Total		In	Off	2nd	Fast	
37	47	84	Points	Paint	T/O	Chance	Break	Ber
34	33	67	VALPO	32 18	12	14 9	2	1
	37	37 47	37 47 84	37 47 84 Points VALPO	37 47 84 Points Paint VALPO 32	37 47 84 Points Paint T/O VALPO 32 12	37 47 84 Points Paint T/O Chance VALPO 32 12 14	37 47 84 Points Paint T/O Chance Break VALPO 32 12 14 2

Last FG - VALPO 2nd-02:50, OAK 2nd-00:34. Largest lead - VALPO by 20 2nd-00:45, OAK by 4 1st-13:51. VALPO led for 27:07. OAK led for 05:53. Game was fied for 06:45.

Game #13 Monday, Dec. 28, 2015 Belmont 85, Valpo 81

Official Basketball Box Score – Game Totals – Final Statistics Valparaiso vs Belmont 12/28/15 7:00pm at Nashville, Tenn. (Curb Event Center)

Va	Iparaiso 81 • 10-3														
			Total	3-Ptr			boun								
**	Player		FG-FGA	FG-FGA	FT-FTA	Off	Def	Tot	PF	TP	Α	TO	Blk	Stl	Min
14	FERNANDEZ, Vashil	f	1-4	0-0	0-2	2	6	8	2	2	- 1	1	- 1	1	24
25	PETERS, Alec	f	3-11	2-5	5-6	5	5	10	4	13	0	1	- 1	- 1	31
00	CARTER, Keith	9	5-12	3-6	3-4	1	2	3	4	16	5	- 1	0	3	34
02	WALKER, Tevonn	9	4-9	2-4	3-4	0	- 1	- 1	5	13	0	1	0	0	24
05	WALKER, Darien	я	1-6	0-3	0-0	0	- 1	- 1	-1	2	0	2	0	0	21
10	SKARA, David		5-6	1-1	2-2	0	5	5	3	13	- 1	2	- 1	- 1	23
11	HAMMINK, Shane		7-11	1-3	4-7	0	3	3	4	19	2	2	0	2	28
23	ADEKOYA, Jubril		1-1	0-0	1-2	1	3	4	2	3	0	2	1	0	15
_	Team					0	1	_ 1							
	Totals		27-60	9-22	18-27	9	27	36	25	81	9	12	4	8	200
3	FG % 1st Half: 11-30 36.7% FG % 1st Half: 3-10 30.0% FT % 1st Half: 8-13 61.5%	21	nd half: 6	3-30 53. -12 50. 3-14 71.	0% Gar	me:	27-60 9-22 18-27	4	5.0% 0.9% 6.7%						Deadball lebounds 6

Belmont 85 • 8-6

Player FG-FGA FG-FGA FT-FTA Off Def Tot PF TP A TO 8lk St N N TO 8 TO 8
35 BRADDS, Evan
on LUKE, Austin g 1-3 1-2 2-2 0 4 4 1 5 6 4 1 1
20 BARNETTE, Taylor g 6-10 4-7 0-0 0 2 2 1 16 2 0 1 1
23 BRADSHAW, Craig g 5-13 2-6 9-10 1 5 6 4 21 4 2 1 3
02 SMITH, Nick 0-0 0-0 0-0 0 1 1 2 0 1 0 0 0
03 WINDLER, Dylan 1-4 0-3 1-1 1 2 3 3 3 1 0 0 0
os LAIDIG, Jeff 0-0 0-0 0-0 0 0 0 1 0 0 0
25 MERCER, Mack 2-3 0-1 1-2 0 1 1 2 5 1 2 0 0
30 MCCLAIN, Kevin 1-2 0-1 0-1 0 0 0 1 2 0 0 0 0
41 HADDEN, Tyler 0-3 0-1 0-0 1 1 2 1 0 0 2 0 0
Team 1 2 3
Totals 29-58 8-24 19-25 7 27 34 20 85 20 14 4 5 2
FG % 1st Half: 13-30 43.3% 2nd half: 16-28 57.1% Game: 29-58 50.0% Dea
3FG % 1st Half: 6-15 40.0% 2nd half: 2-9 22.2% Game: 8-24 33.3% Rebo

		In	
	Points		
1	VALPO	VALPO 32 BEL 42	VALPO 32 10 BEL 42 11

Game #16 Sunday, Jan. 10, 2016 Valpo 92, Detroit 74

Official Basketball Box Score — Game Totals — Final Statistics Valparaiso vs Detroit 01/10/16 1:05 PM at Calihan Hall - Detroit, Mich.

22 PETERS, Alec 1220 4-10 11-11 5 9 14 3 38 2 0 1							ds	boun	Re		3-Ptr	Total			
22 PETERS, Alec 1 1220 4-10 11-11 5 9 14 3 39 2 0 1	Sti N	Blk	TO	Α	TP	PF	Tot	Def	Off	FT-FTA	FG-FGA	FG-FGA		layer	ee Play
14 FERNANDEZ Vashil c 0.0 0.0 0.0 4 3 7 5 0 0 1 1 1 1 1 1 1 1	0 :	0	2	- 1	10	3	5	3	2	2-2	0-2	4-6	f	KARA, David	10 SK
00 CARTER, Keith 1 1.11 1.8 4.44 0 1 1 7 7 0 WALKER, Tevorn 6 1.44 1.48 8.10 1 2 3 1 2 0 1 2 1 2 1 2 0<	0 :	1	0	2	39	3	14	9	5	11-11	4-10	12-20	f	PETERS, Alec	25 PE
02 WALKER, Teyron 6-14 1-4 9-10 1 2 3 3 2 1 2 0 1 2 3 3 2 1 0 1 2 0 0 1 0 <td>0</td> <td>3</td> <td>1</td> <td>0</td> <td>0</td> <td>5</td> <td>7</td> <td>3</td> <td>4</td> <td>0-0</td> <td>0-0</td> <td>0-0</td> <td>С</td> <td>ERNANDEZ, Vashil</td> <td>14 FEF</td>	0	3	1	0	0	5	7	3	4	0-0	0-0	0-0	С	ERNANDEZ, Vashil	14 FEF
on NICKERSON, E. Victor 0-1 0-1 2-2 0 0 1 2-1 0 <t< td=""><td>2 :</td><td>1</td><td>0</td><td>7</td><td>7</td><td>-1</td><td>1</td><td>- 1</td><td>0</td><td>4-4</td><td>1-8</td><td>1-11</td><td>9</td><td>CARTER, Keith</td><td>oo CAI</td></t<>	2 :	1	0	7	7	-1	1	- 1	0	4-4	1-8	1-11	9	CARTER, Keith	oo CAI
ox JOSEPH, Max O.0 0.0	0 :	0	0	2	21	3	3	2	1	8-10	1-4	6-14	я	VALKER, Tevonn	02 WA
08 WALKER, Darlien 3-8 1-2 0-0 0 0 4 7 0 2 HAMAINN, Shane 1-3 0-1 0-0 1 4 5 2 <td>1</td> <td>0</td> <td>1</td> <td>0</td> <td>2</td> <td>-1</td> <td>0</td> <td>0</td> <td>0</td> <td>2-2</td> <td>0-1</td> <td>0-1</td> <td></td> <td>IICKERSON, E. Victor</td> <td>o1 NIC</td>	1	0	1	0	2	-1	0	0	0	2-2	0-1	0-1		IICKERSON, E. Victor	o1 NIC
11 HAMMINK Shane 1.3 0.1 0.0 1.4 5 2 2 2 2 28 ADEKOYA, Jubril 1.2 0.0 2.4 1 7 8 1 4 0 1 Team 1 1 2 1 2 1<	0	0	0	0		0	0	0	0	0-0	0-0	0-0		OSEPH, Max	03 JOS
23 ADEKOYA, Jubril 1-2 0-0 2-4 1 7 8 1 4 0 1 0 Team	1 1	0	2	0	7	4	0	0	0	0-0	1-2	3-8		VALKER, Darien	os WA
Team 1 1 1 2 1 1 Totals 28-65 7-28 29-33 15 30 45 23 92 14 10 5 FG % 1st Halt: 18-39 46.2% 2nd halt: 10-26 38.5% Game: 28-65 43.1%	0	0	2	2	2	2	5	4	- 1	0-0	0-1	1-3		AMMINK, Shane	11 HAI
Totals 28-65 7-28 29-33 15 30 45 23 92 14 10 5 FG % 1st Half: 18-39 46.2% 2nd half: 10-26 38.5% Game: 28-65 43.1%	0 :	0	1	0	4	-1	8	7	- 1	2-4	0-0	1-2		DEKOYA, Jubril	23 ADI
FG % 1st Half: 18-39 46.2% 2nd half: 10-26 38.5% Game: 28-65 43.1%			1				2	- 1	- 1					eam	Tea
	4 2	5	10	14	92	23	45	30	15	29-33	7-28	28-65		otals	Tot
	Dea											nd half: 10	2n	% 1st Half: 18-39 46.2%	FG %
3FG % 1st Half: 4-16 25.0% 2nd half: 3-12 25.0% Game: 7-28 25.0% FT % 1st Half: 10-11 90.9% 2nd half: 19-22 86.4% Game: 29-33 87.9%	Rebo							7-28							

Detroit 74 + 9-6 (3-1 HI)

DE	HOIL 74 * 9-6 (3-1 FIL)														
			Total	3-Ptr			boun	ds							
**	Player		FG-FGA	FG-FGA	FT-FTA	Off	Def	Tot	PF	TP	Α	TO	Blk	Stl	Min
21	HOGAN, Jaleel	f	3-6	0-0	0-3	2	2	4	4	6	0	2	0	0	21
25	BLACKSHEAR, Gerald	f	2-2	0-0	0-0	2	4	6	2	4	0	0	2	0	23
01	WILSON, Anton	9	5-7	4-5	9-9	1	2	3	4	23	0	3	2	0	34
04	BRUNDIDGE, Carlton	g	3-8	0-0	2-2	2	3	5	4	8	0	0	0	0	26
23	MCFOLLEY, Josh	g	0-5	0-2	2-2	0	0	0	5	2	-1	0	0	0	14
00	JENKINS, Chris		4-10	3-5	2-2	1	4	5	5	13	4	1	0	0	28
05	GRANT, Matthew		0-2	0-0	0-0	1	1	2	0	0	0	0	0	- 1	7
11	WILLIAMS, Jarod		1-1	0-0	0-0	0	0	0	0	2	0	2	0	0	6
15	FOSTER-SMITH, Aaron		0-0	0-0	0-0	0	0	0	0	0	0	0	0	0	6
35	BASS, Paris		5-18	0-1	6-12	2	8	10	4	16	3	4	- 1	0	35
	Team					1	1	2							
	Totals		23-59	7-13	21-30	12	25	37	28	74	8	12	5	1	200
	FG % 1st Half: 10-31 32.3% 3FG % 1st Half: 3-7 42.9%			-28 46. -6 66.			23-59 7-13	5	9.0% 3.8%						Deadball lebounds
	FT % 1st Half: 6-12 50.0%	21	d half: 15	-18 83.3	3% Gar	me: 3	21-30	7	0.0%						3

Officials: Tim Gattis (R), Kevin Mathis (U), Larry Martin (U) Technical fouls: Valparaiso-None. Detroit-MCFOLLEY, Josh.

Score by periods	1st	2nd	Total
Valparaiso	50	42	92
Detroit	29	45	74

Game #14 Saturday, Jan. 2, 2016 Valpo 75, UIC 47

Official Basketball Box Score – Game Totals – Final Statistics UIC vs Valparaiso 01/02/16 1:00 p.m. at Valparaiso, Ind. (ARC)

UIC 47 • 2-10 (0-1)

		Lorai	3-PU		- Ke	DOUL	us .							
0.0	Player	FG-FGA	FG-FGA	FT-FTA	Off	Def	Tot	PF	TP	Α	TO	Blk	Stl	Min
10	DIXSON, Dikembe f	2-10	0-3	3-4	1	1	2	3	7	3	5	0	0	39
23	YOUNG, Najeal f	3-10	0-0	0-0	1	5	6	2	6	- 1	2	0	- 1	24
21	ODIASE, Tai c	3-9	0-0	1-2	0	4	4	1	7	0	2	- 1	0	25
01	BURNS, Paris g	1-4	0-1	0-0	0	1	- 1	2	2	0	- 1	0	0	17
04	WHITAKER, Lance	3-6	2-2	0-0	0	3	3	4	8	3	0	- 1	- 1	23
03	THOMAS, Hassan	0-2	0-0	0-0	0	1	- 1	0	0	0	0	0	- 1	6
05	KOLAWOLE, Michael	1-4	0-1	1-1	1	0	- 1	1	3	1	2	0	0	13
15	TORRES, Julian	1-2	0-0	1-3	2	3	5	0	3	2	0	0	0	15
22	HACKETT, Drew	0-3	0-1	0-0	0	0	0	3	0	- 1	- 1	- 1	- 1	16
34	McGUIRE, Markese	1-3	0-0	2-2	1	1	2	1	4	0	2	0	0	11
40	WIEGAND, Jake	3-6	0-0	1-1	- 1	2	3	4	7	0	- 1	0	0	11
	Team				4	2	6							
	Totals	18-59	2-8	9-13	11	23	34	21	47	11	16	3	4	200

FG % 1st Half: 8-28 28.6% 2nd half: 10-31 32.3% Game: 18-59 30.5% 3FG % 1st Half: 0-1 0.0% 2nd half: 2-7 28.6% Game: 2-8 25.0% 5FT % 1st Half: 4-5 80.0% 2nd half: 5-8 62.5% Game: 9-13 80.2%

Valparaiso 75 • 11-3 (1-0)

			Total	3-Ptr		Re	boun	ds							
88	Player		FG-FGA	FG-FGA	FT-FTA	Off	Def	Tot	PF	TP	Α	TO	Blk	Stl	Min
10	SKARA, David	f	2-4	1-2	4-7	0	2	2	1	9	0	2	1	0	22
25	PETERS, Alec	f	4-6	1-2	3-3	2	7	9	1	12	0	0	- 1	- 1	27
14	FERNANDEZ, Vashil	c	2-5	0-0	2-4	6	7	13	2	6	0	2	6	0	23
00	CARTER, Keith	9	5-8	3-5	2-2	0	3	3	1	15	4	2	0	3	30
02	WALKER, Tevonn	g	1-9	0-1	0-0	1	5	6	0	2	5	- 1	0	- 1	20
03	JOSEPH, Max		1-2	0-0	1-2	0	0	0	0	3	0	0	0	- 1	4
05	WALKER, Darien		4-9	1-4	2-2	0	- 1	- 1	2	11	- 1	0	0	0	25
11	HAMMINK, Shane		5-8	1-2	2-2	0	0	0	3	13	- 1	4	0	0	22
15	WILLIAMS, Lexus		0-0	0-0	1-2	0	0	0	2	- 1	0	0	0	0	4
22	DAVIDSON, Nick		0-0	0-0	0-0	0	0	0	0	0	0	0	0	0	2
23	ADEKOYA, Jubril		1-3	1-1	0-0	0	5	5	4	3	- 1	2	- 1	3	19
30	LEVINGSTON SIMON, C.		0-0	0-0	0-0	0	0	0	0	0	0	0	0	0	2
	Team					1	3	4				- 1			
Т	Totals		25-54	8-17	17-24	10	33	43	16	75	12	14	9	9	200
3	FG % 1st Half: 11-27 40.7% 8FG % 1st Half: 4-10 40.0%			1-27 51. 1-7 57.			25-54 8-17		6.3% 7.1%						Deadba
	FT % 1st Half: 11-13 84.6%	21	d half: 6	-11 543	5% Gar	me:	17-24	. 7	0.8%						3

Officials: Jeff Spedoske, Tyler Kumpf, Kendal Smith Technical fouls: UIC-None. Valparaiso-None. Attendance: 3773

Score by periods	1st	2nd	Total		
UIC	20	27	47	Points UIC	P
Valparaiso	37	38	75	VALPO	

Game #17 Thursday, Jan. 14, 2016 Valpo 68, Milwaukee 56

Score tied - 1 time. Lead changed - 0 time:

Official Basketball Box Score -- Game Totals -- Final Statistics Milwaukee vs Valparaiso 01/14/16 7:00 p.m. at Valparaiso, Ind. (ARC)

14	Player		FG-FGA	FG-FGA	FT-FTA	Off	Def	Tot	PF	TP	Α	TO	Blk	Stl	Min
23	PANOSKE, J.J.	f	3-7	1-3	0-0	0	1	1	4	7	2	2	0	0	17
31	TIBY, Matt	f	5-13	3-5	2-2	2	9	11	2	15	2	- 1	0	0	35
34	ARIANS, Austin	f	1-3	0-2	0-0	0	1	- 1	0	2	0	- 1	0	0	28
31	JOHNSON, Jordan	g	7-13	2-7	3-4	0	2	2	4	19	6	2	0	0	39
12	SPRINGS, Akeem	g	5-9	3-5	0-1	0	3	3	4	13	1	3	0	0	37
13	STULL, Brock		0-0	0-0	0-0	0	0	0	0	0	0	2	0	0	1
15	WICHMANN, Cody		0-1	0-1	0-0	0	1	- 1	2	0	0	0	0	0	6
11	McCLOUD, JayQuan		0-4	0-2	0-0	- 1	0	- 1	1	0	0	- 1	0	-1	20
30	LYLE, J.R.		0-1	0-1	0-2	0	0	0	0	0	0	0	0	- 1	16
50	PRAHL, Brett		0-0	0-0	0-0	0	1	- 1	1	0	0	0	0	0	1
	Team					- 1	0	- 1							
	Totals		21-51	9-26	5-9	4	18	22	18	56	11	12	0	2	200

FG % 1st Half: 11-27 40.7% 2nd half: 10-24 41.7% Game: 21-51 41.2% SFG % 1st Half: 6-18 33.3% 2nd half: 3-8 37.5% Game: 9-26 34.6% FT % 1st Half: 2-2 100.0% 2nd half: 3-7 42.9% Game: 5-9 55.6%

Valparaiso 68 • 14-3 (4-0)

44	Player		FG-FGA	FG-FGA	FT-FTA	Off	Def	Tot	PF	TP	Α	TO	Blk	Stl	Min
10	SKARA, David	f	4-6	0-0	0-0	2	1	3	0	8	-1	- 1	1	0	26
25	PETERS, Alec	f	3-10	1-4	0-2	- 1	8	9	3	7	2	3	0	1	34
14	FERNANDEZ, Vashil	c	6-7	0-0	2-3	4	5	9	3	14	0	- 1	2	0	26
00	CARTER, Keith	g	1-6	1-4	2-8	- 1	2	3	2	5	- 1	- 1	- 1	0	28
02	WALKER, Tevonn	g	5-10	1-3	0-0	- 1	5	6	3	11	3	3	0	2	33
01	NICKERSON, E. Victor		0-0	0-0	0-0	0	0	0	1	0	0	- 1	0	0	2
05	WALKER, Darien		2-4	2-3	0-0	- 1	2	3	0	6	1	0	0	2	14
11	HAMMINK, Shane		4-6	0-1	1-2	2	2	4	3	9	0	3	0	1	17
23	ADEKOYA, Jubril		3-7	0-1	2-2	4	2	6	1	8	- 1	- 1	0	0	20
	Team					2	2	4							
	Totals		28-56	5-16	7-17	18	29	47	16	68	9	14	4	6	200
3	FG % 1st Half: 15-28 53.6% FG % 1st Half: 3-8 37.5% FT % 1st Half: 5-10 50.0%	21	d half: 2	-28 46.4 -8 25.0 -7 28.0	0% Gar	ne:	28-56 5-16 7-17	3	0.0% 1.3% 1.2%						Deadball ebounds 2

Score by periods	1st	2nd	Total
Milwaukee	30	26	56
Valparaiso	38	30	68





Men's Basketball Game Notes

Contact: AARON LEAVITT Aaron.Leavitt@valpo.edu

Office: 219.464.6953 Cell: 219.476.6680 www.valpoathletics.com Valpo Sports Media Relations Athletics-Recreation Center 1009 Union Street Valparaiso IN 46383

Game #18 Saturday, Jan. 16, 2016 Valpo 85, Green Bay 70

Official Basketball Box Score -- Game Totals -- Final Statistics Green Bay vs Valparaiso 01/16/16 7:00 p.m. at Valparaiso, Ind. (ARC)

			Total	3-Ptr		Re	boun	ds							
м	Player		FG-FGA	FG-FGA	FT-FTA	Off	Def	Tot	PF	TP	Α	TO	Blk	Stl	Min
45	LOWE, Kenneth	f	1-8	0-0	0-0	3	3	6	5	2	1	3	1	0	25
13	SMALL, Khalil	g	1-8	0-3	1-2	-1	0	- 1	4	3	- 1	- 1	0	0	25
14	FOUSE, Jordan	g	6-14	2-6	0-0	3	3	6	3	14	4	3	2	2	32
2	LOVE, Carrington	g	9-20	3-11	1-7	-1	- 1	2	4	22	2	2	0	4	36
4	COOPER, Charles	g	3-12	1-2	15-19	4	4	8	4	22	0	1	0	4	31
1	KANTER, Kerem		0-1	0-0	0-0	0	0	0	0	0	0	0	0	0	1
2	BOTZ, Turner		1-4	0-1	0-0	3	2	5	3	2	- 1	0	0	0	27
1	BROWN, Anthony		1-1	1-1	0-0	0	2	2	1	3	0	- 1	0	-1	11
3	HURDLE, Jamar		1-2	0-0	0-0	0	- 1	1	4	2	0	0	0	0	7
2	FINDLAY, Tevin		0-1	0-0	0-0	0	0	0	0	0	0	0	0	0	5
	Team					- 1	3	4							
_	Totals		23-71	7-24	17-28	16	19	35	28	70	9	11	3	11	200

3FG % 1st Half:	3-8	37.5%	2nd half:	4-16	25.0%	Game:	7-24	29.2%	
FT % 1st Half:	7-12	58.3%	2nd half:	10-16	62.5%	Game:	17-28	60.7%	

**	Player		FG-FGA	FG-FGA	FT-FTA	Off	Def	Tot	PF	TP	Α	TO	Blk	Stl	Min
10	SKARA, David	f	3-8	0-3	3-3	0	1	1	2	9	0	3	0	1	20
25	PETERS, Alec	f	6-10	3-5	6-8	5	8	13	2	21	2	4	0	-1	35
14	FERNANDEZ, Vashil	О	6-7	0-0	1-2	3	8	11	2	13	- 1	- 1	5	0	29
00	CARTER, Keith	g	2-4	0-2	4-6	0	2	2	5	8	4	2	1	-1	25
02	WALKER, Tevonn	я	1-6	0-3	0-2	2	- 1	3	4	2	2	5	0	1	24
01	NICKERSON, E. Victor		1-5	0-1	2-2	0	- 1	- 1	1	4	1	- 1	0	0	11
05	WALKER, Darien		2-7	1-3	5-6	2	7	9	3	10	2	- 1	0	1	23
11	HAMMINK, Shane		4-5	0-0	4-5	0	3	3	4	12	- 1	2	1	-1	19
23	ADEKOYA, Jubril		2-4	1-1	1-2	- 1	4	5	0	6	2	0	0	0	14
	Team					1	3	4							
	Totals		27-56	5-18	26-36	14	38	52	23	85	15	19	7	6	200
3	FG % 1st Half: 12-33 36.4% FG % 1st Half: 1-12 8.3% FT % 1st Half: 8-14 57.1%	21	nd half: 4	i-23 65. i-6 66. i-22 81.	7% Ga	me:	27-56 5-18 26-36	2	8.2% 7.8% 2.2%						Deadball Sebounds 6

Monday, Jan. 18, 2016
Valpo 96, Youngstown State 65
Official Basketball Box Score Game Totals Final Statistics Valparaiso vs Youngstown State

Game #19

Valparaiso vs Youngstown State 01/18/16 7:02 p.m. at Beeghly Center - Youngstown, Ohio

Valparaiso 96 • 16-3, 6-0 HL

			Total	3-Ptr		Reb	c
**	Player		FG-FGA	FG-FGA	FT-FTA	Off	D
10	SKARA, David	f	2-6	0-2	0-0	4	
	DETERO Man		7.44	4.4	0.0	- 4	

44	Player		FG-FGA	FG-FGA	FT-FTA	Off	Def	Tot	PF	TP	A	TO	Blk	Stl	Min
10	SKARA, David	t	2-6	0-2	0-0	4	2	6	2	4	3	0	0	- 1	18
25	PETERS, Alec	t	7-11	4-4	0-0	1	2	3	2	18	2	0	0	0	14
14	FERNANDEZ, Vashil	c	4-7	0-0	2-2	6	6	12	3	10	- 1	2	3	0	21
00	CARTER, Keith	g	3-7	0-3	1-1	0	2	2	0	7	2	- 1	0	0	18
02	WALKER, Tevonn	g	2-9	0-4	0-0	4	5	9	1	4	3	0	0	3	18
01	NICKERSON, E. Victor		3-8	1-3	1-2	0	4	4	3	8	0	- 1	0	0	23
03	JOSEPH, Max		0-2	0-1	2-2	1	0	- 1	2	2	2	- 1	0	- 1	12
05	WALKER, Darien		6-9	4-5	2-2	1	2	3	2	18	- 1	0	0	0	21
11	HAMMINK, Shane		1-2	0-1	4-4	0	2	2	1	6	0	- 1	0	- 1	16
15	WILLIAMS, Lexus		1-4	0-2	0-0	1	2	3	3	2	0	- 1	0	0	9
22	DAVIDSON, Nick		1-2	1-2	2-2	0	0	0	0	5	0	0	0	0	8
23	ADEKOYA, Jubril		4-5	0-0	4-4	1	0	- 1	1	12	0	2	0	- 1	18
30	LEVINGSTON SIMON, C.		0-0	0-0	0-0	0	- 1	- 1	0	0	0	0	0	0	4
	Team					2	2	4							
	Totals		34-72	10-27	18-19	21	30	51	20	96	14	9	3	7	200
	FOR 4 1 1 1 1 1 1 1 -														

			1	-				0.1 -0	 -	-	
FG % 1st Half: 3FG % 1st Half: FT % 1st Half:	7-15	46.7%	2nd half:	3-12	25.0%	Game:	10-27	37.0%			

	Todaigotomi Glate Go 7 To, E G TE														
			Total	3-Ptr		Re	boun	ds							
**	Player		FG-FGA	FG-FGA	FT-FTA	Off	Def	Tot	PF	TP	Α	TO	Blk	Sti	Min
00	Donlan, Matt	f	2-5	1-2	0-0	0	2	2	1	5	2	1	0	0	28
32	Kaufman, Jorden	О	0-4	0-0	0-0	2	0	2	4	0	- 1	2	0	0	10
23	Santiago, Francisco	9	3-8	0-1	0-0	0	- 1	- 1	0	6	2	- 1	0	0	29
24	Morse, Cameron	9	10-16	2-5	1-1	0	- 1	- 1	0	23	- 1	2	0	0	37
25	Andrews, Jordan	g	4-10	2-4	2-5	1	- 1	2	4	12	0	- 1	0	0	30
02	Haygood, Devin		0-1	0-0	2-2	0	- 1	- 1	4	2	0	0	- 1	- 1	9
10	Strollo, Ryan		0-0	0-0	0-0	0	0	0	0	0	0	0	0	0	3
11	Davis, Latin		2-4	1-2	1-1	0	2	2	1	6	0	- 1	0	0	11
15	Frantz, Brett		0-5	0-5	0-0	0	2	2	2	0	2	- 1	0	2	22
33	Nickels, Bryce		3-5	0-0	5-8	1	4	5	1	11	0	0	- 1	0	21
_	Team					0	2	2							
	Totals		24-58	6-19	11-17	4	16	20	17	65	8	9	2	3	200
	FG % 1st Half: 11-28 39.3% 3FG % 1st Half: 2-9 22.2% FT % 1st Half: 4-7 57.1%	21	nd half: 4	1-30 43.: -10 40.: -10 70.:	0% Ga	me:	24-58 6-19 11-17	3	1.4% 1.6% 4.7%						Deadball Rebound: 5,1

Officials: Joe DeRosa, Kipp Kissinger, Brooks Wells Technical fouls: Valparaiso-None. Youngstown State-None. Attendance: 1703

Youngstown State 65 • 7-13, 2-5 HL

Score by periods	1st	2nd	Tota
Valparaiso	52	44	96
Youngstown State	28	37	65

v	oints ALPO SU	In Paint 40 30	Off T/D 14 9	2nd Chance 23 3	Fast Break 8 9	Bench 53 19
				times. d - 0 times		

Game #20 Friday, Jan. 22, 2016 Wright State 73, Valpo 62

Valparaiso vs Wright State 1/22/16 7:00 PM EST at Wright State Nutter Center

			Total	3-Ptr		Re	boun	ds							
44	Player		FG-FGA	FG-FGA	FT-FTA	Off	Def	Tot	PF	TP	Α	TO	Blk	Stl	M
10	SKARA, David	f	3-7	0-2	0-0	1	1	2	2	6	0	- 1	0	0	2
25	PETERS, Alec	f	5-14	4-7	0-0	4	7	11	4	14	0	2	0	0	3
14	FERNANDEZ, Vashil	с	1-4	0-0	0-0	4	4	8	4	2	2	2	- 1	3	2
00	CARTER, Keith	g	2-4	1-3	0-0	1	3	4	0	5	2	- 1	0	0	2
12	WALKER, Tevonn	g	2-10	0-4	4-6	1	4	5	4	8	2	- 1	0	- 1	3
31	NICKERSON, E. Victor		1-7	0-4	4-5	1	0	- 1	3	6	- 1	4	0	0	1
15	WALKER, Darien		6-9	5-6	0-0	1	4	5	3	17	0	0	0	-1	1
1	HAMMINK, Shane		1-3	0-2	0-0	1	2	3	0	2	2	- 1	0	0	1
23	ADEKOYA, Jubril		1-3	0-0	0-0	0	3	3	3	2	0	4	0	- 1	1
	Team					0	0	0							
	Totals		22-61	10-28	8-11	14	28	42	23	62	9	16	- 1	6	20
	FG % 1st Half: 10-26 38.5%	2r	d half: 12	. 35 34.	3% Ga	me:	22-61	3	6.1%						Dead

1st Half: 5-14 35.7% 2nd half: 5-14 35.7% Game: 10-28 35.7% 1st Half: 0-0 0.0% 2nd half: 8-11 72.7% Game: 8-11 72.7%

			Total	3-Ptr		Re	boun	ds							
os	Player		FG-FGA	FG-FGA	FT-FTA	Off	Def	Tot	PF	TP	Α	TO	Blk	Sti	Min
14	KARENA, Michael	c	3-9	0-0	0-2	1	2	3	2	6	0	3	0	0	32
03	HUGHES, Mark	9	0-2	0-1	0-0	0	3	3	0	0	4	0	0	1	23
13	BENZINGER, Grant	g	3-6	3-5	0-0	- 1	3	4	3	9	- 1	0	0	2	36
23	ALSTORK, Mark	g	4-6	2-3	2-3	0	4	4	4	12	0	3	0	0	21
32	THOMASSON, Joe	g	3-8	1-3	14-16	0	8	8	4	21	- 1	2	0	- 1	28
10	MINNIS, Biggie		3-8	0-1	1-4	0	- 1	- 1	3	7	3	0	0	0	23
11	YOHO, JT		6-10	2-4	4-4	1	5	6	1	18	1	3	1	0	35
20	MORTENSEN, Daniel		0-0	0-0	0-0	0	0	0	0	0	0	0	0	0	2
	Team					1	- 1	2							
	Totals		22-49	8-17	21-29	4	27	31	17	73	10	11	1	4	200
	FG % 1st Half: 8-26 30.8%	21		-23 60.			22-49		4.9%						Deadball
3	FG % 1st Half: 3-9 33.3%			-8 62.			8-17		7.1%					F	lebounds 3
	FT % 1st Half: 3-7 42.9%	21	nd half: 18	-22 81.	8% Gar	me:	21-29	7.	2.4%						3

Score by periods	1st	2nd	Total
Valparaiso	25	37	62
Wright State	22	51	73

7	62	Points VALPO	Paint 20	T/O 13	Chance 19	Break	В
	73	WSU	18	12	5	0	
nd	-00:12.				4 times. ged - 4 time	s.	

Game #21 Sunday, Jan. 24, 2016 Valpo 71, Northern Kentucky 46

Official Basketball Box Score -- Game Totals -- Final Statistics Valparaiso vs Northern Kentucky 01/24/16 1:00 PM at Highland Heights, Ky

**	Player		FG-FGA	FG-FGA	FT-FTA	Off	Def	Tot	PF	TP	Α	TO	Blk	Stl	Min
10	SKARA, David	f	1-5	1-2	0-0	2	2	4	0	3	3	0	0	0	25
14	FERNANDEZ, Vashil	f	1-3	0-0	2-2	6	5	11	3	4	0	- 1	- 1	-1	24
25	PETERS, Alec	f	4-10	2-6	2-2	2	3	5	4	12	- 1	- 1	- 1	1	26
00	CARTER, Keith	g	5-8	4-5	2-4	0	6	6	0	16	2	4	0	0	23
02	WALKER, Tevonn	g	3-9	0-3	4-4	- 1	3	4	2	10	3	2	0	2	17
01	NICKERSON, E. Victor		0-1	0-0	4-6	-1	2	3	2	4	1	0	0	-1	13
03	JOSEPH, Max		0-0	0-0	0-0	0	0	0	0	0	0	0	0	0	2
0			2-9	0-4	0-0	0	2	2	2	4	2	- 1	0	-1	18
11	HAMMINK, Shane		5-8	0-2	4-5	2	0	2	0	14	- 1	0	- 1	0	21
15	WILLIAMS, Lexus		0-0	0-0	0-0	0	- 1	- 1	0	0	0	0	0	0	2
2	DAVIDSON, Nick		0-0	0-0	0-0	0	0	0	0	0	0	0	0	0	2
23	ADEKOYA, Jubril		2-4	0-0	0-0	0	- 1	- 1	3	4	1	3	2	-1	25
30	LEVINGSTON SIMON, C.		0-0	0-0	0-0	0	0	0	1	0	0	0	0	0	2
	Team					1	3	4							
	Totals		23-57	7-22	18-23	15	28	43	17	71	14	12	5	7	200
	FG % 1st Half: 9-24 37.5% 3FG % 1st Half: 4-11 36.4% FT % 1st Half: 12-14 85.7%	2r	d half: 3	1-33 42 -11 27: 1-9 66:	3% Gar	me:	23-57 7-22 18-23	3	0.4% 1.8% 8.3%						Deadbai Rebound 5,1

FT % 1st hear: 12-12 Northern Kentucky 46 • 7-12, 3-5 HL Total 3-Ptr

**	Player		FG-FGA	FG-FGA	FT-FTA	Off	Def	Tot	PF	TP	Α	TO	Blk	Stl	Min
01	GARNETT, Jordan	f	0-4	0-0	3-4	0	3	3	2	3	0	1	0	1	19
21	BILLUPS, Jalen	f	7-15	0-0	3-3	4	4	8	1	17	- 1	4	1	- 1	25
03	WHITE, Tyler	g	1-8	1-7	1-2	0	2	2	1	4	2	2	0	0	31
11	HOLLAND II, Lavone	g	4-9	2-3	0-1	0	0	0	3	10	2	2	0	- 1	26
25	MURRAY, Cole	g	0-1	0-1	0-0	0	4	4	2	0	- 1	0	1	0	22
13	GILLIS, Brennan		0-1	0-1	2-2	-1	0	- 1	1	2	- 1	- 1	0	0	9
20	GIESLER, Jake		0-1	0-0	0-0	- 1	- 1	2	2	0	0	0	0	0	10
22	ROSENWINKEL, Matt		0-1	0-1	0-0	0	0	0	1	0	0	0	0	0	12
23	JOHNSON, Todd		0-0	0-0	0-0	0	0	0	1	0	0	- 1	0	- 1	9
34	MCDONALD, Drew		2-9	0-0	3-4	3	3	6	1	7	2	3	0	0	26
44	DANOS, Dean		1-2	1-2	0-0	0	- 1	1	2	3	0	0	0	0	11
	Team					0	0	0				- 1			
	Totals		15-51	4-15	12-16	9	18	27	17	46	9	15	2	4	200
38	FG % 1st Half: 9-31 29.0% FG % 1st Half: 3-11 27.3% FT % 1st Half: 1-3 33.3%	2r	d half: 1	-20 30.1 -4 25.1 -13 84.1	0% Gar	ne:	15-51 4-15 12-16	2	9.4% 8.7% 5.0%						Deadball Sebounds 2,1

/alnaraisn 34 37 71
Northern Kentucky 22 24 46

Points VALPO	In Paint 28	7/0 18	2nd Chance 8	Fast Break 6	Bench 26
NKU	18	6	8	0	12

Game #22 Thursday, Jan. 28, 2016 Valpo 77, Cleveland State 52

Official Basketball Box Score – Game Totals – Final Statistics Cleveland State vs Valparaiso 01/28/16 7:00 p.m. at Valparaiso, Ind. (ARC)

Cleveland State 52 • 7-15 (2-7)

	Player		FG-FGA	FG-FGA	FT-FTA	Off	Def	Tot	PF	TP	Α	TO	Blk	Stl	Min
05	BLOUNT, Jibri	f	1-2	0-0	1-2	- 1	2	3	3	3	- 1	1	- 1	0	17
33	FLANNIGAN, Demonte	f	5-12	0-0	0-0	0	- 1	- 1	3	10	0	- 1	- 1	0	24
33	EDWARDS, Rob	9	4-8	1-3	4-7	0	0	0	4	13	- 1	5	0	- 1	34
34	CARPENTER, Kenny	9	4-7	1-2	1-2	0	3	3	0	10	2	2	- 1	2	32
11	HALES, Terrell	g	0-1	0-0	0-2	0	3	3	- 1	0	0	3	0	2	17
00	SLOAN, Derek		1-1	0-0	1-2	0	3	3	- 1	3	2	0	- 1	0	13
13	JANSSEN, Jonathan		0-0	0-0	0-0	0	0	0	0	0	0	0	0	0	3
21	HASBARGEN, Tim		1-2	1-2	0-0	0	0	0	3	3	0	- 1	0	0	17
31	MAXWELL, Nelson		0-4	0-1	3-4	- 1	0	- 1	3	3	0	0	0	- 1	14
32	SCALES, Aaron		0-1	0-0	2-2	0	0	0	2	2	0	0	- 1	0	6
34	ROGERS, Jeron		0-0	0-0	0-0	0	0	0	0	0	0	- 1	0	0	8
41	ZOLLO, Vinny		2-6	0-2	1-2	0	2	2	2	5	0	- 1	0	0	15
	Team					3	3	6							
	Totals		18-44	3-10	13-23	5	17	22	22	52	6	15	5	6	200
	FG % 1st Half: 8-22 36.49)-22 45.			18-44		0.9%						Deadbal
3	FG % 1st Half: 1-4 25.09			2-6 33.			3-10		0.0%					R	ebound 6

44	Player		FG-FGA	FG-FGA	FT-FTA	Off	Def	Tot	PF	TP	A	TO	Blk	Stl	Min
10	SKARA, David	f	4-7	1-4	1-2	3	0	3	1	10	2	5	0	0	20
25	PETERS, Alec	f	7-12	4-8	0-0	2	4	6	- 1	18	- 1	3	0	1	29
14	FERNANDEZ, Vashil	С	4-6	0-0	0-2	3	5	8	3	8	0	0	5	0	26
00	CARTER, Keith	9	2-5	1-3	2-2	0	5	5	0	7	7	- 1	0	1	24
02	WALKER, Tevonn	я	1-6	1-2	0-0	- 1	0	- 1	5	3	- 1	- 1	0	0	16
01	NICKERSON, E. Victor		0-1	0-0	0-0	0	0	0	4	0	3	3	- 1	1	14
03	JOSEPH, Max		0-0	0-0	1-2	- 1	- 1	2	1	- 1	0	0	0	1	5
05	WALKER, Darien		3-7	1-3	0-0	- 1	3	- 4	- 1	7	- 1	0	0	0	19
11	HAMMINK, Shane		4-6	2-2	0-0	0	2	2	- 1	10	3	- 1	0	1	20
15	WILLIAMS, Lexus		1-2	0-1	0-0	0	0	0	0	2	0	0	0	0	4
22	DAVIDSON, Nick		0-0	0-0	2-2	0	0	0	0	2	0	0	0	0	3
23	ADEKOYA, Jubril		2-5	1-1	2-4	2	3	5	- 1	7	- 1	0	0	1	18
30	LEVINGSTON SIMON, C.		1-1	0-0	0-0	0	0	0	-1	2	0	0	0	0	2
	Team					3	2	5							
	Totals		29-58	11-24	8-14	16	25	41	19	77	19	14	6	6	200
	FG % 1st Half: 14-30 46.7%			5-28 53.			29-58		0.0%						Deadball
3	FG % 1st Half: 6-13 46.2%			-11 45.			11-24		5.8%					R	ebounds

Game #23 Saturday, Jan. 30, 2016 Valpo 97, Youngstown State 68

Official Basketball Box Score -- Game Totals -- Final Statistics Youngstown State vs Valparaiso 01/30/16 7:00 p.m. at Valparaiso, Ind. (ARC)

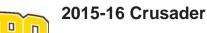
Youngstown State 68 • 9-14 (4-6)				
	Total	3-Ptr	Rebounds	

**	Player		FG-FGA	FG-FGA	FT-FTA	Off	Def	Tot	PF	TP	Α	TO	Blk	Stl	Min
00	Donlan, Matt	f	2-7	2-5	6-6	0	2	2	2	12	1	0	0	-1	34
32	Kaufman, Jorden	С	2-5	0-0	2-3	- 1	2	3	4	6	0	0	- 1	0	15
12	Morse, Cameron	9	8-15	2-5	9-10	0	3	3	0	27	2	2	0	0	36
23	Santiago, Francisco	g	2-3	0-1	0-2	0	0	0	3	4	0	2	0	0	16
25	Andrews, Jordan	g	1-7	1-4	4-4	- 1	5	6	4	7	1	2	0	0	23
02	Haygood, Devin		0-0	0-0	2-4	0	0	0	2	2	0	0	0	0	6
10	Strollo, Ryan		1-1	1-1	0-0	0	0	0	0	3	0	0	0	0	3
11	Davis, Latin		1-6	0-1	0-0	2	1	3	2	2	3	0	0	- 1	27
14	Warford, Tyler		0-0	0-0	0-0	0	0	0	0	0	0	0	0	0	2
15	Frantz, Brett		0-2	0-2	3-4	0	1	- 1	1	3	0	2	0	- 1	15
33	Nickels, Bryce		1-8	0-0	0-2	0	5	5	3	2	1	0	- 1	0	23
	Team					- 1	2	3							
	Totals		18-54	6-19	26-35	5	21	26	21	68	8	8	2	3	200
3	FG % 1st Half: 8-27 29.6% FG % 1st Half: 4-11 36.4% FT % 1st Half: 12-14 85.7%	2r	nd half: 2	1-27 37. 1-8 25. 1-21 66.	0% Gar	ne:	18-54 6-19 26-35	3	3.3% 1.6% 4.3%						Deadball tebounds 3

Valparaiso 97 • 19-4 (9-1)

Val	lparaiso 97 • 19-4 (9-1)														
			Total	3-Ptr		Re	boun	ds							
**	Player		FG-FGA	FG-FGA	FT-FTA	Off	Def	Tot	PF	TP	Α	TO	Blk	Stl	Min
10	SKARA, David	f	1-6	0-1	1-1	1	3	4	5	3	3	1	0	1	17
25	PETERS, Alec	f	7-10	1-3	3-3	3	4	7	3	18	0	- 1	0	- 1	21
14	FERNANDEZ, Vashil	c	5-8	0-0	1-5	3	10	13	2	11	0	0	2	0	23
00	CARTER, Keith	g	5-9	2-4	1-1	0	4	4	2	13	3	0	0	0	19
02	WALKER, Tevonn	g	3-5	0-1	1-2	0	4	4	3	7	3	0	0	-1	22
01	NICKERSON, E. Victor		1-2	0-0	0-0	0	2	2	2	2	5	- 1	0	- 1	13
03	JOSEPH, Max		1-3	0-1	4-5	0	0	0	1	6	0	- 1	0	- 1	9
05	WALKER, Darien		2-4	2-2	2-2	0	3	3	4	8	- 1	4	0	0	24
11	HAMMINK, Shane		2-4	0-0	4-4	0	0	0	1	8	- 1	- 1	0	0	18
15	WILLIAMS, Lexus		0-1	0-0	0-0	0	0	0	0	0	0	0	0	0	5
22	DAVIDSON, Nick		1-2	1-2	2-2	0	1	1	2	5	0	- 1	0	0	4
23	ADEKOYA, Jubril		6-8	3-4	1-1	2	2	4	1	16	2	- 1	0	0	22
30	LEVINGSTON SIMON, C.		0-0	0-0	0-0	- 1	1	2	1	0	- 1	0	0	0	3
	Team					0	3	3							
	Totals		34-62	9-18	20-26	10	37	47	27	97	19	11	2	5	200

FG % 1st Half: 21-36 58.3% 2nd half: 13-26 50.0% Game: 34-62 54.8% 3FG % 1st Half: 4-8 50.0% 2nd half: 55-10 50.0% Game: 9-18 50.0% FT % 1st Half: 8-8 100.0% 2nd half: 12-18 68.7% Game: 20-26 76.9%



Men's Basketball Game Notes

Contact: AARON LEAVITT Aaron.Leavitt@valpo.edu

Office: 219.464.6953 Cell: 219.476.6680 www.valpoathletics.com Valpo Sports Media Relations Athletics-Recreation Center 1009 Union Street Valparaiso IN 46383

Game #24 Saturday, Feb. 6, 2016 **Valpo 73, UIC 55**

Official Basketball Box Score -- Game Totals -- Final Statistics Valparaiso vs UIC 02/06/16 3:05 p.m. at Chicago, III. (UIC Pavilion)

va	iparaiso /3 • 20-4(10-1 HL)														
			Total	3-Ptr		Re	boun	ds							
**	Player		FG-FGA	FG-FGA	FT-FTA	Off	Def	Tot	PF	TP	Α	TO	Blk	Stl	Min
10	SKARA, David	f	2-8	1-3	0-0	0	2	2	5	5	1	1	0	0	17
14	FERNANDEZ, Vashil	f	3-6	0-0	2-4	5	4	9	4	8	0	-1	6	0	27
25	PETERS, Alec	f	5-12	2-6	3-4	3	4	7	1	15	0	- 1	0	- 1	32
0	CARTER, Keith	g	2-5	2-4	0-0	1	- 1	2	5	6	8	- 1	0	5	26
2	WALKER, Tevonn	Я	3-8	0-3	2-5	2	- 1	3	3	8	1	0	0	0	20
1	NICKERSON, E. Victor		1-3	0-0	0-0	-1	- 1	2	1	2	3	2	0	0	11
11	HAMMINK, Shane		2-5	0-2	2-2	0	4	4	0	6	3	2	0	0	23
23	ADEKOYA, Jubril		5-9	1-2	0-0	-1	5	6	5	11	2	- 1	0	- 1	19
3	JOSEPH, Max		0-0	0-0	0-0	0	0	0	0	0	0	0	0	0	- 1
5	WALKER, Darien		5-9	1-3	1-2	-1	4	5	0	12	2	- 1	0	- 1	24
	Team					6	2	8				- 1			
	Totals		28-65	7-23	10-17	20	28	48	24	73	20	11	6	8	200
	FG % 1st Half: 16-38 42.1%			-27 44.			28-65		3.1%						Deadball
3	FG % 1st Half: 6-18 33.3%			-5 20.0			7-23		0.4%					F	ebounds 3
	FT % 1st Half: 3-7 42.9%	21	nd half: 7-	-10 70J	0% Ga	me:	10-17	- 5	8.8%						3

UIC 55 • 3-19 (1-10HL)

**	Player		FG-FGA	FG-FGA	FT-FTA	Off	Def	Tot	PF	TP	Α	TO	Blk	Stl	Min
10	DIXSON, Dikembe	f	7-23	0-4	4-8	3	4	7	4	18	0	2	0	2	39
23	YOUNG, Najeal	f	1-6	0-0	2-2	3	3	6	2	4	1	0	0	2	35
21	ODIASE, Tai	О	4-5	0-0	2-8	3	- 1	4	2	10	0	2	2	0	27
4	WHITAKER, Lance	g	1-5	0-3	1-4	0	4	4	4	3	5	- 1	0	0	38
5	KOLAWOLE, Michael	g	5-11	1-5	5-6	2	- 1	3	2	16	0	3	0	0	31
15	TORRES, Julian		0-1	0-0	1-2	1	0	1	3	- 1	1	0	1	- 1	12
34	McGUIRE, Markese		1-4	1-3	0-0	0	0	0	- 1	3	1	- 1	0	0	11
40	WIEGAND, Jake		0-3	0-0	0-2	1	2	3	2	0	0	2	0	0	7
	Team					7	6	13							
	Totals		19-58	2-15	15-32	20	21	41	20	55	8	11	3	5	200
	FG % 1st Half: 7-28 25.0% IFG % 1st Half: 0-8 0.0% IFT % 1st Half: 7-18 38.9%	21	nd half: 2	!-30 40. !-7 28. !-14 57.	8% Ga	me:	19-58 2-15 15-32	1	2.8% 3.3% 6.9%						Deadball sebounds 8

Officials: Michael Brya, Nate Bemis, Tyler Kumpf Technical fouls: Valparaiso-None. UIC-None. Attendance: 4445



Game #25 Thursday, Feb. 11, 2016 Valpo 64, Northern Kentucky 52

Official Basketball Box Score – Game Totals – Final Statistics Northern Kentucky vs Valparaiso 02/11/16 7:00 p.m. at Valparaiso, Ind. (ARC)

n	iortnern Kentucky 52 • 9-15 (a)-8)												
			Total	3-Ptr		Re	boun	ds							
41	Player		FG-FGA	FG-FGA	FT-FTA	Off	Def	Tot	PF	TP	Α	TO	Blk	Stl	Min
0	GARNETT, Jordan	f	3-5	1-1	0-0	0	4	4	0	7	1	0	0	1	23
2	BILLUPS, Jalen	f	1-8	0-0	3-6	2	4	6	2	5	- 1	2	- 1	0	22
00	3 WHITE, Tyler	g	3-8	1-3	0-0	0	0	0	- 1	7	3	5	0	2	30
2	MURRAY, Cole	g	1-3	1-3	0-0	0	- 1	- 1	0	3	1	0	0	0	- 11
4	DANOS, Dean	я	2-3	2-2	1-3	0	- 1	- 1	3	7	- 1	3	0	- 1	25
0	COLE, Deontae		1-3	1-3	0-0	0	2	2	0	3	0	0	- 1	0	13
13	GILLIS, Brennan		0-0	0-0	0-0	0	0	0	0	0	0	2	0	0	8
2	GIESLER, Jake		2-4	0-0	0-1	- 1	0	- 1	0	4	0	0	0	0	11
2	ROSENWINKEL, Matt		0-0	0-0	0-0	0	0	0	0	0	0	0	0	0	8
2	3 JOHNSON, Todd		4-9	1-5	0-0	- 1	3	4	0	9	- 1	- 1	- 1	0	19
3	MCDONALD, Drew		3-6	1-2	0-0	1	7	8	-1	7	2	1	0	1	30
L	Team					0	- 1	- 1				1			
	Totals		20-49	8-19	4-10	5	23	28	7	52	10	15	3	5	200
	FG % 1st Half: 7-22 31.8% 3FG % 1st Half: 5-11 45.5% FT % 1st Half: 1-3 33.3%	21	nd half: 3	3-27 48.1 3-8 37.1 3-7 42.1	5% Gar	me:	20-49 8-19 4-10	4	0.8% 2.1% 0.0%						Deadba lebound 3,2

			Total	3-Ptr		Re	boun	ds							
**	Player		FG-FGA	FG-FGA	FT-FTA	Off	Def	Tot	PF	TP	Α	TO	Blk	Stl	Min
10	SKARA, David	f	1-5	1-3	0-0	0	2	2	0	3	2	1	0	0	21
25	PETERS, Alec	f	3-11	1-4	2-2	2	7	9	3	9	0	2	0	- 1	29
14	FERNANDEZ, Vashil	С	0-4	0-0	0-0	2	4	6	2	0	0	2	6	1	26
00	CARTER, Keith	9	6-10	4-6	0-0	0	- 1	- 1	2	16	- 1	1	0	- 1	23
02	WALKER, Tevonn	9	2-4	1-3	1-2	- 1	- 1	2	0	6	0	2	0	- 1	23
01	NICKERSON, E. Victor		1-5	0-1	0-0	0	- 1	- 1	4	2	- 1	2	0	0	14
05	WALKER, Darien		5-12	2-4	0-0	2	3	5	0	12	2	0	0	0	20
11	HAMMINK, Shane		5-6	2-3	0-0	0	- 1	- 1	0	12	5	2	0	0	23
23	ADEKOYA, Jubril		2-3	0-0	0-0	3	5	8	3	4	5	2	0	4	21
	Team					- 1	- 1	2							
	Totals		25-60	11-24	3-4	11	26	37	14	64	16	14	6	8	200
3	FG % 1st Half: 15-31 48.4% FG % 1st Half: 6-12 50.0% FT % 1st Half: 2-2 100.0%	2r	nd half: 5	0-29 34.5 -12 41.3 I-2 50.6	7% Gar	me:	25-60 11-24 3-4	- 4	1.7% 5.8% 5.0%						Deadbal lebound 0,1

Officials: James Breeding, Michael Roberts, Bryan Anslinger Technical fouts: Northern Kentucky-None. Valparaiso-None. Attendance: 2312

Score by periods	1st	2nd	Total
Northern Kentucky	20	32	52
Valparaiso	38	26	64

| In Off 2nd Fast | Points | Paint | T/O | Chance | Break | Bench | NKU | 20 | 16 | 4 | 8 | 23 | VALPO | 26 | 16 | 14 | 8 | 30 |

Game #26 Saturday, Feb. 13, 2016 Wright State 61, Valpo 59

Official Basketball Box Score — Game Totals — Final Statistics Wright State vs Valparaiso 02/13/16 7:00 p.m. at Valparaiso, Ind. (ARC)

Wright	State	61 •	16-11	(10-4)	

			Total	3-Ptr		Re	boun	ds							
0.0	Player		FG-FGA	FG-FGA	FT-FTA	Off	Def	Tot	PF	TP	Α	TO	Blk	Stl	Mi
11	YOHO, JT	f	4-8	1-3	2-2	0	3	3	1	11	3	3	0	- 1	40
14	KARENA, Michael	С	3-8	0-0	4-4	0	3	3	4	10	0	3	1	0	2
13	BENZINGER, Grant	g	2-4	1-1	0-0	0	3	3	4	5	0	- 1	0	0	3
23	ALSTORK, Mark	g	4-8	2-4	2-6	0	7	7	3	12	1	4	0	- 1	3
32	THOMASSON, Joe	g	5-6	1-2	3-4	1	2	3	5	14	4	2	0	0	3
13	HUGHES, Mark		0-1	0-0	0-0	0	0	0	1	0	0	0	0	- 1	1.
05	MITCHELL, Justin		0-1	0-0	0-0	1	0	1	1	0	0	0	0	0	
10	MINNIS, Biggie		4-9	1-1	0-0	2	1	3	2	9	1	- 1	0	- 1	1
	Team					0	2	2							
	Totals		22-45	6-11	11-16	4	21	25	21	61	9	14	1	4	20
	FG % 1st Half: 12-23 52.2% FG % 1st Half: 4-7 57.1%			0-22 45. 2-4 50.			22-45 6-11		8.9% 4.5%						Deadt
	FT % 1st Half: 5-8 62.5%			c-4 50.0		me: me:			4.0% 8.8%						4

Valparaiso 59 • 21-5 (11-2)

			Total	3-Ptr		Re	boun	ds							
**	Player		FG-FGA	FG-FGA	FT-FTA	Off	Def	Tot	PF	TP	Α	TO	Blk	Stl	Min
10	SKARA, David	f	2-7	0-4	3-4	2	3	5	1	7	3	1	0	1	26
25	PETERS, Alec	f	6-13	2-6	0-1	1	5	6	2	14	3	2	0	0	37
14	FERNANDEZ, Vashil	О	0-1	0-0	0-2	1	4	5	3	0	0	5	3	0	26
00	CARTER, Keith	9	3-7	2-4	2-2	0	2	2	2	10	6	4	0	3	35
02	WALKER, Tevonn	9	1-5	1-4	2-4	1	2	3	3	5	- 1	- 1	- 1	0	26
01	NICKERSON, E. Victor		0-1	0-1	0-0	1	0	- 1	0	0	1	0	0	0	4
05	WALKER, Darien		4-9	0-4	2-2	0	2	2	2	10	0	0	0	0	14
11	HAMMINK, Shane		3-4	1-2	1-1	0	2	2	1	8	2	2	0	0	15
23	ADEKOYA, Jubril		1-1	1-1	2-2	1	0	- 1	3	5	0	0	0	3	17
	Team					4	0	4	1						
	Totals		20-48	7-26	12-18	11	20	31	18	59	16	15	4	7	200
	FG % 1st Half: 10-23 43.5% FG % 1st Half: 2-9 22.2%			-25 40. -17 29.			20-48 7-26		1.7%						Deadbai

Officials: Brad Gaston, Larry Martin, Jerry Scherzinger Technical fouls: Wright State-None. Valparaiso-WALKER, Tevonn; TEAM. Attendance: 4987

Score by periods	1st	2nd	Total
Wright State	33	28	61
Valparaiso	24	35	59

	ln	Off	2nd	Fast	
Points	Paint	T/O	Chance	Break	Bench
WSU	26	19	2	5	9
VALPO	22	6	17	0	23
		re tied -	10 times.		

Game #27 Tuesday, Feb. 16, 2016 Valpo 66, Cleveland State 43

Official Basketball Box Score — Game Totals — Final Statistics Valparaiso vs Cleveland State 2/16/16 7:00 pm at Cleveland, Ohio - Quicken Loans Arena

Valparaiso 66 • 22-5, 12-2 HL

			Total	3-Ptr			boun	ds							
**	Player		FG-FGA	FG-FGA	FT-FTA	Off	Def	Tot	PF	TP	Α	TO	Blk	Stl	Min
25	PETERS, Alec	f	6-10	1-3	2-2	5	5	10	1	15	0	0	0	1	28
14	FERNANDEZ, Vashil	С	2-5	0-0	0-0	0	2	2	2	4	- 1	3	6	- 1	27
00	CARTER, Keith	g	3-8	0-2	1-4	2	2	4	2	7	4	0	0	0	25
02	WALKER, Tevonn	g	5-10	2-4	1-2	1	4	5	3	13	2	1	0	-1	27
11	HAMMINK, Shane	g	1-4	0-1	0-0	- 1	4	5	1	2	2	4	0	-1	24
03	JOSEPH, Max		2-4	0-1	0-0	0	0	0	1	4	- 1	1	0	- 1	5
05	WALKER, Darien		1-6	0-1	1-2	2	2	4	1	3	- 1	2	0	- 1	21
10	SKARA, David		3-5	2-3	1-1	0	0	0	4	9	3	1	0	- 1	18
15	WILLIAMS, Lexus		0-0	0-0	0-0	0	2	2	1	0	0	1	0	0	3
22	DAVIDSON, Nick		0-0	0-0	0-0	0	0	0	0	0	0	0	0	0	2
23	ADEKOYA, Jubril		4-7	1-3	0-0	-1	3	4	3	9	2	3	1	0	18
30	LEVINGSTON SIMON, C.		0-0	0-0	0-0	0	0	0	0	0	0	0	0	0	2
	Team					3	2	5							
	Totals		27-59	6-18	6-11	15	26	41	19	66	16	16	7	7	200
	FG % 1st Half: 12-32 37.5% FG % 1st Half: 2-10 20.0% FT % 1st Half: 3-4 75.0%	2r	d half: 4	i-27 55.0 i-8 50.0 i-7 42.0	0% Ga	me:	27-59 6-18 6-11	3	5.8% 3.3% 4.5%						Deadball Rebounds 2

Cleveland State 43 • 8-19, 3-11 HL

			rotai	3-PU		IK E	DOUN	us							
**	Player		FG-FGA	FG-FGA	FT-FTA	Off	Def	Tot	PF	TP	Α	TO	Blk	Stl	Min
00	SLOAN, Derek	f	2-7	0-0	3-4	1	- 1	2	2	7	0	2	0	1	28
33	FLANNIGAN, Demonte	f	3-10	0-1	0-3	1	4	5	1	6	3	6	2	0	28
01	YATES, Andre	g	2-10	1-2	0-0	2	- 1	3	4	5	- 1	2	- 1	0	32
03	EDWARDS, Rob	g	3-7	1-3	4-4	0	4	4	3	11	0	3	0	- 1	31
11	HALES, Terrell	g	0-1	0-0	0-0	2	- 1	3	2	0	- 1	0	0	- 1	10
04	CARPENTER, Kenny		2-7	2-5	0-0	1	4	5	2	6	2	- 1	1	0	31
13	JANSSEN, Jonathan		0-0	0-0	0-0	0	2	2	0	0	0	0	0	0	2
21	HASBARGEN, Tim		1-1	1-1	2-2	0	0	0	0	5	- 1	3	1	0	12
31	MAXWELL, Nelson		1-2	1-1	0-0	0	0	0	0	3	0	0	0	0	4
32	SCALES, Aaron		0-3	0-0	0-0	2	0	2	2	0	0	0	1	0	12
34	ROGERS, Jeron		0-1	0-0	0-0	0	- 1	- 1	0	0	0	0	- 1	0	10
	Team					2	2	4							
	Totals		14-49	6-13	9-13	11	20	31	16	43	8	17	7	3	200
	FG % 1st Half: 7-28 25.0%			-21 33.			14-49		8.6%						Deadball
3	IFG % 1st Half: 2-5 40.0%			1-8 50.1			6-13		6.2%					R	Rebounds

Score by periods	1st	2nd	Total
Valparaiso	29	37	66
Cleveland State	17	26	43



Game #28 Friday, Feb. 19, 2016 Valpo 86, Oakland 84

Official Basketball Box Score – Game Totals – Final Statistics Oakland vs Valparaiso 02/19/16 7:00 p.m. at Valparaiso, Ind. (ARC)

			Total	3-Ptr		Re	boun	ds							
**	Player		FG-FGA	FG-FGA	FT-FTA	Off	Def	Tot	PF	TP	Α	TO	Blk	Stl	Min
04	HAYES, Jalen	f	5-10	1-1	8-10	1	7	8	4	19	- 1	2	0	1	33
13	BRECHTING, Brad	С	0-0	0-0	0-0	0	- 1	- 1	-1	0	0	0	0	0	6
02	DANIELS, Nick	9	1-1	1-1	0-0	0	4	4	3	3	4	0	0	0	22
20	FELDER, Kay	9	9-21	3-9	5-9	1	5	6	4	26	8	4	0	2	40
30	DORSEY-WALKER, S.	g	0-1	0-1	2-2	1	0	- 1	2	2	0	1	0	0	17
10	HOOPER, Max		0-2	0-2	3-3	0	0	0	3	3	0	0	0	0	16
14	HILL-MAIS, Xavier		0-0	0-0	0-0	0	0	0	0	0	0	0	0	0	- 1
21	CUMBERLAND, Jaevin		0-0	0-0	0-0	0	0	0	0	0	0	0	0	0	- 1
24	GIBSON, Percy		6-12	1-2	1-4	4	8	12	3	14	0	3	- 1	- 1	25
25	OLUJOBI, Femi		0-0	0-0	0-0	0	0	0	0	0	0	- 1	0	0	4
35	WALKER, Martez		5-9	2-4	5-8	0	- 1	- 1	3	17	0	3	0	- 1	35
	Team					4	4	8	-1						i
	Totals		26-56	8-20	24-36	11	30	41	24	84	13	14	1	5	200
	FG % 1st Half: 11-21 52.4% FG % 1st Half: 4-8 50.0% FT % 1st Half: 12-18 66.7%	2r	nd half: 4	5-35 42.5 -12 33.5 2-18 66.5	3% Gar	me:	26-56 8-20 24-36	4	6.4% 0.0% 6.7%						Deadball Rebounds 2

Valparaiso 86 • 23-5 (13-2)

	Total	3-Ptr			boun	as .							
	FG-FGA	FG-FGA	FT-FTA	Off	Def	Tot	PF	TP	Α	TO	Blk	Stl	Min
f	6-7	2-3	2-3	3	11	14	2	16	0	1	0	0	33
с	5-9	0-0	3-4	4	2	6	4	13	- 1	0	3	0	28
g	6-12	1-4	0-0	1	1	2	5	13	7	- 1	2	1	29
9	4-13	1-3	1-6	2	3	5	4	10	0	1	0	0	30
9	4-12	0-2	3-3	0	2	2	2	11	3	- 1	0	1	24
	1-2	0-0	5-7	1	2	3	2	7	2	0	0	1	11
	1-6	0-4	2-2	2	0	2	- 1	4	- 1	0	0	0	23
	0-0	0-0	0-0	1	0	- 1	0	0	0	0	0	0	2
	4-9	2-4	2-2	1	5	6	3	12	0	2	- 1	0	20
				0	3	3							
	31-70	6-20	18-27	15	29	44	23	86	14	6	6	3	200
2ni 2ni	d half: 2 d half: 10	9 22.	2% Gar	me:	6-20	3	0.0%						Deadball ebounds 3
	f c g g g g g 2nd	f 6-7 c 5-9 g 6-12 g 4-13 g 4-12 1-2 1-6 0-0 4-9 31-70 2nd half: 14 2nd half: 2	t 6-7 2-3 c 5-9 0-0 g 6-12 1-4 g 4-13 1-3 g 4-12 0-2 1-2 0-0 1-6 0-4 0-0 0-0 4-9 2-4 31-70 6-20 2nd half: 10-17 58J	1 6-7 2.3 2.3 2.3 6.5 59 0-0 3-4 4 0-0 3-4 1-4 0-0 3-4 1-5 1-5 1-5 1-5 1-5 1-5 1-5 1-5 1-5 1-5	1 6-7 2-3 2-3 3 2 5-9 0-0 3-4 4 a 6-12 1-4 0-0 1 y 4-13 1-3 1-6 2 y 1-12 0-2 3-3 3 0 1-2 0-0 5-7 1 1-6 0-4 2-2 2 0 0-0 0-0 0-1 4-9 2-4 2-2 1 1 2-0 0-0 0-0 1-1 4-9 2-4 2-2 1 3-170 6-20 18-27 15 2-7 15 2 2-2 bit 10-7 6-20 18-27 15 3 2 2-2 col bit 10-7 8-8 22.2% 6ame 2 2-2 col bit 10-7 8-8 6ame 2	1 67 23 23 33 311 55 59 00 34 4 2 6 12 14 00 1 1 1 3 3 4 12 02 33 0 2 2 1 12 00 1 1 1 1 1 1 1 1 1 1 1 1 1	I 67 23 2.3 3 11 4 4 2 6 6 59 0.0 3.4 4 2 6 6 12 1.4 0.0 1 1 2 2 3 3 1.2 2 1 2 2 1 2 2 1 2 3 3 3	1 67 23 23 3 11 14 2 5 90 03 4 4 6 6 12 14 00 1 1 5 4 4 14 00 1 1 2 5 4 4 12 5 4 12 1 6 2 3 1 1 2 5 9 4 2 2 2 2 2 2 2 2 2 1 2 0 9 7 1 2 3 0 2 2 2 1 0	1 6-7 2-3 2-3 3-11 14 2 16 5-9 0-0 3-4 4 2 6 4 13 3 6 12 1-4 0-0 1 1 2 5 13 3 4 12 0-2 2 2 1 1 1-2 0-2 3 3 0 2 2 2 2 11 1-2 0-2 3 3 0 2 2 2 2 1 1 1-2 0-2 3 3 0 2 2 2 2 1 1 1-2 0-2 3 3 0 2 2 2 2 1 1 1-2 0-2 0-2 1 3 2 7 1-6 0-4 2-2 2 0 2 1 4 4 0-0 0-0 0-0 0-0 1 0 1 0 0 0 4-9 2-4 2-2 1 5 6 3 12 2 7 1 1-6 0-4 12 2 2 0 2 1 5 6 3 12 2 7 1 1-6 0-4 12 2 2 0 2 1 5 6 3 12 2 7 1 1-2 0-2 1 1 1 1 1 1 1 1 1 1 1 1 1 1 1 1 1 1 1	1 67 23 23 3 31 11 4 2 16 0 5 4 31 3 11 14 0 0 1 1 2 6 4 13 1 1 2 5 13 7 3 4 10 0 1 1 2 5 13 7 3 4 10 0 0 1 1 2 5 13 7 3 4 10 0 0 0 2 2 2 1 1 3 1 2 2 2 1 1 3 1 2 2 2 1 1 4 1 0 0 0 0 0 0 1 0	1 6-7 2-3 2-3 3-3 11 14 2 16 0 1 £ 5-9 0-0 3-4 4 2 6 4 13 1 0 a 6-12 1-4 0-0 1 1 2 5 13 7 1 a 4-12 1-2 5 1 3 1 1 2 0 2 3-3 0 2 2 2 1 1 3 1 1 2 0 2 3-3 0 2 2 2 2 1 1 3 1 1 1-2 0-0 5-7 1 1 2 3 2 7 2 7 2 0 1-6 0-4 2-2 2 0 2 1 4 1 0 0 0-0 0-0 0-0 0 1 0 1 0 0 0 0 0 0 0	1 6-7 2-3 2-3 3-11 14 2 16 0 1 0 2 5 5 9 0.0 3-4 4 2 6 4 13 11 0 3 3 6 1-12 1-4 0-0 1 1 1 2 5 13 7 1 2 5 13 7 1 2 5 14-10 1 1 1 1 1 1 1 1 1 1 1 1 1 1 1 1 1 1	1 67 23 23 3 31 11 4 2 16 0 1 0 3 0 2 2 16 0 1 0 3 0 3 0 1 1 2 5 13 7 1 2 1 3 4 10 0 1 0 0 1 1 2 5 1 10 0 1 0 0 1 0 0 1 0 0 1 0 <t></t>

Officials: Brent Hampton, Alfred Smith, Kelly Pfeifer Technical fouls: Oakland-TEAM. Valparaiso-None.

Score by periods	1st	2nd	Total
Oakland	38	46	84
Valparaiso	46	40	86

	In	Off	2nd	Fast	
Points	Paint	T/O	Chance	Break	Bench
OAK	30	2	11	15	34
VALPO	34	15	17	2	23

Sunday, Feb. 21, 2016 Valpo 90, Detroit 74

Game #29

Official Basketball Box Score – Game Totals – Final Statistics Detroit vs Valparaiso 02/21/161:30 p.m. at Valparaiso, Ind. (ARC)

			Total	3-Ptr		Re	boun	ds							
0.0	Player		FG-FGA	FG-FGA	FT-FTA	Off	Def	Tot	PF	TP	Α	TO	Blk	Stl	Min
00	JENKINS, Chris	f	2-5	2-3	0-0	0	4	4	2	6	2	2	1	0	30
21	HOGAN, Jaleel	f	1-2	0-0	2-6	1	1	2	3	4	3	3	0	0	30
35	BASS, Paris	f	10-17	2-2	6-11	3	4	7	3	28	0	6	- 1	4	36
01	WILSON, Anton	g	5-11	4-10	3-3	1	3	4	4	17	2	0	0	- 1	36
04	BRUNDIDGE, Carlton	g	7-11	1-1	4-4	0	4	4	2	19	4	- 1	0	2	33
11	WILLIAMS, Jarod		0-0	0-0	0-1	0	0	0	1	0	2	- 1	0	0	6
15	FOSTER-SMITH, Aaron		0-2	0-1	0-0	0	0	0	1	0	0	0	0	- 1	8
23	MCFOLLEY, Josh		0-0	0-0	0-2	0	1	- 1	2	0	0	0	0	2	12
25	BLACKSHEAR, Gerald		0-0	0-0	0-0	0	0	0	2	0	0	- 1	0	0	9
	Team					0	2	2							
	Totals		25-48	9-17	15-27	5	19	24	20	74	13	14	2	10	200
	FG % 1st Half: 15-25 60.0% FG % 1st Half: 6-9 66.7% FT % 1st Half: 1-3 33.3%	21	d half: 3	1-23 43. 1-8 37. 1-24 58.	5% Ga	me:	25-48 9-17 15-27	5	2.1% 2.9% 5.6%						Deadball tebounds 5

Valparaiso 90 • 24-5 (14-2)

**	Player		FG-FGA	FG-FGA	FT-FTA	Off	Def	Tot	PF	TP	Α	TO	Blk	Stl	Min
25	PETERS, Alec	f	7-12	5-8	13-15	7	4	11	1	32	2	3	0	0	34
14	FERNANDEZ, Vashil	с	2-3	0-0	4-4	3	6	9	3	8	0	- 1	5	0	27
00	CARTER, Keith	9	4-9	3-4	2-4	0	4	4	4	13	8	- 1	0	5	36
01	NICKERSON, E. Victor	9	0-5	0-3	1-2	0	2	2	3	- 1	- 1	- 1	0	0	22
05	WALKER, Darien	g	3-7	0-2	1-2	2	2	4	0	7	1	2	0	2	15
02	WALKER, Tevonn		2-9	0-5	2-3	-1	2	3	3	6	3	2	0	2	28
03	JOSEPH, Max		0-0	0-0	0-0	0	0	0	0	0	0	- 1	0	0	0+
11	HAMMINK, Shane		5-7	3-3	1-1	- 1	3	4	5	14	3	- 1	0	0	19
15	WILLIAMS, Lexus		0-0	0-0	0-0	0	0	0	0	0	0	0	0	0	0+
22	DAVIDSON, Nick		0-0	0-0	0-0	0	0	0	0	0	0	0	0	0	0+
23	ADEKOYA, Jubril		4-6	1-1	0-0	- 1	- 1	2	2	9	2	0	0	0	19
30	LEVINGSTON SIMON, C.		0-0	0-0	0-0	0	0	0	0	0	0	0	0	0	0+
	Team					0	0	0				- 1			
	Totals		27-58	12-26	24-31	15	24	39	21	90	20	13	5	9	200
3	FG % 1st Hall: 15-30 50.0% FG % 1st Hall: 7-15 46.7% FT % 1st Hall: 11-13 84.6%	21	d half: 5	1-28 42. -11 45. 1-18 72.	5% Gar	ne:	27-58 12-26 24-31	4	6.6% 6.2% 7.4%						Deadba tebound 4,1

Officials: Doug Sirmons, Paul Szelc, Bert Smith Technical fouls: Detroit-None. Valparaiso-None. Attendance: 4151

ore by periods	1st	2nd	Total		In	Off	2nd	Fast	
roit	37	37	74	Points	Paint	T/O	Chance	Break	8
paraiso	48	42	90	DETROIT	22 26	24	10	14	

Last FG - DETROIT 2nd-00:04, VALPO 2nd-00:50. Largest lead - DETROIT None, VALPO by 21 2nd-07:22. DETROIT led for 00:00. VALPO led for 38:38. Game was tied for 01:22.



2015-16 Crusader

Men's Basketball Game Notes

Contact: AARON LEAVITT Aaron.Leavitt@valpo.edu

Office: 219.464.6953 Cell: 219.476.6680 www.valpoathletics.com Valpo Sports Media Relations Athletics-Recreation Center 1009 Union Street Valparaiso IN 46383

Game #30 Friday, Feb. 26, 2016 Valpo 80, Milwaukee 76 (ot)

Official Basketball Box Score -- Game Totals -- Final Statistics Valparaiso vs Milwaukee 2/26/16 6 p.m. at Milwaukee, Wis. (Panther Arena)

Valparaiso 80 • 25-5, 15-2 HL

			Total	3-Ptr		Rel	ooun	ds .							
**	Player		FG-FGA	FG-FGA	FT-FTA	Off	Def	Tot	PF	TP	Α	TO	Blk	Stl	Min
25	PETERS, Alec	f	8-15	5-11	2-2	2	4	6	0	23	2	3	0	0	41
14	FERNANDEZ, Vashil	С	1-5	0-0	0-0	2	5	7	4	2	- 1	- 1	3	0	26
00	CARTER, Keith	g	4-13	4-8	2-2	0	5	5	4	14	5	2	0	3	37
02	WALKER, Tevonn	g	1-6	1-2	2-2	0	2	2	3	5	2	5	0	0	34
11	HAMMINK, Shane	g	5-9	0-2	2-2	1	3	4	4	12	2	2	0	0	31
01	NICKERSON, E. Victor		1-3	0-0	1-2	1	2	3	3	3	0	2	0	0	10
05	WALKER, Darien		4-6	3-4	4-5	3	4	7	3	15	- 1	4	0	0	24
23	ADEKOYA, Jubril		2-4	0-1	2-2	2	3	5	3	6	0	0	0	0	22
	Team					3	1	4							
	Totals		26-61	13-28	15-17	14	29	43	24	80	13	19	3	3	225
3	FG % 1st Half: 11-27 40.7% FG % 1st Half: 6-14 42.9% FT % 1st Half: 5-7 71.4%	2n	d half: 4	-28 35. -11 36. -4 100.	4% OT:	5-6 3-3 6-6	- 1	83.39 00.09 00.09	6	Game: Game: Game:	26-1 13-1 15-	28	42.69 46.49 88.29	5 F	Deadball Rebounds 1

	vaukee 76 • 18-12, 9-8			Total	3-Ptr		Re	boun	ds							
u	Player		F	G-FGA	FG-FGA	FT-FTA	Off	Def	Tot	PF	TP	Α	то	Blk	Stl	Min
:3	PANOSKE, J.J.			4-8	3-6	4-5	0	1	1	0	15	1	1	0	0	26
11	TIBY, Matt		1	6-14	2-4	7-9	2	4	6	4	21	2	3	0	1	33
14	ARIANS, Austin		f	2-8	1-6	2-2	3	0	3	3		- 1	- 1	- 1	0	29
11	JOHNSON, Jordan		3	4-9	0-2	3-4	1	5	6	5	11	7	3	0	2	40-
	SPRINGS, Akeem	-	3	6-14	0-4	2-3	0	3	3	0	14	- 1	0	0	3	38
13	STULL, Brock			0-3	0-1	0-0	1	2	3	0	0	- 1	- 1	0	0	25
15	WICHMANN, Cody			2-6	2-5	0-0	0	2	2	3	6	- 1	0	0	3	25
10	LYLE, J.R.			0-0	0-0	2-3	0	2	2	- 1	2	0	0	0	0	9
0	PRAHL, Brett			0-0	0-0	0-0	0	0	0	0	0	0	0	0	0	0+
	Team						4	3	7				1			
	Totals		Τ:	24-62	8-28	20-26	11	22	33	16	76	14	10	1	9	225
					30 23.		6-1		60.09		Game:			38.79		Deadball
3F	G % 1st Half: 2-7 28	.6% 2	2nd l	half: 3	16 18.	8% OT: 0% OT:	3-5	,	60.09	6	Game:	8-2	8	28.69	i i	Rebounds

Officials: Lamont Simpson, Jeff Spedoske, Jeffrey Smith Technical fouls: Valparaiso-None. Milwaukee-None. Alterdance: 4137 UNM #01 Jordan Johnson fouled out with 1:30 remaining in overtime

Score by periods	1st	2nd	OT	Total	
Valparaiso	33	28	19	80	Points
Milwaukee	38	23	15	76	VALPO

Last FG - VALPO OT-00:38, UWM OT-00:03. Largest lead - VALPO by 6 2nd-04:59, UWM by 6 1st-11:36. VALPO led for 23:43. UWM led for 16:05. Game was tied for 05:05.

Game #31 Sunday, Feb. 28, 2016 Valpo 70, Green Bay 68

Official Basketball Box Score -- Game Totals -- Final Statistics Valparaiso vs Green Bay 2/28/16 2:00 PM CT at Green Bay, Wis. (Resch Center)

Valparaiso 70 • 26-5, 16-2 HL

		Total												
**	Player	FG-FGA	FG-FGA	FT-FTA	Off	Def	Tot	PF	TP	Α	TO	Blk	Stl	Min
14	FERNANDEZ, Vashil	1-2	0-0	0-0	1	2	3	4	2	0	2	5	0	22
25	PETERS, Alec	9-19	3-5	4-5	5	10	15	0	25	2	3	0	0	37
00	CARTER, Keith	3-6	3-5	1-2	0	2	2	0	10	7	- 1	0	2	32
02	WALKER, Tevonn	1-2	0-1	0-0	0	- 1	- 1	1	2	0	0	0	0	6
11	HAMMINK, Shane	4-8	3-5	0-0	2	2	4	4	11	- 1	2	- 1	0	32
01	NICKERSON, E. Victor	3-9	0-3	1-2	0	- 1	- 1	2	7	- 1	- 1	0	- 1	25
03	JOSEPH, Max	0-0	0-0	0-0	0	0	0	0	0	0	0	0	0	1
05	WALKER, Darien	3-9	1-3	1-2	1	4	5	-1	8	0	- 1	0	0	25
23	ADEKOYA, Jubril	2-5	0-1	1-2	1	4	5	4	5	2	3	2	- 1	20
	Team				3	3	6							
	Totals	26-60	10-23	8-13	13	29	42	16	70	13	13	8	4	200

FG % 1st Half: 15-32 46.9% 2nd half: 11-28 39.3% Game: 26-60 43.3% 3FG % 1st Half: 61-10 54.5% 2nd half: 4-12 33.3% Game: 16-60 43.3% FT % 1st Half: 2-3 65.7% 2nd half: 6-10 60.0% Game: 16-10 61.5%

Green Bay 68 • 19-12, 11-7 HL

			Total 3-Ptr Rebounds												
**	Player		FG-FGA	FG-FGA	FT-FTA	Off	Def	Tot	PF	TP	Α	TO	Blk	Stl	Min
45	LOWE, Kenneth	f	3-6	0-0	0-1	3	5	8	3	6	0	3	1	1	25
03	SMALL, Khalil	9	4-8	2-3	4-4	3	4	7	3	14	2	2	0	0	30
04	FOUSE, Jordan	9	4-16	1-6	3-3	1	7	8	2	12	2	2	0	2	35
12	LOVE, Carrington	9	5-12	2-7	0-0	0	- 1	- 1	-1	12	4	0	- 1	- 1	38
34	COOPER, Charles	9	3-13	0-1	5-7	3	3	6	-1	11	0	- 1	0	0	32
02	BOTZ, Turner		1-4	0-1	0-0	0	0	0	2	2	0	0	0	0	11
23	HURDLE, Jamar		5-12	0-3	1-3	6	0	6	2	11	0	0	2	- 1	21
32	FINDLAY, Tevin		0-1	0-0	0-0	0	- 1	- 1	0	0	0	0	0	0	8
	Team					4	2	6							
	Totals		25-72	5-21	13-18	20	23	43	14	68	8	8	4	5	200
				-31 35. -10 20.			25-72 5-21		4.7% 3.8%						Deadball lebounds
				13 69			13-18		2.2%						3

Score by periods	1st	2nd	Total
Valparaiso	38	32	70
Green Bay	35	33	68

Last FG - VALPO 2nd-00:04, GB 2nd-00:20. Largest lead - VALPO by 4 2nd-11:31, GB by 5 1st-06:23. VALPO led for 12:09. GB led for 16:59. Game was tied for 10:51

Game #32 Monday, Mar. 7, 2016 Green Bay 99, Valpo 92 (ot)

Official Basketball Box Score -- Game Totals -- Final Statistics

Green Bay vs Valparaiso 03/07/16 7:00pm at Joe Louis Arena (Detroit, Mich.)

Green Bay 99 • 22-12

			To	otal	3-Ptr		Re	boun	ds							
0.0	Player		FG-	-FGA	FG-FGA	FT-FTA	Off	Def	Tot	PF	TP	Α	TO	Blk	Stl	Min
45	LOWE, Kenneth		1 2	2-4	0-0	0-1	2	2	4	4	4	2	2	1	0	23
03	SMALL, Khalil		3 3	8-8	2-4	0-2	2	3	5	2	8	- 1	0	0	3	34
04	FOUSE, Jordan		8	-14	4-7	5-6	3	7	10	5	25	7	3	2	-1	42
12	LOVE, Carrington		7.	-12	3-5	6-11	0	2	2	2	23	-1	0	1	-1	42
34	COOPER, Charles		4	-11	1-2	15-24	2	6	8	3	24	4	4	0	-1	37
02	BOTZ, Turner		0)-1	0-0	2-2	0	- 1	- 1	3	2	0	0	0	0	17
23	HURDLE, Jamar		3	3-6	2-4	5-6	1	2	3	5	13	0	- 1	0	2	24
32	FINDLAY, Tevin		0	1-2	0-0	0-0	0	0	0	0	0	0	- 1	0	-1	6
	Team						2	3	5							
	Totals		27	-58	12-22	33-52	12	26	38	24	99	15	11	4	9	225
3	FG % 1st Half: 11-28 FG % 1st Half: 6-13 FT % 1st Half: 7-13	46.2%	2nd ha 2nd ha 2nd ha	if: 6	i-23 47.8 i-8 75.0 i-21 76.1	0% OT:	5-7 0-1 10-1		71.49 0.09 55.69	6	Game: Game: Game:	27- 12- 33-	22	46.69 54.59 63.59	, R	Deadball lebounds 9

Valparaiso 92 • 26-6

			Total	3-Ptr		Re	boun	ds .							
44	Player		FG-FGA	FG-FGA	FT-FTA	Off	Def	Tot	PF	TP	Α	TO	Blk	Stl	Min
01	NICKERSON, E. Victor	f	4-11	1-3	4-8	3	1	4	1	13	-1	2	0	1	27
14	FERNANDEZ, Vashil	f	1-3	0-0	0-2	- 1	3	4	2	2	2	0	2	0	24
25	PETERS, Alec	f	8-18	3-10	13-14	4	8	12	4	32	0	3	2	- 1	42
00	CARTER, Keith	9	6-13	3-7	0-0	3	1	4	5	15	5	- 1	0	- 1	36
11	HAMMINK, Shane	9	3-11	0-4	5-5	0	7	7	4	11	2	6	0	- 1	41
03	JOSEPH, Max		1-1	0-0	0-0	-1	0	- 1	0	2	0	0	0	0	1
05	WALKER, Darien		2-8	0-1	1-3	- 1	3	4	5	5	0	- 1	0	0	12
10	SKARA, David		3-6	2-3	2-2	4	1	5	5	10	2	0	0	0	21
15	WILLIAMS, Lexus		0-0	0-0	0-0	0	0	0	2	0	0	0	0	0	0+
23	ADEKOYA, Jubril		0-2	0-1	2-2	- 1	2	3	5	2	0	3	- 1	2	21
	Team					3	2	5							
	Totals		28-73	9-29	27-36	21	28	49	33	92	12	16	5	6	225

FG % Ist Half: 12-32 37.5% 2nd half: 13-32 40.6% 0T: 3-9 33.3% Game: 28-73 38.4% Deadsal 3FG % Ist Half: 2-8 25.0% 2nd half: 15-16 93.8% 0T: 5-20.0% Game: 9-29 31.0% Rebounts FT % Ist Half: 6-12 50.0% 2nd half: 15-16 93.8% 0T: 6-8 75.0% Game: 27-36 75.0% 7.1

Score by periods	1st	2nd	OT	Total		In	Off	2nd	Fast	
Green Bay	35	44	20	99	Points GR	Paint 26	T/O	Chance	Break 16	Bench
Valparaiso	32	47	13	92	VALPO	38	18 16	19 22	8	15 19
Last FG - GB OT-01:16. VALPO OT-00:0	06.					Soc	ore tied -	6 times.		

Largest lead - GB by 10 OT-01:16, VALPO by 8 1st-09:06.
GB led for 24:44, VALPO led for 15:42. Game was fied for 04:34.

2015-2016 Valparaiso Men's Basketball Valparaiso Combined Team Statistics (as of Mar 14, 2016) All games

RECORD:	OVERALL	HOME	AWAY	NEUTRAL
ALL GAMES	26-6	14-1	12-4	0-1
CONFERENCE	16-2	8-1	8-1	0-0
NON-CONFERENCE	10-4	6-0	4-3	0-1

					Total		3-Poir	nt	F-Thro	W		Rebou	ınds									
##	Player	gp-gs	min	avg	fg-fga	fg%	3fg-fga	3fg%	ft-fta	ft%	off	def	tot	avg	pf	dq	a	to	blk	stl	pts	avg
25	PETERS, Alec	32-32	999	31.2	187-374	.500	80-178	.449	121-141	.858	86	184	270	8.4	65	0	34	53	9	23	575	18.0
00	CARTER, Keith	31-31	876	28.3	105-251	.418	54-136	.397	44-73	.603	17	84	101	3.3	71	4	137	45	7	50	308	9.9
02	WALKER, Tevonn	27-26	634	23.5	91-226	.403	27-85	.318	50-77	.649	25	70	95	3.5	70	2	48	36	3	24	259	9.6
11	HAMMINK, Shane	30-5	628	20.9	96-184	.522	18-58	.310	54-66	.818	18	74	92	3.1	64	2	48	63	4	20	264	8.8
05	WALKER, Darien	31-13	627	20.2	88-229	.384	36-103	.350	37-49	.755	28	95	123	4.0	49	1	30	36	3	20	249	8.0
10	SKARA, David	24-13	487	20.3	57-128	.445	17-54	.315	32-43	.744	29	45	74	3.1	53	3	39	29	8	10	163	6.8
23	ADEKOYA, Jubril	32-1	606	18.9	73-144	.507	15-27	.556	45-58	.776	39	96	135	4.2	74	2	28	43	11	24	206	6.4
14	FERNANDEZ, Vashil	31-31	780	25.2	74-149	.497	0-0	.000	28-59	.475	87	142	229	7.4	95	3	16	41	96	15	176	5.7
01	NICKERSON, E. Victor	27-7	429	15.9	36-121	.298	6-38	.158	51-73	.699	15	49	64	2.4	53	0	33	44	2	15	129	4.8
22	DAVIDSON, Nick	13-0	76	5.8	7-18	.389	2-8	.250	13-14	.929	1	4	5	0.4	6	0	6	1	0	3	29	2.2
15	WILLIAMS, Lexus	14-0	91	6.5	9-28	.321	3-17	.176	3-5	.600	3	8	11	8.0	10	0	6	4	0	6	24	1.7
03	JOSEPH, Max	22-1	176	8.0	9-34	.265	2-14	.143	15-23	.652	8	15	23	1.0	18	0	17	11	0	12	35	1.6
30	LEVINGSTON SIMON,	11-0	41	3.7	4-6	.667	0-0	.000	0-0	.000	5	7	12	1.1	11	1	2	1	0	0	8	0.7
	Team										56	56	112		1			7				
	Total	32	6450		836-1892	.442	260-718	.362	493-681	.724	417	929	1346	42.1	640	18	444	414	143	222	2425	75.8
	Opponents	32	6450		671-1762	.381	199-594	.335	450-693	.649	293	736	1029	32.2	626	-	333	422	110	178	1991	62.2

TEAM STATISTICS	VALPO	OPP	Date	Opponent		Score	Att.
SCORING	2425	1991	11/13/15	IPFW	W	78-64	4117
Points per game	75.8	62.2	11/15/15	IONA	W	83-58	2769
Scoring margin	+13.6	-	11/17/15	at Rhode Island	W	58-55	4881
FIELD GOALS-ATT	836-1892	671-1762	11/18/15	IU KOKOMO	W	78-40	1340
Field goal pct	.442	.381	11/19/15	TRINITY CHRISTIAN	W	89-42	1422
3 POINT FG-ATT	260-718	199-594	11-22-15	at Oregon	L	67-73	5752
3-point FG pct	.362	.335	11/24/15	at Oregon State	W	63-57	5235
3-pt FG made per game	8.1	6.2	11/28/15	at Ball State	L	66-69	2447
FREE THROWS-ATT	493-681	450-693	12/03/15	BELMONT	W	61-57	3379
Free throw pct	.724	.649	12/09/15	at Indiana State	W	69-63	3621
F-Throws made per game	15.4	14.1	12/11/15	at Chicago State	W	71-53	1733
REBOUNDS	1346	1029	12/19/15	MISSOURI STATE	W	74-45	3458
Rebounds per game	42.1	32.2	12/28/15	at Belmont	L	81-85	3024
Rebounding margin	+9.9	-	* 01/02/16	UIC	W	75-47	3773
ASSISTS	444	333	* 01/08/16	at Oakland	W	84-67	4110
Assists per game	13.9	10.4	* 01/10/16	at Detroit	W	92-74	1513
TURNOVERS	414	422	* 01/14/16	MILWAUKEE	W	68-56	2619
Turnovers per game	12.9	13.2	* 01/16/16	GREEN BAY	W	85-70	4939
Turnover margin	+0.3	-	* 01/18/16	at Youngstown State	W	96-65	1703
Assist/turnover ratio	1.1	8.0	* 1/22/16	at Wright State	L	62-73	5499
STEALS	222	178	* 01/24/16	at Northern Kentucky	W	71-46	2079
Steals per game	6.9	5.6	* 01/28/16	CLEVELAND STATE	W	77-52	2313
BLOCKS	143	110	* 01/30/16	YOUNGSTOWN STATE	W	97-68	4520
Blocks per game	4.5	3.4	* 02/06/16	at UIC	W	73-55	4445
ATTENDANCE	50962	56215	* 02/11/16	NORTHERN KENTUCKY	W	64-52	2312
Home games-Avg/Game	15-3397	16-3513	* 02/13/16	WRIGHT STATE	L	59-61	4987
Neutral site-Avg/Game	-	1-0	* 2/16/16	at Cleveland State	W	66-43	1545
			* 02/19/16	OAKLAND	W	86-84	4863
Score by Periods 1st		<u>otals</u>	* 02/21/16	DETROIT	W	90-74	4151
		2425	* 2/26/16	at Milwaukee	Wot	80-76	4137
Opponents 875	1081 35	1991	* 2/28/16	at Green Bay	W	70-68	4491
			03/07/16	vs Green Bay	Lot	92-99	0

^{* =} Conference game

2015-2016 Valparaiso Men's Basketball Valparaiso Combined Team Statistics (as of Mar 14, 2016) Conference games

RECORD:	OVERALL	HOME	AWAY	NEUTRAL
ALL GAMES	16-2	8-1	8-1	0-0
CONFERENCE	16-2	8-1	8-1	0-0
NON-CONFERENCE	0-0	0-0	0-0	0-0

					Total		3-Poir	nt	F-Thro	W		Rebou	ınds									
##	Player	gp-gs	min	avg	fg-fga	fg%	3fg-fga	3fg%	ft-fta	ft%	off	def	tot	avg	pf	dq	a	to	blk	stl	pts	avg
25	PETERS, Alec	18-18	562	31.2	111-212	.524	45-97	.464	56-67	.836	57	109	166	9.2	33	0	20	30	3	10	323	17.9
00	CARTER, Keith	18-18	498	27.7	60-138	.435	33-77	.429	28-44	.636	6	48	54	3.0	38	3	84	26	5	28	181	10.1
05	WALKER, Darien	18-1	360	20.0	59-135	.437	25-59	.424	24-31	.774	20	51	71	3.9	30	0	19	19	1	10	167	9.3
11	HAMMINK, Shane	18-4	360	20.0	57-103	.553	12-32	.375	30-33	.909	12	38	50	2.8	33	1	32	34	3	6	156	8.7
02	WALKER, Tevonn	18-17	433	24.1	50-148	.338	15-58	.259	32-52	.615	21	51	72	4.0	47	1	35	26	1	15	147	8.2
23	ADEKOYA, Jubril	18-0	346	19.2	47-90	.522	12-22	.545	21-27	.778	23	56	79	4.4	45	1	21	27	8	17	127	7.1
14	FERNANDEZ, Vashil	18-18	459	25.5	47-91	.516	0-0	.000	20-36	.556	62	89	151	8.4	57	1	8	27	68	6	114	6.3
10	SKARA, David	15-13	305	20.3	34-84	.405	8-33	.242	19-26	.731	19	23	42	2.8	29	2	28	20	2	5	95	6.3
01	NICKERSON, E. Victor	16-1	198	12.4	14-55	.255	1-18	.056	21-30	.700	6	18	24	1.5	32	0	20	22	2	6	50	3.1
22	DAVIDSON, Nick	7-0	21	3.0	2-4	.500	2-4	.500	6-6	1.000	0	1	1	0.1	2	0	0	1	0	0	12	1.7
03	JOSEPH, Max	11-0	41	3.7	4-11	.364	0-3	.000	8-11	.727	2	1	3	0.3	5	0	3	4	0	5	16	1.5
15	WILLIAMS, Lexus	7-0	27	3.9	2-7	.286	0-3	.000	1-2	.500	1	5	6	0.9	6	0	0	2	0	0	5	0.7
30	LEVINGSTON SIMON,	7-0	15	2.1	1-1	1.000	0-0	.000	0-0	.000	1	2	3	0.4	3	0	1	0	0	0	2	0.3
	Team										31	32	63		1			5				
	Total	18	3625		488-1079	.452	153-406	.377	266-365	.729	261	524	785	43.6	361	9	271	243	93	108	1395	77.5
	Opponents	18	3625		381-1005	.379	112-320	.350	257-396	.649	170	381	551	30.6	348	-	175	220	48	92	1131	62.8

TEAM STATISTICS	VALPO	OPP
SCORING	1395	1131
Points per game	77.5	62.8
Scoring margin	+14.7	-
FIELD GOALS-ATT	488-1079	381-1005
Field goal pct	.452	.379
3 POINT FG-ATT	153-406	112-320
3-point FG pct	.377	.350
3-pt FG made per game	8.5	6.2
FREE THROWS-ATT	266-365	257-396
Free throw pct	.729	.649
F-Throws made per game	14.8	14.3
REBOUNDS	785	551
Rebounds per game	43.6	30.6
Rebounding margin	+13.0	-
ASSISTS	271	175
Assists per game	15.1	9.7
TURNOVERS	243	220
Turnovers per game	13.5	12.2
Turnover margin	-1.3	-
Assist/turnover ratio	1.1	0.8
STEALS	108	92
Steals per game	6.0	5.1
BLOCKS	93	48
Blocks per game	5.2	2.7
ATTENDANCE	34477	29522
Home games-Avg/Game	9-3831	9-3280
Neutral site-Avg/Game	-	0-0

Score by Periods	1st	2nd	OT	Totals
Valparaiso	693	683	19	1395
Opponents	507	609	15	1131

	Date	Opponent		Score	Att.
*	01/02/16	UIC	W	75-47	3773
*	01/08/16	at Oakland	W	84-67	4110
*	01/10/16	at Detroit	W	92-74	1513
*	01/14/16	MILWAUKEE	W	68-56	2619
*	01/16/16	GREEN BAY	W	85-70	4939
*	01/18/16	at Youngstown State	W	96-65	1703
*	1/22/16	at Wright State	L	62-73	5499
*	01/24/16	at Northern Kentucky	W	71-46	2079
*	01/28/16	CLEVELAND STATE	W	77-52	2313
*	01/30/16	YOUNGSTOWN STATE	W	97-68	4520
*	02/06/16	at UIC	W	73-55	4445
*	02/11/16	NORTHERN KENTUCKY	W	64-52	2312
*	02/13/16	WRIGHT STATE	L	59-61	4987
*	2/16/16	at Cleveland State	W	66-43	1545
*	02/19/16	OAKLAND	W	86-84	4863
*	02/21/16	DETROIT	W	90-74	4151
*	2/26/16	at Milwaukee	Wot	80-76	4137
*	2/28/16	at Green Bay	W	70-68	4491

^{* =} Conference game

2015-2016 Valparaiso Men's Basketball Valparaiso Team Game-by-Game (as of Mar 14, 2016) All games

TEAM STATISTICS

				Total		3-Point	ers	Free thre	ows		Rebou	ınds	- 1							
Opponent	Date	Score		fg-fga	pct	3fg-fga	pct	ft-fta	pct	off	def	tot	avg	pf	a	t/o	blk	stl	pts	avg
IPFW	11/13/15	78-64	W	24-50	.480	5-16	.313	25-38	.658	11	28	39	39.0	15	13	12	4	10	78	78.0
IONA	11/15/15	83-58	W	23-54	.426	9-22	.409	28-36	.778	9	33	42	40.5	20	15	16	9	8	83	80.5
at Rhode Island	11/17/15	58-55	W	22-54	.407	3-11	.273	11-13	.846	9	32	41	40.7	19	6	17	4	8	58	73.0
IU KOKOMO	11/18/15	78-40	W	28-55	.509	7-21	.333	15-23	.652	9	32	41	40.8	15	17	7	1	10	78	74.2
TRINITY CHRISTIAN	11/19/15	89-42	W	34-62	.548	4-21	.190	17-23	.739	14	36	50	42.6	16	18	9	2	9	89	77.2
at Oregon	11-22-15	67-73	L	26-60	.433	10-32	.313	5-6	.833	10	21	31	40.7	21	12	16	5	6	67	75.5
at Oregon State	11/24/15	63-57	W	21-51	.412	4-16	.250	17-23	.739	10	30	40	40.6	20	8	13	3	8	63	73.7
at Ball State	11/28/15	66-69	L	23-57	.404	7-20	.350	13-21	.619	9	23	32	39.5	22	14	7	1	5	66	72.8
BELMONT	12/03/15	61-57	W	23-65	.354	6-25	.240	9-12	.750	12	26	38	39.3	20	8	10	2	6	61	71.4
at Indiana State	12/09/15	69-63	W	19-49	.388	8-21	.381	23-32	.719	8	31	39	39.3	19	8	11	3	9	69	71.2
at Chicago State	12/11/15	71-53	W	23-56	.411	14-27	.519	11-15	.733	8	27	35	38.9	16	18	13	4	12	71	71.2
MISSOURI STATE	12/19/15	74-45	W	27-67	.403	12-29	.414	8-11	.727	17	31	48	39.7	18	15	12	3	9	74	71.4
at Belmont	12/28/15	81-85	L	27-60	.450	9-22	.409	18-27	.667	9	27	36	39.4	25	9	12	4	8	81	72.2
UIC	01/02/16	75-47	W	25-54	.463	8-17	.471	17-24	.708	10	33	43	39.6	16	12	14	9	9	75	72.4
at Oakland	01/08/16	84-67	W	28-57	.491	9-20	.450	19-24	.792	14	35	49	40.3	18	18	17	6	3	84	73.1
at Detroit	01/10/16	92-74	W	28-65	.431	7-28	.250	29-33	.879	15	30	45	40.6	23	14	10	5	4	92	74.3
MILWAUKEE	01/14/16	68-56	W	28-56	.500	5-16	.313	7-17	.412	18	29	47	40.9	16	9	14	4	6	68	73.9
GREEN BAY	01/16/16	85-70	W	27-56	.482	5-18	.278	26-36	.722	14	38	52	41.6	23	15	19	7	6	85	74.6
at Youngstown State	01/18/16	96-65	W	34-72	.472	10-27	.370	18-19	.947	21	30	51	42.1	20	14	9	3	7	96	75.7
at Wright State	1/22/16	62-73	L	22-61	.361	10-28	.357	8-11	.727	14	28	42	42.0	23	9	16	1	6	62	75.0
at Northern Kentucky	01/24/16	71-46	W	23-57	.404	7-22	.318	18-23	.783	15	28	43	42.1	17	14	12	5	7	71	74.8
CLEVELAND STATE	01/28/16	77-52	W	29-58	.500	11-24	.458	8-14	.571	16	25	41	42.0	19	19	14	6	6	77	74.9
YOUNGSTOWN STATE	01/30/16	97-68	W	34-62	.548	9-18	.500	20-26	.769	10	37	47	42.3	27	19	11	2	5	97	75.9
at UIC	02/06/16	73-55	W	28-65	.431	7-23	.304	10-17	.588	20	28	48	42.5	24	20	11	6	8	73	75.8
NORTHERN KENTUCKY	02/11/16	64-52	W	25-60	.417	11-24	.458	3-4	.750	11	26	37	42.3	14	16	14	6	8	64	75.3
WRIGHT STATE	02/13/16	59-61	L	20-48	.417	7-26	.269	12-18	.667	11	20	31	41.8	18	16	15	4	7	59	74.7
at Cleveland State	2/16/16	66-43	W	27-59	.458	6-18	.333	6-11	.545	15	26	41	41.8	19	16	16	7	7	66	74.3
OAKLAND	02/19/16	86-84	W	31-70	.443	6-20	.300	18-27	.667	15	29	44	41.9	23	14	6	6	3	86	74.8
DETROIT	02/21/16	90-74	W	27-58	.466	12-26	.462	24-31	.774	15	24	39	41.8	21	20	13	5	9	90	75.3
at Milwaukee	2/26/16	80-76	Wot	26-61	.426	13-28	.464	15-17	.882	14	29	43	41.8	24	13	19	3	3	80	75.4
at Green Bay	2/28/16	70-68	W	26-60	.433	10-23	.435	8-13	.615	13	29	42	41.8	16	13	13	8	4	70	75.3
vs Green Bay	03/07/16	92-99	Lot	28-73	.384	9-29	.310	27-36	.750	21	28	49	42.1	33	12	16	5	6	92	75.8
Valparaiso		2425		836-1892	.442	260-718	.362	493-681	.724	417	929	1346	42.1	640	444	414	143	222	2425	75.8
Opponents		1991		671-1762	.381	199-594	.335	450-693	.649	293	736	1029	32.2	626	333	422	110	178	1991	62.2

Games played: 32 Points/game: 75.8 FG Pct: 44.2 3FG Pct: 36.2 FT Pct: 72.4 Rebounds/game: 42.1 Assists/game: 13.9 Turnovers/game: 12.9 Assist/turnover ratio: 1.1 Steals/game: 6.9 Blocks/game: 4.5

2015-2016 Valparaiso Men's Basketball Valparaiso Points-Rebounds-Assists (as of Mar 14, 2016) All games

				00	01	02	03	05	10	11
Opponent	Date	Score		CARTER,KEI	NICKERSON,	WALKER,TEV	JOSEPH,MAX	WALKER,DAR	SKARA,DAVI	HAMMINK,SH
IPFW	11/13/15	78-64	W	10-1-4	DNP	8-1-1	0-2-2	0-2-1	14-7-3	10-3-0
IONA at Dhada Island	11/15/15	83-58	W	11-4-5	10-2-0 0-4-0	17-0-3 12-5-2	2-5-5 0-2-0	4-1-1	2-1-0 DNP	16-7-0
at Rhode Island IU KOKOMO	11/17/15 11/18/15	58-55 78-40	W	12-5-2 DNP	4-9-1	5-0-0	0-2-0 6-7-5	2-9-0 DNP	DNP	2-3-1 DNP
TRINITY CHRISTIAN	11/19/15	89-42	W	5-5-3	5-3-2	10-3-2	9-1-0	20-10-1	DNP	DNP
at Oregon	11-22-15	67-73	L	8-7-2	0-0-0	14-3-2	0-0-1	11-4-1	DNP	10-3-4
at Oregon State	11/24/15	63-57	W	5-5-4	7-0-1	15-4-1	DNP	0-0-0	DNP	15-6-0
at Ball State	11/28/15	66-69	L	7-5-4	16-5-4	DNP	0-1-0	4-8-1	0-0-1	2-1-1
BELMONT	12/03/15	61-57	W	14-4-1	9-6-2 15-7-1	DNP DNP	DNP 0-0-0	4-3-1	7-5-0 12-1-1	5-2-0 4-3-2
at Indiana State at Chicago State	12/09/15 12/11/15	69-63 71-53	W	7-0-2 9-3-9	0-0-1	DNP	0-0-0	12-3-0 12-3-4	6-4-2	4-3-2 7-4-1
MISSOURI STATE	12/11/15	74-45	W	8-1-7	DNP	18-6-2	0-1-0	6-4-1	4-4-1	7-0-3
at Belmont	12/28/15	81-85	L	16-3-5	DNP	13-1-0	DNP	2-1-0	13-5-1	19-3-2
UIC	01/02/16	75-47	W	15-3-4	DNP	2-6-5	3-0-0	11-1-1	9-2-0	13-0-1
at Oakland	01/08/16	84-67	W	9-2-6	2-0-0	24-7-2	0-0-0	8-7-2	9-2-6	4-3-0
at Detroit MILWAUKEE	01/10/16 01/14/16	92-74 68-56	W	7-1-7 5-3-1	2-0-0 0-0-0	21-3-2 11-6-3	0-0-0 DNP	7-0-0 6-3-1	10-5-1 8-3-1	2-5-2 9-4-0
GREEN BAY	01/14/16	85-70	W	8-2-4	4-1-1	2-3-2	DNP	10-9-2	9-1-0	9-4-0 12-3-1
at Youngstown State	01/18/16	96-65	W	7-2-2	8-4-0	4-9-3	2-1-2	18-3-1	4-6-3	6-2-0
at Wright State	1/22/16	62-73	L	5-4-2	6-1-1	8-5-2	DNP	17-5-0	6-2-0	2-3-2
at Northern Kentucky	01/24/16	71-46	W	16-6-2	4-3-1	10-4-3	0-0-0	4-2-2	3-4-3	14-2-1
CLEVELAND STATE	01/28/16	77-52	W	7-5-7	0-0-3	3-1-1	1-2-0	7-4-1	10-3-2	10-2-3
YOUNGSTOWN STATE at UIC	01/30/16 02/06/16	97-68 73-55	W	13-4-3 6-2-8	2-2-5 2-2-3	7-4-3 8-3-1	6-0-0 0-0-0	8-3-1 12-5-2	3-4-3 5-2-1	8-0-1 6-4-3
NORTHERN KENTUCKY	02/11/16	64-52	W	16-1-1	2-1-1	6-2-0	DNP	12-5-2	3-2-2	12-1-5
WRIGHT STATE	02/13/16	59-61	L	10-2-6	0-1-1	5-3-1	DNP	10-2-0	7-5-3	8-2-2
at Cleveland State	2/16/16	66-43	W	7-4-4	DNP	13-5-2	4-0-1	3-4-1	9-0-3	2-5-2
OAKLAND	02/19/16	86-84	W	13-2-7	7-3-2	10-5-0	DNP	4-2-1	0-1-0	11-2-3
DETROIT at Milwaukee	02/21/16 2/26/16	90-74 80-76	W	13-4-8 14-5-5	1-2-1 3-3-0	6-3-3 5-2-2	0-0-0 DNP	7-4-1 15-7-1	DNP DNP	14-4-3 12-4-2
at Green Bay	2/28/16	70-68	W	10-2-7	3-3-0 7-1-1	2-1-0	0-0-0	8-5-0	DNP	11-4-1
vs Green Bay	03/07/16	92-99	L	15-4-5	13-4-1	DNP	2-1-0	5-4-0	10-5-2	11-7-2
•										
				1/	15	22	22	25	20	
Opponent	Date	Score		14 FERNANDEZ,	15 WILLIAMS,L	22 DAVIDSON,N	23 ADEKOYA,JU	25 PETERS,ALE	30 LEVINGSTON	
Opponent IPFW			W	FERNANDEZ, 4-3-1	15 WILLIAMS,L 0-0-0	22 DAVIDSON,N 0-0-0	23 ADEKOYA,JU 8-7-1	25 PETERS,ALE 24-7-0	30 LEVINGSTON DNP	
IPFW IONA	11/13/15 11/15/15	78-64 83-58		FERNANDEZ, 4-3-1 5-7-0	0-0-0 0-1-0	0-0-0 0-0-0	8-7-1 4-4-0	PETERS,ALE 24-7-0 12-7-1	DNP DNP	
IPFW IONA at Rhode Island	11/13/15 11/15/15 11/17/15	78-64 83-58 58-55	W W	4-3-1 5-7-0 12-4-0	0-0-0 0-1-0 DNP	0-0-0 0-0-0 DNP	8-7-1 4-4-0 4-0-0	24-7-0 12-7-1 14-5-1	DNP DNP DNP DNP	
IPFW IONA at Rhode Island IU KOKOMO	11/13/15 11/15/15 11/17/15 11/18/15	78-64 83-58 58-55 78-40	W W W	4-3-1 5-7-0 12-4-0 DNP	0-0-0 0-1-0 DNP 8-2-4	0-0-0 0-0-0 DNP 13-2-4	8-7-1 4-4-0 4-0-0 20-8-1	PETERS,ALE 24-7-0 12-7-1 14-5-1 18-4-2	DNP DNP DNP DNP 4-4-0	
IPFW IONA at Rhode Island IU KOKOMO TRINITY CHRISTIAN	11/13/15 11/15/15 11/17/15 11/18/15 11/19/15	78-64 83-58 58-55 78-40 89-42	W W W W	4-3-1 5-7-0 12-4-0 DNP 11-10-2	0-0-0 0-1-0 DNP 8-2-4 9-2-2	0-0-0 0-0-0 DNP 13-2-4 2-1-1	8-7-1 4-4-0 4-0-0 20-8-1 6-3-1	24-7-0 12-7-1 14-5-1 18-4-2 10-6-3	DNP DNP DNP DNP 4-4-0 2-4-1	
IPFW IONA at Rhode Island IU KOKOMO TRINITY CHRISTIAN at Oregon	11/13/15 11/15/15 11/17/15 11/18/15 11/19/15 11-22-15	78-64 83-58 58-55 78-40 89-42 67-73	W W W	4-3-1 5-7-0 12-4-0 DNP 11-10-2 2-7-0	0-0-0 0-1-0 DNP 8-2-4 9-2-2 DNP	0-0-0 0-0-0 DNP 13-2-4	8-7-1 4-4-0 4-0-0 20-8-1 6-3-1 9-2-0 6-4-0	24-7-0 12-7-1 14-5-1 18-4-2 10-6-3 13-3-2	DNP DNP DNP DNP 4-4-0 2-4-1 DNP	
IPFW IONA at Rhode Island IU KOKOMO TRINITY CHRISTIAN at Oregon at Oregon State at Ball State	11/13/15 11/15/15 11/17/15 11/18/15 11/19/15 11/22-15 11/24/15 11/28/15	78-64 83-58 58-55 78-40 89-42 67-73 63-57 66-69	W W W W L	4-3-1 5-7-0 12-4-0 DNP 11-10-2 2-7-0 4-4-1 7-3-0	0-0-0 0-1-0 DNP 8-2-4 9-2-2 DNP DNP DNP	DAVIDSON,N 0-0-0 0-0-0 DNP 13-2-4 2-1-1 DNP DNP DNP DNP	8-7-1 4-4-0 4-0-0 20-8-1 6-3-1 9-2-0 6-4-0 2-3-2	24-7-0 12-7-1 14-5-1 18-4-2 10-6-3 13-3-2 11-12-1 28-5-1	DNP DNP DNP 4-4-0 2-4-1 DNP DNP DNP	
IPFW IONA at Rhode Island IU KOKOMO TRINITY CHRISTIAN at Oregon at Oregon State at Ball State BELMONT	11/13/15 11/15/15 11/17/15 11/18/15 11/19/15 11/22-15 11/24/15 11/28/15 12/03/15	78-64 83-58 58-55 78-40 89-42 67-73 63-57 66-69 61-57	W W W W L W	4-3-1 5-7-0 12-4-0 DNP 11-10-2 2-7-0 4-4-1 7-3-0 2-8-1	0-0-0 0-1-0 DNP 8-2-4 9-2-2 DNP DNP DNP DNP	DAVIDSON,N 0-0-0 0-0-0 DNP 13-2-4 2-1-1 DNP DNP DNP DNP DNP	8-7-1 4-4-0 4-0-0 20-8-1 6-3-1 9-2-0 6-4-0 2-3-2 3-3-0	24-7-0 12-7-1 14-5-1 18-4-2 10-6-3 13-3-2 11-12-1 28-5-1 17-5-3	DNP DNP DNP 4-4-0 2-4-1 DNP DNP DNP DNP	
IPFW IONA at Rhode Island IU KOKOMO TRINITY CHRISTIAN at Oregon at Oregon State at Ball State BELMONT at Indiana State	11/13/15 11/15/15 11/17/15 11/18/15 11/19/15 11-22-15 11/24/15 11/28/15 12/03/15 12/09/15	78-64 83-58 58-55 78-40 89-42 67-73 63-57 66-69 61-57 69-63	W W W W L W L	4-3-1 5-7-0 12-4-0 DNP 11-10-2 2-7-0 4-4-1 7-3-0 2-8-1 2-6-0	WILLIAMS,L 0-0-0 0-1-0 DNP 8-2-4 9-2-2 DNP DNP DNP DNP DNP DNP	DAVIDSON,N 0-0-0 0-0-0 DNP 13-2-4 2-1-1 DNP DNP DNP DNP DNP DNP DNP	8-7-1 4-4-0 4-0-0 20-8-1 6-3-1 9-2-0 6-4-0 2-3-2 3-3-0 2-3-2	24-7-0 12-7-1 14-5-1 18-4-2 10-6-3 13-3-2 11-12-1 28-5-1 17-5-3 15-11-0	DNP DNP DNP 4-4-0 2-4-1 DNP DNP DNP DNP DNP DNP DNP DNP	
IPFW IONA at Rhode Island IU KOKOMO TRINITY CHRISTIAN at Oregon at Oregon State at Ball State BELMONT at Indiana State at Chicago State	11/13/15 11/15/15 11/17/15 11/18/15 11/19/15 11-22-15 11/24/15 11/28/15 12/03/15 12/09/15 12/11/15	78-64 83-58 58-55 78-40 89-42 67-73 63-57 66-69 61-57 69-63 71-53	W W W W L W L W	4-3-1 5-7-0 12-4-0 DNP 11-10-2 2-7-0 4-4-1 7-3-0 2-8-1 2-6-0 5-7-0	0-0-0 0-1-0 DNP 8-2-4 9-2-2 DNP DNP DNP DNP DNP DNP DNP DNP	DAVIDSON,N 0-0-0 0-0-0 DNP 13-2-4 2-1-1 DNP DNP DNP DNP DNP DNP DNP DN	8-7-1 4-4-0 4-0-0 20-8-1 6-3-1 9-2-0 6-4-0 2-3-2 3-3-0 2-3-2 6-6-0	PETERS,ALE 24-7-0 12-7-1 14-5-1 18-4-2 10-6-3 13-3-2 11-12-1 28-5-1 17-5-3 15-11-0 26-7-0	DNP DNP DNP 4-4-0 2-4-1 DNP	
IPFW IONA at Rhode Island IU KOKOMO TRINITY CHRISTIAN at Oregon at Oregon State at Ball State BELMONT at Indiana State	11/13/15 11/15/15 11/17/15 11/18/15 11/19/15 11-22-15 11/24/15 11/28/15 12/03/15 12/03/15 12/01/15 12/11/15	78-64 83-58 58-55 78-40 89-42 67-73 63-57 66-69 61-57 69-63 71-53 74-45	W W W W L W L	4-3-1 5-7-0 12-4-0 DNP 11-10-2 2-7-0 4-4-1 7-3-0 2-8-1 2-6-0 5-7-0 4-7-0	0-0-0 0-1-0 DNP 8-2-4 9-2-2 DNP DNP DNP DNP DNP DNP DNP 0-0-0 2-0-0	DAVIDSON,N 0-0-0 0-0-0 DNP 13-2-4 2-1-1 DNP DNP DNP DNP DNP DNP DNP DN	8-7-1 4-4-0 4-0-0 20-8-1 6-3-1 9-2-0 6-4-0 2-3-2 3-3-0 2-3-2 6-6-0 4-6-0	PETERS,ALE 24-7-0 12-7-1 14-5-1 18-4-2 10-6-3 13-3-2 11-12-1 28-5-1 17-5-3 15-11-0 26-7-0 19-10-0	DNP DNP DNP 4-4-0 2-4-1 DNP	
IPFW IONA at Rhode Island IU KOKOMO TRINITY CHRISTIAN at Oregon at Oregon State at Ball State BELMONT at Indiana State at Chicago State MISSOURI STATE at Belmont UIC	11/13/15 11/15/15 11/17/15 11/18/15 11/19/15 11-22-15 11/24/15 11/28/15 12/03/15 12/03/15 12/19/15 12/19/15 12/19/15 12/28/15 01/02/16	78-64 83-58 58-55 78-40 89-42 67-73 63-57 66-69 61-57 69-63 71-53 74-45 81-85 75-47	W W W W L W L W	4-3-1 5-7-0 12-4-0 DNP 11-10-2 2-7-0 4-4-1 7-3-0 2-8-1 2-6-0 5-7-0 4-7-0 2-8-1 6-13-0	0-0-0 0-1-0 DNP 8-2-4 9-2-2 DNP	DAVIDSON,N 0-0-0 0-0-0 DNP 13-2-4 2-1-1 DNP DNP DNP DNP DNP DNP DNP DN	8-7-1 4-4-0 4-0-0 20-8-1 6-3-1 9-2-0 6-4-0 2-3-2 3-3-0 2-3-2 6-6-0 4-6-0 3-4-0 3-5-1	24-7-0 12-7-1 14-5-1 18-4-2 10-6-3 13-3-2 11-12-1 28-5-1 17-5-3 15-11-0 26-7-0 19-10-0 13-10-0 12-9-0	DNP DNP DNP 4-4-0 2-4-1 DNP	
IPFW IONA at Rhode Island IU KOKOMO TRINITY CHRISTIAN at Oregon at Oregon State at Ball State BELMONT at Indiana State at Chicago State MISSOURI STATE at Belmont UIC at Oakland	11/13/15 11/15/15 11/17/15 11/18/15 11/19/15 11-22-15 11/24/15 11/28/15 12/03/15 12/09/15 12/11/15 12/19/15 12/19/15 01/02/16 01/08/16	78-64 83-58 58-55 78-40 89-42 67-73 63-57 66-69 61-57 69-63 71-53 74-45 81-85 75-47	W W W W W L W W W W W W	4-3-1 5-7-0 12-4-0 DNP 11-10-2 2-7-0 4-4-1 7-3-0 2-8-1 2-6-0 5-7-0 4-7-0 2-8-1 6-13-0 9-12-1	0-0-0 0-1-0 DNP 8-2-4 9-2-2 DNP	DAVIDSON,N 0-0-0 0-0-0 DNP 13-2-4 2-1-1 DNP	8-7-1 4-4-0 4-0-0 20-8-1 6-3-1 9-2-0 6-4-0 2-3-2 3-3-0 2-3-2 6-6-0 4-6-0 3-4-0 3-5-1 4-4-0	24-7-0 12-7-1 14-5-1 18-4-2 10-6-3 13-3-2 11-12-1 28-5-1 17-5-3 15-11-0 26-7-0 19-10-0 13-10-0 12-9-0 15-11-1	DNP DNP DNP 4-4-0 2-4-1 DNP	
IPFW IONA at Rhode Island IU KOKOMO TRINITY CHRISTIAN at Oregon at Oregon State at Ball State BELMONT at Indiana State at Chicago State MISSOURI STATE at Belmont UIC at Oakland at Detroit	11/13/15 11/15/15 11/17/15 11/18/15 11/19/15 11/22/15 11/24/15 11/28/15 12/03/15 12/09/15 12/11/15 12/11/15 12/19/15 01/02/16 01/08/16	78-64 83-58 58-55 78-40 89-42 67-73 63-57 66-69 61-57 69-63 71-53 74-45 81-85 75-47 84-67 92-74	W W W W W L W W W W W W W	4-3-1 5-7-0 12-4-0 DNP 11-10-2 2-7-0 4-4-1 7-3-0 2-8-1 2-6-0 5-7-0 4-7-0 2-8-1 6-13-0 9-12-1 0-7-0	0-0-0 0-1-0 DNP 8-2-4 9-2-2 DNP	DAVIDSON,N 0-0-0 0-0-0 DNP 13-2-4 2-1-1 DNP DNP DNP DNP DNP DNP DNP DNP DNP 0-0-0 2-1-1 DNP 0-0-0 DNP DNP	8-7-1 4-4-0 4-0-0 20-8-1 6-3-1 9-2-0 6-4-0 2-3-2 3-3-0 2-3-2 6-6-0 4-6-0 3-4-0 3-5-1 4-4-0 4-8-0	24-7-0 12-7-1 14-5-1 18-4-2 10-6-3 13-3-2 11-12-1 28-5-1 17-5-3 15-11-0 26-7-0 19-10-0 13-10-0 12-9-0 15-11-1 39-14-2	DNP DNP DNP 4-4-0 2-4-1 DNP	
IPFW IONA at Rhode Island IU KOKOMO TRINITY CHRISTIAN at Oregon at Oregon State at Ball State BELMONT at Indiana State at Chicago State MISSOURI STATE at Belmont UIC at Oakland at Detroit MILWAUKEE	11/13/15 11/15/15 11/17/15 11/18/15 11/19/15 11-22-15 11/24/15 11/28/15 12/03/15 12/09/15 12/11/15 12/11/15 12/19/15 01/02/16 01/02/16 01/10/16 01/14/16	78-64 83-58 58-55 78-40 89-42 67-73 63-57 66-69 61-57 69-63 71-53 74-45 81-85 75-47 84-67 92-74 68-56	W W W W W L W W W W W W W W	4-3-1 5-7-0 12-4-0 DNP 11-10-2 2-7-0 4-4-1 7-3-0 2-8-1 2-6-0 5-7-0 4-7-0 2-8-1 6-13-0 9-12-1 0-7-0 14-9-0	0-0-0 0-1-0 DNP 8-2-4 9-2-2 DNP	DAVIDSON,N 0-0-0 0-0-0 DNP 13-2-4 2-1-1 DNP DNP DNP DNP DNP DNP O-0-0 2-1-1 DNP 0-0-0 DNP DNP DNP	8-7-1 4-4-0 4-0-0 20-8-1 6-3-1 9-2-0 6-4-0 2-3-2 3-3-0 2-3-2 6-6-0 4-6-0 3-4-0 3-5-1 4-4-0 4-8-0 8-6-1	24-7-0 12-7-1 14-5-1 18-4-2 10-6-3 13-3-2 11-12-1 28-5-1 17-5-3 15-11-0 26-7-0 19-10-0 13-10-0 12-9-0 15-11-1 39-14-2 7-9-2	DNP DNP DNP 4-4-0 2-4-1 DNP	
IPFW IONA at Rhode Island IU KOKOMO TRINITY CHRISTIAN at Oregon at Oregon State at Ball State BELMONT at Indiana State at Chicago State MISSOURI STATE at Belmont UIC at Oakland at Detroit MILWAUKEE GREEN BAY	11/13/15 11/15/15 11/17/15 11/18/15 11/19/15 11-22-15 11/24/15 11/28/15 12/03/15 12/09/15 12/11/15 12/19/15 12/19/15 01/02/16 01/08/16 01/10/16 01/16/16	78-64 83-58 58-55 78-40 89-42 67-73 63-57 66-69 61-57 69-63 71-53 74-45 81-85 75-47 84-67 92-74 68-56 85-70	W W W W W L W W W W W W W	4-3-1 5-7-0 12-4-0 DNP 11-10-2 2-7-0 4-4-1 7-3-0 2-8-1 2-6-0 5-7-0 4-7-0 2-8-1 6-13-0 9-12-1 0-7-0 14-9-0 13-11-1	0-0-0 0-1-0 DNP 8-2-4 9-2-2 DNP	DAVIDSON,N 0-0-0 0-0-0 DNP 13-2-4 2-1-1 DNP DNP DNP DNP DNP DNP DNP O-0-0 2-1-1 DNP DNP DNP DNP DNP O-D-0 DNP DNP DNP DNP	8-7-1 4-4-0 4-0-0 20-8-1 6-3-1 9-2-0 6-4-0 2-3-2 3-3-0 2-3-2 6-6-0 4-6-0 3-4-0 3-5-1 4-8-0 8-6-1 6-5-2	24-7-0 12-7-1 14-5-1 18-4-2 10-6-3 13-3-2 11-12-1 28-5-1 17-5-3 15-11-0 26-7-0 19-10-0 13-10-0 12-9-0 15-11-1 39-14-2 7-9-2 21-13-2	DNP DNP DNP 4-4-0 2-4-1 DNP	
IPFW IONA at Rhode Island IU KOKOMO TRINITY CHRISTIAN at Oregon at Oregon State at Ball State BELMONT at Indiana State at Chicago State MISSOURI STATE at Belmont UIC at Oakland at Detroit MILWAUKEE GREEN BAY at Youngstown State at Wright State	11/13/15 11/15/15 11/15/15 11/17/15 11/18/15 11/19/15 11-22-15 11/24/15 11/28/15 12/03/15 12/03/15 12/03/15 12/11/15 12/19/15 12/19/15 01/02/16 01/08/16 01/10/16 01/10/16 01/16/16 01/18/16	78-64 83-58 58-55 78-40 89-42 67-73 63-57 66-69 61-57 69-63 71-53 74-45 81-85 75-47 84-67 92-74 68-56 85-70 96-65 62-73	W W W W U L W W W W W W W W W W W W W W	## FERNANDEZ, 4-3-1 5-7-0 12-4-0 DNP 11-10-2 2-7-0 4-4-1 7-3-0 2-8-1 2-6-0 5-7-0 4-7-0 2-8-1 6-13-0 9-12-1 0-7-0 14-9-0 13-11-1 10-12-1 2-8-2	WILLIAMS,L 0-0-0 0-1-0 DNP 8-2-4 9-2-2 DNP DNP DNP DNP DNP DNP DNP DN	DAVIDSON,N 0-0-0 0-0-0 DNP 13-2-4 2-1-1 DNP	8-7-1 4-4-0 4-0-0 20-8-1 6-3-1 9-2-0 6-4-0 2-3-2 3-3-0 2-3-2 4-6-0 3-4-0 3-5-1 4-4-0 4-8-0 8-6-1 6-5-2 12-1-0 2-3-0	PETERS,ALE 24-7-0 12-7-1 14-5-1 18-4-2 10-6-3 13-3-2 11-12-1 28-5-1 17-5-3 15-11-0 26-7-0 19-10-0 13-10-0 12-9-0 15-11-1 39-14-2 7-9-2 21-13-2 18-3-2 14-11-0	DNP DNP DNP 4-4-0 2-4-1 DNP	
IPFW IONA at Rhode Island IU KOKOMO TRINITY CHRISTIAN at Oregon at Oregon State at Ball State BELMONT at Indiana State at Chicago State MISSOURI STATE at Belmont UIC at Oakland at Detroit MILWAUKEE GREEN BAY at Youngstown State at Wright State at Northern Kentucky	11/13/15 11/15/15 11/15/15 11/17/15 11/18/15 11/19/15 11-22-15 11/24/15 11/28/15 12/03/15 12/03/15 12/11/15 12/19/15 12/19/15 01/02/16 01/08/16 01/10/16 01/14/16 01/16/16 01/16/16 01/18/16	78-64 83-58 58-55 78-40 89-42 67-73 63-57 66-69 61-57 69-63 71-53 74-45 81-85 75-47 84-67 92-74 68-56 85-70 96-65 62-73 71-46	W W W W U L W W W W W W U L W W W W W W	4-3-1 5-7-0 12-4-0 DNP 11-10-2 2-7-0 4-4-1 7-3-0 2-8-1 2-6-0 5-7-0 4-7-0 2-8-1 6-13-0 9-12-1 0-7-0 14-9-0 13-11-1 10-12-1 2-8-2 4-11-0	WILLIAMS,L 0-0-0 0-1-0 DNP 8-2-4 9-2-2 DNP DNP DNP DNP DNP DNP DNP DN	DAVIDSON,N 0-0-0 0-0-0 DNP 13-2-4 2-1-1 DNP DNP DNP DNP DNP DNP DNP DNP 0-0-0 2-1-1 DNP	8-7-1 4-4-0 4-0-0 20-8-1 6-3-1 9-2-0 6-4-0 2-3-2 3-3-0 2-3-2 6-6-0 4-6-0 3-4-0 3-5-1 4-4-0 4-8-0 8-6-1 6-5-2 12-1-0 2-3-0 4-1-1	24-7-0 12-7-1 14-5-1 18-4-2 10-6-3 13-3-2 11-12-1 28-5-1 17-5-3 15-11-0 26-7-0 19-10-0 13-10-0 12-9-0 15-11-1 39-14-2 7-9-2 21-13-2 18-3-2 14-11-0 12-5-1	DNP DNP DNP L-4-4-0 2-4-1 DNP	
IPFW IONA at Rhode Island IU KOKOMO TRINITY CHRISTIAN at Oregon at Oregon State at Ball State BELMONT at Indiana State at Chicago State MISSOURI STATE at Belmont UIC at Oakland at Detroit MILWAUKEE GREEN BAY at Youngstown State at Wright State at Northern Kentucky CLEVELAND STATE	11/13/15 11/15/15 11/15/15 11/17/15 11/18/15 11/19/15 11-22-15 11/24/15 11/28/15 12/03/15 12/03/15 12/09/15 12/11/15 12/19/15 12/19/15 01/02/16 01/02/16 01/10/16 01/14/16 01/16/16 01/18/16 01/22/16 01/24/16 01/28/16	78-64 83-58 58-55 78-40 89-42 67-73 63-57 66-69 61-57 69-63 71-53 74-45 81-85 75-47 84-67 92-74 68-56 85-70 96-65 62-73 71-46 77-52	W W W W W L W W W W W W W W W W W W W W	4-3-1 5-7-0 12-4-0 DNP 11-10-2 2-7-0 4-4-1 7-3-0 2-8-1 2-6-0 5-7-0 4-7-0 2-8-1 6-13-0 9-12-1 0-7-0 14-9-0 13-11-1 10-12-1 2-8-2 4-11-0 8-8-0	0-0-0 0-1-0 0-1-0 DNP 8-2-4 9-2-2 DNP DNP DNP DNP DNP DNP DNP DNP 0-0-0 2-0-0 DNP 1-0-0 DNP	DAVIDSON,N 0-0-0 0-0-0 DNP 13-2-4 2-1-1 DNP DNP DNP DNP DNP DNP DNP 0-0-0 2-1-1 DNP	8-7-1 4-4-0 4-0-0 20-8-1 6-3-1 9-2-0 6-4-0 2-3-2 3-3-0 2-3-2 6-6-0 4-6-0 3-4-0 3-5-1 4-4-0 4-8-0 8-6-1 6-5-2 12-1-0 2-3-0 4-1-1 7-5-1	24-7-0 12-7-1 14-5-1 18-4-2 10-6-3 13-3-2 11-12-1 28-5-1 17-5-3 15-11-0 26-7-0 19-10-0 13-10-0 12-9-0 15-11-1 39-14-2 7-9-2 21-13-2 18-3-2 14-11-0 12-5-1 18-6-1	DNP	
IPFW IONA at Rhode Island IU KOKOMO TRINITY CHRISTIAN at Oregon at Oregon State at Ball State BELMONT at Indiana State at Chicago State MISSOURI STATE at Belmont UIC at Oakland at Detroit MILWAUKEE GREEN BAY at Youngstown State at Wright State at Northern Kentucky CLEVELAND STATE YOUNGSTOWN STATE	11/13/15 11/15/15 11/15/15 11/17/15 11/18/15 11/19/15 11-22-15 11/24/15 11/28/15 12/03/15 12/03/15 12/11/15 12/19/15 12/19/15 12/19/15 01/02/16 01/02/16 01/10/16 01/14/16 01/16/16 01/18/16 01/22/16 01/28/16 01/28/16 01/30/16	78-64 83-58 58-55 78-40 89-42 67-73 63-57 66-69 61-57 71-53 71-45 81-85 75-47 84-67 92-74 68-56 85-70 96-65 62-73 71-46 77-52 97-68	W W W W W W W W W W W W W W W W W W W	4-3-1 5-7-0 12-4-0 DNP 11-10-2 2-7-0 4-4-1 7-3-0 2-8-1 2-6-0 5-7-0 4-7-0 2-8-1 6-13-0 9-12-1 0-7-0 14-9-0 13-11-1 10-12-1 2-8-2 4-11-0 8-8-0 11-13-0	0-0-0 0-1-0 0-1-0 DNP 8-2-4 9-2-2 DNP DNP DNP DNP DNP DNP DNP DNP 0-0-0 2-0-0 DNP 1-0-0 DNP	DAVIDSON,N 0-0-0 0-0-0 DNP 13-2-4 2-1-1 DNP DNP DNP DNP DNP DNP DNP DNP 0-0-0 2-1-1 DNP	8-7-1 4-4-0 4-0-0 20-8-1 6-3-1 9-2-0 6-4-0 2-3-2 3-3-0 2-3-2 6-6-0 4-6-0 3-4-0 3-5-1 4-4-0 4-8-0 8-6-1 6-5-2 12-1-0 2-3-0 4-1-1 7-5-1 16-4-2	24-7-0 12-7-1 14-5-1 18-4-2 10-6-3 13-3-2 11-12-1 28-5-1 17-5-3 15-11-0 26-7-0 19-10-0 13-10-0 12-9-0 15-11-1 39-14-2 7-9-2 21-13-2 18-3-2 14-11-0 12-5-1 18-6-1 18-7-0	DNP	
IPFW IONA at Rhode Island IU KOKOMO TRINITY CHRISTIAN at Oregon at Oregon State at Ball State BELMONT at Indiana State at Chicago State MISSOURI STATE at Belmont UIC at Oakland at Detroit MILWAUKEE GREEN BAY at Youngstown State at Wright State at Wright State at Northern Kentucky CLEVELAND STATE at UIC	11/13/15 11/15/15 11/17/15 11/18/15 11/19/15 11/24/15 11/24/15 11/28/15 12/03/15 12/09/15 12/11/15 12/19/15 01/02/16 01/02/16 01/10/16 01/16/16 01/16/16 01/18/16 01/24/16 01/24/16 01/28/16 01/30/16 02/06/16	78-64 83-58 58-55 78-40 89-42 67-73 63-57 66-69 61-57 69-63 71-53 74-45 81-85 75-47 84-67 96-65 62-73 71-46 77-52 97-68 73-55	W W W W W W W W W W W W W W W W W W W	4-3-1 5-7-0 12-4-0 DNP 11-10-2 2-7-0 4-4-1 7-3-0 2-8-1 2-6-0 5-7-0 4-7-0 2-8-1 6-13-0 9-12-1 0-7-0 14-9-0 13-11-1 10-12-1 2-8-2 4-11-0 8-8-0 11-13-0 8-9-0	WILLIAMS,L 0-0-0 0-1-0 DNP 8-2-4 9-2-2 DNP DNP DNP DNP DNP DNP DNP DN	DAVIDSON,N 0-0-0 0-0-0 DNP 13-2-4 2-1-1 DNP	8-7-1 4-4-0 4-0-0 20-8-1 6-3-1 9-2-0 6-4-0 2-3-2 3-3-0 2-3-2 6-6-0 4-6-0 3-4-0 3-5-1 4-4-0 4-8-0 8-6-1 6-5-2 12-1-0 2-3-0 4-1-1 7-5-1 16-4-2 11-6-2	24-7-0 12-7-1 14-5-1 18-4-2 10-6-3 13-3-2 11-12-1 28-5-1 17-5-3 15-11-0 26-7-0 19-10-0 13-10-0 12-9-0 15-11-1 39-14-2 7-9-2 21-13-2 18-3-2 14-11-0 12-5-1 18-6-1 18-7-0 15-7-0	DNP	
IPFW IONA at Rhode Island IU KOKOMO TRINITY CHRISTIAN at Oregon at Oregon State at Ball State BELMONT at Indiana State at Chicago State MISSOURI STATE at Belmont UIC at Oakland at Detroit MILWAUKEE GREEN BAY at Youngstown State at Wright State at Northern Kentucky CLEVELAND STATE YOUNGSTOWN STATE at UIC NORTHERN KENTUCKY WRIGHT STATE	11/13/15 11/15/15 11/17/15 11/18/15 11/19/15 11/28/15 11/28/15 11/28/15 12/09/15 12/11/15 12/19/15 12/19/15 12/19/15 01/02/16 01/08/16 01/10/16 01/16/16 01/18/16 01/18/16 01/28/16 01/28/16 01/28/16 01/28/16 01/28/16 01/28/16 01/28/16 01/28/16 02/06/16 02/11/16	78-64 83-58 58-55 78-40 89-42 67-73 63-57 66-69 61-57 69-63 71-53 74-45 81-85 75-47 84-67 92-74 68-56 85-70 96-65 62-73 71-46 77-52 97-68 73-55 64-52 59-61	W W W W W W W W W W W W W W W W W W W	## FERNANDEZ, 4-3-1 5-7-0 12-4-0 DNP 11-10-2 2-7-0 4-4-1 7-3-0 2-8-1 2-6-0 5-7-0 4-7-0 2-8-1 6-13-0 9-12-1 0-7-0 14-9-0 13-11-1 10-12-1 2-8-2 4-11-0 8-8-0 11-13-0 8-9-0 0-6-0 0-5-0	0-0-0 0-1-0 DNP 8-2-4 9-2-2 DNP DNP DNP DNP DNP DNP 0-0-0 2-0-0 DNP DNP DNP DNP DNP 0-0-0 DNP 1-0-0 DNP	DAVIDSON,N 0-0-0 0-0-0 DNP 13-2-4 2-1-1 DNP DNP DNP DNP DNP 0-0-0 2-1-1 DNP DNP DNP DNP DNP DNP 0-0-0 DNP	8-7-1 4-4-0 4-0-0 20-8-1 6-3-1 9-2-0 6-4-0 2-3-2 3-3-0 2-3-2 6-6-0 4-6-0 3-4-0 3-5-1 4-4-0 4-8-0 8-6-1 6-5-2 12-1-0 2-3-0 4-1-1 7-5-1 16-4-2 11-6-2 4-8-5 5-1-0	24-7-0 12-7-1 14-5-1 18-4-2 10-6-3 13-3-2 11-12-1 28-5-1 17-5-3 15-11-0 26-7-0 19-10-0 13-10-0 12-9-0 15-11-1 39-14-2 7-9-2 21-13-2 18-3-2 14-11-0 12-5-1 18-6-1 18-7-0 15-7-0 9-9-0 14-6-3	DNP	
IPFW IONA at Rhode Island IU KOKOMO TRINITY CHRISTIAN at Oregon at Oregon State at Ball State BELMONT at Indiana State at Chicago State MISSOURI STATE at Belmont UIC at Oakland at Detroit MILWAUKEE GREEN BAY at Youngstown State at Wright State at Northern Kentucky CLEVELAND STATE at UIC NORTHERN KENTUCKY WRIGHT STATE at Cleveland State	11/13/15 11/15/15 11/15/15 11/17/15 11/18/15 11/19/15 11-22-15 11/24/15 11/28/15 12/09/15 12/11/15 12/19/15 12/19/15 12/19/15 12/19/15 01/02/16 01/08/16 01/10/16 01/16/16 01/16/16 01/18/16 01/24/16 01/28/16 01/28/16 01/30/16 02/06/16 02/13/16 2/16/16	78-64 83-58 58-55 78-40 89-42 67-73 63-57 66-69 61-57 69-63 71-53 74-45 81-85 75-47 84-67 92-74 68-70 96-65 62-73 71-46 77-52 97-68 73-55 64-52 59-61 66-43	W W W W W W W W W W W W W W W W W W W	## FERNANDEZ, 4-3-1 5-7-0 12-4-0 DNP 11-10-2 2-7-0 4-4-1 7-3-0 2-8-1 2-6-0 5-7-0 4-7-0 2-8-1 6-13-0 9-12-1 0-7-0 14-9-0 13-11-1 10-12-1 2-8-2 4-11-0 8-8-0 11-13-0 8-9-0 0-6-0 0-5-0 4-2-1	WILLIAMS,L 0-0-0 0-1-0 DNP 8-2-4 9-2-2 DNP DNP DNP DNP DNP DNP 1-0-0 DNP DNP DNP DNP DNP DNP DNP DN	DAVIDSON,N 0-0-0 0-0-0 DNP 13-2-4 2-1-1 DNP DNP DNP DNP DNP DNP DNP 0-0-0 2-1-1 DNP	8-7-1 4-4-0 4-0-0 20-8-1 6-3-1 9-2-0 6-4-0 2-3-2 3-3-0 2-3-2 6-6-0 4-6-0 3-4-0 3-5-1 4-4-0 4-8-0 8-6-1 6-5-2 12-1-0 2-3-0 4-1-1 7-5-1 16-4-2 11-6-2 4-8-5 5-1-0 9-4-2	24-7-0 12-7-1 14-5-1 18-4-2 10-6-3 13-3-2 11-12-1 28-5-1 17-5-3 15-11-0 26-7-0 19-10-0 13-10-0 12-9-0 15-11-1 39-14-2 7-9-2 21-13-2 18-3-2 14-11-0 12-5-1 18-6-1 18-7-0 15-7-0 9-9-0 14-6-3 15-10-0	DNP	
IPFW IONA at Rhode Island IU KOKOMO TRINITY CHRISTIAN at Oregon at Oregon State at Ball State BELMONT at Indiana State at Chicago State MISSOURI STATE at Belmont UIC at Oakland at Detroit MILWAUKEE GREEN BAY at Youngstown State at Wright State at Northern Kentucky CLEVELAND STATE at UIC NORTHERN KENTUCKY WRIGHT STATE at Cleveland State OAKLAND	11/13/15 11/15/15 11/15/15 11/17/15 11/18/15 11/19/15 11-22-15 11/24/15 11/28/15 12/03/15 12/09/15 12/11/15 12/19/15 12/19/15 12/28/15 01/02/16 01/10/16 01/10/16 01/16/16 01/16/16 01/18/16 01/24/16 01/28/16 01/30/16 02/06/16 02/11/16 02/11/16 02/16/16	78-64 83-58 58-55 78-40 89-42 67-73 63-57 66-69 61-57 69-63 71-53 74-45 81-85 75-47 84-67 92-74 68-50 85-70 96-65 62-73 71-46 77-52 97-68 73-55 64-52 59-61 66-43 86-84	W W W W W W W W W W W W W W W W W W W	4-3-1 5-7-0 12-4-0 DNP 11-10-2 2-7-0 4-4-1 7-3-0 2-8-1 2-6-0 5-7-0 4-7-0 2-8-1 6-13-0 9-12-1 0-7-0 14-9-0 13-11-1 10-12-1 2-8-2 4-11-0 8-8-0 11-13-0 8-9-0 0-6-0 0-5-0 4-2-1 13-6-1	WILLIAMS,L 0-0-0 0-1-0 DNP 8-2-4 9-2-2 DNP DNP DNP DNP DNP DNP 1-0-0 DNP DNP DNP DNP DNP DNP DNP DN	DAVIDSON,N 0-0-0 0-0-0 DNP 13-2-4 2-1-1 DNP DNP DNP DNP DNP DNP DNP 0-0-0 2-1-1 DNP	8-7-1 4-4-0 4-0-0 20-8-1 6-3-1 9-2-0 6-4-0 2-3-2 3-3-0 2-3-2 6-6-0 4-6-0 3-4-0 3-5-1 4-4-0 4-8-0 8-6-1 6-5-2 12-1-0 2-3-0 4-1-1 7-5-1 16-4-2 11-6-2 4-8-5 5-1-0 9-4-2 12-6-0	24-7-0 12-7-1 14-5-1 18-4-2 10-6-3 13-3-2 11-12-1 28-5-1 17-5-3 15-11-0 26-7-0 19-10-0 13-10-0 12-9-0 15-11-1 39-14-2 7-9-2 21-13-2 18-3-2 14-11-0 12-5-1 18-6-1 18-7-0 9-9-0 14-6-3 15-10-0 16-14-0	DNP	
IPFW IONA at Rhode Island IU KOKOMO TRINITY CHRISTIAN at Oregon at Oregon State at Ball State BELMONT at Indiana State at Chicago State MISSOURI STATE at Belmont UIC at Oakland at Detroit MILWAUKEE GREEN BAY at Youngstown State at Wright State at Northern Kentucky CLEVELAND STATE YOUNGSTOWN STATE at UIC NORTHERN KENTUCKY WRIGHT STATE at Cleveland State OAKLAND DETROIT	11/13/15 11/15/15 11/15/15 11/17/15 11/18/15 11/19/15 11-22-15 11/24/15 12/03/15 12/03/15 12/03/15 12/11/15 12/19/15 12/19/16 01/08/16 01/10/16 01/10/16 01/14/16 01/16/16 01/18/16 01/24/16 01/28/16 01/28/16 01/28/16 01/28/16 01/28/16 01/28/16 01/30/16 02/06/16 02/11/16 02/13/16 02/13/16 02/13/16	78-64 83-58 58-55 78-40 89-42 67-73 63-57 66-69 61-57 69-63 71-53 74-45 81-85 75-47 84-67 92-74 68-56 85-70 97-68 77-52 97-68 73-55 64-52 56-61 66-43 86-84 90-74	W W W W W W W W W W W W W W W W W W W	4-3-1 5-7-0 12-4-0 DNP 11-10-2 2-7-0 4-4-1 7-3-0 2-8-1 2-6-0 5-7-0 4-7-0 2-8-1 6-13-0 9-12-1 0-7-0 14-9-0 13-11-1 10-12-1 2-8-2 4-11-0 8-8-0 11-13-0 8-9-0 0-6-0 0-5-0 4-2-1 13-6-1 8-9-0	0-0-0 0-1-0 0-1-0 DNP 8-2-4 9-2-2 DNP DNP DNP DNP DNP DNP 0-0-0 2-0-0 DNP 1-0-0 DNP	DAVIDSON,N 0-0-0 0-0-0 DNP 13-2-4 2-1-1 DNP DNP DNP DNP DNP O-0-0 2-1-1 DNP	8-7-1 4-4-0 4-0-0 20-8-1 6-3-1 9-2-0 6-4-0 2-3-2 3-3-0 2-3-2 6-6-0 4-6-0 3-4-0 3-5-1 4-4-0 4-8-0 8-6-1 6-5-2 12-1-0 2-3-0 4-1-1 7-5-1 16-4-2 11-6-2 4-8-5 5-1-0 9-4-2 12-6-0 9-2-2	24-7-0 12-7-1 14-5-1 18-4-2 10-6-3 13-3-2 11-12-1 28-5-1 17-5-3 15-11-0 26-7-0 19-10-0 13-10-0 12-9-0 15-11-1 39-14-2 7-9-2 21-13-2 18-3-2 14-11-0 12-5-1 18-6-1 18-7-0 9-9-0 14-6-3 15-10-0 16-14-0 32-11-2	DNP	
IPFW IONA at Rhode Island IU KOKOMO TRINITY CHRISTIAN at Oregon at Oregon State at Ball State BELMONT at Indiana State at Chicago State MISSOURI STATE at Belmont UIC at Oakland at Detroit MILWAUKEE GREEN BAY at Youngstown State at Wright State at Northern Kentucky CLEVELAND STATE YOUNGSTOWN STATE at UIC NORTHERN KENTUCKY WRIGHT STATE at Cleveland State OAKLAND DETROIT at Milwaukee	11/13/15 11/15/15 11/15/15 11/17/15 11/18/15 11/19/15 11-22-15 11/24/15 12/03/15 12/03/15 12/03/15 12/01/15 12/19/15 12/19/15 12/28/15 01/02/16 01/08/16 01/14/16	78-64 83-58 58-55 78-40 89-42 67-73 63-57 66-69 61-57 69-63 71-53 74-45 81-85 75-47 84-67 92-74 68-56 85-70 96-65 62-73 71-46 77-52 97-68 73-55 64-52 59-61 66-43 86-84 90-74 80-76	W W W W W W W W W W W W W W W W W W W	4-3-1 5-7-0 12-4-0 DNP 11-10-2 2-7-0 4-4-1 7-3-0 2-8-1 2-6-0 5-7-0 4-7-0 2-8-1 6-13-0 9-12-1 0-7-0 14-9-0 13-11-1 10-12-1 2-8-2 4-11-0 8-8-0 11-13-0 8-9-0 0-6-0 0-5-0 4-2-1 13-6-1 8-9-0 2-7-1	0-0-0 0-1-0 0-1-0 DNP 8-2-4 9-2-2 DNP DNP DNP DNP DNP 0-0-0 2-0-0 DNP 1-0-0 DNP	DAVIDSON,N 0-0-0 0-0-0 DNP 13-2-4 2-1-1 DNP DNP DNP DNP DNP 0-0-0 2-1-1 DNP	8-7-1 4-4-0 4-0-0 20-8-1 6-3-1 9-2-0 6-4-0 2-3-2 3-3-0 2-3-2 6-6-0 4-6-0 3-4-0 3-5-1 4-4-0 4-8-0 8-6-1 6-5-2 12-1-0 2-3-0 4-1-1 7-5-1 16-4-2 11-6-2 4-8-5 5-1-0 9-4-2 12-6-0 9-2-2 6-5-0	24-7-0 12-7-1 14-5-1 18-4-2 10-6-3 13-3-2 11-12-1 28-5-1 17-5-3 15-11-0 26-7-0 19-10-0 13-10-0 12-9-0 15-11-1 39-14-2 7-9-2 21-13-2 18-3-2 14-11-0 12-5-1 18-6-1 18-7-0 15-7-0 9-9-0 14-6-3 15-10-0 16-14-0 32-11-2 23-6-2	DNP	
IPFW IONA at Rhode Island IU KOKOMO TRINITY CHRISTIAN at Oregon at Oregon State at Ball State BELMONT at Indiana State at Chicago State MISSOURI STATE at Belmont UIC at Oakland at Detroit MILWAUKEE GREEN BAY at Youngstown State at Wright State at Northern Kentucky CLEVELAND STATE YOUNGSTOWN STATE at UIC NORTHERN KENTUCKY WRIGHT STATE at Cleveland State OAKLAND DETROIT	11/13/15 11/15/15 11/15/15 11/17/15 11/18/15 11/19/15 11-22-15 11/24/15 11/28/15 12/03/15 12/03/15 12/11/15 12/19/15 12/19/15 01/02/16 01/10/16 01/10/16 01/10/16 01/14/16 01/16/16 01/18/16 01/24/16 01/28/16 01/28/16 01/28/16 01/28/16 01/28/16 01/30/16 02/06/16 02/11/16 02/13/16 02/13/16 02/13/16	78-64 83-58 58-55 78-40 89-42 67-73 63-57 66-69 61-57 69-63 71-53 74-45 81-85 75-47 84-67 92-74 68-56 85-70 97-68 77-52 97-68 73-55 64-52 56-61 66-43 86-84 90-74	W W W W W W W W W W W W W W W W W W W	4-3-1 5-7-0 12-4-0 DNP 11-10-2 2-7-0 4-4-1 7-3-0 2-8-1 2-6-0 5-7-0 4-7-0 2-8-1 6-13-0 9-12-1 0-7-0 14-9-0 13-11-1 10-12-1 2-8-2 4-11-0 8-8-0 11-13-0 8-9-0 0-6-0 0-5-0 4-2-1 13-6-1 8-9-0	0-0-0 0-1-0 0-1-0 DNP 8-2-4 9-2-2 DNP DNP DNP DNP DNP DNP 0-0-0 2-0-0 DNP 1-0-0 DNP	DAVIDSON,N 0-0-0 0-0-0 DNP 13-2-4 2-1-1 DNP DNP DNP DNP DNP O-0-0 2-1-1 DNP	8-7-1 4-4-0 4-0-0 20-8-1 6-3-1 9-2-0 6-4-0 2-3-2 3-3-0 2-3-2 6-6-0 4-6-0 3-4-0 3-5-1 4-4-0 4-8-0 8-6-1 6-5-2 12-1-0 2-3-0 4-1-1 7-5-1 16-4-2 11-6-2 4-8-5 5-1-0 9-4-2 12-6-0 9-2-2	24-7-0 12-7-1 14-5-1 18-4-2 10-6-3 13-3-2 11-12-1 28-5-1 17-5-3 15-11-0 26-7-0 19-10-0 13-10-0 12-9-0 15-11-1 39-14-2 7-9-2 21-13-2 18-3-2 14-11-0 12-5-1 18-6-1 18-7-0 9-9-0 14-6-3 15-10-0 16-14-0 32-11-2	DNP	

2015-2016 Valparaiso Men's Basketball Valparaiso Game-by-Game Highs (as of Mar 14, 2016) All games

Opponent	Date	Score	Points	Rebounds	Assists	Steals	Blocked shots			
IPFW	11/13/15	78-64	24-PETERS, Alec	7-ADEKOYA, Jubril PETERS, Alec SKARA, David	4-CARTER, Keith	3-CARTER, Keith	2-SKARA, David			
IONA	11/15/15	83-58	17-WALKER, Tevonn	7-PETERS, Alec FERNANDEZ, Vashi HAMMINK, Shane	5-CARTER, Keith JOSEPH, Max	3-JOSEPH, Max PETERS, Alec	7-FERNANDEZ, Vas			
at Rhode Island	11/17/15	58-55	14-PETERS, Alec	9-WALKER, Darien	2-WALKER, Tevonn CARTER, Keith	3-CARTER, Keith	2-FERNANDEZ, Vas			
IU KOKOMO	11/18/15	78-40	20-ADEKOYA, Jubril	9-NICKERSON, E. Vi	5-JOSEPH, Max	4-WILLIAMS, Lexus	1-WALKER, Tevonn			
TRINITY CHRISTIAN	11/19/15	89-42	20-WALKER, Darien	10-WALKER, Darien FERNANDEZ, Vashi	3-CARTER, Keith PETERS, Alec	2-FERNANDEZ, Vas DAVIDSON, Nick	1-CARTER, Keith FERNANDEZ, Vashi			
at Oregon	11-22-15	67-73	14-WALKER, Tevonn	7-FERNANDEZ, Vas CARTER, Keith	4-HAMMINK, Shane	3-WALKER, Darien	4-FERNANDEZ, Vas			
at Oregon State	11/24/15	63-57	15-HAMMINK, Shane WALKER, Tevonn	12-PETERS, Alec	4-CARTER, Keith	3-HAMMINK, Shane	2-FERNANDEZ, Vas			
at Ball State	11/28/15	66-69	28-PETERS, Alec	8-WALKER, Darien	4-CARTER, Keith NICKERSON, E. Vic		1-FERNANDEZ, Vas			
BELMONT	12/03/15	61-57	17-PETERS, Alec	8-FERNANDEZ, Vas	3-PETERS, Alec	2-NICKERSON, E. Vi	2-FERNANDEZ, Vas			
at Indiana State	12/09/15	69-63	15-NICKERSON, E. Vi PETERS, Alec	11-PETERS, Alec	2-HAMMINK, Shane CARTER, Keith ADEKOYA, Jubril	2-CARTER, Keith NICKERSON, E. Vic PETERS, Alec	2-FERNANDEZ, Vas			
at Chicago State	12/11/15	71-53	26-PETERS, Alec	7-FERNANDEZ, Vas PETERS, Alec	9-CARTER, Keith	4-CARTER, Keith	2-FERNANDEZ, Vas			
MISSOURI STATE	12/19/15	74-45	19-PETERS, Alec	10-PETERS, Alec	7-CARTER, Keith	2-CARTER, Keith FERNANDEZ, Vashi WALKER, Tevonn	1-SKARA, David FERNANDEZ, Vashi WALKER, Darien			
at Belmont	12/28/15	81-85	19-HAMMINK, Shane	10-PETERS, Alec	5-CARTER, Keith	3-CARTER, Keith	1-FERNANDEZ, Vas SKARA, David ADEKOYA, Jubril PETERS, Alec			
UIC	01/02/16	75-47	15-CARTER, Keith	13-FERNANDEZ, Vas	5-WALKER, Tevonn	3-CARTER, Keith ADEKOYA, Jubril	6-FERNANDEZ, Vas			
at Oakland	01/08/16	84-67	24-WALKER, Tevonn	12-FERNANDEZ, Vas	6-CARTER, Keith SKARA, David	1-CARTER, Keith PETERS, Alec ADEKOYA, Jubril	3-FERNANDEZ, Vas			
at Detroit MILWAUKEE	01/10/16 01/14/16		39-PETERS, Alec 14-FERNANDEZ, Vas	14-PETERS, Alec 9-FFRNANDEZ, Vas	7-CARTER, Keith 3-WALKER, Tevonn	2-CARTER, Keith 2-WALKER, Darien	3-FERNANDEZ, Vas 2-FERNANDEZ, Vas			
	0.7.1.7.0	00 00	2	PETERS, Alec	o	WALKER, Tevonn	2 1 2 1 1 1 1 1 2 2 2 7 1 3 6			
GREEN BAY	01/16/16	85-70	21-PETERS, Alec	13-PETERS, Alec	4-CARTER, Keith	1-WALKER, Tevonn CARTER, Keith PETERS, Alec WALKER, Darien SKARA, David HAMMINK, Shane	5-FERNANDEZ, Vas			
at Youngstown State	01/18/16	96-65	18-WALKER, Darien PETERS, Alec	12-FERNANDEZ, Vas	3-SKARA, David WALKER, Tevonn	3-WALKER, Tevonn	3-FERNANDEZ, Vas			
at Wright State	1/22/16	62-73	17-WALKER, Darien	11-PETERS, Alec	2-WALKER, Tevonn FERNANDEZ, Vashi HAMMINK, Shane CARTER, Keith	3-FERNANDEZ, Vas	1-FERNANDEZ, Vas			
at Northern Kentucky	01/24/16	71-46	16-CARTER, Keith	11-FERNANDEZ, Vas	3-SKARA, David WALKER, Tevonn	2-WALKER, Tevonn	2-ADEKOYA, Jubril			
CLEVELAND STATE	01/28/16	77-52	18-PETERS, Alec	8-FERNANDEZ, Vas	7-CARTER, Keith	1-NICKERSON, E. Vi	5-FERNANDEZ, Vas			

2015-2016 Valparaiso Men's Basketball Valparaiso Game-by-Game Highs (as of Mar 14, 2016) All games

Opponent	Date	Score	Points	Rebounds	Assists	Steals	Blocked shots
						CARTER, Keith ADEKOYA, Jubril PETERS, Alec JOSEPH, Max HAMMINK, Shane	
YOUNGSTOWN STATE	01/30/16	97-68	18-PETERS, Alec	13-FERNANDEZ, Vas	5-NICKERSON, E. Vi	1-WALKER, Tevonn NICKERSON, E. Vic SKARA, David PETERS, Alec JOSEPH, Max	2-FERNANDEZ, Vas
at UIC	02/06/16	73-55	15-PETERS, Alec	9-FERNANDEZ, Vas	8-CARTER, Keith	5-CARTER, Keith	6-FERNANDEZ, Vas
NORTHERN KENTUCKY	02/11/16	64-52	16-CARTER, Keith	9-PETERS, Alec	5-ADEKOYA, Jubril HAMMINK, Shane	4-ADEKOYA, Jubril	6-FERNANDEZ, Vas
WRIGHT STATE	02/13/16	59-61	14-PETERS, Alec	6-PETERS, Alec	6-CARTER, Keith	3-ADEKOYA, Jubril CARTER, Keith	3-FERNANDEZ, Vas
at Cleveland State	2/16/16	66-43	15-PETERS, Alec	10-PETERS, Alec	4-CARTER, Keith	1-HAMMINK, Shane SKARA, David JOSEPH, Max FERNANDEZ, Vashi WALKER, Darien WALKER, Tevonn PETERS, Alec	6-FERNANDEZ, Vas
OAKLAND	02/19/16	86-84	16-PETERS, Alec	14-PETERS, Alec	7-CARTER, Keith	1-CARTER, Keith NICKERSON, E. Vic HAMMINK, Shane	3-FERNANDEZ, Vas
DETROIT	02/21/16	90-74	32-PETERS, Alec	11-PETERS, Alec	8-CARTER, Keith	5-CARTER, Keith	5-FERNANDEZ, Vas
at Milwaukee	2/26/16	80-76	23-PETERS, Alec	7-FERNANDEZ, Vas WALKER, Darien	5-CARTER, Keith	3-CARTER, Keith	3-FERNANDEZ, Vas
at Green Bay	2/28/16	70-68	25-PETERS, Alec	15-PETERS, Alec	7-CARTER, Keith	2-CARTER, Keith	5-FERNANDEZ, Vas
vs Green Bay	03/07/16	92-99	32-PETERS, Alec	12-PETERS, Alec	5-CARTER, Keith	2-ADEKOYA, Jubril	2-PETERS, Alec FERNANDEZ, Vashi

Individual Career History

Total General Residence Total General Residence General										
Season gp-gs min/avg fg-fga pct fg-fga										
2013-14 34-24 650/19.1 73-136 .537 5-29 .172 45-73 .616 24 93 117 3.4 73 2 43 43 2 15 196 5.8 2014-15 32-4 633/19.8 56-117 .479 1-3 .333 38-68 .559 50 84 134 4.2 73 0 21 29 8 17 151 4.7 2015-16 32-1 606/18.9 73-144 .507 15-27 .556 45-58 .776 39 96 135 4.2 74 2 28 43 11 24 206 6.4 TOTAL 98-29 1889/19.3 202-397 .509 21-59 .356 128-199 .643 113 273 386 3.9 220 4 92 115 21 56 553 5.6 CARTER, Keith										
2015-16 32-1 606/18.9 73-144 .507 15-27 .556 45-58 .776 39 96 135 4.2 74 2 28 43 11 24 206 6.4 TOTAL 98-29 1889/19.3 202-397 .509 21-59 .356 128-199 .643 113 273 386 3.9 220 4 92 115 21 56 553 5.6 CARTER, Keith										
TOTAL 98-29 1889/19.3 202-397 .509 21-59 .356 128-199 .643 113 273 386 3.9 220 4 92 115 21 56 553 5.60 CARTER, Keith Season gp-gs min/avg fg-fga pct fg-fga pct fg-fga pct ft-fta pct off def tot avg pf fo ast to blk stl pts avg 2012-13* 3-0 39/13.0 3-4 .750 2-2 1.000 1-3 .333 0 3 3 1.0 3 0 3 1 0 1 9 3.0 2013-14 22-4 407/18.5 43-101 .426 18-45 .400 22-33 .667 3 36 39 1.8 47 1 51 37 3 23 126 5.7 2014-15 24-17 662/27.6 74-161 .460 32-86 .372 21-31 .677 12 72 84 3.5 48 2 89 43 6 30 201 8.4 2015-16 31-31 876/28.3 105-251 .418 54-136 .397 44-73 .603 17 84 101 3.3 71 4 137 45 7 50 308 9.9 105 105 105 106-269 .394 88-140 .629 32 195 227 2.8 169 7 280 126 16 104 644 8.1 ** *Statistics from prior team/school*										
CARTER, Keith F-Throws Rebounds Rebo										
Season gp-gs min/avg fg-fga pct fg-fga pct ft-fta pct off def tot avg pf fo ast to blk stl pts avg 2012-13* 3-0 39/13.0 3-4 .750 2-2 1.000 1-3 .333 0 3 3 1.0 3 0 3 1 0 1 9 3.0 2013-14 22-4 407/18.5 43-101 .426 18-45 .400 22-33 .667 3 36 39 1.8 47 1 51 37 3 23 126 5.7 2014-15 24-17 662/27.6 74-161 .460 32-86 .372 21-31 .677 12 72 84 3.5 48 2 89 43 6 30 201 8.4 2015-16 31-31 876/28.3 105-251 .418 54-136 .397										
Season gp-gs min/avg fg-fga pct fg-fga pct ft-fta pct off def tot avg pf fo ast to blk stl pts avg 2012-13* 3-0 39/13.0 3-4 .750 2-2 1.000 1-3 .333 0 3 1.0 3 0 3 1 0 1 9 3.0 2013-14 22-4 407/18.5 43-101 .426 18-45 .400 22-33 .667 3 36 39 1.8 47 1 51 37 3 23 126 5.7 2014-15 24-17 662/27.6 74-161 .460 32-86 .372 21-31 .677 12 72 84 3.5 48 2 89 43 6 30 201 8.2 2015-16 31-31 876/28.3 105-251 .418 54-136 .397 44-73										
2012-13* 3-0 39/13.0 3-4 .750 2-2 1.000 1-3 .333 0 3 3 1.0 3 0 3 1 0 1 9 3.0 2013-14 22-4 407/18.5 43-101 .426 18-45 .400 22-33 .667 3 36 39 1.8 47 1 51 37 3 23 126 5.7 2014-15 24-17 662/27.6 74-161 .460 32-86 .372 21-31 .677 12 72 84 3.5 48 2 89 43 6 30 201 8.4 2015-16 31-31 876/28.3 105-251 .418 54-136 .397 44-73 .603 17 84 101 3.3 71 4 137 45 7 50 308 9.5 TOTAL 77-52 1945/25.3 222-513 .433 104-267 .390 87-137 .635 32 192 224 2.9 166 7 277 125 16 103 635 8.2 All* 80-52 1984/24.8 225-517 .435 106-269 .394 88-140 .629 32 195 227 2.8 169 7 280 126 16 104 644 8.1										
2013-14										
2014-15 24-17 662/27.6 74-161 .460 32-86 .372 21-31 .677 12 72 84 3.5 48 2 89 43 6 30 201 8.4 2015-16 31-31 876/28.3 105-251 .418 54-136 .397 44-73 .603 17 84 101 3.3 71 4 137 45 7 50 308 9.5 70 70 70 70 70 70 70 7										
2015-16 31-31 876/28.3 105-251 .418 54-136 .397 44-73 .603 17 84 101 3.3 71 4 137 45 7 50 308 9.9 TOTAL 77-52 1945/25.3 222-513 .433 104-267 .390 87-137 .635 32 192 224 2.9 166 7 277 125 16 103 635 8.2 All* 80-52 1984/24.8 225-517 .435 106-269 .394 88-140 .629 32 195 227 2.8 169 7 280 126 16 104 644 8.1 *Statistics from prior team/school										
All* 80-52 1984/24.8 225-517 .435 106-269 .394 88-140 .629 32 195 227 2.8 169 7 280 126 16 104 644 8.1 * Statistics from prior team/school										
* Statistics from prior team/school										
DAVIDSON, Nick										
Total 2 Daint F Thuassa Dahasunda Caasina										
Total 3-Point F-Throws Rebounds Scoring Season gp-gs min/avg fg-fga pct fg-fga pct ff-fta pct off def tot avg pf fo ast to blk stl pts avg										
Season gp-gs min/avg fg-fga pct fg-fga pct ft-fta pct off def tot avg pf fo ast to blk stl pts avg 2013-14 14-0 67/4.8 7-15 .467 2-5 .400 6-6 1.000 2 6 8 0.6 1 0 10 3 0 3 22 1.6										
2014-15 15-1 94/6.3										
2015-16 13-0 76/5.8										
TOTAL 42-1 237/5.6 22-55 .400 10-27 .370 25-26 .962 6 15 21 0.5 10 0 22 10 0 9 79 1.9										
FERNANDEZ, Vashil										
Total 3-Point F-Throws Rebounds Scoring										
Season gp-gs min/avg fg-fga pct fg-fga pct ft-fta pct off def tot avg pf fo ast to blk stl pts avg										
2012-13 27-0 197/7.3 13-22 .591 0-0 .000 4-14 .286 10 28 38 1.4 29 0 4 18 14 2 30 1.1										
2013-14 34-17 655/19.3 52-90 .578 0-0 .000 41-86 .477 53 120 173 5.1 101 7 6 36 58 13 145 4.3										
2014-15 34-32 841/24.7 93-165 .564 0-0 .000 48-94 .511 78 123 201 5.9 94 2 11 32 98 15 234 6.9										
2015-16 31-31 780/25.2 74-149 .497 0-0 .000 28-59 .475 87 142 229 7.4 95 3 16 41 96 15 176 5.7 TOTAL 126-80 2473/19.6 232-426 .545 0-0 .000 121-253 .478 228 413 641 5.1 319 12 37 127 266 45 585 4.6										
HAMMINK, Shane										
Total 3-Point F-Throws Rebounds Scoring										
Season gp-gs min/avg fg-fga pct fg-fga pct ft-fta pct off def tot avg pf fo ast to blk stl pts avg										
2012-13* 26-2 281/10.8 19-55 .345 5-22 .227 11-19 .579 24 19 43 1.7 29 0 20 20 3 4 54 2.1										
2013-14*										
TOTAL 30-5 628/20.9 96-184 .522 18-58 .310 54-66 .818 18 74 92 3.1 64 2 48 63 4 20 264 8.8										
All* 77-7 1030/13.4 124-255 .486 23-83 .277 67-92 .728 52 104 156 2.0 108 2 72 93 8 26 338 4.4										
* Statistics from prior team/school										
JOSEPH, Max										
Total 3-Point F-Throws Rebounds Scoring										
Season gp-gs min/avg fg-fga pct fg-fga pct ft-fta pct off def tot avg pf fo ast to blk stl pts avg										
2014-15 28-0 306/10.9 16-37 .432 4-12 .333 15-28 .536 9 19 28 1.0 31 1 31 27 3 8 51 1.8										
2015-16 22-1 176/8.0 9-34 .265 2-14 .143 15-23 .652 8 15 23 1.0 18 0 17 11 0 12 35 1.6 TOTAL 50-1 482/9.6 25-71 .352 6-26 .231 30-51 .588 17 34 51 1.0 49 1 48 38 3 20 86 1.7										

Individual Career History

LEVINGSTON SIMON, C.																			
			Total		3-Point F-Throws Reboun					unds								Scoring	
Season	gp-gs	min/avg	fg-fga	pct	fg-fga	pct	ft-fta	pct	off	def	tot	avg	pf	fo	ast	to	blk	stl	pts avg
2013-14*	8-0	18/2.3	0-2	.000	0-0	.000	0-0	.000	0	3	3	0.4	5	0	1	0	0	2	0.0
2015-16 TOTAL	11-0 11-0	41/3.7 41/3.7	4-6 4-6	.667 .667	0-0 0-0	.000	0-0 0-0	.000	5 5	7 7	12 12	1.1 1.1	11 11	1 1	2	1 1	0	0	8 0.7 8 0.7
All*	19-0	59/3.1	4-0	.500	0-0	.000	0-0	.000	5	10	15	0.8	16	1	3	1	0	2	8 0.4
•		,										,						=1	
* Statistics from prior team/school																			
NICKERSON, E. Victor																			
			Total		3-Point		F-Throw:	s		Rebo	unds								Scoring
Season	gp-gs	min/avg	fg-fga	pct	fg-fga	pct	ft-fta	pct	off	def	tot	avg	pf	fo	ast	to	blk	stl	pts avg
2011-12*	30-4	506/16.9	30-93	.323	3-19	.158	29-53	.547	25	37	62	2.1	52	1	24	32	6	23	92 3.1
2012-13* 2014-15	30-15 33-17	674/22.5 628/19.0	54-151 70-170	.358 .412	11-47 13-43	.234	54-80 53-75	.675 .707	22 18	57 53	79 71	2.6 2.2	60 60	1 1	34 64	50 68	4 5	20 23	173 5.8 206 6.2
2015-16	27-7	429/15.9	36-121	.298	6-38	.158	51-73	.699	15	49	64	2.4	53	Ó	33	44	2	15	129 4.8
TOTAL		1057/17.6	106-291	.364	19-81	.235	104-148	.703	33	102	135	2.3	113	1	97	112	7	38	335 5.6
All*	120-43	2237/18.6	190-535	.355	33-147	.224	187-281	.665	80	196	276	2.3	225	3	155	194	17	81	600 5.0
* Statistics	from prior	team/schoo	ol																
PETERS, Alec																			
		1	Total	1	3-Point	1	F-Throw:	,		Rebo	unde	ı						1	Cooring
Season	gp-gs	min/avg	fg-fga	pct	fg-fga	pct	ft-fta	pct	off	def	tot	avg	pf	fo	ast	to	blk	stl	Scoring pts avg
2013-14		1006/29.6	154-314	.490	57-149	.383	68-88	.773	33	131	164	4.8	— 75	0	49	65	5	29	433 12.7
2014-15		1039/30.6	195-399	.489	83-178	.466	97-117	.829	64	163	227	6.7	67	0	42	49	11	24	570 16.8
2015-16	32-32	999/31.2	187-374	.500	80-178	.449	121-141	.858	86	184	270	8.4	65	0	34	53	9	23	575 18.0
TOTAL	100-100	3044/30.4	536-1087	.493	220-505	.436	286-346	.827	183	478	661	6.6	207	0	125	167	25	76	1578 15.8
							SKARA, I	David											
			Total		3-Point		F-Throw			Rebo	unds								Scoring
Season	gp-gs	min/avg	fg-fga	pct	fg-fga	pct	ft-fta	pct	off	def	tot	avg	pf	fo	ast	to	blk	stl	pts avg
2014-15 2015-16	34-1 24-13	673/19.8 487/20.3	66-140 57-128	.471 .445	14-48 17-54	.292	38-47 32-43	.809 .744	28 29	80 45	108 74	3.2 3.1	64 53	4	60 39	46 29	10 8	20 10	184 5.4 163 6.8
TOTAL	58-14		123-268	.459	31-102	.304	70-90	.778	57	125	182	3.1	117	7	99	75	18	30	347 6.0
WALKER, Darien									,						·				
		1		1		1		ı				1						1	
•		.,	Total		3-Point		F-Throw:		•	Rebo				,					Scoring
Season	gp-gs	min/avg 924/27.2	fg-fga	pct	fg-fga	.361	ft-fta 53-83	.639	off	def 124	<u>tot</u> 155	4.6	pf 52	fo 0	<u>ast</u> 60	to E4	blk 10	26	pts avg
2014-15 2015-16	34-29 31-13	627/20.2	129-333 88-229	.387 .384	53-147 36-103	.350	33-63 37-49	.755	31 28	95	123	4.0	49	0 1	30	56 36	3	20	364 10.7 249 8.0
TOTAL		1551/23.9		.386	89-250	.356	90-132	.682			278	4.3	101	1	90	92	13	46	613 9.4
						1	WALKER,	Tevon	n										
Total 3-Point F-Throws Rebounds										unds	I						I	Scoring	
Season	qp-qs	min/avg	fg-fga	pct	fg-fga	pct	ft-fta	pct	off	def	tot	avg	pf	fo	ast	to	blk	stl	pts avg
2014-15	34-33	920/27.1	119-268	.444	27-79	.342	84-117	.718	37	78	115	3.4	62	0	57	52	3	37	349 10.3
2015-16	27-26	634/23.5	91-226	.403	27-85	.318	50-77	.649	25	70	95	3.5	70	2	48	36	3	24	259 9.6
TOTAL	61-59	1554/25.5	210-494	.425	54-164	.329	134-194	.691	62	148	210	3.4	132	2	105	88	6	61	608 10.0
WILLIAMS, Lexus																			
			Total	1	3-Point		F-Throw:	s		Rebo	unds								Scoring
Season	gp-gs	min/avg	fg-fga	pct	fg-fga	pct	ft-fta	pct	off	def	tot	avg	pf	fo	ast	to	blk	stl	pts avg
2012 14	24.22	706/22 4	71 107	200	20 02	227	52.66	700	12	50	70	2 1	70	2	01	50	2	25	222 6.5

.380 .321 .372

71-187

9-28 80-215

796/23.4

91/6.5 887/18.5

34-23

14-0

48-23

2013-14 2015-16

TOTAL

28-83

3-17

31-100

.337 .176 .310

52-66

3-5 55-71

.788

.600 .775

12 3 15

58

8

66

70

11 81

2.1 0.8 1.7

70

10 80

2

0

81 59

6 87

3 0 3

4

63

35 6 41

6.5

1.7

5.1

222 24 246