

## Men's Basketball Game Notes

Contact: AARON LEAVITT Aaron.Leavitt@valpo.edu Office: 219.464.6953 Cell: 219.476.6680 www.valpoathletics.com

Valpo Sports Media Relations Athletics-Recreation Center 1009 Union Street Valparaiso IN 46383

## 2015-16 Schedule and Results

2013	- 10 Schedule allu	Meanita
Date	Opponent	Time/Result
Nov. 3	<b>Indianapolis</b> (exhibition)	W 75-67
Nov. 13	IPFW	W 78-64
Nov. 15	Iona!	W 83-58
Nov. 17	at Rhode Island	W 58-55
Nov. 18	IU Kokomo!	W 78-40
Nov. 19	Trinity Christian!	W 89-42
Nov. 22	at #25/rv Oregon	L 73-67
Nov. 24	at Oregon State!	W 63-57
Nov. 28	at Ball State	L 69-66
Dec. 3	Belmont	W 61-57
Dec. 9	at Indiana State	W 69-63
Dec. 11	at Chicago State	W 71-53
Dec. 19	Missouri State	W 74-45
Dec. 28	at Belmont	L 85-81
Jan. 2	UIC *	W 75-47
Jan. 8	at Oakland *	W 84-67
Jan. 10	at Detroit *	W 92-74
Jan. 14	Milwaukee *	W 68-56
Jan. 16	Green Bay *	W 85-70
Jan. 18	at Youngstown State *	W 96-65
Jan. 22	at Wright State *	L 73-62
Jan. 24	at Northern Kentucky *	W 71-46
Jan. 28	Cleveland State *	W 77-52
Jan. 30	Youngstown State *	W 97-68
Feb. 6	at UIC *	W 73-55
Feb. 11	Northern Kentucky *	W 64-52
Feb. 13	Wright State *	L 61-59
Feb. 16	at Cleveland State *	W 66-43
Feb. 19	Oakland *	W 86-84
Feb. 21	Detroit *	W 90-74
Feb. 26	at Milwaukee *	W 80-76 (ot)
Feb. 28	at Green Bay *	W 70-68
Mar. 7	vs. Green Bay #	6 p.m.
Mar. 8	HL Title Game #	6 p.m.
		•

#### All times Central.

Home games in bold and played at Athletics-Recreation Center.

- ! Beaver Showcase (Campus sites)
- # Horizon League Championship (Detroit, Mich.)
  - \* indicates Horizon League game

# #rv/rv Valparaiso (26-5, 16-2 Horizon) Game #32 - Monday, March 7 - 6 p.m. CT vs. Green Bay (21-12, 11-7 Horizon) Horizon League Championship Semifinal Joe Louis Arena (20,027) - Detroit, Mich.

**Next Up in Crusader Basketball:** The Valparaiso University men's basketball team heads into the 2016 Horizon League Championship as the top seed for the fourth time in the last five years, and will face either fourth-seeded Green Bay in semifinal action Monday evening on ESPNU at 6 p.m. CT. The Crusaders are looking for their third tournament championship in the last four years.

Last Time Out: A drama-filled weekend reached its crescendo at 3:52 p.m. last Sunday afternoon at the Resch Center in Green Bay, Wis., as junior Shane Hammink rose up and delivered a dagger of a 3-pointer from the top of the key with 2.2 seconds to play as the Valparaiso University men's basketball team ended the regular season with a 70-68 win over Green Bay. Alec Peters led Valpo with 25 points and a career-high 15 rebounds, while Hammink closed out an 11-point night with his game-winner.

**Following the Crusaders:** *TV* – ESPNU – Mike Couzens (PxP) and Sean Harrington (Color)

Radio – WVUR (95.1 FM, Valparaiso) - Todd Ickow (PxP) and David Huseman (Color)

Links for the video, audio and live stats will be available at ValpoAthletics.com.

**Head Coach Bryce Drew:** Bryce Drew (120-47) is in his fifth season at the helm of the Crusader men's basketball program in 2015-16. In his first four years, Drew has led Valpo to three Horizon League regular season titles, two Horizon League tournament championships and four postseason berths, including a pair of NCAA Tournament appearances. The 2012 and 2015 HL Coach of the Year, Drew ascended to the head coaching position on May 17, 2011 after spending six seasons as an assistant and associate head coach with the Crusaders.

**Series Notes:** Green Bay leads the all-time series over Valpo, 28-24, but Valpo holds a 12-9 edge since the Crusaders joined the Horizon League prior to the 2007-08 campaign and won their fourth straight in the series with last Sunday's victory. In the Horizon League Championship, the Crusaders are 3-0 all-time against the Phoenix, winning a first-round game in 2007-08, a semifinal in 2012-13 and the title game last season.



@ValpoBasketball #ValpoGameday #GoValpo



Valpo Men's Basketball



## Men's Basketball Game Notes

Contact: AARON LEAVITT Aaron.Leavitt@valpo.edu Office: 219.464.6953 Cell: 219.476.6680 www.valpoathletics.com Valpo Sports Media Relations Athletics-Recreation Center 1009 Union Street Valparaiso IN 46383

#### @ValpoBasketball...

- ...in the @HorizonLeague preseason projections
- Valpo was picked to win the Horizon League in preseason polling, earning 36 of the 43 first-place votes.
- With the regular season title this year, the Crusaders have not finished worse than their preseason projection in the last six years.
- Junior Alec Peters was named to the preseason First Team All-League for a second straight season.
- Seniors Vashil Fernandez and Darien Walker and sophomore Tevonn Walker all earned spots on the preseason Second Team.

#### ...looking back at 2014-15

- Valpo won a program-record 28 games en route to the Horizon League regular season and tournament titles.
- The Crusaders advanced to the NCAA Tournament for the ninth time since 1996 and the 14th time overall.
- Bryce Drew was named Horizon League Coach of the Year for the second time, as well as NABC District Coach of the Year.
- Alec Peters was a First Team All-League selection and an NABC First Team All-District choice.
- Vashil Fernandez was named HL Defensive Player of the Year and a member of the All-Defensive Team.
- Jubril Adekoya claimed Sixth Man of the Year honors, while Tevonn Walker earned a spot on the All-Freshman Team.

#### ...notes from Green Bay

- Shane Hammink connected on the game-winning 3-pointer with 2.2 seconds to play according to Hammink, it was the first game-winning basket of his basketball career.
- Hammink's triple capped a game which was played within a narrow nine-point spread and which featured 15 ties and 23 lead changes including seven lead changes in the final 4:11 of the contest.
- Alec Peters posted his 12th double-double of the year and eighth within Horizon League play, finishing with 25 points and a career-high 15 rebounds.
- Valpo went 10-for-23 from 3-point range its third consecutive game hitting at least 10 3-pointers.
- The Crusaders were out-rebounded within Horizon League play for the first time this year, as the Phoenix held a 43-42 advantage on the glass.
- Green Bay grabbed 20 offensive rebounds, matching the most Valpo has surrendered in a single game this season, and converted those into 20 second-chance points.

#### ...looking ahead

- With a semifinal win, the Crusaders would play for the Horizon League tournament title on Tuesday evening at 6 p.m. CT on ESPN.
- Valpo has already clinched a postseason berth with the league regular season crown.

#### **Champions Again**

- Valpo clinched a share of the league regular season crown with the home win over Oakland, and secured the outright title two days later with the win over Detroit.
- Last weekend's sweep of the Wisconsin road trip gave the Crusaders a 16-2 record in Horizon League play.
- Valpo won the regular season crown by three games the first Horizon League team to claim the title by three games or more since the undefeated 2009-10 Butler squad.

- The Crusaders have now won four outright regular season titles in Bryce Drew's five years at the helm.
- Valpo has now claimed its conference regular season title in 13 of the last 22 seasons the Crusaders now have 16 regular season league titles total in program history.

#### Four in Five Years

- Valpo's stretch of four regular season titles in five years puts the Crusaders among the top spans of results in Horizon League history.
- Xavier won six regular season championships in an eight-year stretch, including five in six years (1987-88; 89-90; 90-91; 92-93; 93-94; 94-95).
- Butler won four straight regular season titles (1999-2003) and then had another five-year string of championships (2006-2011).

#### **All-League Honorees**

- Three Crusaders were honored with Horizon League postseason awards, all of whom earned repeat accolades.
- Head coach Bryce Drew earned Coach of the Year honors for the third time in his career (2011-12; 2014-15).
- Drew joins Pete Gillen, Jim Crews, Barry Collier, Bruce Pearl and Todd Lickliter as the only coaches to be named Horizon League Coach of the Year at least three times.
- Senior Vashil Fernandez was named Defensive Player of the Year for a second straight year the first player in league history to earned the honor twice and also repeated as a member of the league's All-Defensive Team. Junior Alec Peters was named a First Team All-Horizon League selection for the second straight season.

#### **Heading to the Postseason Again**

- The regular season title this season also secures at worst a berth in the postseason NIT for the Crusaders.
- This marks the sixth straight season Valpo will appear in postseason play and the 15th time in the last 21 years.
- Every four-year senior class since the 1995 class has made at least one postseason trip.

#### Easy as 1-2-3

- While the old adage says it's tough to beat a team three times in one season, that hasn't been the case for the Crusaders over the years.
- In Bryce Drew's tenure at the helm of the Valpo program, the Crusaders are 5-2 against teams they have already beaten twice during the regular season.
- Going back further, over the last 22 years, the Crusaders hold a 21-4 record when looking for their third win of the year against a team.

#### #MotorCityMadness

- This year marks the first season since Valpo joined the Horizon League in 2007-08 that the league has employed a single-site tournament format.
- The Crusaders had hosted the league tournament in each of the previous three years they won the regular season championship.
- Previously, as a member of the Mid-Continent Conference, seven of Valpo's eight Mid-Con Tournament titles came at single-site tournaments.

#### Crusaders at the Horizon League Championship

- Valpo owns a 10-6 mark in the league tournament since joining the Horizon League.
- Under Bryce Drew, the Crusaders are 6-2 in the Horizon League Championship and have won at least one game in each of his first four tournaments.



## Men's Basketball Game Notes

Contact: AARON LEAVITT Aaron.Leavitt@valpo.edu Office: 219.464.6953 Cell: 219.476.6680 www.valpoathletics.com Valpo Sports Media Relations Athletics-Recreation Center 1009 Union Street Valparaiso IN 46383

### **Horizon League Standings**

(through end of regular season)

	Horizon		Overall	
<b>Team</b>	W-L	Pct.	W-L	Pct.
Valparaiso	16-2	.889	26-5	.839
Oakland	13-5	.722	21-10	.677
Wright State	13-5	.722	19-12	.613
Green Bay	11-7	.611	19-12	.613
Milwaukee	10-8	.556	19-12	.613
Detroit	9-9	.500	15-14	.517
Youngstown State	6-12	.333	11-20	.355
Northern Kentuck	xy 5-13	.278	9-20	.310
Cleveland State	4-14	.222	9-22	.290
UIC	3-15	.167	5-24	.172
I				

#### HLT

#### XXXXX

#### Peters Closing With a Flourish

- Junior forward Alec Peters has been at his best for the Crusaders in the last two weeks.
- Peters led Valpo to five wins over the regular season's last two weeks, posting four double-doubles and averaging 22.2 points and 11.2 rebounds per game on .571/.533/.852 shooting.
- Peters was named CBS Sports National Player of the Week Feb. 22 the first player in program history to earn the honor from CBS Sports and was chosen as American Sports Network National Player of the Week Feb. 29.
- Peters earned Horizon League Player of the Week honors from both the league office and College Sports Madness both weeks.

#### Rolling in the Wins

- This year's Crusader team reached 20 victories with the win at UIC the 19th team in Valpo men's basketball history to win at least 20 games and the fourth under Bryce Drew.
- The victory in the regular season finale at Green Bay was Valpo's 26th of the season, just the third time in program history the Crusaders have won at least 26 games.
- Last year's squad also owned a 26-5 record entering the Horizon League Championship en route to a school-record 28 wins, while the 2012-13 team finished 26-8.
- As of mid-day Sunday, Valpo is one of just 10 teams in the nation with 26 or more victories this season.

#### **Big Wins, Then Tight Games**

- Each of Valpo's first 12 games of the Horizon League slate (11 wins, 1 loss) was decided by double figures.
- But over the last six games of the league schedule, four of them ended as a two-point game or in overtime.
- 13 of the Crusaders' 16 league wins came by at least 12 points including five by at least 25 points.
- Valpo started the HL campaign with six straight wins, all by at least 12 points.
- Going back to the 1940's, this is the first time Valpo has won even five league games in a row, all by double figures.
- Valpo's previous high in HL play for double-figure victories was six, accomplished by the 2010-11 and 2012-13 Crusader squads.
- The Crusaders won six league road games by 17 or more points after winning just five such games total over the last four years combined.

#### **Challenging League Records**

- This year's Crusaders have already broken a number of Horizon League records and are in position to potentially set a few others.
- Valpo set the league record for rebounds in league-only play against Detroit, surpassing 2008-09 Milwaukee's previous record of 689 the Crusaders closed out the league slate with 785 rebounds in league play.

#### Media Relations Information

Requests to cover home men's basketball games should be made through Aaron Leavitt, Assistant Director of Athletics for Media Relations, by contacting 219.464.6953 or Aaron.Leavitt@valpo.edu . Press row seating is available at the ARC for working media only. Updated statistics and notes from both schools will be available in the media room.

During the week, all player and coach interview requests should be directed to Aaron Leavitt. Media planning to attend practice should call ahead to confirm practice time. Game-day interviews prior to the contest are not permitted. Coach Drew and requested players will be available following the game in the media room.



## Men's Basketball Game Notes

Contact: AARON LEAVITT Aaron.Leavitt@valpo.edu Office: 219.464.6953 Cell: 219.476.6680 www.valpoathletics.com Valpo Sports Media Relations Athletics-Recreation Center 1009 Union Street Valparaiso IN 46383

- With the end of the regular season, the Crusaders set new league records for (Valpo final mark in parentheses):
- League-only scoring margin, +13.2, 2009-10 Butler (+14.7)
- League-only rebounding average, 43.2, 1981-82 Loyola (43.6)
- League-only rebounding margin, +11.1, 1986-87 Loyola (+13.0)
- Other records the Crusaders could challenge include (Valpo current mark in parentheses):
- Overall scoring margin, +12.6, 2001-02 Butler (+14.3)
- Overall rebounding average, 41.8, 1990-91 Dayton (41.8)
- Overall rebounding margin, +10.4, 1989-90 Xavier (+9.8)

#### Glance at the Rankings

- Valpo received votes in both the AP top-25 poll and the coaches top-25 poll this week for the seventh time in an eight-week span.
- The Crusaders have received votes in nine editions of the AP poll this season, including two points this week, and picked up 30 points Jan. 18 their highest total of points ever in the AP poll.
- The Crusaders earned six points in the coaches poll this week, and earned a season-high 16 points in the Jan. 18 poll, their highest regular-season tally in poll history (Valpo finished ranked #23 in the postseason poll in 1998).
- As of mid-day Sunday, Valpo ranked 39th in the nation in RPI.
- Following the win over Detroit and subsequent results, the Crusaders moved up to #18 in Ken Pomeroy's rankings their high-water mark this season.
- As of mid-day Sunday, Valpo ranks #32 in the KenPom ratings.
- Valpo closed last season at #61 in the KenPom ratings its highest year-end ranking was back in 2001-02 (#51).

#### **Getting It Done With Defense**

- One of the best defensive teams in the nation last season, the Crusaders have been even stronger defensively this season.
- As of mid-day Sunday, Valpo ranked fourth in the nation in Ken Pomeroy's adjusted defensive efficiency.
- In traditional stats, Valpo ranks seventh nationally in scoring defense (61.0 ppg) and third in field goal percentage defense (37.8%).
- Valpo has held 12 Division I opponents to one of their three worst offensive efficiencies of the season.
- Valpo has given up 47 or fewer points six times this season the first time the program has done that in one season since the 1946-47 campaign.
- Anchoring the defense is senior center Vashil Fernandez, who owns a school-record 264 career blocked shots.

#### **Crashing the Glass**

- Combined with their stellar defense has been a tremendous effort on the glass, as Valpo currently ranks sixth nationally with a +9.8 rebound margin.
- Valpo's +31 advantage at Youngstown State was its best against a Division I opponent in at least two decades.
- The Crusaders held the advantage on the glass in 17 of 18 Horizon League games, including a double-figure advantage 11 times.
- Valpo finished league play with an average edge on the boards of +12.9, while Alec Peters (9.2 rpg) and Vashil Fernandez (8.4 rpg) ranked 2-4 in the league in rebounding in league-only action.

#### **Continued Success Within the League**

- Valpo has been strong within Horizon League play since joining the league prior to the 2007-08 season.
- The Crusaders own a league record of 101-55 (.647) in nine years as a Horizon League member and have had just one sub-.500 season in league play.
- Valpo has captured four of the last five Horizon League regular season titles.

- In Bryce Drew's fifth season at the helm, the Crusaders are 65-19 (.774) within Horizon League play.

#### Look at the Record Book

- Both senior Vashil Fernandez and junior Alec Peters are moving up the Crusader record books in a number of categories.
- Beyond his school-record block total (now at 264 total blocks), Fernandez also is 14th in Crusader history with 637 career rebounds.
- Meanwhile, Peters moved up anothher spot on Valpo's career scoring chart last time out, surpassing Bruce Lindner for seventh place in program history Peters now has scored 1,546 career points, 45 shy of Ryan Broekhoff for sixth position.
- Peters also ranks second in 3-point % (43.8%), fourth in 3-pointers made (217), eighth in free throw % (82.2%) and 11th in rebounding (649).
- In addition, senior Keith Carter moved into Valpo's all-time top-20 in assists at UIC and now ranks 18th in Crusader history with 272 career assists.
- With his five blocks last time out, Fernandez has  $94\ blocks$  this season
- second on the single-season charts, behind only his 98-block mark from last year.
- Peters has now hit 77 3-pointers this season, ninth-most in a single season in program history.

#### What's Back This Season

- If you said "everything", you'd be close the Crusaders return nearly all their players from last year's record-setting squad.
- 10 of last year's 11 letterwinners are back for Valpo in 2015-16, comprising 98.8% of its scoring and rebounding and 98.3% of its minutes played from last year's squad.
- Forward David Chadwick, who averaged 2.3 points and 1.3 rebounds per game in 12 appearances last year, is the only loss from last season.

#### **High Praise Entering the Year**

- With the glut of returnees from last year's team, the Crusaders were on the receiving end of high praise from a myriad of national outlets entering the season.
- ESPN.com, SI.com, NBCSports.com, NCAA.com and CBSSports.com all listed Valpo at or near the top of their respective top mid-major teams during the preseason.
- The Crusaders were #35 in Ken Pomeroy's preseason ratings and were ranked #41 entering the year by CBSSports.com.
- Valpo picked up five points in the preseason AP Top 25 poll.
- Individually, head coach Bryce Drew was tabbed one of 10 Coaches on the Rise by CBSSports.com's Jon Rothstein.
- Vashil Fernandez was listed among the nation's top-seven rim protectors by NCAA.com.
- Alec Peters is one of 20 players on the watch list for the Karl Malone Award, presented to the nation's top power forward, and is also on the watch list for the Lou Henson Award.

#### The International Flavor

- This year's squad continues the international pipeline that Valpo has cultivated over the past two decades.
- The Crusaders boast five international players on this year's roster from four different countries.
- Represented are Canada (Joseph, T. Walker), Croatia (Skara), Jamaica (Fernandez) and Netherlands (Hammink).
- Over the past two decades, Valpo has welcomed 31 international players from 18 different countries.



## Men's Basketball Game Notes

Contact: AARON LEAVITT Aaron.Leavitt@valpo.edu Office: 219.464.6953 Cell: 219.476.6680 www.valpoathletics.com

Valpo Sports Media Relations Athletics-Recreation Center 1009 Union Street Valparaiso IN 46383

#### **NBA Lineage**

- Three members of this year's Crusader roster boast fathers who played at the highest level of pro basketball in the NBA.
- Most notably, Derrik Smits' father, Rik, played 12 seasons with the Indiana Pacers and was an All-Star.
- Chandler Levingston Simon's father, Cliff Levingston, was an 11-year NBA vet who won two titles with the Chicago Bulls.
- Shane Hammink's father, Geert, was a 1993 first-round draft pick who played parts of three seasons in the NBA.

#### **Bryce Drew**

- Bryce Drew is in his fifth season as head coach of @ValpoBasketball and is in his 11th season overall on the coaching staff.
- Drew was named HL Coach of the Year in 2014-15, leading Valpo to a school-record 28 victories and the league regular season and tournament titles.
- In 2013-14, Drew led the Crusaders to 18 wins and their fourth straight postseason berth.
- In 2012-13, Drew guided Valpo to its second straight regular season title, its first tournament title and a then-school record 26 wins.
- Drew was named Horizon League Coach of the Year in 2011-12 in his first season as head coach, winning 22 games and the league regular season title.
- Drew was the first Crusader men's basketball Coach of the Year since 2001-02, when dad Homer won the honor in the Mid-Con.
- Drew ranks second among head coaches in program history in career wins.
- Prior to coaching, Drew spent seven seasons playing professionally, including six seasons in the NBA.
- Drew was a two-time Mid-Con MVP in his playing days with Valparaiso, helping the team to three NCAA tournament appearances.
- Drew hit "The Shot", a buzzer-beating 3-pointer in the first round of the 1998 NCAA tournament, to lift the Crusaders over Ole Miss.
- "The Shot" was named one of the top-35 All-Time Madness Moments by the NCAA as part of the celebration of 75 Years of March Madness.

#### #DrewFamilyDynasty

- Bryce is the third member of the Drew family to serve as head coach of the Valpo program.
- Father Homer was head coach from 1988-2002, and then returned to lead Valpo from 2003-11.
- Brother Scott (current head coach of Baylor) led the Crusaders during the 2002-03 season after nine seasons as an assistant under Homer.
- A Drew has been at the helm of the Crusaders for the last 27 years.
- The Drew family has combined to lead Valpo to 511 victories and 14 postseason appearances.
- Overall, the trio of Drews owns 1,029 collegiate victories over a combined 47 seasons of head coaching.

#### #CoachesWhoCanPlay

- Valpo boasts one of the nation's highest-scoring staffs, as a trio of coaches combined for 4,211 points during their D-I careers.
- Head coach Bryce Drew scored 2,142 points during his four-year career with the Crusaders.
- Assistant coach Roger Powell Jr. tallied 1,178 points during his four-year career with Illinois.
- Assistant coach Matt Lottich poured in 891 points over his four-year career at Stanford
- Assistant coach Luke Gore also played collegiately at NAIA Bethel [Tenn.] College.

#### **Alec Peters**

- Peters repeated as a First Team All-Horizon League selection this year.
- Peters enters the Horizon League Championship fifth in the nation (>20% possessions) in Ken Pomeroy's Offensive Rating metric.
- Peters has scored in double figures in 29 of 31 games this season.
- Peters has tallied 12 double-doubles this year, including most recently a 25-point, 15-rebound performance at Green Bay setting a new career high for rebounds.
- Peters was named Horizon League Player of the Week for a second straight week and American Sports Network National Player of the Week after averaging 24 points and 10.5 rebounds per game in wins over GB and Milwaukee.
- The previous week, Peters was named CBSSports.com National Player of the Week and Horizon League Player of the Week for a trio of double-doubles in three games, including a 32-point, 11-rebound performance in the win over Detroit.
- Peters posted 21 points and 13 rebounds in the win over Green Bay.
- Peters recorded new career highs with 39 points and 14 rebounds in the win at Detroit, earning league and mid-major Player of the Week honors.
- Peters matched a Valpo program record by going 6-of-6 from 3-point range in the win over Chicago State in a 26-point effort.
- Peters led all players with 28 points at Ball State, hitting five 3-pointers and matching a career high with 10 field goals made.
- Peters opened the season with game highs of 24 points and seven rebounds in the win over IPFW.
- Peters was named to the preseason First Team All-Horizon League this year after earning First Team All-League honors last season.
- Peters was also on the watch list for the Lou Henson Award, awarded to the nation's top mid-major player.
- Peters was a First Team NABC All-District 12 honoree last year as a sophomore.
- Peters became the first player in Crusader history to reach the 1,000-point milestone by the end of his sophomore year.
- Peters led the Crusaders in 2014-15, averaging 16.8 points and 6.7 rebounds per game, both of which ranked among the top-six in the league.
- Peters finished ninth in the nation in Ken Pomeroy's Offensive Rating metric among players using at least 20% of their team's possessions.
- Peters was the Horizon League Championship tournament MVP last year and was an All-Freshman Team honoree in 2013-14.

#### Vashil Fernandez

- Fernandez repeated as Horizon League Defensive Player of the Year, the first two-time honoree in league history.
- Fernandez enters the Horizon League Championship atop the nation in block percentage (13.75%).
- Fernandez has blocked at least five shots nine times this year, including most recently tallying five blocks in the regular season finale at Green Bay.
- Fernandez threw down five dunks in the win over Oakland, finishing with 13 points and six rebounds.
- Fernandez broke Valpo's career blocked shots record at UIC as part of an eightpoint, nine-rebound, six-block performance and currently has 264 career blocks.
- -Fernandez registered 11 points and 13 rebounds for a double-double in the home win over YSU.
- Fernandez tallied his second consecutive double-double with 10 points and 12 rebounds in the win at Youngstown State.
- Fernandez was named #HLMBB Player of the Week following his performances in the wins over Milwaukee and Green Bay.
- Fernandez posted his second double-double of the year, finishing with 13 points (6-7 FG), 11 rebounds and five blocks in the win over Green Bay.
- Fernandez paced the Crusaders with a season-high 14 points and nine rebounds, hitting his first six field goals, in the Milwaukee win.
- Fernandez set a season best with 13 rebounds and blocked six shots in the Crusaders' home win over UIC.
- Fernandez finished just one block shy of his own single-game record versus Iona, registering seven blocks.
- Fernandez was named a Second Team All-Horizon League preseason honoree entering this season.
- Fernandez was granted a fourth season of athletic eligibility by the NCAA over the summer.
- Fernandez was the Horizon League Defensive Player of the Year in 2014-15, blocking a school-record 98 shots.
- Fernandez ranked 11th in the nation in blocks/game and ranked sixth nationally in block percentage.



## Men's Basketball Game Notes

Contact: AARON LEAVITT Aaron.Leavitt@valpo.edu Office: 219.464.6953 Cell: 219.476.6680 www.valpoathletics.com Valpo Sports Media Relations Athletics-Recreation Center 1009 Union Street Valparaiso IN 46383

#### **Darien Walker**

- Walker scored 10 key first-half points and ended up with 15 points, including three 3-pointers, and seven rebounds in the overtime win at Milwaukee.
- Walker scored 12 points and grabbed five rebounds in wins at UIC and at home over Northern Kentucky.
- Walker hit five first-half 3-pointers en route to a team-best 17 points at Wright State. Walker went 4-for-5 from the 3-point line in tying for team-high honors with 18
- points in the win at Youngstown State.
- Walker narrowly missed a double-double in the victory over Green Bay, coming off the bench with 10 points and nine rebounds.
- Walker scored 12 points in back-to-back Crusader wins over Indiana State and Chicago State.
- Walker hit three 3-pointers in an 11-point, three-steal effort at #25/rv Oregon.
- Walker led the Crusaders with 20 points versus Trinity Christian and also pulled down 10 rebounds.
- Walker was a preseason Second Team All-League choice entering this season.
- Walker was a finalist for the Riley Wallace Award last year, presented to the nation's top first-year transfer player.
- Walker averaged 10.7 points and 4.6 rebounds per game in his first year as a Crusader in 2014-15.
- Walker finished second on the team in scoring and third in rebounding, ranking among the league's top-20 in both categories.

#### **Tevonn Walker**

- Walker finished with 10 points and five rebounds in the win over Oakland.
- Walker hit a pair of 3-pointers in finishing with 13 points and five rebounds in the win at Cleveland State.
- Walker scored 21 points in the win at Detroit, going 8-of-10 from the foul line.
- Walker set a new career high with 24 points in the win at Oakland, going 6-of-8 from 3-point range.
- Walker scored all 13 of his points in the second half at Belmont.
- After missing four games, Walker returned to the lineup in the Missouri State win with 18 points and six rebounds.
- Walker tied for team-high honors with 15 points in the win at Oregon State and led the Crusaders with 14 points at #25/rv Oregon.
- Walker led the Crusaders against Iona with 17 points in just 20 minutes of action.
- Walker was a preseason Second Team All-League choice entering this season.
- Walker earned a spot on the Horizon League All-Freshman Team last year, averaging 10.3 points and 3.4 rebounds per game.
- Walker ranked third on the team in scoring and paced Valpo with 37 steals.
- A two-time league Freshman of the Week, Walker scored in double figures 19 times.

#### **Keith Carter**

- Carter finished with 10 points and seven assists, including the helper on the game-winning 3-pointer, last time out at Green Bay.
- Carter recorded 14 points, including the key 3-pointer late in overtime, five assists and three steals in the win at Milwaukee.
- Carter finished with 13 points, eight assists and a career high-tying five steals in the win over Detroit.
- Carter posted 13 points and handed out seven assists in the win over Oakland.
- Carter scored 10 points and dished out six assists in the home game versus Wright State.
- Carter matched his season high with 16 points and tied a career best with four 3-pointers in the win over NKU.
- Carter set a career high with five steals and handed out eight assists in the win at UIC.
- Carter led the Crusaders and matched his season high with 16 points (4-5 3PT) in the win at NKU, adding six rebounds as well.
- Carter handed out assists on each of Valpo's first five baskets and finished with seven assists in the win at Detroit.
- Carter paced the Crusaders with 15 points in their home win over UIC.
- Carter set a season best at Belmont with 16 points while also dishing out five assists.
- Carter narrowly missed a double-double in the win over Chicago State, scoring nine points and handing out a career-best nine assists.
- Carter scored 12 of his 14 points in the first half in the home win over Belmont.
- Carter scored in double figures in each of Valpo's first three D-I games this year, including 12 at Rhode Island.
- Carter appeared in 24 games as a junior in 2014-15, missing 10 games in the Horizon League season due to injury.

- Carter averaged 8.4 points, 3.5 rebounds and a team-high 3.7 assists/game.
- Carter paced the Crusaders in assists 15 times and scored in double figures on eight occasions.

#### E. Victor Nickerson

- Nickerson scored seven points in the win over Oakland, including four points in a key stretch midway through the second half.
- Nickerson handed out a career-best five assists in the home win over YSU.
- Nickerson posted eight points and four rebounds in the win at Youngstown State.
- Nickerson scored all 15 points in the final 20 minutes of the win over Indiana State, while adding seven rebounds as well.
- Nickerson scored all of his 16 points in the second half at Ball State, matching a career high.
- Nickerson returned from offseason wrist surgery in the win over Iona, posting 10 points in 12 minutes off the bench.
- Nickerson appeared in 33 games in his first season as a Crusader in 2014-15, starting the last 17 games.
- Nickerson averaged 6.2 points per game and ranked second on the team with 64 total assists.
- Nickerson earned a spot on the Horizon League All-Tournament Team.

#### Jubril Adekoya

- Adekoya finished with 12 points in the win over Oakland, hitting a pair of 3-pointers, and also grabbed six rebounds.
- Adekoya stuffed the stat sheet in the win over Northern Kentucky with eight rebounds, five assists (a season high) and four steals (a career best).
- Adekoya tallied 11 points and six rebounds in the win at UIC.
- Adekoya set a new career best with three made 3-pointers en route to 16 points (6-8 FG) in the home win over Youngstown State.
- For the third time in his career, Adekoya scored in double figures at YSU, finishing with 12 points (4-5 FG, 4-4 FT).
- Adekoya posted eight points and six rebounds in the win over Milwaukee.
- Adekoya hit all four of his field goal attempts to finish with nine points at #25/ rv Oregon.
- Adekoya scored a career-high 20 points on 8-of-10 shooting in the win over IU Kokomo.
- Adekoya posted eight points and a game-high seven rebounds off the bench versus IPFW.
- Adekoya was the Horizon League Sixth Man of the Year last season.
- Adekoya averaged 4.7 points and 4.2 rebounds per game as a sophomore, and shot 59.3% from the field during league-only play.

#### **Shane Hammink**

- Hammink knocked down the game-winning 3-pointer with 2.2 seconds to play last time out at Green Bay, capping an 11-point night.
- Hammink finished with 12 points in the OT win at Milwaukee.
- Hammink hit all three of his 3-point attempts in scoring 14 points off the bench in the win over Detroit.
- Hammink went 5-of-6 from the floor for 12 points and handed out a season-high five assists in the win over Northern Kentucky.
- Hammink contributed 14 points off the bench in the win at NKU.
- Hammink set a new season best and led Valpo with 19 points at Belmont, hitting 7-of-11 from the field.
- Hammink tied for team-high honors with 15 points in the win at Oregon State, including three monster dunks.
- Hammink scored in double figures in four of his first five games as a Crusader, including 16 points in the win over Iona.
- Hammink is eligible to play this season after sitting out last year post-transfer from LSU and has two seasons of eligibility remaining.
- Hammink scored in double figures in each of the Crusaders' five games on their summer trip to Canada.

#### David Skara

- Skara posted 10 points and five rebounds in the win at Detroit.
- Skara set a new career best with six assists and scored nine points in the win at Oakland.
- Skara hit 5-of-6 from the floor for 13 points while adding five rebounds at Belmont.



## Men's Basketball Game Notes

Contact: AARON LEAVITT Aaron.Leavitt@valpo.edu Office: 219.464.6953 Cell: 219.476.6680 www.valpoathletics.com

Valpo Sports Media Relations Athletics-Recreation Center 1009 Union Street Valparaiso IN 46383

- Skara scored 12 points in 27 minutes of action in the win at Indiana State.
- Skara finished the season opener versus IPFW with 14 points and seven rebounds off the bench.
- Skara averaged 5.4 points and 3.2 rebounds per game in 2014-15 as a freshman.
- Skara was a member of the Horizon League All-Tournament Team after pacing Valpo with 12 points in the title game win over Green Bay.

#### Max Joseph

- Joseph earned his first career start versus IU Kokomo, posting six points, seven rebounds and five assists.
- Joseph averaged 10.9 minutes per game over 28 appearances as a rookie in 2014-15.
- Joseph stepped into the backup point guard role in 10 games Keith Carter missed due to injury, playing 16.4 minutes/game and posting an assist/turnover ratio of better than 2-to-1.

#### Nick Davidson

- Davidson scored a career-best 13 points in 32 minutes in the win over IU Kokomo and handed out four assists.
- Davidson appeared in 15 games for the Crusaders as a sophomore in 2014-15.
- Davidson scored a season-high eight points at James Madison.

#### Lexus Williams

- Williams scored a season-high nine points in the win over TCC after tallying eight points/four assists vs. IUK.
- Williams has three seasons of eligibility remaining after receiving a medical redshirt last season for a knee injury.
- Williams was a Horizon League All-Newcomer Team selection as a freshman in 2013-14.

#### **Chandler Levingston Simon**

- Levingston Simon debuted for Valpo against IU Kokomo with four points and four rebounds.
- Levingston Simon sat out last season after transferring to Valpo from UMKC.
- Levingston Simon, a walk-on, has three seasons of eligibility remaining.

#### **Derrik Smits**

- Smits will redshirt the 2015-16 season as he undergoes surgery to repair two torn ligaments in his ankle.
- Smits, the lone true freshman on this year's team, was an Indiana All-Star last season at Zionsville H.S.
- Smits' father, Rik Smits, played 12 seasons in the NBA for the Indiana Pacers.

### **Superlatives**

## **Double-Digit Scoring:**

Valpo - 103. (Peters - 29; Carter - 14; Hammink - 14; T. Walker - 13; D. Walker - 12; Fernandez - 7; Adekoya - 5; Skara - 5; Nickerson - 3; Davidson - 1)

Opponents - 79.

#### **Double-Digit Rebounding:**

Valpo - 20. (Peters - 12; Fernandez - 7; D. Walker - 1) Opponents - 9.

#### **Double Doubles:**

Valpo - 17. (Peters - 12; Fernandez - 4; D. Walker - 1) Opponents - 7.

#### **Dunks:**

Valpo - 74. (Fernandez - 32; Hammink - 19; Nickerson - 10; Skara - 5; D. Walker - 5; Peters - 3) Opponents - 17.

Valpo When					
	2015-16	<b>Under Bryce Drew</b>		2015-16	<b>Under Bryce Drew</b>
Playing at home	14-1	71-13	Outrebounding opponents	25-3	99-18
Playing on the road	12-4	43-31	Outrebounded by opponents	1-2	17-26
Playing at a neutral site	0-0	6-3			
<b>3</b>			Outscoring opponents	26-0	120-0
Playing at night (5 p.m. or later l	local) 17-3	82-35	Outscored by opponents	0-5	0-47
Playing during the day (noon-4:5		35-12	Better FG% than opponents	23-0	105-13
Playing during the morning (before		3-0	Worse FG% than opponents	3-5	15-34
	, , , , ,		worse i G/o than opponents	3-3	13-34
Leading at halftime	24-2	96-12	Better FT% than opponents	20-2	73-20
Tied at halftime	0-0	0-0	Worse FT% than opponents	5-3	44-26
Trailing at halftime	2-3	24-35	• •		
Playing overtime	1-0	4-2	Fewer turnovers than opponents	16-2	50-12
,			More turnovers than opponents	8-3	57-34
Playing in November	6-2	28-10	Capring 90 or more points	10-1	37-5
Playing in December	4-1	22-12	Scoring 80 or more points Scoring 70-79 points	9-0	45-5
Playing in January	9-1	33-10	Scoring 60-69 points	6-3	29-12
Playing in February	7-1	31-8	Scoring less than 60 points	1-1	9-25
Playing in March	0-0	6-7	8		
,8			Opponents score 80 or more points	1-1	5-11
Playing on Sunday	5-1	16-7	Opponents score 70-79 points	4-2	22-12
Playing on Monday	1-1	4-3	Opponents score 60-69 points	6-2	32-18
Playing on Tuesday	3-0	16-3	Opponents score less than 60 points	15-0	61-6
Playing on Wednesday	2-0	12-7	Game decided by 5 points or less	5-3	29-15
Playing on Thursday	5-0	13-5	Game decided by 6-10 points	2-1	24-10
Playing on Friday	5-1	20-11	Game decided by 11-15 points	4-1	20-12
Playing on Saturday	5-2	39-11	Game decided by more than 15 points		47-10
, <sub>0</sub>		27 11	•		



## Men's Basketball Game Notes

Contact: AARON LEAVITT Aaron.Leavitt@valpo.edu **Office:** 219.464.6953 **Cell:** 219.476.6680 www.valpoathletics.com

Valpo Sports Media Relations Athletics-Recreation Center 1009 Union Street Valparaiso IN 46383

#### 2015-16 Valparaiso Men's Basketball Roster

#	Name	Pos.	Ht.	Wt.	Yr.	Hometown/High School [Prev. School]
0	Keith Carter	G	6-1	180	Sr.	Maywood, Ill./Proviso East [Saint Louis]
1	E. Victor Nickerson	G/F	6-8	185	R-Sr.	Atlanta, Ga./Norcross [Charlotte]
2	<b>Tevonn Walker</b>	G	6-2	200	So.	Montreal, Quebec/Vanier College
3	Max Joseph	G	6-1	210	So.	Montreal, Quebec/Vanier College
5	Darien Walker	G	6-3	220	Sr.	Chicago, Ill./Simeon [John A. Logan/Arizona Western]
10	David Skara	F	6-8	205	So.	Zadar, Croatia/Ekonomska Skola Zadar
11	Shane Hammink	G	6-7	210	R-Jr.	Millingen aan de Rijn, Netherlands/Oakley College [LSU]
14	Vashil Fernandez	F	6-10	260	R-Sr.	Kingston, Jamaica/Princeton Day [Md.] Academy
15	Lexus Williams	G	6-0	160	R-So.	Chicago, Ill./Marist
21	Derrik Smits	C	7-1	235	Fr.	Zionsville, Ind./Zionsville
22	Nick Davidson	G	6-4	195	Jr.	Munster, Ind./Andrean
23	Jubril Adekoya	F	6-7	230	Jr.	Tinley Park, Ill./Andrew
25	Alec Peters	F	6-9	230	Jr.	Washington, Ill./Washington
30	Chandler Levingston Simo	n F	6-7	230	R-So.	Vernon Hills, Ill./Stevenson [UMKC]

## **Coaching Staff**

Head Coach: **Bryce Drew** (Valparaiso, 1998) – 5<sup>th</sup> season Assistant Coaches: **Roger Powell Jr.** – 5<sup>th</sup> season; **Luke Gore** – 14<sup>th</sup> season; **Matt Lottich** – 3<sup>rd</sup> season Director of Basketball Operations: **Luke Simons** – 1<sup>st</sup> season Strength and Conditioning Coach: **Derek Bol** - 4<sup>th</sup> season

#### **Pronunciation Guide**

Jubril Adekoya: juh-BRILL add-uh-KOY-uh Vashil Fernandez: va-SHEEL Shane Hammink: HAM-ink David Skara: SKAR-uh

**Tevonn Walker**: tuh-VONN (first syllable sounds like the Le in LeBron)

## Valpo Versus Green Bay

Date	Site	W/L	Score
Jan. 12, 2008	Valparaiso, Ind.	W	82-73
Feb. 7, 2008	Green Bay, Wis.	L(ot)	76-71
Mar. 4, 2008	Valparaiso, Ind.	W	75-67
Jan. 24, 2009	Valparaiso, Ind.	L	83-76
Feb. 18, 2009	Green Bay, Wis.	L	76-61
Jan. 2, 2010	Valparaiso, Ind.	L	64-58
Jan. 31, 2010	Green Bay, Wis.	W	84-79
Jan. 23, 2011	Valparaiso, Ind.	L	63-61
Feb. 21, 2011	Green Bay, Wis.	L(ot)	81-80
Dec. 31, 2011	Valparaiso, Ind.	Ŵ	90-87
Jan. 26, 2012	Green Bay, Wis.	L	75-60
Jan. 23, 2013	Valparaiso, Ind.	W	73-61
Mar. 2, 2013	Green Bay, Wis.	W	75-56
Mar. 9, 2013	Valparaiso, Ind.	W	70-69
Jan. 29, 2014	Valparaiso, Ind.	W	75-60
Feb. 20, 2014	Green Bay, Wis.	L	67-53
Jan. 23, 2015	Green Bay, Wis.	L	51-50
Feb. 13, 2015	Valparaiso, Ind.	W	63-59
Mar. 10, 2015	Valparaiso, Ind.	W	54-44
Jan. 16, 2016	Valparaiso, Ind.	W	85-70
Feb. 28, 2016	Green Bay, Wis.	W	70-68
1	•		

#### Only games since joining Horizon League listed

All-time series: Green Bay leads 28-24 At Valpo: Valpo leads 17-9 At Green Bay: Green Bay leads 18-6 At neutral sites: Tied 1-1

# Among the Horizon League Leaders

Individu	al Leaders (within	top 5)		
Keith Carter	Assist/TO Ratio	2nd	3.0	
Keith Carter	Assists	3rd	4.4	
Keith Carter	Steals	4th	1.6	
Vashil Fernandez	Blocked Shots	2nd	3.1	
Shane Hammink	Field Goal Pct.	4th	.538	
Alec Peters	Free Throw Pct.	2nd	.850	
Alec Peters	Rebounding	3rd	8.3	
Alec Peters	3-Point Pct.	3rd	.458	
Team	Leaders (within to	p 3)		
Scoring Defense		1st	61.0	
Scoring Margin		1st	+14.2	
Field Goal Pct. Defe	1st	.378		
3-Point Pct. Defense	1st	.327		
Rebounding Offense		1st	41.8	
Rebounding Margin		1st	+9.8	
Steals		2nd	7.0	
Free Throw Pct.		3rd	.722	
Blocked Shots		3rd	4.5	



## Men's Basketball Game Notes

Contact: AARON LEAVITT Aaron.Leavitt@valpo.edu Office: 219.464.6953 Cell: 219.476.6680 www.valpoathletics.com Valpo Sports Media Relations Athletics-Recreation Center 1009 Union Street Valparaiso IN 46383



## **Bryce Drew**

Head Coach
5th Season
120-47 overall and at Valpo
Valparaiso, 1998

A two-time Horizon League Coach of the Year, Bryce Drew was named head coach of the Valparaiso men's basketball program in May of 2011 and is in his fifth season at the helm of the program in 2015-2016.

Drew navigated perhaps his toughest coaching job during the 2014-2015 season, leading the Crusaders to the top of the league despite returning less than half his scoring from the previous year and losing his incumbent starting point guard to injury over the summer. The 2014-2015 campaign saw the Crusaders set a new program single-season record with 28 wins. Along

over the summer. The 2014-2015 campaign saw the Crusaders set a new program single-season record with 28 wins. Along the way, Valpo earned its third Horizon League regular season title and second league tournament crown in Drew's four seasons, earning Drew Coach of the Year honors for the second time, and returned to the NCAA Tournament for the second time in the last three years. He guided Alec Peters to a First Team All-League campaign, while also coaching the league's Defensive Player of the Year (Vashil Fernandez) and Sixth Man of the Year (Jubril Adekoya), as well as an All-Freshman selection (Tevonn Walker).

Drew reloaded the Valpo program entering the 2013-2014 campaign, as despite returning less than 25% of the scoring from the previous year's squad, the Crusaders won 18 games and earned their fourth consecutive postseason berth. Drew coached a First Team All-League and an All-District selection in Lavonte Dority, while a pair of members of the Crusaders' talented freshman class earned Horizon League All-Freshman Team accolades.

Drew guided the Crusaders to their second straight Horizon League regular season title during the 2012-2013 season and also led Valpo to its first Horizon League Championship crown, returning the Crusaders to the NCAA Tournament for the first time since 2004. Along the way, Valpo won a school-record 26 games, including a record 16 victories at the ARC and a Division I-best 10 true road victories. Drew guided four players who earned postseason honors from the Horizon League, including a pair of All-District honorees in Ryan Broekhoff and Kevin Van Wijk.

Drew led Valpo to 22 victories in his rookie season at the helm of the program, including a 14-4 mark in Horizon League play to capture the league regular season title by two games. He also guided the Crusaders to the Postseason NIT. Drew was honored as the Horizon League Coach of the Year for his efforts on the bench, while he coached two First Team All-League selections in Van Wijk and Broekhoff, the latter of whom was named the league Player of the Year and an Honorable Mention All-American.

Drew, the most decorated player in Crusader men's basketball history, spent the six seasons prior to his hiring as head coach as a member of the Valparaiso coaching staff, including the previous five years as associate head coach. Drew, who helped guide Valpo through their transition into a top-ten league in the Horizon League, became just the fourth new head coach of the Crusader men's basketball program in the last 31 years.

As a student-athlete, Drew cemented himself as the best player in Valparaiso men's basketball history. Drew, who arrived at Valpo after earning Indiana Mr. Basketball honors and being named Indiana Gatorade Player of the Year in 1994, began his career by garnering Mid-Continent Conference Newcomer of the Year and Mid-Con Tournament MVP honors as a freshman. Drew, a four time All-Conference honoree, shined during the conference tournaments, earning All-Tournament Team honors each of his four seasons and picking up three Mid-Continent Conference Tournament MVP awards. He was also twice decorated as Mid-Con Most Valuable Player, one of only four players to be so honored twice in their career. Drew's career culminated as a senior by being named a Third Team All-American by the Basketball Times.

Drew led the Crusaders to four Mid-Continent Conference regular season championships, four tournament titles and three trips to the NCAA Tournament. Drew, the career leader in points (2,142), three-point field goals (364) and assists (626) at Valpo, etched his name into the American consciousness in 1998 when he hit "The Shot" in the first round of the NCAA Tournament to beat Ole Miss. The play, in which Drew caught a tip pass from teammate Bill Jenkins off a full-court feed from Jamie Sykes, won Drew an ESPY award and gave Valpo its first NCAA Tournament win in school history, propelling the Crusaders to the Sweet Sixteen.

Drew also excelled internationally during his time on the court with the Crusaders, playing for the gold-medal winning Team USA at the World University Games in 1997. Following his collegiate career, Drew again made school history when the Houston Rockets drafted him with the 16th pick in the 1998 NBA Draft, the first time a Crusader had been chosen in the first round. Drew's NBA career lasted six seasons with the Rockets, Chicago Bulls, and Charlotte and New Orleans Hornets, with his best season coming in 2000-2001 when he started 41 games for the Bulls, averaging 6.3 points and 3.9 assists per game. A prolific shooter, Drew set a Hornet record when he connected on nine consecutive three-point attempts. He competed in the postseason twice as a pro, with Houston in 1999 and with Charlotte in 2002.

Over the course of his NBA career, Drew scored over 1,000 points and made 37% of his three-point attempts. In 1999, he was honored by the NBA with the Henry P. Iba Citizen Athlete Award for sportsmanship. Drew played alongside 12 NBA All-Stars during his time in the NBA, including three players who were named among the Top 50 NBA Players of All Time. He also played under a quintet of head coaches who have combined for five NBA Championship rings. Following his six seasons in the NBA, Drew played professionally overseas for a season, playing for Reggio Calabria (Italian Serie A) and Pamesa Valencia (Spanish Liga ACB) before returning to the States to join the Crusader coaching staff.

Drew is twice a member of the Valparaiso University Hall of Fame, as he was inducted as an individual in 2003 and as part of the 1997-1998 Sweet Sixteen team in 2009. He also has been honored as one of the 150 most influential people in Valparaiso University's 150 years.

Drew graduated from Valparaiso in 1998 with a bachelor's degree in sports management and a minor in business. He and his wife Tara reside in Valparaiso with their son, Bryson.



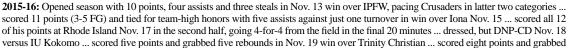
## Men's Basketball Game Notes

Contact: AARON LEAVITT Aaron.Leavitt@valpo.edu Office: 219.464.6953 Cell: 219.476.6680 www.valpoathletics.com

Valpo Sports Media Relations Athletics-Recreation Center 1009 Union Street Valparaiso IN 46383

# **#0 Keith Carter**

# Guard \* 6'1" \* 180 lbs. \* Senior Maywood, III. \* Proviso East [Saint Louis]





seven rebounds Nov. 22 at #25/rv Oregon ... finished with five points, five rebounds and game-high four assists in win at Oregon State Nov. 24 ... posted seven points, five rebounds and four assists at Ball State Nov. 28 ... scored 12 of his 14 points in the first half, helping Valpo to four-point halftime lead in win over Belmont Dec. 3 ... knocked down a pair of 3-pointers in scoring seven points at Indiana State Dec. 9 ... narrowly missed a double-double in win at Chicago State Dec. 11, finishing with nine points and nine assists ... set new career high for assists against the Cougars and also matched career best with four steals ... scored eight points and dished out seven assists in Dec. 19 win over Missouri State ... scored 16 points and handed out five assists Dec. 28 at Belmont ... paced the Crusaders with 15 points (5-8 FG; 3-5 3PT) and added four assists and three steals in Jan. 2 win over UIC ... tied for game-high honors with six assists and added nine points Jan. 8 in win at Oakland ... assisted on Valpo's first five baskets and finished with seven assists and seven points in win at Detroit Jan. 10 ... tallied eight points and four assists in Jan. 16 win over Green Bay ... matched season high with 16 points, hitting 4-of-5 3-pointers, in Jan. 24 win at Northern Kentucky ... finished with seven points, five rebounds and seven assists in win over Cleveland State Jan. 28 ... recorded 13 points, four rebounds and three assists Jan. 30 in win over Youngstown State ... set new career high with five steals and handed out eight assists in Feb. 3 win at UIC ... tied season high with team-best 16 points in Feb. 11 win over Northern Kentucky, including going 4-of-6 from 3-point range to match a career best ... scored 10 points and dished out six assists Feb. 13 versus Wright State ... tallied 13 points and seven assists in win over Oakland Feb. 19 while also blocking two shots ... posted 13 points, four rebounds, eight assists and five steals on Senior Day Feb. 21 against Detroit - matching his career high fo

2014-15: Appeared in 24 games as a junior, starting on 17 occasions ... averaged 8.4 points, 3.5 rebounds and a team-high 3.7 assists per game ... also added 30 steals, second best on the team ... scored in double figures on eight occasions ... led Valpo in assists 15 times ... posted 10 points on 4-of-5 shooting versus IU South Bend Nov. 19 ... set career high with seven assists in win over Arkansas-Pine Bluff on Nov. 21 ... matched career best with seven assists in win at Eastern Kentucky Dec. 3 ... scored 15 points in win over Drake to kick off Challenge in Music City Nov. 28 ... tallied a career-best four steals in win over Murray State the next night, a mark he would match against New Mexico (Dec. 6) and at IPFW (Dec. 20) ... scored 12 points and grabbed seven rebounds Dec. 10 versus Trinity International ... pulled down eight boards and dished out five assists in victory over Ball State Dec. 13 ... scored in double figures five straight games Dec. 20-Jan. 4, including season-best 18-point efforts at IPFW (Dec. 20) and Oakland (Jan. 2) ... went 7-of-11 from the field against the Mastodons, including a perfect 4-of-4 performance from 3-point range ... also connected on four triples against the Golden Grizzlies ... ended string of consecutive double-figure games with 15-point, 10-rebound double-double in win over Youngstown State Jan. 4, his first career double-double and a career-high rebounding effort ... also handed out four assists without a turnover against the Penguins ... missed 10 games due to injury suffered late in win over YSU, returning Feb. 15 at Milwaukee ... scored eight points, including career-best five free throws (5-6), grabbed seven rebounds and dished out six assists in win over Green Bay Mar. 10 in Horizon League title game ... recorded five assists against just one turnover in NCAA Tournament game against Maryland Mar. 20.

2013-14: Sat out first semester due to NCAA transfer regulations ... debuted for the Crusaders Dec. 21 against Southeastern, scoring eight points and handing out five assists ... appeared in each of the season's final 22 games, averaging 5.7 points and 2.3 assists per game ... connected at a 40% rate from 3-point range on the season ... scored career-high and team-best 19 points Jan. 2 in come-from-behind win over UIC, going 7-of-8 from the field ... scored in double figures three times on the year, also posting 10 points apiece at Oakland (Jan. 4) and against Milwaukee (Jan. 18) ... also grabbed season-best five rebounds at Oakland ... tallied at least four assists on six occasions, including a season-high six helpers versus Youngstown State (Feb. 22) ... registered seven points and five assists without committing a turnover in CIT game against Columbia Mar. 18.

2012-13 (Saint Louis): Appeared in three games for the Billikens as a freshman while dealing with an injury ... scored six points in 21 minutes against Eastern Illinois and three points in 14 minutes versus USC Upstate ... also saw action against Santa Clara ... transferred to Valpo prior to the start of the spring semester.

Prep: A four-year letterwinner for the Pirates ... runner-up for Illinois Mr. Basketball 2012 ... a first-team All-State honoree from both the Associated Press and Chicago Tribune as a senior ... helped lead Proviso East to a runner-up finish in the 4A state championship and a 32-1 record during his final season ... averaged more than 20 points and five assists

CAREER	HIGHS (at Valpo)
Points	19, UIC (1/2/14)
Rebounds	10, Youngstown St. (1/4/15)
Assists	9, at Chicago State (12/11/15)
Steals	5, twice (M.R. 2/23/16)
Blocks	2, Oakland (2/19/16)
FG Made	7, three times (M.R. 1/2/15)
3PT Made	4, five times (M.R. 2/26/16)
FT Made	5, twice (M.R. 11/14/15)

per game as a senior ... earned All-Conference honors his junior and sophomore seasons ... named MVP of the Proviso West Tournament his senior year after averaging more than 17 ppg during the four-game tourney ... played AAU basketball for Next Level Performance.

**Personal:** Keith is the son of Keith Carter Sr. and Rosalyn Martin ... major is sports management.

2015-16	SEASON HIGHS
Points	16, three times (M.R. 2/11/16)
Rebounds	7, at Oregon (11/22/15)
Assists	9, at Chicago State (12/11/15)
Steals	5, twice (M.R. 2/23/16)
Blocks	2, Oakland (2/19/16)
FG Made	6, three times (M.R. 2/19/16)
3PT Made	4, three times (M.R. 2/26/16)
FT Made	5, IPFW (11/13/15)



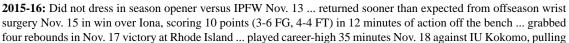
## Men's Basketball Game Notes


Contact: AARON LEAVITT Aaron.Leavitt@valpo.edu Office: 219.464.6953 Cell: 219.476.6680 www.valpoathletics.com

Valpo Sports Media Relations Athletics-Recreation Center 1009 Union Street Valparaiso IN 46383

# **#1 E. Victor Nickerson**

G/F \* 6'8" \* 185 lbs. \* R-Senior Atlanta, Ga. \* Norcross [Charlotte]





down career-best nine rebounds to go with four points ... finished with five points and three rebounds in Nov. 19 win over Trinity Christian ... scored seven points in 18 minutes off the bench in Nov. 24 win at Oregon State ... started for the first time this season Nov. 28 at Ball State, tying his career best with 16 points - all of which came in the second half ... also tallied five rebounds and four assists against the Cardinals ... scored nine points and grabbed six rebounds in Dec. 3 win over Belmont ... tied for team-high honors with 15 points in win at Indiana State Dec. 9, scoring all 15 points in the second half ... set a new career high with eight made free throws against the Sycamores while also grabbing seven rebounds ... missed three games Dec. 19-Jan. 2 due to injury ... returned to action Jan. 8 at Oakland ... played team-high 23 minutes in Jan. 18 win at Youngstown State, posting eight points and four rebounds ... handed out three assists in Jan. 28 win over Cleveland State ... set a new career high with five assists Jan. 30 in home victory over Youngstown State ... did not travel to Feb. 16 game at Cleveland State due to injury ... tallied seven points, five of which came on free throws, three rebounds and two steals in Feb. 19 win over Oakland ... made first start of league play Feb. 21 in win over Detroit on Senior Day ... scored seven points at Green Bay in Feb. 28 win.

2014-15: Appeared in 33 games in his first season in a Crusader uniform ... started each of the season's final 17 games ... averaged 6.2 points per game ... second on the team with 64 assists ... scored in double figures five times ... led Valpo in scoring three times and in assists on eight occasions ... posted strong effort in second game for the Crusaders at Missouri on Nov. 16, playing 17 minutes off the bench and scoring a team-high 12 points (4-5 FG; 3-3 FT) ... handed out four assists in win over Maine Nov. 23, a season-high mark he would match against Goshen (Dec. 21) and in the Horizon League Championship semifinal win versus Cleveland State (Mar. 7) ... hit 4-of-5 field goal attempts for eight points in just 11 minutes in win over Portland Nov. 30 ... grabbed a season-best six rebounds in back-to-back games Dec. 20 at IPFW and Dec. 21 against Goshen ... scored 10 points and grabbed five boards in nationally-televised league showdown at Green Bay Jan. 23 .... scored 10 points again Jan. 31 at UIC ... set a season best with 16 points in home win over Oakland Feb. 8, going 7-of-11 from the floor ... named to the Horizon League All-Tournament Team after scoring 11 points in title game win over Green Bay Mar. 10 ... locked down on defense in the tournament as well, helping to limit Trey Lewis and Keifer Sykes to a combined 24 points on 29 field goal attempts ... scored eight points in NCAA Tournament game against Maryland Mar. 20 ... member of Horizon League Academic Honor Roll.

2013-14: Sat out season due to NCAA transfer regulations ... retained two seasons of eligibility.

**Charlotte:** Appeared in 30 games for the 49ers as a sophomore in 2012-13 ... made 15 starts ... averaged 5.8 points and 2.6 rebounds per game ... scored a career-high 18 points and grabbed a career-best nine rebounds at St. Bonaventure, one of five double-figure scoring efforts on the season ... played in 30 games as a freshman in 2011-12, averaging nearly 17 minutes per game.

**Prep:** A four-year letterwinner for the Blue Devils ... led Norcross to Georgia 5A state title as a senior ... an Honorable Mention All-State selection, as well as First Team All-Metro and First Team All-County honors ... led team with 15 points in state title game victory ... also helped squad to state championship as a freshman in 2008, as well as quarterfinal appearances as a sophomore and as a junior ... appeared in ESPN's Top 100 ranking of players in his class; was ranked as 17th-best small forward in the nation.

CAREER	HIGHS (at Valpo)
Points	16, twice (M.R. 11/28/15)
Rebounds	9, IU Kokomo (11/18/15)
Assists	5, Youngstown St. (1/30/16)
Steals	2, 10 times (M.R. 12/9/15)
Blocks	2, Youngstown St. (1/4/15)
FG Made	7, Oakland (2/8/15)
3PT Made	2, vs. Maryland (3/20/15)
FT Made	8, at Indiana St. (12/9/15)

**Personal:** E. Victor is the son of Stephanie Nickerson ... earned bachelor's degree in digital media in May of 2015 ... currently working towards master's degree in sports administration.

2015-16 SEASON HIGHS			
Points	16, at Ball St. (11/28/15)		
Rebounds	9, IU Kokomo (11/18/15)		
Assists	5, Youngstown St. (1/30/16)		
Steals	2, four times (M.R. 12/9/15)		
Blocks	1, twice (M.R. 1/28/16)		
FG Made	4, twice (M.R. 12/4/15)		
3PT Made	1, five times (M.R. 1/18/16)		
FT Made	8. at Indiana St. (12/9/15)		



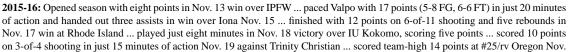
## Men's Basketball Game Notes

Contact: AARON LEAVITT Aaron.Leavitt@valpo.edu Office: 219.464.6953 Cell: 219.476.6680 www.valpoathletics.com

Valpo Sports Media Relations Athletics-Recreation Center 1009 Union Street Valparaiso IN 46383

# #2 Tevonn Walker

# Guard \* 6'2" \* 200 lbs. \* Sophomore Montreal, Quebec, Canada Vanier College





22 ... tied for team-high honors in Nov. 24 win at Oregon State, scoring 15 points while adding four rebounds and two steals ... missed four games Nov. 28-Dec. 11 due to injury ... returned to action in Dec. 19 win over Missouri State, setting season bests with 18 points and six rebounds ... matched career high with three 3-pointers made against the Bears ... scored 13 points, all in the second half, Dec. 28 at Belmont ... posted new career best with five assists and tied season high with six rebounds in Jan. 2 win over UIC ... set new career high with 24 points Jan. 8 in win at Oakland, going 6-of-8 from 3-point range to double previous career best for 3-pointers made ... also pulled down season-best seven rebounds in the win over the Golden Grizzlies ... scored 21 points in Jan. 10 win at Detroit, going 6-of-14 from the floor and 8-of-10 from the foul line ... matched career best for free throws made against the Titans ... became first Valpo player on the season to score 20+ points in back-to-back games ... scored 11 points and grabbed six rebounds in Jan. 14 win over Milwaukee ... tallied season highs with nine rebounds and three steals in Jan. 18 win at Youngstown State ... scored 10 points and grabbed four rebounds in Jan. 24 win at Northern Kentucky ... finished with seven points, four rebounds and three assists in home win over Youngstown State Jan. 30 ... scored 13 points and grabbed five rebounds in Feb. 16 win at Cleveland State ... registered 10 points and five rebounds in win over Oakland Feb. 19 ... came off bench for first time in league play Feb. 21 in win over Detroit, posting six points, three rebounds and three assists.

2014-15: Appeared in all 34 games in his freshman season at Valpo, making 33 starts ... named to the Horizon League All-Freshman Team ... averaged 10.3 points and 3.4 rebounds per game ... ranked third on the team in scoring and led the Crusaders with 37 steals ... finished the season 14th in the league in steals, 15th in free throw percentage and 20th in scoring ... scored in double figures 19 times ... led Valpo in scoring three times and in assists on seven occasions ... opened career with 16-point effort in win over East Tennessee State Nov. 14, going 8-of-8 from the free throw line ... posted season-high four steals Nov. 21 against Arkansas-Pine Bluff, a mark he matched Feb. 15 at Milwaukee ... scored 16 points in just 17 minutes of action in win over Maine Nov. 23 ... recorded season-best four assists in back-to-back games Dec. 20 at IPFW and Dec. 21 versus Goshen ... poured in season-high 22 points at Oakland in Horizon League opener Jan. 2, going 8-of-13 from the field ... named Horizon League Freshman of the Week Jan. 5 ... pulled down a Valpo season-best 13 rebounds at Green Bay Jan. 23 ... scored in double figures in six consecutive games Jan. 26-Feb. 15 ... scored 19 points in league win over Detroit Feb. 4 ... led Valpo with 20 points in home win over Green Bay Feb. 13 ... capped streak of six straight games in double figures Feb. 15 at Milwaukee with 12 points and six rebounds ... two of his points against the Panthers came on a fast-break dunk over Milwaukee's 6'10" JJ Panoske, a play which ranked #9 on SportsCenter's Top 10 Plays of the Day ... named league Freshman of the Week for a second time Feb. 16, as well as the Lou Henson Award National Player of the Week ... closed the regular season by scoring 11 points, hitting all four of his field goal attempts in regular season title-clinching win at Cleveland State Feb. 27 ... matched season high with three 3-pointers in the NCAA Tournament against Maryland Mar. 20, finishing with 14 points.

Prep: Most recently played for Vanier College ... one of just ten players named to the CCAA All-Canadian Team in 2013-14 ... ranked eighth in his class by Hoopstars Canada and tenth by North Pole Hoops ... named RSEQ Player of the Year last year and repeated as a member of the RSEQ First Team All-Star squad ... teamed up with fellow Crusader Max Joseph to lead 2013-14 Cheetahs to a 16-2 record in the regular season and the RSEQ league championship ... Vanier went on to win Provincial Championship as well and advanced to bronze medal match at CCAA National Championship ... led the league and ranked 14th nationally, averaging 20.8 points per game ... finished fourth in the league with 2.6 steals/game as well ... averaged 16.4 points/game, fourth-best in the league, in 2012-13 ... helped Vanier to seventh-place finish nationally in 2011-12 ... named team MVP each of his final two seasons ... previously played at Lauren Hill Academy, where he was team MVP and helped to three straight championships ... also played football, where he was an All-League running back ... played AAU for Brookwood Elite (2012-2013) and Red Rush (2009-2011).

Personal: Tevonn is the son of Alicea Walker ... major is marketing with a computer science minor.

	CAREER HIGHS
Points	24, at Oakland (1/8/16)
Rebounds	13, at Green Bay (1/23/15)
Assists	4, twice (M.R. 12/21/14)
Steals	4, twice (M.R. 2/15/15)
Blocks	1, six times (M.R. 2/13/16)
FG Made	8, at Oakland (1/2/15)
<b>3PT Made</b>	6, at Oakland (1/8/16)
FT Made	8, twice (M.R. 1/10/16)

2015-16 SEASON HIGHS				
Points	24, at Oakland (1/8/16)			
Rebounds	9, at Youngstown St. (1/18/16)			
Assists	5, UIC (1/2/16)			
Steals	3, at Youngstown St. (1/18/16)			
Blocks	1, three times (M.R. 2/13/16)			
FG Made	7, twice (M.R. 1/8/16)			
3PT Made	6, at Oakland (1/8/16)			
FT Made	8, at Detroit (1/10/16)			

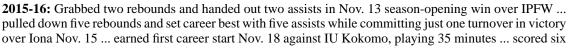


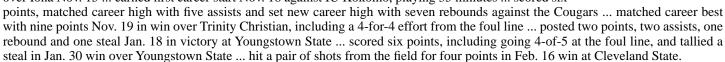


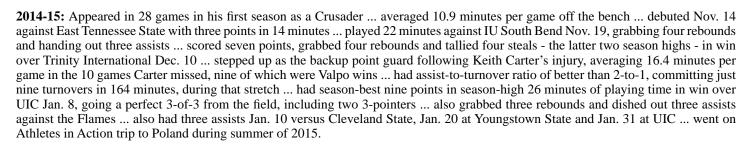
Contact: AARON LEAVITT Aaron.Leavitt@valpo.edu Office: 219.464.6953 Cell: 219.476.6680 www.valpoathletics.com Valpo Sports Media Relations Athletics-Recreation Center 1009 Union Street Valparaiso IN 46383

# #3 Max Joseph

# Guard \* 6'1" \* 210 lbs. \* Sophomore Montreal, Quebec, Canada Vanier College







**Prep:** Joined forces with fellow Crusader Tevonn Walker at Vanier College last year ... helped Cheetahs to a 16-2 record in the regular season and the RSEQ league championship ... Vanier went on to win Provincial Championship as well and advanced to bronze medal match at CCAA National Championship ... earned First Team All-Star honors at the national tournament ... a RSEQ Second Team All-Star ... averaged 10 points, 5.9 rebounds and 3.4 assists per game, the latter mark ranking fifth in the league ... led league in assist/turnover ratio and ranked second in free throw percentage (76.4%) ... won Provincial title as well in 2012 while at Ahuntsic and helped squad to fifth-place finish nationally ... previously played for the Parc Ex Knights ... ranked 22nd in his class nationally by North Pole Hoops ... played AAU basketball for Brookwood Elite.

**Personal:** Max is the son of Nadege Joseph ... undecided on major.

CAREER HIGHS	
Points	9, twice (M.R. 11/19/15)
Rebounds	7, IU Kokomo (11/18/15)
Assists	5, twice (M.R. 11/18/15)
Steals	4, Trinity International (12/10/14)
Blocks	1, three times (M.R. 1/31/15)
FG Made	3, twice (M.R. 1/8/15)
<b>3PT Made</b>	2, UIC (1/8/15)
FT Made	4, twice (M.R. 1/30/16)

2015-16 SEASON HIGHS	
Points	9, Trinity Christian (11/19/15)
Rebounds	7, IU Kokomo (11/18/15)
Assists	5, twice (M.R. 11/18/15)
Steals	3, Iona (11/15/15)
Blocks	
FG Made	2, three times (M.R. 2/16/16)
3PT Made	1, twice (M.R. 11/19/15)
FT Made	4, twice (M.R. 1/30/16)

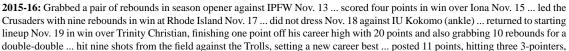


## Men's Basketball Game Notes

Contact: AARON LEAVITT Aaron.Leavitt@valpo.edu Office: 219.464.6953 Cell: 219.476.6680 www.valpoathletics.com Valpo Sports Media Relations Athletics-Recreation Center 1009 Union Street Valparaiso IN 46383

# **#5 Darien Walker**

# Guard \* 6'3" \* 220 lbs. \* Senior Chicago, III. \* Simeon [John A. Logan/Arizona Western]





and tallied a career-best three steals Nov. 22 at #25/rv Oregon ... paced Crusaders with eight rebounds Nov. 28 at Ball State ... scored 12 points and grabbed three rebounds Dec. 9 in win at Indiana State ... knocked down four 3-pointers for 12 points in win Dec. 11 at Chicago State ... also handed out four assists against the Cougars ... hit a pair of triples in six-point, four-rebound effort in Dec. 19 victory over Missouri State ... scored 11 points off the bench Jan. 2 in league-opening win over UIC ... chipped in eight points and seven rebounds Jan. 8 in win at Oakland ... scored seven second-half points in Jan. 10 win at Detroit ... knocked down a pair of first-half 3-pointers in Jan. 14 win over Milwaukee ... narrowly missed a double-double in win over Green Bay Jan. 16, finishing with 10 points and nine rebounds off the bench ... drained four first-half 3-pointers, going 4-of-5 from downtown in sharing for team-high honors with 18 points in win at Youngstown State Jan. 18 ... connected on five first-half 3-pointers, scoring 15 of Valpo's 25 first-half points, and finished with team-high 17 points at Wright State Jan. 22 ... scored 12 points and grabbed five rebounds in return to Chicago Feb. 6 in win at UIC ... registered 12 points and five rebounds for the second straight game in Feb. 11 win over Northern Kentucky ... scored 10 points in just 14 minutes Feb. 13 against Wright State ... started on Senior Day in Feb. 21 win over Detroit, finishing with seven points and four rebounds ... scored 10 key first half-point en route to a 15-point, seven-rebound effort off the bench in overtime win at Milwaukee Feb. 26 ... went 3-for-4 from 3-point range against the Panthers ... finished with eight points and five rebounds Feb. 28 at Green Bay.

2014-15: Appeared in all 34 games in his first season as a Crusader, starting on 29 occasions ... national finalist for the Riley Wallace Award, presented annually to the nation's top first-year transfer player ... averaged 10.7 points and 4.6 rebounds per game ... ranked second on the team in scoring and third in rebounding, and was among the top-20 in the Horizon League in both categories ... finished year 11th in the league in 3-point percentage (36.1%) ... scored in double figures 21 times ... led Valpo in scoring four times, in rebounding in six games and in assists on seven occasions ... opened career at Valpo with a bang, scoring 20 points and grabbing eight rebounds in a win over East Tennessee State on Nov. 14 ... went 5-of-7 from downtown in the season-opening win, a season-high for made triples ... scored in double figures in all three of Valpo's wins at the Challenge in Music City Nov. 28-30, earning All-Tournament Team honors ... averaged 16.7 points per game in the three victories, shooting better than 54% from the floor and hitting eight 3-pointers ... led Valpo with 19 points in the tournament-opening win over Drake Nov. 28 ... hit 4-of-5 3-point attempts the next night en route to 18 points in a rout of Murray State ... grabbed nine rebounds in win over Goshen Dec. 21 ... handed out season-best seven assists Dec. 29 at James Madison in winning effort ... went 7-of-8 from the foul line down the stretch in Horizon League win over Youngstown State Jan. 4, finishing with 12 points and eight rebounds ... scored in double figures six straight games Jan. 2-20 ... posted first double-double as a Crusader Jan. 31 at UIC, going for 11 points and 12 rebounds ... scored the net for season-high 21 points versus Detroit Feb. 4, a mark he would match at Detroit on Feb. 25 ... over last seven games of regular season, averaged 15 points per game on 48.5% shooting from the 3-point line ... posted 18 points on 6-of-9 shooting in win at Milwaukee Feb. 15 ... closed out regular season with 13 points and eight rebou

2013-14 (John A. Logan): A First Team All-Region 24 and First Team All-Conference selection ... ranked among team leaders, averaging 13.4 points and 5.5 rebounds per game ... shot at a 50% clip from the floor and 77.4% from the foul line ... helped team to 20-win season.

2012-13 (Arizona Western): Averaged 11.1 points and 4.4 rebounds per game ... helped AWC to 25 victories and a spot in the nation's top-25.

**Prep:** A two-year letterwinner for the Wolverines ... helped the Chicago Public League powerhouse to back-to-back Illinois class 4A state titles ... played AAU basketball for Meanstreets (2009-2010), Warriors (2008) and Chicago Hawks (2007).

Personal: Darien is the son of Felton and Ruby Walker ... major is communication.

CAREER HIGHS (at Valpo)	
Points	21, twice (M.R. 2/25/15)
Rebounds	12, at UIC (1/31/15)
Assists	7, at James Madison (12/29/14)
Steals	3, at Oregon (11/22/15)
Blocks	2, Youngstown St. (1/4/15)
FG Made	9, Trinity Christian (11/19/15)
<b>3PT Made</b>	5, twice (M.R. 1/22/16)
FT Made	7, Youngstown St. (1/4/15)

2015-16 SEASON HIGHS	
2013-	10 SEASON HIGHS
Points	20, Trinity Christian (11/19/15)
Rebounds	10, Trinity Christian (11/19/15)
Assists	4, at Chicago St. (12/11/15)
Steals	3, at Oregon (11/22/15)
Blocks	1, three times (M.R. 1/8/16)
FG Made	9, Trinity Christian (11/19/15)
3PT Made	5, at Wright St. (1/22/16)
FT Made	5, Green Bay (1/16/16)



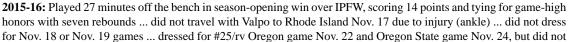


Contact: AARON LEAVITT Aaron.Leavitt@valpo.edu Office: 219.464.6953 Cell: 219.476.6680 www.valpoathletics.com

Valpo Sports Media Relations Athletics-Recreation Center 1009 Union Street Valparaiso IN 46383

# **#10 David Skara**

# Forward \* 6'8" \* 205 lbs. \* Sophomore Zadar, Croatia Ekonomska Skola Zadar





play in either contest ... returned to action Nov. 28 at Ball State, but played just three minutes, handing out an assist ... saw 26 minutes off the bench in Dec. 3 win over Belmont, scoring seven points and grabbed five rebounds ... pulled down pair of offensive rebounds on single possession with under two minutes to play against the Bruins, going back up and converting a 3-point play following the second board ... scored 12 points on 4-of-6 shooting off the bench in Dec. 9 win at Indiana State ... went 5-of-6 from the floor for 13 points and added five rebounds Dec. 28 at Belmont ... made first start of season Jan. 2 in win over UIC, scoring nine points ... matched career high and tied for game-high honors with six assists to go with nine points in Jan. 8 win at Oakland ... finished with 10 points (4-6 FG) and five rebounds in Jan. 10 victory at Detroit ... went 4-for-6 from the field for eight points Jan. 14 in home win over Milwaukee ... tallied eight points as well in the Jan. 16 win over Green Bay ... contributed four points, six rebounds and three assists in Jan. 18 win at Youngstown State ... tallied 10 points and grabbed three offensive boards in Jan. 28 win over Cleveland State ... posted seven points, five rebounds and three assists Feb. 15 versus Wright State ... knocked down a pair of 3-pointers as part of a 9-point, 3-assist effort at Cleveland State in Feb. 16 victory ... injured early in Feb. 19 game against Oakland, did not dress for Feb. 21, 26 or 28 games.

2014-15: Appeared in all 34 games for the Crusaders as a freshman, making the majority of his appearances off the bench ... earned one start, making first career starting appearance Dec. 10 against Trinity International ... averaged 5.4 points and 3.2 rebounds per game as a rookie ... tied for third on the team in both assists (60) and blocked shots, and ranked second with an .809 free throw percentage ... scored in double figures on eight occasions ... led Valpo in scoring twice, rebounding three times and assists in five games ... earned All-Tournament Team honors at the Horizon League Champion-ship as he led Valpo with 12 points in its 54-44 title game win over Green Bay ... went 5-for-8 from the floor in the win over the Phoenix and hit a pair of 3-pointers ... debuted Nov. 14 against East Tennessee State with 11 points and five rebounds in 15 minutes off the bench ... scored season-best 17 points and also handed out a season-high six assists without committing a turnover in Nov. 19 win over IU South Bend ... grabbed a season-high nine rebounds in win at Eastern Kentucky Dec. 3 ... scored 11 points in his start against Trinity International ... filled up stat sheet in win over Goshen Dec. 21, posting nine points, seven rebounds and four assists ... grabbed seven rebounds in Horizon League win at Wright State Jan. 17 ... scored 14 points on 4-of-5 shooting from the field and a perfect 5-of-5 effort from the foul line Jan. 26 in win over Milwaukee ... played a season-high 29 minutes in win over Oakland Feb. 8, scoring 14 points to match his season high within league play ... handed out four assists without committing a turnover in NCAA Tournament game against Maryland Mar. 20.

**Prep:** Attended Ekonomska Skola Zadar in Croatia ... represented Croatia at the 2012 FIBA U17 World Championship, helping team capture bronze medal ... appeared in four games at the U17 World Championship, scoring ten points and grabbing five rebounds in a win over South Korea ... played final prep season for Don Bosco Prep (formerly MEPBA) in Indiana, averaging 16 points and eight rebounds per game.

Personal: David is the son of Mladen and Slavica Skara ... major is international business.

CAREER HIGHS	
Points	17, IU South Bend (11/19/14)
Rebounds	9, at Eastern Kentucky (12/3/14)
Assists	6, twice (M.R. 1/8/16)
Steals	3, Detroit (2/4/15)
Blocks	2, four times (M.R. 11/13/15)
FG Made	6, IU South Bend (11/19/14)
<b>3PT Made</b>	2, seven times (M.R. 2/16/16)
FT Made	5, Milwaukee (1/26/15)

2015-16 SEASON HIGHS	
Points	14, IPFW (11/13/15)
Rebounds	7, IPFW (11/13/15)
Assists	6, at Oakland (1/8/16)
Steals	1, 10 times (M.R. 2/16/16)
Blocks	2, IPFW (11/13/15)
FG Made	5, twice (M.R. 12/28/15)
3PT Made	2, three times (M.R. 2/16/16)
FT Made	4, twice (M.R. 1/8/16)



## Men's Basketball Game Notes

Contact: AARON LEAVITT Aaron.Leavitt@valpo.edu **Office:** 219.464.6953 **Cell:** 219.476.6680 www.valpoathletics.com

Valpo Sports Media Relations Athletics-Recreation Center 1009 Union Street Valparaiso IN 46383

# **#11 Shane Hammink**

# Guard \* 6'7" \* 210 lbs. \* R-Junior Millingen aan de Rijn, Netherlands Oakley College [LSU]

**2015-16:** Debuted Nov. 13 against IPFW, scoring 10 points, including a 6-of-8 effort from the foul line ... exploded for 16 points in just 18 minutes off the bench in win over Iona Nov. 15 ... went 4-of-6 from the floor, including two 3-pointers, and 6-of-8 from the foul line for the second straight game ... also tied for team-high honors with seven rebounds ...



did not dress for Nov. 18 or Nov. 19 games (suspension) ... scored 10 points and handed out a team-high four assists Nov. 22 at #25/rv Oregon ... shot 6-of-9 from the field in tying for team-high honors with 15 points Nov. 24 in win at Oregon State ... also grabbed six rebounds against the Beavers ... threw down a trio of monster dunks in first half to spark Valpo to nine-point halftime lead at OSU ... tallied four points, three rebounds and two assists in win at Indiana State Dec. 9 ... posted seven points and four rebounds and tied season-high with three steals Dec. 11 in win at Chicago State ... went 7-of-11 from the field for team-high 19 points off the bench Dec. 28 at Belmont ... scored 13 points in 22 minutes in league-opening win over UIC Jan. 2 ... posted nine points and four rebounds in win over Milwaukee Jan. 14 ... went 4-for-5 from the floor and from the foul line for 12 points in Jan. 16 victory against Green Bay ... scored 14 points in 21 minutes off the bench Jan. 26 in win at Northern Kentucky ... knocked down a pair of 3-pointers in 10-point, three-assist effort Jan. 28 in victory against Cleveland State ... hit 5-of-6 from the field, including pair of 3-pointers, in 12-point performance Feb. 11 in win over Northern Kentucky ... also handed out a season-best five assists against the Norse ... made first start as a Crusader in Feb. 16 win at Cleveland State ... posted 11 points and three assists in Feb. 19 win over Oakland ... went 5-of-7 from the floor, including a perfect 3-of-3 mark from 3-point range, for 14 points in Feb. 21 victory against Detroit ... tallied 12 points on 5-of-7 shooting inside the arc in overtime win at Milwaukee Feb. 26 ... scored 11 points, knocking down game-winning 3-pointer with 2.2 seconds to play, in Feb. 28 win at Green Bay.

2014-15: Sat out season as a redshirt ... maintained two seasons of eligibility.

**Summer of 2014:** Key component of the Netherlands' team at Division B of the FIBA U20 European Championship ... averaged 10.9 points and a team-best 6.0 rebounds per game as the Dutch went 5-1 in group play at the tournament ... later received his first call-up to the Dutch senior squad as the team prepared for European Championship qualifiers ... made his senior international debut in a friendly against the Czech Republic in early August, chipping in six points and six rebounds.

**International:** Has worked his way up through the Netherlands' youth teams over the years ... played for the Oranje at the U16 European Championship in 2009 (10.9 ppg, 6.3 rpg) and 2010 (17.8 ppg, 8.9 rpg) ... moved up to the U18 European Championship squad in 2011 (12.7 ppg, 7.3 rpg) and 2012 (11.5 ppg, 7.4 rpg) ... made his mark playing for the Canarias Basketball Academy, as he was named Tournament MVP at the 2012 U23 Tournament in Tourcoing, France, averaging 14 points per game ... also was tabbed Best Defensive Player at the 2012 Nike Euroleague International Junior Classification Tournament in Kaunas, Lithuania.

LSU: Appeared in 47 games over his two seasons with the Tigers, scoring 74 points and grabbing 64 rebounds ... scored in double figures twice.

**Personal:** Shane is the son of Geert and Rhonda Hammink ... father was drafted in the first round (26th overall) by the Orlando Magic in the 1993 NBA Draft ... father played 11 years of professional basketball, including stints with the Magic and Golden State Warriors.

2015-16 SEASON HIGHS		
Points	19, at Belmont (12/28/15)	
Rebounds	7, Iona (11/15/15)	
Assists	5, Northern Kentucky (2/11/16)	
Steals	3, twice (M.R. 12/11/15)	
Blocks	1, three times (M.R. 1/24/16)	
FG Made	7, at Belmont (12/28/15)	
3PT Made	3, twice (M.R. 2/28/16)	
FT Made	6. twice (M.R. 11/15/15)	



## Men's Basketball Game Notes

Contact: AARON LEAVITT Aaron.Leavitt@valpo.edu Office: 219.464.6953 Cell: 219.476.6680 www.valpoathletics.com Valpo Sports Media Relations Athletics-Recreation Center 1009 Union Street Valparaiso IN 46383

## #14 Vashil Fernandez

# Center \* 6'10" \* 260 lbs. \* R-Senior Kingston, Jamaica Princeton Day [Md.] Academy

2015-16: Scored four points and grabbed three rebounds in 19 foul-plagued minutes in season-opening win over IPFW Nov. 13 ... rejected seven shots in Nov. 15 win over IPFW, one off his own single-game program record, and tied for team-high honors with seven rebounds ... matched career best with six field goals made, scoring 12 points in Valpo's win at Rhode Island Nov. 17 ... dressed for Nov. 18 game versus IU Kokomo, but DNP-CD ... returned to starting lineup Nov. 19 in win over Trinity Christian, posting double-double with 11 points (5-6 FG) and 10 rebounds ... led Crusaders with seven rebounds and four blocked shots at #25/rv Oregon



Nov. 22 ... scored seven points at Ball State Nov. 28 ... paced all players with eight rebounds in Dec. 3 win over Belmont ... grabbed eight rebounds Dec. 28 at Belmont ... set season high with 13 rebounds and blocked six shots in Horizon League opener against UIC Jan. 2 ... led all players with 12 rebounds and daded nine points and three blocked shots in win at Oakland Jan. 8 ... finished with seven rebounds and three blocked six in 19 foul-plagued minutes in Jan. 10 win at Detroit ... hit his first six shots from the floor, leading the Crusaders in scoring a season-best 14 points Jan. 14 in win over Milwaukee ... also tied for team-high honors with nine rebounds against the Panthers ... went 6-for-7 from the field for the second straight game, posting a double-double with 13 points and 11 rebounds in Jan. 16 win over Green Bay ... also blocked five shots against the Phoenix ... named Horizon League Player of the Week for his efforts against Milwaukee and Green Bay ... recorded second consecutive double-double Jan. 18 in victory at Youngstown State with 10 points and 12 rebounds ... pulled down 11 rebounds in win at Northern Kentucky Jan. 24 ... posted eight points, eight rebounds and five blocked shots in Jan. 28 win over Cleveland State ... tied season best with 13 rebounds and scored 11 points for a double-double in Jan. 30 win over Youngstown State ... set Valpo's career blocked shots record with second rejection at UIC Feb. 6, breaking Raitis Grafs' mark of 228 blocks ... finished win over the Flames with eight points, nine rebounds and six blocks ... tallied six more blocks next time out in win over Northern Kentucky Feb. 11 ... rejected six more shots Feb. 16 in win at Cleveland State ... recorded five dunks in 13-point, six-rebound, three-block effort in Feb. 19 win over Oakland ... celebrated Senior Day win over Detroit Feb. 21 with eight points (2-3 FG, 4-4 FT), nine rebounds and five blocks ... tallied five more blocked shots in win at Green Bay in Feb. 28 regular season finale.

2014-15: Appeared in all 34 of Valpo's games, starting 32 times ... named Horizon League Defensive Player of the Year ... blocked a program single-season record 98 shots ... averaged 2.9 blocked shots/game, good for 11th in the nation ... posted a block percentage of 12.97%, ranking sixth nationally ... also set Valpo's single-game blocked shots record, breaking a mark which he had shared, by rejecting eight shots against Goshen on Dec. 21 ... ranks second in Valpo history through three seasons in career blocks, having tallied 170 career rejections - 58 shy of the record ... averaged 6.9 points and 5.9 rebounds per game as well ... ranked seventh in the Horizon League in rebounding and tied for third in offensive rebounding (2.3/game) ... connected at a 56.4% clip from the field ... scored in double figures on seven occasions ... paced Valpo in scoring twice and in rebounding nine times ... blocked multiple shots in 28 of his 34 games, including four or more 11 times ... posted a double-double in win over IU South Bend Nov. 19, registering 13 points and 10 rebounds ... scored 11 points and blocked five shots in victory Nov. 21 over Arkansas Pine Bluff ... closed out the Central Michigan Tournament two days later with six points, six protations, six blocks and four steals in win against Maine ... named to All-Tournament Team at CMU for his efforts against UAPB and Maine ... grabbed 10 rebounds to close Challenge in Music City against Portland Nov. 30 ... went a perfect 6-for-6 from the floor for 12 points in win at Eastern Kentucky Dec. 3 ... tallied six blocked shots Dec. 20 in win at IPFW, less than 24 hours before his record-setting performance against Goshen ... pulled down a season-best 13 rebounds in Horizon League win over Youngstown State Jan. 4 ... scored a season-high 15 points on a perfect 6-of-6 effort from the field the next time out, Jan. 8 in win over UIC ... approached double-double against the Flames with eight rebounds while also blocking four shots ... approached double-double again in victory

2013-14: Appeared in all 34 games for the Crusaders, starting 17 times ... started 15 of Valpo's 16 Horizon League games ... averaged 4.3 points and 5.1 rebounds per game ... led Valpo in rebounding nine times ... tallied 58 blocked shots, fourth-most in a single season in Crusader history ... ranked third in the league with 1.7 blocks/game ... averaged 2.4 blocks/game within league play, second-most among Horizon League players ... shot 57.8% from the floor on the season ... registered at least three blocks on nine occasions, including a program record-tying seven rejections Jan. 25 at UIC ... opened season with career-high 14-point effort in win over Murray State (Nov. 8) ... pulled down eight rebounds Nov. 10 versus North Park ... registered first career double-double Nov. 30 versus Cincinnati Christian, tallying 11 points and 12 rebounds ... registered double-double at East Tennessee State Dec. 29, playing a career-high 31 minutes and finishing with 10 points and a career-best 14 rebounds ... eight of his 14 rebounds at ETSU came on the offensive glass ... blocked five shots and grabbed seven rebounds Jan. 10 against Wright State ... tallied eight rebounds in win over Youngstown State Feb. 22 ... shot perfect 4-for-4 from the floor for 10 points at Wright State Feb. 25 ... tallied nine points and seven rebounds, including six offensive, Mar. 18 in CTT game versus Columbia ... member of Horizon League Academic Honor Roll.

2012-13: Made 27 appearances off the bench in his first year playing for the Crusaders ... scored 30 points and grabbed 38 rebounds on the season ... averaged one blocked shot per 11 minutes of playing time ... opened Crusader career with five points, including a pair of dunks, and three rebounds in win over Georgia Southern Nov. 9... blocked season-high four shots in front of a national TV audience against Northern Illinois Nov. 13 ... blocked two shots in win at Kent State Nov. 18... grabbed five rebounds at Saint Louis Dec. 2 ... set season high with six rebounds in victory over Purdue Calumet Dec. 22, a mark lewould match in just 10 minutes in BracketBusters win over Eastern Kentucky Feb. 23 ... combined to go 5-of-7 from the floor, including three dunks, in wins over Milwaukee Jan. 12 and Feb. 1 ... blocked two shots apiece in back-to-back league games against Milwaukee and UIC in early February ... named to the NABC Honors Court ... member of Horizon League Academic Honor Roll.

2011-12: Sat out his first season at Valparaiso.

International: Made senior international debut for Jamaica at 2012 FIBA Central American and Caribbean Basketball Championship (Centrobasket) ... helped Jamaica to bronze medal, the country's top-ever finish at the tournament ... also played for Jamaica at 2013 FIBA Americas Championship (the country's first-ever trip to the tournament) and 2014 Centrobasket ... has traveled with Athletes in Action squads to New Zealand and China.

Prep: Concluded high school career at Princeton Day Academy in Maryland ... came on strong later in the season, posting a double-double over the second half of the year while also registering nearly five blocks per game ... helped Princeton Day to National Christian Schools Athletics Association (NCSAA) regional title ... previously played at Calabar H.S. in Jamaica ... averaged nearly a triple-double in points, rebounds and blocked shots ... led conference during 2009-10 season in both rebounds and blocked shots ... one of the founding players of the Jamaica Basketball Academy ... academically, ranked first in class in both 2008-09 and 2009-10.

	CAREER HIGHS
Points	15, UIC (1/8/15)
Rebounds	14, at East Tennessee St. (12/29/13)
Assists	2, five times (M.R. 1/22/16)
Steals	4, vs. Maine (11/23/14)
Blocks	8, Goshen (12/21/14)
FG Made	6, five times (M.R. 1/14/16)
<b>3PT Made</b>	
FT Made	5, three times (M.R. 11/21/14)

**Personal:** Vashil is the son of Sophia Green ... graduated with bachelor's degree in international business in May of 2014 ... earned master's degree in international commerce & policy in May of 2015 ... currently pursuing second master's degree in international economics & finance.

2015-16 SEASON HIGHS	
Points	14, Milwaukee (1/14/16)
Rebounds	13, twice (M.R. 1/30/16)
Assists	2, twice (M.R. 1/22/16)
Steals	3, at Wright St. (1/22/16)
Blocks	7, Iona (11/15/15)
FG Made	6, three times (M.R. 1/16/16)
3PT Made	
FT Made	4, Detroit (2/21/16)



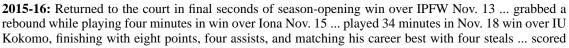
## Men's Basketball Game Notes

Contact: AARON LEAVITT Aaron.Leavitt@valpo.edu Office: 219.464.6953 Cell: 219.476.6680 www.valpoathletics.com

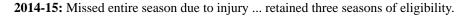
Valpo Sports Media Relations Athletics-Recreation Center 1009 Union Street Valparaiso IN 46383

# **#15 Lexus Williams**

# Guard \* 6'0" \* 160 lbs. \* R-Sophomore Chicago, III. Marist H.S.



nine points and handed out a pair of assists Nov. 19 in victory against Trinity Christian ... grabbed three rebounds and scored two points Jan. 18 in win at Youngstown State ... pulled down two rebounds in Feb. 16 win at Cleveland State.



**2013-14:** Earned spot on the Horizon League All-Freshman Team for his rookie season ... appeared in all 34 games for the Crusaders, making 23 starts ... averaged 6.5 points and 2.4 assists per game, the latter ranking second on the team ... paced Valpo with 35 steals on the year ... scored in double figures eight times ... debuted with eight points in win over Murray State Nov. 8 ... earned first career start Nov. 23 versus James Madison and scored in double digits for the first time, hitting 5-of-7 from the floor for 12 points to go with season-high four steals ... played 51 minutes in triple-overtime contest against Mercer Nov. 29, scoring 15 points ... earned Horizon League Freshman of the Week honor Dec. 2 for performances against UCF (Nov. 26 - 10 points, four assists), Mercer and Cincinnati Christian (Nov. 30 - 11 points, career-high eight rebounds) ... scored 11 points in back-to-back games to kick off league play Jan. 2 against UIC and Jan. 4 at Oakland ... paced the Crusaders with a season-best 22 points in win at Detroit Jan. 15 ... hit 5-of-7 from the floor and 10-of-12 from the free throw line against the Titans ... followed with 12 points the next game versus Milwaukee Jan. 18 ... earned HL Freshman of the Week accolades for the second time Jan. 20 ... dished out season-high eight assists in win over Green Bay Jan. 29.

**Prep:** A four-year letterwinner for the Redhawks ... earned All-Conference honors as a senior ... led Marist to regional final during his final season after helping program capture the regional championship as a junior ... set program record for assists as a senior ... named SouthtownStar Boys Basketball Player of the Week in November of 2012 after averaging better than 26 points per game in leading Marist to the District 218 tournament title ... played AAU basketball for the D-Rose All-Stars for two years after previously playing with Ferrari.

Personal: Lexus is the son of Reggie and Annetta Williams ... major is accounting.

CAREER HIGHS	
Points	22, at Detroit (1/15/14)
Rebounds	8, Cincinnati Christian (11/30/13)
Assists	8, Green Bay (1/29/14)
Steals	4, three times (M.R. 11/18/15)
Blocks	1, three times (M.R. 2/1/14)
FG Made	6, Mercer (11/29/13)
<b>3PT Made</b>	3, twice (M.R. 1/4/14)
FT Made	10, at Detroit (1/15/14)

2015-16 SEASON HIGHS		
Points	9, Trinity Christian (11/19/15)	
Rebounds	3, at Youngstown St. (1/18/16)	
Assists	4, IU Kokomo (11/18/15)	
Steals	4, IU Kokomo (11/18/15)	
Blocks		
FG Made	3, twice (M.R. 11/19/15)	
3PT Made	2, IU Kokomo (11/18/15)	
FT Made	2, Trinity Christian (11/19/15)	



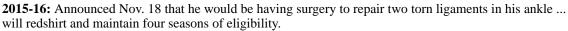
## Men's Basketball Game Notes

Contact: AARON LEAVITT Aaron.Leavitt@valpo.edu Office: 219.464.6953 Cell: 219.476.6680 www.valpoathletics.com

Valpo Sports Media Relations Athletics-Recreation Center 1009 Union Street Valparaiso IN 46383

# **#21 Derrik Smits**

Center \* 7'1" \* 235 lbs. \* Freshman Zionsville, Ind. Zionsville H.S.





**Prep:** Named an Indiana All-Star following his senior year at Zionsville H.S. ... had eight points, five rebounds and three blocks in Indiana's win over Kentucky to clinch two-game series sweep ... averaged 14.9 points, 5.8 rebounds and 2.6 blocks per game as a senior, helping lead Zionsville to 19 wins ... scored 10.6 points per game as a junior ... a two-time All-Conference honoree ... played AAU for Spiece Indy Heat.

Personal: Son of Rik and Candice Smits ... father played 12 seasons in the NBA for the Indiana Pacers and was an NBA All-Star in 1998.

#### 2015-16 SEASON HIGHS

**Points** 

Rebounds

Assists

Steals

Blocks

FG Made 3PT Made

FT Made





Contact: AARON LEAVITT Aaron.Leavitt@valpo.edu Office: 219.464.6953 Cell: 219.476.6680 www.valpoathletics.com

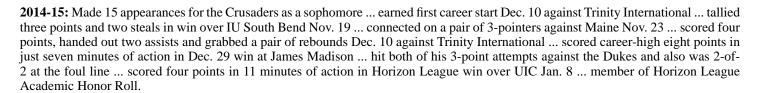
Valpo Sports Media Relations Athletics-Recreation Center 1009 Union Street Valparaiso IN 46383

# **#22 Nick Davidson**

Guard \* 6'4" \* 195 lbs. \* Junior Munster, Ind. Andrean H.S.

**2015-16:** Appeared in final seconds of Nov. 13 win over IPFW to open season ... saw four minutes of action in Nov. 15 win over Iona ... set new career high with 13 points in 32 minutes of playing time in Nov. 18 win over IU Kokomo ... hit four field goals and went 5-of-6 from the foul line against the Cougars ... also

handed out four assists without committing a turnover ... played 12 minutes in win Nov. 19 over Trinity Christian, finishing with two points and two steals ... scored five points in eight minutes of action, including a 3-pointer, in Jan. 18 win at Youngstown State ... scored five points on a 3-pointer and two free throws in Jan. 30 home victory over Youngstown State.



**2013-14:** Appeared in 14 games off the bench during his freshman season ... debuted Nov. 10 against North Park with five points and three rebounds ... scored season-best seven points versus Cincinnati Christian Nov. 30, including a perfect 4-of-4 effort from the foul line ... also tallied five assists against CCU ... knocked down 3-pointer at UCF Dec. 22 ... scored four points at Cleveland State Jan. 25.

**Prep:** A four-year letterwinner for the 59ers ... named Player of the Year by both the NWI Times and the Post-Tribune as a senior ... helped squad capture regional title in 2013 ... First Team All-Area in each of his final two seasons ... named an Indiana Junior All-Star following his junior season ... a four-time First Team All-Conference honoree ... helped Andrean earn sectional championships in each of his four seasons ... played AAU basketball for Meanstreets Basketball, along with teammate Jubril Adekoya ... Meanstreets won a number of tournaments, including adidas Invitational and Nike Best of the Midwest Tournament.

**Personal:** Nick is the son of Greg Davidson and Kathy Korwek ... major is nursing.

CAREER HIGHS	
Points	13, IU Kokomo (11/18/15)
Rebounds	3, North Park (11/10/13)
Assists	5, Cincinnati Christian (11/30/13)
Steals	2, three times (M.R. 11/19/15)
Blocks	
FG Made	4, IU Kokomo (11/18/15)
3PT Made	2, twice (M.R. 12/29/14)
FT Made	5, IU Kokomo (11/18/15)

2015-	-16 SEASON HIGHS
Points	13, IU Kokomo (11/18/15)
Rebounds	2, IU Kokomo (11/18/15)
Assists	4, IU Kokomo (11/18/15)
Steals	2, Trinity Christian (11/19/15)
Blocks	
FG Made	4, IU Kokomo (11/18/15)
3PT Made	1, twice (M.R. 1/30/16)
FT Made	5, IU Kokomo (11/18/15)



## Men's Basketball Game Notes

Contact: AARON LEAVITT Aaron.Leavitt@valpo.edu Office: 219.464.6953 Cell: 219.476.6680 www.valpoathletics.com Valpo Sports Media Relations Athletics-Recreation Center 1009 Union Street Valparaiso IN 46383

# #23 Jubril Adekoya

# Forward \* 6'7" \* 230 lbs. \* Junior Tinley Park, III. Andrew H.S.

**2015-16:** Scored eight points and tied for game-high honors with seven rebounds off the bench in season-opening win over IPFW Nov. 13 ... posted four points and four rebounds in Nov. 15 win against Iona ... set new career best with 20 points in win over IU Kokomo Nov. 18, going 8-of-10 from the field and 3-of-4 from the foul line ... also grabbed



eight rebounds while playing 33 minutes in the starting assignment against the Cougars ... scored six points and pulled down three rebounds in Nov. 19 victory over Trinity Christian ... connected on all four of his field goal attempts, including a 3-pointer, for nine points Nov. 22 at #25/rv Oregon ... went a perfect 4-for-4 from the foul line in a six-point, four-rebound effort in Nov. 24 win at Oregon State ... posted six points and six rebounds Dec. 11 in win at Chicago State ... tallied five rebounds and three steals in Jan. 2 win to start Horizon League play against UIC ... matched season high with eight rebounds in win at Detroit Jan. 10 ... posted eight points and six rebounds in win over Milwaukee Jan. 14 ... finished with six points and five rebounds in Jan. 16 victory against Green Bay ... went 4-for-5 from the field and 4-for-4 from the foul line in 12-point effort in Jan. 18 win at Youngstown State ... recorded seven points and five rebounds Jan. 28 in win over Cleveland State ... set new career best with three made 3-pointers and went 6-of-8 from the field in 16-point effort Jan. 30 in victory over Youngstown State ... knocked down five shots from the floor in 11-point, six-rebound effort in Feb. 6 win at UIC ... posted strong all-around effort in win over Northern Kentucky Feb. 11, matching season high with eight rebounds, setting a new season best with five assists and tying his career high with four steals ... registered nine points, four rebounds and two assists in Feb. 16 win at Cleveland State ... finished with 12 points and six rebounds in Feb. 19 win over Oakland ... went 4-of-6 from the field for nine points in Feb. 21 win over Detroit.

2014-15: Appeared in 32 games for Valpo during his sophomore season, starting on four occasions ... named Horizon League Sixth Man of the Year ... averaged 4.7 points and 4.2 rebounds per game ... scored in double figures twice ... led the Crusaders in rebounding three times ... opened season with eight points and six rebounds in Nov. 14 win over East Tennessee State ... grabbed eight rebounds at Missouri Nov. 16 ... went 4-of-5 from the floor in eight-point, six-rebound effort Nov. 19 versus IU South Bend ... scored seven points, pulled down nine boards and handed out four assists without committing a turnover in Horizon League opener Jan. 2 at Oakland ... narrowly missed double-double in Jan. 8 win over UIC, going 4-of-5 from the field and finishing with 10 points and nine rebounds ... set a new career high Jan. 20 at Youngstown State, scoring 14 points on 7-of-8 shooting in just 19 minutes of action ... finished Horizon League play shooting 59.3% from the field ... member of Horizon League Academic Honor Roll ... went on Athletes in Action trip to Poland during summer of 2015.

2013-14: Saw action in all 34 games for the Crusaders as a freshman, starting 24 times ... averaged 5.8 points and 3.4 rebounds per game ... shot 53.7% from the floor on the season ... led Valpo in rebounding on four occasions ... went a perfect 4-for-4 from the floor for 11 points in second career game, Nov. 10 versus North Park - first of seven double-figure efforts on the year ... played 14 second-half minutes in comeback effort Nov. 20 at Evansville, recording four points, three rebounds and season-high six assists ... tallied seven points and eight rebounds in win over Cincinnati Christian Nov. 30 ... followed with 12-point, eight-rebound effort in Dec. 4 win at Ball State, going 5-of-6 from the floor ... narrowly missed double-double at Detroit Jan. 15, recording 11 points and nine rebounds ... scored season-best 13 points Jan. 23 at Youngstown State ... followed two games later with 5-of-6 effort from the field for 12 points in Jan. 29 win over Green Bay ... scored 11 points in return showdown with the Phoenix in Green Bay Feb. 20.

**Prep:** A four-year letterwinner for the Thunderbolts ... a Third Team All-State honoree as a senior ... two-time All-Area and three-time All-Conference honoree ... finished career as school's all-time leading scorer and rebounder ... also set program records for single-game and single-season rebound totals, as well as mark for most free throws in a game and most field goals in a career ... three-time First Team All-Tournament honoree at Kankakee Holiday Tournament, earning MVP honors in 2012 ... also earned two letters in track and field, setting freshman and sophomore distance records in the discus and shot put ... played AAU basketball for Meanstreets Basketball, along with teammate Nick Davidson ... Meanstreets won a number of tournaments, including adidas Invitational and Nike Best of the Midwest Tournament.

	CANLLIN HIGHS
Points	20, IU Kokomo (11/18/15)
Rebounds	9, three times (M.R. 1/8/15)
Assists	6, at Evansville (11/20/13)
Steals	4, twice (M.R. 2/11/16)
Blocks	2, three times (M.R. 2/28/16)
FG Made	8, IU Kokomo (11/18/15)
<b>3PT Made</b>	3, Youngstown St. (1/30/16)
FT Made	5, twice (M.R. 1/23/14)

CAPEER HIGHS

**Personal:** Jubril is the son of Ade and Sade Adekoya ... major is sports management with a business minor.

2015-	-16 SEASON HIGHS
Points	20, IU Kokomo (11/18/15)
Rebounds	8, three times (M.R. 2/11/16)
Assists	5, Northern Kentucky (2/11/16)
Steals	4, Northern Kentucky (2/11/16)
Blocks	2, twice (M.R. 2/28/16)
FG Made	8, IU Kokomo (11/18/15)
<b>3PT Made</b>	3, Youngstown St. (1/30/16)
FT Made	4, twice (M.R. 1/18/16)



## Men's Basketball Game Notes

**Contact: AARON LEAVITT** Aaron.Leavitt@valpo.edu

Office: 219.464.6953 Cell: 219.476.6680 www.valpoathletics.com Valpo Sports Media Relations Athletics-Recreation Center 1009 Union Street Valparaiso IN 46383

## #25 Alec Peters

## Forward \* 6'9" \* 230 lbs. \* Junior Washington, III. Washington H.S.





2015-16: Opened season with game-high 24 points and seven rebounds in win over IPFW Nov. 13 ... hit 7-of-12 from the floor and tied career high with nine free throws made ... needed just four field goal attempts for 12 points in Nov. 15 win over IPFW, hitting a pair of 3-pointers and going 4-of-4 from the foul line ... tied for team-high honors for second straight game with seven rebounds ... scored 14 points, including three second half, to lead Crusaders in Nov. 17 win at Rhode Island ... scored 140 points of the win ... needed just 12 minutes to score 18 points (6-8 FG; 2-3 3PT; 4-5 FT) and tally four rebounds in Nov. 18 win over IU Kokomo ... scored 10 points (5-8 FG), grabbed six rebounds and handed out three assists in 18 minutes in victory over Trinity Christian Nov. 19 ... scored 13 points, including three 3-pointers, at #25/rv Oregon Nov. 22 ... claimed first double-double of the year in Nov. 24 win at Oregon State, finishing with 11 points and 12 rebounds ... led all players with 17 points, scoring 14 in the second half of Dec. 3 win over Belmont ... posted second double-double-double of the season Dec. 9 in win a Indiana State, registering ten highs with 15 points and 11 rebounds ... matched Valpo program record, going 6-for-6 from 3-point range in Dec. 11 win over Chicago State ... finished with 26 points and seven rebounds in the win over the Cougars ... picked up third double-double of the year Dec. 19 in win over Missouri State with 19 points and 10 rebounds ... scored 14 of his points in the first half ... tallied 13 points and 10 rebound scored 25 of his points in the first half ... tallied 13 points and 10 rebounds Dec. 28 at Belmont ... finished with 12 points (4-6 FG) and nine rebounds in Jan. 21 eague-opening win over UIC ... posted double-double land his points in the first half to help stake Crusaders to a 21-point, 11-rebound effort ... exploded for career-best 14 rebounds ... 39 points matched the most by a Valpo player in at least the last 30 seasons ... went 12-of-20 from the floor, i

2014-15: Started all 34 games for Valpo as a sophomore ... a First Team All-Horizon League honoree and NABC First Team All-District 12 ... named Horizon League Championship tournament MVP became first Crusader in program history to score 1,000 points by the end of their sophomore season, cracking the milestone in the NCAA Tournament against Maryland ...led the Crusaders, averaging 16.8 points and 6.7 rebounds per game ... ranked fourth in the league in scoring and sixth in rebounding, the only Horizon League player to rank in the top-six in both categories ... also ranked third in the league in points and 6.7 rebounds per game ... ranked fourth in the league in scoring and sixth in rebounding, the only Horizon League player to rank in the top-six in both categories ... also ranked third in the league in 3-pointers/game (2.4) and 3-point percentage (46.6%), fourth in free throw percentage (82.9%) and ninth in field goal percentage (48.9%) ... closed sophomore year among top-100 in the country in scoring, field goal percentage free throw percentage and 3-pointers/game ... finished season ninth in the nation in Ken Pomeroy's Offensive Rating metric (124.7) among players who used at least 20% of their team's possessions ... scored in double figures on 28 occasions, including 11 games of at least 20 points ... posted six points-rebounds double-doubles on the year ... led Valpo in scoring in 20 games and in rebounding 17 times ... opened season with 27-point effort to lead Valpo to win in season opener Nov. 14 against East Tennessee State ... scored 50 points over Valpo's two wins at the Central Michigan Tournament, earning All-Tournament Team honors ... shot 69.2% (18-67-26) from the floor in the two games at CMU ... closed tournament with career-high 31-point effort in just 21 minutes of action against Maine Nov. 23 ... scored 22 of his points against Maine in the first half, helping stake Valpo to 25-point halftime lead ... named Horizon League Player of the Week Nov. 24 ... named Tournament MVP the next weekend at the Challenge in Music City, averaging 18.7 ppg and 5.7 rpg over three Valpo wins and hitting 58.8% of his 3-point attempts ... went for 26 points and eight rebounds in rout of Murray State Nov. 29 ... scored 20 points the next day in win over Portland ... knocked down career-high seven 3-pointers (7-of-8) in Dec. 3 win at Eastern Kentucky ... posted first double-double of year (23 points, 10 rebounds) in win over Ball State Dec. 13 ... scored 23 points in second half for come-from-behind win at IPFW Dec. 20 ... scored 29 points in just 21 minutes the next day in win over Goshen ... named Hori

2013-14: Appeared in all 34 of the Crusaders' games as a freshman ... named to Horizon League All-Freshman Team ... four-time league Freshman of the Week ... averaged 12.7 points and 4.8 rebounds per game on the season ... highest-scoring Valpo freshman since Lubos Barton in 1998-99 ... posted most rebounds by a Crusader freshman since Raitis Grafs in 1999-2000 ... led Crusaders in scoring 12 times and in rebounding on nine occasions ... finished season 10th in the league in field goal percentage (.490), 3-point percentage (.383) and 3-pointers/game (1.7) ... also ranked among league's top-15 in scoring and free throw percentage (.773) ... debuted with 12 points and eight rebounds in win over Murray State Nov. 8 ... earned first league Freshman of the Week award Nov. 11 ... registered a double-double at Ohio Nov. 17 with 16 points and a season-high 13 rebounds ... followed by scoring 30 points at Evansville Nov. 20 ... hit 10-of-15 from the floor, including seven 3-pointers, against the Purple Aces ... 30 points matched the most by a Valpo freshman since Grafs in January of 2000 ... followed with a 15-point effort versus James Madison next time out ... picked up HL Freshman of the Week honors Nov. 25 ... narrowly missed double-double with 22 points and nine rebounds in triple-OT outing against Mercer Nov. 29 ... tallied second 30-point effort of the season Dec. 14 in win over Loyola Marymount, going 9-16 from the field (4-7 3PT) and 8-of-9 from the foul line ... became just the fifth Crusader in the past two decades to score 30+ points at least twice in a career ... awarded league Player of the Week honor from College Sports Madness and earned third HL Freshman of the Week accolade Dec. 16 ... closed season strong, scoring in double figures in eight of the Crusaders' last ten games and leading Valpo in scoring eight times ... opened stretch with 16-point effort against Detroit Feb. 7 ... poured in 22 points, including five 3-pointers, in win over Youngstown State Feb. 22 ... received final HL Freshman of the We 2013-14: Appeared in all 34 of the Crusaders' games as a freshman ... named to Horizon League All-Freshman Team ... four-time league Freshman of the Week ... averaged 12.7 points and 4.8 rebounds per Columbia Mar. 18 with 14 points.

CA				10	LIC
CA	١ĸ		П	IG	пэ

39, at Detroit (1/10/16) **Points** Rebounds 15, at Green Bay (2/28/16) **Assists** 5, Mercer (11/29/13) **Steals** 4, Ball St. (12/13/14) **Blocks** 2, twice (M.R. 3/7/15) **FG Made** 12, at Detroit (1/10/16) **3PT Made** 7, twice (M.R. 12/3/14) 13, Detroit (2/21/16) FT Made

Prep: A four-year letterwinner for the Panthers ... finished fifth in Illinois Mr. Basketball voting as a senior ... led Washington to 28 wins and a spot in the regional finals in his final season ... a First Team All-State selection in each of his final two seasons ... also twice earned First Team All-Conference honors ... team led squad to title at State Farm Tournament of Champions as a senior, earning tournament MVP honors ... played AAU basketball for Peoria Irish ... also earned two letters in football

Personal: Alec is the son of Jeff and Carrie Peters ... major is sports management

2015-1	6 SEASON HIGHS
Points	39, at Detroit (1/10/16)
Rebounds	15, at Green Bay (2/28/16)
Assists	3, three times (M.R. 2/13/16)
Steals	3, Iona (11/15/15)
Blocks	1, six times (M.R. 1/24/16)
FG Made	12, at Detroit (1/10/16)
3PT Made	6, at Chicago State (12/11/15)
FT Made	13, Detroit (2/21/16)



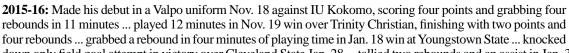


Contact: AARON LEAVITT Aaron.Leavitt@valpo.edu Office: 219.464.6953 Cell: 219.476.6680 www.valpoathletics.com

Valpo Sports Media Relations Athletics-Recreation Center 1009 Union Street Valparaiso IN 46383

## #30 Chandler Levingston Simon

# Forward \* 6'7" \* 230 lbs. \* R-Sophomore Vernon Hills, III. \* Stevenson [UMKC]





down only field goal attempt in victory over Cleveland State Jan. 28 ... tallied two rebounds and an assist in Jan. 30 win over Youngstown State.

2014-15: Joined Crusader program as a walk-on ... sat out season due to NCAA transfer regulations ... retained three seasons of eligibility.

2013-14 (UMKC): Appeared in eight games in his freshman season with the Kangaroos.

**Prep:** Spent one season prior to his collegiate career at St. John's [Wis.] Military Academy, serving as team captain ... a two-year letterwinner for the Patriots ... helped Stevenson to a regional title in 2010 ... played AAU for First Class (2011), helping team to Sweet 16 at nationals, and Indiana Dawgs (2012).

**Personal:** Chandler is the son of Cliff Levingston and Denice Simon ... Cliff played 11 seasons in the NBA and won a pair of NBA championships in the early 1990's with the Chicago Bulls ... older siblings David and Kelsey both played Division I basketball as well ... major is business.

2015-16	SEASON	HIGHS
---------	--------	-------

 Points
 4, IU Kokomo (11/18/15)

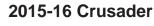
 Rebounds
 4, twice (M.R. 11/19/15)

 Assists
 1, twice (M.R. 1/30/16)

Steals Blocks

**FG Made** 2, IU Kokomo (11/18/15) **3PT Made** 

FT Made





**Contact: AARON LEAVITT** Aaron.Leavitt@valpo.edu

Office: 219.464.6953 Cell: 219.476.6680 www.valpoathletics.com Valpo Sports Media Relations Athletics-Recreation Center 1009 Union Street Valparaiso IN 46383

### **Exhibition Game Tuesday, Nov. 3, 2015** Valpo 75, Ulndy 67

Official Basketball Box Score -- Game Totals -- Final Statistics Indianapolis vs Valparaiso 11/03/15 7:00 p.m. at Valparaiso, Ind. (ARC)

IIIu	iai iapolis oi														
			Total	3-Ptr		Re	boun	ds							
**	Player		FG-FGA	FG-FGA	FT-FTA	Off	Def	Tot	PF	TP	Α	TO	Blk	Stl	Min
10	RAMBO, Tyler	f	5-17	0-3	4-4	4	3	7	3	14	1	4	0	0	29
32	SLAVIK, Andrej	С	0-3	0-0	0-0	0	5	5	3	0	0	- 1	2	2	18
03	LOYD, Jordan	9	4-13	0-6	6-8	2	9	11	4	14	3	2	0	2	36
11	BARKER, Lucas	9	3-11	1-4	4-6	0	5	5	1	11	7	2	0	2	36
30	DAVIDSON, Eric	g	4-8	3-5	2-2	0	2	2	2	13	- 1	- 1	0	-1	30
22	BOND-FLOURNOY, J.		0-0	0-0	1-2	0	0	0	0	- 1	0	- 1	0	- 1	6
24	RETIC, Joe		1-6	0-3	0-0	0	0	0	2	2	1	1	0	- 1	14
44	KEMPSON, Jesse		3-5	2-4	2-3	2	2	4	5	10	0	0	0	0	22
45	CROCKER, Jamel		1-4	0-0	0-0	2	- 1	3	3	2	0	0	0	0	9
	Team					3	2	5							
	Totals		21-67	6-25	19-25	13	29	42	23	67	13	12	2	9	200

FG % 1st Half:	6-31	19.4%	2nd half:	15-36	41.7%	Game:	21-67	31.3%	De
3FG % 1st Half:	4-10	40.0%	2nd half:	2-15	13.3%	Game:	6-25	24.0%	Reb
FT % 1st Half:	12-15	80.0%	2nd half:	7-10	70.0%	Game:	19-25	76.0%	

Valparaiso 75	5

88	Player		FG-FGA	FG-FGA	FT-FTA	Off	Def	Tot	PF	TP	Α	TO	Blk	Stl	Min
25	PETERS, Alec	f	10-17	2-4	12-15	2	4	6	0	34	1	1	1	0	28
14	FERNANDEZ, Vashil	О	1-2	0-0	5-10	2	4	6	2	7	0	3	4	0	24
00	CARTER, Keith	9	3-6	2-3	0-0	0	3	3	3	8	2	3	1	0	24
02	WALKER, Tevonn	9	1-5	0-2	1-2	0	2	2	4	3	1	- 1	0	2	28
05	WALKER, Darien	g	3-9	0-2	3-3	0	8	8	2	9	3	- 1	1	1	24
03	JOSEPH, Max		1-3	0-0	0-0	1	2	3	2	2	4	2	0	-1	16
10	SKARA, David		1-5	0-2	0-0	1	2	3	1	2	1	0	0	0	18
11	HAMMINK, Shane		1-4	0-0	0-0	0	3	3	0	2	1	- 1	1	- 1	12
15	WILLIAMS, Lexus		0-0	0-0	0-0	0	0	0	0	0	0	0	0	0	0+
21	SMITS, Derrik		2-6	0-0	0-0	1	2	3	1	4	1	0	1	0	12
22	DAVIDSON, Nick		0-0	0-0	0-0	0	0	0	0	0	0	0	0	0	0+
23	ADEKOYA, Jubril		2-5	0-1	0-0	3	3	6	4	4	0	1	0	0	14
	Team					2	3	5							
	Totals		25-62	4-14	21-30	12	36	48	19	75	14	13	9	5	200
38	FG % 1st Half: 15-37 40.5% FG % 1st Half: 4-10 40.0% FT % 1st Half: 5-6 83.3%	2r	nd half: 0	1-25 40.0 1-4 0.0 1-24 66.1	0% Ga	me:	25-62 4-14 21-30	2	0.3% 8.6% 0.0%						Deadball Rebounds 5

Score by periods	1st	2nd	Total
Indianapolis	28	39	67
Valparaiso	39	36	75

Last FG - UINDY 2nd-00:34, VALPO 2nd-03:59. Largest lead - UINDY None, VALPO by 14 1st-05:41. I IINDY led for 00:00. VALPO led for 38:25. Game was tied for 01:35.

Points	In Paint	Off T/O	2nd Chance	Fast Break	Bench
UINDY	24	10	9	8	15
VALPO	36	8	14	11	14

### Game #3 Tuesday, Nov. 17, 2015 Valpo 58, Rhode Island 55

Official Basketball Box Score -- Game Totals -- Final Statistic Valparaiso vs Rhode Island 11/17/15 10:00 AM at Kingston, R.I. (Thomas M. Ryan Center)

#### Valparaiso 58 • 3-0

84	Player		FG-FGA	FG-FGA	FT-FTA	Off	Def	Tot	PF	TP	A	TO	Blk	Stl	Min
14	FERNANDEZ, Vashil	f	6-12	0-0	0-1	2	2	4	4	12	0	4	2	1	29
25	PETERS, Alec	f	4-12	1-5	5-5	0	5	5	3	14	1	3	0	0	37
00	CARTER, Keith	g	4-7	2-4	2-2	0	5	5	2	12	2	3	0	3	34
02	WALKER, Tevonn	g	6-11	0-1	0-1	1	4	5	3	12	2	- 1	1	2	31
05	WALKER, Darien	g	0-4	0-1	2-2	- 1	8	9	1	2	0	- 1	0	- 1	24
01	NICKERSON, E. Victor		0-3	0-0	0-0	0	4	4	1	0	0	2	0	0	10
03	JOSEPH, Max		0-1	0-0	0-0	-1	- 1	2	1	0	0	- 1	0	0	6
11	HAMMINK, Shane		1-3	0-0	0-0	-1	2	3	2	2	1	- 1	1	- 1	15
23	ADEKOYA, Jubril		1-1	0-0	2-2	0	0	0	2	4	0	0	0	0	14
	Team					3	- 1	4				- 1			
	Totals		22-54	3-11	11-13	9	32	41	19	58	6	17	4	8	200
	FG % 1st Half: 8-30 26.7% 3FG % 1st Half: 0-7 0.0%	21		1-24 58: 1-4 75.	0% Ga	me:	22-54 3-11	2	0.7% 7.3%						Deadball

#### Rhode Island 55 • 1-1

			rotai	3-Ptf		Re	poun	as							
**	Player		FG-FGA	FG-FGA	FT-FTA	Off	Def	Tot	PF	TP	Α	TO	Blk	Stl	Min
12	MARTIN, Hassan	f	4-11	0-0	2-6	4	6	10	2	10	0	5	6	- 1	38
23	IVERSON, Kuran	f	2-6	0-0	2-2	1	- 1	2	4	6	- 1	3	1	- 1	21
01	GARRETT, Jarvis	g	3-7	1-2	4-7	0	2	2	1	11	3	2	0	- 1	37
04	McGLYNN, Four	g	4-11	3-7	2-3	0	2	2	1	13	2	0	0	3	35
32	TERRELL, Jared	g	4-14	2-5	1-2	0	6	6	3	11	1	2	- 1	1	36
25	THOMPSON, Christion		0-0	0-0	0-0	0	0	0	0	0	0	0	0	0	10
33	WATSON, Earl		1-2	0-0	2-4	0	5	5	1	4	0	2	1	- 1	21
45	AKELE, Nicola		0-0	0-0	0-0	0	0	0	1	0	0	0	0	0	2
	Team					3	3	6							
	Totals	ī	18-51	6-14	13-24	8	25	33	13	55	7	14	9	8	200
	FG % 1st Half: 6-25 24.0% 3FG % 1st Half: 3-7 42.9% FT % 1st Half: 5-12 41.7%	21	d half:	2-26 46. 3-7 42. -12 66.	9% Ga	me:	18-51 6-14 13-24	- 4	5.3% 2.9% 4.2%						Deadba teboun: 4

Score by periods	1st	2nd	Total		In	Off	2nd	E
Valparaiso	18	40	58	Points VALPO	Paint 32	T/O	Chance	Bro
Rhode Island	20	35	55	URI	22	16	7	3

#### Game #1 Friday, Nov. 13, 2015 Valpo 78, IPFW 64

Official Basketball Box Score – Game Totals – Final Statistics IPFW vs Valparaiso 11/13/15 7:30 p.m. at Valparaiso, Ind. (ARC)

#### IPFW 64 • 0-1

			Total	3-Ptr											
	Player		FG-FGA	FG-FGA	FT-FTA	Off	Def	Tot	PF	TP	Α	TO	Blk	Stl	Min
44	Joe Reed	f	3-7	1-3	0-1	1	1	2	4	7	2	2	0	0	26
45	Brent Calhoun	c	0-1	0-0	0-0	0	3	3	5	0	- 1	0	0	0	19
00	Mo Evans	g	6-10	2-4	3-4	0	- 1	- 1	3	17	3	5	0	0	28
04	John Konchar	9	4-6	0-1	3-6	0	3	3	4	11	- 1	- 1	0	2	28
10	Max Landis	9	5-9	3-6	1-2	0	4	4	3	14	4	4	0	3	39
02	DeAngelo Stewart		0-0	0-0	0-0	0	2	2	-1	0	0	0	- 1	0	11
05	Charles Ruise Jr.		2-7	2-3	2-2	0	2	2	3	8	- 1	0	0	1	16
12	Michael Calder		3-5	1-2	0-0	0	0	0	2	7	1	2	0	0	13
34	Racine Talla		0-6	0-3	0-0	1	3	4	2	0	0	4	- 1	0	18
50	Andrew Poulter		0-1	0-0	0-0	0	0	0	0	0	0	0	0	0	2
_	Team					5	3	8							
	Totals		23-52	9-22	9-15	7	22	29	27	64	13	18	2	6	200
3	FG % 1st Half: 11-26 FG % 1st Half: 5-10 FT % 1st Half: 2-2	42.3% 2: 50.0% 2: 00.0% 2:	2-26 46.: -12 33.: -13 53.:	3% Gar	me:	23-52 9-22 9-15	4	4.2% 0.9% 0.0%						Deadball tebounds 0	

#### Valparaiso 78 • 1-0

	Player		FG-FGA	FG-FGA	FT-FTA	Off	Def	Tot	PF	TP	Α	TO	Blk	Stl	Min
25	PETERS, Alec	f	7-12	1-4	9-10	3	4	7	1	24	0	1	0	1	32
14	FERNANDEZ, Vashil	С	2-2	0-0	0-2	1	2	3	4	4	- 1	3	- 1	1	19
00	CARTER, Keith	g	2-5	1-2	5-7	1	0	- 1	3	10	4	- 1	0	3	30
02	WALKER, Tevonn	g	3-8	1-2	1-3	0	- 1	- 1	1	8	- 1	- 1	0	1	24
05	WALKER, Darien	g	0-4	0-2	0-0	0	2	2	1	0	- 1	- 1	0	1	19
03	JOSEPH, Max		0-1	0-1	0-2	0	2	2	1	0	2	2	0	1	11
10	SKARA, David		5-8	2-3	2-2	2	5	7	3	14	3	0	2	1	27
11	HAMMINK, Shane		2-3	0-1	6-8	0	3	3	1	10	0	2	0	1	16
15	WILLIAMS, Lexus		0-0	0-0	0-0	0	0	0	0	0	0	0	0	0	0+
22	DAVIDSON, Nick		0-0	0-0	0-0	0	0	0	0	0	0	0	0	0	0+
23	ADEKOYA, Jubril		3-7	0-1	2-4	2	5	7	0	8	- 1	- 1	- 1	0	22
	Team					2	4	6							
	Totals		24-50	5-16	25-38	11	28	39	15	78	13	12	4	10	200
3	FG % 1st Half: 11-26 42.3% 2nd half: 13-24 54.2% Game: 24-50 48.0% Deadball 3FG % 1st Half: 1-8 12.5% 2nd half: 4-8 50.0% Game: 5-16 31.3% Rebounds														

Officials: Bryan Anslinger, Larry Martin, Michael Brya Technical fouls: IPFW-None. Valparaiso-None. Attendance: 4117

Score by periods	1st	2nd	Total
IPFW	29	35	64
Valparaiso	34	44	78

Last FG - IPPW 2nd-01:18, VALPO 2nd-00:44. Largest lead - IPPW by 2 1st-17:57, VALPO by 14 2nd-00:24. IRPW led for 00:19, VALPO led for 20:09, Camp, was find for 02:01

	In	Off	2nd	Fast	
Points	Paint	T/O	Chance	Break	Bench
IPFW	24	9	6	5	15
VALPO	30	21	11	12	32
			4 times.		

#### Game #4 Wednesday, Nov. 18, 2015 Valpo 78, IU Kokomo 40

#### IU Kokomo 40 • 0-4

			Total	3-Ptr											
**	Player		FG-FGA	FG-FGA	FT-FTA	Off	Def	Tot	PF	TP	Α	TO	Blk	Stl	Min
42	Micah Pier	С	3-4	0-0	2-3	1	0	1	3	8	0	0	0	0	18
11	Devon Burton	9	0-2	0-1	0-0	- 1	0	- 1	-1	0	- 1	0	0	0	11
20	Trent Elliot	9	3-14	1-6	0-0	- 1	2	3	2	7	- 1	4	0	0	30
24	Jerome Campbell	9	2-6	0-0	0-0	0	4	4	2	4	4	5	0	- 1	27
33	Christian Smith	9	2-8	1-5	2-2	0	1	- 1	-1	7	0	- 1	0	1	24
04	Jonathan Hurt		0-2	0-2	2-2	0	2	2	1	2	1	0	0	0	13
21	Bryan Powell		0-4	0-4	0-0	- 1	9	10	-1	0	0	2	0	0	30
22	David Kelly		2-5	1-3	3-4	0	3	3	4	8	0	1	- 1	0	18
41	Toby Vanliew		1-3	0-2	2-3	- 1	0	- 1	0	4	0	0	- 1	0	14
50	Stephen Calhoun		0-1	0-0	0-1	0	0	0	3	0	0	1	0	0	15
	Team					- 1	2	3							
	Totals		13-49	3-23	11-15	6	23	29	18	40	7	14	2	2	200
FG % 1st Half: 6-27 22.2% 2nd half: 7-22 31.8% Game: 13-49 26.5% Deadball 3FG % 1st Half: 2-12 16.7% 2nd half: 1-11 9.1% Game: 3-23 13.0% Rebounds															

			Total	3-Ptr											
	Player		FG-FGA	FG-FGA	FT-FTA	Off	Def	Tot	PF	TP	Α	TO	Blk	Stl	Min
01	NICKERSON, E. Victor	f	1-4	0-2	2-4	0	9	9	0	4	1	4	0	2	35
23	ADEKOYA, Jubril	f	8-10	1-1	3-4	1	7	8	4	20	- 1	1	0	0	33
25	PETERS, Alec	f	6-8	2-3	4-5	0	4	4	-1	18	2	0	0	1	12
02	WALKER, Tevonn	g	2-3	1-2	0-1	0	0	0	1	5	0	0	- 1	0	8
03	JOSEPH, Max	9	2-6	1-3	1-3	3	4	7	-1	6	5	0	0	2	35
15	WILLIAMS, Lexus		3-9	2-6	0-0	1	-1	2	0	8	4	1	0	4	34
22	DAVIDSON, Nick		4-12	0-4	5-6	0	2	2	3	13	4	0	0	1	32
30	LEVINGSTON SIMON, C.		2-3	0-0	0-0	2	2	4	5	4	0	- 1	0	0	-11
	Team					2	3	5							
	Totals		28-55	7-21	15-23	9	32	41	15	78	17	7	1	10	200
3	FG % 1st Half: 18-29 62.1% FG % 1st Half: 5-12 41.7% FT % 1st Half: 12-19 63.2%	21	nd half: 2	0-26 38.5 2-9 22.5 3-4 75.6	2% Gar	me:	28-55 7-21 15-23	3	0.9% 3.3% 5.2%						Deadball lebounds 3,1

Score by periods	1st	2nd	Total
IU Kokomo	18	22	40
Valparaiso	53	25	78



#### Game #2 Sunday, Nov. 15, 2015 Valpo 83, Iona 58

Official Basketball Box Score — Game Totals — Final Statistics lona vs Valparaiso 11/15/15 1:30 p.m. at Valparaiso, Ind. (ARC)

#### Iona 58 • 0-1

	Player Washington, Jordan	FG-FGA	FG-FGA											
	Machineton Jordan			FT-FTA	Off	Def	Tot	PF	TP	A	TO	Blk	Stl	Mi
23		3-8	0-0	2-2	2	3	5	3	8	0	- 1	0	0	- 1
25	Rountree, Aaron	2-4	0-0	0-0	0	4	4	4	4	1	2	2	- 1	- 1
		3-10	2-6	0-0	0	3	3	3	8	0	2	0	- 1	3
		2-4	0-0	0-0	0	2	2	1	4	- 1	- 1	0	- 1	2
		2-7	0-2	8-10	0	3	3	1	12	5	3	0	0	3
	McGill, Rickey	0-1	0-1	0-0	0	- 1	- 1	0	0	0	2	0	0	
02	Amayo, Kelvin	1-7	1-1	0-0	0	- 1	- 1	2	3	2	3	0	2	- 1
03	Muhammad, Ibn	0-2	0-2	2-2	0	0	0	2	2	1	0	0	- 1	
13	Proctor, Jahaad	1-4	1-4	0-0	- 1	3	4	- 1	3	0	0	0	0	
15	Much, Deyshonne	3-11	2-6	4-4	1	4	5	4	12	2	- 1	- 1	3	2
22	Bessick, Taylor	1-3	0-0	0-0	3	3	6	4	2	0	- 1	0	0	13
24	Nwokeabia, Benjamin	0-1	0-1	0-0	0	0	0	1	0	0	0	0	0	
33	Westrop, Saren	0-0	0-0	0-0	0	0	0	0	0	0	0	0	0	
	Team				4	0	4				- 1			
	Totals	18-62	6-23	16-18	11	27	38	26	58	12	17	3	9	20

FG % 1st Half: 10-31 32.3% 2nd half: 8-31 25.8% Game: 18-62 29.0% 3FG % 1st Half: 3-8 37.5% 2nd half: 3-15 20.0% Game: 6-23 28.1% FT % 1st Half: 2-2 10.0% 2nd half: 14-18 R 75% Game: 16-18 R 8 9%

#### Valparaiso 83 • 2-0

			Total	3-Ptr											
0.0	Player		FG-FGA	FG-FGA	FT-FTA	Off	Def	Tot	PF	TP	Α	TO	Blk	Stl	Min
25	PETERS, Alec	f	3-4	2-3	4-4	0	7	7	0	12	- 1	- 1	1	3	27
14	FERNANDEZ, Vashil	С	1-5	0-0	3-4	3	4	7	2	5	0	2	7	- 1	26
00	CARTER, Keith	g	4-6	3-5	0-1	0	4	4	2	11	5	- 1	0	0	19
02	WALKER, Tevonn	9	5-8	1-2	6-6	0	0	0	3	17	3	- 1	0	- 1	20
05	WALKER, Darien	g	1-7	1-4	1-2	0	- 1	- 1	0	4	- 1	2	0	0	16
01	NICKERSON, E. Victor		3-6	0-0	4-4	- 1	- 1	2	1	10	0	0	0	0	12
03	JOSEPH, Max		0-5	0-2	2-3	1	4	5	4	2	5	- 1	0	3	21
10	SKARA, David		1-3	0-1	0-2	0	- 1	- 1	3	2	0	3	- 1	0	18
11	HAMMINK, Shane		4-6	2-3	6-8	- 1	6	7	3	16	0	3	0	0	18
15	WILLIAMS, Lexus		0-2	0-2	0-0	0	- 1	- 1	0	0	0	0	0	0	4
22	DAVIDSON, Nick		0-0	0-0	0-0	0	0	0	0	0	0	0	0	0	4
23	ADEKOYA, Jubril		1-2	0-0	2-2	0	4	4	2	4	0	- 1	0	0	15
	Team					3	0	3				- 1			
	Totals		23-54	9-22	28-36	9	33	42	20	83	15	16	9	8	200
3	FG % 1st Half: 14-30 46.7% FG % 1st Half: 7-14 50.0% FT % 1st Half: 7-13 53.8%	2r	d half: 2	-24 37. 1-8 25. 1-23 91.	0% Ga	me:	23-54 9-22 28-36	4	2.6% 0.9% 7.8%						Deadbal Rebound 3

Score by periods	1st	2nd	Total
lona	25	33	58
Valparaiso	42	41	83

### Game #5 Thursday, Nov. 19, 2015 Valpo 89, Trinity Christian 42

#### Trinity Christian 42

		I otal	3-Ptf		. Ke	boun	as .							
0.0	Player	FG-FGA	FG-FGA	FT-FTA	Off	Def	Tot	PF	TP	Α	TO	Blk	Stl	Min
24	Perry, Jordan f	7-21	1-5	2-5	2	2	4	3	17	1	2	- 1	0	33
50	Garrett, Nari c	1-7	0-0	0-0	2	2	4	2	2	- 1	- 1	- 1	0	22
21	Cantu, Christian g	0-1	0-0	0-0	- 1	2	3	3	0	- 1	0	0	0	13
22	Jonkman, Caleb g	3-9	3-7	1-2	0	2	2	3	10	2	4	0	1	29
23	Birgans, Myles g	1-6	1-4	0-2	0	0	0	0	3	0	2	0	0	21
10	Tubbs, Ryan	1-1	0-0	0-1	2	2	4	1	2	6	3	0	- 1	23
20	Veldheer, Matt	0-1	0-1	0-0	0	0	0	0	0	0	0	0	0	2
30	Johnson, Aaron	0-3	0-3	0-0	0	0	0	2	0	0	0	0	2	8
32	Buffham, David	0-0	0-0	0-0	0	2	2	2	0	- 1	0	0	0	10
35	Austell, Zack	2-7	2-5	0-0	1	2	3	2	6	- 1	3	- 1	- 1	19
40	Zylstra, Tyler	0-1	0-0	0-0	- 1	0	- 1	0	0	0	0	0	0	2
45	Haan, Aaron	0-0	0-0	0-0	0	1	- 1	0	0	0	0	0	0	2
51	Brinks, Ben	1-1	0-0	0-2	1	2	3	4	2	0	0	0	0	16
	Team				2	2	4							
	Totals	16-58	7-25	3-12	12	19	31	22	42	13	15	3	5	200


FG % 1st Half: 10-28 35.7% 2nd half: 6-30 20.0% Game: 16-58 27.6% 3FG % 1st Half: 4-10 40.0% 2nd half: 3-15 20.0% Game: 7-25 28.0% FT % 1st Half: 3-7 42-9% 2nd half: 0-5 0.0% Game: 3-12 25.0%

0.0	Player		FG-FGA	FG-FGA	FT-FTA	Off	Def	Tot	PF	TP	Α	TO	Blk	Stl	Min
25	PETERS, Alec	t	5-8	0-1	0-0	3	3	6	1	10	3	- 1	0	0	18
14	FERNANDEZ, Vashil	С	5-6	0-0	1-3	3	7	10	0	11	2	0	- 1	2	21
00	CARTER, Keith	g	2-4	0-2	1-2	0	5	5	1	5	3	2	1	0	15
02	WALKER, Tevonn	g	3-4	1-2	3-4	0	3	3	3	10	2	- 1	0	- 1	15
05	WALKER, Darien	g	9-17	1-7	1-1	- 1	9	10	1	20	- 1	- 1	0	- 1	31
01	NICKERSON, E. Victor		1-5	0-2	3-4	2	1	3	3	5	2	3	0	0	21
03	JOSEPH, Max		2-6	1-4	4-4	0	- 1	- 1	2	9	0	0	0	- 1	29
15	WILLIAMS, Lexus		3-5	1-3	2-3	- 1	1	2	1	9	2	0	0	- 1	13
22	DAVIDSON, Nick		1-2	0-0	0-0	0	- 1	- 1	1	2	1	0	0	2	12
23	ADEKOYA, Jubril		2-3	0-0	2-2	2	1	3	1	6	- 1	- 1	0	- 1	13
30	LEVINGSTON SIMON, C.		1-2	0-0	0-0	- 1	3	4	2	2	- 1	0	0	0	12
	Team					- 1	1	2							
	Totals		34-62	4-21	17-23	14	36	50	16	89	18	9	2	9	200

Score by periods	1st	2nd	Total
Trinity Christian	27	15	42
Valparaiso	48	41	89

FG % 1st Half: 19-34 55.9% 2nd half: 15-28 53.8% Game: 34-62 54.8% SFG % 1st Half: 1-10 10.0% 2nd half: 3-11 27.3% Game: 4-21 19.0% FT % 1st Half: 9-14 64.3% 2nd half: 8-9 88.9% Game: 17-23 73.9%







**Contact: AARON LEAVITT** Aaron.Leavitt@valpo.edu

Office: 219.464.6953 Cell: 219.476.6680 www.valpoathletics.com Valpo Sports Media Relations Athletics-Recreation Center 1009 Union Street Valparaiso IN 46383

#### Game #6 Sunday, Nov. 21, 2015 #25/rv Oregon 73, Valpo 67

Official Basketball Box Score -- Game Totals -- Final Statistics Valparaiso vs Oregon 11-22-15 3:02 PM at Matthew Knight Arena, Eugene, Ore.

Valparaiso 67 • 5-1

		Total	3-1-0		Re	ooun	us							
##	Player	FG-FGA	FG-FGA	FT-FTA	Off	Def	Tot	PF	TP	Α	TO	Blk	Stl	Min
25	PETERS, Alec f	4-9	3-7	2-3	1	2	3	2	13	2	3	0	1	35
14	FERNANDEZ, Vashil	1-4	0-0	0-0	3	4	7	4	2	0	0	4	0	21
00	CARTER, Keith 9	3-9	1-5	1-1	3	4	7	4	8	2	2	1	1	30
02	WALKER, Tevonn g	6-13	2-7	0-0	1	2	3	2	14	2	-1	0	0	30
05	WALKER, Darien	3-9	3-7	2-2	0	4	4	2	11	- 1	2	0	3	22
01	NICKERSON, E. Victor	0-1	0-1	0-0	0	0	0	2	0	0	2	0	0	5
03	JOSEPH, Max	0-0	0-0	0-0	0	0	0	1	0	1	1	0	0	11
11	HAMMINK, Shane	5-11	0-4	0-0	0	3	3	1	10	4	4	0	-1	23
23	ADEKOYA, Jubril	4-4	1-1	0-0	- 1	- 1	2	3	9	0	- 1	0	0	23
	Team				- 1	- 1	2							
	Totals	26-60	10-32	5-6	10	21	31	21	67	12	16	5	6	200

FG % 1st Hall: 15-33 45.5% 2nd half: 11-27 40.7% Game: 26-60 43.3% FG % 1st Hall: 4-14 28.6% 2nd half: 6-18 33.3% Game: 10-32 31.3% FT % 1st Hall: 1-2 50.0% 2nd half: 4-4 100.0% Game: 5-6 83.3%

#### Oregon 73 • 4-0

**	Player		FG-FGA	FG-FGA	FT-FTA	Off	Def	Tot	PF	TP	Α	TO	Blk	Stl	Min
23	Cook, Elgin	f	3-9	0-2	7-7	1	3	4	3	13	3	2	0	2	34
24	Brooks, Dillon	f	12-24	0-3	2-2	8	5	13	3	26	0	3	0	1	36
25	Boucher, Chris	С	0-5	0-1	3-5	- 1	8	9	0	3	- 1	- 1	3	2	35
02	Benson, Casey	9	2-4	1-2	1-4	0	- 1	- 1	3	6	4	0	0	0	34
05	Dorsey, Tyler	g	7-9	3-4	4-5	- 1	4	5	1	21	- 1	4	0	2	33
00	Benjamin, Dwayne		0-5	0-3	0-0	0	- 1	1	1	0	0	0	0	2	19
21	Small, Kendall		2-2	0-0	0-1	0	0	0	0	4	0	3	0	0	6
35	Manuel, Trevor		0-0	0-0	0-0	0	- 1	- 1	0	0	0	0	0	0	2
41	Sorkin, Roman		0-0	0-0	0-0	0	0	0	0	0	0	0	0	0	- 1
	Team					3	- 1	4							
	Totals		26-58	4-15	17-24	14	24	38	11	73	9	13	3	9	200
	3FG % 1st Half: 1-5 20	0.0% 2r	nd half: 3	i-30 50.1 -10 30.1 '-9 77.1	0% Ga	me:	26-58 4-15 17-24	2	4.8% 6.7% 0.8%						Deadball tebounds 4,1

Game #9

Thursday, Dec. 3, 2015

Valpo 61, Belmont 57

2-0 U-2 U-0 1 3 4 1-5 U-2 U-0 0 2 2 1 5 6 20-47 7-25 10-14 5 32 37

8 10 2 6 200

| In Off 2nd Fast | Points | Paint | T/O | Chance | Break | Bench | BELIMON | 24 | 18 | 8 | 4 | 11 | VALPO | 30 | 18 | 12 | 7 | 15 |

FG % 1st Half: 10-24 41.7% 2nd half: 10-23 43.5% Game: 20-47 42.6% 3FG % 1st Half: 2-10 20.0% 2nd half: 5-15 33.3% Game: 7-25 28.0% FT % 1st Half: 4-6 68.7% 2nd half: 6-8 75.0% Game: 10-14 71.4%

Officials: Dick Cartmell, Gregory Nixon, Rick Batsell Technical fouls: Valparaiso-None. Oregon-None. Attendance: 5752

Score by periods	1st	2nd	Total
Valparaiso	35	32	67
Oregon	33	40	73

Official Basketball Box Score – Game Totals – Final Statistics Belmont vs Valparaiso 12/03/15 7:00 p.m. at Valparaiso, Ind. (ARC)

BARNETTE, Taylor BRADSHAW, Craiq WINDLER, Dylan LAIDIG, Jeff SAMPSON, Burton MERCER, Mack McCLAIN, Kevin Team

Player
PETERS, Alec
FERNANDEZ, Vashil
CARTER, Keith
NICKERSON, E. Victor
WALKER, Darien
SKARA, David
HAMMINK, Shane

Team Totals

Valparaiso 61 • 7-2

23 ADEKOYA, Jubril



### Game #7 Tuesday, Nov. 23, 2015 Valpo 63, Oregon State 57

Official Basketball Box Score – Game Totals – Final Statistics Valparaiso vs Oregon State 11/24/15 6:00 PM at Corvallis, Ore. (Gill Coliseum)

#### Valparaiso 63 • 6-1

			Total	3-PU		Re	DOUL	us .							
**	Player		FG-FGA	FG-FGA	FT-FTA	Off	Def	Tot	PF	TP	Α	TO	Blk	Stl	Min
14	FERNANDEZ, Vashil	f	2-3	0-0	0-0	2	2	4	5	4	- 1	0	2	0	26
25	PETERS, Alec	f	3-12	2-7	3-4	3	9	12	3	11	- 1	3	- 1	- 1	38
00	CARTER, Keith	9	2-8	0-4	1-5	- 1	4	5	1	5	4	- 1	0	0	32
02	WALKER, Tevonn	9	5-9	1-2	4-4	0	4	4	4	15	- 1	3	0	2	27
05	WALKER, Darien	g	0-3	0-1	0-0	0	0	0	2	0	0	- 1	0	0	10
01	NICKERSON, E. Victor		2-3	1-1	2-2	0	0	0	2	7	-1	3	0	0	18
11	HAMMINK, Shane		6-9	0-1	3-4	- 1	5	6	2	15	0	2	0	3	33
23	ADEKOYA, Jubril		1-4	0-0	4-4	0	4	4	1	6	0	0	0	2	16
	Team					3	2	5							
	Totals		21-51	4-16	17-23	10	30	40	20	63	8	13	3	8	200
	FG % 1st Half: 14-30 46.7% 3FG % 1st Half: 4-9 44.4% FT % 1st Half: 2-4 50.0%	2r	d half: 0	-21 33. i-7 0. i-19 78.	0% Gar	ne:	21-51 4-16 17-23	2	1.2% 5.0% 3.9%						Deadball tebounds 4

#### Oregon State 57 • 4-1

10	Player		FG-FGA	FG-FGA	FT-FTA	Off	Def	Tot	PF	TP	A	TO	Blk	Stl	Min
12	Eubanks, Drew	f	0-1	0-0	0-0	- 1	6	7	1	0	0	2	5	1	30
30	Schaftenaar, Olaf	f	1-4	1-3	0-0	0	3	3	3	3	2	-1	0	0	19
01	PaytonII, Gary	9	11-25	0-2	3-5	6	5	11	1	25	2	2	0	3	40-
11	Duvivier, Malcolm	9	3-5	0-1	2-2	0	- 1	-1	2	8	0	- 1	0	0	30
13	Morris-Walker, Langs	9	0-3	0-1	1-2	0	2	2	2	- 1	2	- 1	0	0	19
02	Thompson Jr, Stephen		3-7	2-4	1-3	0	0	0	4	9	0	- 1	0	0	18
03	Tinkle, Tres		2-8	1-2	2-3	- 1	- 1	2	3	7	- 1	- 1	- 1	2	22
04	Bruce, Derrick		0-1	0-0	2-2	0	0	0	0	2	0	2	0	-1	12
05	N'diaye, Cheikh		0-0	0-0	0-0	0	0	0	0	0	0	0	0	0	3
23	Rakocevic, Gliforije		1-2	0-0	0-0	0	- 1	-1	3	2	0	1	0	0	7
	Team					0	3	3							
	Totals		21-56	4-13	11-17	8	22	30	19	57	7	12	6	7	200
	FG % 1st Half: 9-27 33.3% 3FG % 1st Half: 1-6 16.7%	2r	d half: 3	-29 41. -7 42.1	9% Gar		21-56 4-13	3	7.5%						Deadball Sebounds

Total 3-Ptr Rebounds

Officials: Randy McCall, Bob Staffen, Kevin Brill Technical fouls: Valparaiso-None. Oregon State-None. Attendance: 5235

Score by periods	1st	2nd	Total
Valparaiso	34	29	63
Oregon State	25	32	57

Last FG - VALPO 2nd-05:05, OSU 2nd-00:09. Largest lead - VALPO by 17 2nd-12:28, OSU by 2 1st-14:22. VALPO led for 35:06. OSU led for 02:21, Game was tied for 02:15.



## **Game #10** Wednesday, Dec. 9, 2015 Valpo 69, Indiana State 63

Official Basketball Box Score – Game Totals – Final Statistics Valparaiso vs Indiana State 12/09/15 7:05 pm at Hulman Center

**	Player		FG-FGA	FG-FGA	FT-FTA	Off	Def	Tot	PF	TP	Α	TO	Blk	Stl	Min
00	CARTER, Keith		2-9	2-6	1-2	0	0	0	3	7	2	2	0	2	25
01	NICKERSON, E. Victor		3-9	1-2	8-11	0	7	7	2	15	- 1	1	0	2	31
05	WALKER, Darien	٠	4-8	0-3	4-6	0	3	3	2	12	0	0	0	1	26
14	FERNANDEZ, Vashil		0-1	0-0	2-3	1	5	6	5	2	0	1	2	0	22
25	PETERS, Alec	٠	4-12	3-7	4-6	1	10	11	3	15	0	4	0	2	36
03	JOSEPH, Max		0-0	0-0	0-0	0	0	0	0	0	0	0	0	0	0+
10	SKARA, David		4-6	2-3	2-2	1	0	- 1	1	12	- 1	0	- 1	- 1	27
11	HAMMINK, Shane		2-3	0-0	0-0	1	2	3	3	4	2	2	0	- 1	15
23	ADEKOYA, Jubril		0-1	0-0	2-2	1	2	3	0	2	2	- 1	0	0	18
	Team					3	2	5							
	Totals		19-49	8-21	23-32	8	31	39	19	69	8	11	3	9	200
3	FG % 1st Half: 12-28 42.9% FG % 1st Half: 5-10 50.0% FT % 1st Half: 2-3 66.7%	21		-21 33.: -11 27.: I-29 72.	3% Gar	me:	19-49 8-21 23-32	3	8.8% 8.1% 1.9%						Deadball lebounds 5

			Total	3-Ptr		Re	boun	ds							
	Player		FG-FGA	FG-FGA	FT-FTA	Off	Def	Tot	PF	TP	Α	TO	Blk	Stl	Min
00	Clemons, Everett		1-4	0-0	0-0	2	4	6	3	2	2	1	0	3	25
01	Smith, Khristian		0-5	0-1	6-10	0	4	4	4	6	3	3	0	0	31
11	Brown, Devonte	٠	1-7	0-2	2-3	2	6	8	4	4	3	5	0	2	32
30	Van Scyoc, Matt		6-11	5-8	3-6	1	4	5	3	20	- 1	0	0	- 1	30
34	Murphy, Brandon	٠	1-4	0-0	2-2	3	0	3	4	4	0	2	- 1	- 1	15
04	Scott, Brenton		7-15	2-6	0-0	1	3	4	2	16	3	1	- 1	0	32
12	Bunschoten, Niels		2-2	1-1	0-0	0	0	0	4	5	0	0	- 1	0	7
20	Prusator, Grant		0-3	0-3	0-0	0	- 1	- 1	0	0	0	0	0	0	4
22	Burnett, Brandon		1-3	0-1	2-3	0	0	0	0	4	0	- 1	0	- 1	12
32	Paige, Laquarious		0-0	0-0	0-0	0	0	0	0	0	0	0	0	0	- 1
41	Rickman, Emondre		1-3	0-0	0-0	0	1	- 1	2	2	0	0	- 1	0	11
	Team					3	3	6							
	Totals		20-57	8-22	15-24	12	26	38	26	63	12	13	4	8	200
FG % 1st Hall: 5-27 18.5% 2nd hall: 15-30 50.0% Game: 20-57 35.1% Deadball 3FG % 1st Hall: 2-11 18.2% 2nd hall: 6-11 54.5% Game: 8-22 38.4% Rebounds															
															3

Officials: Mark Whitehead, Gerry Pollard, Randy Heimerman Technical fouls: Valparaiso-None. Indiana State-None. Attendance: 3621

Score by periods	1st	2nd	Total
Valparaiso	31	38	69
Indiana State	21	42	63

#### Game #8 Saturday, Nov. 28, 2015 Ball State 69, Valpo 66

Official Basketball Box Score -- Game Totals -- Final Statistics Valparaiso vs Ball State 11/28/15 2 p.m. at Muncie, Ind. (Worthen Arena)

### Valparaiso 66 • 6-2

0.0	Player	FG-FGA	FG-FGA	FT-FTA	Off	Def	Tot	PF	TP	Α	TO	Blk	Stl	M
25	PETERS, Alec f	10-18	5-9	3-3	2	3	5	3	28	1	- 1	0	0	3
14	FERNANDEZ, Vashil c	3-5	0-0	1-3	2	1	3	3	7	0	0	- 1	0	2
00	CARTER, Keith g	3-12	1-5	0-2	1	4	5	2	7	4	- 1	0	2	3
01	NICKERSON, E. Victor g	4-8	1-3	7-10	0	5	5	4	16	4	- 1	0	2	3
05	WALKER, Darien g	1-6	0-1	2-2	2	6	8	2	4	- 1	2	0	0	2
03	JOSEPH, Max	0-1	0-1	0-0	0	- 1	- 1	1	0	0	0	0	0	
10	SKARA, David	0-0	0-0	0-0	0	0	0	0	0	1	0	0	0	
11	HAMMINK, Shane	1-3	0-1	0-1	0	1	- 1	5	2	- 1	- 1	0	0	- 1
23	ADEKOYA, Jubril	1-4	0-0	0-0	1	2	3	2	2	2	- 1	0	1	- 1
	Team				1	0	- 1							
	Totals	23-57	7-20	13-21	9	23	32	22	66	14	7	- 1	5	20
	FG % 1st Half: 8-26 30.8% 2	nd half: 1	5-31 48.	4% Ga	me:	23-57	4	0.4%						Dead

3FG % 1st Half: 3-10 30.0% 2nd half: 4-10 40.0% Game: 7-20 35.0% FT % 1st Half: 4-8 50.0% 2nd half: 9-13 69.2% Game: 13-21 61.9%

#### Ball State 69 • 5-2

0.0	Player		FG-FGA	FG-FGA	FT-FTA	Off	Def	Tot	PF	TP	Α	TO	Blk	Stl	Mi
12	CALHOUN, Bo	f	5-8	3-4	2-2	0	5	5	5	15	1	0	1	0	2
15	HOUSE, Franko	f	5-10	0-1	4-4	3	5	8	5	14	0	- 1	1	0	21
33	WEBER, Ryan	f	2-4	2-3	1-2	1	6	7	4	7	- 1	2	0	- 1	3
00	KIAPWAY, Francis	9	1-1	1-1	4-4	0	2	2	1	7	2	0	1	1	2
01	SMITH, Naiel	g	1-2	0-1	0-0	0	1	- 1	1	2	- 1	2	0	- 1	15
22	TYLER, Jeremie		2-5	0-2	0-1	0	1	-1	1	4	-1	- 1	0	- 1	13
24	DAVIS, Jeremiah		3-8	0-3	4-6	0	5	5	1	10	6	2	1	0	2
34	SELLERS, Sean		1-5	1-3	0-0	0	2	2	2	3	0	0	0	0	1
41	MOSES, Trey		3-5	0-1	1-4	2	2	4	3	7	- 1	0	3	0	2
52	WELLS, Nate		0-2	0-0	0-0	0	0	0	0	0	0	0	0	0	-
	Team					- 1	1	2				2			
	Totals		23-50	7-19	16-23	7	30	37	23	69	13	10	7	4	20
	FG % 1st Half: 11-27 40.7			-23 52			23-50		6.0%						Deadt
	FG % 1st Half: 4-12 33.3			l-7 42.			7-19		6.8%					F	lebou
	FT % 1st Half: 3-5 60.0	% 2r	nd half: 13	-18 72.	2% Gar	me:	16-23	6	9.6%						4

Officials: Glenn Mayborg, Lewis Garrison, Todd Williams Technical fouls: Valparaiso-None. Ball State-None. Attendance: 2447 Ball State #15 Fouled Out at 6:01 & #12 Fouled out at :49.9 Valparaiso #11 Fouled Out at 5:14

		Total
23	43	66
29	40	69

Score tied - 3 times.

#### **Game #11** Friday, Dec. 11, 2015 Valpo 71, Chicago State 53

Official Basketball Box Score -- Game Totals -- Final Statistics Valparaiso vs Chicago State 12/11/15 7:05 p.m. at Jones Convocation Center - Chicago, IL

			I otal	3-Ptf		. Ke	boun	as .							
**	Player		FG-FGA	FG-FGA	FT-FTA	Off	Def	Tot	PF	TP	Α	TO	Blk	Stl	Min
00	CARTER, Keith		3-9	1-3	2-3	0	3	3	2	9	9	- 1	0	4	27
01	NICKERSON, E. Victor	٠	0-1	0-1	0-0	0	0	0	1	0	- 1	3	0	0	12
05	WALKER, Darien	٠	4-11	4-9	0-0	0	3	3	2	12	4	2	- 1	2	24
14	FERNANDEZ, Vashil		2-4	0-0	1-2	1	6	7	3	5	0	0	2	- 1	27
25	PETERS, Alec	٠	8-11	6-6	4-4	2	5	7	1	26	0	0	- 1	- 1	32
03	JOSEPH, Max		0-0	0-0	0-0	0	0	0	0	0	1	2	0	0	10
10	SKARA, David		1-4	1-4	3-4	0	4	4	3	6	2	- 1	0	- 1	16
11	HAMMINK, Shane		3-6	1-2	0-0	2	2	4	0	7	- 1	- 1	0	3	23
15	WILLIAMS, Lexus		0-2	0-1	0-0	0	0	0	0	0	0	- 1	0	0	5
22	DAVIDSON, Nick		0-0	0-0	0-0	0	0	0	0	0	0	0	0	0	2
23	ADEKOYA, Jubril		2-8	1-1	1-2	3	3	6	3	6	0	2	0	0	21
30	LEVINGSTON SIMON, C.		0-0	0-0	0-0	0	0	0	1	0	0	0	0	0	1
	Team					0	1	- 1							
	Totals		23-56	14-27	11-15	8	27	35	16	71	18	13	4	12	200
3	FG % 1st Half: 14-34 41.2% FG % 1st Half: 9-18 50.0% FT % 1st Half: 2-3 66.7%	21	d half: 5	-22 40: i-9 55: -12 75:	6% Ga	me:	23-56 14-27 11-15	5	1.1% 1.9% 3.3%						Deadball lebounds 0

Chicago State 53 • 3-7

		Total	3-Ptr		Re	boun	ds							
0.0	Player	FG-FGA	FG-FGA	FT-FTA	Off	Def	Tot	PF	TP	Α	TO	Blk	Stl	Min
00	Adekoya, Jawad .	1-4	1-2	2-2	1	1	2	1	5	1	2	0	0	28
03	Cole, Elliott .	0-5	0-4	0-0	0	1	-1	1	0	1	-1	0	-1	15
15	Palmer, Trayvon .	3-6	0-2	2-4	4	6	10	3	8	0	- 1	- 1	-1	38
21	Batson, Joshua .	3-4	0-1	0-0	0	1	-1	3	6	2	4	0	0	24
44	Davis, Quron .	0-3	0-0	2-2	0	1	-1	1	2	0	0	0	0	12
01	Woods, Kieran	5-12	1-3	3-4	0	2	2	1	14	5	4	0	0	28
05	Eaves, Anthony	3-5	3-4	0-0	0	4	4	0	9	0	2	0	0	12
10	Sims Jr., Fred	0-2	0-1	0-0	0	2	2	0	0	0	- 1	- 1	0	5
14	Dixon, Delundre	0-0	0-0	0-0	0	1	- 1	1	0	0	2	0	- 1	9
32	Byrd, Montana	0-0	0-0	0-0	0	1	-1	0	0	0	0	0	0	2
33	Madrid-Andrews, J.	2-4	0-0	0-0	0	4	4	4	4	0	0	- 1	0	21
35	Friend, Devon	2-3	0-0	1-3	0	0	0	0	5	0	0	- 1	0	6
	Team				0	4	4							
	Totals	19-48	5-17	10-15	5	28	33	15	53	9	17	4	3	200

FG % 1st Half: 6-27 22.2% 2nd half: 13-21 61.9% Game: 19-48 39.6% 3FG % 1st Half: 3-12 25.0% 2nd half: 2-5 40.0% Game: 5-17 29.4% FT % 1st Half: 8-8 100.0% 2nd half: 2-7 28.6% Game: 10-15 68.7%

| In Off 2nd Fast | Points | Paint | T/O | Chance Break | Bench | VALPO | 18 | 13 | 12 | 6 | 19 | CHIST | 26 | 8 | 11 | 2 | 32 |



## Men's Basketball Game Notes

**Contact: AARON LEAVITT** Aaron.Leavitt@valpo.edu

Office: 219.464.6953 Cell: 219.476.6680 www.valpoathletics.com Valpo Sports Media Relations Athletics-Recreation Center 1009 Union Street Valparaiso IN 46383

#### **Game #12 Saturday, Dec. 19, 2015** Valpo 74, Missouri State 45

Official Basketball Box Score -- Game Totals -- Final Statistics Missouri State vs Valparaiso 12/19/15 1:30 p.m. at Valparaiso, Ind. (ARC)

MI	ssouri State 45 • 4-7														
			Total	3-Ptr		Re	boun	ds							
**	Player		FG-FGA	FG-FGA	FT-FTA	Off	Def	Tot	PF	TP	Α	TO	Blk	Stl	Min
05	Obediah Church	f	3-7	0-0	0-0	1	3	4	2	6	0	3	2	0	21
30	Camyn Boone	f	3-8	0-0	2-3	-1	3	4	1	8	1	- 1	1	- 1	20
04	Dequon Miller	9	4-12	0-3	4-4	0	5	5	3	12	- 1	2	0	- 1	33
23	Dorrian Williams	9	1-5	0-2	0-0	0	2	2	3	2	2	4	0	0	19
33	Chris Kendrix	я	0-1	0-0	1-2	- 1	0	- 1	2	- 1	- 1	2	0	0	13
01	Robin Thompson		1-2	0-0	0-2	0	0	0	0	2	0	0	0	0	4
03	Loomis Gerring		2-6	0-1	1-2	0	0	0	1	5	0	0	0	1	15
11	Jarred Dixon		2-4	0-0	0-2	0	2	2	0	4	1	2	0	2	25
20	Ryan Kreklow		1-6	1-4	0-0	- 1	5	6	0	3	3	- 1	- 1	- 1	31
25	Jordan Martin		0-1	0-0	2-4	-1	0	- 1	4	2	1	0	1	- 1	9
50	Tyler McCullough		0-1	0-0	0-0	2	4	6	0	0	0	0	2	0	10
	Team					2	0	2							
	Totala		47 F2	4.40	10.10	0	24	22	40	AE	40	45	7	7	200

lotals		 501 10	40  10 10	/ / 200
3FG % 1st Half: 0-6 0.0%	2nd half: 8-28 2nd half: 1-4 2nd half: 5-13	1-10 10.0%		Deadbal Rebound 5,1

**	Player		FG-FGA	FG-FGA	FT-FTA	Off	Def	Tot	PF	TP	Α	TO	Blk	Stl	Min
25	PETERS, Alec	f	7-14	3-6	2-2	3	7	10	3	19	0	1	0	0	27
14	FERNANDEZ, Vashil	С	2-4	0-0	0-0	2	5	7	3	4	0	2	1	2	26
00	CARTER, Keith	g	3-5	2-4	0-0	0	- 1	1	0	8	7	2	0	2	27
02	WALKER, Tevonn	g	7-13	3-5	1-2	2	4	6	1	18	2	1	0	2	22
05	WALKER, Darien	g	2-7	2-4	0-0	2	2	4	0	6	1	0	1	1	19
03	JOSEPH, Max		0-2	0-0	0-0	0	- 1	- 1	2	0	0	0	0	0	7
10	SKARA, David		1-6	1-4	1-2	- 1	3	4	4	4	- 1	2	1	0	21
11	HAMMINK, Shane		3-9	1-4	0-0	0	0	0	2	7	3	3	0	-1	20
15	WILLIAMS, Lexus		1-3	0-2	0-0	0	0	0	1	2	0	0	0	- 1	8
22	DAVIDSON, Nick		0-0	0-0	2-2	1	0	- 1	0	2	1	0	0	0	5
23	ADEKOYA, Jubril		1-4	0-0	2-3	2	4	6	2	4	0	- 1	0	0	16
30	LEVINGSTON SIMON, C.		0-0	0-0	0-0	1	0	-1	0	0	0	0	0	0	2
	Team					3	4	7							
	Totals		27-67	12-29	8-11	17	31	48	18	74	15	12	3	9	200
FG % 1st Half: 14-36 38.9% 2nd half: 13-31 41.9% Game: 27-67 40.3% Deadeal SFG % 1st Half: 7-16 43.8% 2nd half: 5-13 38.5% Game: 12-29 41.4% Rebounds FT % 1st Half: 0-0 0.0% 2nd half: 8-11 72.7% Game: 8-11 72.7% 1															

Officials: Randy Heimerman, Larry Martin, John Moore Technical fouls: Missouri State-None. Valparaiso-None. Attendance: 345R

1st	2nd	Total		In	Off	2nd	Fast	
23	22	45				Chance		Ben 16
35	39	74	VALPO		7	17	10	16
	23	23 22	23 22 45	23 22 45 Points MSU	23 22 45 Points Paint MSU 22	23 22 45 Points Paint T/O MSU 22 11	23 22 45 Points Paint T/O Chance MSU 22 11 7	23 22 45 Points Paint T/O Chance Break MSU 22 11 7 10

#### **Game #15** Friday, Jan. 8, 2016 Valpo 84, Oakland 67

Official Basketball Box Score -- Game Totals -- Final Statistics Valparaiso vs Oakland 01/08/16 7:00 p.m. at Rochester, Mich.(Blacktop at the O'rena)

			Total	3-Ptr		Re	boun	ds .							
**	Player		FG-FGA	FG-FGA	FT-FTA	Off	Def	Tot	PF	TP	Α	TO	Blk	Stl	Min
10	SKARA, David	f	2-4	1-2	4-6	1	- 1	2	3	9	6	-1	0	0	22
25	PETERS, Alec	f	6-10	0-2	3-4	4	7	11	0	15	1	- 1	0	-1	32
14	FERNANDEZ, Vashil	О	4-9	0-0	1-2	5	7	12	4	9	- 1	2	3	0	33
00	CARTER, Keith	g	3-6	1-3	2-2	0	2	2	3	9	6	3	0	-1	33
02	WALKER, Tevonn	g	7-13	6-8	4-4	- 1	6	7	2	24	2	- 1	0	0	28
01	NICKERSON, E. Victor		1-2	0-1	0-0	0	0	0	0	2	0	2	1	0	6
03	JOSEPH, Max		0-0	0-0	0-0	0	0	0	0	0	0	0	0	0	1
05	WALKER, Darien		3-5	1-2	1-2	-1	6	7	1	8	2	- 1	1	0	19
11	HAMMINK, Shane		1-3	0-1	2-2	- 1	2	3	1	4	0	3	0	0	12
23	ADEKOYA, Jubril		1-5	0-1	2-2	-1	3	4	4	4	0	2	1	-1	14
	Team					0	- 1	1				- 1			
	Totals		28-57	9-20	19-24	14	35	49	18	84	18	17	6	3	200
	FO. 0. 4-111-15. 44.04. 4F.00.						00.57								

FG % 1st Half:	14-31	45.2%	2nd half:	14-26	53.8%	Game:	28-57	49.1%
3FG % 1st Half:	5-13	38.5%	2nd half:	4-7	57.1%	Game:	9-20	45.0%
FT % 1st Half:	4-8	50.0%	2nd half:	15-16	93.8%	Game:	19-24	79.2%

			Total	3-1-0		Re	ooun	us							
	Player		FG-FGA	FG-FGA	FT-FTA	Off	Def	Tot	PF	TP	Α	TO	Blk	Stl	Min
04	HAYES, Jalen	f	5-12	0-0	3-6	3	3	6	4	13	2	1	3	3	35
24	GIBSON, Percy	c	1-4	0-0	0-0	-1	2	3	3	2	1	- 1	0	1	18
20	FELDER, Kay	g	8-28	2-10	2-4	0	2	2	3	20	6	2	0	1	39
30	DORSEY-WALKER, S.	g	4-7	2-3	1-2	1	3	4	2	11	2	- 1	0	0	31
35	WALKER, Martez	Я	1-3	0-1	1-2	4	2	6	2	3	0	2	0	0	22
02	DANIELS, Nick		1-8	0-4	4-4	0	2	2	3	6	- 1	- 1	0	2	25
10	HOOPER, Max		4-7	4-7	0-0	0	4	4	2	12	0	0	0	-1	23
13	BRECHTING, Brad		0-0	0-0	0-0	0	0	0	0	0	0	0	0	0	2
14	HILL-MAIS, Xavier		0-1	0-0	0-0	0	0	0	2	0	0	0	0	0	5
	Team					4	0	4							
	Totals		24-70	8-25	11-18	13	18	31	21	67	12	8	3	8	200
	FG % 1st Half: 12-37 32.4% FG % 1st Half: 5-17 29.4% FT % 1st Half: 5-8 62.5%	21	nd half:	2-33 36. 3-8 37. -10 60.	5% Ga	me:	24-70 8-25 11-18	3	4.3% 2.0% 1.1%						Deadba teboun: 5

1st	2nd	Total		In	Off	2nd	Fast	
37	47	84	Points	Paint	T/O	Chance	Break	Ber
34	33	67	VALPO	32 18	12	14	2	1
	37	37 47	37 47 84	37 47 84 Points VALPO	37 47 84 Points Paint VALPO 32	37 47 84 Points Paint T/O VALPO 32 12	37 47 84 Points Paint T/O Chance VALPO 32 12 14	37 47 84 Points Paint T/O Chance Break VALPO 32 12 14 2

Last FG - VALPO 2nd-02:50, OAK 2nd-00:34. Largest lead - VALPO by 20 2nd-00:45, OAK by 4 1st-13:51. VALPO led for 27:07. OAK led for 05:53. Game was fied for 06:45.

#### **Game #13** Monday, Dec. 28, 2015 Belmont 85, Valpo 81

Official Basketball Box Score – Game Totals – Final Statistics Valparaiso vs Belmont 12/28/15 7:00pm at Nashville, Tenn. (Curb Event Center)

			Total	3-Ptr		Re	ooun	ds							
**	Player		FG-FGA	FG-FGA	FT-FTA	Off	Def	Tot	PF	TP	Α	TO	Blk	Stl	Min
14	FERNANDEZ, Vashil	f	1-4	0-0	0-2	2	6	8	2	2	- 1	1	1	1	24
25	PETERS, Alec	f	3-11	2-5	5-6	5	5	10	4	13	0	- 1	- 1	1	31
00	CARTER, Keith	9	5-12	3-6	3-4	1	2	3	4	16	5	- 1	0	3	34
02	WALKER, Tevonn	9	4-9	2-4	3-4	0	1	1	5	13	0	1	0	0	24
05	WALKER, Darien	я	1-6	0-3	0-0	0	1	- 1	- 1	2	0	2	0	0	21
10	SKARA, David		5-6	1-1	2-2	0	5	5	3	13	- 1	2	- 1	1	23
11	HAMMINK, Shane		7-11	1-3	4-7	0	3	3	4	19	2	2	0	2	28
23	ADEKOYA, Jubril		1-1	0-0	1-2	1	3	4	2	3	0	2	- 1	0	15
	Team					0	1	- 1							
	Totals		27-60	9-22	18-27	9	27	36	25	81	9	12	4	8	200
	FG % 1st Half: 11-30 36.7% FG % 1st Half: 3-10 30.0%			-30 53.: -12 50.i			27-60 9-22		5.0% 0.9%						Deadball

#### Belmont 85 • 8-6

32 EGEREZE Amanze     1     2.3     1-2     2.2     1     1     2     5     7       30 BRADDS, Evan     1     11-17     0-1     4-7     2     2     8     10     0     28       or LUKE, Austin     9     1-3     1-2     2-2     0     4     4     1     5       20 BRADETHE, Taylor     9     6-10     4-7     0-0     0     2     2     1     6     4     21       20 BRADSHW, Criag     9     5-13     2-6     9-10     1     5     6     4     21															
35         BRADDS, Evan         f         11-17         0-1         4-7         2         8         10         0         26           01         LUKE, Austin         9         1-3         1-2         2-2         0         4         1         15           20         BARNETTE, Taylor         9         6-10         4-7         0-0         0         2         2         1         1           23         BRADSHAW, Craig         9         5-13         2-6         9-10         1         5         6         4         21	A TO	TP	- TF	PF	Tot	Def	Off	FT-FTA	FG-FGA	FG-FGA			Player	Player	**
01 LUKE, Austin 9 1-3 1-2 2-2 0 4 4 1 5 20 BARNETTE, Taylor 9 6-10 4-7 0-0 0 2 2 1 1 16 23 BRADSHAW, Craig 9 5-13 2-6 9-10 1 5 6 4 21	2 3	7	5 7	5	2	1	1	2-2	1-2	2-3	f	nze	EGEKEZE, Amanz	2 EGEK	32
20 BARNETTE, Taylor g 6-10 4-7 0-0 0 2 2 1 16 23 BRADSHAW, Craig g 5-13 2-6 9-10 1 5 6 4 21	2 1	26	) 26	0	10	8	2	4-7	0-1	11-17	f		BRADDS, Evan	s BRAD	35
23 BRADSHAW, Craig g 5-13 2-6 9-10 1 5 6 4 21	6 4	5		- 1	4	4	0	2-2	1-2	1-3	9		LUKE, Austin	LUKE,	01
	2 0	16	16	- 1	2	2	0	0-0	4-7	6-10	9	lor	BARNETTE, Taylo	BARN	20
CMITH Nick 00 00 00 1 1 2 0	4 2	21	1 21	4	6	5	1	9-10	2-6	5-13	9	aig	BRADSHAW, Crain	BRAD	23
	1 0	0	2 (	2	1	1	0	0-0	0-0	0-0			SMITH, Nick	2 SMITH	02
03 WINDLER, Dylan 1-4 0-3 1-1 1 2 3 3 3	1 0	3	3 3	3	3	2	1	1-1	0-3	1-4			WINDLER, Dylan	3 WIND	03
os LAIDIG, Jeff 0-0 0-0 0-0 0 0 0 0	1 0	0	) (	0	0	0	0	0-0	0-0	0-0			LAIDIG, Jeff	s LAIDIO	05
25 MERCER, Mack 2-3 0-1 1-2 0 1 1 2 5	1 2	5	2 5	2	- 1	1	0	1-2	0-1	2-3			MERCER, Mack	s MERC	25
30 MCCLAIN, Kevin 1-2 0-1 0-1 0 0 0 1 2	0 0	2	1 2	- 1	0	0	0	0-1	0-1	1-2			MCCLAIN, Kevin	MCCL	30
41 HADDEN, Tyler 0-3 0-1 0-0 1 1 2 1 0	0 2	0		- 1	2	1	1	0-0	0-1	0-3			HADDEN, Tyler	1 HADD	41
Team 1 2 3					3	2	1						Team	Team	
Totals 29-58 8-24 19-25 7 27 34 20 85 2	20 14	85	85	20	34	27	7	19-25	8-24	29-58	П		Totals	Totals	
FG % 1st Half: 13-30 43.3% 2nd half: 16-28 57.1% Game: 29-58 50.0% 3FG % 1st Half: 6-15 40.0% 2nd half: 2-9 22.2% Game: 8-24 33.3% FT % 1st Half: 2-4 50.0% 2nd half: 17-21 81.0% Game: 18-25 76.0%			6	3.3%	3	8-24	me:	2% Gar	2-9 22.2	nd half: 2	2n	40.0%	3FG % 1st Half: 6-15	3FG % 1st	3

by periods	1st	2nd	Total		In	Off	2nd
aiso	33	48	81	Points	Paint	T/O	Chance
nt	34	51	85	VALPO BEL	32 42	10	11

### **Game #16** Sunday, Jan. 10, 2016 Valpo 92, Detroit 74

Official Basketball Box Score – Game Totals – Final Statistics Valparaiso vs Detroit 01/10/16 1:05 PM at Calihan Hall - Detroit, Mich.

Va	Iparaiso 92 • 13-3 (3-0 HL)														
			Total	3-Ptr		Re	boun	ds							
**	Player		FG-FGA	FG-FGA	FT-FTA	Off	Def	Tot	PF	TP	Α	TO	Blk	Stl	Min
10	SKARA, David	f	4-6	0-2	2-2	2	3	5	3	10	- 1	2	0	0	28
25	PETERS, Alec	f	12-20	4-10	11-11	5	9	14	3	39	2	0	- 1	0	37
14	FERNANDEZ, Vashil	С	0-0	0-0	0-0	- 4	3	7	5	0	0	- 1	3	0	19
00	CARTER, Keith	9	1-11	1-8	4-4	0	- 1	- 1	1	7	7	0	- 1	2	33
02	WALKER, Tevonn	я	6-14	1-4	8-10	1	2	3	3	21	2	0	0	0	28
01	NICKERSON, E. Victor		0-1	0-1	2-2	0	0	0	1	2	0	1	0	- 1	5
03	JOSEPH, Max		0-0	0-0	0-0	0	0	0	0	0	0	0	0	0	1
05	WALKER, Darien		3-8	1-2	0-0	0	0	0	4	7	0	2	0	- 1	12
11	HAMMINK, Shane		1-3	0-1	0-0	1	4	5	2	2	2	2	0	0	13
23	ADEKOYA, Jubril		1-2	0-0	2-4	1	7	8	1	4	0	1	0	0	24
	Team					1	1	2				1			
	Totals		28-65	7-28	29-33	15	30	45	23	92	14	10	5	4	200
3	FG % 1st Half: 18-39 46.2% FG % 1st Half: 4-16 25.0% FT % 1st Half: 10-11 90.9%	21	nd half: 3-	0-26 38.5 -12 25.6 0-22 86.4	0% Gar	me:	28-65 7-28 29-33	2	3.1% 5.0% 7.9%						Deadball lebounds
	1 1 /2 100 1 mar. 10*11 30.376	21	na resel. 10	· LL 00.	·~ Gai		00	0	/0						

#### Detroit 74 • 9-6 (3-1 HL)

			Total	3-Ptr		Re	boun	ds							
**	Player		FG-FGA	FG-FGA	FT-FTA	Off	Def	Tot	PF	TP	Α	TO	Blk	Stl	Min
21	HOGAN, Jaleel	f	3-6	0-0	0-3	2	2	4	4	6	0	2	0	0	21
25	BLACKSHEAR, Gerald	1	2-2	0-0	0-0	2	4	6	2	4	0	0	2	0	23
01	WILSON, Anton	9	5-7	4-5	9-9	1	2	3	4	23	0	3	2	0	34
04	BRUNDIDGE, Carlton	g	3-8	0-0	2-2	2	3	5	4	8	0	0	0	0	26
23	MCFOLLEY, Josh	9	0-5	0-2	2-2	0	0	0	5	2	- 1	0	0	0	14
00	JENKINS, Chris		4-10	3-5	2-2	1	4	5	5	13	4	1	0	0	28
05	GRANT, Matthew		0-2	0-0	0-0	1	1	2	0	0	0	0	0	1	7
11	WILLIAMS, Jarod		1-1	0-0	0-0	0	0	0	0	2	0	2	0	0	6
15	FOSTER-SMITH, Aaron		0-0	0-0	0-0	0	0	0	0	0	0	0	0	0	6
35	BASS, Paris		5-18	0-1	6-12	2	8	10	4	16	3	4	- 1	0	35
	Team					1	- 1	2							
	Totals		23-59	7-13	21-30	12	25	37	28	74	8	12	5	1	200
	FG % 1st Half: 10-31 32.3% 8FG % 1st Half: 3-7 42.9%			-28 46. -6 66.	7% Gar		23-59 7-13	5	9.0%						Deadball ebounds

Officials: Tim Gattis (R), Kevin Mathis (U), Larry Martin (U) Technical fouls: Valparaiso-None. Detroit-MCFOLLEY, Josh. Attendance: 1513

Score by periods	1st	2nd	Total
Valparaiso	50	42	92
Detroit	29	45	74

### **Game #14** Saturday, Jan. 2, 2016 Valpo 75, UIC 47

Official Basketball Box Score – Game Totals – Final Statistics UIC vs Valparaiso 01/02/16 1:00 p.m. at Valparaiso, Ind. (ARC)

#### UIC 47 • 2-10 (0-1)

		Lorai	3-PU		- Ke	DOUL	us .							
0.0	Player	FG-FGA	FG-FGA	FT-FTA	Off	Def	Tot	PF	TP	Α	TO	Blk	Stl	Min
10	DIXSON, Dikembe f	2-10	0-3	3-4	1	1	2	3	7	3	5	0	0	39
23	YOUNG, Najeal f	3-10	0-0	0-0	1	5	6	2	6	- 1	2	0	- 1	24
21	ODIASE, Tai c	3-9	0-0	1-2	0	4	4	1	7	0	2	- 1	0	25
01	BURNS, Paris g	1-4	0-1	0-0	0	1	- 1	2	2	0	- 1	0	0	17
04	WHITAKER, Lance	3-6	2-2	0-0	0	3	3	4	8	3	0	- 1	- 1	23
03	THOMAS, Hassan	0-2	0-0	0-0	0	1	- 1	0	0	0	0	0	- 1	6
05	KOLAWOLE, Michael	1-4	0-1	1-1	1	0	- 1	1	3	1	2	0	0	13
15	TORRES, Julian	1-2	0-0	1-3	2	3	5	0	3	2	0	0	0	15
22	HACKETT, Drew	0-3	0-1	0-0	0	0	0	3	0	- 1	- 1	- 1	- 1	16
34	McGUIRE, Markese	1-3	0-0	2-2	1	1	2	1	4	0	2	0	0	11
40	WIEGAND, Jake	3-6	0-0	1-1	- 1	2	3	4	7	0	- 1	0	0	11
	Team				4	2	6							
	Totals	18-59	2-8	9-13	11	23	34	21	47	11	16	3	4	200

FG % 1st Half: 8-28 28.6% 2nd half: 10-31 32.3% Game: 18-59 30.5% 3FG % 1st Half: 0-1 0.0% 2nd half: 2-7 28.6% Game: 2-8 25.0% 5FT % 1st Half: 4-5 80.0% 2nd half: 5-8 62.5% Game: 9-13 80.2%

#### Valparaiso 75 • 11-3 (1-0)

			Total	3-Ptr		Re	boun	ds							
**	Player		FG-FGA	FG-FGA	FT-FTA	Off	Def	Tot	PF	TP	Α	TO	Blk	Stl	Min
10	SKARA, David	f	2-4	1-2	4-7	0	2	2	1	9	0	2	1	0	22
25	PETERS, Alec	f	4-6	1-2	3-3	2	7	9	1	12	0	0	- 1	- 1	27
14	FERNANDEZ, Vashil	c	2-5	0-0	2-4	6	7	13	2	6	0	2	6	0	23
00	CARTER, Keith	9	5-8	3-5	2-2	0	3	3	1	15	4	2	0	3	30
02	WALKER, Tevonn	g	1-9	0-1	0-0	- 1	5	6	0	2	5	- 1	0	- 1	20
03	JOSEPH, Max		1-2	0-0	1-2	0	0	0	0	3	0	0	0	- 1	- 4
05	WALKER, Darien		4-9	1-4	2-2	0	- 1	- 1	2	11	- 1	0	0	0	25
11	HAMMINK, Shane		5-8	1-2	2-2	0	0	0	3	13	- 1	4	0	0	22
15	WILLIAMS, Lexus		0-0	0-0	1-2	0	0	0	2	- 1	0	0	0	0	- 4
22	DAVIDSON, Nick		0-0	0-0	0-0	0	0	0	0	0	0	0	0	0	2
23	ADEKOYA, Jubril		1-3	1-1	0-0	0	5	5	4	3	- 1	2	- 1	3	19
30	LEVINGSTON SIMON, C.		0-0	0-0	0-0	0	0	0	0	0	0	0	0	0	2
	Team					- 1	3	4				- 1			
Т	Totals		25-54	8-17	17-24	10	33	43	16	75	12	14	9	9	200
	FG % 1st Half: 11-27 40.7% FG % 1st Half: 4-10 40.0%			I-27 51.			25-54 8-17		6.3% 7.1%						Deadba
3	FT % 1st Half: 11-13 84.6%			-7 57. -11 54.			8-17 17-24		0.8%						3

Officials: Jeff Spedoske, Tyler Kumpf, Kendal Smith Technical fouls: UIC-None. Valparaiso-None.

Score by periods		2100	Total	1
UIC	20	27	47	1
Valparaiso	37	38	75	

## Thursday, Jan. 14, 2016 Valpo 68, Milwaukee 56

**Game #17** 

Official Basketball Box Score -- Game Totals -- Final Statistics Milwaukee vs Valparaiso 01/14/16 7:00 p.m. at Valparaiso, Ind. (ARC)

**	Player		FG-FGA	FG-FGA	FT-FTA	Off	Def	Tot	PF	TP	Α	TO	Blk	Stl	Min
23	PANOSKE, J.J.	f	3-7	1-3	0-0	0	- 1	1	4	7	2	2	0	0	17
31	TIBY, Matt	f	5-13	3-5	2-2	2	9	11	2	15	2	- 1	0	0	35
34	ARIANS, Austin	f	1-3	0-2	0-0	0	- 1	- 1	0	2	0	- 1	0	0	28
01	JOHNSON, Jordan	g	7-13	2-7	3-4	0	2	2	4	19	6	2	0	0	39
02	SPRINGS, Akeem	g	5-9	3-5	0-1	0	3	3	4	13	1	3	0	0	37
03	STULL, Brock		0-0	0-0	0-0	0	0	0	0	0	0	2	0	0	- 1
05	WICHMANN, Cody		0-1	0-1	0-0	0	- 1	- 1	2	0	0	0	0	0	6
11	McCLOUD, JayQuan		0-4	0-2	0-0	- 1	0	- 1	1	0	0	- 1	0	- 1	20
30	LYLE, J.R.		0-1	0-1	0-2	0	0	0	0	0	0	0	0	- 1	16
50	PRAHL, Brett		0-0	0-0	0-0	0	- 1	- 1	1	0	0	0	0	0	- 1
	Team					- 1	0	- 1							
	Totals		21-51	9-26	5-9	4	18	22	18	56	11	12	0	2	200

FG % 1st Half: 11-27 40.7% 2nd half: 10-24 41.7% Game: 21-51 41.2% 3FG % 1st Half: 6-18 33.3% 2nd half: 3-8 37.5% Game: 9-26 34.6% FT % 1st Half: 2-2 100.0% 2nd half: 3-7 42.9% Game: 5-9 55.4%

FG % 1st Half: 15-28 53.6% 2nd half: 13-28 46.4% Game: 28-56 50.0% 3FG % 1st Half: 3-8 37.5% 2nd half: 2-8 25.0% Game: 5-16 31.3% FT % 1st Half: 5-10 50.0% 2nd half: 2-7 28.6% Game: 5-17 41.2%

al	paraiso 68 • 14-3 (4-0)														
			Total	3-Ptr		Re	boun	ds							
	Player		FG-FGA	FG-FGA	FT-FTA	Off	Def	Tot	PF	TP	Α	TO	Blk	Stl	Min
)	SKARA, David	f	4-6	0-0	0-0	2	1	3	0	8	-1	- 1	1	0	26
	PETERS, Alec	f	3-10	1-4	0-2	- 1	8	9	3	7	2	3	0	-1	34
	FERNANDEZ, Vashil	c	6-7	0-0	2-3	4	5	9	3	14	0	- 1	2	0	26
	CARTER, Keith	9	1-6	1-4	2-8	-1	2	3	2	5	-1	- 1	- 1	0	28
	WALKER, Tevonn	q	5-10	1-3	0-0	- 1	5	6	3	11	3	3	0	2	33
	NICKERSON, E. Victor		0-0	0-0	0-0	0	0	0	1	0	0	- 1	0	0	2
	WALKER, Darien		2-4	2-3	0-0	- 1	2	3	0	6	1	0	0	2	14
	HAMMINK, Shane		4-6	0-1	1-2	2	2	4	3	9	0	3	0	-1	17
ı	ADEKOYA, Jubril		3-7	0-1	2-2	4	2	6	1	8	- 1	- 1	0	0	20
	Team					2	2	4							
	Totals	ī	28-56	5-16	7-17	18	29	47	16	68	9	14	4	6	200

Score by periods	1st	2nd	Total
Milwaukee	30	26	56
Valparaiso	38	30	68







**Contact: AARON LEAVITT** Aaron.Leavitt@valpo.edu

Office: 219.464.6953 Cell: 219.476.6680 www.valpoathletics.com Valpo Sports Media Relations Athletics-Recreation Center 1009 Union Street Valparaiso IN 46383

**Game #20** 

Friday, Jan. 22, 2016

Wright State 73, Valpo 62

FG-FGA FG-FGA FT-FTA Off Def Tot PF

22-49 8-17 21-29 4 27 31 17

4 200

| In Off 2nd Fast | Points Paint T/O Chance Break Bench | VALPO 20 13 19 2 27 | WISH 19 12 5 0 26

0-2 4-7 0-0 1-3 0-4 0-4 5-6 0-2 0-0

FG % 1st Half: 10-26 38.5% 2nd half: 12-35 34.3% Game: 22-61 38.1% 3FG % 1st Half: 5-14 35.7% 2nd half: 5-14 35.7% Game: 10-28 35.7% FT % 1st Half: 0-0 0.0% 2nd half: 8-11 72.7% Game: 8-11 72.7%

FG % 1st Half: 8-26 30.8% 2nd half: 14-23 60.9% Game: 22-49 44.9% 3FG % 1st Half: 3-9 33.3% 2nd half: 5-8 62.5% Game: 8-17 47.1% FT % 1st Half: 3-7 42.9% 2nd half: 18-22 81.8% Game: 21-29 72.4%

Official Basketball Box Score – Game Totals – Final Statistics Valparaiso vs Wright State 1/22/16 7:00 PM EST at Wright State Nutter Center

Valparaiso 62 • 16-4, 6-1 HL

FERNANDEZ, Vashil CARTER, Keith WALKER, Tevonn NICKERSON, E. Victor

Wright State 73 • 12-8, 6-1 HL

Player
KARENA, Michael
HUGHES, Mark
BENZINGER, Grant
ALSTORK, Mark

Score by periods

### **Game #18** Saturday, Jan. 16, 2016 Valpo 85, Green Bay 70

Official Basketball Box Score — Game Totals — Final Statistics Green Bay vs Valparaiso 01/16/16 7:00 p.m. at Valparaiso, Ind. (ARC)

			Total	3-Ptr		Re	boun	ds							
**	Player		FG-FGA	FG-FGA	FT-FTA	Off	Def	Tot	PF	TP	Α	TO	Blk	Stl	Min
45	LOWE, Kenneth	f	1-8	0-0	0-0	3	3	6	5	2	1	3	1	0	25
03	SMALL, Khalil	9	1-8	0-3	1-2	-1	0	- 1	4	3	- 1	- 1	0	0	25
04	FOUSE, Jordan	9	6-14	2-6	0-0	3	3	6	3	14	4	3	2	2	32
12	LOVE, Carrington	9	9-20	3-11	1-7	1	- 1	2	4	22	2	2	0	4	36
34	COOPER, Charles	я	3-12	1-2	15-19	4	4	8	4	22	0	- 1	0	4	31
01	KANTER, Kerem		0-1	0-0	0-0	0	0	0	0	0	0	0	0	0	1
02	BOTZ, Turner		1-4	0-1	0-0	3	2	5	3	2	- 1	0	0	0	27
11	BROWN, Anthony		1-1	1-1	0-0	0	2	2	1	3	0	- 1	0	- 1	11
23	HURDLE, Jamar		1-2	0-0	0-0	0	- 1	- 1	4	2	0	0	0	0	7
32	FINDLAY, Tevin		0-1	0-0	0-0	0	0	0	0	0	0	0	0	0	5
	Team					- 1	3	4							
	Totals		23-71	7-24	17-28	16	19	35	28	70	9	11	3	11	200

FG % 1st Half: 9-34 26.5% 2nd half: 14-37 37.8% Game: 23-71 32.4% 3FG % 1st Half: 3-8 37.5% 2nd half: 4-16 25.0% Game: 7-24 29.2% FT % 1st Half: 7-12 58.3% 2nd half: 10-16 62.5% Game: 17-28 69.7%

**	Player		FG-FGA	FG-FGA	FT-FTA	Off	Def	Tot	PF	TP	Α	TO	Blk	Stl	Min
10	SKARA, David	f	3-8	0-3	3-3	0	- 1	1	2	9	0	3	0	1	20
25	PETERS, Alec	f	6-10	3-5	6-8	5	8	13	2	21	2	4	0	-1	35
14	FERNANDEZ, Vashil	О	6-7	0-0	1-2	3	8	11	2	13	- 1	- 1	5	0	29
00	CARTER, Keith	g	2-4	0-2	4-6	0	2	2	5	8	4	2	1	-1	25
02	WALKER, Tevonn	Я	1-6	0-3	0-2	2	- 1	3	4	2	2	5	0	1	24
01	NICKERSON, E. Victor		1-5	0-1	2-2	0	- 1	- 1	1	4	- 1	- 1	0	0	11
05	WALKER, Darien		2-7	1-3	5-6	2	7	9	3	10	2	- 1	0	1	23
11	HAMMINK, Shane		4-5	0-0	4-5	0	3	3	4	12	- 1	2	1	-1	19
23	ADEKOYA, Jubril		2-4	1-1	1-2	- 1	4	5	0	6	2	0	0	0	14
	Team					1	3	4							
	Totals		27-56	5-18	26-36	14	38	52	23	85	15	19	7	6	200
											Deadball tebounds 6				

Official Basketball Box Score – Game Totals – Final Statistics Valparaiso vs Northern Kentucky 01/24/16 1:00 PM at Highland Heights, Ky

Valparaiso 71 • 17-4, 7-1 HL

## Player

10 SKARA, David

14 FERNANDEZ, Vashil

15 PETER, Alec

10 CARTER, Keith

12 WALKER, Tevonn

11 NICKERSON, E. Victor

13 JOSEPH, Max

JOSEPH, Max WALKER, Darien HAMMINK, Shane WILLIAMS, Lexus DAVIDSON, Nick

## Player

10 GARNETT, Jordan !

11 BILLIPS, Jalen !

12 BILLIPS, Jalen !

13 WHITE, Tyler |

14 HOLLAND II, Lavone |

15 MURRAY, Cole |

16 GIESLER, Jake

22 ROSENWINKEL, Matt

JOHNSON, Todd MCDONALD, Drew DANOS, Dean

| In Off 2nd Fast | Points | Paint | T/O | Chance Break | Bench | GB | 28 | 17 | 22 | 2 | 7 | VALPO | 42 | 12 | 13 | 14 | 32 |

**Game #21** 

Sunday, Jan. 24, 2016

Valpo 71, Northern Kentucky 46

23-57 7-22 18-23 15 28 43 17

| 0 0 0 0 | | 15-51 4-15 | 12-16 | 9 18 27 17

Total 3-Per Rebounds | Total 9-Per | Total 9-Per | Total 4 TO 80k Still Min | Total 9-Per | Total 9-

FG % 1st Half: 9-24 37.5% 2nd half: 14-33 42.4% Game: 23-57 40.4% 3FG % 1st Half: 4-11 38.4% 2nd half: 3-11 27.3% Game: 7-22 31.8% FT % 1st Half: 12-14 85.7% 2nd half: 6-9 68.7% Game: 18-23 78.3%

FG % 1st Half: 9-31 29.0% 2nd half: 6-20 30.0% Game: 15-51 29.4% 3FG % 1st Half: 3-11 27.3% 2nd half: 1-4 25.0% Game: 4-15 28.7% FT % 1st Half: 1-3 33.3% 2nd half: 11-13 84.6% Game: 12-16 75.0%

#### **Game #19** Monday, Jan. 18, 2016 Valpo 96, Youngstown State 65

Official Basketball Box Score -- Game Totals -- Final Statistics Valparaiso vs Youngstown State 01/18/16 7:02 p.m. at Beeghly Center - Youngstown, Ohio

#### Valparaiso 96 • 16-3, 6-0 HL

1000 010 1000000															
44	Player		FG-FGA	FG-FGA	FT-FTA	Off	Def	Tot	PF	TP	A	TO	Blk	Stl	Min
10	SKARA, David	f	2-6	0-2	0-0	4	2	6	2	4	3	0	0	1	18
25	PETERS, Alec	f	7-11	4-4	0-0	1	2	3	2	18	2	0	0	0	14
14	FERNANDEZ, Vashil	С	4-7	0-0	2-2	6	6	12	3	10	- 1	2	3	0	21
00	CARTER, Keith	9	3-7	0-3	1-1	0	2	2	0	7	2	1	0	0	18
02	WALKER, Tevonn	g	2-9	0-4	0-0	4	5	9	1	4	3	0	0	3	18
01	NICKERSON, E. Victor		3-8	1-3	1-2	0	4	4	3	8	0	- 1	0	0	23
03	JOSEPH, Max		0-2	0-1	2-2	1	0	- 1	2	2	2	1	0	-1	12
05	WALKER, Darien		6-9	4-5	2-2	1	2	3	2	18	- 1	0	0	0	21
11	HAMMINK, Shane		1-2	0-1	4-4	0	2	2	1	6	0	1	0	-1	16
15	WILLIAMS, Lexus		1-4	0-2	0-0	1	2	3	3	2	0	- 1	0	0	9
22	DAVIDSON, Nick		1-2	1-2	2-2	0	0	0	0	5	0	0	0	0	8
23	ADEKOYA, Jubril		4-5	0-0	4-4	1	0	- 1	1	12	0	2	0	1	18
30	LEVINGSTON SIMON, C.		0-0	0-0	0-0	0	- 1	- 1	0	0	0	0	0	0	4
	Team					2	2	4							
	Totals		34-72	10-27	18-19	21	30	51	20	96	14	9	3	7	200
	FG % 1st Half: 20-38 52.6%	21	nd half: 14	-34 41.3	2% Gar	me:	34-72	4	7.2%						Deadbal

3FG % 1st Half: 7-15 46.7% 2nd half: 3-12 25.0% Game: 10-27 37.0% FT % 1st Half: 5-5 100.0% 2nd half: 13-14 92.9% Game: 18-19 94.7% Youngstown State 65 • 7-13, 2-5 HL

			IOIAI	3-PU		Re	ooun	us							
**	Player		FG-FGA	FG-FGA	FT-FTA	Off	Def	Tot	PF	TP	Α	TO	Blk	Sti	Min
00	Donlan, Matt	f	2-5	1-2	0-0	0	2	2	1	5	2	1	0	0	28
32	Kaufman, Jorden	О	0-4	0-0	0-0	2	0	2	4	0	- 1	2	0	0	10
23	Santiago, Francisco	9	3-8	0-1	0-0	0	- 1	- 1	0	6	2	- 1	0	0	29
24	Morse, Cameron	9	10-16	2-5	1-1	0	- 1	- 1	0	23	- 1	2	0	0	37
25	Andrews, Jordan	g	4-10	2-4	2-5	- 1	- 1	2	4	12	0	- 1	0	0	30
02	Haygood, Devin		0-1	0-0	2-2	0	- 1	- 1	4	2	0	0	1	1	9
10	Strollo, Ryan		0-0	0-0	0-0	0	0	0	0	0	0	0	0	0	3
11	Davis, Latin		2-4	1-2	1-1	0	2	2	1	6	0	- 1	0	0	11
15	Frantz, Brett		0-5	0-5	0-0	0	2	2	2	0	2	- 1	0	2	22
33	Nickels, Bryce		3-5	0-0	5-8	- 1	4	5	1	11	0	0	1	0	21
	Team					0	2	2							
	Totals		24-58	6-19	11-17	4	16	20	17	65	8	9	2	3	200
	FG % 1st Half: 11-28 39.3% FG % 1st Half: 2-9 22.2% FT % 1st Half: 4-7 57.1%	21	nd half: 4	1-30 43. -10 40. -10 70.	0% Gar	ne:	24-58 6-19 11-17	3	1.4% 1.6% 4.7%						Deadball ebounds 5,1

Officials: Joe DeRosa, Kipp Kissinger, Brooks Wells Technical fouls: Valparaiso-None. Youngstown State-None Attendance: 1703

Score by periods	1st	2nd	Total
Valparaiso	52	44	96
Youngstown State	28	37	65

### **Game #22** Thursday, Jan. 28, 2016 Valpo 77, Cleveland State 52

Official Basketball Box Score – Game Totals – Final Statistics Cleveland State vs Valparaiso 01/28/16 7:00 p.m. at Valparaiso, Ind. (ARC)

			Total	3-Ptr			boun	ds							
**	Player		FG-FGA	FG-FGA	FT-FTA	Off	Def	Tot	PF	TP	Α	TO	Blk	Stl	Min
05	BLOUNT, Jibri	f	1-2	0-0	1-2	- 1	2	3	3	3	- 1	1	- 1	0	17
33	FLANNIGAN, Demonte	- 1	5-12	0-0	0-0	0	- 1	- 1	3	10	0	- 1	- 1	0	24
03	EDWARDS, Rob	9	4-8	1-3	4-7	0	0	0	4	13	- 1	5	0	- 1	34
04	CARPENTER, Kenny	9	4-7	1-2	1-2	0	3	3	0	10	2	2	- 1	2	32
11	HALES, Terrell	я	0-1	0-0	0-2	0	3	3	- 1	0	0	3	0	2	17
00	SLOAN, Derek		1-1	0-0	1-2	0	3	3	- 1	3	2	0	- 1	0	13
13	JANSSEN, Jonathan		0-0	0-0	0-0	0	0	0	0	0	0	0	0	0	3
21	HASBARGEN, Tim		1-2	1-2	0-0	0	0	0	3	3	0	- 1	0	0	17
31	MAXWELL, Nelson		0-4	0-1	3-4	- 1	0	- 1	3	3	0	0	0	- 1	14
32	SCALES, Aaron		0-1	0-0	2-2	0	0	0	2	2	0	0	- 1	0	6
34	ROGERS, Jeron		0-0	0-0	0-0	0	0	0	0	0	0	- 1	0	0	8
41	ZOLLO, Vinny		2-6	0-2	1-2	0	2	2	2	5	0	- 1	0	0	15
	Team					3	3	6							
	Totals		18-44	3-10	13-23	5	17	22	22	52	6	15	5	6	200
	FG % 1st Half: 8-22 36.4%	2r	nd half: 10	-22 45.5			18-44		0.9%						Deadba
	FG % 1st Half: 1-4 25.0%			-6 33.3			3-10		0.0%					R	ebound
	FT % 1st Half: 6-9 66.7%	2r	nd half: 7	14 50.0	0% Gar	me:	13-23	5	6.5%						6

#### Valparaiso 77 • 18-4 (8-1)

	Player		FG-FGA	FG-FGA	FT-FTA	Off	Def	Tot	PF	TP	A	TO	Blk	Stl	Min
10	SKARA, David	f	4-7	1-4	1-2	3	0	3	1	10	2	5	0	0	20
25	PETERS, Alec	f	7-12	4-8	0-0	2	4	6	1	18	- 1	3	0	1	29
14	FERNANDEZ, Vashil	С	4-6	0-0	0-2	3	5	8	3	8	0	0	5	0	26
00	CARTER, Keith	g	2-5	1-3	2-2	0	5	5	0	7	7	- 1	0	1	24
02	WALKER, Tevonn	9	1-6	1-2	0-0	- 1	0	- 1	5	3	- 1	- 1	0	0	16
01	NICKERSON, E. Victor		0-1	0-0	0-0	0	0	0	4	0	3	3	- 1	- 1	14 5
03	JOSEPH, Max		0-0	0-0	1-2	- 1	- 1	2	1	- 1	0	0	0	1	
05	WALKER, Darien		3-7	1-3	0-0	- 1	3	- 4	1	7	- 1	0	0	0	19
11	HAMMINK, Shane		4-6	2-2	0-0	0	2	2	1	10	3	- 1	0	1	20
15	WILLIAMS, Lexus		1-2	0-1	0-0	0	0	0	0	2	0	0	0	0	4
22	DAVIDSON, Nick		0-0	0-0	2-2	0	0	0	0	2	0	0	0	0	3
23	ADEKOYA, Jubril		2-5	1-1	2-4	2	3	5	1	7	- 1	0	0	- 1	18
30	LEVINGSTON SIMON, C.		1-1	0-0	0-0	0	0	0	1	2	0	0	0	0	2
	Team					3	2	5							
	Totals		29-58	11-24	8-14	16	25	41	19	77	19	14	6	6	200
3	FG % 1st Half: 14-30 46.7% 2nd half: 15-28 53.6% Game: 29-58 50.0% Deachall 3FG % 1st Half: 61-3 46.2% 2nd half: 5-11 45.5% Game: 11-24 45.8% Rebounds FT % 1st Half: 2-6 33.3% 2nd half: 6-8 75.0% Game: 8-14 57.1% 2														

| In Off 2nd Fast | Points | Paint | T/O | Chance | Break | Bench | CSU | 22 | 6 | 3 | 2 | 16 | VALPO | 36 | 12 | 20 | 6 | 31 |

## **Game #23** Saturday, Jan. 30, 2016 Valpo 97, Youngstown State 68

Official Basketball Box Score -- Game Totals -- Final Statistics Youngstown State vs Valparaiso 01/30/16 7:00 p.m. at Valparaiso, Ind. (ARC)

0.0	Player	FG-FGA	FG-FGA	FT-FTA	Off	Def	Tot	PF	TP	Α	TO	Blk	Stl	Min
00	Donlan, Matt f	2-7	2-5	6-6	0	2	2	2	12	1	0	0	-1	34
33	Kaufman, Jorden	2-5	0-0	2-3	1	2	3	4	6	0	0	- 1	0	15
12	Morse, Cameron g	8-15	2-5	9-10	0	3	3	0	27	2	2	0	0	36
23	Santiago, Francisco	2-3	0-1	0-2	0	0	0	3	4	0	2	0	0	16
25	Andrews, Jordan	1-7	1-4	4-4	1	5	6	4	7	1	2	0	0	23
00	Haygood, Devin	0-0	0-0	2-4	0	0	0	2	2	0	0	0	0	6
10	Strollo, Ryan	1-1	1-1	0-0	0	0	0	0	3	0	0	0	0	3
11	Davis, Latin	1-6	0-1	0-0	2	1	3	2	2	3	0	0	- 1	27
14	Warford, Tyler	0-0	0-0	0-0	0	0	0	0	0	0	0	0	0	2
15	Frantz, Brett	0-2	0-2	3-4	0	1	- 1	1	3	0	2	0	- 1	15
33	Nickels, Bryce	1-8	0-0	0-2	0	5	5	3	2	1	0	- 1	0	23
	Team				1	2	3							
_	Totals	18-54	6-19	26-35	5	21	26	21	68	8	8	2	3	200
	3FG % 1st Half: 4-11 36.4% 2	nd half:	0-27 37: 2-8 25: 4-21 66:	0% Ga	me:	18-54 6-19 26-35	3	3.3% 1.6% 4.3%						Deadball Rebound 3

#### Valparaiso 97 • 19-4 (9-1)

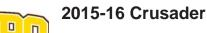
0.0	Player		FG-FGA	FG-FGA	FT-FTA	Off	Def	Tot	PF	TP	Α	TO	Blk	Sti	Min
10	SKARA, David	f	1-6	0-1	1-1	1	3	4	5	3	3	1	0	-1	17
25	PETERS, Alec	f	7-10	1-3	3-3	3	4	7	3	18	0	- 1	0	- 1	21
14	FERNANDEZ, Vashil	ċ	5-8	0-0	1-5	3	10	13	2	11	0	0	2	0	23
00	CARTER, Keith	g	5-9	2-4	1-1	0	4	4	2	13	3	0	0	0	19
02	WALKER, Tevonn	9	3-5	0-1	1-2	0	4	4	3	7	3	0	0	-1	22
01	NICKERSON, E. Victor		1-2	0-0	0-0	0	2	2	2	2	5	- 1	0	- 1	13
03	JOSEPH, Max		1-3	0-1	4-5	0	0	0	1	6	0	- 1	0	- 1	9
05	WALKER, Darien		2-4	2-2	2-2	0	3	3	4	8	- 1	4	0	0	24
11	HAMMINK, Shane		2-4	0-0	4-4	0	0	0	1	8	- 1	- 1	0	0	18
15	WILLIAMS, Lexus		0-1	0-0	0-0	0	0	0	0	0	0	0	0	0	5
22	DAVIDSON, Nick		1-2	1-2	2-2	0	- 1	- 1	2	5	0	- 1	0	0	4
23	ADEKOYA, Jubril		6-8	3-4	1-1	2	2	4	1	16	2	- 1	0	0	22
30	LEVINGSTON SIMON, C.		0-0	0-0	0-0	- 1	- 1	2	1	0	1	0	0	0	3
	Team					0	3	3							
	Totals		34-62	9-18	20-26	10	37	47	27	97	19	11	2	5	200

FG % 1st Half: 21-36 58.3% 2nd half: 13-26 50.0% Game: 34-62 54.8% 3FG % 1st Half: 4-8 50.0% 2nd half: 55-10 50.0% Game: 9-18 50.0% FT % 1st Half: 8-8 100.0% 2nd half: 12-18 68.7% Game: 20-26 76.9%

## 34 37 **71** 22 24 **46**



7 200



**Contact: AARON LEAVITT** Aaron.Leavitt@valpo.edu

Office: 219.464.6953 Cell: 219.476.6680 www.valpoathletics.com Valpo Sports Media Relations Athletics-Recreation Center 1009 Union Street Valparaiso IN 46383

### **Game #24** Saturday, Feb. 6, 2016 **Valpo 73, UIC 55**

Official Basketball Box Score – Game Totals – Final Statistics Valparaiso vs UIC 02/06/16 3:05 p.m. at Chicago, III. (UIC Pavilion)

va	iparaiso /3 • 20-4(10-1 HL)														
			Total	3-Ptr		Re	boun	ds							
**	Player		FG-FGA	FG-FGA	FT-FTA	Off	Def	Tot	PF	TP	Α	TO	Blk	Stl	Min
10	SKARA, David	f	2-8	1-3	0-0	0	2	2	5	5	1	1	0	0	17
14	FERNANDEZ, Vashil	f	3-6	0-0	2-4	5	4	9	4	8	0	- 1	6	0	27
25	PETERS, Alec	f	5-12	2-6	3-4	3	4	7	1	15	0	- 1	0	- 1	32
0	CARTER, Keith	g	2-5	2-4	0-0	1	- 1	2	5	6	8	-1	0	5	26
2	WALKER, Tevonn	д	3-8	0-3	2-5	2	- 1	3	3	8	1	0	0	0	20
1	NICKERSON, E. Victor		1-3	0-0	0-0	-1	- 1	2	1	2	3	2	0	0	11
11	HAMMINK, Shane		2-5	0-2	2-2	0	4	4	0	6	3	2	0	0	23
23	ADEKOYA, Jubril		5-9	1-2	0-0	-1	5	6	5	-11	2	- 1	0	- 1	19
3	JOSEPH, Max		0-0	0-0	0-0	0	0	0	0	0	0	0	0	0	1
5	WALKER, Darien		5-9	1-3	1-2	-1	4	5	0	12	2	- 1	0	- 1	24
	Team					6	2	8				- 1			
	Totals		28-65	7-23	10-17	20	28	48	24	73	20	11	6	8	200
	FG % 1st Half: 16-38 42.1%			-27 44. -5 20.1			28-65 7-23		3.1%						Deadball Rebounds
	FG % 1st Half: 6-18 33.3% FT % 1st Half: 3-7 42.9%			-5 20.1 -10 70.1			10-17		0.4% 8.8%					,	3

#### UIC 55 • 3-19 (1-10HL)

			lotai	3-Ptr		Re	boun	as .							
##	Player		FG-FGA	FG-FGA	FT-FTA	Off	Def	Tot	PF	TP	Α	TO	Blk	Stl	Min
10	DIXSON, Dikembe	f	7-23	0-4	4-8	3	4	7	4	18	0	2	0	2	39
23	YOUNG, Najeal	f	1-6	0-0	2-2	3	3	6	2	4	1	0	0	2	35
21	ODIASE, Tai	С	4-5	0-0	2-8	3	- 1	4	2	10	0	2	2	0	27
4	WHITAKER, Lance	g	1-5	0-3	1-4	0	4	4	4	3	5	1	0	0	38
5	KOLAWOLE, Michael	я	5-11	1-5	5-6	2	- 1	3	2	16	0	3	0	0	31
15	TORRES, Julian		0-1	0-0	1-2	-1	0	- 1	3	- 1	1	0	1	- 1	12
34	McGUIRE, Markese		1-4	1-3	0-0	0	0	0	- 1	3	1	1	0	0	11
40	WIEGAND, Jake		0-3	0-0	0-2	-1	2	3	2	0	0	2	0	0	7
	Team					7	6	13							
	Totals		19-58	2-15	15-32	20	21	41	20	55	8	11	3	5	200
	FG % 1st Half: 7-28 25.0% 3FG % 1st Half: 0-8 0.0% FT % 1st Half: 7-18 38.9%	2r	d half: 2	!-30 40. !-7 28. !-14 57.	8% Ga	me:	19-58 2-15 15-32	1	2.8% 3.3% 6.9%						Deadball sebounds 8

**Game #27** 

Tuesday, Feb. 16, 2016

Valpo 66, Cleveland State 43

Total 3-PF Resounds: | February |

27-59 6-18 6-11 15 26 41 19 66

Officials: Michael Brya, Nate Bemis, Tyler Kumpf Technical fouls: Valparaiso-None. UIC-None. Attendance: 4445

Score by periods	1st	2nd	Total
Valparaiso	41	32	73
UIC	21	34	55

Official Basketball Box Score -- Game Totals -- Final Statistics Valparaiso vs Cleveland State 2/16/16 7:00 pm at Cleveland, Ohio - Quicken Loans Arena

FG % 1st Half: 12-32 37.5% 2nd half: 15-27 55.6% Game: 27-59 45.8% 3FG % 1st Half: 2-10 20.0% 2nd half: 4-8 50.0% Game: 6-18 33.3% FT % 1st Half: 3-4 75.0% 2nd half: 3-7 42.9% Game: 6-11 54.5%

14-49 6-13

FG % 1st Half: 7-28 25.0% 2nd half: 7-21 33.3% Game: 14-49 28.6% 3FG % 1st Half: 2-5 40.0% 2nd half: 4-8 50.0% Game: 6-13 46.2% FT % 1st Half: 1-5 20.0% 2nd half: 8-8 100.0% Game: 9-13 68.2%

Player
Pl

23 ADEKOYA, Jubril 30 LEVINGSTON SIMON, C.

Cleveland State 43 • 8-19, 3-11 HL

Player SLOAN, Derek FLANNIGAN, Demonte YATES, Andre EDWARDS, Rob HALES, Terrell CARPENTER, Kenny



### **Game #25** Thursday, Feb. 11, 2016 Valpo 64, Northern Kentucky 52

Official Basketball Box Score – Game Totals – Final Statistics Northern Kentucky vs Valparaiso 02/11/16 7:00 p.m. at Valparaiso, Ind. (ARC)

NO	fortnern Kentucky 52 • 9-15 (5-8)														
			Total	3-Ptr		Re	boun	ds							
**	Player		FG-FGA	FG-FGA	FT-FTA	Off	Def	Tot	PF	TP	Α	TO	Blk	Stl	Min
01	GARNETT, Jordan	f	3-5	1-1	0-0	0	4	4	0	7	- 1	0	0	1	23
21	BILLUPS, Jalen	f	1-8	0-0	3-6	2	4	6	2	5	- 1	2	- 1	0	22
03	WHITE, Tyler	g	3-8	1-3	0-0	0	0	0	- 1	7	3	5	0	2	30
25	MURRAY, Cole	9	1-3	1-3	0-0	0	- 1	- 1	0	3	- 1	0	0	0	11
44	DANOS, Dean	g	2-3	2-2	1-3	0	- 1	- 1	3	7	- 1	3	0	- 1	25
04	COLE, Deontae		1-3	1-3	0-0	0	2	2	0	3	0	0	- 1	0	13
13	GILLIS, Brennan		0-0	0-0	0-0	0	0	0	0	0	0	2	0	0	8
20	GIESLER, Jake		2-4	0-0	0-1	1	0	1	0	4	0	0	0	0	- 11
22	ROSENWINKEL, Matt		0-0	0-0	0-0	0	0	0	0	0	0	0	0	0	8
23	JOHNSON, Todd		4-9	1-5	0-0	1	3	4	0	9	- 1	- 1	- 1	0	19
34	MCDONALD, Drew		3-6	1-2	0-0	1	7	8	- 1	7	2	- 1	0	- 1	30
	Team					0	- 1	1				1			
	Totals		20-49	8-19	4-10	5	23	28	7	52	10	15	3	5	200

FG % 1st Half: 7-22 31.8% 2nd half: 13-27 48.1% Game: 20-49 40.8% 3FG % 1st Half: 5-11 45.5% 2nd half: 3-8 37.5% Game: 8-19 42.1% FT % 1st Half: 1-3 33.3% 2nd half: 3-7 42.9% Game: 4-10 40.0%

		Total 3-Ft													
**	Player		FG-FGA	FG-FGA	FT-FTA	Off	Def	Tot	PF	TP	Α	TO	Blk	Stl	Min
10	SKARA, David	f	1-5	1-3	0-0	0	2	2	0	3	2	1	0	0	21
25	PETERS, Alec	f	3-11	1-4	2-2	2	7	9	3	9	0	2	0	- 1	29
14	FERNANDEZ, Vashil	С	0-4	0-0	0-0	2	4	6	2	0	0	2	6	1	26
00	CARTER, Keith	9	6-10	4-6	0-0	0	- 1	- 1	2	16	- 1	1	0	- 1	23
02	WALKER, Tevonn	9	2-4	1-3	1-2	1	- 1	2	0	6	0	2	0	1	23
01	NICKERSON, E. Victor		1-5	0-1	0-0	0	- 1	- 1	4	2	- 1	2	0	0	14
05	WALKER, Darien		5-12	2-4	0-0	2	3	5	0	12	2	0	0	0	20
11	HAMMINK, Shane		5-6	2-3	0-0	0	- 1	- 1	0	12	5	2	0	0	23
23	ADEKOYA, Jubril		2-3	0-0	0-0	3	5	8	3	4	5	2	0	4	21
	Team					1	- 1	2							
	Totals		25-60	11-24	3-4	11	26	37	14	64	16	14	6	8	200
3	FG % 1st Half: 15-31 48.4% FG % 1st Half: 8-12 50.0% FT % 1st Half: 2-2 100.0%	21	nd half: 5-	1-29 34.1 12 41.1 -2 50.1	7% Gar	me:	25-60 11-24 3-4	4	1.7% 5.8% 5.0%						Deadball lebound: 0,1

Officials: James Breeding, Michael Roberts, Bryan Anslinger Technical fouls: Northern Kentucky-None. Valparaiso-None. Attandance: 2312

Score by periods	1st	2nd	Total
Northern Kentucky	20	32	52
Valparaiso	38	26	64



| In Off 2nd Fast | Points Paint TiO Chance Break Bench NKU 20 16 4 8 23 | VALPO 26 16 14 8 30 |

#### **Game #28** Friday, Feb. 19, 2016 Valpo 86, Oakland 84

Official Basketball Box Score – Game Totals – Final Statistics Oakland vs Valparaiso 02/19/16 7:00 p.m. at Valparaiso, Ind. (ARC)

Player		FG-FGA	FG-FGA	FT-FTA	Off	Def	Tot	PF	TP	Α	TO	Blk	Stl	Min
HAYES, Jalen	f	5-10	1-1	8-10	1	7	8	4	19	- 1	2	0	1	33
BRECHTING, Brad	С	0-0	0-0	0-0	0	- 1	- 1	1	0	0	0	0	0	6
DANIELS, Nick	9	1-1	1-1	0-0	0	4	4	3	3	4	0	0	0	22
FELDER, Kay	g	9-21	3-9	5-9	1	5	6	4	26	8	4	0	2	40
DORSEY-WALKER, S.	9	0-1	0-1	2-2	1	0	- 1	2	2	0	- 1	0	0	17
HOOPER, Max		0-2	0-2	3-3	0	0	0	3	3	0	0	0	0	16
HILL-MAIS, Xavier		0-0	0-0	0-0	0	0	0	0	0	0	0	0	0	1
CUMBERLAND, Jaevin		0-0	0-0	0-0	0	0	0	0	0	0	0	0	0	1
GIBSON, Percy		6-12	1-2	1-4	4	8	12	3	14	0	3	- 1	- 1	25
OLUJOBI, Femi		0-0	0-0	0-0	0	0	0	0	0	0	- 1	0	0	4
WALKER, Martez		5-9	2-4	5-8	0	- 1	- 1	3	17	0	3	0	- 1	35
Team					4	4	8	1						
Totals		26-56	8-20	24-36	11	30	41	24	84	13	14	1	5	200
FG % 1st Half: 4-8 50.0%	21	nd half: 4	12 33.3	3% Gar	me:	8-20	4	0.0%						Deadball lebounds 2
	HAYES, Jalen BRECHTING, Brad DANIELS, Nick FELDER, Kay DORSEY-WALKER, S. HOOPER, Max HILL-MAIS, Xavier CUMBERLAND, Jaevin GIBSON, Percy OLLUGBI, Ferni WALKER, Martez Tearn Totals FG% 1st Hait - 11-21 52.4% FG% 1st Hait - 45 50.0%	HAYES, Jalen BERCHTING Bad c DANIELS, Nick 9 FELDER, Righ DORSEY-WALKER, S. a HOOPER, Max. HILLAMUS, Xaviori CUMBERLAND, Jaren GISSON, Percy CLUMOSI, Ferni WALKER, Martez Taean Totals F6% Is tablet. 11-21 52.4% 27.50% Is tablet. 48 50.0% 27	HAYES, Jalien 5-10 BRECHTING, Brad 0 DANIELS, Nick 9 FELDER, Kill	HAYES, Julien s 1 5-10 1-1 1 BRECHTING, Bard c 0 0 0-0 0-0 0-0 0-0 0-0 0-0 0-0 0-0 0	HAYES, Jalen	HAYES, Jalien 1 5-10 1-1 1-10 1 1 1 1 1 1 1 1 1 1 1 1 1 1	HAYES_Allaine	HAYES, Jalien # 1 5-10 1-1 1 0-10 1 7 8 BRECHTING, Brad c 0 0-0 0-0 0 0 1 1 DANIELS, Nick 9 1-1 1-1 0-0 0 4 4 FLDER, Kink 9 1-1 1-1 0-0 0 4 4 FLDER, Kink 9 1-1 1-1 0-0 0 4 4 FLDER, Kink 9 1-1 0-1 0-1 2-2 1 0 1 5 6 DORSEY-WALKER, S 0 0-1 0-1 0-1 2-2 1 0 1 1 0-1 0-1 2-2 1 0 0 1 0-1 0-1 0-1 0-1 0-1 0-1 0-1 0-1	HAYES, Jalsen 1 5-10 1-1 1-1 0-10 1 7 8 4  BRECHTING, Brad c 0.0 0.0 0.0 0.1 1 1 1  DANIELS, Nick 9 1-1 1-1 0.0 0 4 4 3  FLICHER, Kay 9 9-21 3-9 5-9 1 5-6 4  DORSEY-WALKER, S c 0-1 0-1 2-2 1 0 1 2  DORSEY-WALKER, S c 0-1 0-1 2-2 1 0 1 2  HILLAMBS, Javier 0-0 0-0 0.0 0.0 0.0 3  HILLAMBS, Javier 0-0 0-0 0.0 0.0 0.0 0  HILLAMBS, Javier 0-0 0-0 0.0 0.0 0.0 0  UMBERLAWD, Javier 0-0 0-0 0.0 0.0 0.0 0  UMBERLAWD, Javier 0-0 0-0 0.0 0.0 0.0 0.0 0  UMBERLAWD, Javier 0-0 0-0 0.0 0.0 0.0 0.0 0  UMBERLAWD, Javier 0-0 0-0 0.0 0.0 0.0 0.0 0.0 0.0 0.0 0.0	HAYES, Julian 1 5-10 1-1 8-10 1 7 8 4 19 BRECHTING, Brad c 0-0 0-0 0-0 0 1 1 7 8 4 19 BRECHTING, Brad c 0-0 0-0 0-0 0-0 4 4 3 3 RELDER, May 9 9-21 3-9 5-9 1 5-6 4 20 DORSEY-WALKER, S. 0-1 0-1 2-2 1 0 1 2 2 DORSEY-WALKER, S. 0-1 0-1 2-2 1 0 0 1 2 2 DORSEY-WALKER, S. 0-1 0-1 2-2 1 0 0 1 2 2 DORSEY-WALKER, S. 0-1 0-1 0-0 0-0 0 0 0 0 0 0 0 0 0 0 0 0	HAYES, Jalien	HAYES, Jalann J 5-10 1-1 1-1 0-10 1 7 8 4 19 1 2 BRECHTING, Brad c 0-0 0-0 0-0 0-1 1 1 1 0 0 DANIELS, Nokc 9 1-1 1-1 1-0 0-0 4 4 3 3 4 0 EFLDER, Kay 9 9-21 3-9 5-9 1 5-6 4 22 6 DORSEY-WALKER, S. c 0-1 0-1 2-2 1 0-1 2 2 0 1 HILLAMBS, Xavier 0-0 0-0 0-0 0-0 0-0 0-0 0-0 0-0 HILLAMBS, Xavier 0-0 0-0 0-0 0-0 0-0 0-0 0-0 0-0 UMBERLAMD, Jasevin 0-0 0-0 0-0 0-0 0-0 0-0 0-0 UMBERLAMD, Jasevin 0-0 0-0 0-0 0-0 0-0 0-0 0-0 0-0 UMBERLAMD, Jasevin 0-0 0-0 0-0 0-0 0-0 0-0 0-0 0-0 UMBERLAMD, Jasevin 0-0 0-0 0-0 0-0 0-0 0-0 0-0 0-0 0-0 0-	HAYES, Jallen	HAYES, Jalien

Valparaiso 86 • 23-5 (13-2)															
			Total	3-Ptr		Re	boun	ds							
**	Player		FG-FGA	FG-FGA	FT-FTA	Off	Def	Tot	PF	TP	Α	TO	Blk	Stl	Min
25	PETERS, Alec	f	6-7	2-3	2-3	3	11	14	2	16	0	1	0	0	33
14	FERNANDEZ, Vashil	С	5-9	0-0	3-4	- 4	2	6	4	13	-1	0	3	0	28
00	CARTER, Keith	я	6-12	1-4	0-0	1	- 1	2	5	13	7	- 1	2	1	29
02	WALKER, Tevonn	9	4-13	4-13 1-3		2	3	5	4	10	0	1	0	0	30
11	HAMMINK, Shane	9	4-12	0-2	3-3	0	2	2	2	11	3	1	0	- 1	24
01	NICKERSON, E. Victor		1-2	0-0	5-7	- 1	2	3	2	7	2	0	0	- 1	11
05	WALKER, Darien		1-6	0-4	2-2	2	0	2	-1	4	-1	0	0	0	23
10	SKARA, David		0-0	0-0	0-0	1	0	- 1	0	0	0	0	0	0	2
23	ADEKOYA, Jubril		4-9	2-4	2-2	1	5	6	3	12	0	2	- 1	0	20
	Team					0	3	3							
	Totals		31-70	6-20	18-27	15	29	44	23	86	14	6	6	3	200
3	FG % 1st Hall: 17-36 47.2% FG % 1st Hall: 4-11 36.4% FT % 1st Hall: 8-10 80.0%	21	nd half: 2	1-34 41.2 2-9 22.2 3-17 58.1	2% Gar	me:	31-70 6-20 18-27	3	4.3% 0.0% 6.7%						Deadball tebounds 3

Score by periods	1st	2nd	Total
Oakland	38	46	84
Valparaiso	46	40	86

## | In Off 2nd Fast | Points Paint Ti/O Chance Break Bench OAK 30 2 11 15 34 | VALPO 34 15 17 2 23

## Wright State 61, Valpo 59 Official Basketball Box Score -- Game Totals -- Final Statistics Wright State vs Valparaiso 02/13/16 7:00 p.m. at Valparaiso, Ind. (ARC)

**Game #26** 

Saturday, Feb. 13, 2016

Wright	State	61	•	16-11	(10-4)		
						Total	

			Total				boun	ds							
0.0	Player		FG-FGA	FG-FGA	FT-FTA	Off	Def	Tot	PF	TP	Α	TO	Blk	Stl	Min
11	YOHO, JT	f	4-8	1-3	2-2	0	3	3	1	11	3	3	0	- 1	40-
14	KARENA, Michael	О	3-8	0-0	4-4	0	3	3	4	10	0	3	1	0	28
13	BENZINGER, Grant	9	2-4	1-1	0-0	0	3	3	4	5	0	- 1	0	0	33
23	ALSTORK, Mark	9	4-8	2-4	2-6	0	7	7	3	12	- 1	4	0	- 1	34
32	THOMASSON, Joe	g	5-6	1-2	3-4	1	2	3	5	14	4	2	0	0	35
03	HUGHES, Mark		0-1	0-0	0-0	0	0	0	1	0	0	0	0	- 1	12
05	MITCHELL, Justin		0-1	0-0	0-0	1	0	- 1	1	0	0	0	0	0	5
10	MINNIS, Biggie		4-9	1-1	0-0	2	1	3	2	9	- 1	- 1	0	- 1	13
	Team					0	2	2							
	Totals		22-45	6-11	11-16	4	21	25	21	61	9	14	1	4	200
FG % 1st Half: 12-23 52.2% 2nd half: 10-22 45.5% Gs 3FG % 1st Half: 4-7 57.1% 2nd half: 2-4 50.0% Gs								5	8.9% 4.5%						Deadbal

#### Valparaiso 59 • 21-5 (11-2)

			Total	3-Ptr		Re	boun	ds							
**	Player		FG-FGA	FG-FGA	FT-FTA	Off	Def	Tot	PF	TP	Α	TO	Blk	Stl	Min
10	SKARA, David	f	2-7	0-4	3-4	2	3	5	1	7	3	1	0	1	26
25	PETERS, Alec	f	6-13	2-6	0-1	1	5	6	2	14	3	2	0	0	37
14	FERNANDEZ, Vashil	О	0-1	0-0	0-2	1	4	5	3	0	0	5	3	0	26
00	CARTER, Keith	9	3-7	2-4	2-2	0	2	2	2	10	6	4	0	3	35
02	WALKER, Tevonn	9	1-5	1-4	2-4	1	2	3	3	5	- 1	- 1	1	0	26
01	NICKERSON, E. Victor		0-1	0-1	0-0	1	0	- 1	0	0	1	0	0	0	4
05	WALKER, Darien		4-9	0-4	2-2	0	2	2	2	10	0	0	0	0	14
11	HAMMINK, Shane		3-4	1-2	1-1	0	2	2	1	8	2	2	0	0	15
23	ADEKOYA, Jubril		1-1	1-1	2-2	1	0	1	3	5	0	0	0	3	17
	Team					4	0	4	1						
	Totals		20-48	7-26	12-18	11	20	31	18	59	16	15	4	7	200
	FG % 1st Half: 10-23 43.5% 8FG % 1st Half: 2-9 22.2%			-25 40. -17 29.			20-48 7-26		1.7%						Deadbai Rebound

Officials: Brad Gaston, Larry Martin, Jerry Scherzinger Technical fouls: Wright State-None. Valparaiso-WALKER, Tevonn; TEAM.

Score by periods	1st	2nd	Total
Wright State	33	28	61
Valparaiso	24	35	59

Points WSU VALPO	In Paint 26	O# T/O 19	2nd Chance 2 17	Fast Break 5	Bench 9
VALPU	22	ь	1/	0	23

#### **Game #29** Sunday, Feb. 21, 2016 Valpo 90, Detroit 74

Official Basketball Box Score – Game Totals – Final Statistics Detroit vs Valparaiso 02/21/161:30 p.m. at Valparaiso, Ind. (ARC)

			LOGI	3-PU		IK.E	DOUL	us .							
0.0	Player		FG-FGA	FG-FGA	FT-FTA	Off	Def	Tot	PF	TP	Α	TO	Blk	Stl	Min
00	JENKINS, Chris	f	2-5	2-3	0-0	0	4	4	2	6	2	2	- 1	0	30
21	HOGAN, Jaleel	f	1-2	0-0	2-6	- 1	1	2	3	4	3	3	0	0	30
35	BASS, Paris	f	10-17	2-2	6-11	3	4	7	3	28	0	6	- 1	4	36
01	WILSON, Anton	g	5-11	4-10	3-3	- 1	3	4	4	17	2	0	0	- 1	36
04	BRUNDIDGE, Carlton	g	7-11	1-1	4-4	0	4	4	2	19	4	- 1	0	2	33
11	WILLIAMS, Jarod		0-0	0-0	0-1	0	0	0	1	0	2	- 1	0	0	6
15	FOSTER-SMITH, Aaron		0-2	0-1	0-0	0	0	0	1	0	0	0	0	- 1	8
23	MCFOLLEY, Josh		0-0	0-0	0-2	0	1	- 1	2	0	0	0	0	2	12
25	BLACKSHEAR, Gerald		0-0	0-0	0-0	0	0	0	2	0	0	- 1	0	0	9
	Team					0	2	2							
	Totals		25-48	9-17	15-27	5	19	24	20	74	13	14	2	10	200
	FG % 1st Half: 15-25 60.0% FG % 1st Half: 6-9 66.7% FT % 1st Half: 1-3 33.3%	21	d half: 3	1-23 43. 1-8 37. 1-24 58.	5% Gar	ne:	25-48 9-17 15-27	5	2.1% 2.9% 5.6%						Deadball Sebounds 5

0.0	Player		FG-FGA	FG-FGA	FT-FTA	Off	Def	Tot	PF	TP	Α	TO	Blk	Stl	Min
25	PETERS, Alec	f	7-12	5-8	13-15	7	4	11	1	32	2	3	0	0	34
14	FERNANDEZ, Vashil	с	2-3	0-0	4-4	3	6	9	3	8	0	- 1	5	0	27
00	CARTER, Keith	9	4-9	3-4	2-4	0	4	4	4	13	8	- 1	0	5	36
01	NICKERSON, E. Victor	9	0-5	0-3	1-2	0	2	2	3	- 1	- 1	- 1	0	0	22
05	WALKER, Darien	g	3-7	0-2	1-2	2	2	4	0	7	1	2	0	2	15
02	WALKER, Tevonn		2-9	0-5	2-3	1	2	3	3	6	3	2	0	2	28
03	JOSEPH, Max		0-0	0-0	0-0	0	0	0	0	0	0	- 1	0	0	0+
11	HAMMINK, Shane		5-7	3-3	1-1	1	3	4	5	14	3	- 1	0	0	19
15	WILLIAMS, Lexus		0-0	0-0	0-0	0	0	0	0	0	0	0	0	0	0+
22	DAVIDSON, Nick		0-0	0-0	0-0	0	0	0	0	0	0	0	0	0	0+
23	ADEKOYA, Jubril		4-6	1-1	0-0	- 1	- 1	2	2	9	2	0	0	0	19
30	LEVINGSTON SIMON, C.		0-0	0-0	0-0	0	0	0	0	0	0	0	0	0	0+
	Team					0	0	0				- 1			
	Totals		27-58	12-26	24-31	15	24	39	21	90	20	13	5	9	200
3	FG % 1st Half: 15-30 50.0% FG % 1st Half: 7-15 48.7% FT % 1st Half: 11-13 84.6%	21	d half: 5	1-28 42.5 -11 45.5 1-18 72.2	5% Ga	me:	27-58 12-26 24-31	4	6.6% 6.2% 7.4%						Deadba tebound 4,1

Officials: Doug Sirmons, Paul Szelc, Bert Smith Technical fouls: Detroit-None. Valparaiso-None. Attendance: 4151

Score by periods

| In Off 2nd Fast | Points | Paint TiO Chance | Break | Bench | VALPO | 38 | 15 | 21 | 4 | 25 | CSU | 14 | 11 | 10 | 2 | 14 |



## Men's Basketball Game Notes

**Contact: AARON LEAVITT** Aaron.Leavitt@valpo.edu

Office: 219.464.6953 Cell: 219.476.6680 www.valpoathletics.com Valpo Sports Media Relations Athletics-Recreation Center 1009 Union Street Valparaiso IN 46383

### **Game #30** Friday, Feb. 26, 2016 Valpo 80, Milwaukee 76 (ot)

Official Basketball Box Score — Game Totals — Final Statistics Valparaiso vs Milwaukee 2/26/16 6 p.m. at Milwaukee, Wis. (Panther Arena)

#### Valparaiso 80 • 25-5, 15-2 HL

			lotai	3-Ptr		ĸe	boun	as							
**	Player		FG-FGA	FG-FGA	FT-FTA	Off	Def	Tot	PF	TP	Α	TO	Blk	Stl	Min
25	PETERS, Alec	f	8-15	5-11	2-2	2	4	6	0	23	2	3	0	0	41
14	FERNANDEZ, Vashil	С	1-5	0-0	0-0	2	5	7	4	2	- 1	1	3	0	26
00	CARTER, Keith	g	4-13	4-8	2-2	0	5	5	4	14	5	2	0	3	37
02	WALKER, Tevonn	g	1-6	1-2	2-2	0	2	2	3	5	2	5	0	0	34
11	HAMMINK, Shane	g	5-9	0-2	2-2	1	3	4	4	12	2	2	0	0	31
01	NICKERSON, E. Victor		1-3	0-0	1-2	1	2	3	3	3	0	2	0	0	10
05	WALKER, Darien		4-6	3-4	4-5	3	4	7	3	15	- 1	4	0	0	24
23	ADEKOYA, Jubril		2-4	0-1	2-2	2	3	5	3	6	0	0	0	0	22
	Team					3	- 1	4							
	Totals		26-61	13-28	15-17	14	29	43	24	80	13	19	3	3	225
3	FG % 1st Half: 11-27 40.7% FG % 1st Half: 6-14 42.9% FT % 1st Half: 5-7 71.4%	2r	nd half: 4	-28 35. -11 36. -4 100.	4% OT:	5-6 3-3 6-6	1	83.35 00.05 00.05	6	Game: Game: Game:	26-1 13-1 15-1	28	42.69 46.49 88.29	6 F	Deadball Rebounds 1

WIII	waukee 76 • 18-12,	9-0 HL		Total	3-Ptr		D-	houn								
	Player					FT-FTA			Tot	DE	TP	Α	то	Blk	Sti	Min
_	PANOSKE, J.J.		-	4-8	3-6	4-5	0	Del	101	0	15	- 4	10	0	0	26
23								- 1				1	1		U	
31	TIBY, Matt		f	6-14	2-4	7-9	2	4	6	4	21	2	3	0	1	33
34	ARIANS, Austin		f	2-8	1-6	2-2	3	0	3	3	7	- 1	- 1	- 1	0	29
01	JOHNSON, Jordan		g	4-9	0-2	3-4	1	5	6	5	11	7	3	0	2	40-
12	SPRINGS, Akeem		a	6-14	0-4	2-3	0	3	3	0	14	- 1	0	0	3	38
33	STULL, Brock			0-3	0-1	0-0	1	2	3	0	0	1	1	0	0	25
05	WICHMANN, Cody			2-6	2-5	0-0	0	2	2	3	6	- 1	0	0	3	25
30	LYLE, J.R.			0-0	0-0	2-3	0	2	2	- 1	2	0	0	0	0	9
50	PRAHL, Brett			0-0	0-0	0-0	0	0	0	0	0	0	0	0	0	0+
	Team						4	3	7				1			
	Totals			24-62	8-28	20-26	11	22	33	16	76	14	10	1	9	225
	FG % 1st Half: 11-22	50.0%	2n	d half: 7	-30 23.	3% OT:	6-1	0	60.09	6	Game:	24-	52	38.7%		Deadba
3	FG % 1st Half: 2-7	28.6%	2n	d half: 3	-16 18.	8% OT:	3-5		60.09	6	Game:	8-2	8	28.6%	, ,	teboun
	FT % 1st Half: 14-20	70.0%	2n	d half: 6	3-6 100.	0% OT:	0-0		0.09	6	Game:	20-	26	76.9%		4

Officials: Lamont Simpson, Jeff Spedoske, Jeffrey Smith Technical fouls: Valparaiso-None. Milwaukee-None. Attendance: 4137 UWM #01 Jordan Johnson fouled out with 1:30 remaining in overtime

Score by periods	1st	2nd	OT	Total
Valparaiso	33	28	19	80
Milwaukee	38	23	15	76

Last FG - VALPO 0T-00:38, UWM 0T-00:03. Largest lead - VALPO by 6 2nd-04:59, UWM by 6 1st-11:36. VALPO led for 23:43. UWM led for 16:05. Game was field for 05:05.

Points	In Paint	Off T/O	2nd Chance	Fast Break	Bench
VALPO	26	10	12	3	24
UWM	28	22	7	7	8

### **Game #31** Sunday, Feb. 28, 2016 Valpo 70, Green Bay 68

Official Basketball Box Score -- Game Totals -- Final Statistics Valparaiso vs Green Bay 2/28/16 2:00 PM CT at Green Bay, Wis. (Resch Center)

#### Valparaiso 70 • 26-5, 16-2 HL

			Total	3-Ptr		Re	boun	ds							
**	Player		FG-FGA	FG-FGA	FT-FTA	Off	Def	Tot	PF	TP	Α	TO	Blk	Stl	Min
14	FERNANDEZ, Vashil	f	1-2	0-0	0-0	1	2	3	4	2	0	2	5	0	22
25	PETERS, Alec	f	9-19	3-5	4-5	5	10	15	0	25	2	3	0	0	37
00	CARTER, Keith	9	3-6	3-5	1-2	0	2	2	0	10	7	- 1	0	2	32
02	WALKER, Tevonn	g	1-2	0-1	0-0	0	- 1	- 1	1	2	0	0	0	0	6
11	HAMMINK, Shane	9	4-8	3-5	0-0	2	2	4	4	11	- 1	2	- 1	0	32
01	NICKERSON, E. Victor		3-9	0-3	1-2	0	- 1	- 1	2	7	-1	1	0	-1	25
03	JOSEPH, Max		0-0	0-0	0-0	0	0	0	0	0	0	0	0	0	- 1
05	WALKER, Darien		3-9	1-3	1-2	- 1	4	5	1	8	0	1	0	0	25
23	ADEKOYA, Jubril		2-5	0-1	1-2	- 1	4	5	4	5	2	3	2	- 1	20
	Team					3	3	6							
	Totals		26-60	10-23	8-13	13	29	42	16	70	13	13	8	4	200
	FG % 1st Half: 15-32 46 9%	21	d half: 11	-28 39:	3% Gar	me:	28.80		3 3%						Deadhal

FG % 1st Hall: 15-32 46.9% 2nd hall: 11-28 39.3% Game: 26-60 43.3% 3FG % 1st Hall: 6-11 54.5% 2nd hall: 4-12 33.3% Game: 10-23 43.5% FT % 1st Hall: 2-3 68.7% 2nd hall: 6-10 60.0% Game: 8-13 61.5%

Gre	en Bay 68 • 19-12, 11-7 H	L													
			Total	3-Ptr			boun	ds							
**	Player		FG-FGA	FG-FGA	FT-FTA	Off	Def	Tot	PF	TP	Α	TO	Blk	Stl	Min
45	LOWE, Kenneth	f	3-6	0-0	0-1	3	5	8	3	6	0	3	- 1	1	25
03	SMALL, Khalil	9	4-8	2-3	4-4	3	4	7	3	14	2	2	0	0	30
04	FOUSE, Jordan	9	4-16	1-6	3-3	1	7	8	2	12	2	2	0	2	35
12	LOVE, Carrington	9	5-12	2-7	0-0	0	- 1	- 1	-1	12	4	0	- 1	- 1	38
34	COOPER, Charles	g	3-13	0-1	5-7	3	3	6	-1	11	0	- 1	0	0	32
02	BOTZ, Turner		1-4	0-1	0-0	0	0	0	2	2	0	0	0	0	11
23	HURDLE, Jamar		5-12	0-3	1-3	6	0	6	2	11	0	0	2	- 1	21
32	FINDLAY, Tevin		0-1	0-0	0-0	0	- 1	- 1	0	0	0	0	0	0	8
	Team					4	2	6							
	Totals		25-72	5-21	13-18	20	23	43	14	68	8	8	4	5	200
3	FG % 1st Hall: 14-41 34.1% FG % 1st Hall: 3-11 27.3% FT % 1st Hall: 4-5 80.0%	21	nd half: 2	I-31 35. -10 20. -13 69.	0% Ga	me:	25-72 5-21 13-18	2	4.7% 3.8% 2.2%						Deadball tebounds 3

Officials: Kipp Kissinger, Gene Grimshaw, Brooks Wells Technical fouls: Valparaiso-None. Green Bay-None. Attendance: 4441

Score by periods	1st	2nd	Total
Valparaiso	38	32	70
Green Bay	35	33	68

Last FG - VALPO 2nd-00:04, GB 2nd-00:20. Largest lead - VALPO by 4 2nd-11:31, GB by 5 1st-08:23. VALPO led for 12:09. GB led for 16:59. Game was tied for 10:51.

| In Off 2nd Fast | Points Paint T/O Chance Break Bench VALPO 26 4 12 4 20 GB 38 5 20 4 13 Score tied - 15 times. Lead changed - 23 times.

### 2015-2016 Valparaiso Men's Basketball Valparaiso Combined Team Statistics (as of Mar 06, 2016) All games

RECORD:	OVERALL	HOME	AWAY	NEUTRAL
ALL GAMES	26-5	14-1	12-4	0-0
CONFERENCE	16-2	8-1	8-1	0-0
NON-CONFERENCE	10-3	6-0	4-3	0-0

					Total		3-Poir	nt	F-Thro	w		Rebou	ınds									
##	Player	gp-gs	min	avg	fg-fga	fg%	3fg-fga	3fg%	ft-fta	ft%	off	def	tot	avg	pf	dq	a	to	blk	stl	pts	avg
25	PETERS, Alec	31-31	957	30.9	179-356	.503	77-168	.458	108-127	.850	82	176	258	8.3	61	0	34	50	7	22	543	17.5
00	CARTER, Keith	30-30	840	28.0	99-238	.416	51-129	.395	44-73	.603	14	83	97	3.2	66	3	132	44	7	49	293	9.8
02	WALKER, Tevonn	27-26	634	23.5	91-226	.403	27-85	.318	50-77	.649	25	70	95	3.5	70	2	48	36	3	24	259	9.6
11	HAMMINK, Shane	29-4	587	20.2	93-173	.538	18-54	.333	49-61	.803	18	67	85	2.9	60	2	46	57	4	19	253	8.7
05	WALKER, Darien	30-13	615	20.5	86-221	.389	36-102	.353	36-46	.783	27	92	119	4.0	44	0	30	35	3	20	244	8.1
10	SKARA, David	23-13	466	20.3	54-122	.443	15-51	.294	30-41	.732	25	44	69	3.0	48	2	37	29	8	10	153	6.7
23	ADEKOYA, Jubril	31-1	585	18.9	73-142	.514	15-26	.577	43-56	.768	38	94	132	4.3	69	1	28	40	10	22	204	6.6
14	FERNANDEZ, Vashil	30-30	756	25.2	73-146	.500	0-0	.000	28-57	.491	86	139	225	7.5	93	3	14	41	94	15	174	5.8
01	NICKERSON, E. Victor	26-6	402	15.5	32-110	.291	5-35	.143	47-65	.723	12	48	60	2.3	52	0	32	42	2	14	116	4.5
22	DAVIDSON, Nick	13-0	76	5.8	7-18	.389	2-8	.250	13-14	.929	1	4	5	0.4	6	0	6	1	0	3	29	2.2
15	WILLIAMS, Lexus	13-0	91	7.0	9-28	.321	3-17	.176	3-5	.600	3	8	11	8.0	8	0	6	4	0	6	24	1.8
03	JOSEPH, Max	21-1	175	8.3	8-33	.242	2-14	.143	15-23	.652	7	15	22	1.0	18	0	17	11	0	12	33	1.6
30	LEVINGSTON SIMON,	11-0	41	3.7	4-6	.667	0-0	.000	0-0	.000	5	7	12	1.1	11	1	2	1	0	0	8	0.7
	Team										53	54	107		1			7				
	Total	31	6225		808-1819	.444	251-689	.364	466-645	.722	396	901	1297	41.8	607	14	432	398	138	216	2333	75.3
	Opponents	31	6225		644-1704	.378	187-572	.327	417-641	.651	281	710	991	32.0	602	-	318	411	106	169	1892	61.0

TEAM STATISTICS	VALPO	OPP	Date	Opponent		Score	Att.
SCORING	2333	1892	11/13/15	IPFW	W	78-64	4117
Points per game	75.3	61.0	11/15/15	IONA	W	83-58	2769
Scoring margin	+14.2	-	11/17/15	at Rhode Island	W	58-55	4881
FIELD GOALS-ATT	808-1819	644-1704	11/18/15	IU KOKOMO	W	78-40	1340
Field goal pct	.444	.378	11/19/15	TRINITY CHRISTIAN	W	89-42	1422
3 POINT FG-ATT	251-689	187-572	11-22-15	at Oregon	L	67-73	5752
3-point FG pct	.364	.327	11/24/15	at Oregon State	W	63-57	5235
3-pt FG made per game	8.1	6.0	11/28/15	at Ball State	L	66-69	2447
FREE THROWS-ATT	466-645	417-641	12/03/15	BELMONT	W	61-57	3379
Free throw pct	.722	.651	12/09/15	at Indiana State	W	69-63	3621
F-Throws made per game	15.0	13.5	12/11/15	at Chicago State	W	71-53	1733
REBOUNDS	1297	991	12/19/15	MISSOURI STATE	W	74-45	3458
Rebounds per game	41.8	32.0	12/28/15	at Belmont	L	81-85	3024
Rebounding margin	+9.9	-	* 01/02/16	UIC	W	75-47	3773
ASSISTS	432	318	* 01/08/16	at Oakland	W	84-67	4110
Assists per game	13.9	10.3	* 01/10/16	at Detroit	W	92-74	1513
TURNOVERS	398	411	* 01/14/16	MILWAUKEE	W	68-56	2619
Turnovers per game	12.8	13.3	* 01/16/16	GREEN BAY	W	85-70	4939
Turnover margin	+0.4	-	* 01/18/16	at Youngstown State	W	96-65	1703
Assist/turnover ratio	1.1	0.8	* 1/22/16	at Wright State	L	62-73	5499
STEALS	216	169	* 01/24/16	at Northern Kentucky	W	71-46	2079
Steals per game	7.0	5.5	* 01/28/16	CLEVELAND STATÉ	W	77-52	2313
BLOCKS	138	106	* 01/30/16	YOUNGSTOWN STATE	W	97-68	4520
Blocks per game	4.5	3.4	* 02/06/16	at UIC	W	73-55	4445
ATTENDANCE	50962	56215	* 02/11/16	NORTHERN KENTUCKY	W	64-52	2312
Home games-Avg/Game	15-3397	16-3513	* 02/13/16	WRIGHT STATE	L	59-61	4987
Neutral site-Avg/Game	-	0-0	* 2/16/16	at Cleveland State	W	66-43	1545
			* 02/19/16	OAKLAND	W	86-84	4863
Score by Periods 1st		<u>otals</u>	* 02/21/16	DETROIT	W	90-74	4151
Valparaiso 1148		2333	* 2/26/16	at Milwaukee	Wot	80-76	4137
Opponents 840	1037 15	1892	* 2/28/16	at Green Bay	W	70-68	4491

<sup>\* =</sup> Conference game

## 2015-2016 Valparaiso Men's Basketball Valparaiso Combined Team Statistics (as of Mar 06, 2016) Conference games

RECORD:	OVERALL	HOME	AWAY	NEUTRAL
ALL GAMES	16-2	8-1	8-1	0-0
CONFERENCE	16-2	8-1	8-1	0-0
NON-CONFERENCE	0-0	0-0	0-0	0-0

					Total		3-Point F-Throw		W	Rebounds												
##	Player	gp-gs	min	avg	fg-fga	fg%	3fg-fga	3fg%	ft-fta	ft%	off	def	tot	avg	pf	dq	a	to	blk	stl	pts	avg
25	PETERS, Alec	18-18	562	31.2	111-212	.524	45-97	.464	56-67	.836	57	109	166	9.2	33	0	20	30	3	10	323	17.9
00	CARTER, Keith	18-18	498	27.7	60-138	.435	33-77	.429	28-44	.636	6	48	54	3.0	38	3	84	26	5	28	181	10.1
05	WALKER, Darien	18-1	360	20.0	59-135	.437	25-59	.424	24-31	.774	20	51	71	3.9	30	0	19	19	1	10	167	9.3
11	HAMMINK, Shane	18-4	360	20.0	57-103	.553	12-32	.375	30-33	.909	12	38	50	2.8	33	1	32	34	3	6	156	8.7
02	WALKER, Tevonn	18-17	433	24.1	50-148	.338	15-58	.259	32-52	.615	21	51	72	4.0	47	1	35	26	1	15	147	8.2
23	ADEKOYA, Jubril	18-0	346	19.2	47-90	.522	12-22	.545	21-27	.778	23	56	79	4.4	45	1	21	27	8	17	127	7.1
14	FERNANDEZ, Vashil	18-18	459	25.5	47-91	.516	0-0	.000	20-36	.556	62	89	151	8.4	57	1	8	27	68	6	114	6.3
10	SKARA, David	15-13	305	20.3	34-84	.405	8-33	.242	19-26	.731	19	23	42	2.8	29	2	28	20	2	5	95	6.3
01	NICKERSON, E. Victor	16-1	198	12.4	14-55	.255	1-18	.056	21-30	.700	6	18	24	1.5	32	0	20	22	2	6	50	3.1
22	DAVIDSON, Nick	7-0	21	3.0	2-4	.500	2-4	.500	6-6	1.000	0	1	1	0.1	2	0	0	1	0	0	12	1.7
03	JOSEPH, Max	11-0	41	3.7	4-11	.364	0-3	.000	8-11	.727	2	1	3	0.3	5	0	3	4	0	5	16	1.5
15	WILLIAMS, Lexus	7-0	27	3.9	2-7	.286	0-3	.000	1-2	.500	1	5	6	0.9	6	0	0	2	0	0	5	0.7
30	LEVINGSTON SIMON,	7-0	15	2.1	1-1	1.000	0-0	.000	0-0	.000	1	2	3	0.4	3	0	1	0	0	0	2	0.3
	Team										31	32	63		1			5				
	Total	18	3625		488-1079	.452	153-406	.377	266-365	.729	261	524	785	43.6	361	9	271	243	93	108	1395	77.5
	Opponents	18	3625		381-1005	.379	112-320	.350	257-396	.649	170	381	551	30.6	348	-	175	220	48	92	1131	62.8

TEAM STATISTICS	VALPO	OPP
SCORING	1395	1131
Points per game	77.5	62.8
Scoring margin	+14.7	-
FIELD GOALS-ATT	488-1079	381-1005
Field goal pct	.452	.379
3 POINT FG-ATT	153-406	112-320
3-point FG pct	.377	.350
3-pt FG made per game	8.5	6.2
FREE THROWS-ATT	266-365	257-396
Free throw pct	.729	.649
F-Throws made per game	14.8	14.3
REBOUNDS	785	551
Rebounds per game	43.6	30.6
Rebounding margin	+13.0	-
ASSISTS	271	175
Assists per game	15.1	9.7
TURNOVERS	243	220
Turnovers per game	13.5	12.2
Turnover margin	-1.3	-
Assist/turnover ratio	1.1	0.8
STEALS	108	92
Steals per game	6.0	5.1
BLOCKS	93	48
Blocks per game	5.2	2.7
ATTENDANCE	34477	29522
Home games-Avg/Game	9-3831	9-3280
Neutral site-Avg/Game	-	0-0

Score by Periods	1st	2nd	OT	Totals
Valparaiso	693	683	19	1395
Opponents	507	609	15	1131

	Date	Opponent		Score	Att.
*	01/02/16	UIC	W	75-47	3773
*	01/08/16	at Oakland	W	84-67	4110
*	01/10/16	at Detroit	W	92-74	1513
*	01/14/16	MILWAUKEE	W	68-56	2619
*	01/16/16	GREEN BAY	W	85-70	4939
*	01/18/16	at Youngstown State	W	96-65	1703
*	1/22/16	at Wright State	L	62-73	5499
*	01/24/16	at Northern Kentucky	W	71-46	2079
*	01/28/16	CLEVELAND STATE	W	77-52	2313
*	01/30/16	YOUNGSTOWN STATE	W	97-68	4520
*	02/06/16	at UIC	W	73-55	4445
*	02/11/16	NORTHERN KENTUCKY	W	64-52	2312
*	02/13/16	WRIGHT STATE	L	59-61	4987
*	2/16/16	at Cleveland State	W	66-43	1545
*	02/19/16	OAKLAND	W	86-84	4863
*	02/21/16	DETROIT	W	90-74	4151
*	2/26/16	at Milwaukee	Wot	80-76	4137
*	2/28/16	at Green Bay	W	70-68	4491

<sup>\* =</sup> Conference game

#### 2015-2016 Valparaiso Men's Basketball Valparaiso Team Game-by-Game (as of Mar 06, 2016) All games

#### TEAM STATISTICS

				Total	- 1	3-Point	ers	Free thr	ows		Rebou	ınds								
Opponent	Date	Score		fg-fga	pct	3fg-fga	pct	ft-fta	pct	off	def	tot	avg	pf	a	t/o	blk	stl	pts	avg
IPFW	11/13/15	78-64	W	24-50	.480	5-16	.313	25-38	.658	11	28	39	39.0	15	13	12	4	10	78	78.0
IONA	11/15/15	83-58	W	23-54	.426	9-22	.409	28-36	.778	9	33	42	40.5	20	15	16	9	8	83	80.5
at Rhode Island	11/17/15	58-55	W	22-54	.407	3-11	.273	11-13	.846	9	32	41	40.7	19	6	17	4	8	58	73.0
IU KOKOMO	11/18/15	78-40	W	28-55	.509	7-21	.333	15-23	.652	9	32	41	40.8	15	17	7	1	10	78	74.2
TRINITY CHRISTIAN	11/19/15	89-42	W	34-62	.548	4-21	.190	17-23	.739	14	36	50	42.6	16	18	9	2	9	89	77.2
at Oregon	11-22-15	67-73	L	26-60	.433	10-32	.313	5-6	.833	10	21	31	40.7	21	12	16	5	6	67	75.5
at Oregon State	11/24/15	63-57	W	21-51	.412	4-16	.250	17-23	.739	10	30	40	40.6	20	8	13	3	8	63	73.7
at Ball State	11/28/15	66-69	L	23-57	.404	7-20	.350	13-21	.619	9	23	32	39.5	22	14	7	1	5	66	72.8
BELMONT	12/03/15	61-57	W	23-65	.354	6-25	.240	9-12	.750	12	26	38	39.3	20	8	10	2	6	61	71.4
at Indiana State	12/09/15	69-63	W	19-49	.388	8-21	.381	23-32	.719	8	31	39	39.3	19	8	11	3	9	69	71.2
at Chicago State	12/11/15	71-53	W	23-56	.411	14-27	.519	11-15	.733	8	27	35	38.9	16	18	13	4	12	71	71.2
MISSOURI STATE	12/19/15	74-45	W	27-67	.403	12-29	.414	8-11	.727	17	31	48	39.7	18	15	12	3	9	74	71.4
at Belmont	12/28/15	81-85	L	27-60	.450	9-22	.409	18-27	.667	9	27	36	39.4	25	9	12	4	8	81	72.2
UIC	01/02/16	75-47	W	25-54	.463	8-17	.471	17-24	.708	10	33	43	39.6	16	12	14	9	9	75	72.4
at Oakland	01/08/16	84-67	W	28-57	.491	9-20	.450	19-24	.792	14	35	49	40.3	18	18	17	6	3	84	73.1
at Detroit	01/10/16	92-74	W	28-65	.431	7-28	.250	29-33	.879	15	30	45	40.6	23	14	10	5	4	92	74.3
MILWAUKEE	01/14/16	68-56	W	28-56	.500	5-16	.313	7-17	.412	18	29	47	40.9	16	9	14	4	6	68	73.9
GREEN BAY	01/16/16	85-70	W	27-56	.482	5-18	.278	26-36	.722	14	38	52	41.6	23	15	19	7	6	85	74.6
at Youngstown State	01/18/16	96-65	W	34-72	.472	10-27	.370	18-19	.947	21	30	51	42.1	20	14	9	3	7	96	75.7
at Wright State	1/22/16	62-73	L	22-61	.361	10-28	.357	8-11	.727	14	28	42	42.0	23	9	16	1	6	62	75.0
at Northern Kentucky	01/24/16	71-46	W	23-57	.404	7-22	.318	18-23	.783	15	28	43	42.1	17	14	12	5	7	71	74.8
CLEVELAND STATE	01/28/16	77-52	W	29-58	.500	11-24	.458	8-14	.571	16	25	41	42.0	19	19	14	6	6	77	74.9
YOUNGSTOWN STATE	01/30/16	97-68	W	34-62	.548	9-18	.500	20-26	.769	10	37	47	42.3	27	19	11	2	5	97	75.9
at UIC	02/06/16	73-55	W	28-65	.431	7-23	.304	10-17	.588	20	28	48	42.5	24	20	11	6	8	73	75.8
NORTHERN KENTUCKY	02/11/16	64-52	W	25-60	.417	11-24	.458	3-4	.750	11	26	37	42.3	14	16	14	6	8	64	75.3
WRIGHT STATE	02/13/16	59-61	L	20-48	.417	7-26	.269	12-18	.667	11	20	31	41.8	18	16	15	4	7	59	74.7
at Cleveland State	2/16/16	66-43	W	27-59	.458	6-18	.333	6-11	.545	15	26	41	41.8	19	16	16	7	7	66	74.3
OAKLAND	02/19/16	86-84	W	31-70	.443	6-20	.300	18-27	.667	15	29	44	41.9	23	14	6	6	3	86	74.8
DETROIT	02/21/16	90-74	W	27-58	.466	12-26	.462	24-31	.774	15	24	39	41.8	21	20	13	5	9	90	75.3
at Milwaukee	2/26/16	80-76	Wot	26-61	.426	13-28	.464	15-17	.882	14	29	43	41.8	24	13	19	3	3	80	75.4
at Green Bay	2/28/16	70-68	W	26-60	.433	10-23	.435	8-13	.615	13	29	42	41.8	16	13	13	8	4	70	75.3
Valparaiso		2333		808-1819	.444	251-689	.364	466-645	.722	396	901	1297	41.8	607	432	398	138	216	2333	75.3
Opponents		1892		644-1704	.378	187-572	.327	417-641	.651	281	710	991	32.0	602	318	411	106	169	1892	61.0

Games played: 31 Points/game: 75.3 FG Pct: 44.4 3FG Pct: 36.4 FT Pct: 72.2 Rebounds/game: 41.8 Assists/game: 13.9 Turnovers/game: 12.8 Assist/turnover ratio: 1.1 Steals/game: 7.0 Blocks/game: 4.5

#### 2015-2016 Valparaiso Men's Basketball Valparaiso Points-Rebounds-Assists (as of Mar 06, 2016) All games

				00	01	02	03	05	10	11
Opponent	Date	Score		CARTER,KEI	NICKERSON,	WALKER,TEV	JOSEPH,MAX	WALKER,DAR	SKARA,DAVI	HAMMINK,SH
IPFW	11/13/15	78-64	W	10-1-4	DNP	8-1-1	0-2-2	0-2-1	14-7-3	10-3-0
IONA	11/15/15	83-58	W	11-4-5	10-2-0	17-0-3	2-5-5	4-1-1	2-1-0	16-7-0
at Rhode Island	11/17/15	58-55	W	12-5-2	0-4-0	12-5-2	0-2-0	2-9-0	DNP	2-3-1
IU KOKOMO	11/18/15	78-40	W	DNP	4-9-1	5-0-0	6-7-5	DNP	DNP	DNP
TRINITY CHRISTIAN	11/19/15	89-42	W	5-5-3	5-3-2	10-3-2	9-1-0	20-10-1	DNP	DNP
at Oregon	11-22-15	67-73	L	8-7-2	0-0-0	14-3-2	0-0-1	11-4-1	DNP	10-3-4
at Oregon State at Ball State	11/24/15 11/28/15	63-57 66-69	W	5-5-4 7-5-4	7-0-1 16-5-4	15-4-1 DNP	DNP 0-1-0	0-0-0 4-8-1	DNP 0-0-1	15-6-0 2-1-1
BELMONT	12/03/15	61-57	W	14-4-1	9-6-2	DNP	DNP	4-3-1	7-5-0	5-2-0
at Indiana State	12/09/15	69-63	W	7-0-2	15-7-1	DNP	0-0-0	12-3-0	12-1-1	4-3-2
at Chicago State	12/11/15	71-53	W	9-3-9	0-0-1	DNP	0-0-1	12-3-4	6-4-2	7-4-1
MISSOURI STATE	12/19/15	74-45	W	8-1-7	DNP	18-6-2	0-1-0	6-4-1	4-4-1	7-0-3
at Belmont	12/28/15	81-85	L	16-3-5	DNP	13-1-0	DNP	2-1-0	13-5-1	19-3-2
UIC at Oakland	01/02/16	75-47	W	15-3-4	DNP	2-6-5	3-0-0	11-1-1	9-2-0	13-0-1
at Oakland at Detroit	01/08/16 01/10/16	84-67 92-74	W	9-2-6 7-1-7	2-0-0 2-0-0	24-7-2 21-3-2	0-0-0 0-0-0	8-7-2 7-0-0	9-2-6 10-5-1	4-3-0 2-5-2
MILWAUKEE	01/14/16	68-56	W	5-3-1	0-0-0	11-6-3	DNP	6-3-1	8-3-1	9-4-0
GREEN BAY	01/16/16	85-70	W	8-2-4	4-1-1	2-3-2	DNP	10-9-2	9-1-0	12-3-1
at Youngstown State	01/18/16	96-65	W	7-2-2	8-4-0	4-9-3	2-1-2	18-3-1	4-6-3	6-2-0
at Wright State	1/22/16	62-73	L	5-4-2	6-1-1	8-5-2	DNP	17-5-0	6-2-0	2-3-2
at Northern Kentucky	01/24/16	71-46	W	16-6-2	4-3-1	10-4-3	0-0-0	4-2-2	3-4-3	14-2-1
CLEVELAND STATE	01/28/16	77-52	W	7-5-7	0-0-3	3-1-1	1-2-0	7-4-1	10-3-2	10-2-3
YOUNGSTOWN STATE at UIC	01/30/16 02/06/16	97-68 73-55	W	13-4-3 6-2-8	2-2-5 2-2-3	7-4-3 8-3-1	6-0-0 0-0-0	8-3-1 12-5-2	3-4-3 5-2-1	8-0-1 6-4-3
NORTHERN KENTUCKY	02/06/16	64-52	W	0-2-8 16-1-1	2-2-3 2-1-1	6-3-1	DNP	12-5-2	3-2-1	0-4-3 12-1-5
WRIGHT STATE	02/11/16	59-61	L	10-1-1	0-1-1	5-3-1	DNP	10-2-0	7-5-3	8-2-2
at Cleveland State	2/16/16	66-43	W	7-4-4	DNP	13-5-2	4-0-1	3-4-1	9-0-3	2-5-2
OAKLAND	02/19/16	86-84	W	13-2-7	7-3-2	10-5-0	DNP	4-2-1	0-1-0	11-2-3
DETROIT	02/21/16	90-74	W	13-4-8	1-2-1	6-3-3	0-0-0	7-4-1	DNP	14-4-3
at Milwaukee	2/26/16	80-76	W	14-5-5	3-3-0	5-2-2	DNP	15-7-1	DNP	12-4-2
at Green Bay	2/28/16	70-68	W	10-2-7	7-1-1	2-1-0	0-0-0	8-5-0	DNP	11-4-1
				14	15	22	23	25	30	
Opponent	Date	Score		14 Fernandez,	15 WILLIAMS,L	22 DAVIDSON,N	23 ADEKOYA,JU	25 PETERS,ALE	30 LEVINGSTON	-
IPFW	11/13/15	78-64	W	FERNANDEZ, 4-3-1	WILLIAMS,L 0-0-0	DAVIDSON,N 0-0-0	ADEKOYA,JU 8-7-1	PETERS,ALE 24-7-0	LEVINGSTON DNP	-
IPFW IONA	11/13/15 11/15/15	78-64 83-58	W	FERNANDEZ, 4-3-1 5-7-0	0-0-0 0-1-0	0-0-0 0-0-0	8-7-1 4-4-0	PETERS,ALE 24-7-0 12-7-1	LEVINGSTON DNP DNP	
IPFW IONA at Rhode Island	11/13/15 11/15/15 11/17/15	78-64 83-58 58-55	W	4-3-1 5-7-0 12-4-0	0-0-0 0-1-0 DNP	0-0-0 0-0-0 DNP	8-7-1 4-4-0 4-0-0	24-7-0 12-7-1 14-5-1	DNP DNP DNP DNP	
IPFW IONA at Rhode Island IU KOKOMO	11/13/15 11/15/15 11/17/15 11/18/15	78-64 83-58 58-55 78-40	W W W	4-3-1 5-7-0 12-4-0 DNP	0-0-0 0-1-0 DNP 8-2-4	0-0-0 0-0-0 DNP 13-2-4	8-7-1 4-4-0 4-0-0 20-8-1	24-7-0 12-7-1 14-5-1 18-4-2	DNP DNP DNP DNP 4-4-0	 
IPFW IONA at Rhode Island IU KOKOMO TRINITY CHRISTIAN	11/13/15 11/15/15 11/17/15 11/18/15 11/19/15	78-64 83-58 58-55 78-40 89-42	W W W	4-3-1 5-7-0 12-4-0 DNP 11-10-2	0-0-0 0-1-0 DNP 8-2-4 9-2-2	0-0-0 0-0-0 DNP 13-2-4 2-1-1	8-7-1 4-4-0 4-0-0 20-8-1 6-3-1	24-7-0 12-7-1 14-5-1 18-4-2 10-6-3	DNP DNP DNP DNP 4-4-0 2-4-1	 
IPFW IONA at Rhode Island IU KOKOMO TRINITY CHRISTIAN at Oregon	11/13/15 11/15/15 11/17/15 11/18/15 11/19/15 11-22-15	78-64 83-58 58-55 78-40 89-42 67-73	W W W L	4-3-1 5-7-0 12-4-0 DNP 11-10-2 2-7-0	0-0-0 0-1-0 DNP 8-2-4 9-2-2 DNP	DAVIDSON,N 0-0-0 0-0-0 DNP 13-2-4 2-1-1 DNP	8-7-1 4-4-0 4-0-0 20-8-1 6-3-1 9-2-0	24-7-0 12-7-1 14-5-1 18-4-2 10-6-3 13-3-2	DNP DNP DNP 4-4-0 2-4-1 DNP	-   
IPFW IONA at Rhode Island IU KOKOMO TRINITY CHRISTIAN at Oregon at Oregon State	11/13/15 11/15/15 11/17/15 11/18/15 11/19/15 11-22-15 11/24/15	78-64 83-58 58-55 78-40 89-42 67-73 63-57	W W W L W	4-3-1 5-7-0 12-4-0 DNP 11-10-2 2-7-0 4-4-1	0-0-0 0-1-0 DNP 8-2-4 9-2-2 DNP DNP	DAVIDSON,N  0-0-0  0-0-0  DNP  13-2-4  2-1-1  DNP  DNP	8-7-1 4-4-0 4-0-0 20-8-1 6-3-1 9-2-0 6-4-0	24-7-0 12-7-1 14-5-1 18-4-2 10-6-3 13-3-2 11-12-1	DNP DNP DNP DNP 4-4-0 2-4-1 DNP DNP	
IPFW IONA at Rhode Island IU KOKOMO TRINITY CHRISTIAN at Oregon	11/13/15 11/15/15 11/17/15 11/18/15 11/19/15 11/22-15 11/24/15 11/28/15 12/03/15	78-64 83-58 58-55 78-40 89-42 67-73	W W W L	4-3-1 5-7-0 12-4-0 DNP 11-10-2 2-7-0	0-0-0 0-1-0 DNP 8-2-4 9-2-2 DNP DNP DNP DNP	DAVIDSON,N  0-0-0  0-0-0  DNP  13-2-4  2-1-1  DNP  DNP  DNP  DNP  DNP	8-7-1 4-4-0 4-0-0 20-8-1 6-3-1 9-2-0 6-4-0 2-3-2 3-3-0	24-7-0 12-7-1 14-5-1 18-4-2 10-6-3 13-3-2	DNP DNP DNP 4-4-0 2-4-1 DNP DNP DNP DNP	
IPFW IONA at Rhode Island IU KOKOMO TRINITY CHRISTIAN at Oregon at Oregon State at Ball State BELMONT at Indiana State	11/13/15 11/15/15 11/17/15 11/18/15 11/19/15 11-22-15 11/24/15 11/28/15 12/03/15	78-64 83-58 58-55 78-40 89-42 67-73 63-57 66-69 61-57 69-63	W W W L W L W	4-3-1 5-7-0 12-4-0 DNP 11-10-2 2-7-0 4-4-1 7-3-0 2-8-1 2-6-0	WILLIAMS,L  0-0-0  0-1-0  DNP  8-2-4  9-2-2  DNP  DNP  DNP  DNP  DNP	DAVIDSON,N  0-0-0  0-0-0  DNP  13-2-4  2-1-1  DNP  DNP  DNP  DNP  DNP  DNP  DNP	8-7-1 4-4-0 4-0-0 20-8-1 6-3-1 9-2-0 6-4-0 2-3-2 3-3-0 2-3-2	24-7-0 12-7-1 14-5-1 18-4-2 10-6-3 13-3-2 11-12-1 28-5-1 17-5-3 15-11-0	DNP DNP DNP 4-4-0 2-4-1 DNP DNP DNP DNP DNP DNP DNP	
IPFW IONA at Rhode Island IU KOKOMO TRINITY CHRISTIAN at Oregon at Oregon State at Ball State BELMONT at Indiana State at Chicago State	11/13/15 11/15/15 11/17/15 11/18/15 11/19/15 11-22-15 11/24/15 11/28/15 12/03/15 12/09/15 12/11/15	78-64 83-58 58-55 78-40 89-42 67-73 63-57 66-69 61-57 69-63 71-53	W W W L W L W	4-3-1 5-7-0 12-4-0 DNP 11-10-2 2-7-0 4-4-1 7-3-0 2-8-1 2-6-0 5-7-0	0-0-0 0-1-0 DNP 8-2-4 9-2-2 DNP DNP DNP DNP DNP DNP DNP DNP	0-0-0 0-0-0 DNP 13-2-4 2-1-1 DNP DNP DNP DNP DNP DNP DNP DNP	8-7-1 4-4-0 4-0-0 20-8-1 6-3-1 9-2-0 6-4-0 2-3-2 3-3-0 2-3-2 6-6-0	24-7-0 12-7-1 14-5-1 18-4-2 10-6-3 13-3-2 11-12-1 28-5-1 17-5-3 15-11-0 26-7-0	DNP DNP DNP 4-4-0 2-4-1 DNP	
IPFW IONA at Rhode Island IU KOKOMO TRINITY CHRISTIAN at Oregon at Oregon State at Ball State BELMONT at Indiana State at Chicago State MISSOURI STATE	11/13/15 11/15/15 11/17/15 11/18/15 11/19/15 11-22-15 11/24/15 11/28/15 12/03/15 12/09/15 12/11/15	78-64 83-58 58-55 78-40 89-42 67-73 63-57 66-69 61-57 69-63 71-53 74-45	W W W L W L W	4-3-1 5-7-0 12-4-0 DNP 11-10-2 2-7-0 4-4-1 7-3-0 2-8-1 2-6-0 5-7-0 4-7-0	WILLIAMS,L  0-0-0  0-1-0  DNP  8-2-4  9-2-2  DNP  DNP  DNP  DNP  DNP  DNP  DNP  DN	DAVIDSON,N  0-0-0 0-0-0 DNP 13-2-4 2-1-1 DNP DNP DNP DNP DNP DNP DNP DNP 0-0-0 2-1-1	8-7-1 4-4-0 4-0-0 20-8-1 6-3-1 9-2-0 6-4-0 2-3-2 3-3-0 2-3-2 6-6-0 4-6-0	24-7-0 12-7-1 14-5-1 18-4-2 10-6-3 13-3-2 11-12-1 28-5-1 17-5-3 15-11-0 26-7-0 19-10-0	DNP DNP DNP 4-4-0 2-4-1 DNP	
IPFW IONA at Rhode Island IU KOKOMO TRINITY CHRISTIAN at Oregon at Oregon State at Ball State BELMONT at Indiana State at Chicago State MISSOURI STATE at Belmont	11/13/15 11/15/15 11/17/15 11/18/15 11/19/15 11-22-15 11/24/15 11/28/15 12/03/15 12/03/15 12/11/15 12/19/15 12/19/15	78-64 83-58 58-55 78-40 89-42 67-73 63-57 66-69 61-57 69-63 71-53 74-45 81-85	W W W L W L W W W	4-3-1 5-7-0 12-4-0 DNP 11-10-2 2-7-0 4-4-1 7-3-0 2-8-1 2-6-0 5-7-0 4-7-0 2-8-1	WILLIAMS,L  0-0-0  0-1-0  DNP  8-2-4  9-2-2  DNP  DNP  DNP  DNP  DNP  DNP  DNP  DN	DAVIDSON,N  0-0-0 0-0-0 DNP 13-2-4 2-1-1 DNP	8-7-1 4-4-0 4-0-0 20-8-1 6-3-1 9-2-0 6-4-0 2-3-2 3-3-0 2-3-2 6-6-0 4-6-0 3-4-0	24-7-0 12-7-1 14-5-1 18-4-2 10-6-3 13-3-2 11-12-1 28-5-1 17-5-3 15-11-0 26-7-0 19-10-0 13-10-0	DNP DNP DNP 4-4-0 2-4-1 DNP	
IPFW IONA at Rhode Island IU KOKOMO TRINITY CHRISTIAN at Oregon at Oregon State at Ball State BELMONT at Indiana State at Chicago State MISSOURI STATE at Belmont UIC	11/13/15 11/15/15 11/17/15 11/18/15 11/19/15 11/22/15 11/24/15 11/28/15 12/03/15 12/09/15 12/11/15 12/19/15 12/19/15 12/19/15	78-64 83-58 58-55 78-40 89-42 67-73 63-57 66-69 61-57 69-63 71-53 74-45 81-85 75-47	W W W L W L W W W	4-3-1 5-7-0 12-4-0 DNP 11-10-2 2-7-0 4-4-1 7-3-0 2-8-1 2-6-0 5-7-0 4-7-0 2-8-1 6-13-0	WILLIAMS,L  0-0-0  0-1-0  DNP  8-2-4  9-2-2  DNP  DNP  DNP  DNP  DNP  DNP  DNP  DN	DAVIDSON,N  0-0-0  0-0-0  DNP  13-2-4  2-1-1  DNP  DNP  DNP  DNP  DNP  DNP  DNP  DN	8-7-1 4-4-0 4-0-0 20-8-1 6-3-1 9-2-0 6-4-0 2-3-2 3-3-0 2-3-2 6-6-0 4-6-0 3-4-0 3-5-1	24-7-0 12-7-1 14-5-1 18-4-2 10-6-3 13-3-2 11-12-1 28-5-1 17-5-3 15-11-0 26-7-0 19-10-0 13-10-0 12-9-0	DNP DNP DNP 4-4-0 2-4-1 DNP	
IPFW IONA at Rhode Island IU KOKOMO TRINITY CHRISTIAN at Oregon at Oregon State at Ball State BELMONT at Indiana State at Chicago State MISSOURI STATE at Belmont	11/13/15 11/15/15 11/17/15 11/18/15 11/19/15 11/29/15 11/24/15 11/28/15 12/03/15 12/09/15 12/11/15 12/19/15 12/19/15 01/02/16 01/08/16	78-64 83-58 58-55 78-40 89-42 67-73 63-57 66-69 61-57 69-63 71-53 74-45 81-85 75-47 84-67	W W W L W L W W W	4-3-1 5-7-0 12-4-0 DNP 11-10-2 2-7-0 4-4-1 7-3-0 2-8-1 2-6-0 5-7-0 4-7-0 2-8-1 6-13-0 9-12-1	0-0-0 0-1-0 DNP 8-2-4 9-2-2 DNP	DAVIDSON,N  0-0-0 0-0-0 DNP 13-2-4 2-1-1 DNP DNP DNP DNP DNP DNP DNP DNP DNP 0-0-0 2-1-1 DNP 0-0-0 DNP	8-7-1 4-4-0 4-0-0 20-8-1 6-3-1 9-2-0 6-4-0 2-3-2 3-3-0 2-3-2 6-6-0 4-6-0 3-4-0 3-5-1 4-4-0	24-7-0 12-7-1 14-5-1 18-4-2 10-6-3 13-3-2 11-12-1 28-5-1 17-5-3 15-11-0 26-7-0 19-10-0 13-3-10-0 12-9-0 15-11-1	DNP DNP DNP 4-4-0 2-4-1 DNP	
IPFW IONA at Rhode Island IU KOKOMO TRINITY CHRISTIAN at Oregon at Oregon State at Ball State BELMONT at Indiana State at Chicago State MISSOURI STATE at Belmont UIC at Oakland	11/13/15 11/15/15 11/17/15 11/18/15 11/19/15 11-22-15 11/24/15 11/28/15 12/03/15 12/09/15 12/11/15 12/19/15 01/02/16 01/08/16 01/10/16 01/14/16	78-64 83-58 58-55 78-40 89-42 67-73 63-57 66-69 61-57 69-63 71-53 74-45 81-85 75-47	W W W L W L W W W W W	4-3-1 5-7-0 12-4-0 DNP 11-10-2 2-7-0 4-4-1 7-3-0 2-8-1 2-6-0 5-7-0 4-7-0 2-8-1 6-13-0 9-12-1 0-7-0 14-9-0	0-0-0 0-1-0 DNP 8-2-4 9-2-2 DNP DNP DNP DNP DNP DNP DNP DNP DNP 0-0-0 2-0-0 DNP 1-0-0 DNP DNP	DAVIDSON,N  0-0-0 0-0-0 DNP 13-2-4 2-1-1 DNP DNP DNP DNP DNP DNP 0-0-0 2-1-1 DNP 0-0-0 DNP DNP DNP	8-7-1 4-4-0 20-8-1 6-3-1 9-2-0 6-4-0 2-3-2 3-3-0 2-3-2 6-6-0 4-6-0 3-4-0 3-5-1 4-4-0 4-8-0 8-6-1	24-7-0 12-7-1 14-5-1 18-4-2 10-6-3 13-3-2 11-12-1 28-5-1 17-5-3 15-11-0 26-7-0 19-10-0 13-10-0 12-9-0 15-11-1 39-14-2 7-9-2	DNP DNP DNP 4-4-0 2-4-1 DNP	
IPFW IONA at Rhode Island IU KOKOMO TRINITY CHRISTIAN at Oregon at Oregon State at Ball State BELMONT at Indiana State at Chicago State MISSOURI STATE at Belmont UIC at Oakland at Detroit MILWAUKEE GREEN BAY	11/13/15 11/15/15 11/17/15 11/18/15 11/19/15 11-22-15 11/24/15 11/28/15 12/03/15 12/09/15 12/11/15 12/19/15 12/19/15 01/02/16 01/02/16 01/10/16 01/16/16	78-64 83-58 58-55 78-40 89-42 67-73 63-67 66-69 61-57 69-63 71-53 74-45 81-85 75-47 84-67 92-74 68-56 85-70	W W W L W L W W W W W W W W W W	4-3-1 5-7-0 12-4-0 DNP 11-10-2 2-7-0 4-4-1 7-3-0 2-8-1 2-6-0 5-7-0 4-7-0 2-8-1 6-13-0 9-12-1 0-7-0 14-9-0 13-11-1	0-0-0 0-1-0 DNP 8-2-4 9-2-2 DNP	DAVIDSON,N  0-0-0 0-0-0 DNP 13-2-4 2-1-1 DNP DNP DNP DNP DNP DNP DNP 0-0-0 2-1-1 DNP DNP DNP DNP DNP DNP DNP	8-7-1 4-4-0 4-0-0 20-8-1 6-3-1 9-2-0 6-4-0 2-3-2 3-3-0 2-3-2 6-6-0 4-6-0 3-4-0 3-5-1 4-8-0 8-6-1 6-5-2	24-7-0 12-7-1 14-5-1 18-4-2 10-6-3 13-3-2 11-12-1 28-5-1 17-5-3 15-11-0 26-7-0 19-10-0 13-10-0 12-9-0 15-11-1 39-14-2 7-9-2 21-13-2	DNP DNP A-4-0 2-4-1 DNP	
IPFW IONA at Rhode Island IU KOKOMO TRINITY CHRISTIAN at Oregon at Oregon State at Ball State BELMONT at Indiana State at Chicago State MISSOURI STATE at Belmont UIC at Oakland at Detroit MILWAUKEE GREEN BAY at Youngstown State	11/13/15 11/15/15 11/17/15 11/18/15 11/19/15 11-22-15 11/24/15 11/28/15 12/09/15 12/11/15 12/19/15 12/19/15 01/02/16 01/08/16 01/10/16 01/16/16 01/16/16	78-64 83-58 58-55 78-40 89-42 67-73 63-57 69-63 71-53 74-45 81-85 75-47 84-67 92-74 68-56 85-70 96-65	W W W L W W W W W W W W W W W W W W W W	4-3-1 5-7-0 12-4-0 DNP 11-10-2 2-7-0 4-4-1 7-3-0 2-8-1 2-6-0 5-7-0 4-7-0 2-8-1 6-13-0 9-12-1 0-7-0 14-9-0 13-11-1 10-12-1	0-0-0 0-1-0 DNP 8-2-4 9-2-2 DNP	DAVIDSON,N  0-0-0 0-0-0 DNP 13-2-4 2-1-1 DNP DNP DNP DNP DNP DNP DNP O-0-0 2-1-1 DNP DNP DNP DNP DNP DNP 0-0-0 DNP DNP DNP DNP DNP DNP DNP DNP DNP	8-7-1 4-4-0 4-0-0 20-8-1 6-3-1 9-2-0 6-4-0 2-3-2 3-3-0 2-3-2 6-6-0 4-6-0 3-4-0 3-5-1 4-4-0 4-8-0 8-6-1 6-5-2 12-1-0	PETERS,ALE  24-7-0  12-7-1  14-5-1  18-4-2  10-6-3  13-3-2  11-12-1  28-5-1  17-5-3  15-11-0  26-7-0  19-10-0  13-10-0  12-9-0  15-11-1  39-14-2  7-9-2  21-13-2  18-3-2	DNP DNP DNP 4-4-0 2-4-1 DNP	
IPFW IONA at Rhode Island IU KOKOMO TRINITY CHRISTIAN at Oregon at Oregon State at Ball State BELMONT at Indiana State at Chicago State MISSOURI STATE at Belmont UIC at Oakland at Detroit MILWAUKEE GREEN BAY at Youngstown State at Wright State	11/13/15 11/15/15 11/17/15 11/18/15 11/19/15 11/29/15 11/24/15 11/28/15 12/03/15 12/09/15 12/11/15 12/19/15 12/28/15 01/02/16 01/08/16 01/10/16 01/14/16 01/16/16 01/18/16	78-64 83-58 58-55 78-40 89-42 67-73 63-57 66-69 61-57 69-63 71-53 74-45 81-85 75-47 84-67 92-74 68-56 85-70 96-65 62-73	W W W L L W W W W W W W W W W W L L W	4-3-1 5-7-0 12-4-0 DNP 11-10-2 2-7-0 4-4-1 7-3-0 2-8-1 2-6-0 5-7-0 4-7-0 2-8-1 6-13-0 9-12-1 0-7-0 14-9-0 13-11-1 10-12-1 2-8-2	WILLIAMS,L  0-0-0  0-1-0  DNP  8-2-4  9-2-2  DNP  DNP  DNP  DNP  DNP  DNP  DNP  DN	DAVIDSON,N  0-0-0 0-0-0 DNP 13-2-4 2-1-1 DNP DNP DNP DNP DNP DNP DNP DNP 0-0-0 2-1-1 DNP	8-7-1 4-4-0 4-0-0 20-8-1 6-3-1 9-2-0 6-4-0 2-3-2 3-3-0 2-3-2 6-6-0 4-6-0 3-4-0 3-5-1 4-4-0 4-8-0 8-6-1 6-5-2 12-1-0 2-3-0	24-7-0 12-7-1 14-5-1 18-4-2 10-6-3 13-3-2 11-12-1 28-5-1 17-5-3 15-11-0 26-7-0 19-10-0 13-10-0 12-9-0 15-11-1 39-14-2 7-9-2 21-13-2 18-3-2 14-11-0	DNP DNP DNP 4-4-0 2-4-1 DNP	
IPFW IONA at Rhode Island IU KOKOMO TRINITY CHRISTIAN at Oregon at Oregon State at Ball State BELMONT at Indiana State at Chicago State MISSOURI STATE at Belmont UIC at Oakland at Detroit MILWAUKEE GREEN BAY at Youngstown State at Wright State at Northern Kentucky	11/13/15 11/15/15 11/17/15 11/18/15 11/19/15 11-22-15 11/24/15 11/28/15 12/03/15 12/03/15 12/09/15 12/11/15 12/19/15 12/28/15 01/02/16 01/08/16 01/10/16 01/14/16 01/16/16 01/18/16 01/22/16	78-64 83-58 58-55 78-40 89-42 67-73 63-57 66-69 61-57 69-63 71-53 74-45 81-85 75-47 84-67 92-74 68-56 85-70 96-65 62-73 71-46	W W W L L W W W W W W W W W W W W W W W	4-3-1 5-7-0 12-4-0 DNP 11-10-2 2-7-0 4-4-1 7-3-0 2-8-1 2-6-0 5-7-0 4-7-0 2-8-1 6-13-0 9-12-1 0-7-0 14-9-0 13-11-1 10-12-1 2-8-2 4-11-0	0-0-0 0-1-0 DNP 8-2-4 9-2-2 DNP	DAVIDSON,N  0-0-0 0-0-0 DNP 13-2-4 2-1-1 DNP	8-7-1 4-4-0 4-0-0 20-8-1 6-3-1 9-2-0 6-4-0 2-3-2 3-3-0 2-3-2 6-6-0 4-6-0 3-4-0 3-5-1 4-4-0 4-8-0 8-6-1 6-5-2 12-1-0 2-3-0 4-1-1	24-7-0 12-7-1 14-5-1 18-4-2 10-6-3 13-3-2 11-12-1 28-5-1 17-5-3 15-11-0 26-7-0 19-10-0 13-10-0 12-9-0 15-11-1 39-14-2 7-9-2 21-13-2 18-3-2 14-11-0 12-5-1	DNP DNP DNP 4-4-0 2-4-1 DNP	
IPFW IONA at Rhode Island IU KOKOMO TRINITY CHRISTIAN at Oregon at Oregon State at Ball State BELMONT at Indiana State at Chicago State MISSOURI STATE at Belmont UIC at Oakland at Detroit MILWAUKEE GREEN BAY at Youngstown State at Wright State at Northern Kentucky CLEVELAND STATE	11/13/15 11/15/15 11/17/15 11/18/15 11/19/15 11-22-15 11/24/15 11/28/15 12/03/15 12/03/15 12/09/15 12/11/15 12/19/15 12/28/15 01/02/16 01/08/16 01/10/16 01/14/16 01/16/16 01/18/16 01/24/16 01/28/16	78-64 83-58 58-55 78-40 89-42 67-73 63-57 66-69 61-67 69-63 71-53 74-45 81-85 75-47 84-67 92-74 68-56 85-70 96-62 73 71-46 77-52	W W W W W W W W W W W W W W W W W W W	4-3-1 5-7-0 12-4-0 DNP 11-10-2 2-7-0 4-4-1 7-3-0 2-8-1 2-6-0 5-7-0 4-7-0 2-8-1 6-13-0 9-12-1 0-7-0 14-9-0 13-11-1 10-12-1 2-8-2 4-11-0 8-8-0	0-0-0 0-1-0 0-1-0 DNP 8-2-4 9-2-2 DNP DNP DNP DNP DNP DNP DNP DNP DNP 0-0-0 2-0-0 DNP 1-0-0 DNP	DAVIDSON,N  0-0-0 0-0-0 DNP 13-2-4 2-1-1 DNP DNP DNP DNP DNP DNP DNP DNP DNP 0-0-0 2-1-1 DNP	8-7-1 4-4-0 4-0-0 20-8-1 6-3-1 9-2-0 6-4-0 2-3-2 3-3-0 2-3-2 6-6-0 4-6-0 3-4-0 3-5-1 4-4-0 4-8-0 8-6-1 6-5-2 12-1-0 2-3-0 4-1-1 7-5-1	24-7-0 12-7-1 14-5-1 18-4-2 10-6-3 13-3-2 11-12-1 28-5-1 17-5-3 15-11-0 26-7-0 19-10-0 13-10-0 12-9-0 15-11-1 39-14-2 7-9-2 21-13-2 18-3-2 14-11-0 12-5-1 18-6-1	DNP DNP DNP L-4-4-0 2-4-1 DNP	
IPFW IONA at Rhode Island IU KOKOMO TRINITY CHRISTIAN at Oregon at Oregon State at Ball State BELMONT at Indiana State at Chicago State MISSOURI STATE at Belmont UIC at Oakland at Detroit MILWAUKEE GREEN BAY at Youngstown State at Wright State at Northern Kentucky CLEVELAND STATE	11/13/15 11/15/15 11/17/15 11/18/15 11/19/15 11-22-15 11/24/15 11/28/15 12/03/15 12/03/15 12/09/15 12/11/15 12/28/15 01/02/16 01/02/16 01/16/16 01/16/16 01/16/16 01/18/16 01/28/16 01/28/16 01/28/16 01/28/16	78-64 83-58 58-55 78-40 89-42 67-73 63-57 69-63 71-53 74-45 81-85 75-47 84-67 92-74 68-56 85-70 96-62 77-752 97-68	W W W L W W W W W W W W W W W W W W W W	4-3-1 5-7-0 12-4-0 DNP 11-10-2 2-7-0 4-4-1 7-3-0 2-8-1 2-6-0 5-7-0 4-7-0 2-8-1 6-13-0 9-12-1 0-7-0 14-9-0 13-11-1 10-12-1 2-8-2 4-11-0 8-8-0 11-13-0	0-0-0 0-1-0 0-1-0 DNP 8-2-4 9-2-2 DNP DNP DNP DNP DNP DNP DNP DNP DNP 0-0-0 2-0-0 DNP	DAVIDSON,N  0-0-0 0-0-0 DNP 13-2-4 2-1-1 DNP DNP DNP DNP DNP DNP DNP DNP DNP 0-0-0 2-1-1 DNP	8-7-1 4-4-0 4-0-0 20-8-1 6-3-1 9-2-0 6-4-0 2-3-2 3-3-0 2-3-2 6-6-0 4-6-0 3-4-0 3-5-1 4-4-0 4-8-0 8-6-1 6-5-2 12-1-0 2-3-0 4-1-1 7-5-1 16-4-2	24-7-0 12-7-1 14-5-1 18-4-2 10-6-3 13-3-2 11-12-1 28-5-1 17-5-3 15-11-0 26-7-0 19-10-0 13-10-0 12-9-0 15-11-1 39-14-2 7-9-2 21-13-2 18-3-2 14-11-0 12-5-1 18-6-1 18-7-0	DNP	
IPFW IONA at Rhode Island IU KOKOMO TRINITY CHRISTIAN at Oregon at Oregon State at Ball State BELMONT at Indiana State at Chicago State MISSOURI STATE at Belmont UIC at Oakland at Detroit MILWAUKEE GREEN BAY at Youngstown State at Wright State at Northern Kentucky CLEVELAND STATE at UIC	11/13/15 11/15/15 11/17/15 11/18/15 11/19/15 11-22-15 11/24/15 11/28/15 12/03/15 12/09/15 12/11/15 12/19/15 01/02/16 01/02/16 01/10/16 01/16/16 01/16/16 01/16/16 01/18/16 01/24/16 01/24/16 01/28/16 01/30/16 02/06/16	78-64 83-58 58-55 78-40 89-42 67-73 63-57 66-69 61-57 69-63 71-53 74-45 81-85 75-47 84-67 92-74 68-56 85-70 96-65 62-73 71-52 97-68 73-55	W W W W W W W W W W W W W W W W W W W	4-3-1 5-7-0 12-4-0 DNP 11-10-2 2-7-0 4-4-1 7-3-0 2-8-1 2-6-0 5-7-0 4-7-0 2-8-1 6-13-0 9-12-1 0-7-0 14-9-0 13-11-1 10-12-1 2-8-2 4-11-0 8-8-0	0-0-0 0-1-0 0-1-0 0-1-0 0-1-0 0-1-0 0-1-0 0-1-0 0-1-0 0-0-0 0-0-0 0-0-0 0-0-0 0-0-0 0-1-0 0-1-0 0-1-0 0-1-0 0-0-0 0-1-0 0-0-0 0-1-0 0-0-0	DAVIDSON,N  0-0-0 0-0-0 DNP 13-2-4 2-1-1 DNP DNP DNP DNP DNP DNP DNP DNP DNP 0-0-0 2-1-1 DNP	8-7-1 4-4-0 4-0-0 20-8-1 6-3-1 9-2-0 6-4-0 2-3-2 3-3-0 2-3-2 6-6-0 4-6-0 3-4-0 3-5-1 4-4-0 4-8-0 8-6-1 6-5-2 12-1-0 2-3-0 4-1-1 7-5-1 16-4-2 11-6-2 4-8-5	24-7-0 12-7-1 14-5-1 18-4-2 10-6-3 13-3-2 11-12-1 28-5-1 17-5-3 15-11-0 26-7-0 19-10-0 13-10-0 12-9-0 15-11-1 39-14-2 7-9-2 21-13-2 18-3-2 14-11-0 12-5-1 18-6-1	DNP	
IPFW IONA at Rhode Island IU KOKOMO TRINITY CHRISTIAN at Oregon at Oregon State at Ball State BELMONT at Indiana State at Chicago State MISSOURI STATE at Belmont UIC at Oakland at Detroit MILWAUKEE GREEN BAY at Youngstown State at Wright State at Northern Kentucky CLEVELAND STATE	11/13/15 11/15/15 11/17/15 11/18/15 11/19/15 11/24/15 11/24/15 11/28/15 12/03/15 12/03/15 12/11/15 12/11/15 12/19/15 12/19/15 01/02/16 01/08/16 01/16/16 01/16/16 01/18/16 01/18/16 01/22/16 01/28/16 01/28/16 01/28/16 01/28/16 01/28/16 01/28/16 01/28/16 01/28/16 01/28/16 01/28/16 01/28/16 01/28/16 02/06/16 02/11/16 02/11/16	78-64 83-58 58-55 78-40 89-42 67-73 63-67 69-63 71-53 74-45 81-85 75-47 84-67 92-74 68-56 85-70 96-65 62-73 71-46 77-52 97-68 73-55 64-52 59-61	W W W W L W W W W W W W W W W W W W W W	4-3-1 5-7-0 12-4-0 DNP 11-10-2 2-7-0 4-4-1 7-3-0 2-8-1 2-6-0 5-7-0 4-7-0 2-8-1 6-13-0 9-12-1 0-7-0 14-9-0 13-11-1 10-12-1 2-8-2 4-11-0 8-8-0 11-13-0 8-9-0 0-6-0 0-5-0	0-0-0 0-1-0 0-1-0 0-1-0 0-1-0 0-1-0 0-1-0 0-1-0 0-1-0 0-0-0	DAVIDSON,N  0-0-0 0-0-0 DNP 13-2-4 2-1-1 DNP	8-7-1 4-4-0 4-0-0 20-8-1 6-3-1 9-2-0 6-4-0 2-3-2 3-3-0 2-3-2 6-6-0 4-6-0 3-4-0 3-5-1 4-4-0 4-8-0 8-6-1 6-5-2 12-1-0 2-3-0 4-1-1 7-5-1 16-4-2 11-6-2 4-8-5 5-1-0	24-7-0 12-7-1 14-5-1 18-4-2 10-6-3 13-3-2 11-12-1 28-5-1 17-5-3 15-11-0 26-7-0 19-10-0 13-10-0 12-9-0 15-11-1 39-14-2 7-9-2 21-13-2 18-3-2 14-11-0 12-5-1 18-6-1 18-7-0 15-7-0 9-9-0 14-6-3	DNP	
IPFW IONA at Rhode Island IU KOKOMO TRINITY CHRISTIAN at Oregon at Oregon State at Ball State BELMONT at Indiana State at Chicago State MISSOURI STATE at Belmont UIC at Oakland at Detroit MILWAUKEE GREEN BAY at Youngstown State at Wright State at Northern Kentucky CLEVELAND STATE at UIC NORTHERN KENTUCKY WRIGHT STATE at Cleveland State	11/13/15 11/15/15 11/17/15 11/18/15 11/19/15 11/24/15 11/24/15 11/28/15 12/09/15 12/11/15 12/11/15 12/19/15 12/19/15 12/19/15 01/02/16 01/08/16 01/10/16/16 01/16/16 01/18/16 01/24/16 01/28/16 01/28/16 01/30/16 02/13/16 02/13/16	78-64 83-58 58-55 78-40 89-42 67-73 63-57 69-63 71-53 74-45 81-85 75-47 84-67 92-74 68-56 85-70 96-65 62-73 71-46 77-52 97-68 73-55 64-52 97-68 73-55 64-52	W W W W W W W W W W W W W W W W W W W	4-3-1 5-7-0 12-4-0 DNP 11-10-2 2-7-0 4-4-1 7-3-0 2-8-1 2-6-0 5-7-0 4-7-0 2-8-1 6-13-0 9-12-1 0-7-0 14-9-0 13-11-1 10-12-1 2-8-2 4-11-0 8-8-0 11-13-0 8-9-0 0-6-0 0-5-0 4-2-1	WILLIAMS,L  0-0-0  0-1-0  DNP  8-2-4  9-2-2  DNP  DNP  DNP  DNP  DNP  DNP  1-0-0  DNP  DNP  DNP  DNP  DNP  DNP  DNP  DN	DAVIDSON,N  0-0-0 0-0-0 DNP 13-2-4 2-1-1 DNP DNP DNP DNP DNP DNP O-0-0 2-1-1 DNP	8-7-1 4-4-0 4-0-0 20-8-1 6-3-1 9-2-0 6-4-0 2-3-2 3-3-0 2-3-2 6-6-0 4-6-0 3-4-0 3-5-1 4-4-0 4-8-0 8-6-1 6-5-2 12-1-0 2-3-0 4-1-1 7-5-1 16-4-2 11-6-2 4-8-5 5-1-0 9-4-2	24-7-0 12-7-1 14-5-1 18-4-2 10-6-3 13-3-2 11-12-1 28-5-1 17-5-3 15-11-0 26-7-0 19-10-0 13-10-0 12-9-0 15-11-1 39-14-2 7-9-2 21-13-2 18-3-2 14-11-0 12-5-1 18-6-1 18-7-0 15-7-0 9-9-0 14-6-3 15-10-0	DNP	
IPFW IONA at Rhode Island IU KOKOMO TRINITY CHRISTIAN at Oregon at Oregon State at Ball State BELMONT at Indiana State at Chicago State MISSOURI STATE at Belmont UIC at Oakland at Detroit MILWAUKEE GREEN BAY at Youngstown State at Wright State at Wright State at Northern Kentucky CLEVELAND STATE at UIC NORTHERN KENTUCKY WRIGHT STATE at Cleveland State OAKLAND	11/13/15 11/15/15 11/17/15 11/18/15 11/19/15 11/19/15 11-22-15 11/24/15 11/28/15 12/03/15 12/09/15 12/11/15 12/19/15 12/19/15 01/02/16 01/08/16 01/10/16 01/16/16 01/16/16 01/18/16 01/24/16 01/28/16 01/28/16 01/30/16 02/11/16 02/11/16 02/11/16 02/11/16	78-64 83-58 58-55 78-40 89-42 67-73 63-57 66-69 61-57 69-63 71-53 74-45 81-85 75-47 82-67 92-68 73-55 62-73 71-46 77-52 97-68 73-55 64-52 59-61 66-43 86-84	W W W L W W W W W W W W W W W W W W W W	4-3-1 5-7-0 12-4-0 DNP 11-10-2 2-7-0 4-4-1 7-3-0 2-8-1 2-6-0 5-7-0 4-7-0 2-8-1 6-13-0 9-12-1 0-7-0 14-9-0 13-11-1 10-12-1 2-8-2 4-11-0 8-8-0 11-13-0 8-9-0 0-6-0 0-5-0 4-2-1 13-6-1	0-0-0 0-1-0 0-1-0 0-1-0 0-1-0 0-1-0 0-1-0 0-1-0 0-2-2 0-0 0-	DAVIDSON,N  0-0-0 0-0-0 DNP 13-2-4 2-1-1 DNP DNP DNP DNP DNP DNP O-0-0 2-1-1 DNP	8-7-1 4-4-0 20-8-1 6-3-1 9-2-0 6-4-0 2-3-2 3-3-0 2-3-2 6-6-0 4-6-0 3-4-0 3-5-1 4-4-0 4-8-0 8-6-1 6-5-2 12-1-0 2-3-0 4-1-1 7-5-1 16-4-2 11-6-2 4-8-5 5-1-0 9-4-2 12-6-0	24-7-0 12-7-1 14-5-1 18-4-2 10-6-3 13-3-2 11-12-1 28-5-1 17-5-3 15-11-0 26-7-0 19-10-0 13-10-0 12-9-0 15-11-1 39-14-2 7-9-2 21-13-2 18-3-2 14-11-0 12-5-1 18-6-1 18-7-0 15-7-0 9-9-0 14-6-3 15-10-0 16-14-0	DNP	
IPFW IONA at Rhode Island IU KOKOMO TRINITY CHRISTIAN at Oregon at Oregon State at Ball State BELMONT at Indiana State at Chicago State MISSOURI STATE at Belmont UIC at Oakland at Detroit MILWAUKEE GREEN BAY at Youngstown State at Wright State at Wright State at Northern Kentucky CLEVELAND STATE at UIC NORTHERN KENTUCKY WRIGHT STATE at Cleveland State OAKLAND DETROIT	11/13/15 11/15/15 11/17/15 11/18/15 11/19/15 11/29/15 11/24/15 11/28/15 12/03/15 12/03/15 12/11/15 12/11/15 12/19/15 12/19/16 01/08/16 01/10/16 01/10/16 01/14/16 01/14/16 01/18/16 01/24/16 01/28/16 01/28/16 01/28/16 01/28/16 01/21/16/16 02/11/16 02/13/16 02/13/16 02/13/16 02/19/16	78-64 83-58 58-55 78-40 89-42 67-73 63-57 66-69 61-57 69-63 71-53 74-45 81-85 75-47 84-67 92-74 68-56 85-70 96-65 62-73 71-46 77-52 97-68 73-55 64-63 86-84 90-74	W W W L W W W W W W W W W W W W W W W W	4-3-1 5-7-0 12-4-0 DNP 11-10-2 2-7-0 4-4-1 7-3-0 2-8-1 2-6-0 5-7-0 4-7-0 2-8-1 6-13-0 9-12-1 0-7-0 14-9-0 13-11-1 10-12-1 2-8-2 4-11-0 8-8-0 11-13-0 8-9-0 0-6-0 0-5-0 4-2-1 13-6-1 8-9-0	0-0-0 0-1-0 0-1-0 DNP 8-2-4 9-2-2 DNP DNP DNP DNP DNP DNP 0-0-0 2-0-0 DNP 1-0-0 DNP	DAVIDSON,N  0-0-0 0-0-0 DNP 13-2-4 2-1-1 DNP DNP DNP DNP DNP DNP O-0-0 2-1-1 DNP	8-7-1 4-4-0 20-8-1 6-3-1 9-2-0 6-4-0 2-3-2 3-3-0 2-3-2 6-6-0 4-6-0 3-4-0 3-5-1 4-4-0 4-8-0 8-6-1 6-5-2 12-1-0 2-3-0 4-1-1 7-5-1 16-4-2 11-6-2 4-8-5 5-1-0 9-4-2 12-6-0 9-2-2	24-7-0 12-7-1 14-5-1 18-4-2 10-6-3 13-3-2 11-12-1 28-5-1 17-5-3 15-11-0 26-7-0 19-10-0 13-10-0 12-9-0 15-11-1 39-14-2 7-9-2 21-13-2 18-3-2 14-11-0 12-5-1 18-6-1 18-7-0 9-9-0 14-6-3 15-10-0 16-14-0 32-11-2	DNP	
IPFW IONA at Rhode Island IU KOKOMO TRINITY CHRISTIAN at Oregon at Oregon State at Ball State BELMONT at Indiana State at Chicago State MISSOURI STATE at Belmont UIC at Oakland at Detroit MILWAUKEE GREEN BAY at Youngstown State at Wright State at Wright State at Northern Kentucky CLEVELAND STATE at UIC NORTHERN KENTUCKY WRIGHT STATE at Cleveland State OAKLAND	11/13/15 11/15/15 11/17/15 11/18/15 11/19/15 11/19/15 11-22-15 11/24/15 11/28/15 12/03/15 12/09/15 12/11/15 12/19/15 12/19/15 01/02/16 01/08/16 01/10/16 01/16/16 01/16/16 01/18/16 01/24/16 01/28/16 01/28/16 01/30/16 02/11/16 02/11/16 02/11/16 02/11/16	78-64 83-58 58-55 78-40 89-42 67-73 63-57 66-69 61-57 69-63 71-53 74-45 81-85 75-47 82-67 92-68 73-55 62-73 71-46 77-52 97-68 73-55 64-52 59-61 66-43 86-84	W W W L W W W W W W W W W W W W W W W W	4-3-1 5-7-0 12-4-0 DNP 11-10-2 2-7-0 4-4-1 7-3-0 2-8-1 2-6-0 5-7-0 4-7-0 2-8-1 6-13-0 9-12-1 0-7-0 14-9-0 13-11-1 10-12-1 2-8-2 4-11-0 8-8-0 11-13-0 8-9-0 0-6-0 0-5-0 4-2-1 13-6-1	0-0-0 0-1-0 0-1-0 0-1-0 0-1-0 0-1-0 0-1-0 0-1-0 0-2-2 0-0 0-	DAVIDSON,N  0-0-0 0-0-0 DNP 13-2-4 2-1-1 DNP DNP DNP DNP DNP DNP O-0-0 2-1-1 DNP	8-7-1 4-4-0 20-8-1 6-3-1 9-2-0 6-4-0 2-3-2 3-3-0 2-3-2 6-6-0 4-6-0 3-4-0 3-5-1 4-4-0 4-8-0 8-6-1 6-5-2 12-1-0 2-3-0 4-1-1 7-5-1 16-4-2 11-6-2 4-8-5 5-1-0 9-4-2 12-6-0	24-7-0 12-7-1 14-5-1 18-4-2 10-6-3 13-3-2 11-12-1 28-5-1 17-5-3 15-11-0 26-7-0 19-10-0 13-10-0 12-9-0 15-11-1 39-14-2 7-9-2 21-13-2 18-3-2 14-11-0 12-5-1 18-6-1 18-7-0 15-7-0 9-9-0 14-6-3 15-10-0 16-14-0	DNP	

## 2015-2016 Valparaiso Men's Basketball Valparaiso Game-by-Game Highs (as of Mar 06, 2016) All games

Opponent	Date	Score	Points	Rebounds	Assists	Steals	Blocked shots
IPFW	V 11/13/15 78-64		24-PETERS, Alec	7-ADEKOYA, Jubril PETERS, Alec SKARA, David	4-CARTER, Keith	3-CARTER, Keith	2-SKARA, David
IONA	11/15/15	83-58	17-WALKER, Tevonn	7-PETERS, Alec FERNANDEZ, Vashi HAMMINK, Shane	5-CARTER, Keith JOSEPH, Max	3-JOSEPH, Max PETERS, Alec	7-FERNANDEZ, Vas
at Rhode Island	11/17/15	58-55	14-PETERS, Alec	9-WALKER, Darien	2-WALKER, Tevonn CARTER, Keith	3-CARTER, Keith	2-FERNANDEZ, Vas
IU KOKOMO	11/18/15	78-40	20-ADEKOYA, Jubril	9-NICKERSON, E. Vi	5-JOSEPH, Max	4-WILLIAMS, Lexus	1-WALKER, Tevonn
TRINITY CHRISTIAN	11/19/15	89-42	20-WALKER, Darien	10-WALKER, Darien FERNANDEZ, Vashi	3-CARTER, Keith PETERS, Alec	2-FERNANDEZ, Vas DAVIDSON, Nick	1-CARTER, Keith FERNANDEZ, Vashi
at Oregon	11-22-15	67-73	14-WALKER, Tevonn	7-FERNANDEZ, Vas CARTER, Keith	4-HAMMINK, Shane	3-WALKER, Darien	4-FERNANDEZ, Vas
at Oregon State	11/24/15	63-57	15-HAMMINK, Shane WALKER, Tevonn	12-PETERS, Alec	4-CARTER, Keith	3-HAMMINK, Shane	2-FERNANDEZ, Vas
at Ball State	11/28/15	66-69	28-PETERS, Alec	8-WALKER, Darien	4-CARTER, Keith NICKERSON, E. Vic		1-FERNANDEZ, Vas
BELMONT	12/03/15	61-57	17-PETERS, Alec	8-FERNANDEZ, Vas	3-PETERS, Alec	2-NICKERSON, E. Vi	2-FERNANDEZ, Vas
at Indiana State	12/09/15	69-63	15-NICKERSON, E. Vi PETERS, Alec	11-PETERS, Alec	2-HAMMINK, Shane CARTER, Keith ADEKOYA, Jubril	2-CARTER, Keith NICKERSON, E. Vic PETERS, Alec	2-FERNANDEZ, Vas
at Chicago State	12/11/15	71-53	26-PETERS, Alec	7-FERNANDEZ, Vas PETERS, Alec	9-CARTER, Keith	4-CARTER, Keith	2-FERNANDEZ, Vas
MISSOURI STATE	12/19/15	74-45	19-PETERS, Alec	10-PETERS, Alec	7-CARTER, Keith	2-CARTER, Keith FERNANDEZ, Vashi WALKER, Tevonn	1-SKARA, David FERNANDEZ, Vashi WALKER, Darien
at Belmont	12/28/15	81-85	19-HAMMINK, Shane	10-PETERS, Alec	5-CARTER, Keith	3-CARTER, Keith	1-FERNANDEZ, Vas SKARA, David ADEKOYA, Jubril PETERS, Alec
UIC	01/02/16	75-47	15-CARTER, Keith	13-FERNANDEZ, Vas	5-WALKER, Tevonn	3-CARTER, Keith ADEKOYA, Jubril	6-FERNANDEZ, Vas
at Oakland	01/08/16	84-67	24-WALKER, Tevonn	12-FERNANDEZ, Vas	6-CARTER, Keith SKARA, David	1-CARTER, Keith PETERS, Alec ADEKOYA, Jubril	3-FERNANDEZ, Vas
at Detroit MILWAUKEE	01/10/16 01/14/16		39-PETERS, Alec 14-FERNANDEZ, Vas	14-PETERS, Alec	7-CARTER, Keith 3-WALKER, Tevonn	2-CARTER, Keith 2-WALKER, Darien	3-FERNANDEZ, Vas 2-FERNANDEZ, Vas
MILWAUKLL	01/14/10	00-00	14-1 ERNANDEZ, Vas	PETERS, Alec	3-WALKER, TEVOIIII	WALKER, Tevonn	2-1 ERNANDEZ, Vas
GREEN BAY	01/16/16	85-70	21-PETERS, Alec	13-PETERS, Alec	4-CARTER, Keith	1-WALKER, Tevonn CARTER, Keith PETERS, Alec WALKER, Darien SKARA, David HAMMINK, Shane	5-FERNANDEZ, Vas
at Youngstown State	01/18/16	96-65	18-WALKER, Darien PETERS, Alec	12-FERNANDEZ, Vas	3-SKARA, David WALKER, Tevonn	3-WALKER, Tevonn	3-FERNANDEZ, Vas
at Wright State	1/22/16	62-73		11-PETERS, Alec	2-WALKER, Tevonn FERNANDEZ, Vashi HAMMINK, Shane CARTER, Keith	3-FERNANDEZ, Vas	1-FERNANDEZ, Vas
at Northern Kentucky	01/24/16	71-46	16-CARTER, Keith	11-FERNANDEZ, Vas	3-SKARA, David WALKER, Tevonn	2-WALKER, Tevonn	2-ADEKOYA, Jubril
CLEVELAND STATE	01/28/16	77-52	18-PETERS, Alec	8-FERNANDEZ, Vas	7-CARTER, Keith	1-NICKERSON, E. Vi	5-FERNANDEZ, Vas

## 2015-2016 Valparaiso Men's Basketball Valparaiso Game-by-Game Highs (as of Mar 06, 2016) All games

Opponent	Date	Score	Points	Rebounds	Assists	Steals	Blocked shots
YOUNGSTOWN STATE	01/30/16	97-68	18-PETERS, Alec	13-FERNANDEZ, Vas	5-NICKERSON, E. VI		2-FERNANDEZ, Vas
						NICKERSON, E. Vic SKARA, David PETERS, Alec JOSEPH, Max	
at UIC	02/06/16	73-55	15-PETERS, Alec	9-FERNANDEZ, Vas	8-CARTER, Keith	5-CARTER, Keith	6-FERNANDEZ, Vas
NORTHERN KENTUCKY	02/11/16	64-52	16-CARTER, Keith	9-PETERS, Alec	5-ADEKOYA, Jubril HAMMINK, Shane	4-ADEKOYA, Jubril	6-FERNANDEZ, Vas
WRIGHT STATE	02/13/16	59-61	14-PETERS, Alec	6-PETERS, Alec	6-CARTER, Keith	3-ADEKOYA, Jubril CARTER, Keith	3-FERNANDEZ, Vas
at Cleveland State	2/16/16	66-43	15-PETERS, Alec	10-PETERS, Alec	4-CARTER, Keith	1-HAMMINK, Shane SKARA, David JOSEPH, Max FERNANDEZ, Vashi WALKER, Darien WALKER, Tevonn PETERS, Alec	6-FERNANDEZ, Vas
OAKLAND	02/19/16	86-84	16-PETERS, Alec	14-PETERS, Alec	7-CARTER, Keith	1-CARTER, Keith NICKERSON, E. Vic HAMMINK, Shane	3-FERNANDEZ, Vas
DETROIT	02/21/16	90-74	32-PETERS, Alec	11-PETERS, Alec	8-CARTER, Keith	5-CARTER, Keith	5-FERNANDEZ, Vas
at Milwaukee	2/26/16	80-76		7-FERNANDEZ, Vas WALKER, Darien	5-CARTER, Keith	3-CARTER, Keith	3-FERNANDEZ, Vas
at Green Bay	2/28/16	70-68	25-PETERS, Alec	15-PETERS, Alec	7-CARTER, Keith	2-CARTER, Keith	5-FERNANDEZ, Vas

## **Individual Career History**

	ADEKOYA, Jubril																		
			Total		3-Point	3-Point F-Throws		s	Rebounds										Scoring
Season	gp-gs	min/avg	fg-fga	pct	fg-fga	pct	ft-fta	pct	off	def	tot	avg	pf	fo	ast	to	blk	stl	pts avg
2013-14	34-24	650/19.1	73-136	.537	5-29	.172	45-73	.616	24	93	117	3.4	73	2	43	43	2	15	196 5.8
2014-15 2015-16	32-4 31-1	633/19.8 585/18.9	56-117 73-142	.479 .514	1-3 15-26	.333	38-68 43-56	.559 .768	50 38	84 94	134 132	4.2 4.3	73 69	0 1	21 28	29 40	8 10	17 22	151 4.7 204 6.6
TOTAL	97-29	1868/19.3	202-395	.514	21-58	.362	43-30 126-197	.640	30 112	271	383	3.9	215	3	20 92	112	20	54	551 5.7
	,, _,		202 070									0.7		Ū				٠.۱	00.
							CARTER,	Keitn											
			Total		3-Point		F-Throw:			Rebou									Scoring
Season	gp-gs	min/avg	fg-fga	pct	fg-fga	pct	ft-fta	pct	off_	def	tot	avg	pf	fo 0	ast	to	blk_	stl	pts avg
2012-13* 2013-14	3-0 22-4	39/13.0 407/18.5	3-4 43-101	.750 .426	2-2 1 18-45	1.000	1-3 22-33	.333 .667	0	3 36	3 39	1.0 1.8	3 47	0 1	3 51	1 37	0 3	1 23	9 3.0 126 5.7
2014-15	24-17	662/27.6	74-161	.460	32-86	.372	21-31	.677	12	72	84	3.5	48	2	89	43	6	30	201 8.4
2015-16	30-30	840/28.0	99-238	.416	51-129	.395	44-73	.603	14	83	97	3.2	66	3	132	44	7	49	293 9.8
TOTAL		1909/25.1	216-500	.432	101-260	.388	87-137	.635	29	191	220	2.9	161	6	272	124	16	102	620 8.2
All*	79-51	1948/24.7	219-504	.435	103-262	.393	88-140	.629	29	194	223	2.8	164	6	275	125	16	103	629 8.0
* Statistics t	from prior	team/school																	
							DAVIDSO	V, Nic	K										
			Total		3-Point		F-Throw:	s		Rebou	unds								Scoring
Season	gp-gs	min/avg	fg-fga	pct	fg-fga	pct	ft-fta	pct	off	def	tot	avg	pf	fo	ast	to	blk	stl	pts avg
2013-14	14-0	67/4.8	7-15	.467	2-5	.400		1.000	2	6	8	0.6	1	0	10	3	0	3	22 1.6
2014-15	15-1	94/6.3	8-22	.364	6-14	.429		1.000	3	5	8	0.5	3	0	6	6	0	3	28 1.9
2015-16 TOTAL	13-0 42-1	76/5.8 237/5.6	7-18 22-55	.389 .400	2-8 10-27	.250 .370	13-14 25-26	.929 .962	1 6	4 15	5 21	0.4	6 10	0	6 22	1 10	0	3	29 2.2 79 1.9
TOTAL	72 1	23773.0	22 33	.400	10 27	•		·		10		0.0	10	U	22	10	U	1	77 1.7
						FE	ERNANDE	Z, Vas	hil										
			Total		3-Point		F-Throw:	s		Rebou	unds								Scoring
Season	gp-gs	min/avg	fg-fga	pct	fg-fga	pct	ft-fta	pct	off	def	tot	avg	pf	fo	ast	to	blk	stl	pts avg
2012-13 2013-14	27-0 34-17	197/7.3	13-22 52-90	.591 .578	0-0 0-0	.000	4-14 41-86	.286 .477	10 53	28 120	38 173	1.4 5.1	29 101	0 7	4 6	18 36	14 58	2 13	30 1.1 145 4.3
2013-14	34-17	655/19.3 841/24.7					41-00	.4//	33			O. 11	101	- /	O	.50		1.01	
2015-16			9.5-100	2041	0-0	UUUU	48-94	511	78	123	201		94						234 69
	30-30	756/25.2	93-165 73-146	.564 .500	0-0 0-0	.000	48-94 28-57	.511 .491	78 86	123 139	201 225	5.9 7.5	94 93	2	11 14	32 41	98 94	15 15	234 6.9 174 5.8
TOTAL	30-30 125-79	I										5.9		2	11	32	98	15	
TOTAL		756/25.2	73-146	.500	0-0	.000	28-57	.491 .482	86 227	139	225	5.9 7.5	93	2	11 14	32 41	98 94	15 15	174 5.8
TOTAL		756/25.2	73-146 231-423	.500	0-0 0-0	.000	28-57 121-251	.491 .482 , <b>Shan</b>	86 227	139 410	225 637	5.9 7.5	93	2	11 14	32 41	98 94	15 15	174 5.8 583 4.7
TOTAL		756/25.2	73-146	.500	0-0	.000	28-57 121-251 <b>HAMMINK</b> ,	.491 .482 , <b>Shan</b>	86 227	139	225 637	5.9 7.5	93	2	11 14	32 41	98 94	15 15	174 5.8
Season 2012-13*	125-79 gp-gs 26-2	756/25.2 2449/19.6 min/avg 281/10.8	73-146 231-423 Total fg-fga 19-55	.500 .546 pct	0-0 0-0 3-Point fg-fga 5-22	.000 .000	28-57 121-251 HAMMINK, F-Throw: ft-fta 11-19	.491 .482 , <b>Shan</b> s pct	86 227 e off 24	139 410 Rebou def 19	225 637 unds tot 43	5.9 7.5 5.1 avg 1.7	93 317 <b>pf</b> 29	2 3 12 <b>fo</b> 0	11 14 35	32 41 127 <b>to</b> 20	98 94 264	15 15 45 45 <b>stl</b>	174 5.8 583 4.7 Scoring pts avg 54 2.1
Season 2012-13* 2013-14*	gp-gs 26-2 21-0	756/25.2 2449/19.6 min/avg 281/10.8 121/5.8	73-146 231-423 Total fg-fga 19-55 9-16	.500 .546 pct .345 .563	0-0 0-0 3-Point fg-fga 5-22 0-3	.000 .000	28-57 121-251 HAMMINK, F-Throw: ft-fta 11-19 2-7	.491 .482 , <b>Shan</b> s pct .579 .286	86 227 e off 24 10	139 410 Rebot def 19 11	225 637 unds tot 43 21	5.9 7.5 5.1 avg 1.7 1.0	93 317 <b>pf</b> 29 15	2 3 12 <b>fo</b> 0 0	11 14 35 ast 20 4	32 41 127 to 20 10	98 94 264 blk 3 1	15 15 45 <b>stl</b>	174 5.8 583 4.7 Scoring pts avg 54 2.1 20 1.0
Season 2012-13* 2013-14* 2015-16	gp-gs 26-2 21-0 29-4	756/25.2 2449/19.6 min/avg 281/10.8 121/5.8 587/20.2	73-146 231-423 Total fg-fga 19-55 9-16 93-173	.500 .546 pct .345 .563 .538	0-0 0-0 3-Point fg-fga 5-22 0-3 18-54	.000 .000 	28-57 121-251 HAMMINK, F-Throw: ft-fta 11-19 2-7 49-61	.491 .482 , Shan s pct .579 .286 .803	86 227 e off 24 10 18	139 410 Rebou def 19 11 67	225 637 unds tot 43 21 85	5.9 7.5 5.1 avg 1.7 1.0 2.9	93 317 pf 29 15 60	2 3 12 <b>fo</b> 0 0 2	11 14 35 ast 20 4 46	32 41 127 <b>to</b> 20 10 57	98 94 264 blk 3 1 4	15 15 45 <b>stl</b> 2 19	174 5.8 583 4.7 Scoring pts avg 54 2.1 20 1.0 253 8.7
Season 2012-13* 2013-14* 2015-16 TOTAL	gp-gs 26-2 21-0	756/25.2 2449/19.6 min/avg 281/10.8 121/5.8 587/20.2 587/20.2	73-146 231-423 Total fg-fga 19-55 9-16 93-173 93-173	.500 .546 pct .345 .563 .538	0-0 0-0 3-Point fg-fga 5-22 0-3 18-54 18-54	.000 .000 pct .227 .000 .333 .333	28-57 121-251 HAMMINK, F-Throw: ft-fta 11-19 2-7 49-61 49-61	.491 .482 , Shan s pct .579 .286 .803 .803	86 227 e off 24 10	139 410 Rebot def 19 11	225 637 unds tot 43 21	5.9 7.5 5.1 avg 1.7 1.0 2.9 2.9	93 317 <b>pf</b> 29 15	2 3 12 <b>fo</b> 0 0	11 14 35 ast 20 4	32 41 127 to 20 10	98 94 264 blk 3 1	15 15 45 stl 4 2 19	174 5.8 583 4.7 Scoring pts avg 54 2.1 20 1.0 253 8.7 253 8.7
Season 2012-13* 2013-14* 2015-16 TOTAL All*	gp-gs 26-2 21-0 29-4 29-4 76-6	756/25.2 2449/19.6 min/avg 281/10.8 121/5.8 587/20.2 587/20.2 989/13.0	73-146 231-423 Total fg-fga 19-55 9-16 93-173 93-173 121-244	.500 .546 pct .345 .563 .538	0-0 0-0 3-Point fg-fga 5-22 0-3 18-54	.000 .000 	28-57 121-251 HAMMINK, F-Throw: ft-fta 11-19 2-7 49-61	.491 .482 , Shan s pct .579 .286 .803	86 227 e off 24 10 18 18	139 410 Rebox def 19 11 67 67	225 637 unds tot 43 21 85 85	5.9 7.5 5.1 avg 1.7 1.0 2.9	93 317 <b>pf</b> 29 15 60 60	2 3 12 <b>fo</b> 0 0 2 2	11 14 35 ast 20 4 46 46	32 41 127 <b>to</b> 20 10 57 57	98 94 264 blk 3 1 4 4	15 15 45 <b>stl</b> 2 19	174 5.8 583 4.7 Scoring pts avg 54 2.1 20 1.0 253 8.7 253 8.7
Season 2012-13* 2013-14* 2015-16 TOTAL All*	gp-gs 26-2 21-0 29-4 29-4 76-6	756/25.2 2449/19.6 min/avg 281/10.8 121/5.8 587/20.2 587/20.2	73-146 231-423 Total fg-fga 19-55 9-16 93-173 93-173 121-244	.500 .546 pct .345 .563 .538	0-0 0-0 3-Point fg-fga 5-22 0-3 18-54 18-54	.000 .000 pct .227 .000 .333 .333	28-57 121-251 HAMMINK, F-Throw: ft-fta 11-19 2-7 49-61 49-61 62-87	, Shan s pct .579 .286 .803 .713	86 227 e off 24 10 18 18	139 410 Rebox def 19 11 67 67	225 637 unds tot 43 21 85 85	5.9 7.5 5.1 avg 1.7 1.0 2.9 2.9	93 317 <b>pf</b> 29 15 60 60	2 3 12 <b>fo</b> 0 0 2 2	11 14 35 ast 20 4 46 46	32 41 127 <b>to</b> 20 10 57 57	98 94 264 blk 3 1 4 4	15 15 45 stl 4 2 19	174 5.8 583 4.7 Scoring pts avg 54 2.1 20 1.0 253 8.7 253 8.7
Season 2012-13* 2013-14* 2015-16 TOTAL All*	gp-gs 26-2 21-0 29-4 29-4 76-6	756/25.2 2449/19.6 min/avg 281/10.8 121/5.8 587/20.2 587/20.2 989/13.0	73-146 231-423 Total fg-fga 19-55 9-16 93-173 93-173 121-244	.500 .546 pct .345 .563 .538	0-0 0-0 3-Point fg-fga 5-22 0-3 18-54 18-54	.000 .000 pct .227 .000 .333 .333	28-57 121-251 HAMMINK, F-Throw: ft-fta 11-19 2-7 49-61 49-61	, Shan s pct .579 .286 .803 .713	86 227 e off 24 10 18 18	139 410 Rebox def 19 11 67 67	225 637 unds tot 43 21 85 85	5.9 7.5 5.1 avg 1.7 1.0 2.9 2.9	93 317 <b>pf</b> 29 15 60 60	2 3 12 <b>fo</b> 0 0 2 2	11 14 35 ast 20 4 46 46	32 41 127 <b>to</b> 20 10 57 57	98 94 264 blk 3 1 4 4	15 15 45 stl 4 2 19	174 5.8 583 4.7 Scoring pts avg 54 2.1 20 1.0 253 8.7 253 8.7
Season 2012-13* 2013-14* 2015-16 TOTAL All*  * Statistics to	gp-gs 26-2 21-0 29-4 29-4 76-6	756/25.2 2449/19.6 min/avg 281/10.8 121/5.8 587/20.2 587/20.2 989/13.0 team/school	73-146 231-423 Total fg-fga 19-55 9-16 93-173 93-173 121-244	.500 .546 pct .345 .563 .538	0-0 0-0 3-Point fg-fga 5-22 0-3 18-54 18-54 23-79	.000 .000 pct .227 .000 .333 .333	28-57 121-251 HAMMINK, F-Throw: ft-fta 11-19 2-7 49-61 49-61 62-87 JOSEPH	, Shan s pct .579 .286 .803 .713	86 227 e e off 24 10 18 18 52	Rebot def 19 11 67 67 97 Rebot	225 637 unds tot 43 21 85 85 149	5.9 7.5 5.1 avg 1.7 1.0 2.9 2.9	93 317 <b>pf</b> 29 15 60 60	2 3 12 <b>fo</b> 0 0 2 2 2	11 14 35 ast 20 4 46 46	32 41 127 <b>to</b> 20 10 57 57	98 94 264 <b>blk</b> 3 1 4 4 8	15 15 45 45 <b>stll</b> 4 2 19 19 25	174 5.8 583 4.7 Scoring pts avg 54 2.1 20 1.0 253 8.7 253 8.7 327 4.3 Scoring
Season 2012-13* 2013-14* 2015-16 TOTAL All*  * Statistics to	gp-gs 26-2 21-0 29-4 76-6 from prior	756/25.2 2449/19.6 min/avg 281/10.8 121/5.8 587/20.2 587/20.2 989/13.0 team/school	73-146 231-423 Total fg-fga 19-55 9-16 93-173 93-173 121-244	.500 .546 pct .345 .563 .538 .496	0-0 0-0 3-Point fg-fga 5-22 0-3 18-54 18-54 23-79	.000 .000 .000 .000 .227 .000 .333 .333 .291	28-57 121-251 HAMMINK, F-Throw: ft-fta 11-19 2-7 49-61 49-61 62-87 JOSEPH F-Throw: ft-fta	, Shan s pct .579 .286 .803 .713 , Max s pct	86 227 e e off 24 10 18 18 52	Rebot def 19 11 67 67 97 Rebot def	225 637 unds tot 43 21 85 85 149	5.9 7.5 5.1 avg 1.7 1.0 2.9 2.0	93 317 pf 29 15 60 60 104	2 3 12 <b>fo</b> 0 0 2 2 2 2	11 14 35 ast 20 4 46 46 70	32 41 127 <b>to</b> 20 10 57 57 87	98 94 264 blk 3 1 4 4 8 blk	15 15 45 8tl 4 2 19 19 25	174 5.8 583 4.7  Scoring  pts avg 54 2.1 20 1.0 253 8.7 253 8.7 327 4.3  Scoring  pts avg
Season 2012-13* 2013-14* 2015-16 TOTAL All*  * Statistics to	gp-gs 26-2 21-0 29-4 29-4 76-6	756/25.2 2449/19.6 min/avg 281/10.8 121/5.8 587/20.2 587/20.2 989/13.0 team/school	73-146 231-423 Total fg-fga 19-55 9-16 93-173 93-173 121-244	.500 .546 pct .345 .563 .538 .538 .496	0-0 0-0 3-Point fg-fga 5-22 0-3 18-54 18-54 23-79	.000 .000 .000 .000 .227 .000 .333 .333 .291	28-57 121-251 HAMMINK, F-Throw: ft-fta 11-19 2-7 49-61 49-61 62-87 JOSEPH	, Shan s pct .579 .286 .803 .713	86 227 e e off 24 10 18 18 52	Rebot def 19 11 67 67 97 Rebot	225 637 unds tot 43 21 85 85 149	5.9 7.5 5.1 avg 1.7 1.0 2.9 2.9 2.0	93 317 pf 29 15 60 60 104	2 3 12 <b>fo</b> 0 0 2 2 2	11 14 35 ast 20 4 46 46 70	32 41 127 <b>to</b> 20 10 57 57 87	98 94 264 <b>blk</b> 3 1 4 4 8	15 15 45 45 <b>stll</b> 4 2 19 19 25	174 5.8 583 4.7 Scoring pts avg 54 2.1 20 1.0 253 8.7 253 8.7 327 4.3 Scoring

#### **Individual Career History**

	LEVINGSTON SIMON, C.																		
			Total		3-Point F-Throws Reb		Rebo	unds							1	Scoring			
Season	gp-gs	min/avg	fg-fga	pct	fg-fga	pct	ft-fta	pct	off	def	tot	avg	pf	fo	ast	to	blk	stl	pts avg
2013-14*	8-0	18/2.3	0-2	.000	0-0	.000	0-0	.000	0	3	3	0.4	5	0	1	0	0	2	0.0
2015-16 TOTAL	11-0 11-0	41/3.7 41/3.7	4-6 4-6	.667 .667	0-0 0-0	.000	0-0 0-0	.000	5 5	7 7	12 12	1.1 1.1	11 11	1 1	2	1 1	0	0	8 0.7 8 0.7
All*	19-0	59/3.1	4-8	.500	0-0	.000	0-0	.000	5	10	15	0.8	16	1	3	1	0	2	8 0.4
* Statistics f	rom nrior	team/schoo	d.	·		•		·				•						·	
Statistics i	rom phor	tcarr/scrioc	,,			NIIZ	VEDCON	F \/'											
		1		i		NIC	CKERSON	, E. VI	ctor			1							
Coccon	an ac	min/ova	Total	not	3-Point	not	F-Throw:		off	Rebo		01/0	nf	fo	aat	ŧ.	hlle	ot!	Scoring
Season 2011-12*	gp-gs 30-4	min/avg 506/16.9	fg-fga 30-93	.323	fg-fga 3-19	.158	ft-fta 29-53	.547	<b>off</b> 25	<u>def</u> 37	<u>tot</u> 62	2.1	<b>pf</b> 52	<u>fo</u> 1	<u>ast</u> 24	to	blk 6	23	pts avg 92 3.1
2012-13*	30-15	674/22.5	54-151	.358	11-47	.234	54-80	.675	22	57	79	2.6	60	1	34	50	4	20	173 5.8
2014-15	33-17	628/19.0	70-170	.412	13-43	.302	53-75	.707	18	53	71	2.2	60	1	64	68	5	23	206 6.2
2015-16	26-6	402/15.5	32-110	.291	5-35	.143	47-65	.723	12	48	60	2.3	52	0 1	32	42 110	2	14 37	116 4.5
TOTAL All*		1030/17.5 2210/18.6	102-280 186-524	.364 .355	18-78 32-144	.231	100-140 183-273	.714 .670	30 77	101 195	131 272	2.2	112 224	3	96 154	192	7 17	80	322 5.5 587 4.9
		•		•		· ·						•							
* Statistics f	TOTTI PITOT	team/scnoc	И																
							PETERS,	, Alec											
			Total		3-Point		F-Throw:	s		Rebo	unds								Scoring
Season	gp-gs	min/avg	fg-fga	pct	fg-fga	pct	ft-fta	pct	off	def	tot	avg	pf	fo	ast	to	blk	stl	pts avg
2013-14		1006/29.6	154-314	.490	57-149	.383	68-88	.773	33	131	164	4.8	75	0	49	65	5	29	433 12.7
2014-15 2015-16	34-34 31-31	1039/30.6 957/30.9	195-399 179-356	.489 .503	83-178 77-168	.466 .458	97-117 108-127	.829 .850	64 82	163 176	227 258	6.7 8.3	67 61	0	42 34	49 50	11 7	24 22	570 16.8 543 17.5
TOTAL	99-99	3002/30.3	528-1069	.494	217-495	.438	273-332	.822	179	470	649	6.6	203	0	125	164	23	75	1546 15.6
							SKARA, I	David											
			Total		3-Point	I	F-Throw:	s		Rebo	unds							1	Scoring
Season	gp-gs	min/avg	fg-fga	pct	fg-fga	pct	ft-fta	pct	off	def	tot	avg	pf	fo	ast	to	blk	stl	pts avg
2014-15	34-1	673/19.8	66-140	.471	14-48	.292	38-47	.809	28	80	108	3.2	64	4	60	46	10	20	184 5.4
2015-16	23-13	466/20.3	54-122	.443	15-51	.294	30-41	.732	25	44	69	3.0	48	2	37	29	8	10	153 6.7
TOTAL	57-14	1139/20.0	120-262	.458	29-99	.293	68-88	.773	53	124	177	3.1	112	6	97	75	18	30	337 5.9
							WALKER,	Darie	n										
			Total		3-Point		F-Throw	s		Rebo	unds								Scoring
Season	gp-gs	min/avg	fg-fga	pct	fg-fga	pct	ft-fta	pct	off	def	tot	avg	pf	fo	ast	to	blk	stl	pts avg
2014-15 2015-16	34-29 30-13	924/27.2 615/20.5	129-333 86-221	.387 .389	53-147 36-102	.361	53-83 36-46	.639 .783	31 27	124 92	155 119	4.6 4.0	52 44	0	60 30	56 35	10 3	26 20	364 10.7 244 8.1
TOTAL		1539/24.0		.388	89-249	.357	89-129	.690	58	216	274	4.3	96	0	90	91	13	46	608 9.5
						1	VALKER,	Tevon	n										
Total 3-Point F-Throws Rebounds										unds	I						1	Scoring	
Season	qp-qs	min/avg	fg-fga	pct	fg-fga	pct	ft-fta	pct	off	def	tot	avg	pf	fo	ast	to	blk	stl	pts avg
2014-15	34-33	920/27.1	119-268	.444	27-79	.342	84-117	.718	37	78	115	3.4	62	0	57	52	3	37	349 10.3
2015-16	27-26	634/23.5	91-226	.403	27-85	.318	50-77	.649	25	70	95	3.5	70	2	48	36	3	24	259 9.6
TOTAL	61-59	1554/25.5	210-494	.425	54-164	.329	134-194	.691	62	148	210	3.4	132	2	105	88	6	61	608 10.0
						1	WILLIAMS,	, Lexu	S										
			Total		3-Point		F-Throw	s		Rebo	unds								Scoring
Season	gp-gs	min/avg	fg-fga	pct	fg-fga	pct	ft-fta	pct	off	def	tot	avg	pf	fo	ast	to	blk	stl	pts avg

.380 .321 .372

71-187

9-28 80-215

796/23.4

91/7.0 887/18.9

34-23

13-0

47-23

2013-14 2015-16

TOTAL

.337 .176 .310

28-83

3-17

31-100

52-66

3-5 55-71

.788

.600 .775

12 3 15

58

8

66

70

11 81

2.1 0.8 1.7

2

0 2

81 59

6 87

70 8 78

6.5

1.8 5.2

222 24 246

35 6 41

3 0 3

4

63