

Contact: AARON LEAVITT Aaron.Leavitt@valpo.edu **Office:** 219.464.6953 **Cell:** 219.476.6680 www.valpoathletics.com Valpo Sports Media Relations Athletics-Recreation Center 1009 Union Street Valparaiso IN 46383

### 2015-16 Schedule and Results

Date	Opponent	Time/Result
Nov. 3	Indianapolis (exhibition)	W 75-67
Nov. 13	IPFW	W 78-64
Nov. 15	Iona !	W 83-58
Nov. 17	at Rhode Island	W 58-55
Nov. 18	IU Kokomo !	W 78-40
Nov. 19	Trinity Christian !	W 89-42
Nov. 22	at #25/rv Oregon	L 73-67
Nov. 24	at Oregon State !	W 63-57
Nov. 28	at Ball State	L 69-66
Dec. 3	Belmont	W 61-57
Dec. 9	at Indiana State	W 69-63
Dec. 11	at Chicago State	W 71-53
Dec. 19	Missouri State	W 74-45
Dec. 28	at Belmont	L 85-81
Jan. 2	UIC *	W 75-47
Jan. 8	at Oakland *	W 84-67
Jan. 10	at Detroit *	W 92-74
Jan. 14	Milwaukee *	W 68-56
Jan. 16	Green Bay *	W 85-70
Jan. 18	at Youngstown State *	W 96-65
Jan. 22	at Wright State *	L 73-62
Jan. 24	at Northern Kentucky *	W 71-46
Jan. 28	Cleveland State *	W 77-52
Jan. 30	Youngstown State *	W 97-68
Feb. 6	at UIC *	W 73-55
Feb. 11	Northern Kentucky *	W 64-52
Feb. 13	Wright State *	L 61-59
Feb. 16	at Cleveland State *	W 66-43
Feb. 19	Oakland *	W 86-84
Feb. 21	Detroit *	W 90-74
Feb. 26	at Milwaukee *	6 p.m.
Feb. 28	at Green Bay *	1 p.m.
Mar. 7-8	at Horizon League Champi	onship
	(Detroit, Mich.)	

All times Central. Home games in bold and played at Athletics-Recreation Center. ! – Beaver Showcase (Campus sites) \* - indicates Horizon League game

# #rv/-- Valparaiso (24-5, 14-2 Horizon) Game #30 - Friday, February 26 - 6 p.m. at Milwaukee (18-11, 9-7 Horizon) UWM Panther Arena (10,783) - Milwaukee, Wis.

**Next Up in Crusader Basketball:** Having already clinched the 2016 Horizon League regular season title, the Valparaiso University men's basketball team looks to close out the slate on a high note this weekend in Wisconsin, starting with a Friday night game at Milwaukee. The Crusaders and Panthers will play live on ESPN2 at 6 p.m. - Valpo's third game on ESPN2 of the season.

Last Time Out: Four years to the day after clinching its first Horizon League regular season title, Valpo made it four regular season championships in five seasons at the ARC Sunday afternoon as the Crusaders led start to finish in a 90-74 victory over Detroit on Senior Day. Junior Alec Peters led the way with 32 points and 11 rebounds, moving into Valpo's career top-10 in scoring, while senior Keith Carter handed out eight assists and matched his career best with five steals.

**Following the Crusaders:** *TV* – ESPN2 – Bob Picozzi (PxP) and Tim Mc-Cormick (Color)

*Radio*–WVUR (95.1 FM, Valparaiso) - Todd Ickow (PxP) and David Huseman (Color) Links for the video, audio and live stats will be available at ValpoAthletics.com.

**Head Coach Bryce Drew:** Bryce Drew (118-47) is in his fifth season at the helm of the Crusader men's basketball program in 2015-16. In his first four years, Drew has led Valpo to three Horizon League regular season titles, two Horizon League tournament championships and four postseason berths, including a pair of NCAA Tournament appearances. The 2012 and 2015 HL Coach of the Year, Drew ascended to the head coaching position on May 17, 2011 after spending six seasons as an assistant and associate head coach with the Crusaders.

**Series Notes:** Valpo owns a 19-12 edge in the all-time series over Milwaukee, including an 12-7 record since joining the Horizon League. The series, which traditionally has been tightly contested, has seen seven of the last eight games decided by at least 12 points. The Crusaders have won eight of the last nine in the series, including a 68-56 win at the ARC earlier this season. Valpo received 14 points and nine rebounds from Vashil Fernandez in the victory as the Crusaders shot 50% from the floor.



@ValpoBasketball
#ValpoGameday
#GoValpo



Valpo Men's Basketball



Contact: AARON LEAVITT Aaron.Leavitt@valpo.edu Office: 219.464.6953 Cell: 219.476.6680 www.valpoathletics.com Valpo Sports Media Relations Athletics-Recreation Center 1009 Union Street Valparaiso IN 46383

### @ValpoBasketball...

#### ... and the @HorizonLeague

- Valpo has been picked to win the Horizon League in preseason polling, earning 36 of the 43 first-place votes.

- The Crusaders have not finished worse than their preseason projection in the last five years.

- Junior Alec Peters was named to the preseason First Team All-League for a second straight season.

- Seniors Vashil Fernandez and Darien Walker and sophomore Tevonn Walker all earned spots on the preseason Second Team.

### ...looking back at last year

- Valpo won a program-record 28 games en route to the Horizon League regular season and tournament titles.

- The Crusaders advanced to the NCAA Tournament for the ninth time since 1996 and the 14th time overall.

- Valpo has won two of the last three Horizon League Championships and three of the last four HL regular season titles.

- The Crusaders are one of just four programs in league history to capture at least three regular season titles in a four-year span.

- Bryce Drew was named Horizon League Coach of the Year for the second time, as well as NABC District Coach of the Year.

- Alec Peters was a First Team All-League selection and an NABC First Team All-District choice.

- Vashil Fernandez was named HL Defensive Player of the Year and a member of the All-Defensive Team.

- Jubril Adekoya claimed Sixth Man of the Year honors, while Tevonn Walker earned a spot on the All-Freshman Team.

#### ...notes from Detroit

- Alec Peters finished with 32 points - his second 30-point effort of the season (both versus Detroit) - and 11 rebounds to lead all players in the win.

- Keith Carter scored 13 points - his fourth time in double figures in the last five games - and handed out eight assists - his third effort of six or more assists in the last four games.

- Carter also matched his career high with five steals against the Titans.

- Vashil Fernandez blocked five shots - the fifth time he has at least five rejections in the last eight contests.

Shane Hammink hit all three of his 3-point attempts in a 14-point effort off the bench.
Valpo assisted on 20 of its 27 baskets and knocked down 12 3-pointers, tied for its second-most in a single game this season.

- The Crusaders won despite allowing Detroit to hit 52.1% from the floor and 52.9% from 3-point range - the first time this year a Valpo opponent has done both in the same game.

- Valpo doubled up Detroit in points off turnovers (24-12) despite committing only one few turnover and grabbed 15 offensive rebounds.

#### ...looking ahead

- The Crusaders close the regular season Sunday afternoon at Green Bay with a 2  $\ensuremath{\text{p.m. tip.}}$ 

- Valpo has already secured the no. 1 seed for the upcoming Horizon League Championship at Joe Louis Arena and will play in the first semifinal on Monday, Mar. 7 at 6 p.m. CT.

### ... on the road

- The game at Milwaukee is the eighth road test for the Crusaders within Horizon League play, as Valpo now owns a 6-1 mark on the road in league action.

- Valpo ended the non-league slate 4-3 in true road games.

- The Crusaders have secured an above-.500 winning percentage in true road games this season, the third time in the last four years they've had a winning road record after not doing so in the previous 10 seasons.

- Last season, Valpo went 8-4 in true road games, including a 5-3 mark in Horizon League road contests, and 13-5 overall in games away from home.

#### @MKE\_MBB

- Milwaukee enters Friday night's game at 18-11 overall and 9-7 within Horizon League play, currently good for fifth place.

- The Panthers are coming off big home wins last weekend over Cleveland State (88-54) and Youngstown State (87-51).

- All five Milwaukee starters average at least 10 points per game, led by senior Matt Tiby, who is averaging 15.3 points and 8.3 rebounds per contest.

- Junior guard Jordan Johnson is posting 12.4 points per game and ranks second in the nation with 8.0 assists/game.

#### **Peters Earns National Honor**

- Junior Alec Peters was named the CBSSports.com National Player of the Week on Monday following his trio of double-doubles in the preceding week.

- Over Valpo's three wins last week, Peters averaged 21 points and 11.7 rebounds per game on .655/.571/.850 shooting.

- Peters became the first player in program history to earn the national weekly honor from CBS Sports.

- Peters, who was also named Horizon League Player of the Week, previously earned a national award earlier this year as he was named Lou Henson Award National Player of the Week by College Insider on Jan. 11.

#### **Continued Tradition of Excellence**

- Sunday's win over Detroit secured the outright 2015-16 Horizon League regular season title for the Crusaders.

- It marks the fourth Horizon League regular season championship in the last five years for Valpo, all under current head coach Bryce Drew.

- The title is the 16th regular season championship in Crusader men's basketball history, 13 of which have come since 1995.

#### Rolling in the Wins

- This season marked the fourth time in Crusader history that Valpo won 21 times in 25 games or fewer.

- Last year's team also was 21-4 through 25 games, and would go on to be 25-4 before suffering its fifth loss, en route to a school-record 28 victories.

- Prior to that, you had to go back to the FDR administration, as the "World's Tallest Team" in 1944-45 ended the season 21-3 - reaching 21 wins in just 24 games.

- The Crusaders won their first 19 games in 1923-24 en route to a 24-4 record, while the 1930-31 squad finished at 16-2.

This year's Crusader team reached 20 victories with the win at UIC - the 19th team in Valpo men's basketball history to win at least 20 games and the fourth under Bryce Drew.
The victory last time out over Detroit was Valpo's 24th of the season, just the seventh time in program history the Crusaders have won at least 24 games.

#### **Lopsided League Games**

- While Valpo has had a pair of two-point decisions recently, that's been far from the norm this year for the Crusaders in league play.

- The Crusaders have had little drama in the stretch run of most of their Horizon League games, as 13 of 14 league wins have come by at least 12 points - including five by at least 25 points.

Valpo started the HL campaign with six straight wins, all by at least 12 points.
Going back to the 1940's, this is the first time Valpo has won even five league

games in a row, all by double figures.

- Valpo's previous high in HL play for double-figure victories was six, accomplished by the 2010-11 and 2012-13 Crusader squads.

- The Crusaders already own six league road wins by 17 or more points after winning just five such games total over the last four years combined.

#### Challenging League Records

- This year's Crusaders are in position to potentially break a number of Horizon League records.

- Valpo already set the league record for rebounds in league-only play last time out, surpassing 2008-09 Milwaukee's previous record of 689 - the Crusaders enter Friday with 700 rebounds in league play.

- Other records the Crusaders could challenge include (Valpo current mark in parentheses):

- Overall scoring margin, +12.6, 2001-02 Butler (+15.0)
- Overall rebounding average, 41.8, 1990-91 Dayton (41.8)
- Overall rebounding margin, +10.4, 1989-90 Xavier (+10.2)
- League-only scoring margin, +13.2, 2009-10 Butler (+16.1)
- League-only rebounding average, 43.2, 1981-82 Loyola (43.8)
- League-only rebounding margin, +11.1, 1986-87 Loyola (+14.1)

#### Glance at the Rankings

- Valpo received votes in the AP top-25 poll this week for the sixth time in a seven-week span, while the Crusaders fell out of the coaches poll for the first time in



Contact: AARON LEAVITT Aaron.Leavitt@valpo.edu Office: 219.464.6953 Cell: 219.476.6680 www.valpoathletics.com Valpo Sports Media Relations Athletics-Recreation Center 1009 Union Street Valparaiso IN 46383

Horizon League Standings				
(through games of Feb. 22)				
Horizon Overall				
Team	W-L	Pct.	W-L	Pct.
Valparaiso	14-2	.875	24-5	.828
Oakland	12-5	.706	20-10	.667
Wright State	11-5	.688	17-12	.586
Green Bay	10-6	.625	18-11	.621
Milwaukee	9-7	.562	18-11	.621
Detroit	9-8	.529	15-13	.536
Youngstown State	5-11	.312	10-19	.345
Northern Kentucky	5-11	.312	9-18	.333
Cleveland State	3-13	.188	8-21	.276
UIC	3-13	.188	5-22	.185

### Around the Horizon League

### Thursday, February 25

\*Northern Kentucky at Cleveland State, 6:30 p.m. \*Wright State at Youngstown State, 6:45 p.m.

### Friday, February 26

\**Valparaiso at Milwaukee, 6 p.m.* \*UIC at Green Bay, 7 p.m. \*Detroit at Oakland, 8 p.m.

### Saturday, February 27

\*Wright State at Cleveland State, noon \*Northern Kentucky at Youngstown State, 6 p.m.

### Sunday, February 28

\**Valparaiso at Green Bay, 2 p.m.* \*UIC at Milwaukee, 2 p.m.

### END OF REGULAR SEASON

seven weeks.

- The Crusaders have received votes in eight editions of the AP poll this season, including three points this week, and picked up 30 points Jan. 18 - their highest total of points ever in the AP poll.

- The Crusaders earned 16 points in the coaches poll Jan. 18 as well, their highest regular-season tally in poll history (Valpo finished ranked #23 in the postseason poll in 1998).

- As of Tuesday's results, Valpo ranked 60th in the nation in RPI.

- Following the win over Detroit and subsequent results, the Crusaders moved up to #18 in Ken Pomeroy's rankings - their high-water mark this season.

- As of Tuesday's results, Valpo ranks #31 in the KenPom ratings.

- Valpo closed last season at #61 in the KenPom ratings - its highest year-end ranking was back in 2001-02 (#51).

### Getting It Done With Defense

- One of the best defensive teams in the nation last season, the Crusaders have been even stronger defensively this season.

- As of Tuesday's results, Valpo ranked fifth in the nation in Ken Pomeroy's adjusted defensive efficiency.

- Despite surrendering 84 and 74 points the last two games, Valpo still ranks sixth nationally in scoring defense (60.3 ppg) and fifth in field goal percentage defense (37.9%).

- Valpo has held 12 Division I opponents to one of their three worst offensive efficiencies of the season.

- Valpo has given up 47 or fewer points six times already this year - the first time the program has done that in one season since the 1946-47 campaign.

### Crashing the Glass

- Combined with their stellar defense has been a tremendous effort on the glass, as Valpo currently ranks sixth nationally with a +10.2 rebound margin.

- Valpo's +31 advantage at Youngstown State was its best against a Division I opponent in at least two decades.

<sup>-</sup> The Crusaders have held the advantage on the glass in all 16 Horizon League games and have held a double-figure advantage in 10 of the 16 games.

- In league play to date, Valpo owns an average edge on the boards of +14.1, while Alec Peters (9.1 rpg) and Vashil Fernandez (8.8 rpg) rank 2-3 in the league in rebounding in league-only action.

### Continued Success Within the League

- Valpo has been strong within Horizon League play since joining the league prior to the 2007-08 season.

- The Crusaders own a league record of 99-55 (.643) in nine years as a Horizon League member and have had just one sub-.500 season in league play.

- Valpo has captured four of the last five Horizon League regular season titles.

- In Bryce Drew's fifth season at the helm, the Crusaders are 63-19 (.768) within Horizon League play.

### Look at the Record Book

- Both senior Vashil Fernandez and junior Alec Peters are moving up the Crusader record books in a number of categories.

- Beyond his school-record block total (now at 256 total blocks), Fernandez also ranks 14th in Crusader history with 627 career rebounds.

- Meanwhile, Peters ranks 10th in Valpo history in scoring with 1,498 career points - just 10 points shy of Harry Bell in ninth, and just 22 points behind Dick Jones in eighth.

- Peters also ranks second in 3-point % (43.6%) and in 3-pointers made (209), eighth in free throw % (82.2%) and 13th in rebounding (628).

- In addition, senior Keith Carter moved into Valpo's all-time top-20 in assists at UIC and now ranks 18th in Crusader history with 260 career assists.

### Media Relations Information

Requests to cover home men's basketball games should be made through Aaron Leavitt, Assistant Director of Athletics for Media Relations, by contacting 219.464.6953 or Aaron.Leavitt@valpo.edu . Press row seating is available at the ARC for working media only. Updated statistics and notes from both schools will be available in the media room.

During the week, all player and coach interview requests should be directed to Aaron Leavitt. Media planning to attend practice should call ahead to confirm practice time. Game-day interviews prior to the contest are not permitted. Coach Drew and requested players will be available following the game in the media room.



Contact: AARON LEAVITT Aaron.Leavitt@valpo.edu Office: 219.464.6953 Cell: 219.476.6680 www.valpoathletics.com Valpo Sports Media Relations Athletics-Recreation Center 1009 Union Street Valparaiso IN 46383

- With his five blocks last time out, Fernandez has 86 blocks this season - second on the single-season charts, behind only his 98-block mark from last year.

### What's Back This Season

- If you said "everything", you'd be close – the Crusaders return nearly all their players from last year's record-setting squad.

- 10 of last year's 11 letterwinners are back for Valpo in 2015-16, comprising 98.8% of its scoring and rebounding and 98.3% of its minutes played from last year's squad.
- Forward David Chadwick, who averaged 2.3 points and 1.3 rebounds per game in 12 appearances last year, is the only loss from last season.

### High Praise Entering the Year

- With the glut of returnees from last year's team, the Crusaders were on the receiving end of high praise from a myriad of national outlets entering the season.

 ESPN.com, SI.com, NBCSports.com, NCAA.com and CBSSports.com all listed Valpo at or near the top of their respective top mid-major teams during the preseason.
 The Crusaders were #35 in Ken Pomeroy's preseason ratings and were ranked #41 entering the year by CBSSports.com.

- Valpo picked up five points in the preseason AP Top 25 poll.

- Individually, head coach Bryce Drew was tabbed one of 10 Coaches on the Rise by CBSSports.com's Jon Rothstein.

- Vashil Fernandez was listed among the nation's top-seven rim protectors by NCAA.com. - Alec Peters is one of 20 players on the watch list for the Karl Malone Award, presented to the nation's top power forward, and is also on the watch list for the Lou Henson Award.

### **The International Flavor**

- This year's squad continues the international pipeline that Valpo has cultivated over the past two decades.

- The Crusaders boast five international players on this year's roster from four different countries.

- Represented are Canada (Joseph, T. Walker), Croatia (Skara), Jamaica (Fernandez) and Netherlands (Hammink).

- Over the past two decades, Valpo has welcomed 31 international players from 18 different countries.

### NBA Lineage

- Three members of this year's Crusader roster boast fathers who played at the highest level of pro basketball - in the NBA.

- Most notably, Derrik Smits' father, Rik, played 12 seasons with the Indiana Pacers and was an All-Star.

- Chandler Levingston Simon's father, Cliff Levingston, was an 11-year NBA vet who won two titles with the Chicago Bulls.

- Shane Hammink's father, Geert, was a 1993 first-round draft pick who played parts of three seasons in the NBA.

#### **Bryce Drew**

- Bryce Drew is in his fifth season as head coach of @ValpoBasketball and is in his 11th season overall on the coaching staff.

- Drew was named HL Coach of the Year in 2014-15, leading Valpo to a school-record 28 victories and the league regular season and tournament titles.

- In 2013-14, Drew led the Crusaders to 18 wins and their fourth straight postseason berth.

- In 2012-13, Drew guided Valpo to its second straight regular season title, its first tournament title and a then-school record 26 wins.

- Drew was named Horizon League Coach of the Year in 2011-12 in his first season as head coach, winning 22 games and the league regular season title.

- Drew was the first Crusader men's basketball Coach of the Year since 2001-02, when dad Homer won the honor in the Mid-Con.

- Drew ranks second among head coaches in program history in career wins.

- Prior to coaching, Drew spent seven seasons playing professionally, including six seasons in the NBA.

- Drew was a two-time Mid-Con MVP in his playing days with Valparaiso, helping the team to three NCAA tournament appearances.

- Drew hit "The Shot", a buzzer-beating 3-pointer in the first round of the 1998 NCAA tournament, to lift the Crusaders over Ole Miss.

- "The Shot" was named one of the top-35 All-Time Madness Moments by the NCAA as part of the celebration of 75 Years of March Madness.

### #DrewFamilyDynasty

- Bryce is the third member of the Drew family to serve as head coach of the Valpo program. - Father Homer was head coach from 1988-2002, and then returned to lead Valpo from 2003-11.

- Brother Scott (current head coach of Baylor) led the Crusaders during the 2002-03 season after nine seasons as an assistant under Homer.

- A Drew has been at the helm of the Crusaders for the last 27 years.

- The Drew family has combined to lead Valpo to 509 victories and 14 postseason appearances.

- Overall, the trio of Drews owns 1,026 collegiate victories over a combined 47 seasons of head coaching.

### #CoachesWhoCanPlay

- Valpo boasts one of the nation's highest-scoring staffs, as a trio of coaches combined for 4,211 points during their D-I careers.

- Head coach Bryce Drew scored 2,142 points during his four-year career with the Crusaders.

- Assistant coach Roger Powell Jr. tallied 1,178 points during his four-year career with Illinois.

- Assistant coach Matt Lottich poured in 891 points over his four-year career at Stanford.

- Assistant coach Luke Gore also played collegiately at NAIA Bethel [Tenn.] College.

### Alec Peters

- Peters has scored in double figures in 27 of 29 games this season, moving into Valpo's top-10 in career scoring last time out.

- Peters has tallied 11 double-doubles this year, including most recently a 32-point, 11-rebound performance last time out in the win over Detroit.

- Earlier the same week, Peters posted 15 points and 10 rebounds in the win at Cleveland State and 16 points and a career high-tying 14 rebounds in a win over Oakland. - Peters was named CBSSports.com National Player of the Week and Horizon League

Player of the Week for his trio of double-doubles.

- Peters posted 21 points and 13 rebounds in the win over Green Bay.

- Peters recorded new career highs with 39 points and 14 rebounds in the win at Detroit, earning league and mid-major Player of the Week honors.

- Peters matched a Valpo program record by going 6-of-6 from 3-point range in the win over Chicago State in a 26-point effort.

- Peters led all players with 28 points at Ball State, hitting five 3-pointers and matching a career high with 10 field goals made.

- Peters opened the season with game highs of 24 points and seven rebounds in the win over IPFW.

- Peters was named to the preseason First Team All-Horizon League this year after earning First Team All-League honors last season.

- Peters was one of 20 players on the preseason watch list for the Karl Malone Award, given to the nation's top power forward.

- Peters was also on the watch list for the Lou Henson Award, awarded to the nation's top mid-major player.

- Peters was a First Team NABC All-District 12 honoree last year as a sophomore.

- Peters became the first player in Crusader history to reach the 1,000-point milestone by the end of his sophomore year.

- Peters led the Crusaders in 2014-15, averaging 16.8 points and 6.7 rebounds per game, both of which ranked among the top-six in the league.

- Peters finished ninth in the nation in Ken Pomeroy's Offensive Rating metric among players using at least 20% of their team's possessions.

- Peters also ranked third in the league in 3-pointers/game (2.4) and 3-point percentage (46.6%) and fourth in free throw percentage (82.9%).

- Peters was the Horizon League Championship tournament MVP last year and was an All-Freshman Team honoree in 2013-14.

### Vashil Fernandez

- Fernandez has blocked at least five shots eight times this year, including most recently tallying five blocks last time out in the win over Detroit.

- Fernandez threw down five dunks in the win over Oakland, finishing with 13 points and six rebounds.

- Fernandez broke Valpo's career blocked shots record at UIC as part of an eight-

point, nine-rebound, six-block performance and currently has 256 career blocks. - Fernandez registered 11 points and 13 rebounds for a double-double in the home win over YSU.

- Fernandez tallied his second consecutive double-double with 10 points and 12



**Contact: AARON LEAVITT** Aaron.Leavitt@valpo.edu

Office: 219.464.6953 Cell: 219.476.6680 www.valpoathletics.com

Valpo Sports Media Relations Athletics-Recreation Center 1009 Union Street Valparaiso IN 46383

rebounds in the win at Youngstown State.

- Fernandez was named #HLMBB Player of the Week following his performances in the wins over Milwaukee and Green Bay.

- Fernandez posted his second double-double of the year, finishing with 13 points (6-7 FG), 11 rebounds and five blocks in the win over Green Bay.

- Fernandez paced the Crusaders with a season-high 14 points and nine rebounds, hitting his first six field goals, in the Milwaukee win.

- Fernandez narrowly missed a double-double in Valpo's win at Oakland with nine points and a game-best 12 rebounds.

- Fernandez set a season best with 13 rebounds and blocked six shots in the Crusaders' home win over UIC.

- Fernandez finished just one block shy of his own single-game record versus Iona, registering seven blocks.

- Fernandez was named a Second Team All-Horizon League preseason honoree entering this season.

- Fernandez was granted a fourth season of athletic eligibility by the NCAA over the summer.

- Fernandez was the Horizon League Defensive Player of the Year in 2014-15, blocking a school-record 98 shots.

- Fernandez ranked 11th in the nation in blocks/game and ranked sixth nationally in block percentage.

### **Darien Walker**

- Walker scored 12 points and grabbed five rebounds in wins at UIC and at home over Northern Kentucky.

- Walker hit five first-half 3-pointers en route to a team-best 17 points at Wright State. - Walker went 4-for-5 from the 3-point line in tying for team-high honors with 18 points in the win at Youngstown State.

- Walker narrowly missed a double-double in the victory over Green Bay, coming off the bench with 10 points and nine rebounds.

- Walker scored 12 points in back-to-back Crusader wins over Indiana State and Chicago State.

- Walker hit three 3-pointers in an 11-point, three-steal effort at #25/rv Oregon.

- Walker led the Crusaders with 20 points versus Trinity Christian and also pulled down 10 rebounds.

- Walker was a preseason Second Team All-League choice entering this season.

- Walker was a finalist for the Riley Wallace Award last year, presented to the nation's

top first-year transfer player. - Walker averaged 10.7 points and 4.6 rebounds per game in his first year as a Crusader in 2014-15.

- Walker finished second on the team in scoring and third in rebounding, ranking among the league's top-20 in both categories.

### **Tevonn Walker**

- Walker finished with 10 points and five rebounds in the win over Oakland.

- Walker hit a pair of 3-pointers in finishing with 13 points and five rebounds in the win at Cleveland State.

- Walker scored 21 points in the win at Detroit, going 8-of-10 from the foul line. - Walker set a new career high with 24 points in the win at Oakland, going 6-of-8

from 3-point range. - Walker scored all 13 of his points in the second half at Belmont.

- After missing four games, Walker returned to the lineup in the Missouri State win with 18 points and six rebounds. - Walker tied for team-high honors with 15 points in the win at Oregon State and led

the Crusaders with 14 points at #25/rv Oregon.

- Walker led the Crusaders against Iona with 17 points in just 20 minutes of action. - Walker was a preseason Second Team All-League choice entering this season.

- Walker earned a spot on the Horizon League All-Freshman Team last year, averaging

10.3 points and 3.4 rebounds per game.

- Walker ranked third on the team in scoring and paced Valpo with 37 steals.

- A two-time league Freshman of the Week, Walker scored in double figures 19 times.

### **Keith Carter**

- Carter finished with 13 points, eight assists and a career high-tying five steals last time out in the win over Detroit.

- Carter posted 13 points and handed out seven assists in the win over Oakland.

- Carter scored 10 points and dished out six assists in the home game versus Wright State. - Carter matched his season high with 16 points and tied a career best with four

3-pointers in the win over NKU.

- Carter set a career high with five steals and handed out eight assists in the win at UIC. - Carter tallied 13 points in just 19 minutes of action in the victory over Youngstown State.

- Carter led the Crusaders and matched his season high with 16 points (4-5 3PT) in the win at NKU, adding six rebounds as well.

- Carter handed out assists on each of Valpo's first five baskets and finished with seven assists in the win at Detroit.

- Carter paced the Crusaders with 15 points in their home win over UIC.

- Carter set a season best at Belmont with 16 points while also dishing out five assists.

- Carter narrowly missed a double-double in the win over Chicago State, scoring nine points and handing out a career-best nine assists.

- Carter scored 12 of his 14 points in the first half in the home win over Belmont.

- Carter scored in double figures in each of Valpo's first three D-I games this year, including 12 at Rhode Island.

- Carter appeared in 24 games as a junior in 2014-15, missing 10 games in the Horizon League season due to injury.

- Carter averaged 8.4 points, 3.5 rebounds and a team-high 3.7 assists/game.

- Carter paced the Crusaders in assists 15 times and scored in double figures on eight occasions.

### E. Victor Nickerson

- Nickerson scored seven points in the win over Oakland, including four points in a key stretch midway through the second half.

- Nickerson handed out a career-best five assists in the home win over YSU.

- Nickerson posted eight points and four rebounds in the win at Youngstown State. - Nickerson scored all 15 points in the final 20 minutes of the win over Indiana State, while adding seven rebounds as well.

- Nickerson scored all of his 16 points in the second half at Ball State, matching a career high.

- Nickerson returned from offseason wrist surgery in the win over Iona, posting 10 points in 12 minutes off the bench.

Nickerson appeared in 33 games in his first season as a Crusader in 2014-15, starting the last 17 games.

Nickerson averaged 6.2 points per game and ranked second on the team with 64 total assists.

- Nickerson earned a spot on the Horizon League All-Tournament Team.

### Jubril Adekoya

- Adekoya finished with 12 points last time out in the win over Oakland, hitting a pair of 3-pointers, and also grabbed six rebounds.

- Adekoya stuffed the stat sheet in the win over Northern Kentucky with eight rebounds, five assists (a season high) and four steals (a career best).

- Adekoya tallied 11 points and six rebounds in the win at UIC.

- Adekoya set a new career best with three made 3-pointers en route to 16 points (6-8 FG) in the home win over Youngstown State.

- For the third time in his career, Adekoya scored in double figures at YSU, finishing with 12 points (4-5 FG, 4-4 FT).

- Adekoya posted eight points and six rebounds in the win over Milwaukee.

- Adekoya hit all four of his field goal attempts to finish with nine points at #25/ rv Oregon.

- Adekoya scored a career-high 20 points on 8-of-10 shooting in the win over IU Kokomo.

- Adekoya posted eight points and a game-high seven rebounds off the bench versus **IPFW** 

- Adekoya was the Horizon League Sixth Man of the Year last season.

- Adekoya averaged 4.7 points and 4.2 rebounds per game as a sophomore, and shot 59.3% from the field during league-only play.

### Shane Hammink

- Hammink hit all three of his 3-point attempts in scoring 14 points off the bench last time out in the win over Detroit.

- Hammink went 5-of-6 from the floor for 12 points and handed out a season-high five assists in the win over Northern Kentucky.

- Hammink contributed 14 points off the bench in the win at NKU.
- Hammink came up with 13 points off the bench in the win over UIC.
- Hammink set a new season best and led Valpo with 19 points at Belmont, hitting 7-of-11 from the field.

- Hammink tied for team-high honors with 15 points in the win at Oregon State, including three monster dunks.



# Men's Basketball Game Notes

Contact: AARON LEAVITT Aaron.Leavitt@valpo.edu **Office:** 219.464.6953 **Cell:** 219.476.6680 www.valpoathletics.com Valpo Sports Media Relations Athletics-Recreation Center 1009 Union Street Valparaiso IN 46383

- Hammink scored in double figures in four of his first five games as a Crusader, including 16 points in the win over Iona.
   Hammink is eligible to play this season after sitting out last year post-transfer from LSU and has two seasons of eligibility remaining.
- Hammink scored in double figures in each of the Crusaders' five games on their summer trip to Canada.

#### David Skara

- Skara posted 10 points and five rebounds in the win at Detroit.
- Skara set a new career best with six assists and scored nine points in the win at Oakland.
- Skara hit 5-of-6 from the floor for 13 points while adding five rebounds at Belmont.
- Skara scored 12 points in 27 minutes of action in the win at Indiana State.
- Skara finished the season opener versus IPFW with 14 points and seven rebounds off the bench.
- Skara averaged 5.4 points and 3.2 rebounds per game in 2014-15 as a freshman.
- Skara was a member of the Horizon League All-Tournament Team after pacing Valpo with 12 points in the title game win over Green Bay.

#### Max Joseph

- Joseph earned his first career start versus IU Kokomo, posting six points, seven rebounds and five assists.

- Joseph averaged 10.9 minutes per game over 28 appearances as a rookie in 2014-15.
- Joseph stepped into the backup point guard role in 10 games Keith Carter missed due to injury, playing 16.4 minutes/game and posting an assist/turnover ratio of better than 2-to-1.

#### Nick Davidson

- Davidson scored a career-best 13 points in 32 minutes in the win over IU Kokomo and handed out four assists.

- Davidson appeared in 15 games for the Crusaders as a sophomore in 2014-15.
- Davidson scored a season-high eight points at James Madison.

### Lexus Williams

- Williams scored a season-high nine points in the win over TCC after tallying eight points/four assists vs. IUK.

- Williams has three seasons of eligibility remaining after receiving a medical redshirt last season for a knee injury.
- Williams was a Horizon League All-Newcomer Team selection as a freshman in 2013-14.

#### Chandler Levingston Simon

- Levingston Simon debuted for Valpo against IU Kokomo with four points and four rebounds.
- Levingston Simon sat out last season after transferring to Valpo from UMKC.
- Levingston Simon, a walk-on, has three seasons of eligibility remaining.

#### **Derrik Smits**

- Smits will redshirt the 2015-16 season as he undergoes surgery to repair two torn ligaments in his ankle.

- Smits, the lone true freshman on this year's team, was an Indiana All-Star last season at Zionsville H.S.

- Smits' father, Rik Smits, played 12 seasons in the NBA for the Indiana Pacers.

### **Superlatives**

### **Double-Digit Scoring:**

Valpo - 96. (Peters - 27; T. Walker - 13; Carter - 12; Hammink - 12; D. Walker - 11; Fernandez - 7; Adekoya - 5; Skara - 5; Nickerson - 3; Davidson - 1) Opponents - 70.

### **Double-Digit Rebounding:**

Valpo - 19. (Peters - 11; Fernandez - 7; D. Walker - 1) Opponents - 9.

### **Double Doubles:**

Valpo - 16. (Peters - 11; Fernandez - 4; D. Walker - 1) Opponents - 7.

### Dunks:

Valpo - 70. (Fernandez - 30; Hammink - 18; Nickerson - 9; Skara - 5; D. Walker - 5; Peters - 3) Opponents - 16.

### Valpo When...

2015-16	<b>Under Bryce Drew</b>		2015-16	<b>Under Bryce Drew</b>
Playing at home 14-1	71-13	Outrebounding opponents	24-3	98-18
Playing on the road 10-4	41-31	Outrebounded by opponents	0-2	16-26
Playing at a neutral site 0-0	6-3	0.4	24.0	110.0
		Outscoring opponents	24-0 0-5	118-0 0-47
Playing at night (5 p.m. or later local) 16-3	81-35	Outscored by opponents	0-5	0-47
Playing during the day (noon-4:59 p.m.) 7-2	34-12	Better FG% than opponents	21-0	103-13
Playing during the morning (before noon) 1-0	3-0	Worse FG% than opponents	3-5	15-34
I I' (1.16)	05.10		10.0	72.20
Leading at halftime 23-2	95-12	Better FT% than opponents	19-2 4-3	72-20 43-26
Tied at halftime 0-0	0-0	Worse FT% than opponents	4-3	45-20
Trailing at halftime 1-3	23-35	Fewer turnovers than opponents	16-2	50-12
Playing overtime 0-0	3-2	More turnovers than opponents	6-3	55-34
Playing in November 6-2	28-10		9-1	26.5
Playing in December 4-1	22-12	Scoring 80 or more points Scoring 70-79 points	9-1 8-0	36-5 44-5
Playing in January 9-1	33-10	Scoring 60-69 points	6-3	29-12
Playing in February 5-1	29-8	Scoring less than 60 points	1-1	9-25
Playing in March 0-0	6-7			
	0,1	Opponents score 80 or more points	1-1	5-11
Playing on Sunday 4-1	15-7	Opponents score 70-79 points	3-2	21-12
Playing on Monday 1-1	4-3	Opponents score 60-69 points	5-2	31-18
Playing on Tuesday 3-0	16-3	Opponents score less than 60 points	15-0	61-6
Playing on Wednesday 2-0	12-7	Game decided by 5 points or less	3-3	27-15
Playing on Thursday 5-0	13-5	Game decided by 5-10 points of less	2-1	24-10
Playing on Friday 4-1	19-11	Game decided by 11-15 points	4-1	20-12
Playing on Saturday 5-2	39-11	Game decided by more than 15 points	15-0	47-10



Contact: AARON LEAVITT Aaron.Leavitt@valpo.edu **Office:** 219.464.6953 **Cell:** 219.476.6680 www.valpoathletics.com

> Hometown/High School [Prev. School] Maywood, Ill./Proviso East [Saint Louis] Atlanta, Ga./Norcross [Charlotte] Montreal, Quebec/Vanier College Montreal, Quebec/Vanier College

Zadar, Croatia/Ekonomska Skola Zadar

Vernon Hills, Ill./Stevenson [UMKC]

Chicago, Ill./Marist Zionsville, Ind./Zionsville Munster, Ind./Andrean Tinley Park, Ill./Andrew Washington, Ill./Washington Valpo Sports Media Relations Athletics-Recreation Center 1009 Union Street Valparaiso IN 46383

### 2015-16 Valparaiso Men's Basketball Roster

#	Name	Pos.	Ht.	Wt.	Yr.
0	Keith Carter	G	6-1	180	Sr.
1	E. Victor Nickerson	G/F	6-8	185	R-Sr.
2	Tevonn Walker	G	6-2	200	So.
3	Max Joseph	G	6-1	210	So.
5	Darien Walker	G	6-3	220	Sr.
10	David Skara	F	6-8	205	So.
11	Shane Hammink	G	6-7	210	R-Jr.
14	Vashil Fernandez	F	6-10	260	R-Sr.
15	Lexus Williams	G	6-0	160	R-So.
21	Derrik Smits	С	7-1	235	Fr.
22	Nick Davidson	G	6-4	195	Jr.
23	Jubril Adekoya	F	6-7	230	Jr.
25	Alec Peters	F	6-9	230	Jr.
30	Chandler Levingston Simon	ı F	6-7	230	R-So.

### **Coaching Staff**

Head Coach: **Bryce Drew** (Valparaiso, 1998) – 5<sup>th</sup> season Assistant Coaches: **Roger Powell Jr.** – 5<sup>th</sup> season; **Luke Gore** – 14<sup>th</sup> season; **Matt Lottich** – 3<sup>rd</sup> season Director of Basketball Operations: **Luke Simons** – 1<sup>st</sup> season Strength and Conditioning Coach: **Derek Bol** - 4<sup>th</sup> season

Valpo	Versus Milv	vauke	e
Date	Site	W/L	Score
Jan. 10, 2008	Valparaiso, Ind.	L	71-69
Feb. 25, 2008	Milwaukee, Wis.	W	66-57
Jan. 5, 2009	Milwaukee, Wis.	L	61-47
Jan. 22, 2009	Valparaiso, Ind.	W	63-51
Dec. 31, 2009	Valparaiso, Ind.	W	55-54
Jan. 29, 2010	Milwaukee, Wis.	L	85-82
Jan. 21, 2011	Valparaiso, Ind.	W	60-43
Feb. 16, 2011	Milwaukee, Wis.	L	79-76
Mar. 5, 2011	Milwaukee, Wis.	L	70-63
Dec. 29, 2011	Valparaiso, Ind.	L	57-55
Jan. 28, 2012	Milwaukee, Wis.	W	55-52
Jan. 12, 2013	Milwaukee, Wis.	W	76-52
Feb. 1, 2013	Valparaiso, Ind.	W	71-40
Jan. 18, 2014	Valparaiso, Ind.	W	75-62
Feb. 15, 2014	Milwaukee, Wis.	W	77-62
Mar. 7, 2014	Green Bay, Wis.	L	74-57
Jan. 26, 2015	Valparaiso, Ind.	W	73-48
Feb. 15, 2015	Milwaukee, Wis.	W	62-55
Jan. 14, 2016	Valparaiso, Ind.	W	68-56
<u> </u>			** . *

Only games since joining Horizon League listed

All-time series: Valpo leads 19-12 At Valpo: Valpo leads 12-4 At Milwaukee: Tied 7-7 At neutral site: Milwaukee leads 1-0

Chicago, Ill./Simeon [John A. Logan/Arizona Western]

Kingston, Jamaica/Princeton Day [Md.] Academy

Millingen aan de Rijn, Netherlands/Oakley College [LSU]

Jubril Adekoya: juh-BRILL add-uh-KOY-uh Vashil Fernandez: va-SHEEL Shane Hammink: HAM-ink David Skara: SKAR-uh Tevonn Walker: tuh-VONN (first syllable sounds like the Le in LeBron)

### Among the Horizon League Leaders

Individual Leaders (within top 5)					
Keith Carter	Assist/TO Ratio	2nd	2.9		
Keith Carter	Assists	3rd	4.3		
Keith Carter	Steals	4th	1.6		
Vashil Fernandez	Blocked Shots	2nd	3.1		
Vashil Fernandez	Rebounding	5th	7.6		
Shane Hammink	Field Goal Pct.	4th	.538		
Alec Peters	Free Throw Pct.	3rd	.850		
Alec Peters	Rebounding	4th	8.2		
Alec Peters	3-Point Pct.	5th	.454		
Team Leaders (within top 3)					
Scoring Defense		1st	60.3		
Scoring Margin					
		1st	+15.0		
Field Goal Pct. Defer	ise	1st	.379		
Field Goal Pct. Defen 3-Point Pct. Defense	ıse	1st 1st	.379 .333		
Field Goal Pct. Defen 3-Point Pct. Defense Rebounding Offense	ıse	1st 1st 1st	.379 .333 41.8		
Field Goal Pct. Defen 3-Point Pct. Defense	ise	1st 1st	.379 .333		
Field Goal Pct. Defen 3-Point Pct. Defense Rebounding Offense	ise	1st 1st 1st	.379 .333 41.8		
Field Goal Pct. Defen 3-Point Pct. Defense Rebounding Offense Rebounding Margin	ise	1st 1st 1st 1st	.379 .333 41.8 +10.2		
Field Goal Pct. Defer 3-Point Pct. Defense Rebounding Offense Rebounding Margin Steals	ıse	1st 1st 1st 1st 2nd	.379 .333 41.8 +10.2 7.2		



Contact: AARON LEAVITT Aaron.Leavitt@valpo.edu Office: 219.464.6953 Cell: 219.476.6680 www.valpoathletics.com Valpo Sports Media Relations Athletics-Recreation Center 1009 Union Street Valparaiso IN 46383



### Bryce Drew Head Coach 5th Season 118-47 overall and at Valpo Valparaiso, 1998

A two-time Horizon League Coach of the Year, Bryce Drew was named head coach of the Valparaiso men's basketball program in May of 2011 and is in his fifth season at the helm of the program in 2015-2016.

Drew navigated perhaps his toughest coaching job during the 2014-2015 season, leading the Crusaders to the top of the league despite returning less than half his scoring from the previous year and losing his incumbent starting point guard to injury over the summer. The 2014-2015 campaign saw the Crusaders set a new program single-season record with 28 wins. Along

the way, Valpo earned its third Horizon League regular season title and second league tournament crown in Drew's four seasons, earning Drew Coach of the Year honors for the second time, and returned to the NCAA Tournament for the second time in the last three years. He guided Alec Peters to a First Team All-League campaign, while also coaching the league's Defensive Player of the Year (Vashil Fernandez) and Sixth Man of the Year (Jubril Adekoya), as well as an All-Freshman selection (Tevonn Walker).

Drew reloaded the Valpo program entering the 2013-2014 campaign, as despite returning less than 25% of the scoring from the previous year's squad, the Crusaders won 18 games and earned their fourth consecutive postseason berth. Drew coached a First Team All-League and an All-District selection in Lavonte Dority, while a pair of members of the Crusaders' talented freshman class earned Horizon League All-Freshman Team accolades.

Drew guided the Crusaders to their second straight Horizon League regular season title during the 2012-2013 season and also led Valpo to its first Horizon League Championship crown, returning the Crusaders to the NCAA Tournament for the first time since 2004. Along the way, Valpo won a school-record 26 games, including a record 16 victories at the ARC and a Division I-best 10 true road victories. Drew guided four players who earned postseason honors from the Horizon League, including a pair of All-District honorees in Ryan Broekhoff and Kevin Van Wijk.

Drew led Valpo to 22 victories in his rookie season at the helm of the program, including a 14-4 mark in Horizon League play to capture the league regular season title by two games. He also guided the Crusaders to the Postseason NIT. Drew was honored as the Horizon League Coach of the Year for his efforts on the bench, while he coached two First Team All-League selections in Van Wijk and Broekhoff, the latter of whom was named the league Player of the Year and an Honorable Mention All-American.

Drew, the most decorated player in Crusader men's basketball history, spent the six seasons prior to his hiring as head coach as a member of the Valparaiso coaching staff, including the previous five years as associate head coach. Drew, who helped guide Valpo through their transition into a top-ten league in the Horizon League, became just the fourth new head coach of the Crusader men's basketball program in the last 31 years.

As a student-athlete, Drew cemented himself as the best player in Valparaiso men's basketball history. Drew, who arrived at Valpo after earning Indiana Mr. Basketball honors and being named Indiana Gatorade Player of the Year in 1994, began his career by garnering Mid-Continent Conference Newcomer of the Year and Mid-Con Tournament MVP honors as a freshman. Drew, a four time All-Conference honoree, shined during the conference tournaments, earning All-Tournament Team honors each of his four seasons and picking up three Mid-Continent Conference Tournament MVP awards. He was also twice decorated as Mid-Con Most Valuable Player, one of only four players to be so honored twice in their career. Drew's career culminated as a senior by being named a Third Team All-American by the Basketball Times.

Drew led the Crusaders to four Mid-Continent Conference regular season championships, four tournament titles and three trips to the NCAA Tournament. Drew, the career leader in points (2,142), three-point field goals (364) and assists (626) at Valpo, etched his name into the American consciousness in 1998 when he hit "The Shot" in the first round of the NCAA Tournament to beat Ole Miss. The play, in which Drew caught a tip pass from teammate Bill Jenkins off a full-court feed from Jamie Sykes, won Drew an ESPY award and gave Valpo its first NCAA Tournament win in school history, propelling the Crusaders to the Sweet Sixteen.

Drew also excelled internationally during his time on the court with the Crusaders, playing for the gold-medal winning Team USA at the World University Games in 1997. Following his collegiate career, Drew again made school history when the Houston Rockets drafted him with the 16th pick in the 1998 NBA Draft, the first time a Crusader had been chosen in the first round. Drew's NBA career lasted six seasons with the Rockets, Chicago Bulls, and Charlotte and New Orleans Hornets, with his best season coming in 2000-2001 when he started 41 games for the Bulls, averaging 6.3 points and 3.9 assists per game. A prolific shooter, Drew set a Hornet record when he connected on nine consecutive three-point attempts. He competed in the postseason twice as a pro, with Houston in 1999 and with Charlotte in 2002.

Over the course of his NBA career, Drew scored over 1,000 points and made 37% of his three-point attempts. In 1999, he was honored by the NBA with the Henry P. Iba Citizen Athlete Award for sportsmanship. Drew played alongside 12 NBA All-Stars during his time in the NBA, including three players who were named among the Top 50 NBA Players of All Time. He also played under a quintet of head coaches who have combined for five NBA Championship rings. Following his six seasons in the NBA, Drew played professionally overseas for a season, playing for Reggio Calabria (Italian Serie A) and Pamesa Valencia (Spanish Liga ACB) before returning to the States to join the Crusader coaching staff.

Drew is twice a member of the Valparaiso University Hall of Fame, as he was inducted as an individual in 2003 and as part of the 1997-1998 Sweet Sixteen team in 2009. He also has been honored as one of the 150 most influential people in Valparaiso University's 150 years.

Drew graduated from Valparaiso in 1998 with a bachelor's degree in sports management and a minor in business. He and his wife Tara reside in Valparaiso with their son, Bryson.



Contact: AARON LEAVITT Aaron.Leavitt@valpo.edu **Office:** 219.464.6953 **Cell:** 219.476.6680 www.valpoathletics.com Valpo Sports Media Relations Athletics-Recreation Center 1009 Union Street Valparaiso IN 46383

# **#0 Keith Carter** Guard \* 6'1" \* 180 lbs. \* Senior Maywood, III. \* Proviso East [Saint Louis]



**2015-16:** Opened season with 10 points, four assists and three steals in Nov. 13 win over IPFW, pacing Crusaders in latter two categories ... scored 11 points (3-5 FG) and tied for team-high honors with five assists against just one turnover in win over Iona Nov. 15 ... scored all 12 of his points at Rhode Island Nov. 17 in the second half, going 4-for-4 from the field in the final 20 minutes ... dressed, but DNP-CD Nov. 18 versus IU Kokomo ... scored five points and grabbed five rebounds in Nov. 19 win over Trinity Christian ... scored eight points and

grabbed seven rebounds Nov. 22 at #25/rv Oregon ... finished with five points, five rebounds and game-high four assists in win at Oregon State Nov. 24 ... posted seven points, five rebounds and four assists at Ball State Nov. 28 ... scored 12 of his 14 points in the first half, helping Valpo to four-point halftime lead in win over Belmont Dec. 3 ... knocked down a pair of 3-pointers in scoring seven points at Indiana State Dec. 9 ... narrowly missed a double-double in win at Chicago State Dec. 11, finishing with nine points and nine assists ... set new career high for assists against the Cougars and also matched career best with four steals ...scored eight points and dished out seven assists in Dec. 19 win over Missouri State ... scored 16 points and handed out five assists Dec. 28 at Belmont ... paced the Crusaders with 15 points (5-8 FG; 3-5 3PT) and added four assists and three steals in Jan. 2 win over UIC ... tied for game-high honors with six assists and added nine points Jan. 8 in win at Oakland ... assisted on Valpo's first five baskets and finished with seven assists in Jan. 16 win over Green Bay ... matched season high with 16 points, four rebounds and seven points in win at Northern Kentucky ... finished with seven points, five rebounds and seven assists in win over Cleveland State Jan. 28 ... recorded 13 points, four rebounds and three assists Jan. 30 in win over Youngstown State ... set new career high with five steals and handed out eight assists Feb. 13 versus Wright State ... tallied 13 points and seven assists in win over Oakland Feb. 19 while also blocking two shots ... posted 13 points, set five steals on Senior Day Feb. 21 against Detroit - matching his career high for assists and coming up just one assists shots ... posted 13 points, eight assists feb. 21 against Detroit - matching his career high for assists and coming up just one assist shots ... posted 13 points, set new career high with five steals and handed out eight assists and five steals on Senior Day Feb. 21 against Detroit - matc

**2014-15:** Appeared in 24 games as a junior, starting on 17 occasions ... averaged 8.4 points, 3.5 rebounds and a team-high 3.7 assists per game ... also added 30 steals, second best on the team ... scored in double figures on eight occasions ... led Valpo in assists 15 times ... posted 10 points on 4-of-5 shooting versus IU South Bend Nov. 19 ... set career high with seven assists in win over Arkansas-Pine Bluff on Nov. 21 ... matched career best with seven assists in win at Eastern Kentucky Dec. 3 ... scored 15 points in win over Drake to kick off Challenge in Music City Nov. 28 ... tallied a career-best four steals in win over Murray State the next night, a mark he would match against New Mexico (Dec. 6) and at IPFW (Dec. 20) ... scored 12 points and grabbed seven rebounds Dec. 10 versus Trinity International ... pulled down eight boards and dished out five assists in victory over Ball State Dec. 13 ... scored in double figures five straight games Dec. 20-Jan. 4, including season-best 18-point efforts at IPFW (Dec. 20) and Oakland (Jan. 2) ... went 7-of-11 from the field against the Mastodons, including a perfect 4-of-4 performance from 3-point range ... also onnected on four triples against the Golden Grizzlies ... ended string of consecutive double-figure games with 15-point, 10-rebound double-double in win over Youngstown State Jan. 4, his first career double-double and a career-high rebounding effort ... also handed out four assists without a turnover against the Penguins ... missed 10 games due to injury suffered late in win over YSU, returning Feb. 15 at Milwaukee ... scored eight points, including career-best five free throws (5-6), grabbed seven rebounds and dished out six assists in win over Green Bay Mar. 10 in Horizon League title game ... recorded five assists against just one turnover in NCAA Tournament game against Maryland Mar. 20.

**2013-14:** Sat out first semester due to NCAA transfer regulations ... debuted for the Crusaders Dec. 21 against Southeastern, scoring eight points and handing out five assists ... appeared in each of the season's final 22 games, averaging 5.7 points and 2.3 assists per game ... connected at a 40% rate from 3-point range on the season ... scored career-high and team-best 19 points Jan. 2 in come-from-behind win over UIC, going 7-of-8 from the field ... scored in double figures three times on the year, also posting 10 points apiece at Oakland (Jan. 4) and against Milwaukee (Jan. 18) ... also grabbed season-best five rebounds at Oakland ... tallied at least four assists on six occasions, including a season-high six helpers versus Youngstown State (Feb. 22) ... registered seven points and five assists without committing a turnover in CIT game against Columbia Mar. 18.

2012-13 (Saint Louis): Appeared in three games for the Billikens as a freshman while dealing with an injury ... scored six points in 21 minutes against Eastern Illinois and three points in 14 minutes versus USC Upstate ... also saw action against Santa Clara ... transferred to Valpo prior to the start of the spring semester.

Prep: A four-year letterwinner for the Pirates ... runner-up for Illinois Mr. Basketball 2012 ... a first-team All-State honoree from both the Associated Press and Chicago Tribune as a senior ... helped lead Proviso East to a runner-up finish in the 4A state championship and a 32-1 record during his final season ... averaged more than 20 points and five assists per game as a senior ... earned All-Conference honors his junior and sophomore seasons ... named MVP of the Proviso West Tournament his senior year after averaging more than 17 ppg during the four-game tourney ... played AAU basketball for Next Level Performance.


CAREER HIGHS (at Valpo)		Demonst Keith is the same of Keith Contar for and	2015-	16 SEASON HIGHS
Points	19, UIC (1/2/14)	<b>Personal:</b> Keith is the son of Keith Carter Sr. and Rosalyn Martin major is sports management.	Points	16, three times (M.R. 2/11/16)
Rebounds	10, Youngstown St. (1/4/15)		Rebounds	7, at Oregon (11/22/15)
Assists	9, at Chicago State (12/11/15)		Assists	9, at Chicago State (12/11/15)
Steals	5, twice (M.R. 2/23/16)		Steals	5, twice (M.R. 2/23/16)
Blocks	2, Oakland (2/19/16)		Blocks	2, Oakland (2/19/16)
FG Made	7, three times (M.R. 1/2/15)		FG Made	6, three times (M.R. 2/19/16)
3PT Made	4, four times (M.R. 2/11/16)		3PT Made	4, twice (M.R. 2/11/16)
FT Made	5, twice (M.R. 11/14/15)		FT Made	5, IPFW (11/13/15)



**Contact: AARON LEAVITT** Aaron.Leavitt@valpo.edu

Office: 219.464.6953 Cell: 219.476.6680 www.valpoathletics.com Valpo Sports Media Relations Athletics-Recreation Center 1009 Union Street Valparaiso IN 46383

# **#1 E. Victor Nickerson** G/F \* 6'8" \* 185 lbs. \* R-Senior Atlanta, Ga. \* Norcross [Charlotte]



2015-16: Did not dress in season opener versus IPFW Nov. 13 ... returned sooner than expected from offseason wrist surgery Nov. 15 in win over Iona, scoring 10 points (3-6 FG, 4-4 FT) in 12 minutes of action off the bench ... grabbed four rebounds in Nov. 17 victory at Rhode Island ... played career-high 35 minutes Nov. 18 against IU Kokomo, pulling

down career-best nine rebounds to go with four points ... finished with five points and three rebounds in Nov. 19 win over Trinity Christian ... scored seven points in 18 minutes off the bench in Nov. 24 win at Oregon State ... started for the first time this season Nov. 28 at Ball State, tying his career best with 16 points - all of which came in the second half ... also tallied five rebounds and four assists against the Cardinals ... scored nine points and grabbed six rebounds in Dec. 3 win over Belmont ... tied for team-high honors with 15 points in win at Indiana State Dec. 9, scoring all 15 points in the second half ... set a new career high with eight made free throws against the Sycamores while also grabbing seven rebounds ... missed three games Dec. 19-Jan. 2 due to injury ... returned to action Jan. 8 at Oakland ... played team-high 23 minutes in Jan. 18 win at Youngstown State, posting eight points and four rebounds ... handed out three assists in Jan. 28 win over Cleveland State ... set a new career high with five assists Jan. 30 in home victory over Youngstown State ... did not travel to Feb. 16 game at Cleveland State due to injury ... tallied seven points, five of which came on free throws, three rebounds and two steals in Feb. 19 win over Oakland ... made first start of league play Feb. 21 in win over Detroit on Senior Day.

2014-15: Appeared in 33 games in his first season in a Crusader uniform ... started each of the season's final 17 games ... averaged 6.2 points per game ... second on the team with 64 assists ... scored in double figures five times ... led Valpo in scoring three times and in assists on eight occasions ... posted strong effort in second game for the Crusaders at Missouri on Nov. 16, playing 17 minutes off the bench and scoring a team-high 12 points (4-5 FG; 3-3 FT) ... handed out four assists in win over Maine Nov. 23, a season-high mark he would match against Goshen (Dec. 21) and in the Horizon League Championship semifinal win versus Cleveland State (Mar. 7) ... hit 4-of-5 field goal attempts for eight points in just 11 minutes in win over Portland Nov. 30 ... grabbed a season-best six rebounds in back-to-back games Dec. 20 at IPFW and Dec. 21 against Goshen ... scored 10 points and grabbed five boards in nationally-televised league showdown at Green Bay Jan. 23 .... scored 10 points again Jan. 31 at UIC ... set a season best with 16 points in home win over Oakland Feb. 8, going 7-of-11 from the floor ... named to the Horizon League All-Tournament Team after scoring 11 points in title game win over Green Bay Mar. 10 ... locked down on defense in the tournament as well, helping to limit Trey Lewis and Keifer Sykes to a combined 24 points on 29 field goal attempts ... scored eight points in NCAA Tournament game against Maryland Mar. 20 ... member of Horizon League Academic Honor Roll.

2013-14: Sat out season due to NCAA transfer regulations ... retained two seasons of eligibility.

Charlotte: Appeared in 30 games for the 49ers as a sophomore in 2012-13 ... made 15 starts ... averaged 5.8 points and 2.6 rebounds per game ... scored a career-high 18 points and grabbed a career-best nine rebounds at St. Bonaventure, one of five double-figure scoring efforts on the season ... played in 30 games as a freshman in 2011-12, averaging nearly 17 minutes per game.

Prep: A four-year letterwinner for the Blue Devils ... led Norcross to Georgia 5A state title as a senior ... an Honorable Mention All-State selection, as well as First Team All-Metro and First Team All-County honors ... led team with 15 points in state title game victory ... also helped squad to state championship as a freshman in 2008, as well as quarterfinal appearances as a sophomore and as a junior ... appeared in ESPN's Top 100 ranking of players in his class; was ranked as 17th-best small forward in the nation.

### CAREER HIGHS (at Valpo)

	<b>N I</b> <i>I</i>
Points	16, twice (M.R. 11/28/15)
Rebounds	9, IU Kokomo (11/18/15)
Assists	5, Youngstown St. (1/30/16)
Steals	2, 10 times (M.R. 12/9/15)
Blocks	2, Youngstown St. (1/4/15)
FG Made	7, Oakland (2/8/15)
3PT Made	2, vs. Maryland (3/20/15)
FT Made	8, at Indiana St. (12/9/15)

Personal: E. Victor is the son of Stephanie Nickerson ... earned bachelor's degree in digital media in May of 2015 ... currently working towards master's degree in sports administration.

### 2015-16 SEASON HIGHS

Points	16, at Ball St. (11/28/15)
Rebounds	9, IU Kokomo (11/18/15)
Assists	5, Youngstown St. (1/30/16)
Steals	2, four times (M.R. 12/9/15)
Blocks	1, twice (M.R. 1/28/16)
FG Made	4, twice (M.R. 12/4/15)
3PT Made	1, five times (M.R. 1/18/16)
FT Made	8, at Indiana St. (12/9/15)



Contact: AARON LEAVITT Aaron.Leavitt@valpo.edu **Office:** 219.464.6953 **Cell:** 219.476.6680 www.valpoathletics.com Valpo Sports Media Relations Athletics-Recreation Center 1009 Union Street Valparaiso IN 46383

# **#2 Tevonn Walker** Guard \* 6'2" \* 200 lbs. \* Sophomore Montreal, Quebec, Canada Vanier College



**2015-16:** Opened season with eight points in Nov. 13 win over IPFW ... paced Valpo with 17 points (5-8 FG, 6-6 FT) in just 20 minutes of action and handed out three assists in win over Iona Nov. 15 ... finished with 12 points on 6-of-11 shooting and five rebounds in Nov. 17 win at Rhode Island ... played just eight minutes in Nov. 18 victory over IU Kokomo, scoring five points ... scored 10 points on 3-of-4 shooting in just 15 minutes of action Nov. 19 against Trinity Christian ... scored team-high 14 points at #25/rv Oregon Nov.

22 ... tied for team-high honors in Nov. 24 win at Oregon State, scoring 15 points while adding four rebounds and two steals ... missed four games Nov. 28-Dec. 11 due to injury ... returned to action in Dec. 19 win over Missouri State, setting season bests with 18 points and six rebounds ... matched career high with three 3-pointers made against the Bears ... scored 13 points, all in the second half, Dec. 28 at Belmont ... posted new career best with five assists and tied season high with six rebounds in Jan. 2 win over UIC ... set new career high with 24 points Jan. 8 in win at Oakland, going 6-of-8 from 3-point range to double previous career best for 3-pointers made ... also pulled down season-best seven rebounds in the win over the Golden Grizzlies ... scored 21 points in Jan. 10 win at Detroit, going 6-of-14 from the floor and 8-of-10 from the foul line ... matched career best for free throws made against the Titans ... became first Valpo player on the season to score 20+ points in back-to-back games ... scored 11 points and grabbed six rebounds in Jan. 14 win over Milwaukee ... tallied season highs with nine rebounds and three steals in Jan. 18 win at Youngstown State ... scored 10 points and grabbed four rebounds in Jan. 24 win at Northern Kentucky ... finished with seven points, four rebounds and three assists in home win over Youngstown State Jan. 30 ... scored 13 points and grabbed five rebounds in Feb. 16 win at Cleveland State ... registered 10 points and five rebounds in win over Oakland Feb. 19 ... came off bench for first time in league play Feb. 21 in win over Detroit, posting six points, three rebounds and three assists.

**2014-15:** Appeared in all 34 games in his freshman season at Valpo, making 33 starts ... named to the Horizon League All-Freshman Team ... averaged 10.3 points and 3.4 rebounds per game ... ranked third on the team in scoring and led the Crusaders with 37 steals ... finished the season 14th in the league in steals, 15th in free throw percentage and 20th in scoring ... scored in double figures 19 times ... led Valpo in scoring three times and in assists on seven occasions ... opened career with 16-point effort in win over East Tennessee State Nov. 14, going 8-of-8 from the free throw line ... posted season-high four steals Nov. 21 against Arkansas-Pine Bluff, a mark he matched Feb. 15 at Milwaukee ... scored 16 points in just 17 minutes of action in win over Maine Nov. 23 ... recorded season-best four assists in back-to-back games Dec. 20 at IPFW and Dec. 21 versus Goshen ... poured in season-best 13 rebounds at Green Bay Jan. 23 ... scored in double figures in six consecutive games Jan. 26-Feb. 15 ... scored 19 points in league win over Detroit Feb. 4 ... led Valpo with 20 points in home win over Green Bay Feb. 13 ... capped streak of six straight games in double figures Feb. 15 at Milwaukee with 12 points and six rebounds ... two of his points against the Panthers came on a fast-break dunk over Milwaukee's 6'10" JJ Panoske, a play which ranked #9 on SportsCenter's Top 10 Plays of the Day ... named league Freshman of the Week for a second time Feb. 16, as well as the Lou Henson Award National Player of the Week ... closed the regular season by scoring 11 points, hitting all four of his field goal attempts in regular season title-clinching win at Cleveland State Feb. 27 ... matched season high with three 3-pointers in the NCAA Tournament against Maryland Mar. 20, finishing with 14 points.

**Prep:** Most recently played for Vanier College ... one of just ten players named to the CCAA All-Canadian Team in 2013-14 ... ranked eighth in his class by Hoopstars Canada and tenth by North Pole Hoops ... named RSEQ Player of the Year last year and repeated as a member of the RSEQ First Team All-Star squad ... teamed up with fellow Crusader Max Joseph to lead 2013-14 Cheetahs to a 16-2 record in the regular season and the RSEQ league championship ... Vanier went on to win Provincial Championship as well and advanced to bronze medal match at CCAA National Championship ... led the league and ranked 14th nationally, averaging 20.8 points per game ... finished fourth in the league with 2.6 steals/game as well ... averaged 16.4 points/game, fourth-best in the league, in 2012-13 ... helped Vanier to seventh-place finish nationally in 2011-12 ... named team MVP each of his final two seasons ... previously played at Lauren Hill Academy, where he was team MVP and helped to three straight championships ... also played football, where he was an All-League running back ... played AAU for Brookwood Elite (2012-2013) and Red Rush (2009-2011).

Personal: Tevonn is the son of Alicea Walker ... major is marketing with a computer science minor.

### CAREER HIGHS

Points	24, at Oakland (1/8/16)
Rebounds	13, at Green Bay (1/23/15)
Assists	4, twice (M.R. 12/21/14)
Steals	4, twice (M.R. 2/15/15)
Blocks	1, six times (M.R. 2/13/16)
FG Made	8, at Oakland (1/2/15)
3PT Made	6, at Oakland (1/8/16)
FT Made	8, twice (M.R. 1/10/16)

Points	24, at Oakland (1/8/16)
Rebounds	9, at Youngstown St. (1/18/16)
Assists	5, UIC (1/2/16)
Steals	3, at Youngstown St. (1/18/16)
Blocks	1, three times (M.R. 2/13/16)
FG Made	7, twice (M.R. 1/8/16)
<b>3PT Made</b>	6, at Oakland (1/8/16)
FT Made	8, at Detroit (1/10/16)



Contact: AARON LEAVITT Aaron.Leavitt@valpo.edu **Office:** 219.464.6953 **Cell:** 219.476.6680 www.valpoathletics.com

Valpo Sports Media Relations Athletics-Recreation Center 1009 Union Street Valparaiso IN 46383

# **#3 Max Joseph** Guard \* 6'1" \* 210 lbs. \* Sophomore Montreal, Quebec, Canada Vanier College



**2015-16:** Grabbed two rebounds and handed out two assists in Nov. 13 season-opening win over IPFW ... pulled down five rebounds and set career best with five assists while committing just one turnover in victory over Iona Nov. 15 ... earned first career start Nov. 18 against IU Kokomo, playing 35 minutes ... scored six

points, matched career high with five assists and set new career high with seven rebounds against the Cougars ... matched career best with nine points Nov. 19 in win over Trinity Christian, including a 4-for-4 effort from the foul line ... posted two points, two assists, one rebound and one steal Jan. 18 in victory at Youngstown State ... scored six points, including going 4-of-5 at the foul line, and tallied a steal in Jan. 30 win over Youngstown State ... hit a pair of shots from the field for four points in Feb. 16 win at Cleveland State.

**2014-15:** Appeared in 28 games in his first season as a Crusader ... averaged 10.9 minutes per game off the bench ... debuted Nov. 14 against East Tennessee State with three points in 14 minutes ... played 22 minutes against IU South Bend Nov. 19, grabbing four rebounds and handing out three assists ... scored seven points, grabbed four rebounds and tallied four steals - the latter two season highs - in win over Trinity International Dec. 10 ... stepped up as the backup point guard following Keith Carter's injury, averaging 16.4 minutes per game in the 10 games Carter missed, nine of which were Valpo wins ... had assist-to-turnover ratio of better than 2-to-1, committing just nine turnovers in 164 minutes, during that stretch ... had season-best nine points in season-high 26 minutes of playing time in win over UIC Jan. 8, going a perfect 3-of-3 from the field, including two 3-pointers ... also grabbed three rebounds and dished out three assists against the Flames ... also had three assists Jan. 10 versus Cleveland State, Jan. 20 at Youngstown State and Jan. 31 at UIC ... went on Athletes in Action trip to Poland during summer of 2015.

**Prep:** Joined forces with fellow Crusader Tevonn Walker at Vanier College last year ... helped Cheetahs to a 16-2 record in the regular season and the RSEQ league championship ... Vanier went on to win Provincial Championship as well and advanced to bronze medal match at CCAA National Championship ... earned First Team All-Star honors at the national tournament ... a RSEQ Second Team All-Star ... averaged 10 points, 5.9 rebounds and 3.4 assists per game, the latter mark ranking fifth in the league ... led league in assist/turnover ratio and ranked second in free throw percentage (76.4%) ... won Provincial title as well in 2012 while at Ahuntsic and helped squad to fifth-place finish nationally ... previously played for the Parc Ex Knights ... ranked 22nd in his class nationally by North Pole Hoops ... played AAU basketball for Brookwood Elite.

Personal: Max is the son of Nadege Joseph ... undecided on major.

# CAREER HIGHS Points 9, twice (M.R. 11/19/15) Rebounds 7, IU Kokomo (11/18/15) Assists 5, twice (M.R. 11/18/15) Steals 4, Trinity International (12/10/14) Blocks 1, three times (M.R. 1/31/15)

 Assists
 5, twice (M.R. 11/18/15)

 Steals
 4, Trinity International (12/10/14)

 Blocks
 1, three times (M.R. 1/31/15)

 FG Made
 3, twice (M.R. 1/8/15)

 3PT Made
 2, UIC (1/8/15)

 FT Made
 4, twice (M.R. 1/30/16)

Points	9, Trinity Christian (11/19/15)
Rebounds	7, IU Kokomo (11/18/15)
Assists	5, twice (M.R. 11/18/15)
Steals	3, Iona (11/15/15)
Blocks	
FG Made	2, three times (M.R. 2/16/16)
3PT Made	1, twice (M.R. 11/19/15)
FT Made	4, twice (M.R. 1/30/16)



Contact: AARON LEAVITT Aaron.Leavitt@valpo.edu Office: 219.464.6953 Cell: 219.476.6680 www.valpoathletics.com Valpo Sports Media Relations Athletics-Recreation Center 1009 Union Street Valparaiso IN 46383

# **#5 Darien Walker** Guard \* 6'3" \* 220 lbs. \* Senior Chicago, III. \* Simeon [John A. Logan/Arizona Western]



**2015-16:** Grabbed a pair of rebounds in season opener against IPFW Nov. 13 ... scored four points in win over Iona Nov. 15 ... led the Crusaders with nine rebounds in win at Rhode Island Nov. 17 ... did not dress Nov. 18 against IU Kokomo (ankle) ... returned to starting lineup Nov. 19 in win over Trinity Christian, finishing one point off his career high with 20 points and also grabbing 10 rebounds for a double-double ... hit nine shots from the field against the Trolls, setting a new career best ... posted 11 points, hitting three 3-pointers,

and tallied a career-best three steals Nov. 22 at #25/rv Oregon ... paced Crusaders with eight rebounds Nov. 28 at Ball State ... scored 12 points and grabbed three rebounds Dec. 9 in win at Indiana State ... knocked down four 3-pointers for 12 points in win Dec. 11 at Chicago State ... also handed out four assists against the Cougars ... hit a pair of triples in six-point, four-rebound effort in Dec. 19 victory over Missouri State ... scored 11 points off the bench Jan. 2 in league-opening win over UIC ... chipped in eight points and seven rebounds Jan. 8 in win at Oakland ... scored seven second-half points in Jan. 10 win at Detroit ... knocked down a pair of first-half 3-pointers in Jan. 14 win over Milwaukee ... narrowly missed a double-double in win over Green Bay Jan. 16, finishing with 10 points and nine rebounds off the bench ... drained four first-half 3-pointers, going 4-of-5 from downtown in sharing for team-high honors with 18 points in win at Youngstown State Jan. 18 ... connected on five first-half 3-pointers, scoring 15 of Valpo's 25 first-half points, and finished with team-high 17 points at Wright State Jan. 22 ... scored 12 points and grabbed five rebounds in return to Chicago Feb. 6 in win at UIC ... registered 12 points and five rebounds for the second straight game in Feb. 11 win over Northern Kentucky ... scored 10 points in just 14 minutes Feb. 13 against Wright State ... started on Senior Day in Feb. 21 win over Detroit, finishing with seven points and four rebounds.

**2014-15:** Appeared in all 34 games in his first season as a Crusader, starting on 29 occasions ... national finalist for the Riley Wallace Award, presented annually to the nation's top first-year transfer player ... averaged 10.7 points and 4.6 rebounds per game ... ranked second on the team in scoring and third in rebounding, and was among the top-20 in the Horizon League in both categories ... finished year 11th in the league in 3-point percentage (36.1%) ... scored in double figures 21 times ... led Valpo in scoring four times, in rebounding in six games and in assists on seven occasions ... opened career at Valpo with a bang, scoring 20 points and grabbing eight rebounds in a win over East Tennessee State on Nov. 14 ... went 5-of-7 from downtown in the season-opening win, a season-high for made triples ... scored in double figures in all three of Valpo's wins at the Challenge in Music City Nov. 28-30, earning All-Tournament Team honors ... averaged 16.7 points per game in the three victories, shooting better than 54% from the floor and hitting eight 3-pointers ... led Valpo with 19 points in the tournament-opening win over Drake Nov. 28 ... hit 4-of-5 3-point attempts the next night en route to 18 points in a rout of Murray State ... grabbed nine rebounds in win over Goshen Dec. 21 ... handed out season-best seven assists Dec. 29 at James Madison in winning effort ... went 7-of-8 from the foul line down the stretch in Horizon League win over Youngstown State Jan. 4, finishing with 12 points and eight rebounds ... scored in double figures six straight games Jan. 2-20 ... posted first double-double as a Crusader Jan. 31 at UIC, going for 11 points and 12 rebounds ... scored the net for season-high 21 points versus Detroit Feb. 4, a mark he would match at Detroit on Feb. 25 ... over last seven games of regular season, averaged 15 points per game on 48.5% shooting from the 3-point line ... posted 18 points on 6-of-9 shooting in win at Milwaukee Feb. 15 ... closed out regular season with 13 points and eight reb

2013-14 (John A. Logan): A First Team All-Region 24 and First Team All-Conference selection ... ranked among team leaders, averaging 13.4 points and 5.5 rebounds per game ... shot at a 50% clip from the floor and 77.4% from the foul line ... helped team to 20-win season.

2012-13 (Arizona Western): Averaged 11.1 points and 4.4 rebounds per game ... helped AWC to 25 victories and a spot in the nation's top-25.

Prep: A two-year letterwinner for the Wolverines ... helped the Chicago Public League powerhouse to back-to-back Illinois class 4A state titles ... played AAU basketball for Meanstreets (2009-2010), Warriors (2008) and Chicago Hawks (2007).

Personal: Darien is the son of Felton and Ruby Walker ... major is communication.

### CAREER HIGHS (at Valpo)

21, twice (M.R. 2/25/15)
12, at UIC (1/31/15)
7, at James Madison (12/29/14)
3, at Oregon (11/22/15)
2, Youngstown St. (1/4/15)
9, Trinity Christian (11/19/15)
5, twice (M.R. 1/22/16)
7, Youngstown St. (1/4/15)

Points	20, Trinity Christian (11/19/15)
Rebounds	10, Trinity Christian (11/19/15)
Assists	4, at Chicago St. (12/11/15)
Steals	3, at Oregon (11/22/15)
Blocks	1, three times (M.R. 1/8/16)
FG Made	9, Trinity Christian (11/19/15)
3PT Made	5, at Wright St. (1/22/16)
FT Made	5, Green Bay (1/16/16)



Contact: AARON LEAVITT Aaron.Leavitt@valpo.edu **Office:** 219.464.6953 **Cell:** 219.476.6680 www.valpoathletics.com Valpo Sports Media Relations Athletics-Recreation Center 1009 Union Street Valparaiso IN 46383

# **#10 David Skara** Forward \* 6'8" \* 205 lbs. \* Sophomore Zadar, Croatia Ekonomska Skola Zadar



**2015-16:** Played 27 minutes off the bench in season-opening win over IPFW, scoring 14 points and tying for game-high honors with seven rebounds ... did not travel with Valpo to Rhode Island Nov. 17 due to injury (ankle) ... did not dress for Nov. 18 or Nov. 19 games ... dressed for #25/rv Oregon game Nov. 22 and Oregon

State game Nov. 24, but did not play in either contest ... returned to action Nov. 28 at Ball State, but played just three minutes, handing out an assist ... saw 26 minutes off the bench in Dec. 3 win over Belmont, scoring seven points and grabbed five rebounds ... pulled down pair of offensive rebounds on single possession with under two minutes to play against the Bruins, going back up and converting a 3-point play following the second board ... scored 12 points on 4-of-6 shooting off the bench in Dec. 9 win at Indiana State ... went 5-of-6 from the floor for 13 points and added five rebounds Dec. 28 at Belmont ... made first start of season Jan. 2 in win over UIC, scoring nine points ... matched career high and tied for game-high honors with six assists to go with nine points in Jan. 8 win at Oakland ... finished with 10 points (4-6 FG) and five rebounds in Jan. 10 victory at Detroit ... went 4-for-6 from the field for eight points Jan. 14 in home win over Milwaukee ... tallied eight points as well in the Jan. 16 win over Green Bay ... contributed four points, six rebounds and three assists Feb. 15 versus Wright State ... knocked down a pair of 3-pointers as part of a 9-point, 3-assist effort at Cleveland State in Feb. 16 victory ... injured early in Feb. 19 game against Oakland, did not dress Feb. 21 versus Detroit.

**2014-15:** Appeared in all 34 games for the Crusaders as a freshman, making the majority of his appearances off the bench ... earned one start, making first career starting appearance Dec. 10 against Trinity International ... averaged 5.4 points and 3.2 rebounds per game as a rookie ... tied for third on the team in both assists (60) and blocked shots, and ranked second with an .809 free throw percentage ... scored in double figures on eight occasions ... led Valpo in scoring twice, rebounding three times and assists in five games ... earned All-Tournament Team honors at the Horizon League Championship as he led Valpo with 12 points in its 54-44 title game win over Green Bay ... went 5-for-8 from the floor in the win over the Phoenix and hit a pair of 3-pointers ... debuted Nov. 14 against East Tennessee State with 11 points and five rebounds in 15 minutes off the bench ... scored season-best 17 points and also handed out a season-high six assists without committing a turnover in Nov. 19 win over IU South Bend ... grabbed a season-high nine rebounds in win at Eastern Kentucky Dec. 3 ... scored 11 points in his start against Trinity International ... filled up stat sheet in win over Goshen Dec. 21, posting nine points, seven rebounds and four assists ... grabbed seven rebounds in Horizon League win at Wright State Jan. 17 ... scored 14 points on 4-of-5 shooting from the field and a perfect 5-of-5 effort from the foul line Jan. 26 in win over Milwaukee ... played a season-high 29 minutes in win over Oakland Feb. 8, scoring 14 points to match his season high within league play ... handed out four assists without committing a turnover in NCAA Tournament game against Maryland Mar. 20.

**Prep:** Attended Ekonomska Skola Zadar in Croatia ... represented Croatia at the 2012 FIBA U17 World Championship, helping team capture bronze medal ... appeared in four games at the U17 World Championship, scoring ten points and grabbing five rebounds in a win over South Korea ... played final prep season for Don Bosco Prep (formerly MEPBA) in Indiana, averaging 16 points and eight rebounds per game.

### **CAREER HIGHS**

Points	17, IU South Bend (11/19/14)
Rebounds	9, at Eastern Kentucky (12/3/14)
Assists	6, twice (M.R. 1/8/16)
Steals	3, Detroit (2/4/15)
Blocks	2, four times (M.R. 11/13/15)
FG Made	6, IU South Bend (11/19/14)
3PT Made	2, seven times (M.R. 2/16/16)
FT Made	5, Milwaukee (1/26/15)

**Personal:** David is the son of Mladen and Slavica Skara ... major is international business.

Points	14, IPFW (11/13/15)
Rebounds	7, IPFW (11/13/15)
Assists	6, at Oakland (1/8/16)
Steals	1, 10 times (M.R. 2/16/16)
Blocks	2, IPFW (11/13/15)
FG Made	5, twice (M.R. 12/28/15)
3PT Made	2, three times (M.R. 2/16/16)
FT Made	4, twice (M.R. 1/8/16)



Contact: AARON LEAVITT Aaron.Leavitt@valpo.edu **Office:** 219.464.6953 **Cell:** 219.476.6680 www.valpoathletics.com

Valpo Sports Media Relations Athletics-Recreation Center 1009 Union Street Valparaiso IN 46383

# **#11 Shane Hammink** Guard \* 6'7" \* 210 lbs. \* R-Junior Millingen aan de Rijn, Netherlands Oakley College [LSU]



**2015-16:** Debuted Nov. 13 against IPFW, scoring 10 points, including a 6-of-8 effort from the foul line ... exploded for 16 points in just 18 minutes off the bench in win over Iona Nov. 15 ... went 4-of-6 from the floor, including two 3-pointers, and 6-of-8 from the foul line for the second straight game ... also tied for

team-high honors with seven rebounds ... did not dress for Nov. 18 or Nov. 19 games (suspension) ... scored 10 points and handed out a team-high four assists Nov. 22 at #25/rv Oregon ... shot 6-of-9 from the field in tying for team-high honors with 15 points Nov. 24 in win at Oregon State ... also grabbed six rebounds against the Beavers ... threw down a trio of monster dunks in first half to spark Valpo to nine-point halftime lead at OSU ... tallied four points, three rebounds and two assists in win at Indiana State Dec. 9 ... posted seven points and four rebounds and tied season-high with three steals Dec. 11 in win at Chicago State ... went 7-of-11 from the field for team-high 19 points off the bench Dec. 28 at Belmont ... scored 13 points in 22 minutes in league-opening win over UIC Jan. 2 ... posted nine points and four rebounds in win over Milwaukee Jan. 14 ... went 4-for-5 from the floor and from the foul line for 12 points in Jan. 16 victory against Green Bay ... scored 14 points in 21 minutes off the bench Jan. 26 in win at Northern Kentucky ... knocked down a pair of 3-pointers in 10-point, three-assist effort Jan. 28 in victory against Cleveland State ... hit 5-of-6 from the field, including pair of 3-pointers, in 12-point performance Feb. 11 in win over Northern Kentucky ... also handed out a season-best five assists against the Norse ... made first start as a Crusader in Feb. 16 win at Cleveland State ... posted 11 points and three assists in Feb. 19 win over Oakland ... went 5-of-7 from the floor, including a perfect 3-of-3 mark from 3-point range, for 14 points in Feb. 21 victory against Detroit.

2014-15: Sat out season as a redshirt ... maintained two seasons of eligibility.

**Summer of 2014:** Key component of the Netherlands' team at Division B of the FIBA U20 European Championship ... averaged 10.9 points and a team-best 6.0 rebounds per game as the Dutch went 5-1 in group play at the tournament ... later received his first call-up to the Dutch senior squad as the team prepared for European Championship qualifiers ... made his senior international debut in a friendly against the Czech Republic in early August, chipping in six points and six rebounds.

**International:** Has worked his way up through the Netherlands' youth teams over the years ... played for the Oranje at the U16 European Championship in 2009 (10.9 ppg, 6.3 rpg) and 2010 (17.8 ppg, 8.9 rpg) ... moved up to the U18 European Championship squad in 2011 (12.7 ppg, 7.3 rpg) and 2012 (11.5 ppg, 7.4 rpg) ... made his mark playing for the Canarias Basketball Academy, as he was named Tournament MVP at the 2012 U23 Tournament in Tourcoing, France, averaging 14 points per game ... also was tabbed Best Defensive Player at the 2012 Nike Europeane International Junior Classification Tournament in Kaunas, Lithuania.

LSU: Appeared in 47 games over his two seasons with the Tigers, scoring 74 points and grabbing 64 rebounds ... scored in double figures twice.

**Personal:** Shane is the son of Geert and Rhonda Hammink ... father was drafted in the first round (26th overall) by the Orlando Magic in the 1993 NBA Draft ... father played 11 years of professional basketball, including stints with the Magic and Golden State Warriors.

2015-16 SEASON HIGHS	
Points	19, at Belmont (12/28/15)
Rebounds	7, Iona (11/15/15)
Assists	5, Northern Kentucky (2/11/16)
Steals	3, twice (M.R. 12/11/15)
Blocks	1, three times (M.R. 1/24/16)
FG Made	7, at Belmont (12/28/15)
3PT Made	3, Detroit (2/21/16)
FT Made	6, twice (M.R. 11/15/15)



**Contact: AARON LEAVITT** Aaron.Leavitt@valpo.edu

Office: 219.464.6953 Cell: 219.476.6680 www.valpoathletics.com

Valpo Sports Media Relations Athletics-Recreation Center 1009 Union Street Valparaiso IN 46383

# #14 Vashil Fernandez Center \* 6'10" \* 260 lbs. \* R-Senior **Kingston**, Jamaica Princeton Day [Md.] Academy



2015-16: Scored four points and grabbed three rebounds in 19 foul-plagued minutes in season-opening win over IPFW Nov. 13 ... rejected seven shots in Nov. 15 win over IPFW, one off his own single-game program record, and tied for team-high honors with seven rebounds ... matched career best with six field goals made, scoring 12 points in Valpo's win at Rhode Island Nov. 17 ... dressed for Nov. 18 game versus IU Kokomo, but DNP-CD ... returned to a starting lineup Nov. 19 in win over Trinity Christian, posting double-double with 11 points (5-6 FG) and 10 rebounds ... led Crusaders with seven rebounds and four blocked shots at #25/rv Oregon Nov. 22 ... scored seven points at Ball State Nov. 28 ... paced all players with eight rebounds in Dec. 3 win over Belmont ... grabbed eight rebounds Dec. 28 at Belmont ... set season high with 13 rebounds and blocked six shots in Horizon League opener against UIC Jan. 2 ... led all players with 12 rebounds and three blocked shots in 19 foul-plagued minutes in Jan. 10 win at Detroit ... in this first six shots from the floor, leading the Crusaders in scoring a season-best 14 points Jan. 14 in win over Milwaukee ... also tied for team-high honors with nine rebounds against the Panthers ... went 6-for-7 from the field for the second straight game, posting a double-double with 13 points and 11 rebounds in Jan. 16 win over Green Bay ... also blocked five shots against the Phoenix ... named Horizon League Player of the Week for his efforts against Milwaukee and Green Bay ... recorded second consecutive double-double Jan. 28 win over Youngstown State ... set Valpo's career blocks in Jan. 28 win over Cleveland State ... tied season best with 13 rebounds and scored 11 points for a double-double in Jan. 30 win over Youngstown State ... set Valpo's career blocks next time out in win over Northern Kentucky Feb. 11... rejected six more shots Feb. 16 in win at Cleveland State ... recorded five double-double in Feb. 19 win over Could add ... celebrated Senior Day win over Detroit Feb. 21 wit

2014-15: Appeared in all 34 of Valpo's games, starting 32 times ... named Horizon League Defensive Player of the Year ... blocked a program single-season record 98 shots ... averaged 2.9 blocked shots/game, good for 11th in the nation ... posted a block percentage of 12.97%, ranking sixth nationally ... also set Valpo's single-game blocked shots record, breaking a mark which he had shared, by rejecting eight shots against Goshen on Dec. 21 ... ranks second in Valpo history through three seasons in career blocks, having tallied 170 career rejections - 58 shy of the record ... averaged 6.9 points and 5.9 rebounds per game as well ... ranks second in Valpo history through three seasons in career blocks. having tallied 170 career rejections - 58 shy of the record ... averaged 6.9 points and 5.9 rebounds per game as well ... ranked seventh in the Horizon League in rebounding nine times ... blocked multiple shots in 28 of his 34 games, including four or more 11 times ... posted a double-double in win over IU South Bend Nov. 19, registering 13 points and 10 rebounds... scored 11 points and blocked five shots in 28 of his 34 games, including four or more 11 times ... posted A double-double in win over IU South Bend Nov. 19, registering 13 points and 10 rebounds, six blocks and four steals in win against Maine ... named to All-Tournament Team at CMU for his efforts against UAPB and Maine ... grabbed 10 rebounds to close Challenge in Music City against Portland Nov. 30 ... went a perfect 6-for-6 from the flod wn a season-best 13 rebounds in Horizon League win over Youngstown State Jan. 4 ... scored a season-high 15 points on a perfect 6-of-6 effort from the field the next time out, Jan. 8 in win over UIC ... approached double-double against the Flames with eight rebounds while also blocking four shots ... approached double again in victory at Wright State Jan. 17, hitting 6-of-8 from the flod or for 14 points in victory at Wright State Jan. 17, hitting 6-of-8 from the flod or for 14 points in win over Oakland Feb. 8 ...

**2013-14:** Appeared in all 34 games for the Crusaders, starting 17 times ... started 15 of Valpo's 16 Horizon League games ... averaged 4.3 points and 5.1 rebounds per game ... led Valpo in rebounding nine times ... tallied 58 blocked shots, fourth-most in a single season in Crusader history ... ranked third in the league with 1.7 blocks/game ... averaged 2.4 blocks/game within league play, second-most among Horizon League players ... shot 57.8% from the floor on the season ... registered at least three blocks on nine occasions, including a program record-tying seven rejections Jan. 25 at UIC ... opened season with career-high 14-point effort in win over Murray State (Nov. 8) ... pulled down eight rebounds Nov. 10 versus Christian, tallying 11 points and 12 rebounds ... registered double-double down eight rebounds Dec. 29, playing a career-high 14 rebounds at ETSU came on the offensive glass ... blocked five shots and grabbed seven rebounds Jan. 10 against Wright State ... tallied eight rebounds in win over Youngstown State Feb. 22 ... shot perfect 4-for-4 from the floor for 10 points at Wright State Feb. 25 ... tallied nine points and seven rebounds, including six offensive league Mar. 18 in CTT came warrue Calubation... and perform a cademic therapeter of Horizon League Arc. 24 or 10 points and seven rebounds in win over Youngstown State Feb. 22 ... shot perfect 4-for-4 from the floor for 10 points at Wright State Feb. 25 ... tallied nine points and seven rebounds, including six offensive league Mar. 18 in CTT came warrue Calubation ... and careful a careful at the point of the floor of a careful at the careful at the seven rebounds in win over Youngstown State Feb. 22 ... shot perfect 4-for-4 from the floor for 10 points at Wright State Feb. 25 ... tallied nine points and seven rebounds, including six offensive league Mar. 18 in CTT careful at the server floor at the cademic therapeter of the cademic therapeter of the server floor at the seven rebounds in win over Youngstown State Feb. 22 ... shot perfect 4offensive, Mar. 18 in CIT game versus Columbia ... member of Horizon League Academic Honor Roll.

2012-13: Made 27 appearances off the bench in his first year playing for the Crusaders ... scored 30 points and grabbed 38 rebounds on the season ... averaged one blocked shot per 11 minutes of playing time ... opened Crusader career with five points, including a pair of dunks, and three rebounds in win over Georgia Southern Nov. 9 ... blocked season-high four shots in front of a national TV audience against Northern Illinois Nov. 13 ... blocked two shots in win at Kent State Nov. 18 ... grabbed five rebounds at Saint Louis Dec. 2 ... set season high with six rebounds in vircory over Purdue Calumet Dec. 22, a mark he would match in just 10 minutes in BracketBusters win over Eastern Kentucky Feb. 23 ... combined to go 5-of-7 from the floor, including three dunks, in wins over Milwaukee Ian. 12 and Feb. 1 ... blocked two shots apiece in back-to-back league games against Milwaukee and UIC in early February ... named to the NABC Honors Court member of Horizon League Academic Honor Roll.

2011-12: Sat out his first season at Valparaiso

International: Made senior international debut for Jamaica at 2012 FIBA Central American and Caribbean Basketball Championship (Centrobasket) ... helped Jamaica to bronze medal, the country's top-ever finish at the tournament ... also played for Jamaica at 2013 FIBA Americas Championship (the country's first-ever trip to the tournament) and 2014 Centrobasket ... has traveled with Athletes in Action squads to New Zealand and China.

 Prep: Concluded high school career at Princeton Day Academy in Maryland ... came on strong later in the season, posting a double-double over the second half of the year while also registering nearly five blocks per game ... helped Princeton Day to National Christian Schools Athletics Association

 CAREER HIGHS
 2015-16 SEASON HIGHS

	CAREER HIGHS
Points	15, UIC (1/8/15)
Rebounds	14, at East Tennessee St. (12/29/13)
Assists	2, five times (M.R. 1/22/16)
Steals	4, vs. Maine (11/23/14)
Blocks	8, Goshen (12/21/14)
FG Made	6, five times (M.R. 1/14/16)
3PT Made	
FT Made	5, three times (M.R. 11/21/14)

(NCSAA) regional title ... previously played at Calabar H.S. in Jamaica ... averaged nearly a triple-double in points, rebounds and blocked shots ... led conference during 2009-10 season in both rebounds and blocked shots ... one of the founding players of the Jamaica Basketball Academy ... academically, ranked first in class in both 2008-09 and 2009-10.

Personal: Vashil is the son of Sophia Green ... graduated with bachelor's degree in international business in May of 2014 ... earned master's degree in international commerce & policy in May of 2015 ... currently pursuing second master's degree in international economics & finance.

Day	•	-	
tion	2015-16 SEASON HIGHS		

Points	14, Milwaukee (1/14/16)
Rebounds	13, twice (M.R. 1/30/16)
Assists	2, twice (M.R. 1/22/16)
Steals	3, at Wright St. (1/22/16)
Blocks	7, Iona (11/15/15)
FG Made	6, three times (M.R. 1/16/16)
3PT Made	
FT Made	4, Detroit (2/21/16)



Contact: AARON LEAVITT Aaron.Leavitt@valpo.edu Office: 219.464.6953 Cell: 219.476.6680 www.valpoathletics.com Valpo Sports Media Relations Athletics-Recreation Center 1009 Union Street Valparaiso IN 46383

# **#15 Lexus Williams** Guard \* 6'0" \* 160 lbs. \* R-Sophomore Chicago, III. Marist H.S.



**2015-16:** Returned to the court in final seconds of season-opening win over IPFW Nov. 13 ... grabbed a rebound while playing four minutes in win over Iona Nov. 15 ... played 34 minutes in Nov. 18 win over IU Kokomo, finishing with eight points, four assists, and matching his career best with four steals ... scored

nine points and handed out a pair of assists Nov. 19 in victory against Trinity Christian ... grabbed three rebounds and scored two points Jan. 18 in win at Youngstown State ... pulled down two rebounds in Feb. 16 win at Cleveland State.

2014-15: Missed entire season due to injury ... retained three seasons of eligibility.

**2013-14:** Earned spot on the Horizon League All-Freshman Team for his rookie season ... appeared in all 34 games for the Crusaders, making 23 starts ... averaged 6.5 points and 2.4 assists per game, the latter ranking second on the team ... paced Valpo with 35 steals on the year ... scored in double figures eight times ... debuted with eight points in win over Murray State Nov. 8 ... earned first career start Nov. 23 versus James Madison and scored in double digits for the first time, hitting 5-of-7 from the floor for 12 points to go with season-high four steals ... played 51 minutes in triple-overtime contest against Mercer Nov. 29, scoring 15 points ... earned Horizon League Freshman of the Week honor Dec. 2 for performances against UCF (Nov. 26 - 10 points, four assists), Mercer and Cincinnati Christian (Nov. 30 - 11 points, career-high eight rebounds) ... scored 11 points in back-to-back games to kick off league play Jan. 2 against UIC and Jan. 4 at Oakland ... paced the Crusaders with a season-best 22 points in win at Detroit Jan. 15 ... hit 5-of-7 from the floor and 10-of-12 from the free throw line against the Titans ... followed with 12 points the next game versus Milwaukee Jan. 18 ... earned HL Freshman of the Week accolades for the second time Jan. 20 ... dished out season-high eight assists in win over Green Bay Jan. 29.

**Prep:** A four-year letterwinner for the Redhawks ... earned All-Conference honors as a senior ... led Marist to regional final during his final season after helping program capture the regional championship as a junior ... set program record for assists as a senior ... named SouthtownStar Boys Basketball Player of the Week in November of 2012 after averaging better than 26 points per game in leading Marist to the District 218 tournament title ... played AAU basketball for the D-Rose All-Stars for two years after previously playing with Ferrari.

Personal: Lexus is the son of Reggie and Annetta Williams ... major is accounting.

	CAREER HIGHS
Points	22, at Detroit (1/15/14)
Rebounds	8, Cincinnati Christian (11/30/13)
Assists	8, Green Bay (1/29/14)
Steals	4, three times (M.R. 11/18/15)
Blocks	1, three times (M.R. 2/1/14)
FG Made	6, Mercer (11/29/13)
3PT Made	3, twice (M.R. 1/4/14)
FT Made	10, at Detroit (1/15/14)

Points	9, Trinity Christian (11/19/15)
Rebounds	3, at Youngstown St. (1/18/16)
Assists	4, IU Kokomo (11/18/15)
Steals	4, IU Kokomo (11/18/15)
Blocks	
FG Made	3, twice (M.R. 11/19/15)
3PT Made	2, IU Kokomo (11/18/15)
FT Made	2, Trinity Christian (11/19/15)



Contact: AARON LEAVITT Aaron.Leavitt@valpo.edu **Office:** 219.464.6953 **Cell:** 219.476.6680 www.valpoathletics.com Valpo Sports Media Relations Athletics-Recreation Center 1009 Union Street Valparaiso IN 46383

# **#21 Derrik Smits** Center \* 7'1" \* 235 lbs. \* Freshman Zionsville, Ind. Zionsville H.S.

**2015-16:** Announced Nov. 18 that he would be having surgery to repair two torn ligaments in his ankle ... will redshirt and maintain four seasons of eligibility.

**Prep:** Named an Indiana All-Star following his senior year at Zionsville H.S. ... had eight points, five rebounds and three blocks in Indiana's win over Kentucky to clinch two-game series sweep ... averaged 14.9 points, 5.8 rebounds and 2.6 blocks per game as a senior, helping lead Zionsville to 19 wins ... scored 10.6 points per game as a junior ... a two-time All-Conference honoree ... played AAU for Spiece Indy Heat.

Personal: Son of Rik and Candice Smits ... father played 12 seasons in the NBA for the Indiana Pacers and was an NBA All-Star in 1998.

2015-16 SEASON HIGHS Points Rebounds Assists Steals Blocks FG Made 3PT Made FT Made



Contact: AARON LEAVITT Aaron.Leavitt@valpo.edu Office: 219.464.6953 Cell: 219.476.6680 www.valpoathletics.com Valpo Sports Media Relations Athletics-Recreation Center 1009 Union Street Valparaiso IN 46383

# **#22 Nick Davidson** Guard \* 6'4" \* 195 lbs. \* Junior Munster, Ind. Andrean H.S.



**2015-16:** Appeared in final seconds of Nov. 13 win over IPFW to open season ... saw four minutes of action in Nov. 15 win over Iona ... set new career high with 13 points in 32 minutes of playing time in Nov. 18 win over IU Kokomo ... hit four field goals and went 5-of-6 from the foul line against the Cougars ... also

handed out four assists without committing a turnover ... played 12 minutes in win Nov. 19 over Trinity Christian, finishing with two points and two steals ... scored five points in eight minutes of action, including a 3-pointer, in Jan. 18 win at Youngstown State ... scored five points on a 3-pointer and two free throws in Jan. 30 home victory over Youngstown State.

**2014-15:** Made 15 appearances for the Crusaders as a sophomore ... earned first career start Dec. 10 against Trinity International ... tallied three points and two steals in win over IU South Bend Nov. 19 ... connected on a pair of 3-pointers against Maine Nov. 23 ... scored four points, handed out two assists and grabbed a pair of rebounds Dec. 10 against Trinity International ... scored career-high eight points in just seven minutes of action in Dec. 29 win at James Madison ... hit both of his 3-point attempts against the Dukes and also was 2-of-2 at the foul line ... scored four points in 11 minutes of action in Horizon League win over UIC Jan. 8 ... member of Horizon League Academic Honor Roll.

**2013-14:** Appeared in 14 games off the bench during his freshman season ... debuted Nov. 10 against North Park with five points and three rebounds ... scored season-best seven points versus Cincinnati Christian Nov. 30, including a perfect 4-of-4 effort from the foul line ... also tallied five assists against CCU ... knocked down 3-pointer at UCF Dec. 22 ... scored four points at Cleveland State Jan. 25.

**Prep:** A four-year letterwinner for the 59ers ... named Player of the Year by both the NWI Times and the Post-Tribune as a senior ... helped squad capture regional title in 2013 ... First Team All-Area in each of his final two seasons ... named an Indiana Junior All-Star following his junior season ... a four-time First Team All-Conference honoree ... helped Andrean earn sectional championships in each of his four seasons ... played AAU basketball for Meanstreets Basketball, along with teammate Jubril Adekoya ... Meanstreets won a number of tournaments, including adidas Invitational and Nike Best of the Midwest Tournament.

Personal: Nick is the son of Greg Davidson and Kathy Korwek ... major is nursing.

	CAREER HIGHS
Points	13, IU Kokomo (11/18/15)
Rebounds	3, North Park (11/10/13)
Assists	5, Cincinnati Christian (11/30/13)
Steals	2, three times (M.R. 11/19/15)
Blocks	
FG Made	4, IU Kokomo (11/18/15)
3PT Made	2, twice (M.R. 12/29/14)
FT Made	5, IU Kokomo (11/18/15)

Points	13, IU Kokomo (11/18/15)
Rebounds	2, IU Kokomo (11/18/15)
Assists	4, IU Kokomo (11/18/15)
Steals	2, Trinity Christian (11/19/15)
Blocks	
FG Made	4, IU Kokomo (11/18/15)
3PT Made	1, twice (M.R. 1/30/16)
FT Made	5, IU Kokomo (11/18/15)



**Contact: AARON LEAVITT** Aaron.Leavitt@valpo.edu

Office: 219.464.6953 Cell: 219.476.6680 www.valpoathletics.com

Valpo Sports Media Relations Athletics-Recreation Center 1009 Union Street Valparaiso IN 46383

# **#23 Jubril Adekoya** Forward \* 6'7" \* 230 lbs. \* Junior **Tinley Park, III.** Andrew H.S.



2015-16: Scored eight points and tied for game-high honors with seven rebounds off the bench in season-opening win over IPFW Nov. 13 ... posted four points and four rebounds in Nov. 15 win against Iona ... set new career best with 20 points in win over IU Kokomo Nov. 18, going 8-of-10 from the field and 3-of-4 from the foul line ... also grabbed

eight rebounds while playing 33 minutes in the starting assignment against the Cougars ... scored six points and pulled down three rebounds in Nov. 19 victory over Trinity Christian ... connected on all four of his field goal attempts, including a 3-pointer, for nine points Nov. 22 at #25/rv Oregon ... went a perfect 4-for-4 from the foul line in a six-point, four-rebound effort in Nov. 24 win at Oregon State ... posted six points and six rebounds Dec. 11 in win at Chicago State ... tallied five rebounds and three steals in Jan. 2 win to start Horizon League play against UIC ... matched season high with eight rebounds in win at Detroit Jan. 10 ... posted eight points and six rebounds in win over Milwaukee Jan. 14 ... finished with six points and five rebounds in Jan. 16 victory against Green Bay ... went 4-for-5 from the field and 4-for-4 from the foul line in 12-point effort in Jan. 18 win at Youngstown State ... recorded seven points and five rebounds Jan. 28 in win over Cleveland State ... set new career best with three made 3-pointers and went 6-of-8 from the field in 16-point effort Jan. 30 in victory over Youngstown State ... knocked down five shots from the floor in 11-point, six-rebound effort in Feb. 6 win at UIC ... posted strong all-around effort in win over Northern Kentucky Feb. 11, matching season high with eight rebounds, setting a new season best with five assists and tying his career high with four steals ... registered nine points, four rebounds and two assists in Feb. 16 win at Cleveland State ... finished with 12 points and six rebounds in Feb. 19 win over Oakland ... went 4-of-6 from the field for nine points in Feb. 21 win over Detroit.

2014-15: Appeared in 32 games for Valpo during his sophomore season, starting on four occasions ... named Horizon League Sixth Man of the Year ... averaged 4.7 points and 4.2 rebounds per game ... scored in double figures twice ... led the Crusaders in rebounding three times ... opened season with eight points and six rebounds in Nov. 14 win over East Tennessee State ... grabbed eight rebounds at Missouri Nov. 16 ... went 4-of-5 from the floor in eight-point, six-rebound effort Nov. 19 versus IU South Bend ... scored seven points, pulled down nine boards and handed out four assists without committing a turnover in Horizon League opener Jan. 2 at Oakland ... narrowly missed double-double in Jan. 8 win over UIC, going 4-of-5 from the field and finishing with 10 points and nine rebounds ... set a new career high Jan. 20 at Youngstown State, scoring 14 points on 7-of-8 shooting in just 19 minutes of action ... finished Horizon League play shooting 59.3% from the field ... member of Horizon League Academic Honor Roll ... went on Athletes in Action trip to Poland during summer of 2015.

2013-14: Saw action in all 34 games for the Crusaders as a freshman, starting 24 times ... averaged 5.8 points and 3.4 rebounds per game ... shot 53.7% from the floor on the season ... led Valpo in rebounding on four occasions ... went a perfect 4-for-4 from the floor for 11 points in second career game, Nov. 10 versus North Park - first of seven double-figure efforts on the year ... played 14 second-half minutes in comeback effort Nov. 20 at Evansville, recording four points, three rebounds and season-high six assists ... tallied seven points and eight rebounds in win over Cincinnati Christian Nov. 30 ... followed with 12-point, eight-rebound effort in Dec. 4 win at Ball State, going 5-of-6 from the floor ... narrowly missed double-double at Detroit Jan. 15, recording 11 points and nine rebounds ... scored season-best 13 points Jan. 23 at Youngstown State ... followed two games later with 5-of-6 effort from the field for 12 points in Jan. 29 win over Green Bay ... scored 11 points in return showdown with the Phoenix in Green Bay Feb. 20.

Prep: A four-year letterwinner for the Thunderbolts ... a Third Team All-State honoree as a senior ... two-time All-Area and three-time All-Conference honoree ... finished career as school's all-time leading scorer and rebounder ... also set program records for single-game and single-season rebound totals, as well as mark for most free throws in a game and most field goals in a career ... three-time First Team All-Tournament honoree at Kankakee Holiday Tournament, earning MVP honors in 2012 ... also earned two letters in track and field, setting freshman and sophomore distance records in the discus and

CAREER	HIGHS
--------	-------

Points	20, IU Kokomo (11/18/15)
Rebounds	9, three times (M.R. 1/8/15)
Assists	6, at Evansville (11/20/13)
Steals	4, twice (M.R. 2/11/16)
Blocks	2, twice (M.R. 1/24/16)
FG Made	8, IU Kokomo (11/18/15)
3PT Made	3, Youngstown St. (1/30/16)
FT Made	5, twice (M.R. 1/23/14)

shot put ... played AAU basketball for Meanstreets Basketball, along with teammate Nick Davidson ... Meanstreets won a number of Poi tournaments, including adidas Invitational and Nike Best of the Midwest Tournament.

Personal: Jubril is the son of Ade and Sade Adekova ... major is sports management with a business minor.

### 2015-16 SEASON HIGHS

Points	20, IU Kokomo (11/18/15)
Rebounds	8, three times (M.R. 2/11/16)
Assists	5, Northern Kentucky (2/11/16)
Steals	4, Northern Kentucky (2/11/16)
Blocks	2, at Northern Kentucky (1/24/16)
FG Made	8, IU Kokomo (11/18/15)
3PT Made	3, Youngstown St. (1/30/16)
FT Made	4, twice (M.R. 1/18/16)



**Contact: AARON LEAVITT** Aaron.Leavitt@valpo.edu

Office: 219.464.6953 Cell: 219.476.6680 www.valpoathletics.com Valpo Sports Media Relations Athletics-Recreation Center 1009 Union Street Valparaiso IN 46383

# **#25 Alec Peters** Forward \* 6'9" \* 230 lbs. \* Junior Washington, III. Washington H.S.



2015-16: Opened season with game-high 24 points and seven rebounds in win over IPFW Nov. 13 ... hit 7-of-12 from the floor and tied career high with nine free throws made ... needed just four field goal attempts for 12 points in Nov. 15 win over IPFW, hitting a pair of 3-pointers and going 4-of-4 from the foul line ... tied for team-high honors for second straight game with seven rebounds ... scored 14 points, including 10 in the second half, to lead Crusaders in Nov. 17 win at Rhode Island ... scored Valpo's final five points of the win ... needed just 12 minutes to score 18 points (6-8 FG; 2-3 3PT; 4-5 FT) and tally four rebounds in Nov. 18 win

over IU Kokomo ... scored 10 points (5-8 FG), grabbed six rebounds and handed out three assists in 18 minutes in victory over Tinity Christian Nov. 19 ... scored 13 points, including three 3-pointers, at #25/ rv Oregon Nov. 22 ... claimed first double-double of the year in Nov. 24 win at Oregon State, finishing with 11 points and 12 rebounds ... led all players with 28 points Nov. 28 at Ball State, matching career high with 10 field goals made (10-18) and going 5-of-9 from 3-point range ... led all players with 17 points, scoring 14 in the second half of Dec. 3 win over Belmont ... posted second double-double of the season Dec. 9 in win at Indiana State, registering team highs with 15 points and 11 rebounds ... matched Valpo program record, going 6-for-6 from 3-point range in Dec. 11 win over the Cougars ... picked up third double-double of the year Dec. 19 in win over Missouri State with 19 points and 10 rebounds ... scored 14 of his points in the first half ... tallied 13 points and 10 rebounds Dec. 28 at Belmont ... finished with 12 points (4-6 FG) and nine rebounds in Jan. 2 league-opening win over UIC ... posted double-double Jan. 8 in win at The first half ... tailed 15 points and 10 rebounds Dec. 26 at Belmont ... timisted with 12 points (4-6 FG) and hine rebounds in Jan. 2 league-opening win over OIC ... posted double-double Jan. 8 in win at Oakland, going 6-of-8 inside the arc in 15-point, 11-rebound effort ... exploded for career-best game Jan. 10 in win at Detroit, posting new career highs of 39 points and 14 rebounds ... 39 points matched the most by a Valpo player in at least the last 30 seasons ... went 12-of-20 from the floor, including four 3-pointers, and was a perfect 11-of-11 from the foul line ... scored 25 of his points in the first half to help stake Crusaders to a 21-point halftime lead ... named Horizon League co-Player of the Week, College Sports Madness HL and High-Major Player of the Week, and College Insider Lou Henson Award National Player of the Week Jan. 11 ... tallied yet another double-double, leading Crusaders with 21 points (6-10 FG; 3-5 3PT) and pacing all players with 13 rebounds in Jan. 16 win over Green Bay ... tied for team-high honors with 18 points in Jan. 18 win at Youngstown State, going 7-of-11 from the floor and a perfect 4-of-4 from 3-point range despite playing just 14 minutes ... hit four 3-pointers in 18-point, six-rebound effort to lead Crusaders to Jan. 28 win over Cleveland State ... led Crusaders with 15 points and grabbed seven rebounds in Feb. 6 win at UIC ... approached double-double with nine points and nine rebounds against Wright State Feb. 13 ... led Crusaders with a 15-point, 10-rebound double-double at Cleveland State in Feb. 14 win over Northerm Kentucky ... paced Valpo with 14 points and six rebounds against Wright State Feb. 13 ... led Crusaders with a 15-point, 10-rebound double-double at Cleveland State in Feb. 14 win over Northerm Kentucky ... paced Valpo with 14 rebounds against Wright State Feb. 13 ... led Crusaders with a 15-point, 10-rebound double-double at Cleveland State in Feb. 14 win over Northerm Kentucky ... paced Valpo with 14 rebounds in win over Coledand Feb. 19 ... explo Form the field for 16 points and matched career high with 14 rebounds against wing state To a state of the st

**2014-15:** Started all 34 games for Valpo as a sophomore ... a First Team All-Horizon League honoree and NABC First Team All-District 12 ... named Horizon League Championship tournament MVP ... became first Crusader in program history to score 1,000 points by the end of their sophomore season, cracking the milestone in the NCAA Tournament against Maryland ... led the Crusaders, averaging 16.8 points and 6.7 rebounds per game ... ranked fourth in the league in scoring and sixth in rebounding, the only Horizon League player to rank in the top-six in both categories ... also ranked third in the league in 3-pointers/game (2.4) and 3-point percentage (46.6%), fourth in free throw percentage (82.9%) and ninth in field goal percentage (48.9%) ... closed sophomore year among top-100 in the country in scoring, field goal percentage, free throw percentage and 3-pointers/game ... finished season ninth in the nation in Ken Pomeroy's Offensive Rating metric (124.7) among players who used at least 20% of their team's possessions ... scored in double figures on 28 occasions, including 11 games of at least 20 points ... posted six points -rebounds double-doubles on the year ... led Valpo in scoring in 20 games and in rebounding 17 times ... opened season with 27-point effort to lead Valpo to win in season opener Nov. 14 against East Tennessee State ... scored 50 points were Valpo's two wins at the Central Michigan Tournament, earning All-Tournament Team honors ... shot 69.2% (18-of-26) from the floor in the two games at CMU ... closed tournament with career-high 31-point effort in just 21 minutes of action against Maine Nov. 29 ... scored 20 points the next day in win over Portand ... knocked down career-high seven 3-pointers ... posted first double-double of year (23 points, 10 rebounds) in win over Ball State Dec. 13 ... scored 23 points in second half for come-from-behind win at IPFW Dec. 20 ... scored 29 points in just 21 minutes the next day in win over Golshen ... named Horizon League Player of the Week Dec. 22 ... poste 2014-15: Started all 34 games for Valpo as a sophomore ... a First Team All-Horizon League honoree and NABC First Team All-District 12 ... named Horizon League Championship tournament MVP

2013-14: Appeared in all 34 of the Crusaders' games as a freshman ... named to Horizon League All-Freshman Team ... four-time league Freshman of the Week ... averaged 12.7 points and 4.8 rebounds per 2013-14: Appeared in an 34 of the Crustaders games as a resumant ... handle of holizon League An-Freshman Team ... tout-unie league Freshman for the week ... averaged 12. / points and 4.8 rebolinds games on the season ... highest-scoring Valpo freshman ince Lubos Barton in 1998-99 ... posted most rebounds by a Crustader freshman since Raitis Grafs in 1999-2000 ... led Crustaders in scoring 12 times and in rebounding on nine occasions ... finished season 10th in the league in field goal percentage (.490), 3-point percentage (.383) and 3-pointers/game (1.7) ... also ranked among league's top-15 in scoring and free throw percentage (.773) ... debuted with 12 points and eight rebounds in win over Murray State Nov. 8 ... earned first league Freshman of the Week award Nov. 11 ... registered a double-double at Ohio Nov. 17 with 16 points and a season-high 13 rebounds ... followed by scoring 30 points at Evansville Nov. 20 ... hit 10-of-15 from the floor, including seven 3-pointers, against the Purple Aces ... 30 points matched the most by a Valpo freshman since Grafs in January of 2000 ... followed with a 15-point effort versus James Madison next time out ... picked up HL Freshman of the Week honors Nov. 25 ... narrowly missed double-double with 22 points and nine rebounds in triple-OT outing against Mercer Nov. 29 ... tallied second 30-point effort of the season Dec. 14 in who wer Lovgold Marymount, going 9-16 from the field (4-7 3PT) and 8-of-9 from the foul line ... became just the fifth Crusader in the past two decades to score 30+ points at least twice in a career ... awarded league Player of the Week honor from College Sports Madness and earned third HL Freshman of the Week accolade Dec. 16 ... closed season strong, scoring in double figures in eight of the Crusaders' last ten games and leading Valpo in scoring eight times ... opened stretch with 16-point effort against Detroit Feb. 7 ... poured in 22 points, including five 3-pointers, in win over Youngstown State Feb. 22 ... received final HL Freshman of the Week accolade Feb. 24 ... stood out in opening round of Horizon League Championship in the Crusaders' win over UIC Mart 4... missed just one shot from the floor, going 10-of-11, while also going 7-of-10 from the foul line for 29 points, just one shy of his season high ..., sen ew HL Championship record for field goal percentage in a game (909) ... also paced the Crusaders versus the Filames with eight rebounds ... followed hurd to championship on the Crusaders' last the Crusaders versus the Filames with eight rebounds ... followed with 18 points just one sity of mis season infinite section in a perfect 13-of-13 from inside the 3-point line in the Crusaders' two HL Championship games ... led the Crusaders in their CIT game against Columbia Mar. 18 with 14 points.

### CAREER HIGHS

**Points** 39, at Detroit (1/10/16) Rebounds 14, twice (M.R. 2/19/16) Assists 5, Mercer (11/29/13) Steals 4, Ball St. (12/13/14) **Blocks** 2, twice (M.R. 3/7/15) FG Made 12, at Detroit (1/10/16) **3PT Made** 7, twice (M.R. 12/3/14) 13, Detroit (2/21/16) FT Made

Prep: A four-year letterwinner for the Panthers ... finished fifth in Illinois Mr. Basketball voting as a senior ... led Wash-ington to 28 wins and a spot in the regional finals in his final season ... a First Team All-State selection in each of his final two seasons ... also twice earned First Team All-Conference honors ... team led squad to title at State Farm Tournament of Champions as a senior, earning tournament MVP honors ... played AAU basketball for Peoria Irish ... also earned two letters in football.

Personal: Alec is the son of Jeff and Carrie Peters ... major is sports management.

Points	39, at Detroit (1/10/16)
Rebounds	14, twice (M.R. 2/19/16)
Assists	3, three times (M.R. 2/13/16)
Steals	3, Iona (11/15/15)
Blocks	1, six times (M.R. 1/24/16)
FG Made	12, at Detroit (1/10/16)
3PT Made	6, at Chicago State (12/11/15)
FT Made	13, Detroit (2/21/16)



Contact: AARON LEAVITT Aaron.Leavitt@valpo.edu **Office:** 219.464.6953 **Cell:** 219.476.6680 www.valpoathletics.com

Valpo Sports Media Relations Athletics-Recreation Center 1009 Union Street Valparaiso IN 46383

# **#30 Chandler Levingston Simon** Forward \* 6'7" \* 230 lbs. \* R-Sophomore Vernon Hills, III. \* Stevenson [UMKC]



**2015-16:** Made his debut in a Valpo uniform Nov. 18 against IU Kokomo, scoring four points and grabbing four rebounds in 11 minutes ... played 12 minutes in Nov. 19 win over Trinity Christian, finishing with two points and four rebounds ... grabbed a rebound in four minutes of playing time in Jan. 18 win at Youngstown State ... knocked

down only field goal attempt in victory over Cleveland State Jan. 28 ... tallied two rebounds and an assist in Jan. 30 win over Youngstown State.

2014-15: Joined Crusader program as a walk-on ... sat out season due to NCAA transfer regulations ... retained three seasons of eligibility.

2013-14 (UMKC): Appeared in eight games in his freshman season with the Kangaroos.

**Prep:** Spent one season prior to his collegiate career at St. John's [Wis.] Military Academy, serving as team captain ... a two-year letterwinner for the Patriots ... helped Stevenson to a regional title in 2010 ... played AAU for First Class (2011), helping team to Sweet 16 at nationals, and Indiana Dawgs (2012).

**Personal:** Chandler is the son of Cliff Levingston and Denice Simon ... Cliff played 11 seasons in the NBA and won a pair of NBA championships in the early 1990's with the Chicago Bulls ... older siblings David and Kelsey both played Division I basketball as well ... major is business.

### 2015-16 SEASON HIGHS

oints	4, IU Kokomo (11/18/15)
Lebounds	4, twice (M.R. 11/19/15)
Lessists	1, twice (M.R. 1/30/16)
teals locks G Made PT Made T Made	2, IU Kokomo (11/18/15)

R A St B F

31 F



# Men's Basketball Game Notes

Contact: AARON LEAVITT Aaron.Leavitt@valpo.edu Office: 219.464.6953 Cell: 219.476.6680 www.valpoathletics.com

Valpo Sports Media Relations Athletics-Recreation Center 1009 Union Street Valparaiso IN 46383

### Exhibition Game Tuesday, Nov. 3, 2015 Valpo 75, Ulndy 67

Ind	lianapolis 67														
			Total	3-Ptr			oun								
44	Player				FT-FTA			Tot	PF	TP			Blk	Stl	Mit
10	RAMBO, Tyler	f	5-17	0-3	4-4	4	3	7	3	14	1	4	0	0	25
32	SLAVIK, Andrej	с	0-3	0-0	0-0	0	5	5	3	0	0	1	2	2	11
03	LOYD, Jordan	9	4-13	0-6	6-8	2	9	11	4	14	3	2	0	2	3
11	BARKER, Lucas	9	3-11	1-4	4-6	0	5	5	1	11	7	2	0	2	3
30	DAVIDSON, Eric	g	4-8	3-5	2-2	0	2	2	2	13	1	1	0	1	31
22	BOND-FLOURNOY, J.		0-0	0-0	1-2	0	0	0	0	1	0	1	0	1	
24	RETIC, Joe		1-6	0-3	0-0	0	0	0	2	2	1	1	0	1	1.
44	KEMPSON, Jesse		3-5	2-4	2-3	2	2	4	5	10	0	0	0	0	2
45	CROCKER, Jamel		1-4	0-0	0-0	2	1	3	3	2	0	0	0	0	
	Team					3	2	5							
	Totals		21-67	6-25	19-25	13	29	42	23	67	13	12	2	9	20
Val	paraiso 75		Total	3-Ptr		Rol	oun	de							
	Di l				er er l				0.5	T D				~	L
	Player		FG-FGA	FG-FGA		Off	Def	Tot	PF	TP		то	Blk	Stl	
25	PETERS, Alec	f	FG-FGA 10-17	FG-FGA 2-4	12-15	Off 2	Def 4	Tot 6	0	34	1	1	1	0	2
25 14	PETERS, Alec FERNANDEZ, Vashil	с	FG-FGA 10-17 1-2	FG-FGA 2-4 0-0	12-15 5-10	Off 2 2	Def 4 4	Tot 6 6	0	34 7	1 0	1 3	1	0	2
25 14 00	PETERS, Alec FERNANDEZ, Vashil CARTER, Keith	c g	FG-FGA 10-17 1-2 3-6	FG-FGA 2-4 0-0 2-3	12-15 5-10 0-0	0ff 2 2 0	4 4 3	Tot 6 6 3	0 2 3	34 7 8	1 0 2	1 3 3	1 4 1	000000000000000000000000000000000000000	2
25 14 00 02	PETERS, Alec FERNANDEZ, Vashil CARTER, Keith WALKER, Tevonn	c 9 9	FG-FGA 10-17 1-2 3-6 1-5	FG-FGA 2-4 0-0 2-3 0-2	12-15 5-10 0-0 1-2	Off 2 2 0 0	Def 4 3 2	Tot 6 3 2	0 2 3 4	34 7 8 3	1 0 2 1	1 3 3 1	1 4 1 0	0 0 0 2	2 2 2 2
25 14 00 02 05	PETERS, Alec FERNANDEZ, Vashil CARTER, Keith WALKER, Tevonn WALKER, Darien	c g	FG-FGA 10-17 1-2 3-6 1-5 3-9	FG-FGA 2-4 0-0 2-3 0-2 0-2	12-15 5-10 0-0 1-2 3-3	Off 2 2 0 0 0	Def 4 4 3 2 8	Tot 6 3 2 8	0 2 3 4 2	34 7 8 3 9	1 0 2 1 3	1 3 3 1	1 4 1 0	0 0 2 1	2 2 2 2 2 2
25 14 00 02 05 03	PETERS, Alec FERNANDEZ, Vashil CARTER, Keith WALKER, Tevonn WALKER, Darien JOSEPH, Max	c 9 9	FG-FGA 10-17 1-2 3-6 1-5 3-9 1-3	FG-FGA 2-4 0-0 2-3 0-2 0-2 0-2 0-0	12-15 5-10 0-0 1-2 3-3 0-0	Off 2 2 0 0 0 1	Def 4 3 2 8 2	Tot 6 3 2 8 3	0 2 3 4 2 2	34 7 8 3 9 2	1 0 2 1 3 4	1 3 3 1 1 2	1 4 1 0 1 0	0 0 2 1	2 2 2 2 2 2 1
25 14 00 02 05 03 10	PETERS, Alec FERNANDEZ, Vashil CARTER, Keith WALKER, Tevonn WALKER, Darien JOSEPH, Max SKARA, David	c 9 9	FG-FGA 10-17 1-2 3-6 1-5 3-9 1-3 1-5	FG-FGA 2-4 0-0 2-3 0-2 0-2 0-2 0-0 0-2	12-15 5-10 0-0 1-2 3-3 0-0 0-0	Off 2 2 0 0 0 1 1	Def 4 3 2 8 2 2	Tot 6 3 2 8 3 3	0 2 3 4 2 2 1	34 7 8 3 9 2 2	1 0 2 1 3 4	1 3 1 1 2 0	1 4 1 0 1 0 0	0 0 2 1 1 0	2 2 2 2 2 1 1
25 14 00 02 05 03 10 11	PETERS, Alec FERNANDEZ, Vashil CARTER, Keith WALKER, Tevonn WALKER, Darien JOSEPH, Max SKARA, David HAMMINK, Shane	c 9 9	FG-FGA 10-17 1-2 3-6 1-5 3-9 1-3 1-5 1-5 1-4	FG-FGA 2-4 0-0 2-3 0-2 0-2 0-2 0-0 0-2 0-0	12-15 5-10 0-0 1-2 3-3 0-0 0-0 0-0 0-0	Off 2 2 0 0 1 1 1 0	Def 4 3 2 8 2 2 3	Tot 6 3 2 8 3 3 3	0 2 3 4 2 2 1 0	34 7 8 3 9 2 2 2	1 0 2 1 3 4 1 1	1 3 1 1 2 0 1	1 4 1 0 1 0 0 1	0 0 2 1 1 0	2 2 2 2 2 1 1 1 1 1
25 14 00 02 05 03 10 11 15	PETERS, Alec FERNANDEZ, Vashil CARTER, Keith WALKER, Tevonn WALKER, Darien JOSEPH, Max SKARA, David HAMMINK, Shane WILLIAMS, Lexus	c 9 9	FG-FGA 10-17 1-2 3-6 1-5 3-9 1-3 1-5 1-4 0-0	FG-FGA 2-4 0-0 2-3 0-2 0-2 0-2 0-0 0-2 0-0 0-2 0-0 0-0	12-15 5-10 0-0 1-2 3-3 0-0 0-0 0-0 0-0 0-0	Off 2 0 0 0 1 1 1 0 0	Def 4 3 2 8 2 2 3 0	Tot 6 3 2 8 3 3 3 0	0 2 3 4 2 2 1 0 0	34 7 8 3 9 2 2 2 2 0	1 2 1 3 4 1 1 0	1 3 1 1 2 0 1 0	1 4 1 0 1 0 0 1 0	0 0 2 1 1 0 1 0	2 2 2 2 1 1 1 1 1 0
25 14 00 02 05 03 10 11 15 21	PETERS, Alec FERNANDEZ, Vashil CARTER, Keith WALKER, Tevonn WALKER, Darien JOSEPH, Max SKARA, David HAMMINK, Shane WILLIAMS, Lexus SMITS, Derrik	c 9 9	FG-FGA 10-17 1-2 3-6 1-5 3-9 1-3 1-5 1-4 0-0 2-6	FG-FGA 2-4 0-0 2-3 0-2 0-2 0-0 0-2 0-0 0-2 0-0 0-0 0-0 0-0	12-15 5-10 0-0 1-2 3-3 0-0 0-0 0-0 0-0 0-0 0-0 0-0 0-0	Off 2 2 0 0 1 1 1 0 0 1	Def 4 3 2 8 2 2 3 0 2	Tot 6 3 2 8 3 3 3 3 0 3	0 2 3 4 2 2 1 0 0 1	34 7 8 3 9 2 2 2 2 0 4	1 0 2 1 3 4 1 1 0 1	1 3 1 1 2 0 1 0 0	1 4 1 0 1 0 0 1 0 1 0	0 0 2 1 1 0 1 0	2 2 2 2 1 1 1 1 1 1 1 1 1 1 1 1 1
25 14 00 02 05 03 10 11 15 21 22	PETERS, Alec FERNANDEZ, Vashil CARTER, Keith WALKER, Tevonn WALKER, Tevonn JOSEPH, Max SKARA, David HAMMINK, Shane WILLIAMS, Lexus SMITS, Derrik DAVIDSON, Nick	c 9 9	FG-FGA 10-17 1-2 3-6 1-5 3-9 1-3 1-5 1-4 0-0 2-6 0-0	FG-FGA 2-4 0-0 2-3 0-2 0-2 0-2 0-0 0-2 0-0 0-0 0-0 0-0 0-0	12-15 5-10 0-0 1-2 3-3 0-0 0-0 0-0 0-0 0-0 0-0 0-0 0-0	Off 2 0 0 1 1 0 0 1 0 0 1 0 0	Def 4 3 2 8 2 2 3 0 2 0 2 0	Tot 6 3 2 8 3 3 3 0 3 0 3 0	0 2 3 4 2 2 1 0 0 0 1 0	34 7 8 3 9 2 2 2 2 0 4 0	1 2 1 3 4 1 1 0 1 0	1 3 1 1 2 0 1 0 0 0 0 0	1 4 1 0 1 0 1 0 1 0 1 0	002110000000000000000000000000000000000	Mi 2 2 2 2 2 2 2 1 1 1 1 1 1 1 1 1 1 1 1
25 14 00 02 05 03 10 11 15 21 22	PÉTERS, Alec FERNANDEZ, Vashil CARTER, Keth WALKER, Darien JOSEPH, Max SKARA, David HAMMIINK, Shane WILLIAMS, Lexus SMITS, Derrik DAVIDSON, Nick ADEKOYA, Jubril	c 9 9	FG-FGA 10-17 1-2 3-6 1-5 3-9 1-3 1-5 1-4 0-0 2-6	FG-FGA 2-4 0-0 2-3 0-2 0-2 0-0 0-2 0-0 0-2 0-0 0-0 0-0 0-0	12-15 5-10 0-0 1-2 3-3 0-0 0-0 0-0 0-0 0-0 0-0 0-0 0-0	Off 2 0 0 1 1 0 0 1 0 0 1 0 3	Def 4 4 3 2 8 2 2 3 0 2 3 0 2 0 3 3	Tot 6 3 2 8 3 3 3 3 3 0 3 0 3 0 0 5 0 6	0 2 3 4 2 2 1 0 0 1	34 7 8 3 9 2 2 2 2 0 4	1 0 2 1 3 4 1 1 0 1	1 3 1 1 2 0 1 0 0	1 4 1 0 1 0 0 1 0 1 0	0 0 2 1 1 0 1 0	2 2 2 2 1 1 1 1 1 1 1 1 1 1 1 1 1
25 14 00 02 05 03 10 11 15 21 22	PETERS, Alec FERNANDEZ, Vashil CARTER, Keith WALKER, Tevonn JOSEPH, Max SKARA, David HAMMINK, Shane WILLIAMS, Lexus SMITS, Derrik DAVIDSON, Nick ADEKOYA, Jubril Team	c 9 9	FG-FGA 10-17 1-2 3-6 1-5 3-9 1-3 1-5 1-4 0-0 2-6 0-0 2-5	FG-FGA 2-4 0-0 2-3 0-2 0-2 0-2 0-0 0-2 0-0 0-0 0-0 0-0 0-0	12-15 5-10 0-0 1-2 3-3 0-0 0-0 0-0 0-0 0-0 0-0 0-0 0-0	Off 2 2 0 0 1 1 1 0 0 1 0 1 0 3 2	Def 4 3 2 8 2 2 3 0 2 3 0 2 0 3 3 3 3	Tot 6 3 2 8 3 3 3 3 3 0 3 0 3 0 5	0 2 3 4 2 2 1 0 0 1 0 4	34 7 8 3 9 2 2 2 2 0 4 0 4 0 4	1 2 1 3 4 1 1 0 1 0 0 0	1 3 1 1 2 0 1 0 0 0 0 1	1 4 1 0 1 0 1 0 1 0 1 0	0 0 2 1 1 1 0 0 0 0 0 0	2 2 2 2 2 2 2 2 1 1 1 1 1 1 1 1 1 1 1 1
25 14 00 02 05 03 10 11 15 21 22 23	PÉTERS, Alec FERNANDEZ, Vashil CARTER, Keith WALKER, Tevonn WALKER, Darien JOSEPH, Max SKARA, David HAMMINK, Shane WILLIAMS, Lexus SMITS, Derrik ADXIDSON, Nick ADEKOYA, Jubril Team Totals	с 9 9 9	FG-FGA 10-17 1-2 3-6 1-5 3-9 1-3 1-5 1-4 0-0 2-6 0-0 2-5 25-62	FG-FGA 2-4 0-0 2-3 0-2 0-2 0-0 0-2 0-0 0-0 0-0 0-0 0-0 0-0	12-15 5-10 0-0 1-2 3-3 0-0 0-0 0-0 0-0 0-0 0-0 0-0 0-0 0-0	Off 2 2 0 0 0 1 1 1 0 0 1 0 1 0 3 2 12	Def 4 4 2 8 2 2 3 0 2 3 0 2 0 3 3 3 6	Tot 6 3 2 8 3 3 3 3 0 3 0 3 0 5 48	0 2 3 4 2 2 1 0 0 1 0 4	34 7 8 3 9 2 2 2 2 0 4 0	1 2 1 3 4 1 1 0 1 0	1 3 1 1 2 0 1 0 0 0 0 0	1 4 1 0 1 0 0 1 0 1 0 0 0	0 0 2 1 1 0 0 0 0 0 5	2 2 2 2 1 1 1 1 1 1 1 1 1 1 1 1 1 1 20
25 14 00 02 05 03 10 11 15 21 22 23	PETERS, Alec FERNANDEZ, Vashil CARTER, Keith WALKER, Tevonn WALKER, Davien JOSEPH, Max SKARA, David HAMMINK, Shane WILLIAMS, Lexus SMITS, Demik DAVIDSON, Nick ADEKOYA, Jubril Team Totals F6% tst Hait: 15:37 40.5%	c 9 9 9 9 9 9 2	FG-FGA 10-17 1-2 3-6 1-5 3-9 1-3 1-5 1-4 0-0 2-6 0-0 2-5 25-62 d hall: 10	FG-FGA 2-4 0-0 2-3 0-2 0-2 0-0 0-2 0-0 0-0 0-0 0-0 0-0 0-1 4-14 -25 40.0	12-15 5-10 0-0 1-2 3-3 0-0 0-0 0-0 0-0 0-0 0-0 0-0	Off 2 2 0 0 0 1 1 1 0 0 1 1 0 0 3 2 12 12	Def 4 4 3 2 8 2 2 3 0 2 3 0 2 0 3 3 3 6 15-62	Tot 6 3 2 8 3 3 3 3 0 3 0 3 0 6 5 48 48	0 2 3 4 2 2 1 0 0 1 0 4 19	34 7 8 3 9 2 2 2 2 0 4 0 4 0 4	1 2 1 3 4 1 1 0 1 0 0 0	1 3 1 1 2 0 1 0 0 0 0 1	1 4 1 0 1 0 0 1 0 1 0 0 0	0 0 2 1 1 0 1 0 0 0 0 5	2 2 2 2 1 1 1 1 1 1 1 1 1 1 1 1 1 1 1 1
25 14 00 02 05 03 10 11 15 21 22 23	PÉTERS, Alec FERNANDEZ, Vashil CARTER, Keith WALKER, Tevonn WALKER, Darien JOSEPH, Max SKARA, David HAMMINK, Shane WILLIAMS, Lexus SMITS, Derrik ADXIDSON, Nick ADEKOYA, Jubril Team Totals	с 9 9 9	FG-FGA 10-17 1-2 3-6 1-5 3-9 1-3 1-5 1-4 0-0 2-6 0-0 2-5 25-62	FG-FGA 2-4 0-0 2-3 0-2 0-2 0-0 0-2 0-0 0-0 0-0 0-0 0-0 0-0	12-15 5-10 0-0 1-2 3-3 0-0 0-0 0-0 0-0 0-0 0-0 0-0 0-0 0-0	Off 2 2 0 0 0 1 1 1 0 0 1 0 1 0 3 2 12	Def 4 4 2 8 2 2 3 0 2 3 0 2 0 3 3 3 6	Tot 6 3 2 8 3 3 3 3 0 3 0 3 0 5 48	0 2 3 4 2 2 1 0 0 1 0 4	34 7 8 3 9 2 2 2 2 0 4 0 4 0 4	1 2 1 3 4 1 1 0 1 0 0 0	1 3 1 1 2 0 1 0 0 0 0 1	1 4 1 0 1 0 0 1 0 1 0 0 0	0 0 2 1 1 0 0 0 0 0 5	2
25 14 00 02 03 10 11 15 21 22 23 0 0 flic Tech Amer	PÉTERS, Alec FERNANDEZ, Vashil CARTER, Keith WALKER, Tevonn WALKER, Darien JOSEPH, Max SKARA, David HAMMINK, Shane WILLIAMS, Lexus SMITS, Derrik ADXIDSON, Nick ADEKOYA, Jubril Team Totals	c 9 9 9 9 9 9 9 9 9 9 9 9 9 9 9 9	FG-FGA 10-17 1-2 3-6 1-5 3-9 1-3 1-5 1-4 0-0 2-6 0-0 2-5 25-62 d hall: 10 d hall: 10 d hall: 10 d hall: 10 d hall: 10	FG-FGA 2-4 0-0 2-3 0-2 0-2 0-0 0-2 0-0 0-0 0-0 0-0 0-0 0-0	12-15 5-10 0-0 1-2 3-3 0-0 0-0 0-0 0-0 0-0 0-0 0-0	Off 2 2 0 0 0 1 1 1 0 0 1 0 1 0 3 2 12	Def 4 4 3 2 8 2 2 3 0 2 0 3 3 3 6 15-62 4-14	Tot 6 6 3 2 8 3 3 3 3 3 0 3 0 6 5 48 48 41 2	0 2 3 4 2 2 1 0 0 1 0 4	34 7 8 3 9 2 2 2 2 0 4 0 4 0 4	1 2 1 3 4 1 1 0 1 0 0 0	1 3 1 1 2 0 1 0 0 0 0 1	1 4 1 0 1 0 0 1 0 1 0 0 0	0 0 2 1 1 0 1 0 0 0 0 5	2 2 2 2 1 1 1 1 0 1 0 1 0 1 0 20 20 20
25 14 00 02 03 10 11 15 21 22 23 21 31 0 Dffic Tech Exhi	PETERS. Alec FERNANDEZ. Vashil CARTER, Kath WALKER, Revon WALKER, Darien JOSEPH, Max SKRAR, David HAMMING, Skran SKRAR, SKRAR, SKRAR SKRAR, SKRAR, SKRAR SKRAR, SKRAR SKRAR, SKRAR SKRAR, SKRAR SKRAR, SKRAR SKRAR, SKRAR SKRAR, SKRAR	c g g q a q a q a q a q a q a q a q a q a	FG-FGA 10-17 1-2 3-6 1-5 3-9 1-3 1-5 1-4 0-0 2-6 0-0 2-5 25-62 d hall: 10 d hall: 10 d hall: 10 d hall: 10 d hall: 10 d hall: 10	FG-FGA 2-4 0-0 2-3 0-2 0-2 0-0 0-2 0-0 0-0 0-0 0-0 0-0 0-0	12-15 5-10 0-0 1-2 3-3 0-0 0-0 0-0 0-0 0-0 0-0 0-0	Off 2 2 0 0 0 0 1 1 1 0 0 1 1 0 3 2 12 ne: 2 12	Def 4 4 3 2 8 2 2 3 0 2 0 3 3 3 6 15-62 4-14	Tot 6 6 3 2 8 3 3 3 3 3 0 3 0 6 5 48 48 41 2	0 2 3 4 2 2 1 0 0 0 1 0 4 19 0.3%	34 7 8 3 9 2 2 2 2 2 0 4 0 4 75	1 2 1 3 4 1 1 0 0 0 1 1 4	1 3 1 1 2 0 1 0 0 1 1 13	1 4 1 0 1 0 1 0 1 0 0 9	0 0 2 1 1 0 0 0 0 5	2 2 2 2 2 2 2 2 2 2 1 1 1 1 1 1 1 1 1 1
25 14 00 02 05 03 10 11 15 21 22 23 31 21 22 23 31 0 Diffic Tech Atter Exhil	PETERS, Alec FERNANDEZ, Vashil CARTER, Keith WALKER, Reinon WALKER, Darien JOSEPH, Max SKARA, David HAMMINK, Levus SKARA, David HAMMINKS, Levus SKARA, David HAMMINKS, Levus SKARA, David HAMMINKS, Levus SKARA, David HAMMINKS, Levus SKARA, John Team DAVIDSON, Nick ADEKOYA, Juhni Team Totals FG % Inteller 140 400 FT % FT %	c 9 9 9 9 9 9 9 9 9 9 9 9 9 9 9 9	FG-FGA 10-17 1-2 3-6 1-5 3-9 1-3 1-5 1-4 0-0 2-5 1-4 0-0 2-5 25-62 d hall: 10 d hall: 10	FG-FGA 2-4 0-0 2-3 0-2 0-2 0-0 0-2 0-0 0-0 0-0 0-0 0-0 0-0	12-15 5-10 0-0 1-2 3-3 0-0 0-0 0-0 0-0 0-0 0-0 0-0	Off 2 2 0 0 0 1 1 0 0 1 1 0 0 1 1 0 0 1 1 0 0 3 2 12 ne: 2 2 0 0 0 0 1 1 1 0 0 0 1 1 1 0 0 0 0 1 1 1 0	Def 4 4 3 2 8 2 2 3 0 2 0 3 3 3 6 15-62 4-14	Tot 6 6 3 2 8 3 3 2 8 3 3 0 3 0 3 0 3 0 5 48 41 21 71	0 2 3 4 2 2 1 0 0 1 0 4 19 3.8%	34 7 8 3 9 2 2 2 2 0 4 0 4 0 4	1 0 2 1 3 4 1 1 0 0 0 14	1 3 1 1 2 0 1 0 0 0 0 1	1 4 1 0 1 0 1 0 1 0 9	0 0 2 1 1 0 0 0 0 5 F	2 2 2 2 2 2 2 2 2 2 1 1 1 1 1 1 1 1 1 1

### Game #3 Tuesday, Nov. 17, 2015 Valpo 58, Rhode Island 55

Official Basketball Box Score – Game Totals – Final Statistics Valparaiso vs Rhode Island 11/17/15 10:00 AM at Kingston, R.I. (Thomas M. Ryan Center) Valparaiso 58 • 3-0 
 Rebounds

 2
 2
 4
 4
 12
 0
 4
 2

 0
 5
 5
 3
 14
 1
 2
 3
 0

 0
 5
 5
 2
 12
 2
 3
 0

 1
 4
 5
 3
 12
 2
 1
 1

 1
 4
 5
 3
 12
 2
 1
 1

 0
 0
 4
 1
 0
 0
 1
 0
 1
 0
 1
 0
 1
 0
 1
 0
 1
 0
 1
 0
 1
 0
 1
 0
 1
 0
 1
 0
 1
 0
 1
 0
 1
 0
 1
 0
 1
 0
 1
 0
 1
 0
 1
 0
 1
 0
 1
 0
 1
 0
 1
 0
 1
 0
 0
 0
 1
 0
 < Player FERNANDEZ, Vashil Min 29 37 34 31 24 10 FG-FG/ 6-12 4-12 4-7 6-11 0-4 0-3 0-1 1-3 1-1 0-1 5-5 2-2 0-1 2-2 0-0 0-0 0-0 0-0 2-2 FERNANDEZ, Vashil PETERS, Alec CARTER, Keith WALKER, Tevonn WALKER, Darien NICKERSON, E. Victor JOSEPH, Max HAMMINK, Shane ADEKOYA, Jubril Team 15 14 3 1 4 9 32 41 Team Totals 22-54 3-11 11-13 3 200 
 FG % 1st Hall:
 8-30
 26.7%
 2nd hall:
 14-24
 58.3%
 Game:
 22-54
 40.7%

 3FG % 1st Hall:
 0-7
 0.0%
 2nd hall:
 3-4
 75.0%
 Game:
 3-11
 27.3%

 FT % 1st Hall:
 2-3
 65.7%
 2nd hall:
 3-4
 75.0%
 Game:
 11-11
 27.3%

 FT % 1st Hall:
 2-3
 65.7%
 2nd hall:
 9-0
 90.0%
 Game:
 11-11
 28.6%
 Deadball Rebounds Rhode Island 55 • 1-1 Player
 MARTIN, Hassan
 IVERSON, Kuran
 GARRETT, Jarvis
 McGLYNN, Four
 TERRELL, Jared
 THOMPSON, Christion
 W047SON, Earl Min 38 21 37 35 36 10 21 2 WATSON, Earl AKELE, Nicola 8 200 
 FG % 1st Hall:
 6-25
 24.0%
 2nd hall:
 12-26
 46.2%
 Game:
 18-51
 35.3%

 3FG % 1st Hall:
 3-7
 42.9%
 Came:
 64.4
 42.9%

 FT % 1st Hall:
 5-12
 41.7%
 2nd hall:
 8-12
 68.7%
 Game:
 13-24
 54.2%
 Deadball Rebounds 4 Is: Tony Chiazza, Tony Crisp, Nathan Farrell iical fouls: Valparaiso-None. Rhode Island-None. fance: 481 
 1st
 2nd
 Total

 18
 40
 58

 20
 35
 55
 In Off 2nd Fast Points Paint T/O Chance Break Bench VALPO 32 9 4 5 6 URI 22 16 7 3 4 de Island Last FG - VALPO 2nd-01:17, URI 2nd-00:34. Largest lead - VALPO by 9 2nd-04:33, URI by 3 1st-02:06. VALPO led for 29:03. URI led for 07:26. Game was led for 03:31 Score tied - 4 times. Lead changed - 7 times

### Game #1 Friday, Nov. 13, 2015 Valpo 78, IPFW 64

#### Official Basketball Box Score – Game Totals – Final Statistics IPFW vs Valparaiso 11/13/15 7:30 p.m. at Valparaiso, Ind. (ARC) IPFW 64 • 0-1





# Score by periods fst Ind Total IPFW 29 35 64 Valgarsiso 34 44 78 Lase FG - IPFW and 001-18, VALPO 2nd 00244 78 100 PW last Incl K-WALPO 2nd 00244 Case was last Incl 00244 100 PW last Incl K-VALPO by 15 and 00244 Case was last for 03014 100

### Game #4 Wednesday, Nov. 18, 2015 Valpo 78, IU Kokomo 40

Score tied - 4 times. Lead changed - 8 times.

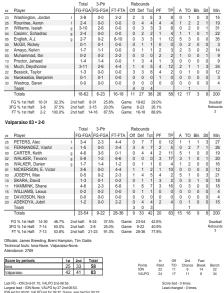
# Official Basketball Box Score – Game Totals – Final Statistics IU Kokomo vs Valparaiso 11/18/157:00 p.m. at Valparaiso, Ind. (ARC) IU Kokomo 40 • 0-4 Total 3-Pir Rebounds # Player FG-FGA/FG-FAT Ctd Del Tot| F TO A. TO. Bik. SS Min. # Player FG-FGA/FG-FAT Ctd Del Tot| F TO A. TO. Bik. SS Min.

42	Micah Pier	c	3-4	0-0	2-3	1	0	1	3	8	0	0	0	0	18
11	Devon Burton	9	0-2	0-1	0-0	1	0	1	1	0	1	0	0	0	11
20	Trent Elliot	9	3-14	1-6	0-0	1	2	3	2	7	1	4	0	0	30
24	Jerome Campbell	9	2-6	0-0	0-0	0	4	4	2	4	4	5	0	1	27
33	Christian Smith		2-8	1-5	2-2	0	1	1	1	7	0	1	0	1	24
04	Jonathan Hurt		0-2	0-2	2-2	0	2	2	1	2	1	0	0	0	13
21	Bryan Powell		0-4	0-4	0-0	1	9	10	1	0	0	2	0	0	30
22	David Kelly		2-5	1-3	3-4	0	3	3	4	8	0	1	1	0	18
41	Toby Vanliew		1-3	0-2	2-3	1	0	1	0	4	0	0	1	0	14
50	Stephen Calhoun		0-1	0-0	0-1	0	0	0	3	0	0	1	0	0	15
	Team					1	2	3							
	Totals		13-49	3-23	11-15	6	23	29	18	40	7	14	2	2	200
	FG % 1st Half: 6-27 22.2%	20	d half: 7	-22 31.	8% Ga	me:	13.40	2	6.5%						Deadball
	FG % 1st Half: 2-12 16.7%						3-23		3.0%						ebounds
	FT % 1st Half: 4-4 100.0%	21	d half: 7	-11 63.	6% Ga	me:	11-15	7	3.3%						1
Val	Iparaiso 78 • 4-0														
			Total	3-Ptr	i.		boun								
44	Player				FT-FTA		Def			TP	A	TO	Blk	Sti	Min
01	NICKERSON, E. Victor	f	1-4	0-2	2-4	0	9	9	0	4	1	4	0	2	35
23	ADEKOYA, Jubril	f	8-10	1-1	3-4	1	7	8	4	20	1	1	0	0	33
25	PETERS, Alec	f	6-8	2-3	4-5	0	4	- 4	1	18	2	0	0	1	12
02	WALKER, Tevonn	9	2-3	1-2	0-1	0	0	0	1	5	0	0	1	0	8
03	JOSEPH, Max	g	2-6	1-3	1-3	3	4	7	1	6	5	0	0	2	35
15	WILLIAMS, Lexus		3-9	2-6	0-0	1	1	2	0	8	- 4	1	0	4	34
22	DAVIDSON, Nick		4-12	0-4	5-6	0	2	2	3	13	- 4	0	0	1	32
30	LEVINGSTON SIMON, C		2-3	0-0	0-0	2	2	4	5	4	0	1	0	0	11
_	Team					2	3	5							
	Totals		28-55	7-21	15-23	9	32	41	15	78	17	7	1	10	200
	FG % 1st Half: 18-29 62 1%	20	d balf 10	1-26 38	5% Ga	mer	28.55	5	0.9%						hadhall
	FG % 1st Half: 5-12 41.7%			2-9 22.			7-21		3.3%						ebounds
	FT % 1st Half: 12-19 63.2%	21	d half: 3	8-4 75.	0% Ga	me:	15-23	6	5.2%						3,1
			-												
	cials: Jeffrey Smith, Tyler Kumpf, hnical fouls: IU Kokomo-None. V														
	ndance: 1340	upuru	30 100110.												
	are by periods	1st		otal			Point		In Paint	Of		2nd hance	Fa		Bench
	Kokomo	18		40			Point	5	Paint 14	10		2 2	Bre		Bench 14
Valp	paraiso	53	25	78			VALF	0	32	15		5	ŝ		25
	FG - IUK 2nd-01:44. VALPO 2nd-03:									ore tie					
	est lead - IUK None, VALPO by 41 2r		6.							one tie ad cha			05.		
	led for 00:00. VALPO led for 38:26. G			01:00.											

### Game #2 Sunday, Nov. 15, 2015 Valpo 83, Iona 58

#### Official Basketball Box Score -- Game Totals -- Final Statistics Iona vs Valparaiso 11/15/15 1:30 p.m. at Valparaiso, Ind. (ARC)

11/15/15 1:30 p.m. at Valparaiso, Ind. (ARC) Iona 58 • 0-1 Total 3-Ptr



### Game #5 Thursday, Nov. 19, 2015 Valpo 89, Trinity Christian 42

Official Basketball Box Score -- Game Totals -- Final Statistics

Tri	inity Christian 42														
			Total	3-Ptr			oun								
u.	Player			FG-FGA				Tot	PF	TP	Α	TO	Blk	Stl	Min
24	Perry, Jordan	f	7-21	1-5	2-5	2	2	- 4	3	17	1	2	1	0	33
50	Garrett, Nari	с	1-7	0-0	0-0	2	2	- 4	2	2	1	1	1	0	22
21	Cantu, Christian	g	0-1	0-0	0-0	1	2	3	3	0	1	0	0	0	13
22	Jonkman, Caleb	g	3-9	3-7	1-2	0	2	2	3	10	2	- 4	0	1	29
23	Birgans, Myles	g	1-6	1-4	0-2	0	0	0	0	3	0	2	0	0	21
10	Tubbs, Ryan		1-1	0-0	0-1	2	2	- 4	1	2	6	3	0	1	23
20	Veldheer, Matt		0-1	0-1	0-0	0	0	0	0	0	0	0	0	0	2
30	Johnson, Aaron		0-3	0-3	0-0	0	0	0	2	0	0	0	0	2	8
32	Buffham, David		0-0	0-0	0-0	0	2	2	2	0	1	0	0	0	10
35	Austell, Zack		2-7	2-5	0-0	1	2	3	2	6	1	3	1	1	19
40	Zylstra, Tyler		0-1	0-0	0-0	1	0	1	0	0	0	0	0	0	2
45	Haan, Aaron		0-0	0-0	0-0	0	1	1	0	0	0	0	0	0	2
51	Brinks, Ben		1-1	0-0	0-2	1	2	3	4	2	0	0	0	0	16
	Team		16-58	7-25	3-12	2	2	4	22	42	13	15	3	5	200
	8FG % 1st Hall: 4-10 40.0%			-15 20.			7-25		8.0%						
/a	FT % 1st Hall: 3-7 42.9%						3-12		8.0% 5.0%					•	3
/a	FT % 1st Hall: 3-7 42.9%		id half: ( Total	0-5 0. 3-Ptr	0% Ga	ne: Rel	3-12 boun	25 ds	6.0%						
Va	FT % 1st Hall: 3-7 42.9%		id half: ( Total	0-5 0.	0% Ga	ne: Rel	3-12 boun	25 ds		TP	A	то	Bik	Sti	3 Min
u	FT % 1st Hall: 3-7 42.9% Iparaiso 89 • 5-0		id half: ( Total	0-5 0. 3-Ptr	0% Ga	ne: Rel	3-12 boun	25 ds	6.0%	TP 10	A 3	<u>T0</u>	Bik 0		3 Mir
15	FT % 1st Hall: 3-7 42.9% Iparaiso 89 • 5-0 Player	2r	Total	3-Ptr	0% Ga	ne: Rel Off	3-12 boun Def 3 7	25 ds Tot	0% PF	10 11	3 2			Stl	3 Mir 18
	FT % 1st Half: 3-7 42.9% Iparaiso 89 • 5-0 Player PETERS, Alec FERNANDEZ, Vashil CARTER, Keith	2r f	Total FG-FGA 5-8 5-6 2-4	3-Ptr FG-FGA 0-1 0-0 0-2	0% Ga FT-FTA 0-0 1-3 1-2	Rel Off 3 3 0	3-12 boun Def 3 7 5	25 ds Tot 6 10 5	PF 1 0	10 11 5	3 2 3	1 0 2	0 1 1	Stl 0 2 0	3 Mir 18 21
5 4 0	FT% 1st Half: 3-7 42.9% Iparaiso 89 • 5-0 Player PETERS, Alec FERNANDEZ, Vashil CARTER, Keith WALKER, Tevonn	2r f c	Total FG-FGA 5-8 5-6 2-4 3-4	3-Ptr FG-FGA 0-1 0-0 0-2 1-2	0% Ga FT-FTA 0-0 1-3 1-2 3-4	Rel Off 3 3 0 0	3-12 boun Def 3 7 5 3	25 ds Tot 6 10 5 3	PF 1 0 1 3	10 11 5 10	3 2 3 2	1 0 2 1	0 1 1 0	Sti 0 2 0	3 Mir 18 21 15 15
14 14 12 15	FT% 1st Half: 3-7 42.9% Iparaiso 89 • 5-0 Player PETERS, Alec FERNANDEZ, Vashil CARTER, Keith WALKER, Tervonn WALKER, Darien	2r f c g	Total FG-FGA 5-8 5-6 2-4 3-4 9-17	3-Ptr FG-FGA 0-1 0-0 0-2 1-2 1-7	FT-FTA 0-0 1-3 1-2 3-4 1-1	Rel Off 3 3 0 0	3-12 boun Def 3 7 5 3 9	25 ds Tot 6 10 5 3 10	PF 1 0 1 3 1	10 11 5 10 20	3 2 3 2 1	1 0 2 1	0 1 1 0 0	Stl 0 2 0 1	3 Mir 18 21 15 15 31
14 14 12 15	FT % 1st Half: 3-7 42.9% Iparaiso 89 • 5-0 PETERS, Alec FERNANDEZ, Vashil CARTER, Keith WALKER, Tevonn WALKER, Darien NICKERSON, E. Victor	2r c g g	Total FG-FGA 5-8 5-6 2-4 3-4 9-17 1-5	3-Ptr FG-FGA 0-1 0-0 0-2 1-2 1-7 0-2	0% Ga FT-FTA 0-0 1-3 1-2 3-4 1-1 3-4	Rel Off 3 3 0 0 1 2	3-12 boun Def 3 7 5 3 9 1	25 Tot 6 10 5 3 10 3	PF 1 0 1 3 1 3	10 11 5 10 20 5	3 2 3 2 1 2	1 0 2 1 1 3	0 1 1 0 0 0	Stl 0 2 0 1 1 0	3 Mir 18 21 15 15 31 21
5 4 2 5	PT % tat Hait: 3-7 42.9% Iparaiso 89 • 5-0 Piayer PETERS, Alec FERNANDEZ, Vashil CARTER, Keith WALKER, Tervonn WALKER, Darien NICKERSON, E. Victor JOSEPH, Max	2r c g g	Total FG-FGA 5-8 5-6 2-4 3-4 9-17 1-5 2-6	3-Ptr FG-FGA 0-1 0-0 0-2 1-2 1-7 0-2 1-4	FT-FTA 0-0 1-3 1-2 3-4 1-1 3-4 4-4	Rel Off 3 3 0 0 1 2 0	3-12 boun Def 3 7 5 3 9 1	25 Tot 6 10 5 3 10 3 10 3	PF 1 0 1 3 1 3 2	10 11 5 10 20 5 9	3 2 3 2 1 2 0	1 0 2 1 1 3 0	0 1 1 0 0 0 0	Stl 0 2 0 1 1 0	3 Mir 18 21 15 31 21 29
14 14 10 12 15 15	FT % 1st Hait: 3-7 42.9% Iparaiso 89 • 5-0 Player PETERS, Alec FERNANDEZ, Vashil CARTER, Keith WALKER, Tevonn NICKERSON, E. Victor JOSEPH, Max WILLIAMS, Lexus	2r c g g	Total FG-FGA 5-8 5-6 2-4 3-4 9-17 1-5 2-6 3-5	3-Ptr FG-FGA 0-1 0-0 0-2 1-2 1-7 0-2 1-4 1-3	63 FT-FTA 0-0 1-3 1-2 3-4 1-1 3-4 4-4 2-3	Rel Off 3 3 0 0 1 2 0 1 2	3-12 boun Def 3 7 5 3 9 1 1 1	25 Tot 6 10 5 3 10 3 10 3 12	PF 1 0 1 3 1 3 2 1	10 11 5 10 20 5 9 9	3 2 3 2 1 2 0 2	1 0 2 1 1 3 0 0	0 1 1 0 0 0 0 0	Sti 0 2 0 1 1 0 1	3 Mir 18 21 15 31 21 29 13
14 14 10 12 15 15 12	TT % 1st Hait 3-7 42.9% Iparaiso 89 • 5-0 Player PETERS, Alec FERNANDEZ, Vashil CARTER, Keith WALKER, Tavonn WALKER, Darien NICKERSON, E. Victor JOSEPH, Max WILLIAMS, Lavus DAVIDSON, Nick	2r c g g	Total FG-FGA 5-8 5-6 2-4 3-4 9-17 1-5 2-6 3-5 1-2	3-Ptr FG-FGA 0-1 0-0 0-2 1-2 1-7 0-2 1-4 1-3 0-0	63 FT-FTA 0-0 1-3 1-2 3-4 1-1 3-4 4-4 2-3 0-0	Rel Off 3 3 0 0 1 2 0 1 2 0 1 0	3-12 Doun Def 3 7 5 3 9 1 1 1 1	25 Tot 6 10 5 3 10 3 10 3 1 2 1	PF 1 0 1 3 1 3 2 1 1 1	10 11 5 10 20 5 9 9 2	3 2 3 2 1 2 0 2 1	1 0 2 1 1 3 0 0 0	0 1 1 0 0 0 0 0 0 0	Stl 0 2 0 1 1 1 1 2	3 Mir 18 21 15 31 21 29 13 12
14 14 10 12 15 15 15 12 13	FT % tat Hait 3-7 42.9% paratise 89 • 5-0 Player PETERS, Aloc FERNANDEZ, Vashil CARTER, Keith WALKER, Darion MICKERSON, E. Victor JOSEPH, Max WILLIAMS, Lexus DAVIDSON, Nick ADEKOYA, Judnil	2r c g g	Total FG-FGA 5-8 5-6 2-4 3-4 9-17 1-5 2-6 3-5 1-2 2-3	3-Ptr FG-FGA 0-1 0-0 0-2 1-2 1-7 0-2 1-4 1-3 0-0 0-0	FT-FTA 0-0 1-3 1-2 3-4 1-1 3-4 4-4 2-3 0-0 2-2	Rel Off 3 3 0 0 1 2 0 1 0 2	3-12 coun Def 3 7 5 3 9 1 1 1 1 1 1	25 ds Tot 6 10 5 3 10 3 10 3 1 2 1 3	PF 1 0 1 3 1 3 2 1 1 1 1	10 11 5 10 20 5 9 9 2 6	3 2 3 2 1 2 0 2 1 1	1 0 2 1 1 3 0 0 0 0	0 1 1 0 0 0 0 0 0 0 0 0 0	Sti 0 2 0 1 1 1 0 1 1 2 1	3 Mir 18 21 15 15 15 31 21 29 13 12 13
5 4 2 5 1 3 5 2	TT % tat Hair 3-7 42.9% paratise 88 • 5-0 Player PETERS, Alec FERNANDEZ, Vashil CARTER, Keith WALKER, Tevorn WALKER, Tevorn NICKERSON, E. Victor JOSEPH, Max WILLIAMS, Levus DAVIDSON, Nick ADEKOYA, Jubril LEVINGSTON SIMON, C.	2r c g g	Total FG-FGA 5-8 5-6 2-4 3-4 9-17 1-5 2-6 3-5 1-2	3-Ptr FG-FGA 0-1 0-0 0-2 1-2 1-7 0-2 1-4 1-3 0-0	63 FT-FTA 0-0 1-3 1-2 3-4 1-1 3-4 4-4 2-3 0-0	Rel Off 3 3 0 0 1 2 0 1 0 2 1	3-12 Def 3 7 5 3 9 1 1 1 1 3	25 ds Tot 6 10 5 3 10 3 10 3 1 1 2 1 3 4	PF 1 0 1 3 1 3 2 1 1 1	10 11 5 10 20 5 9 9 2	3 2 3 2 1 2 0 2 1	1 0 2 1 1 3 0 0 0	0 1 1 0 0 0 0 0 0 0	Stl 0 2 0 1 1 1 1 2	3 Mir 18 21 15 31 21 29 13 12
5 4 0 2 5 1 3 5 2 3	FT % 1st Hait 3-7 42.9% paraise 89 • 5-0 Player PETERS, Aloc FERNANDEZ, Vashil CARER, Darlen WALKER, Tevron WALKER, Darlen UNCKERSON, E. Victor JOSEPH, Max WILLIAMS, Levus DAVIDSON, Nick ADEKOYA, Judnil LEVINGSTON SIMON, C. Team	2r c g g	Total FG-FGA 5-8 5-6 2-4 3-4 9-17 1-5 2-6 3-5 1-2 2-3 1-2	3-Ptr FG-FGA 0-1 0-0 0-2 1-2 1-7 0-2 1-4 1-3 0-0 0-0 0-0	FT-FTA 0-0 1-3 1-2 3-4 1-1 3-4 4-4 2-3 0-0 2-2 0-0	Rel Off 3 3 0 0 1 2 0 1 2 0 1 0 2 1 1	3-12 Def 3 7 5 3 9 1 1 1 1 1 3 1 1 1 1 1 1 1 1 1 1	25 Tot 6 10 5 3 10 3 10 3 1 2 1 3 4 2	PF 1 0 1 3 1 3 2 1 1 1 1 2	10 11 5 10 20 5 9 9 9 2 6 2	3 2 3 2 1 2 0 2 1 1 1	1 0 2 1 1 3 0 0 0 0 1 0	0 1 1 0 0 0 0 0 0 0 0 0	Sti 0 2 0 1 1 1 1 2 1 0	3 Mir 18 21 15 31 22 13 12 13 12
5 4 2 5 1 3 5 2 3 0	TT % tat Hair 3-7 42.9% paratise 88 • 5-0 Player PETERS, Alec FERNANDEZ, Vashil CARTER, Keith WALKER, Tevorn WALKER, Tevorn NICKERSON, E. Victor OSEPH, Max WILLIAMS, Levus DAVIDSON, Nick ADEKOYA, Jubril LEVINGSTON SIMON, C.	2r f g g g g 2r 2r	Total FG-FGA 5-8 5-6 2-4 3-4 9-17 1-5 2-6 3-5 1-2 2-3 1-2 2-3 1-2 34-62 34-62 d hall: 19 dd hall: 19	3-Ptr FG-FGA 0-1 0-0 0-2 1-2 1-7 0-2 1-4 1-3 0-0 0-0	FT-FTA         0-0           1-3         1-2           3-4         1-1           3-4         2-3           4-4         2-3           0-0         2-2           0-0         2-2           0-0         2-2           0-0         2-2           0-0         2-2           0-0         2-3           17-23         6%           5%         Ga           5%         Ga	Rel Off 3 3 3 0 0 1 2 0 1 2 0 1 0 2 1 1 4 1 4 me:	3-12 Def 3 7 5 3 9 1 1 1 1 1 1 3 6 14-62 4-21	25 ds Tot 6 10 5 3 10 3 10 3 10 3 1 2 1 3 4 2 50 5 5 5 5 5 5 5 5 5 5 5 5 5 5 5 5 5	PF 1 0 1 3 1 3 2 1 1 1 1	10 11 5 10 20 5 9 9 2 6	3 2 3 2 1 2 0 2 1 1	1 0 2 1 1 3 0 0 0 0	0 1 1 0 0 0 0 0 0 0 0 0 0	Stl 0 2 0 1 1 0 1 1 2 1 0 9	3 Mir 18 21 15 15 15 15 15 15 15 15 15 15 15 15 15
5 4 2 5 2 3 0 3 6 1 3 5 2 3 0 3 6 1 3 6 1 3 6 1 3 5 2 3 0 1 3 6 1 3 1 3 1 3 1 3 1 3 1 3 1 3 1 3 1	TT % trike: 3-7 42.9% <b>Iparaiso 89 - 50</b> <b>Pistger</b> PETERS, Alac- PETERS, Alac- PETERS, Alac- PETERS, Alac- PETERS, Alac- PETERN, Keith WALKER, Tevonn WALKER, Tevonn WALKER, Tevonn WALKER, Darien NICKERSON, E. Vickor JOSEPH, Max WALKER, Crewonn WALKER, Darien MUCKERSON, E. Vickor JOSEPH, Max MULKER, Const. Science ADECOYA, Juhril LEVINGSTON SIMON, C. Team PG % triket: 1-10 10.0% PT % triket: 1-934 65.9% PT % % % % % % % % % % % % % % % % % % %	2r f c g g g g g g g g g g g g z r 2r 2r 2r 2r 2r 2r 2r	Total FG-FGA 5-8 5-6 2-4 3-4 9-17 1-5 2-6 3-5 1-2 2-3 1-2 2-3 1-2 34-62 34-62 3-62 3-63 3-62 3-63 3-62 3-63 3-62 3-63 3-62 3-63 3-63	3-Ptr FG-FGA 0-1 0-0 0-2 1-2 1-2 1-7 0-2 1-4 1-3 0-0 0-0 0-0 0-0 0-0 0-0 0-0 1-2 1-4 1-3 0-0 0-0 0-0 1-2 1-4 1-3 0-0 0-0 0-0 0-2 1-2 1-2 1-4 1-3 0-0 0-0 0-0 0-2 1-2 1-4 1-3 0-0 0-0 0-0 0-2 1-2 1-4 1-3 0-0 0-0 0-0 0-2 1-4 1-3 0-0 0-0 0-0 0-2 1-4 1-3 0-0 0-0 0-0 0-0 0-2 1-4 1-3 0-0 0-0 0-0 0-0 0-0 0-0 0-0 0	FT-FTA         0-0           1-3         1-2           3-4         1-1           3-4         2-3           4-4         2-3           0-0         2-2           0-0         2-2           0-0         2-2           0-0         2-2           0-0         2-2           0-0         2-3           17-23         6%           5%         Ga           5%         Ga	Rel Off 3 3 3 0 0 1 2 0 1 2 0 1 2 1 1 1 4 1 4	3-12 Def 3 7 5 3 9 1 1 1 1 1 1 3 6 14-62 4-21	25 ds Tot 6 10 5 3 10 3 10 3 10 3 1 2 1 3 4 2 50 5 5 5 5 5 5 5 5 5 5 5 5 5 5 5 5 5	PF 1 0 1 3 1 1 3 2 1 1 1 2 16 18% 10% 8.9%	10 11 5 10 20 5 9 9 9 2 6 2 89	3 2 3 2 1 2 0 2 1 1 1 1 1 18	1 0 2 1 1 3 0 0 0 1 0 9	0 1 1 0 0 0 0 0 0 0 2	Stil 0 2 0 1 1 1 1 2 1 0 9	3 Min 18 21 15 15 15 15 15 15 15 15 15 15 15 15 15
5 4 5 5 5 3 5 2 3 0 3 6 6 1 3 5 2 3 0 3 6 6 1 3 5 2 3 0 3 6 1 3 5 2 3 0 3 6 1 3 5 2 3 0 1 3 5 5 2 3 0 1 3 5 5 1 3 5 5 5 1 3 5 1 5 5 1 5 1 5 5 1 5 1	PTTS tarthes: 3-7 42.9% Iparaiso 89 - 50 Player PETERS, Alac PETERS,	2r f c g g g g g g g g g g g g g g g s t les, l i	Total         FG-FGA           FG-FGA         5-8           5-8         5-6           2-4         3-4           9-17         1-5           2-6         3-4           1-5         2-6           3-462         3-462           34-62         3-462           34-62         3-462           3-462         3-462           2-3         3-462           3-462         3-462           2-3         3-462           3-462         3-462           2-3         3-462           3-462         3-462           3-462         3-462           3-462         3-462           3-462         3-462           3-462         3-462           3-462         3-462           3-462         3-462           3-462         3-462           3-462         3-462           3-462         3-462           3-462         3-462           3-462         3-462           3-462         3-462           3-462         3-462           3-462         3-462           3-462         3-462	3-Ptr FG-FGA 0-1 0-0 0-2 1-7 0-2 1-7 0-2 1-7 0-2 1-7 0-2 1-7 0-2 1-7 0-2 1-7 0-2 1-7 0-2 1-7 0-0 0-0 0-0 0-2 1-7 0-2 1-7 0-2 1-7 0-2 1-7 0-2 1-7 0-2 1-7 0-2 1-7 0-2 1-7 0-2 1-7 0-0 0-0 0-0 0-2 1-7 0-2 1-7 0-0 0-0 0-2 1-7 0-2 1-7 0-2 1-7 0-2 1-7 0-2 1-7 0-2 1-7 0-2 1-7 0-2 1-7 0-0 0-0 0-0 0-2 1-7 0-2 1-7 0-2 1-7 0-2 1-7 0-0 0-0 0-0 0-0 0-2 1-7 0-0 0-0 0-0 0-2 1-7 0-0 0-0 0-0 0-0 0-0 0-0 0-2 1-7 0-0 0-0 0-0 0-0 0-0 0-0 0-0 0	FT-FTA         0-0           1-3         1-2           3-4         1-1           3-4         2-3           4-4         2-3           0-0         2-2           0-0         2-2           0-0         2-2           0-0         2-2           0-0         2-2           0-0         2-3           17-23         6%           5%         Ga           5%         Ga	Rel Off 3 3 3 0 0 1 2 0 1 2 0 1 2 1 1 1 4 1 4	3-12 Def 3 7 5 3 9 1 1 1 1 1 1 3 6 14-62 4-21	25 ds Tot 6 10 5 3 10 3 10 3 11 2 1 3 4 2 50 56 19 73	PF 1 0 1 3 3 1 1 1 1 1 2 1 1 1 1 2 1 1 1 1 1 2 1 1 1 1 1 2 1 1 1 1 2 1 1 1 1 1 3 2 1 1 1 1	10 11 5 10 20 5 9 9 9 2 6 2	3 2 3 2 1 2 0 2 1 1 1 1 1 1 8	1 0 2 1 1 3 0 0 0 0 1 0	0 1 1 0 0 0 0 0 0 0 0 2	Stl 0 2 0 1 1 1 2 1 0 9 9	3 Mir 18 21 15 15 31 21 29 13 12 13 12 200 Deadba Reboun 1
# 5 4 0 2 5 5 1 3 5 2 3 0 0 3 6 fin fin fin fin fin fin fin fin fin fin	TT % trainer: 3-7         42.9%           lparaiso 89 - 50         Filiger           PETERS, Alac.         Filiger           CARTER, Keith         WALKER, Toreon           WALKER, Tervon         WALKER, Lewis           DAVIDSON, Nick.         Lewis           DAVIDSON, Nick.         Lewis           DAVIDSON, Nick.         Lewis           DAVIDSON, Nick.         Totals           DOS In their 1-104.         55.0%           PT % trahat: 1-104.         55.0%           PT % trahat: 1-104.         55.0%           PT % trahat: 1-101.00%         100.0%           PT % trahat: 1-101.00%         Statester: None           Inical width         Lewis           Provide: Richard Chard, Mat Monaliner: 142         Statester: The Statester None           Inical width Chardster         Inical width Chardster	2r f c g g g g g g g g g g g g z r 2r 2r 2r 2r 2r 2r 2r	Total           FG-FGA           5-8           5-6           2-4           3-4           9-17           1-5           2-6           3-4           9-17           1-5           2-6           3-4           9-17           1-5           2-6           1-2           2-3           1-2           34-62           ub halt:           14 dhalt:           34-62           Cendal Sm           paraiso-Nc           2ad           15	3-Ptr FG-FGA 0-1 0-0 0-2 1-2 1-2 1-7 0-2 1-4 1-3 0-0 0-0 0-0 0-0 0-0 0-0 0-0 1-2 1-4 1-3 0-0 0-0 0-0 1-2 1-4 1-3 0-0 0-0 0-0 0-2 1-2 1-2 1-4 1-3 0-0 0-0 0-0 0-2 1-2 1-4 1-3 0-0 0-0 0-0 0-2 1-2 1-4 1-3 0-0 0-0 0-0 0-2 1-4 1-3 0-0 0-0 0-0 0-2 1-4 1-3 0-0 0-0 0-0 0-0 0-2 1-4 1-3 0-0 0-0 0-0 0-0 0-0 0-0 0-0 0	FT-FTA         0-0           1-3         1-2           3-4         1-1           3-4         2-3           4-4         2-3           0-0         2-2           0-0         2-2           0-0         2-2           0-0         2-2           0-0         2-2           0-0         2-3           17-23         6%           5%         Ga           5%         Ga	Rel Off 3 3 3 0 0 1 2 0 1 2 0 1 2 1 1 1 4 1 4	3-12 Def 3 7 5 3 9 1 1 1 3 6 4-62 4-62 1 7-23	25 dls Tot 6 10 5 3 10 3 12 1 3 4 2 50 56 56 56 56 56 56 56 56 56 56 56 56 56	PF 1 0 1 3 3 1 1 3 2 1 1 1 2 1 1 1 2 1 1 1 2 1 1 1 2 1 1 1 2 1 1 1 2 1 1 1 2 1 1 1 2 1 1 1 1 2 1	10 11 5 10 20 5 9 9 2 6 2 89	3 2 3 2 1 2 0 2 1 1 1 1 1 18	1 0 2 1 1 3 0 0 0 0 1 0 9 9	0 1 1 0 0 0 0 0 0 0 0 2	Sti 0 2 0 1 1 1 0 1 1 2 1 0 9	3 Mir 18 21 15 15 31 21 29 13 12 200 200 Deadbic Reboun



# **Men's Basketball Game Notes**

Contact: AARON LEAVITT Aaron.Leavitt@valpo.edu

Office: 219.464.6953 Cell: 219.476.6680 www.valpoathletics.com

Valpo Sports Media Relations Athletics-Recreation Center 1009 Union Street Valparaiso IN 46383

### Game #6 Sunday, Nov. 21, 2015 #25/rv Oregon 73, Valpo 67

Baekothall Box Score -- Game Totale -- Final Statistic

Va	Iparaiso 67 • 5-1														
			Total	3-Ptr			boun								
44	Player		FG-FGA	FG-FGA	FT-FTA	Off	Def	Tot	PF	TP	Α	TO	Blk	Stl	Mir
25	PETERS, Alec	f	4-9	3-7	2-3	1	2	3	2	13	2	3	0	1	35
14	FERNANDEZ, Vashil	с	1-4	0-0	0-0	3	- 4	7	4	2	0	0	4	0	2
00	CARTER, Keith	9	3-9	1-5	1-1	3	- 4	7	4	8	2	2	1	1	3
02	WALKER, Tevonn	9	6-13	2-7	0-0	1	2	3	2	14	2	1	0	0	31
05	WALKER, Darien	g	3-9	3-7	2-2	0	- 4	- 4	2	11	1	2	0	3	2
01	NICKERSON, E. Victor		0-1	0-1	0-0	0	0	0	2	0	0	2	0	0	1
03	JOSEPH, Max		0-0	0-0	0-0	0	0	0	1	0	1	1	0	0	1
11	HAMMINK, Shane		5-11	0-4	0-0	0	3	3	1	10	4	4	0	1	2
23	ADEKOYA, Jubril		4-4	1-1	0-0	1	1	2	3	9	0	1	0	0	23
_	Team					1	1	2							
	Totals		26-60	10-32	5-6	10	21	31	21	67	12	16	5	6	20
	egon 73 • 4-0														
Or	egon 73 • 4-0		Total	3-Ptr		Rel	boun	ds							
Or	Player				FT-FTA		boun Def		PF	TP	A	то	Blk	Stl	Mi
		f			FT-FTA 7-7				PF 3	TP 13	A 3	<u>TO</u> 2	Blk 0	Stl	
	Player	f	FG-FGA	FG-FGA		Off	Def	Tot						2	3
## 23	Player Cook, Elgin		FG-FGA 3-9	FG-FGA 0-2	7-7	Off 1	Def 3	Tot 4 13 9	3 3 0	13 26 3	3	2	0 0 3	2 1 2	3
23 24	Player Cook, Elgin Brooks, Dillon	f	FG-FGA 3-9 12-24	FG-FGA 0-2 0-3	7-7 2-2	Off 1 8	Def 3 5	Tot 4 13	3	13 26	3 0	2	0	2	34
23 24 25	Player Cook, Elgin Brooks, Dillon Boucher, Chris	f c	FG-FGA 3-9 12-24 0-5	FG-FGA 0-2 0-3 0-1	7-7 2-2 3-5	Off 1 8 1	Def 3 5 8	Tot 4 13 9	3 3 0	13 26 3	3 0 1	2 3 1	0 0 3	2 1 2 0 2	34 31 32
23 24 25 02	Player Cook, Elgin Brooks, Dillon Boucher, Chris Benson, Casey	f c g	FG-FGA 3-9 12-24 0-5 2-4	FG-FGA 0-2 0-3 0-1 1-2	7-7 2-2 3-5 1-4	Off 1 8 1 0	Def 3 5 8 1	Tot 4 13 9	3 3 0 3	13 26 3 6	3 0 1 4	2 3 1 0	0 0 3 0	2 1 2 0 2 2	34 31 32 34 34
23 24 25 02 05	Player Cook, Elgin Brooks, Dillon Boucher, Chris Benson, Casey Dorsey, Tyler	f c g	FG-FGA 3-9 12-24 0-5 2-4 7-9	FG-FGA 0-2 0-3 0-1 1-2 3-4	7-7 2-2 3-5 1-4 4-5	Off 1 8 1 0	Def 3 5 8 1 4	Tot 4 13 9 1 5 1 0	3 3 0 3 1 1 0	13 26 3 6 21 0 4	3 0 1 4	2 3 1 0 4	0 3 0 0 0 0	2 1 2 0 2 2 0	Mi 34 35 34 35 35 35 35 35 35 35 35 35 35 35 35 35
23 24 25 02 05 00	Player Cook, Elgin Brooks, Dillon Boucher, Chris Benson, Casey Dorsey, Tyler Benjamin, Dwayne Small, Kendall Manuel, Trevor	f c g	FG-FGA 3-9 12-24 0-5 2-4 7-9 0-5	FG-FGA 0-2 0-3 0-1 1-2 3-4 0-3	7-7 2-2 3-5 1-4 4-5 0-0	Off 1 8 1 0 1 0 0 0 0	Def 3 5 8 1 4 1 0 1	Tot 4 13 9 1 5 1 0 1	3 3 0 3 1 1 0 0	13 26 3 6 21 0 4 0	3 0 1 4 1 0 0 0	2 3 1 0 4 0 3 0	0 3 0 0 0 0 0	2 1 2 0 2 2 0 0	3/ 3/ 3/ 3/ 3/ 1/ 1/
23 24 25 02 05 00 21	Player Cook, Elgin Brooks, Dillon Boucher, Chris Benson, Casey Dorsey, Tyler Benjamin, Dwayne Small, Kendall Manuel, Trevor Sorkin, Roman	f c g	FG-FGA 3-9 12-24 0-5 2-4 7-9 0-5 2-2	FG-FGA 0-2 0-3 0-1 1-2 3-4 0-3 0-0	7-7 2-2 3-5 1-4 4-5 0-0 0-1	Off 1 8 1 0 1 0 0 0 0 0	Def 3 5 8 1 4 1 0 1 0	Tot 4 13 9 1 5 1 0 1 0	3 3 0 3 1 1 0	13 26 3 6 21 0 4	3 0 1 4 1 0 0	2 3 1 0 4 0 3	0 3 0 0 0 0	2 1 2 0 2 2 0	34 31 34 34 35 35 35 35 35 35 35 35 35 35 35 35 35
23 24 25 02 05 00 21 35	Player Cook, Elgin Brooks, Dillon Boucher, Chris Benson, Casey Dorsey, Tyler Benjamin, Dwayne Smail, Kendali Manuel, Trevor Sorkin, Roman Team	f c g	FG-FGA 3-9 12-24 0-5 2-4 7-9 0-5 2-2 0-0 0-0 0-0	FG-FGA 0-2 0-3 0-1 1-2 3-4 0-3 0-0 0-0 0-0 0-0	7-7 2-2 3-5 1-4 4-5 0-0 0-1 0-0 0-1 0-0 0-0	Off 1 8 1 0 1 0 0 0 0 0 3	Def 3 5 8 1 4 1 0 1 0 1	Tot 4 13 9 1 5 1 0 1 0 4	3 3 0 3 1 1 0 0 0	13 26 3 6 21 0 4 0 0	3 0 1 4 1 0 0 0 0	2 3 1 0 4 0 3 0 0	0 3 0 0 0 0 0 0 0	2 1 2 2 2 0 0 0	34 38 34 34 34 31 11
23 24 25 02 05 00 21 35	Player Cook, Elgin Brooks, Dillon Boucher, Chris Benson, Casey Dorsey, Tyler Benjamin, Dwayne Small, Kendall Manuel, Trevor Sorkin, Roman	f c g	FG-FGA 3-9 12-24 0-5 2-4 7-9 0-5 2-2 0-0	FG-FGA 0-2 0-3 0-1 1-2 3-4 0-3 0-0 0-0	7-7 2-2 3-5 1-4 4-5 0-0 0-1 0-0	Off 1 8 1 0 1 0 0 0 0 0	Def 3 5 8 1 4 1 0 1 0	Tot 4 13 9 1 5 1 0 1 0	3 3 0 3 1 1 0 0 0	13 26 3 6 21 0 4 0	3 0 1 4 1 0 0 0	2 3 1 0 4 0 3 0	0 3 0 0 0 0 0	2 1 2 0 2 2 0 0	34 38 34 34 34 31 11
23 24 25 02 05 00 21 35 41	Player Cook, Elgin Brooks, Dillon Boucher, Chris Benson, Casey Dorsey, Tyler Benjamin, Dwayne Smail, Kendali Manuel, Trevor Sorkin, Roman Team	f g g	FG-FGA 3-9 12-24 0-5 2-4 7-9 0-5 2-2 0-0 0-0 0-0	FG-FGA 0-2 0-3 0-1 1-2 3-4 0-3 0-0 0-0 0-0 0-0 4-15	7-7 2-2 3-5 1-4 4-5 0-0 0-1 0-0 0-0 0-0 17-24	Off 1 8 1 0 1 0 0 0 0 0 3	Def 3 5 8 1 4 1 0 1 0 1 24	Tot 4 13 9 1 5 1 0 1 0 4 38	3 3 0 3 1 1 0 0 0	13 26 3 6 21 0 4 0 0	3 0 1 4 1 0 0 0 0	2 3 1 0 4 0 3 0 0	0 3 0 0 0 0 0 0 0	2 1 2 0 2 2 0 0 0 0 9	34 38 33 33 33 33 31 11 4 4 33 33 33 33 33 33 33 33 33 33 34 34
23 24 25 02 05 00 21 35 41	Player Cook, Elgin Brooks, Dillon Boucher, Chris Benson, Casey Dorsey, Tyler Benjarnin, Dwayne Small, Kendal Manuel, Trevor Sorkin, Roman Team Totals	f g g 2r	FG-FGA 3-9 12-24 0-5 2-4 7-9 0-5 2-2 0-0 0-0 26-58 ad half: 15	FG-FGA 0-2 0-3 0-1 1-2 3-4 0-3 0-0 0-0 0-0 0-0 4-15	7-7 2-2 3-5 1-4 4-5 0-0 0-1 0-0 0-0 0-0 17-24 0% Gar	Off 1 8 1 0 1 0 0 0 0 0 3 14 me: 2	Def 3 5 8 1 4 1 0 1 0 1 24	Tot 4 13 9 1 5 1 0 1 0 4 38 4	3 3 0 3 1 1 0 0 0 0	13 26 3 6 21 0 4 0 0	3 0 1 4 1 0 0 0 0	2 3 1 0 4 0 3 0 0	0 3 0 0 0 0 0 0 0	2 1 2 0 2 2 0 0 0 0 9	34 38 34 33 34 35 34 35 34 35 45 45 45 45 45 45 45 45 45 45 45 45 45
23 24 25 02 05 00 21 35 41	Player Cook, Elgin Brooks, Dillon Boucher, Chris Benson, Casey Dorsey, Tvler Benjamin, Dwayne Small, Kendal Manuel, Trevor Sorkin, Roman Team Totals Fo's tst Hait: 11-28 39.3%	f c g g 2r 2r 2r	FG-FGA 3-9 12-24 0-5 2-4 7-9 0-5 2-2 0-0 0-0 0-0 26-58 nd halt: 15 nd halt: 15	FG-FGA 0-2 0-3 0-1 1-2 3-4 0-3 0-0 0-0 0-0 0-0 4-15 i-30 50.0	7-7 2-2 3-5 1-4 4-5 0-0 0-1 0-0 0-0 0-0 17-24 0% Gam	Off 1 8 1 0 1 0 0 0 0 0 3 14 me: 2	Def 3 5 8 1 4 1 0 1 0 1 24 26-58 4-15	Tot 4 13 9 1 5 1 0 1 0 1 0 4 38 4 2	3 3 1 1 0 0 0 0 11	13 26 3 6 21 0 4 0 0	3 0 1 4 1 0 0 0 0	2 3 1 0 4 0 3 0 0	0 3 0 0 0 0 0 0 0	2 1 2 0 2 2 0 0 0 0 9	34 38 33 31 33 31 31 4 33 31 31 31 31 31 31 31 31 31 31 31 31
23 24 25 02 05 00 21 35 41	Player Cook, Elgin Brocks, Dillon Boucher, Chris Benson, Casey Dorsey, Tyler Benjamin, Dwayne Small, Kendal Manuel, Trevor Small, Kendal Manuel, Trevor Small, Kendal Manuel, Trevor Sofkin, Roman Team Totals	f c g q q 2r 2r 2r 2r	FG-FGA 3-9 12-24 0-5 2-4 7-9 0-5 2-2 0-0 0-0 0-0 26-58 ad hall: 15 ad hall: 3 ad hall: 7	FG-FGA 0-2 0-3 0-1 1-2 3-4 0-3 0-0 0-0 0-0 0-0 0-0 4-15 	7-7 2-2 3-5 1-4 4-5 0-0 0-1 0-0 0-0 0-0 17-24 0% Gam	Off 1 8 1 0 1 0 1 0 0 0 0 0 0 0 0 1 1 4 ne: 2 ne: 2 ne: 2 1 0 0 0 0 0 0 0 0 0 0 0 0 0	Def 3 5 8 1 4 1 0 1 0 1 24 26-58 4-15	Tot 4 13 9 1 5 1 0 1 0 1 0 4 38 4 2	3 3 1 1 0 0 0 0 11 4.8% 8.7%	13 26 3 6 21 0 4 0 0	3 0 1 4 1 0 0 0 0	2 3 1 0 4 0 3 0 0	0 3 0 0 0 0 0 0 0	2 1 2 0 2 2 0 0 0 0 9	3 3 3 3 3 3 3 3 1 1 20 Deadt
23 24 25 02 05 00 21 35 41 35 41 35	Player Cook, Elgin Brooks, Dilon Boucher, Chris Benson, Casey Dorsev, Tyler Benjamin, Dwayne Small, Kendal Manuel, Trevor Small, Kendal Manuel, Casey Manuel, Casey	f g g g g g g g g r 2r 2r 2r 2r 2r 2r	FG-FGA 3-9 12-24 0-5 2-4 7-9 0-5 2-2 0-0 0-0 0-0 26-58 nd halt: 15 nd halt: 3 nd halt: 7 k Batsell	FG-FGA 0-2 0-3 0-1 1-2 3-4 0-3 0-0 0-0 0-0 0-0 0-0 4-15 	7-7 2-2 3-5 1-4 4-5 0-0 0-1 0-0 0-0 0-0 17-24 0% Gam	Off 1 8 1 0 1 0 1 0 0 0 0 0 0 0 0 1 1 4 ne: 2 ne: 2 ne: 2 1 0 0 0 0 0 0 0 0 0 0 0 0 0	Def 3 5 8 1 4 1 0 1 0 1 24 26-58 4-15	Tot 4 13 9 1 5 1 0 1 0 1 0 4 38 4 2	3 3 1 1 0 0 0 0 11 4.8% 8.7%	13 26 3 6 21 0 4 0 0	3 0 1 4 1 0 0 0 0	2 3 1 0 4 0 3 0 0	0 3 0 0 0 0 0 0 0	2 1 2 0 2 2 0 0 0 0 9	34 38 34 33 34 35 34 35 34 35 45 45 45 45 45 45 45 45 45 45 45 45 45
23 24 25 02 05 00 21 35 41 35 41 35 41 35 41	Payer Cook, Elgin Brocks, Dillon Boucher, Chris Benson, Casey Dorsey, Tyler Bonall, Koal Manuel, Trevor Sorkin, Roman Team Totals FG % tri Hait: 11-28 39.5% FG % tri Hait: 10-5 68.7%	f g g g r 2r 2r 2r 2r gon-	FG-FGA 3-9 12-24 0-5 2-4 7-9 0-5 2-2 0-0 0-0 26-58 ad hall: 15 d hall: 3 ad hall: 7 k Batsell None.	FG-FGA 0-2 0-3 0-1 1-2 3-4 0-3 0-0 0-0 0-0 0-0 4-15 i-30 50,1 10 30,0 9 77,1	7-7 2-2 3-5 1-4 4-5 0-0 0-1 0-0 0-0 0-0 17-24 0% Gam	Off 1 8 1 0 1 0 1 0 0 0 0 0 0 0 0 1 1 4 ne: 2 ne: 2 ne: 2 1 0 0 0 0 0 0 0 0 0 0 0 0 0	Def 3 5 8 1 4 1 0 1 0 1 24 26-58 4-15	Tot 4 13 9 1 5 1 0 1 0 1 0 4 38 4 2	3 3 0 3 1 1 1 0 0 0 0 1 1 1 1 4.8% 8.7% 0.8%	13 26 3 6 21 0 4 0 0 73	3 0 1 4 1 0 0 0 0 9	2 3 1 0 4 0 3 0 0 0	0 0 3 0 0 0 0 0 0 0 3	2 1 2 2 0 0 0 9	34 38 34 33 34 35 34 35 34 35 45 45 45 45 45 45 45 45 45 45 45 45 45
23 24 25 02 05 00 21 35 41 35 41 35 41 30 Diffit Teck	Pager Cock, Elpin Bouchar, Chris Benson, Caley Darser, Chris Bengarim, Dwayne Small, Kandal Manuel, Treor Sorkin, Roman Tealan Totala Grös Ist et al. 1:20 Grös Ist et al. 1:20 G	f c g g g t Ric gon- Ist	FG-FGA 3-9 12-24 0-5 2-4 7-9 0-5 2-2 0-0 0-0 0-0 26-58 ad hall: 15 ad hall: 3 ad hall: 7 & Batsell None. 2nd Tr	FG-FGA 0-2 0-3 0-1 1-2 3-4 0-3 0-0 0-0 0-0 0-0 4-15 i-30 500 10 300 -9 770 500 10 300 10 300 10 9 770 10 10 10 10 10 10 10 10 10 10 10 10 10	7-7 2-2 3-5 1-4 4-5 0-0 0-1 0-0 0-0 0-0 17-24 0% Gam	Off 1 8 1 0 1 0 1 0 0 0 0 0 0 0 0 1 1 4 ne: 2 ne: 2 ne: 2 1 0 0 0 0 0 0 0 0 0 0 0 0 0	Def 3 5 8 1 4 1 0 1 0 1 24 26-58 4-15	Tot 4 13 9 1 5 1 0 1 0 4 38 4 2 7	3 3 1 1 0 0 0 0 11 4.8% 8.7%	13 26 3 6 21 0 4 0 0	3 0 1 4 1 0 0 0 0 9	2 3 1 0 4 0 3 0 0	0 0 0 0 0 0 0 3	2 1 2 2 0 0 0 9	34 38 38 38 38 38 38 38 38 38 38 38 38 38
23 24 25 02 05 00 21 35 41 35 41 35 41 35 41 30 Diffic Teck Aute Sco	Player Cook, Elgin Boods, Dillon Boucher, Chris Banson, Casey Darsen, Yiker Benjamin, Dawyne Smail, Kothal Chris Benjamin, Dawyne Smail, Kothal Chris Sandar, Kothal Chris Chr	f g g g r 2r 2r 2r 2r gon-	FG-FGA           3-9           12-24           0-5           2-4           7-9           0-5           2-2           0-0           2-6-58           od hall:           12           12           0-0           2-6-58           od hall:           3-2           26-58	FG-FGA 0-2 0-3 0-1 1-2 3-4 0-3 0-0 0-0 0-0 0-0 4-15 i-30 50,1 10 30,0 9 77,1	7-7 2-2 3-5 1-4 4-5 0-0 0-1 0-0 0-0 0-0 17-24 0% Gam	Off 1 8 1 0 1 0 1 0 0 0 0 0 0 0 0 1 1 4 ne: 2 ne: 2 ne: 2 1 0 0 0 0 0 0 0 0 0 0 0 0 0	Def 3 5 8 1 4 1 0 1 0 1 24 28-58 4-15 17-24	Tot 4 13 9 1 5 1 0 1 0 4 38 4 2 7 5 5 5 5 5 5 5 5 7 5 5 5 5 5 5 5 5 5 5 5 5 5	3 3 0 3 1 1 1 0 0 0 0 11 11 4.8% 6.7% 5.0.8%	13 26 3 6 21 0 4 0 0 73	3 0 1 4 1 0 0 0 0 0 9	2 3 1 0 4 0 3 0 0 1 3 13	0 0 0 0 0 0 0 3	2 1 2 2 0 0 0 0 9 9	34 38 34 33 34 35 34 35 34 35 45 45 45 45 45 45 45 45 45 45 45 45 45

Game #9

Thursday, Dec. 3, 2015

### Game #7 Tuesday, Nov. 23, 2015 Valpo 63, Oregon State 57

### Official Basketball Box Score – Game Totals – Final Statistics Valparaiso vs Oregon State 11/24/15 6:00 PM at Corvallis, Ore. (Gill Coliseum) Valparaiso 63 • 6-1 Player FERNANDEZ, Vashil FERNANDEZ, Vashil ZPETERS, Alec CARTER, Keith WALKER, Tayonn WALKER, Tayonn WALKER, Tayonn WALKER, Tayonn WALKER, Tayonn WALKER, Tayonn MAIMINK, Shane ADEKOYA, Jubril Team FG-FGA FG-FGA FT-FTA Off Def Tot PF TP A TO Blk Stl Min Team FG % 1st Hall: 14-30 46.7% 2nd hall: 7-21 33.3% Game: 21-51 41.2% 3FG % 1st Hall: 4-9 44.4% 2nd hall: 0-7 0.0% Game: 4-16 25.0% FT % 1st Hall: 2-4 50.0% 2nd hall: 15-19 78.9% Game: 17-23 73.9% Deadball Rebounds Oregon State 57 • 4-1 Player Eubanks, Drew Schaftenaar, Olaf Paytonil, Gary Duvivier, Malcolm Morris-Walker, Langs Thompson Jr, Stephen Tinkle, Tres Bruce, Derrick Mrdiave Cheikh N'diaye, Cheikh Rakocevic, Gliforije Team 21-56 4-13 11-17 8 22 30 19 57 7 12 6 7 200 FG % 1st Hall: 9-27 33.3% 2nd hall: 12-29 41.4% Game: 21-56 37.5% 3FG % 1st Hall: 1-6 16.7% 2nd hall: 37 42.9% Game: 4-13 30.8% FT % 1st Hall: 1-6 16.7% 2nd hall: 5-7 62.0% Game: 11-17 64.7% Deadball Rebounds Officials: Randy McCall, Bob Staffen, Kevin Brill Technical fouls: Valparaiso-None. Oregon State-None. Attendance: 5235 Score by periods 1st 2nd Total Valparaiso 34 29 63 Oregon State 25 32 57 In Off 2nd Fast Points Paint T/O Chance Break Bench VALPO 32 12 4 2 28 OSU 30 12 7 6 20 Last FG - VALPO 2nd-05:05, OSU 2nd-00:09. Largest lead - VALPO by 17 2nd-12:28, OSU by 2 1st-14:22. VALPO led for 35:06, OSU led for 02:21, Game was tied for 02:15. Score tied - 0 times. Lead changed - 7 times

### Game #10 Wednesday, Dec. 9, 2015 Valpo 69, Indiana State 63

### Official Basketball Box Score -- Game Totals -- Final Statistics Valparaiso vs Indiana State 12/09/15 7:05 pm at Hulman Center

	paraiso 69 • 8-2		Total	3-Ptr		Ro	houn	de							
	Player		FG-EGA		FT-FTA			Tot	PF	трl	A	то	Blk	St	Mir
00	CARTER, Keith		2-9	2-6	1-2	0	0	0	3	7	2	2	0	2	25
01	NICKERSON, E. Victo	r •	3-9	1-2	8-11	0	7	7	2	15	1	1	0	2	
05	WALKER, Darien		4-8	0-3	4-6	0	3	3	2	12	0	0	0	1	28
14	FERNANDEZ, Vashil		0-1	0-0	2-3	1	5	6	5	2	0	1	2	0	
25	PETERS Alec		4-12	3-7	4-6	1	10	11	3	15	0	4	0	2	36
25 03	JOSEPH, Max		0-0	0-0	0-0	0	0	0	0	0	0	0	0	0	
10	SKARA, David		4-6	2-3	2-2	1	0	1	1	12	1	0	1	1	2
11	HAMMINK, Shane		2-3	0-0	0-0	1	2	3	3	4	2	2	0	1	1
23	ADEKOYA, Jubril		0-1	0-0	2-2	1	2	3	0	2	2	1	0	0	1
25	Team		0-1	0-0	2-2	3	2	5	0	- 4	- 2		0	0	
-	Totals		19-49	8-21	23-32	8	31	39	19	69	8	11	3	9	20
	TUIdia		10-40	0-21	20-02	0	51	29	10	091	0		5	9	20
	FG % 1st Half: 12-28 42.			-21 33.3		me:			8.8%						Dead
	FG % 1st Half: 5-10 50.			-11 27.3		me:			B.1%					F	Rebou 5
	FT % 1st Half: 2-3 66.	/% 2r	id half: 21	1-29 72.4	4% Gai	me: 3	z3-32	7	1.9%						ь
Ind	iana State 63 • 3-5														
	ana otato 33 - 3-3		Total	3-Ptr		Ro	houn	de							
	Discuss			FG-FGA	CT CTA			Tot	PF	трl		то	Dill.	St	
	Player										A			31	
00	Clemons, Everett		1-4	0-0	0-0	2	4	6	3	2	2	1	0		2
01	Smith, Khristian		0-5	0-1	6-10	0	4	4	4	6	3	3	0	0	3
	Brown, Devonte		1-7	0-2	2-3	2	6	8	4	- 4	3	5	0	2	3
11 30	Van Scyoc, Matt	•	6-11	5-8	3-6	1	4	5	3	20	1	0	0	1	
30 34	Van Scyoc, Matt Murphy, Brandon		6-11 1-4	0-0	2-2	3	0	3	4	4	0	2	1	1	1
30 34 04	Van Scyoc, Matt Murphy, Brandon Scott, Brenton		6-11 1-4 7-15	0-0 2-6	2-2 0-0	3 1	0	3 4	4	4 16	0	2	1	1	1:
30 34 04 12	Van Scyoc, Matt Murphy, Brandon Scott, Brenton Bunschoten, Niels		6-11 1-4 7-15 2-2	0-0 2-6 1-1	2-2 0-0 0-0	3 1 0	030	3 4 0	4 2 4	4 16 5	0300	2 1 0	1	1 0 0	1:
30 34 04 12 20	Van Scyoc, Matt Murphy, Brandon Scott, Brenton Bunschoten, Niels Prusator, Grant		6-11 1-4 7-15 2-2 0-3	0-0 2-6 1-1 0-3	2-2 0-0 0-0 0-0	3 1 0	0 3 0 1	3 4 0 1	4 2 4 0	4 16 5 0	030000000000000000000000000000000000000	2 1 0 0	1 1 1 0	1 0 0	1:
30 34 04 12 20	Van Scyoc, Matt Murphy, Brandon Scott, Brenton Bunschoten, Niels Prusator, Grant Burnett, Brandon		6-11 1-4 7-15 2-2 0-3 1-3	0-0 2-6 1-1 0-3 0-1	2-2 0-0 0-0 0-0 2-3	3 1 0 0	0 3 0 1	3 4 0 1	4 2 4 0 0	4 16 5 0 4	030000000000000000000000000000000000000	2 1 0 0	1 1 1 0 0	1 0 0 0	1:
30 34 04 12 20 22	Van Scyoc, Matt Murphy, Brandon Scott, Brenton Bunschoten, Niels Prusator, Grant Burnett, Brandon Paige, Laquarious		6-11 1-4 7-15 2-2 0-3	0-0 2-6 1-1 0-3	2-2 0-0 0-0 0-0 2-3 0-0	3 1 0 0 0	0 3 0 1 0	3 4 0 1 0 0	4 2 4 0 0 0	4 16 5 0 4 0	030000000000000000000000000000000000000	2 1 0 0 1	1 1 0 0 0	1 0 0 1	1:
30	Van Scyoc, Matt Murphy, Brandon Scott, Brenton Bunschoten, Niels Prusator, Grant Burnett, Brandon		6-11 1-4 7-15 2-2 0-3 1-3	0-0 2-6 1-1 0-3 0-1	2-2 0-0 0-0 0-0 2-3	3 1 0 0 0 0 0	0 3 0 1 0 0 0	3 4 0 1 0 0	4 2 4 0 0	4 16 5 0 4	030000000000000000000000000000000000000	2 1 0 0	1 1 1 0 0	1 0 0 0	1:
30 34 04 12 20 22 32	Van Scyoc, Matt Murphy, Brandon Scott, Brenton Bunschoten, Niels Prusator, Grant Burnett, Brandon Paige, Laquarious Rickman, Emondre Team		6-11 1-4 7-15 2-2 0-3 1-3 0-0 1-3	0-0 2-6 1-1 0-3 0-1 0-0 0-0	2-2 0-0 0-0 2-3 0-0 0-0	3 1 0 0 0 0 0 3	0 3 0 1 0 0 1 3	3 4 0 1 0 0 1 6	4 2 4 0 0 0 2	4 16 5 0 4 0 2	030000000000000000000000000000000000000	2 1 0 0 1	1 1 0 0 0	1 0 0 1 0	1:
30 34 04 12 20 22 32	Van Scyoc, Matt Murphy, Brandon Scott, Brenton Bunschoten, Niels Prusator, Grant Burnett, Brandon Paige, Laquarious Rickman, Emondre		6-11 1-4 7-15 2-2 0-3 1-3 0-0	0-0 2-6 1-1 0-3 0-1 0-0	2-2 0-0 0-0 0-0 2-3 0-0	3 1 0 0 0 0 0	0 3 0 1 0 0 0	3 4 0 1 0 0	4 2 4 0 0 0 2	4 16 5 0 4 0	030000000000000000000000000000000000000	2 1 0 0 1	1 1 0 0 0	1 0 0 1	1:
30 34 04 12 20 22 32 41	Van Scyoc, Matt Murphy, Brandon Scott, Brenton Bunschoten, Niels Prusator, Grant Burnett, Brandon Paige, Laquarious Rickman, Emondre Team Totals		6-11 1-4 7-15 2-2 0-3 1-3 0-0 1-3 20-57	0-0 2-6 1-1 0-3 0-1 0-0 0-0 8-22	2-2 0-0 0-0 2-3 0-0 0-0 15-24	3 1 0 0 0 0 3 12	0 3 0 1 0 0 1 3 26	3 4 0 1 0 0 1 6 38	4 2 4 0 0 2 2	4 16 5 0 4 0 2	030000000000000000000000000000000000000	2 1 0 1 0 0	1 1 0 0 0	1 0 0 1 0 0 8	1: 3: 1: 1: 20
30 34 04 12 20 22 32 41	Van Scyoc, Matt Murphy, Brandon Scott, Brenton Bunschoten, Niels Prusator, Grant Burnett, Brandon Paige, Laquarious Rickman, Emondre Team	5% 2r	6-11 1-4 7-15 2-2 0-3 1-3 0-0 1-3 20-57 d half: 15	0-0 2-6 1-1 0-3 0-1 0-0 0-0 8-22	2-2 0-0 0-0 2-3 0-0 0-0 15-24 0% Gai	3 1 0 0 0 0 0 3	0 3 0 1 0 1 3 26 20-57	3 4 0 1 0 1 6 38 38	4 2 4 0 0 0 2	4 16 5 0 4 0 2	030000000000000000000000000000000000000	2 1 0 1 0 0	1 1 0 0 0	1 0 0 1 0 0 8	1: 3: 1: 1: 20 Deadt
30 34 04 12 20 22 32 41	Van Scyoc, Matt Murphy, Brandon Scott, Brenton Bunschoten, Niels Prusator, Grant Burnett, Brandon Paige, Laquarious Rickman, Emondre Team Totals FG % 1st Hatt. 5-27 18.	5% 2r 2% 2r	6-11 1-4 7-15 2-2 0-3 1-3 0-0 1-3 20-57 d half: 15	0-0 2-6 1-1 0-3 0-1 0-0 0-0 8-22 5-30 50.1 -11 54.3	2-2 0-0 0-0 2-3 0-0 0-0 15-24 0% Gas 5% Gas	3 1 0 0 0 0 3 12 me: 3	0 3 0 1 0 1 3 26 20-57 8-22	3 4 0 1 0 1 6 38 3 3	4 2 4 0 0 2 26 5.1%	4 16 5 0 4 0 2	030000000000000000000000000000000000000	2 1 0 1 0 0	1 1 0 0 0	1 0 0 1 0 0 8	1: 3: 1: 1: 20 Deadt
30 34 04 12 20 22 32 41	Van Scyoc, Matt Murphy, Brandon Scott, Brenton Bunschoten, Niels Prusator, Grant Burnett, Brandon Paige, Laquarious Rickman, Emondre Totals FG % 1st Hait: 5-27 18. FG % 1st Hait: 5-11 18. FT % 1st Hait: 9-13 69.	- 5% 2r 2% 2r 2% 2r	6-11 1-4 7-15 2-2 0-3 1-3 0-0 1-3 20-57 cd half: 15 cd half: 6 cd half: 6	0-0 2-6 1-1 0-3 0-1 0-0 0-0 8-22 8-22 8-30 50.1 -11 54.3	2-2 0-0 0-0 2-3 0-0 0-0 15-24 0% Gas 5% Gas	3 1 0 0 0 0 3 12 me: :	0 3 0 1 0 1 3 26 20-57 8-22	3 4 0 1 0 1 6 38 3 3	4 2 4 0 0 2 26 5.1% 8.4%	4 16 5 0 4 0 2	030000000000000000000000000000000000000	2 1 0 1 0 0	1 1 0 0 0	1 0 0 1 0 0 8	1: 3: 1: 1: 20 Deadt Rebou
30 34 04 12 20 22 32 41 3 0 Diffic	Van Scyoc, Matt Murphy, Brandon Scott, Brenton Bunschoten, Niels Prusator, Grant Burnett, Brandon Paige, Laquarious Rickman, Emondre Team Totals EG % tst Hait: 5-27 18. EG % tst Hait: 5-27 18. EG % tst Hait: 5-27 18. EG % tst Hait: 5-13 69. stats: Mark Whitehead, Gerry 1	- 5% 2r 2% 2r 2% 2r Pollard, F	6-11 1-4 7-15 2-2 0-3 1-3 0-0 1-3 20-57 d half: 15 d half: 6 d half: 6	0-0 2-6 1-1 0-3 0-1 0-0 0-0 8-22 5-30 50.1 -11 54.3 -11 54.3	2-2 0-0 0-0 2-3 0-0 0-0 15-24 0% Gas 5% Gas	3 1 0 0 0 0 3 12 me: :	0 3 0 1 0 1 3 26 20-57 8-22	3 4 0 1 0 1 6 38 3 3	4 2 4 0 0 2 26 5.1% 8.4%	4 16 5 0 4 0 2	030000000000000000000000000000000000000	2 1 0 1 0 0	1 1 0 0 0	1 0 0 1 0 0 8	15 36 15 15 17 200 Deadb
30 34 04 12 20 22 32 41 3 0 Diffic Tech	Van Scyoc, Matt           Murphy, Brandon           Scott, Brenton           Bunschoten, Niels           Prusator, Grant           Burneth, Brandon           Rickman, Emondre           Team           Totals           FG % ta Hait: 5-27           FG % ta Hait: 9-13           FG % ta Hait: 9-11           FG % ta Hait: 9-13           siak: Mark Whitehead, Gerry	- 5% 2r 2% 2r 2% 2r Pollard, F	6-11 1-4 7-15 2-2 0-3 1-3 0-0 1-3 20-57 d half: 15 d half: 6 d half: 6	0-0 2-6 1-1 0-3 0-1 0-0 0-0 8-22 5-30 50.1 -11 54.3 -11 54.3	2-2 0-0 0-0 2-3 0-0 0-0 15-24 0% Gas 5% Gas	3 1 0 0 0 0 3 12 me: :	0 3 0 1 0 1 3 26 20-57 8-22	3 4 0 1 0 1 6 38 3 3	4 2 4 0 0 2 26 5.1% 8.4%	4 16 5 0 4 0 2	030000000000000000000000000000000000000	2 1 0 1 0 0	1 1 0 0 0	1 0 0 1 0 0 8	1: 3: 1: 1: 20 Deadt Rebou
30 34 04 12 20 22 32 41 3 0 Diffic Tech	Van Scyoc, Matt Murphy, Brandon Scott, Brenton Bunschoten, Niels Prusator, Grant Burnett, Brandon Paige, Laquarious Rickman, Emondre Team Totals EG % tst Hait: 5-27 18. EG % tst Hait: 5-27 18. EG % tst Hait: 5-27 18. EG % tst Hait: 5-13 69. stats: Mark Whitehead, Gerry 1	- 5% 2r 2% 2r 2% 2r Pollard, F	6-11 1-4 7-15 2-2 0-3 1-3 0-0 1-3 20-57 d half: 15 d half: 6 d half: 6	0-0 2-6 1-1 0-3 0-1 0-0 0-0 8-22 5-30 50.1 -11 54.3 -11 54.3	2-2 0-0 0-0 2-3 0-0 0-0 15-24 0% Gas 5% Gas	3 1 0 0 0 0 3 12 me: :	0 3 0 1 0 1 3 26 20-57 8-22	3 4 0 1 0 1 6 38 3 3	4 2 4 0 0 2 26 5.1% 8.4%	4 16 5 0 4 0 2	030000000000000000000000000000000000000	2 1 0 1 0 0	1 1 0 0 0	1 0 0 1 0 0 8	15 36 15 15 17 200 Deadb
30 34 04 12 20 22 32 41 3 2 21 32 41 3 0 Titic Tech Atter	Van Scyoc, Matt           Murphy, Brandon           Scott, Brenton           Bunschoten, Niels           Prusator, Grant           Burneth, Brandon           Rickman, Emondre           Team           Totals           FG % ta Hait: 5-27           FG % ta Hait: 9-13           FG % ta Hait: 9-11           FG % ta Hait: 9-13           siak: Mark Whitehead, Gerry	- 5% 2r 2% 2r 2% 2r Pollard, F	6-11 1-4 7-15 2-2 0-3 1-3 1-3 20-57 ad half: 16 ad half: 6 tandy Heim State-None	0-0 2-6 1-1 0-3 0-1 0-0 0-0 8-22 5-30 50.1 -11 54.3 -11 54.3	2-2 0-0 0-0 2-3 0-0 0-0 15-24 0% Gas 5% Gas	3 1 0 0 0 0 3 12 me: :	0 3 0 1 0 1 3 26 20-57 8-22	3 4 0 1 0 1 6 38 3 3	4 2 4 0 0 2 26 5.1% 8.4%	4 16 5 0 4 0 2	030000000000000000000000000000000000000	2 1 0 1 0 0	1 1 0 0 0	1 0 0 1 0 8	1: 3: 1: 1: 20 Deadt Rebou
30 34 04 12 20 22 32 41 3 0 ffic Tech Atter Sco	Van Scyoc, Mait Murph, Brandon Scott, Brenton Bunschoten, Niels Prusator, Grant Burnett, Brandon Paige, Laquarious Rickman, Emondre Totals FG % ts Hait. 5-27 18 % ts Hait. 5-27 18 % ts Hait. 5-27 18 % ts Hait. 5-31 18 % ts	5% 2r 2% 2r 2% 2r Pollard, F Indiana	6-11 1-4 7-15 2-2 0-3 1-3 0-0 1-3 20-57 id half: 16 id half: 6 id half: 6 id half: 6 id half: 6 id half: 6 id half: 7 20 20 20 3 1-3 1-3 1-3 1-3 1-3 1-3 1-3	0-0 2-6 1-1 0-3 0-1 0-0 0-0 8-22 5-30 50.1 -11 54.3 serman	2-2 0-0 0-0 2-3 0-0 0-0 15-24 0% Gas 5% Gas	3 1 0 0 0 0 3 12 me: :	0 3 0 1 0 0 1 3 26 20-57 8-22 15-24	3 4 0 1 0 0 1 6 38 3 6	4 2 4 0 0 0 2 26 5.1% 8.4% 2.5%	4 16 5 0 4 0 2 63	0 3 0 0 0 0 0 0 0 12	2 1 0 0 1 0 0 1 3 13	1 1 1 0 0 0 0 1 1 4	1 0 0 1 0 0 8 8 8	Deadb Rebour 3
30 34 12 20 22 41 32 41 3 0 Diffic Tech Atter Sco	Van Scyoc, Matt Murphy, Brandon Soth, Brenich Bunschoten, Niels Dunschoten, Niels Pursator, Grant Burnett, Brandon Paige, Laquarious Rickman, Ermondre Team Totals RG % tst Mat. 5-27 R6 % tst Mat. 5-21 R6 % tst Mat	5% 2r 2% 2r 2% 2r Pollard, F Indiana	6-11 1-4 7-15 2-2 0-3 1-3 1-3 1-3 20-57 id half: 16 id half: 6 id half: 6 id half: 6 id half: 7 State-None	0-0 2-6 1-1 0-3 0-1 0-0 0-0 8-22 5-30 50.1 -11 54.3 -11 54.3 -11 54.3 -11 54.3	2-2 0-0 0-0 2-3 0-0 0-0 15-24 0% Gas 5% Gas	3 1 0 0 0 0 3 12 me: :	0 3 0 1 0 0 1 3 26 20-57 8-22 15-24	3 4 0 1 0 0 1 6 38 3 6	4 2 4 0 0 0 2 2 5.1% 8.4% 5.5%	4 16 5 0 4 0 2 63	0 3 0 0 0 0 0 0 0 12	2 1 0 1 0 0 1 3 2nd	1 1 1 0 0 0 1 4	1 0 0 1 0 0 8 8 8 8 8 8 8 8 8 8 8 8 8 8	1: 3: 1: 1: 20 Deadt Rebou

### Last FG - VALPO 2nd-00:08, INS 2nd-00:11. Largest lead - VALPO by 12 1st-01:30, INS by 2 1st-12:52. VAI PO led for 36:33, INS led for 00:16. Game, was lied for 03:11.

### Game #8 Saturday, Nov. 28, 2015 Ball State 69, Valpo 66

#### Official Basketball Box Score -- Game Totals -- Final Statistics Valparaiso vs Ball State 11/28/15 2 p.m. at Muncie, Ind. (Worthen Arena) Valparaiso 66 • 6-2 Player PETERS, Alec FERNANDEZ, Vashil 44 FG-FGA FG-FGA FT-FTA Off Def Tot PF Off Def Tot PF 2 3 5 2 1 3 1 4 5 2 0 5 5 4 2 6 8 2 0 1 1 1 0 0 0 0 0 1 1 2 1 2 3 2 1 0 0 0 0 1 1 2 1 2 3 2 1 2 3 2 1 2 3 2 1 0 1 1 9 23 32 22 Io-FGA FG-FGA 10-18 5-9 3-5 0-0 3-12 1-5 4-8 1-3 1-6 0-1 0-1 0-1 0-0 0-0 1-3 0-1 1-4 0-0 3-3 1-3 0-2 CARTER, Keit NICKERSON, E. Victor 0-2 7-10 2-2 0-0 0-0 0-1 0-0 NICKERSON, E. Vi WALKER, Darien JOSEPH, Max SKARA, David HAMMINK, Shane ADEKOYA, Jubril Team Totals 23-57 7-20 13-21 9 23 5 200 FG % 1st Hall: 8-26 30.8% 2nd hall: 15-31 48.4% Game: 23-57 40.4% 3FG % 1st Hall: 3-10 30.0% 2nd hall: 4-10 40.0% Game: 7-20 35.0% FT % 1st Hall: 4-8 50.0% 2nd hall: 9-13 68.2% Game: 13-21 61.9% Deadball Rebounds Ball State 69 • 5-2 Player CALHOUN, BO HOUSE, Franko WEBER, Ryan KIAPWAY, Francis SMITH, Naiel TYLER, Jaremie DAVIS, Jeremiah SELLERS, Sean MOSES, Trey WELLS, Nate Team 23-50 7-19 16-23 4 200 FG % 1st Hall: 11-27 40.7% 2nd hall: 12-23 52.2% Game: 23-50 46.0% 3FG % 1st Hall: 4-12 33.3% 2nd hall: 3-7 42.9% Game: 7-19 38.8% FT % 1st Hall: 3-5 60.0% 2nd hall: 13-18 7.22% Game: 16-23 68.8% Deadball Rebounds 4 Officials: Glenn Mayborg, Lewis Garrison, Todd Williams Technical fouls: Valparaiso-None. Ball State-None. Attendance: 2447 Ball State #15 Fouled Out at 6:01 & #12 Fouled out at :49.9 Valoaraiso #11 Fouled Out at 5:14 1st 2nd Total 23 43 66 29 40 69 In Off 2nd Fast Points Paint T/O Chance Break Bench VALPO 28 7 7 2 4 BSU 16 7 7 5 24 Last FG - VALPO 2nd-02:11, BSU 2nd-00:21. Largest lead - VALPO by 2 1st-19:09, BSU by 12 1st-04:53. VALPO led for 00:51. BSU led for 36:31. Game was tied for 02:38. Score tied - 3 times. Lead changed - 3 times

### Game #11 Friday, Dec. 11, 2015 Valpo 71, Chicago State 53

Official Basketball Box Score -- Game Totals -- Final Statistic

	Valparaiso vs Chicago State 12/11/15 7:05 p.m. at Jones Convocation Center - Chicago, IL														
Val	paraiso 71 • 9-2														
			Total	3-Ptr			oun								
44	Player			FG-FGA				Tot	PF	TP	Α	TO		Stl	Min
00	CARTER, Keith		3-9	1-3	2-3	0	3	3	2	9	9	1	0	- 4	27
01	NICKERSON, E. Victor		0-1	0-1	0-0	0	0	0	1	0	1	3	0	0	12
05	WALKER, Darien		4-11	4-9	0-0	0	3	3	2	12	4	2	1	2	24
14	FERNANDEZ, Vashil		2-4	0-0	1-2	1	6	7	3	5	0	0	2	1	27
25	PETERS, Alec		8-11	6-6	4-4	2	5	7	1	26	0	0	1	- 1	32
03	JOSEPH, Max		0-0	0-0	0-0	0	0	0	0	0	1	2	0	0	10
10	SKARA, David		1-4	1-4	3-4	0	4	- 4	3	6	2	1	0	1	16
11	HAMMINK, Shane		3-6	1-2	0-0	2	2	4	0	7	1	1	0	3	23
15	WILLIAMS, Lexus		0-2	0-1	0-0	0	0	0	0	0	0	1	0	0	5
22	DAVIDSON, Nick		0-0	0-0	0-0	0	0	0	0	0	0	0	0	0	2
23	ADEKOYA, Jubril		2-8	1-1	1-2	3	3	6	3	6	0	2	0	0	21
30	LEVINGSTON SIMON, O	<i>j</i> .	0-0	0-0	0-0	0	0	0	1	0	0	0	0	0	1
_	Team					0	1	_1							
	Totals		23-56	14-27	11-15	8	27	35	16	71	18	13	4	12	200
	FG % 1st Hall: 14-34 41.29			-22 40.		me: 2			1.1%						Deadball
	FG % 1st Hall: 9-18 50.09			5-9 55.		me: 1			1.9%					F	lebounds 0
	FT % 1st Half: 2-3 66.79	6 21	nd half: 9	-12 75.	0% Ga	me: 1	1-15	73	3.3%						0
Chi	cago State 53 • 3-7														
0	ougo otato oo o i		Total	3-Ptr		Rol	oun	de							
**	Plaver			FG-FGA	FT-FTA	Off		Tot	PF	TP	А	то	Blk	Sti	Min
00	Adekoya, Jawad		1-4	1-2	2-2	1	1	2	1	5	1	2	0	0	28
03	Cole, Elliott		0-5	0-4	0-0	0	1	1	1	ō	1	1	0	1	15
15	Palmer, Travvon		3-6	0-2	2-4	4	6	10	3	8	0	1	1	-1	38
21	Batson, Joshua		3-4	0-1	0-0	0	1	1	3	6	2	4	0	Ó	24
44	Davis, Quron		0-3	0-0	2-2	0	1	-1	1	2	0	0	0	0	12
01	Woods, Kieran		5-12	1-3	3-4	0	2	2	1	14	5	4	0	Ō	28
05	Eaves, Anthony		3-5	3-4	0-0	0	4	4	0	9	0	2	0	0	12
10	Sims Jr., Fred		0-2	0-1	0-0	0	2	2	0	ō	0	1	1	0	5
14	Dixon, Delundre		0-0	0-0	0-0	0	1	- 1	1	ō	0	2	0	1	9
32	Byrd, Montana		0-0	0-0	0-0	0	1	1	0	Ó	0	0	0	0	2
33	Madrid-Andrews, J.		2-4	0-0	0-0	0	4	4	4	4	0	0	1	0	21
35	Friend, Devon		2-3	0-0	1-3	0	0	o	0	5	0	0	1	Ő	6
	Team					0	4	- 4							
_	Totals		19-48	5-17	10-15	5	28	33	15	53	9	17	4	3	200
						· .									
	G % 1st Half: 6-27 22.29 G % 1st Half: 3-12 25.09		nd half: 1 nd half:	3-21 61. 2-5 40.		me: 1 me:			9.6% 9.4%						Deadball lebounds
	FT % 1st Hall: 8-8 100.09			2-7 28.		me: 1			3.7%						3
	ials: Tom Oneill, Eric Curry, Da			~											
Atter	nical fouls: Valparaiso-None. C idance: 1733	hicago	State-Nor	с.											
Atter	nical fouls: Valparaiso-None. C idance: 1733	hicago													
Sco	idance: 1733 re by periods	1st	2nd T	otal					In	0		2nd	Fi		
Sco Valp	re by periods araiso	1st 39	2nd T 32	otal 71			Point		In Paint 18	0 T/	D C	2nd Shanci 12		sak	Bench 19
Sco Valp	idance: 1733 re by periods	1st	2nd T 32	otal				0	Paint	Τ/	D (	hanci	Bre	sak 5	

_	23	3	30	53
05:4	2nd-01: 47, CHIS	πN		
	47, CHIS			

Valpo 61, Belmont 57 Official Basketball Box Score – Game Totals – Final Statistics Belmont vs Valparaiso 12/03/15 7:00 p.m. at Valparaiso, Ind. (ARC) Belmont 57 • 5-4 
 Total
 3-Pir
 Rebounds

 F0-FGA
 FG-FGA
 FT-FTA
 Off Def Tot
 PF
 TP
 A
 TO
 Bik
 Sti
 Min

 r
 3-6
 2-4
 2-2
 0
 1
 1
 2
 10
 1
 4
 0
 0
 25

 r
 3-5
 0-1
 5-7
 1
 7
 8
 4
 11
 2
 3
 0
 0
 35
 32 EGEKEZE, Amanze 75 BRADDS, Evan

35	BRADDS, Evan	1	3-5	0-1	5-7	11		ö	4	11	2	- 3	0	U	34
01	LUKE, Austin	g	3-6	2-5	2-2	0	1	1	3	10	3	3	0	0	19
20	BARNETTE, Taylor	g	1-5	1-4	0-0	0	3	3	0	3	0	0	0	0	25
23	BRADSHAW, Craig	g	5-11	2-6	0-2	2	3	5	3	12	4	5	1	2	34
03	WINDLER, Dylan		2-3	0-1	1-1	0	6	6	4	5	1	2	1	- 1	24
05	LAIDIG, Jeff		0-0	0-0	0-0	0	0	0	0	0	0	0	0	0	3
21	SAMPSON, Burton		0-0	0-0	0-0	0	1	1	0	0	0	1	0	- 1	6
25	MERCER, Mack		2-6	0-2	0-0	1	3	4	2	4	0	0	1	0	14
30	McCLAIN, Kevin		1-5	0-2	0-0	0	2	2	0	2	0	1	1	0	16
	Team					1	5	6							
	Totals		20-47	7-25	10-14	5	32	37	18	57	11	19	4	4	200
31	FG % 1st Hall: 10-24 41.7% FG % 1st Hall: 2-10 20.0% FT % 1st Hall: 4-6 66.7% paraiso 61 • 7-2	2		0-23 43. i-15 33. 8-8 75.	3% Ga	me: 1 me: me: 1	7-25	28	2.6% 3.0% 1.4%						Deadball tebounds 0
			Total	3-Ptr		Rel	boun	ds							
**	Plaver		FG-FGA	FG-FGA	FT-FTA	Off	Def	Tot	PF	TP	A	то	Blk	Stl	Min
25	PETERS, Alec	f	4-13	2-8	7-8	2	3	5	3	17	3	1	0	1	32
14	FERNANDEZ, Vashil	c	1-5	0-0	0-1	2	6	8	1	2	1	1	2	0	28
00	CARTER, Keith	9	6-14	2-6	0-0	1	3	4	4	14	1	1	0	1	33
01	NICKERSON, E. Victor	a	4-15	1-5	0-0	3	3	6	4	9	2	1	0	2	30
05	WALKER, Darien	9	2-4	0-1	0-0	1	2	3	0	4	1	2	0	0	15
10	SKARA, David		3-5	0-2	1-1	2	3	5	2	7	0	1	0	1	26
11	HAMMINK, Shane		2-6	1-3	0-0	0	2	2	4	5	0	2	0	0	17
23	ADEKOYA, Jubril		1-3	0-0	1-2	1	2	3	2	3	0	1	0	1	19
	Team					0	2	2							
	Totals		23-65	6-25	9-12	12	26	38	20	61	8	10	2	6	200
3i Offic Tect	FG % 1st Half: 13-35 37.19 FG % 1st Half: 4-14 28.69 FT % 1st Half: 0-0 0.09 ials: Bo Boroski, Paul Szelc, La nical fouls: Belmont-None. Valp odance: 3379	21 21 mont \$	nd half: 9 Simpson	-11 18.	2% Ga		23-65 6-25 9-12	2	5.4% 4.0% 5.0%						Deadball Rebounds 1
	re by periods	1st		otal			Point		In Paint	Of T/		2nd Thano	Fa		Bench
Belr		26		57			BELN	ION	Paint 24	18		8			Bench 11
Valp	araiso	30	31	61			VALF	0	30	18		12	1		15
	FG - BELMONT 2nd-02:55, VALPO est lead - BELMONT by 4 2nd-07:15			0:44.						core tie sad cha			mes.		

Largest lead - BELMONT by 4 2nd-07:15, VALPO by 5 152-10:44. BELMONT led for 11:07. VALPO led for 23:44. Game was tied for 05:05



# **Men's Basketball Game Notes**

Contact: AARON LEAVITT Aaron.Leavitt@valpo.edu

Office: 219.464.6953 Cell: 219.476.6680 www.valpoathletics.com

Valpo Sports Media Relations Athletics-Recreation Center 1009 Union Street Valparaiso IN 46383

### Game #12 Saturday, Dec. 19, 2015 Valpo 74, Missouri State 45

Mi	ssouri State 45 • 4-7														
			Total	3-Ptr		Rel	boun	ds							
**	Player		FG-FG	A FG-FG	A FT-FTA	Off	Def	Tot	PF	TP	A	то	Blk	Stl	Mir
05	Obediah Church	f	3-7	0-0	0-0	1	3	4	2	6	0	3	2	0	2
30	Camvn Boone	f	3-8	0-0	2-3	1	3	4	1	8	1	1	1	1	2
04	Dequon Miller	9	4-12	0-3	4-4	0	5	5	3	12	1	2	0	1	3
23	Dorrian Williams	9	1-5	0-2	0-0	0	2	2	3	2	2	4	0	0	1
33	Chris Kendrix	9	0-1	0-0	1-2	1	0	1	2	1	1	2	0	0	1
01	Robin Thompson		1-2	0-0	0-2	0	0	0	0	2	0	0	0	0	
03	Loomis Gerring		2-6	0-1	1-2	0	0	0	1	5	0	0	0	- 1	1
11	Jarred Dixon		2-4	0-0	0-2	0	2	2	0	- 4	1	2	0	2	2
20	Ryan Kreklow		1-6	1-4	0-0	1	5	6	0	3	3	1	1	1	3
25	Jordan Martin		0-1	0-0	2-4	1	0	- 1	4	2	1	0	1	- 1	1
50	Tyler McCullough		0-1	0-0	0-0	2	4	6	0	0	0	0	2	0	1
	Team					2	0	2							
	Totals		17-53	3 1-10	10-19	9	24	33	16	45	10	15	7	7	20
Va	Iparaiso 74 • 10-2		Total	2 Dr		Rol	hour	de la							
			Total		A FT-FTA		boun		PF	тр	۵	то	Blk	Sti	ы
	Player	,	FG-FG	A FG-FG	A FT-FTA	Off	Def	Tot	PF	TP 19	A	<u>TO</u>	Bik	Sti	
## 25	Player PETERS, Alec	f	FG-FG 7-14	A FG-FG 3-6	2-2	Off 3	Def 7	Tot 10	3	19	0	1	0	0	2
## 25 14	Player PETERS, Alec FERNANDEZ, Vashil	с	FG-FG 7-14 2-4	A FG-FG 3-6 0-0	2-2 0-0	Off 3 2	Def 7 5	Tot 10 7	3 3	19 4	0	1	0	0	2
25 14 00	Player PETERS, Alec	c q	FG-FG 7-14	A FG-FG 3-6 0-0 2-4	2-2	Off 3	Def 7	Tot 10	3	19	0	1	0	0	2 2 2
25 14 00 02	Player PETERS, Alec FERNANDEZ, Vashil CARTER, Keith WALKER, Tevonn	c q g	FG-FG 7-14 2-4 3-5	A FG-FG 3-6 0-0 2-4	2-2 0-0 0-0	0ff 3 2 0	Def 7 5 1	Tot 10 7	3 3 0	19 4 8	0 0 7	1 2 2	0 1 0	0 2 2	2 2 2 2
25 14 00 02 05	Player PETERS, Alec FERNANDEZ, Vashil CARTER, Keith	c q	FG-FG 7-14 2-4 3-5 7-13	A FG-FG 3-6 0-0 2-4 3-5	2-2 0-0 0-0 1-2	Off 3 2 0 2	Def 7 5 1 4	Tot 10 7 1 6	3 3 0 1	19 4 8 18	0 0 7 2	1 2 2 1	0 1 0 0	0 2 2 2	2 2 2 2 1
25 14 00 02 05	Player PETERS, Alec FERNANDEZ, Vashil CARTER, Keith WALKER, Tevonn WALKER, Darien	c q g	FG-FG 7-14 2-4 3-5 7-13 2-7	A FG-FG 3-6 0-0 2-4 3-5 2-4	2-2 0-0 0-0 1-2 0-0	Off 3 2 0 2 2 2	Def 7 5 1 4 2	Tot 10 7 1 6 4 1 4	3 0 1 0 2 4	19 4 8 18 6	0 0 7 2 1	1 2 2 1 0	0 1 0 0	0 2 2 2 1	2 2 2 2
25 14 00 02 05 03 10	Player PETERS, Alec FERNANDEZ, Vashil CARTER, Keith WALKER, Tevonn WALKER, Darien JOSEPH, Max SKARA, David HAMMINK, Shane	c q g	FG-FG 7-14 2-4 3-5 7-13 2-7 0-2 1-6 3-9	A FG-FG 3-6 0-0 2-4 3-5 2-4 0-0 1-4 1-4	2-2 0-0 1-2 0-0 0-0 1-2 0-0 1-2 0-0	Off 3 2 0 2 2 0 1 0	Def 7 5 1 4 2 1 3 0	Tot 10 7 1 6 4 1 4 0	3 0 1 0 2 4 2	19 4 8 18 6 0 4 7	0 0 7 2 1 0 1 3	1 2 1 0 0 2 3	0 1 0 1 0 1 0	0 2 2 1 0 0	2 2 2 1 1 2 2 2 2 2 2 2 2
25 14 00 02 05 03 10	Player PETERS, Alec FERNANDEZ, Vashil CARTER, Keith WALKER, Tevonn WALKER, Darien JOSEPH, Max SKARA, David HAMMINK, Shane WILLIAMS, Lexus	c q g	FG-FG 7-14 2-4 3-5 7-13 2-7 0-2 1-6	A FG-FG 3-6 0-0 2-4 3-5 2-4 0-0 1-4	2-2 0-0 1-2 0-0 0-0 1-2 0-0 1-2 0-0 0-0	Off 3 2 0 2 2 0 1 0 0 1 0 0	Def 7 5 1 4 2 1 3 0 0	Tot 10 7 1 6 4 1 4 0 0	3 0 1 0 2 4 2 1	19 4 8 18 6 0 4 7 2	0 0 7 2 1 0 1 3 0	1 2 1 0 0 2 3 0	0 1 0 1 0 1 0 1 0 0	0 2 2 1 0 0 1	Mi 2 2 2 1 2 2 2 2 2 2 2 2 2 2
25 14 00 02 05 03 10 11 15	Player PETERS, Alec FERNANDEZ, Vashil CARTER, Keith WALKER, Tevonn WALKER, Davien JOSEPH, Max SKARA, David HAMMINK, Shane WILLIAMS, Lexus DAVIDSON, Nick	c q g	FG-FG 7-14 2-4 3-5 7-13 2-7 0-2 1-6 3-9 1-3 0-0	FG-FG           3-6           0-0           2-4           3-5           2-4           0-0           1-4           0-2           0-0	2-2 0-0 1-2 0-0 0-0 1-2 0-0 1-2 0-0 0-0 2-2	Off 3 2 0 2 2 0 1 0 1 0 0 1	Def 7 5 1 4 2 1 3 0 0 0 0	Tot 10 7 1 6 4 1 4 0 0 1	3 0 1 0 2 4 2 1 0	19 4 8 18 6 0 4 7 2 2	0 0 7 2 1 0 1 3 0 1	1 2 1 0 2 3 0 0	0 1 0 1 0 1 0 1 0 0 0 0	0 2 2 1 0 0 1 1 0	2 2 2 1 2 2 2 2
25 14 00 02 03 10 11 15 22 23	Player PETERS, Alec FERNANDEZ, Vashil CARTER, Keik WALKER, Tevonn WALKER, Tevonn WALKER, Tevonn WALKER, Tevonn WALKER, Tevonn SKARA, David HAMMINK, Shane WILLIAMS, Lexus DAVIDSON, Nick ADEKOYA, Jubril	с 9 9	FG-FG 7-14 2-4 3-5 7-13 2-7 0-2 1-6 3-9 1-3 0-0 1-4	A FG-FG 3-6 0-0 2-4 3-5 2-4 0-0 1-4 1-4 0-2 0-0 0-0 0-0	2-2 0-0 1-2 0-0 1-2 0-0 1-2 0-0 0-0 2-2 2-3	Off 3 2 0 2 2 0 1 0 1 0 0 1 2	Def 7 5 1 4 2 1 3 0 0 0 0 4	Tot 10 7 1 6 4 1 4 0 0 1 6	3 0 1 0 2 4 2 1 0 2	19 4 8 18 6 0 4 7 2 2 4	0 0 7 2 1 0 1 3 0 1 0 1	1 2 1 0 0 2 3 0 0 1	0 1 0 1 0 1 0 0 0 0 0 0	0 2 2 1 0 0 1 1 0 0	2 2 2 1 2 2 2 2 2 2 2 2 2 1 1 2 2 2 1 1 1 2 2 1 1 1 2 2 2 1 1 1 1 1 2 1 2 1
25 14 00 02 05 03 10 11 15 22 23	Player PETERS, Alec FERNANDEZ, Vashil CARTER, Keth WALKER, Tevonn WALKER, Darien JOSEPH, Max SKARA, Darien JOSEPH, Max SKARA, Darien JOSEPH, Max SKARA, Darien JAVIDSON, Nick ADEKOYA, Jubril LEVINGSTON SIMON,	с 9 9	FG-FG 7-14 2-4 3-5 7-13 2-7 0-2 1-6 3-9 1-3 0-0	FG-FG           3-6           0-0           2-4           3-5           2-4           0-0           1-4           0-2           0-0	2-2 0-0 1-2 0-0 0-0 1-2 0-0 1-2 0-0 0-0 2-2	Off 3 2 0 2 2 0 1 0 1 0 0 1 2 1 2	Def 7 5 1 4 2 1 3 0 0 0 0 0 4 0	Tot 10 7 1 6 4 1 4 0 0 1 6 1 6	3 0 1 0 2 4 2 1 0	19 4 8 18 6 0 4 7 2 2	0 0 7 2 1 0 1 3 0 1	1 2 1 0 2 3 0 0	0 1 0 1 0 1 0 1 0 0 0 0	0 2 2 1 0 0 1 1 0	2 2 2 1 1 2 2 2 2 2 2 2
25 14 00 02 03 10 11 15 22 23	Player PETERS, Alec FERNANDEZ, Vashil VALKER, Darien WALKER, Tevonn WALKER, Tevonn WALKER, Darien JOSEPH, Max SKARA, David HAMMINK, Shane WILLIANS, Lexus DAVIDSON, Nick ADEKOYA, Jubril LEVINGSTON SIMON, Team	с 9 9	FG-FG 7-14 2-4 3-5 7-13 2-7 0-2 1-6 3-9 1-3 0-0 1-4 0-0	A FG-FG 3-6 0-0 2-4 3-5 2-4 0-0 1-4 1-4 0-2 0-0 0-0 0-0 0-0	2-2 0-0 1-2 0-0 1-2 0-0 1-2 0-0 0-0 2-2 2-3 0-0	Off 3 2 0 2 2 0 1 0 1 0 1 2 1 3	Def 7 5 1 4 2 1 3 0 0 0 0 4 0 4	Tot 10 7 1 6 4 1 4 0 0 1 1 6 1 7	3 0 1 0 2 4 2 1 0 2 0	19 4 8 18 6 0 4 7 2 2 2 4 0	0 0 7 2 1 0 1 3 0 1 0 1 0 0	1 2 1 0 0 2 3 0 0 1 0 0	0 1 0 1 0 1 0 0 0 0 0 0 0 0	0 2 2 2 1 0 0 1 1 0 0 0 0 0	2 2 2 2 11 2 2 2 2 2 11
25 14 00 02 03 10 11 15 22 23	Player PETERS, Alec FERNANDEZ, Vashil CARTER, Keth WALKER, Tevonn WALKER, Darien JOSEPH, Max SKARA, Darien JOSEPH, Max SKARA, Darien JOSEPH, Max SKARA, Darien JAVIDSON, Nick ADEKOYA, Jubril LEVINGSTON SIMON,	с 9 9	FG-FG 7-14 2-4 3-5 7-13 2-7 0-2 1-6 3-9 1-3 0-0 1-4	A FG-FG 3-6 0-0 2-4 3-5 2-4 0-0 1-4 1-4 0-2 0-0 0-0 0-0 0-0	2-2 0-0 1-2 0-0 1-2 0-0 1-2 0-0 0-0 2-2 2-3 0-0	Off 3 2 0 2 2 0 1 0 1 0 0 1 2 1 2	Def 7 5 1 4 2 1 3 0 0 0 0 0 4 0	Tot 10 7 1 6 4 1 4 0 0 1 6 1 6	3 0 1 0 2 4 2 1 0 2 0	19 4 8 18 6 0 4 7 2 2 4	0 0 7 2 1 0 1 3 0 1 0 1 0 0	1 2 1 0 0 2 3 0 0 1	0 1 0 1 0 1 0 0 0 0 0 0	0 2 2 1 0 0 1 1 0 0	2 2 2 2 11 2 2 2 2 2 11
25 14 00 02 03 10 11 15 22 23 30	Player PETERS, Alac FERNANDEZ, Vashil CARTER, Keith WALKER, Tevon JOSEPH, Max SKARA, David HAMMINK, Shane WILLIAMS, Lexus DAVIDSON, Nick ADEKOYA, Johnol N, MULLIAMS, Lexus DAVIDSON, Nick ADEKOYA, Johnol N, Totals Totals	с 9 9 С.	FG-FG 7-14 2-4 3-5 7-13 2-7 0-2 1-6 3-9 1-3 0-0 1-4 0-0 27-60 xd hall:	A FG-FG 3-6 0-0 2-4 3-5 2-4 0-0 1-4 1-4 0-2 0-0 0-0 0-0 0-0 0-0 7 12-29 13-31 4	2-2 0-0 1-2 0-0 0-0 1-2 0-0 0-0 2-2 2-3 0-0 2-2 2-3 0-0 8-11 1.9% Ga	Off 3 2 0 2 2 0 1 0 0 1 0 0 1 2 0 1 2 0 1 1 0 0 1 2 1 7 1 7 1 7 1 0 0 2 2 0 1 1 0 0 1 1 0 0 1 1 0 0 1 1 0 0 1 0 1 0 0 1 0 0 1 0 0 1 0 0 1 0 0 1 0 0 0 0 1 0 0 0 0 1 0 0 0 0 0 1 0	Def 7 5 1 4 2 1 3 0 0 0 0 0 4 0 4 31 27-67	Tot 10 7 1 6 4 1 4 0 0 1 6 1 7 48 4	3 3 0 1 0 2 4 2 1 0 2 0 18 .3%	19 4 8 18 6 0 4 7 2 2 2 4 0	0 0 7 2 1 0 1 3 0 1 0 1 0 0	1 2 1 0 0 2 3 0 0 1 0 1 0	0 1 0 1 0 1 0 0 0 0 0 0 0 0	0 2 2 2 1 0 0 1 1 0 0 0 1 9	2 2 2 2 1 2 2 2 2 2 1 2 2 2 2 2 2 2 2 2
25 14 00 02 05 03 10 11 15 22 23 30	Payer PETERS, Alec PETRAS, Alec CARTER, Keith WALKER, Tevorn WALKER, Tevorn WALKER, Tevorn WALKER, Tevorn MULLAWS, Loaden HAMMINK, Shane DAVIDSON, Nick ADEKOYA, Jubid LEVINGSTON SIMON, Team DAVIDSON, Nick ADEKOYA, Jubid LEVINGSTON SIMON, Team Totals F5% to that: 164 38 38.5 F5% to that: 164 38	c 9 9 C. % 21 % 21	FG-FG 7-14 2-4 3-5 7-13 2-7 0-2 1-6 3-9 1-3 0-0 1-4 0-0 1-4 0-0 27-67 d halt: d halt:	A FG-FG 3-6 0-0 2-4 3-5 2-4 0-0 1-4 1-4 0-2 0-0 0-0 0-0 0-0 7 12-25 13-31 4 5-13 3	2-2 0-0 1-2 0-0 1-2 0-0 1-2 1-2 0-0 0-0 2-2 2-3 0-0 8-11 1.9% Ga 8.5% Ga	Off 3 2 0 2 2 0 1 0 1 0 1 2 1 3 17 me: 	Def 7 5 1 4 2 1 3 0 0 0 4 0 4 3 1 27-67 2-29	Tot 10 7 1 6 4 1 4 0 0 1 6 1 7 48 4 4	3 3 0 1 0 2 4 2 1 0 2 0 18 .3%	19 4 8 18 6 0 4 7 2 2 2 4 0	0 0 7 2 1 0 1 3 0 1 0 1 0 0	1 2 1 0 0 2 3 0 0 1 0 1 0	0 1 0 1 0 1 0 0 0 0 0 0 0 0	0 2 2 2 1 0 0 1 1 0 0 0 1 9	2 2 2 2 1 1 2 2 2 1 1 2 2 1 1 1 2 0 20 Deadt Rebou
25 14 00 02 05 03 10 11 15 22 23 30	Player PETERS, Alac FERNANDEZ, Vashil CARTER, Keith WALKER, Tevon JOSEPH, Max SKARA, David HAMMINK, Shane WILLIAMS, Lexus DAVIDSON, Nick ADEKOYA, Johnol N, MULLIAMS, Lexus DAVIDSON, Nick ADEKOYA, Johnol N, Totals Totals	c 9 9 C. % 21 % 21	FG-FG 7-14 2-4 3-5 7-13 2-7 0-2 1-6 3-9 1-3 0-0 1-4 0-0 27-60 xd hall:	A FG-FG 3-6 0-0 2-4 3-5 2-4 0-0 1-4 1-4 0-2 0-0 0-0 0-0 0-0 7 12-25 13-31 4 5-13 3	2-2 0-0 1-2 0-0 1-2 0-0 1-2 1-2 0-0 0-0 2-2 2-3 0-0 8-11 1.9% Ga 8.5% Ga	Off 3 2 0 2 2 0 1 0 1 0 1 2 1 3 17 me: 1	Def 7 5 1 4 2 1 3 0 0 0 4 0 4 3 1 27-67 2-29	Tot 10 7 1 6 4 1 4 0 0 1 6 1 7 48 4 4	3 3 0 1 0 2 4 2 1 0 2 0 18 .3%	19 4 8 18 6 0 4 7 2 2 2 4 0	0 0 7 2 1 0 1 3 0 1 0 1 0 0	1 2 1 0 0 2 3 0 0 1 0 1 0	0 1 0 1 0 1 0 0 0 0 0 0 0 0	0 2 2 2 1 0 0 1 1 0 0 0 1 9	2 2 2 2 1 2 2 2 2 1 2 2 2 1 2 0 20 20 20 20 20 20 20 20 20 20 20 20
25 14 00 02 03 10 11 15 22 23 30 30 0ffit	Payer PETERS, Alec PETRAS, Alec CARTER, Keith WALKER, Tevorn WALKER, Tevorn WALKER, Tevorn WALKER, Tevorn MULLAWS, Loaden HAMMINK, Shane DAVIDSON, Nick ADEKOYA, Jubid LEVINGSTON SIMON, Team DAVIDSON, Nick ADEKOYA, Jubid LEVINGSTON SIMON, Team Totals F5% to that: 164 38 38.5 F5% to that: 164 38	C. % 21 % 21	FG-FG 7-14 2-4 3-5 7-13 2-7 0-2 1-6 3-9 1-3 0-0 1-4 0-0 27-67 d half: d half: d half: d half:	A FG-FG 3-6 0-0 2-4 3-5 2-4 0-0 1-4 1-4 0-2 0-0 0-0 0-0 0-0 13-31 4 5-13 8-11 7 ore	2-2 0-0 1-2 0-0 1-2 0-0 1-2 1-2 0-0 0-0 2-2 2-3 0-0 8-11 1.9% Ga 8.5% Ga	Off 3 2 0 2 2 0 1 0 1 0 1 2 1 3 17 me: 	Def 7 5 1 4 2 1 3 0 0 0 4 0 4 3 1 27-67 2-29	Tot 10 7 1 6 4 1 4 0 0 1 6 1 7 48 4 4	3 3 0 1 0 2 4 2 1 0 2 0 18 .3%	19 4 8 18 6 0 4 7 2 2 2 4 0	0 0 7 2 1 0 1 3 0 1 0 1 0 0	1 2 1 0 0 2 3 0 0 1 0 1 0	0 1 0 1 0 1 0 0 0 0 0 0 0 0	0 2 2 2 1 0 0 1 1 0 0 0 1 9	2 2 2 2 1 2 2 2 2 1 2 2 0 2 0 20 20 20 20 20 20 20 20 20 20
25 14 00 02 05 03 10 11 15 22 23 30 30 0ffic Tec Atte	Parger PETERS, Alec FERNANDEZ, Vashil CARTER, Keith WALKER, Teroron WALKER, Darien JOSEPH, Max SKARA, David HAMMINK, Stanze WILLIANS, Lexus DAVIDSON, Nick ADEKOTA, Jubri LEVINGSTON SMON, Team Totals FG's traht. 1-68 3 39.3 FG's traht 1-68 3 38.3 FG's traht 1-68 3 39.3 FG's traht 1-68 3 59.5 FG's traht 1-68 3 59.5 FG's traht 1-68 3 59.5 FG's traht 1-68 3 59.5 FG's traht 1-69 3 59.5 FG'	C. % 21 % 21	FG-FG 7-14 2-4 3-5 7-13 2-7 0-2 1-6 3-9 1-3 0-0 1-4 0-0 27-67 d half: d half: d half: d half:	A FG-FG 3-6 0-0 2-4 3-5 2-4 0-0 1-4 1-4 0-2 0-0 0-0 0-0 0-0 13-31 4 5-13 8-11 7 ore	2-2 0-0 1-2 0-0 1-2 0-0 1-2 1-2 0-0 0-0 2-2 2-3 0-0 8-11 1.9% Ga 8.5% Ga	Off 3 2 0 2 2 0 1 0 1 0 1 2 1 3 17 me: 	Def 7 5 1 4 2 1 3 0 0 0 4 0 4 3 1 27-67 2-29	Tot 10 7 1 6 4 1 4 0 0 1 6 1 7 48 4 4	3 3 0 1 0 2 4 2 1 0 2 0 18 .3%	19 4 8 8 6 0 4 7 2 2 4 0 7 4	0 0 7 2 1 0 1 3 0 1 0 1 5	1 2 1 0 0 2 3 0 0 1 0 1 0	0 1 0 1 0 1 0 1 0 0 0 0 0 0 3	0 2 2 2 1 0 0 1 1 0 0 0 1 9	2 2 2 2 1 1 2 2 2 1 1 2 2 1 1 1 2 0 20 Deadt Rebou
25 14 00 02 05 03 10 11 15 22 23 30 3 0 0ffit Tec Atte	Payer PETERS, Alec FERNANDEZ, Vashil CARTER, Keith WALKER, Toroom WALKER, Darien JOSEPH, Max SKARA, David HAMMINK, Shans WALKER, David HAMMINK, Shans WALKEN, Joseph WALKER, Joseph WALKER, Joseph Mark, Joseph Mark, Joseph ADEKOYA, Jubid LEVINGSTON SIMON, Team Totals For %1 that 7:6 3 35 For %1 that 7:6 4 35 For %1 that 7:6	c q g g g g C. C. % 2: % 2: % 2: % 2: % 2: % 2: % 2: % 2: % 4: * 4: * 4: * * * * * * * * * * * *	FG-FG 7-14 2-4 3-5 7-13 3-5 7-13 2-7 0-2 1-6 3-9 1-3 0-0 1-4 0-0 1-4 0-0 1-4 0-0 27-67 3 d half: d half: d half: John Mo araiso-N	A FG-FG 3-6 0-0 2-4 3-5 2-4 0-0 1-4 1-4 0-2 0-0 0-0 0-0 0-0 0-0 7 12-25 13-31 4 5-13 3 8-11 7 ore ore ore ore ore ore ore ore	2-2 0-0 1-2 0-0 1-2 0-0 1-2 1-2 0-0 0-0 2-2 2-3 0-0 8-11 1.9% Ga 8.5% Ga	Off 3 2 0 2 2 0 1 0 1 0 1 2 1 3 17 me: 	Def 7 5 1 4 2 1 3 0 0 0 4 0 4 3 1 27-67 2-29	Tot 10 7 1 6 4 1 4 0 1 6 1 7 48 4 4 7	3 3 0 1 0 2 4 2 1 0 2 0 18 0.3% 1.4% 2.7%	19 4 8 8 6 0 4 7 2 2 2 4 0 74	0 0 7 2 1 0 1 3 0 1 0 1 0 1 5	1 2 2 1 0 0 2 3 0 0 1 0 1 2 3 0 0 1 12	0 1 0 1 0 1 0 1 0 0 0 0 0 0 0 0 0 0 0 0	0 2 2 2 2 1 0 0 0 1 1 0 0 0 9	2 2 2 2 1 1 2 2 2 1 1 2 2 1 1 1 2 0 20 Deadt Rebou

#### Last FG - MSU 2nd-00:59, VALPO 2nd-01:08. Largest lead - MSU by 3 1st-17:36, VALPO by 31 2nd-07:06. MSU led for 00:59. VAI PO led for 36:55. Game was tied for 01:37.

### Game #15 Friday, Jan. 8, 2016 Valpo 84, Oakland 67

Official Basketball Box Score – Game Totals – Final Statistics Valparaiso vs Oakland 01/08/16 7:00 p.m. at Rochester, Mich.(Blacktop at the O'rena)

				0.0											
	-		Total	3-Ptr			bound								
84	Player			FG-FGA			Def		PF	TP	A	TO	Blk	Stl	Min
10	SKARA, David	f	2-4	1-2	4-6	1	1	2	3	9	6	1	0	0	22
25	PETERS, Alec	f	6-10	0-2	3-4	4	7	11	0	15	1	1	0	1	32
14	FERNANDEZ, Vashil	c	4-9	0-0	1-2	5	7	12	4	9	1	2	3	0	33
00	CARTER, Keith	g	3-6	1-3	2-2	0	2	2	3	9	6	3	0	1	33
02	WALKER, Tevonn	g	7-13	6-8	4-4	1	6	7	2	24	2	1	0	0	28
01	NICKERSON, E. Victor		1-2	0-1	0-0	0	0	0	0	2	0	2	1	0	6
03	JOSEPH, Max		0-0	0-0	0-0	0	0	0	0	0	0	0	0	0	1
05	WALKER, Darien		3-5	1-2	1-2	1	6	7	1	8	2	1	1	0	19
11	HAMMINK, Shane		1-3	0-1	2-2	1	2	3	1	- 4	0	3	0	0	12
23	ADEKOYA, Jubril		1-5	0-1	2-2	1	3	4	4	- 4	0	2	1	- 1	14
	Team					0	1	1				1			
	Totals		28-57	9-20	19-24	14	35	49	18	84	18	17	6	3	200
	FG % 1st Half: 14-31 45.25		vihalf: 14	1-26 53.1	w Ca	me: 2	10 57		9.1%						Deadba
	FG % 1st Half: 5-13 38.55			1-7 57			9-20		5.0%						Reboun
	FT % 1st Half: 4-8 50.05		nd half: 15			me: 1			9.2%						2
0a	kland 67 • 9-7, 1-2														
			Total	3-Ptr			bound	is .							
14	Player		FG-FGA	FG-FGA	FT-FTA	Off	Def	Tot	PF	TP	Α	TO	Blk	Stl	Min
04	HAYES, Jalen	f	5-12	0-0	3-6	3	3	6	4	13	2	1	3	3	35
24	GIBSON, Percy	с	1-4	0-0	0-0	1	2	3	3	2	1	1	0	1	18
20	FELDER, Kay	g	8-28	2-10	2-4	0	2	2	3	20	6	2	0	1	39
30	DORSEY-WALKER, S.	9	4-7	2-3	1-2	1	3	4	2	11	2	1	0	0	31
35	WALKER, Martez	9	1-3	0-1	1-2	4	2	6	2	3	0	2	0	0	22
02	DANIELS, Nick		1-8	0-4	4-4	0	2	2	3	6	1	1	0	2	25
10	HOOPER, Max		4-7	4-7	0-0	0	4	4	2	12	0	0	0	1	23
13	BRECHTING, Brad		0-0	0-0	0-0	0	0	0	0	0	0	0	0	0	2
14	HILL-MAIS, Xavier		0-1	0-0	0-0	0	0	0	2	0	0	0	0	0	5
	Team					4	0	4		Ŭ				Ŭ	Ŭ
-	Totals		24-70	8-25	11-18	13	18	31	21	67	12	8	3	8	200
										0.1					
	FG % 1st Half: 12-37 32.45			2-33 36.		me: 1			1.3%						Deadba
	FG % 1st Half: 5-17 29.45 FT % 1st Half: 5-8 62.55			3-8 37. -10 60		me: me: 1			2.0%					F	Reboun 5
	PT 76 15t Ptall: 0-6 02.07	6 21	id nair: 6	-10 603	J% G8	me:	11-18	01	1.176						
Offic	ials: Chris Beaver, John Hampt	on, Per	er Juzenas	5											
	nnical fouls: Valparaiso-None. C	akland	-None.												
	ndance: 4110														
Larg	est crowd in O'rena history														
Sco	re by periods	1et	2nd T	otal					In	0	÷	2nd	E	et i	
	paraiso	37		84			Points		Paint	T/	5 c	hanc	e Bri	ak	Bench
	land	34		67			VALP	0	32 18	12		14	1	2	18 18
Jar	adriu.	34	35 1	0/			OAK		18	10	0	9		0	18
.ast	FG - VALPO 2nd-02:50. OAK 2nd-0	0:34.								core tie					
Larg	FG - VALPO 2nd-02:50, OAK 2nd-0 sst lead - VALPO by 20 2nd-00:45, PO led for 27:07, OAK led for 05:53	OAK by								ad cha			nes.		

### Game #13 Monday, Dec. 28, 2015 Belmont 85, Valpo 81

#### Official Basketball Box Score – Game Totals – Final Statistics Valparaiso vs Belmont 12/28/15 7:00pm at Nashville, Tenn. (Curb Event Center) Valparaiso 81 • 10-3 Player 14 FERNANDEZ, V 25 PETERS, Alec 00 CARTER, Keith WALKER, Tevonn WALKER, Tevonn KARA, David HAMMINK, Shane ADEKOYA, Jubril Team 27-60 9-22 18-27 9 27 36 25 81 9 12 4 8 200 FG % 1st Hall: 11-30 36.7% 2nd hall: 16-30 53.3% Game: 27-60 45.0% 3FG % 1st Hall: 3-10 30.0% 2nd hall: 6-12 50.0% Game: 9-22 40.9% FT % 1st Hall: 8-13 61.5% 2nd hall: 10-14 71.4% Game: 18-27 68.7% Deadball Rebounds Belmont 85 • 8-6 PF TP A TO I 5 7 2 3 0 26 2 1 1 1 5 6 4 1 1 1 5 5 6 4 1 1 1 5 2 1 2 1 2 1 1 1 1 1 1 1 1 1</td Player 22 EGFKEZE, Amanze 35 BRADDS, Evan 1 LUKE, Austin 20 BRADSHW, Craig 21 BRADSHW, Craig 23 WINDLER, Dylan 65 JADIG, Jeff 25 MCCCLAIN, Kevin 41 HADDEN, Tyler Team Team Sti 0 1 Min 19 34 30 34 35 4 17 3 11 6 7 Team 3 34 20 29-58 8-24 200 19-25 FG % 1st Hall: 13-30 43.3% 2nd hall: 16-28 57.1% Game: 29-58 50.0% 3FG % 1st Hall: 6-15 40.0% 2nd hall: 2-9 22.2% Game: 8-24 33.3% FT % 1st Hall: 2-4 50.0% 2nd hall: 17-21 81.0% Game: 19-25 78.0% Officials: Tim Gattis, Bret Smith, Jeb Hartness Technical fouls: Valparaiso-None. Belmont-None. Score by periods 1st 2nd Total 33 48 81 34 51 85 In Off 2nd Fast Points Paint T/O Chance Break Bench VALPO 32 10 11 4 35 BEL 42 11 8 2 10

Last FG - VALPO 2nd-00:01, BEL 2nd-02:21. Largest lead - VALPO by 5 1st-02:35, BEL by 12 2nd-08:46. VALPO led for 05:58, BFL led for 2P01. Game. was lied for 04:0.

### Game #16 Sunday, Jan. 10, 2016 Valpo 92, Detroit 74

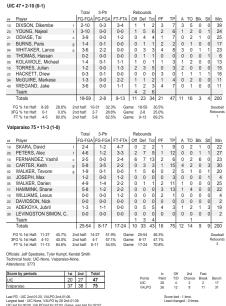
### Official Basketball Box Score – Game Totals – Final Statistics Valparaiso vs Detroit 01/10/16 1:05 PM at Calihan Hall - Detroit, Mich.

Last FG - VALPO 2nd 02:28, DETROIT 2nd 00:32. Largest lead - VALPO by 27 1st-02:44, DETROIT by 1 1st-16:23. VALPO led for 28:32. DETROIT led for 00:12. Game was tied for 00:16.

Val	paraiso 92 • 13-3 (3-0 HL)														
			Total	3-Ptr		Re	boun	ds							
	Player		FG-FGA	FG-FGA	FT-FTA	Off	Def	Tot	PF	TP	Α	то	Blk	Stl	Min
10	SKARA, David	f	4-6	0-2	2-2	2	3	5	3	10	1	2	0	0	28
25	PETERS, Alec	t	12-20	4-10	11-11	5	9	14	3	39	2	0	1	0	37
14	FERNANDEZ, Vashil	c	0-0	0-0	0-0	4	3	7	5	0	0	1	3	0	19
00	CARTER, Keith	g	1-11	1-8	4-4	0	1	1	1	7	7	0	1	2	33
02	WALKER, Tevonn		6-14	1-4	8-10	1	2	3	3	21	2	0	0	0	28
01	NICKERSON, E. Victor		0-1	0-1	2-2	0	0	0	1	2	0	1	0	1	5
03	JOSEPH, Max		0-0	0-0	0-0	0	0	0	0	0	0	0	0	0	1
05	WALKER, Darien		3-8	1-2	0-0	0	0	0	4	7	0	2	0	1	12
11	HAMMINK, Shane		1-3	0-1	0-0	1	- 4	5	2	2	2	2	0	0	13
23	ADEKOYA, Jubril		1-2	0-0	2-4	1	7	8	1	4	0	1	0	0	24
	Team					1	1	2				1			
	Totals		28-65	7-28	29-33	15	30	45	23	92	14	10	5	4	200
	FG % 1st Half: 18-39 46.2%	20	dhalf: 10	)-26 38.	EV Co	me: 2	20.00		3.1%						Deadba
	G % 1st Half: 18-39 46.2%			-12 38.		me: . me:			3.1% 5.0%						Leboury
	FT % 1st Half: 10-11 90.9%		d half: 19			me: :			7.9%						1
21 25	Player HOGAN, Jaleel BLACKSHEAR, Gerald	t t	3-6	FG-FGA 0-0 0-0	0-3 0-0	2	Def 2 4	4	PF 4 2	TP 6 4	A 0 0	TO 2 0	0	Stl 0	Min 21 23
		-	2-2	0-0 4-5	9-9	2	4	6	2		0	0	2	0	23
01	WILSON, Anton BRUNDIDGE, Carlton	9	3-8	4-5	2-2	2	3	5	4	23 8	0	0	0	0	26
04 23	MCFOLLEY, Josh	9	3-8 0-5	0-0	2-2	2	3	0 0	4	2	1	0	0	0	20
23	JENKINS, Chris	9	4-10	3-5	2-2	1	4	5	5	13	4	1	0	0	28
05	GRANT, Matthew		0-2	0-0	0-0	1	1	2	0	0	0	0	0	1	7
11	WILLIAMS, Jarod		1-1	0-0	0-0	0	0	0	0	2	0	2	0	0	6
15	FOSTER-SMITH, Aaron		0-0	0-0	0-0	0	0	0	0	0	0	0	0	0	6
35	BASS, Paris		5-18	0-1	6-12	2	8	10	4	16	3	4	1	0	35
	Team		0.10	0.	012	1	1	2			0			0	00
	Totals		23-59	7-13	21-30	12	25	37	28	74	8	12	5	1	200
3I Offic	FG % 1st Hall: 10-31 32.3% G % 1st Hall: 3-7 42.9% FT % 1st Hall: 6-12 50.0% ials: Tim Gattis (R), Kevin Mathis (I nical fouls: Valparaiso-None. Detro	2n 2n J), L	d half: 15 arry Marti	I-6 66. 5-18 83. n (U)	7% Ga	me: me: me:	7-13	5	9.0% 3.8% 0.0%						Deadba Ieboun 3
	idance: 1513	2	2nd T	otal					In	0	t	2nd	Fi	ust.	
	araiso 5			92			Poin		Paint	T/I	D (	Chano	e Bri	zak	Bench
Detr		9	45	74			VAL		42	14		19 13			15 31
	FG - VALPO 2nd-02:28, DETROIT 2nd- st lead - VALPO by 27 1st-02-44, DETI			1-22					Sc	, core tie sad cha	d - 0	times.		-	-1

### Game #14 Saturday, Jan. 2, 2016 Valpo 75, UIC 47

# Official Basketball Box Score – Game Totals – Final Statistic: UIC vs Valparaiso 01/02/16 1:00 p.m. at Valparaiso, Ind. (ARC)



### Game #17 Thursday, Jan. 14, 2016 Valpo 68, Milwaukee 56

#### Official Basketball Box Score -- Game Totals -- Final Statistic: Milwaukee vs Valparaiso 01/14/16 7:00 p.m. at Valparaiso, Ind. (ARC) Milwaukee 56 • 12-6 (3-2) Rebounds A FT-FTA Off Def Tof PF 0-0 0 1 1 4 4 2 2 9 11 2 0 0 1 4 4 0 1 0 3 4 0 1 0 3 4 0 1 0 0 0 1 1 0 1 1 0 1 1 0 1 1 0 1 1 0 1 1 0 1 1 0 1 1 0 1 1 0 1 1 0 1 1 0 1 Player PANOSKE, J.J. TIBY, Matt ARIANS, Austin JOHNSON, Jordan SPRINGS, Akeem STULL, Brock WICHMANN, Cody McCLOUD, JayQuan I YI F. J. B FG-FGA 3-7 5-13 1-3 7-13 5-9 0-0 0-1 0-4 0-1 0-0 FG-FGA 1-3 3-5 0-2 2-7 3-5 0-0 0-1 0-2 0-1 0-2 0-1 0-0 LYLE, J.R. PRAHL, Brett Team Totals 21-51 9-26 5-9 4 0 1 18 22 18 56 FG % 1st Hall: 11-27 40.7% 2nd hall: 10-24 41.7% Game: 21-51 41.2% 3FG % 1st Hall: 6-18 33.3% 2nd hall: 3-8 37.5% Game: 9-26 34.6% FT % 1st Hall: 6-2 100 0% 2nd hall: 3-7 42.9% Game: 5-4 55.4%

Val	paraiso 68 • 14-3 (4-0)														
			Total	3-Ptr		Re	boun	ds							
**	Player		FG-FGA	FG-FGA	FT-FTA	Off	Def	Tot	PF	TP	А	TO	Blk	Stl	Min
10	SKARA, David	f	4-6	0-0	0-0	2	1	3	0	8	1	1	1	0	26
25	PETERS, Alec	f	3-10	1-4	0-2	1	8	9	3	7	2	3	0	1	34
14	FERNANDEZ, Vashil	c	6-7	0-0	2-3	4	5	9	3	14	0	1	2	0	26
00	CARTER, Keith	g	1-6	1-4	2-8	1	2	3	2	5	1	1	1	0	28
02	WALKER, Tevonn	g	5-10	1-3	0-0	1	5	6	3	11	3	3	0	2	33
01	NICKERSON, E. Victor		0-0	0-0	0-0	0	0	0	1	0	0	1	0	0	2
05	WALKER, Darien		2-4	2-3	0-0	1	2	3	0	6	1	0	0	2	14
11	HAMMINK, Shane		4-6	0-1	1-2	2	2	4	3	9	0	3	0	1	17
23	ADEKOYA, Jubril		3-7	0-1	2-2	4	2	6	1	8	1	1	0	0	20
	Team					2	2	- 4							
	Totals		28-56	5-16	7-17	18	29	47	16	68	9	14	4	6	200
3	FG % 1st Hall: 15-28 53.69 FG % 1st Hall: 3-8 37.59 FT % 1st Hall: 5-10 50.09	6 21	nd half: 2	1-28 46. 1-8 25. 1-7 28.	0% Ga	me:	28-56 5-16 7-17	3	0.0% 1.3% 1.2%						Deadball lebounds 2
Tech	ials: Terry Wymer, Peter Juzen inical fouls: Milwaukee-None. V idance: 2619														
Sco	re by periods	1st		otal					In	Off		2nd	Fa		
Mite	raukee	30		56			Point		Paint 16	T/O 11		hance	Bre		Bench
Valp	araiso	38	30 0	68			VAL		40	10		20	9		23
	FG - UWM 2nd-01:23, VALPO 2nd- sst lead - UWM by 5 1st-18:45, VAL		17 2nd-03:15							core tied			ies.		

2 200

Deadball Rebounds

Last FG - UWM 2nd-01:23, VALPO 2nd-00:19. Largest lead - UWM by 5 1st-18:45, VALPO by 17 2nd-03:15. UWM led for 11:47. VALPO led for 26:04. Game was ted for 01:59

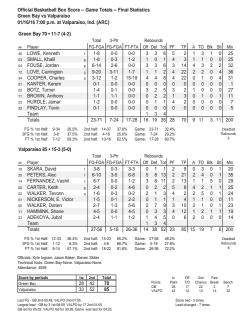


# Men's Basketball Game Notes

Contact: AARON LEAVITT Aaron.Leavitt@valpo.edu Office: 219.464.6953 Cell: 219.476.6680 www.valpoathletics.com

Valpo Sports Media Relations Athletics-Recreation Center 1009 Union Street Valparaiso IN 46383

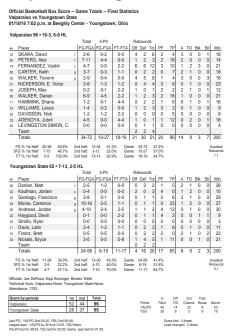
### Game #18 Saturday, Jan. 16, 2016 Valpo 85, Green Bay 70



### Game #21 Sunday, Jan. 24, 2016 Valpo 71, Northern Kentucky 46

Va	lparaiso 71 • 17-4, 7-1 HL														
			Total	3-Ptr			boun								
84	Player			FG-FGA			Def		PF	TP	Α	TO	Blk	Stl	Mir
10	SKARA, David	f	1-5	1-2	0-0	2	2	4	0	3	3	0	0	0	25
14	FERNANDEZ, Vashil	f	1-3	0-0	2-2	6	5	11	3	4	0	1	1	1	24
25	PETERS, Alec	f	4-10	2-6	2-2	2	3	5	4	12	1	1	1	- 1	26
00	CARTER, Keith	9	5-8	4-5	2-4	0	6	6	0	16	2	4	0	0	2
12	WALKER, Tevonn	R	3-9	0-3	4-4	1	3	4	2	10	3	2	0	2	17
01	NICKERSON, E. Victor		0-1	0-0	4-6	1	2	3	2	4	1	0	0	1	1:
33	JOSEPH, Max		0-0	0-0	0-0	0	0	0	0	0	0	0	0	0	- 1
05	WALKER, Darien		2-9	0-4	0-0	0							0		11
11	HAMMINK, Shane		5-8 0-0	0-2	4-5 0-0	2	0	2	0	14	1	0	1	0	2
15	WILLIAMS, Lexus		0-0	0-0	0-0	0	1	1	0	0	0	0	0	0	
22	DAVIDSON, Nick					0	1	1	3	4	1	3		1	2
23	ADEKOYA, Jubril		2-4	0-0	0-0								2		
30	LEVINGSTON SIMON, C.		0-0	0-0	0-0	0	0	0	1	0	0	0	0	0	-
_	Team Totals	_	23-57	7-22	18-23	1	3 28	43	17	71	14	12	5	7	20
10	rthern Kentucky 46 • 7-12, 3	-5		2 Der		Rol	hour		8.3%						
No		-5	Total	3-Ptr	FT-FTA		boun Def	ds	PF	TP	A	то	Blk	Sti	м
	Player	-5	Total		FT-FTA 3-4					TP 3	A	<u>TO</u>	Blk	Stl	
<b>No</b>	Player GARNETT, Jordan		Total FG-FGA	FG-FGA		Off	Def	ds Tot	PF				-		1
<b>No</b>	Player	f f	Total FG-FGA 0-4	FG-FGA 0-0	3-4	Off 0	Def 3	ds Tot 3	PF 2	3	0	1	0	1	1
<b>Vo</b> 11 13	Player GARNETT, Jordan BILLUPS, Jalen WHITE, Tyler	f f g	Total FG-FGA 0-4 7-15	FG-FGA 0-0 0-0	3-4 3-3	Off 0 4	Def 3 4	ds Tot 3	PF 2 1	3	0	1 4	0	1	1 2 3
NO 11 13	Player GARNETT, Jordan BILLUPS, Jalen WHITE, Tyler	f f g g	Total FG-FGA 0-4 7-15 1-8	FG-FGA 0-0 0-0 1-7	3-4 3-3 1-2	0 4 0	Def 3 4 2	ds Tot 3 8 2	PF 2 1	3 17 4	0 1 2	1 4 2	0 1 0	1 1 0	1 2 3 2
NO 11 21 11 25	Player GARNETT, Jordan BILLUPS, Jalen WHITE, Tyler HOLLAND II, Lavone	f f g	Total FG-FGA 0-4 7-15 1-8 4-9	FG-FGA 0-0 0-0 1-7 2-3	3-4 3-3 1-2 0-1	Off 0 4 0	Def 3 4 2 0	ds Tot 3 8 2 0	PF 2 1 3	3 17 4 10	0 1 2 2	1 4 2 2	0 1 0 0	1 1 0	1 2 3 2 2
NO 11 13 13 13 13	Player GARNETT, Jordan BILLUPS, Jalen WHITE, Tyler HOLLAND II, Lavone MURRAY, Cole	f f g g	Total FG-FGA 0-4 7-15 1-8 4-9 0-1	FG-FGA 0-0 0-0 1-7 2-3 0-1	3-4 3-3 1-2 0-1 0-0	Off 0 4 0 0 0	Def 3 4 2 0 4	ds Tot 3 8 2 0 4	PF 2 1 1 3 2	3 17 4 10 0	0 1 2 2 1	1 4 2 2 0	0 1 0 0	1 1 0 1	1 2 3 2 2
No 10 11 11 13 20	Player GARNETT, Jordan BILLUPS, Jalen WHITE, Tyler HOLLAND II, Lavone MURRAY, Cole GILLIS, Brennan	f f g g	Total FG-FGA 0-4 7-15 1-8 4-9 0-1 0-1	FG-FGA 0-0 0-0 1-7 2-3 0-1 0-1	3-4 3-3 1-2 0-1 0-0 2-2	Off 0 4 0 0 0 1	Def 3 4 2 0 4 0	ds Tot 3 2 0 4 1 2 0	PF 2 1 1 3 2 1	3 17 4 10 0 2	0 1 2 2 1 1	1 4 2 2 0	0 1 0 0 1 0	1 1 0 1 0	1 2 3 2 2
No	Piayer GARNETT, Jordan BILLUPS, Jalen WHITE, Tyler HOLLAND II, Lavone MURRAY, Cole GILLIS, Brennan GIESLER, Jake	f f g g	Total FG-FGA 0-4 7-15 1-8 4-9 0-1 0-1 0-1 0-1	FG-FGA 0-0 0-0 1-7 2-3 0-1 0-1 0-0	3-4 3-3 1-2 0-1 0-0 2-2 0-0	Off 0 4 0 0 0 1	Def 3 4 2 0 4 0 4 0 1	ds Tot 3 2 0 4 1 2	PF 2 1 1 3 2 1 2	3 17 4 10 0 2 0	0 1 2 2 1 1 0	1 4 2 2 0 1	0 1 0 1 1 0 0	1 1 0 1 0 0 0	Mi 1 2 3 2 2 1 1 1
No 11 13 13 13 10 12 13	Player GARNETT, Jordan BILLUPS, Jalen WHITE, Tyler HOLLAND II, Lavone MURRAY, Cole GILLIS, Brennan GIESLER, Jake ROSENWINKEL, Matt	f f g g	Total FG-FGA 0-4 7-15 1-8 4-9 0-1 0-1 0-1 0-1 0-1	FG-FGA 0-0 0-0 1-7 2-3 0-1 0-1 0-0 0-1	3-4 3-3 1-2 0-1 0-0 2-2 0-0 0-0 0-0 0-0 3-4	Off 0 4 0 0 0 1 1 0	Def 3 4 2 0 4 0 4 0 1 0	ds Tot 3 2 0 4 1 2 0	PF 2 1 1 3 2 1 2 1 2	3 17 4 10 0 2 0 0	0 1 2 2 1 1 0 0	1 4 2 2 0 1 0 0	0 1 0 1 0 0 0 0 0	1 1 0 1 0 0 0 0	1 2 3 2 2 1
1 1 3 1 5 3 0 2 3 4	Player GARNETT, Jordan BILLUPS, Jalen WHITE, Tyler HOLLAND II, Lavone MURRAY, Cole GILLIS, Brennan GIESLER, Jake ROSENWINKEL, Matt JOHNSON, Todd MCDDNALD, Drew DANOS, Dean	f f g g	Total FG-FGA 0-4 7-15 1-8 4-9 0-1 0-1 0-1 0-1 0-1 0-1 0-0	FG-FGA 0-0 0-0 1-7 2-3 0-1 0-1 0-0 0-1 0-0 0-1 0-0	3-4 3-3 1-2 0-1 0-0 2-2 0-0 0-0 0-0 0-0	Off 0 4 0 0 1 1 1 0 0 3 0 3	Def 3 4 2 0 4 0 1 0 0 1 0 0 3 1	ds Tot 3 8 2 0 4 1 2 0 0 0 0 0 1	PF 2 1 1 3 2 1 2 1 2 1 1	3 17 4 10 0 2 0 0 0	0 1 2 1 1 0 0 0	1 4 2 0 1 0 1 0 1 3 0	0 1 0 1 0 0 0 0 0 0	1 1 0 1 0 0 0 0	1 2 3 2 2 1 1
1 1 3 1 5 3 0 2 3 4	Player GARNETT, Jordan BILLUPS, Jalen WHTE, Tyler HOLLAND II, Lavone MURRAY, Cole GILLIS, Brennan GIESLER, Jake ROSENWINKEL, Matt JOHNSON, Todd MCDONALD, Drew DANOS, Dean Team	f f g g	Total FG-FGA 0-4 7-15 1-8 4-9 0-1 0-1 0-1 0-1 0-1 0-1 0-1 0-0 2-9 1-2	FG-FGA 0-0 0-0 1-7 2-3 0-1 0-1 0-0 0-1 0-0 0-0 1-2	3-4 3-3 1-2 0-1 0-0 2-2 0-0 0-0 0-0 0-0 3-4 0-0	Off 0 4 0 0 1 1 1 0 0 3 0 0 0	Def 3 4 2 0 4 0 1 0 0 3 1 0 0	ds Tot 3 8 2 0 4 1 2 0 0 6 1 0	PF 2 1 1 3 2 1 2 1 1 1 1 1 2	3 17 4 10 0 2 0 0 0 7 3	0 1 2 2 1 1 0 0 0 2 0 0	1 4 2 0 1 0 0 1 3 0 1 3 0	0 1 0 1 0 0 0 0 0 0 0	1 1 0 0 0 0 0 1 0 0 0	1 2 3 2 2 2 1 1 1 2 1
NO 11 13 13 13 13 14	Player GARNETT, Jordan BILLUPS, Jalen WHITE, Tyler HOLLAND II, Lavone MURRAY, Cole GILLIS, Brennan GIESLER, Jake ROSENWINKEL, Matt JOHNSON, Todd MCDDNALD, Drew DANOS, Dean	f f g g	Total FG-FGA 0-4 7-15 1-8 4-9 0-1 0-1 0-1 0-1 0-1 0-0 2-9	FG-FGA 0-0 0-0 1-7 2-3 0-1 0-1 0-1 0-0 0-1 0-0 0-0 0-0	3-4 3-3 1-2 0-1 0-0 2-2 0-0 0-0 0-0 0-0 3-4	Off 0 4 0 0 1 1 1 0 0 3 0 3	Def 3 4 2 0 4 0 1 0 0 1 0 0 3 1	ds Tot 3 8 2 0 4 1 2 0 0 0 0 0 1	PF 2 1 3 2 1 2 1 2 1 1 1 1	3 17 4 10 0 2 0 0 0 7	0 1 2 1 1 0 0 0 2	1 4 2 0 1 0 1 0 1 3 0	0 1 0 1 0 0 0 0 0 0 0 0	1 1 0 1 0 0 0 0 1	1 2 3 2 2 1 1 1 2 1
NO 11 13 13 13 14 14	Player GARNETT, Jordan BILLUPS, Jahen WHITE, Tyler HOLLAND II, Lavone MURRAY, Cole GILLUS, Brennan GIESLER, Jake GULLS, Brennan GIESLER, Jake NGSENWINKEL, Matt JOHNSON, Todd MCDONALD, Drew DANOS, Dean Team Totals	f f g g g 2r	Total FG-FGA 0-4 7-15 1-8 4-9 0-1 0-1 0-1 0-1 0-1 0-0 2-9 1-2 15-51 d halt: 6	FG-FGA 0-0 0-0 1-7 2-3 0-1 0-1 0-1 0-1 0-0 0-1 0-0 0-0 1-2 4-15 20 300	3-4 3-3 1-2 0-1 0-0 2-2 0-0 0-0 0-0 0-0 3-4 0-0 12-16 % Ga	Off 0 4 0 0 0 1 1 1 0 0 3 0 0 9 9 me:	Def 3 4 2 0 4 0 1 0 0 3 1 0 18 15-51	ds Tot 3 8 2 0 4 1 2 0 6 1 0 27 27	PF 2 1 1 3 2 1 2 1 1 2 1 1 1 2 1 7 9.4%	3 17 4 10 0 2 0 0 0 7 3	0 1 2 2 1 1 0 0 0 2 0 0	1 4 2 0 1 0 0 1 3 0 1 3 0	0 1 0 1 0 0 0 0 0 0 0	1 1 0 1 0 0 0 0 1 0 0 4	11 2 3 2 2 2 11 1. 2 1 1 1. 2 1 1 2 0 Deadt
NO 11 13 13 13 14 14 14	Player GARNETT, Jordan BILLUPS, Jalen WHTE, Tyler HOLLAND II, Lavone MURRAY, Cole GILLS, Brennan GIESLER, Jake ROSENWINKEL, Matt JOHNSON, Deen Team Team Totals F0% tst hat - 331 223%	f g g 2 r 2 r	Total FG-FGA 0-4 7-15 1-8 4-9 0-1 0-1 0-1 0-1 0-1 0-1 0-1 0-1	FG-FGA 0-0 1-7 2-3 0-1 0-1 0-0 0-1 0-0 0-0 1-2 4-15 -20 300-4 250	3-4 3-3 1-2 0-1 0-0 2-2 0-0 0-0 0-0 0-0 3-4 0-0 12-16	Off 0 4 0 0 0 1 1 1 0 0 3 0 0 9 9 me: me:	Def 3 4 2 0 4 0 1 0 0 3 1 0 18 15-51 4-15	ds Tot 3 8 2 0 4 1 2 0 0 6 1 0 27 27 2 2	PF 2 1 3 2 1 2 1 1 2 1 1 1 2 1 1 1 2 1 7 9.4%	3 17 4 10 0 2 0 0 0 7 3	0 1 2 2 1 1 0 0 0 2 0 0	1 4 2 0 1 0 0 1 3 0 1 3 0	0 1 0 1 0 0 0 0 0 0 0	1 1 0 1 0 0 0 0 1 0 0 4	11 2 3 2 2 2 11 1. 2 1 1 1. 2 1 1 2 0 Deadt
NO 9 11 13 13 13 14 14 14 14	Player GARNETT, Jordan BILLUPS, Jalan WHITE, Tyler HOLLAND II, Lavone MURRAY, Cole GILLUS, Brennan GIESLER, Jake GULLS, Brennan GIESLER, Jake NGCONALD, Drew DANOS, Dean Team Totals For Statistic Stat 27 3%	f f g g g 2r 2r 2r	Total FG-FGA 0-4 7-15 1-8 4-9 0-1 0-1 0-1 0-1 0-1 0-1 0-1 0-1	FG-FGA 0-0 0-0 1-7 2-3 0-1 0-1 0-0 0-1 0-0 0-0 1-2 4-15 -20 30, -4 25, -13 84,	3-4 3-3 1-2 0-1 0-0 2-2 0-0 0-0 0-0 0-0 3-4 0-0 12-16	Off 0 4 0 0 0 1 1 1 0 0 3 0 0 9 9 me:	Def 3 4 2 0 4 0 1 0 0 3 1 0 18 15-51 4-15	ds Tot 3 8 2 0 4 1 2 0 0 6 1 0 27 27 2 2	PF 2 1 1 3 2 1 2 1 1 2 1 1 1 2 1 7 9.4%	3 17 4 10 0 2 0 0 0 7 3	0 1 2 2 1 1 0 0 0 2 0 0	1 4 2 0 1 0 0 1 3 0 1 3 0	0 1 0 1 0 0 0 0 0 0 0	1 1 0 1 0 0 0 0 1 0 0 4	11 2 3 2 2 2 10 11 1. 2 1 20 Deadt
NO 11 13 13 13 14 14 3 14 14 3 15 13 14 14 14 15 13 14 14 14 14 14 14 14 14 15 15 15 15 15 16 16 16 16 16 16 16 16 16 16	Player GARNETT, Jordan BLILUPS, Jalen WHITE, Tyler HOLLAND II, Lavone MURRAY, Cole GELUS, Brennan GELUS, Brennan GELUS, Brennan GELUS, Brennan GOLAND, Draw DANOS, Dean Team Team Team Team Team Totals FG % terker 3-1 22.0% Ff % terker 3-1 22.3% Ff % terker 3-1 22.3%	f f g g g 2r 2r 2r 2r	Total FG-FGA 0-4 7-15 1-8 4-9 0-1 0-1 0-1 0-1 0-1 0-1 0-1 0-1	FG-FGA 0-0 0-0 1-7 2-3 0-1 0-1 0-1 0-0 0-1 0-0 0-1 0-0 0-1 1-2 4-15 -20 300, -4 250, -13 84J haley	3-4 3-3 1-2 0-1 0-0 2-2 0-0 0-0 0-0 0-0 3-4 0-0 12-16	Off 0 4 0 0 0 1 1 1 0 0 3 0 0 9 9 me: me:	Def 3 4 2 0 4 0 1 0 0 3 1 0 18 15-51 4-15	ds Tot 3 8 2 0 4 1 2 0 0 6 1 0 27 27 2 2	PF 2 1 3 2 1 2 1 1 2 1 1 1 2 1 1 1 2 1 7 9.4%	3 17 4 10 0 2 0 0 0 7 3	0 1 2 2 1 1 0 0 0 2 0 0	1 4 2 0 1 0 0 1 3 0 1 3 0	0 1 0 1 0 0 0 0 0 0 0	1 1 0 1 0 0 0 0 1 0 0 4	11 2 3 2 2 2 10 11 1. 2 1 20 Deadt
NO 11 13 13 13 13 13 13 13 14 14 14 13 13 10 12 13 14 14 14 15 13 14 14 14 15 13 14 14 15 13 14 15 13 14 15 13 14 15 13 14 15 13 14 15 13 14 15 15 15 15 15 15 15 15 15 15	Player GARNETT, Jordan BILLUPS, Jahn WHITE, Tyler HOLLAND II, Lavone MURRAY, Cole GILLUS, Brennan GIESLER, Jake GILLUS, Brennan GIESLER, Jake NGSENWINKEL, Matt JOHNSON, Todd MCCONALD, Drew DANOS, Dean Todals MCCONALD, Drew DANOS, Dean Todals Todals Todals Todals Todals Todals Todals Gistafiata 5-31 22.0% Fo's ta Hatt 5-13 22.0%	f f g g g 2r 2r 2r 2r	Total FG-FGA 0-4 7-15 1-8 4-9 0-1 0-1 0-1 0-1 0-1 0-1 0-1 0-1	FG-FGA 0-0 0-0 1-7 2-3 0-1 0-1 0-1 0-0 0-1 0-0 0-1 0-0 0-1 1-2 4-15 -20 300, -4 250, -13 84J haley	3-4 3-3 1-2 0-1 0-0 2-2 0-0 0-0 0-0 0-0 3-4 0-0 12-16	Off 0 4 0 0 0 1 1 1 0 0 3 0 0 9 9 me: me:	Def 3 4 2 0 4 0 1 0 0 3 1 0 18 15-51 4-15	ds Tot 3 8 2 0 4 1 2 0 0 6 1 0 27 27 2 2	PF 2 1 3 2 1 2 1 1 2 1 1 1 2 1 1 1 2 1 7 9.4%	3 17 4 10 0 2 0 0 0 7 3	0 1 2 2 1 1 0 0 0 2 0 0	1 4 2 0 1 0 0 1 3 0 1 3 0	0 1 0 1 0 0 0 0 0 0 0	1 1 0 1 0 0 0 0 1 0 0 4	1 2 3 2 2 2 1 1 1 1 2 0 20 Dead
NO 11 13 13 13 13 13 13 13 14 14 14 13 13 10 12 13 14 14 14 15 13 14 14 14 15 13 14 14 15 13 14 15 13 14 15 13 14 15 13 14 15 13 14 15 13 14 15 15 15 15 15 15 15 15 15 15	Player GARNETT, Jordan BLILUPS, Jalen WHITE, Tyler HOLLAND II, Lavone MURRAY, Cole GELUS, Brennan GELUS, Brennan GELUS, Brennan GELUS, Brennan GOLAND, Draw DANOS, Dean Team Team Team Team Team Totals FG % terker 3-1 22.0% Ff % terker 3-1 22.3% Ff % terker 3-1 22.3%	f f g g g 2r 2r 2r 2r	Total FG-FGA 0-4 7-15 1-8 4-9 0-1 0-1 0-1 0-1 0-1 0-1 0-1 0-1	FG-FGA 0-0 0-0 1-7 2-3 0-1 0-1 0-1 0-0 0-1 0-0 0-1 0-0 0-1 1-2 4-15 -20 300, -4 250, -13 84J haley	3-4 3-3 1-2 0-1 0-0 2-2 0-0 0-0 0-0 0-0 3-4 0-0 12-16	Off 0 4 0 0 0 1 1 1 0 0 3 0 0 9 9 me: me:	Def 3 4 2 0 4 0 1 0 0 3 1 0 18 15-51 4-15	ds Tot 3 8 2 0 4 1 2 0 0 6 1 0 27 27 2 2	PF 2 1 3 2 1 2 1 1 2 1 1 1 2 1 1 1 2 1 7 9.4%	3 17 4 10 0 2 0 0 0 7 3	0 1 2 2 1 1 0 0 0 2 0 0	1 4 2 0 1 0 0 1 3 0 1 3 0	0 1 0 1 0 0 0 0 0 0 0	1 1 0 1 0 0 0 0 1 0 0 4	11 2 3 2 2 2 10 11 1. 2 1 20 Deadt
11 11 13 13 14 14 14 13 14 14 15 13 14 14 15 13 14 14 15 13 14 14 15 13 14 14 15 13 14 14 15 15 15 15 15 15 15 15 15 15	Player GARNET, Jordan BILLUPS, Jalan WHITE, Tyler HOLLAND II, Lavone MURRAY, Cole GILLUS, Brennan GIESLER, Jake GULLS, Brennan GIESLER, Jake Society, Michael Schull, Charl MCCONALD, Drew DANOS, Dean Team Totals Cole Star Hart S-11 27 3K MCCONALD, Drew DANOS, Dean Totals Totals For Star Hart S-11 27 3K For Star Hart S-11 27 3K Cole Star Hart S-11 27 3K Co	f f g g g g 2r 2r 2r 2r 2r	Total FG-FGA 0-4 7-15 1-8 4-9 0-1 0-1 0-1 0-1 0-1 0-1 0-1 0-1	FG-FGA 0-0 0-0 1-7 2-3 0-1 0-1 0-1 0-0 0-1 0-0 1-2 4-15 -20 300 -4 255 -13 84J haley None.	3-4 3-3 1-2 0-1 0-0 2-2 0-0 0-0 0-0 0-0 3-4 0-0 12-16	Off 0 4 0 0 0 1 1 1 0 0 3 0 0 9 9 me: me:	Def 3 4 2 0 4 0 1 0 0 3 1 18 15-51 12-16	ds Tot 3 8 2 0 4 1 2 0 6 1 0 27 7 7	PF 2 1 1 3 2 1 1 2 1 1 1 2 1 1 1 2 1 1 1 2 1 1 2 1 1 2 1 1 2 1 1 2 1 1 2 1 1 2 1 1 2 1 1 2 1 1 2 1 1 2 1 1 2 1 1 2 1 1 2 1 1 2 1 1 2 1 1 2 1 1 2 1 1 1 2 1 1 2 1 1 1 2 1 1 2 1 1 1 2 2 1 1 1 1 2 1 1 1 2 1 1 1 2 1 1 1 2 1 1 1 2 1 1 1 2 1 1 1 2 1 1 1 2 1 1 1 1 2 1 1 1 1 2 1 1 1 1 2 1 1 1 1 1 2 1 1 1 1 1 1 1 1 1 1 1 1 1	3 17 4 10 0 2 0 0 0 7 3 46	0 1 2 2 1 1 1 0 0 0 2 0 9	1 4 2 2 0 1 0 0 1 3 0 1 15	0 1 0 0 1 0 0 0 0 0 0 0 0 2	1 1 0 0 0 0 0 0 1 0 0 0 4	1: 2 3 2 2 2 1 1: 1: 2 1 20 20 20 20 2,1
10 11 11 13 11 15 33 14 44 33 44 44 33 66 66 66 66 67 66 67 67 67 67	Player GARNETT, Jordan BILLUPS, Jalan WHITE, Tyler HOLLAND II, Lavone MURRAY, Cole GUESS Er Man ROSENWINKEL, Mat ROSENWINKEL, Mat ROSENWINKEL, Mat ROSENWINKEL, Mat ROSENWINKEL, Mat ROSENWINKEL, Mat ROSENT Totals FG % tri Hat 7 5 % tri Hat 7 % % tri Hat 7 % % % % % % % % % % % % % % % % % % %	f f g g g 2r 2r 2r	Total FG-FGA 0-4 7-15 1-8 4-9 0-1 0-1 0-1 0-1 0-1 0-1 0-1 0-1	FG-FGA 0-0 0-0 1-7 2-3 0-1 0-1 0-1 0-1 0-1 0-0 0-0 0-0 1-2 4-15 -20 300 -4 250 -13 84J haley None.	3-4 3-3 1-2 0-1 0-0 2-2 0-0 0-0 0-0 0-0 3-4 0-0 12-16	Off 0 4 0 0 0 1 1 1 0 0 3 0 0 9 9 me: me:	Def 3 4 2 0 4 0 1 0 0 3 1 0 18 15-51 4-15	ds Tot 3 8 2 0 4 1 2 0 0 6 1 0 27 2 27 7 5 5	PF 2 1 1 3 2 1 2 1 1 2 1 1 2 1 1 2 1 1 2 1 1 2 .7% 5.0%	3 17 4 10 0 2 0 0 0 0 7 3 46	0 1 2 2 1 1 0 0 0 2 0 9	1 4 2 2 0 1 0 0 1 3 0 1 15	0 1 0 0 1 0 0 0 0 0 0 0 0 2	1 1 0 1 0 0 0 0 1 1 0 0 4 5 5 5 5 5 5 5 5 5 5 5 5 5 5 5 5 5	1 2 3 2 2 1 1 1 20 20 20 20 20 20

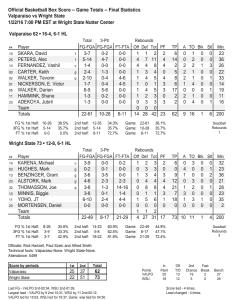
### Game #19 Monday, Jan. 18, 2016 Valpo 96, Youngstown State 65



### Game #22 Thursday, Jan. 28, 2016 Valpo 77, Cleveland State 52

#### Official Basketball Box Score – Game Totals – Final Statistics Cleveland State vs Valparaiso 01/28/16 7:00 p.m. at Valparaiso, Ind. (ARC) Cleveland State 52 • 7-15 (2-7) TP A TO ## Player 05 BLOUNT, Jibri 05 BLOUNT, Jibri 05 BLOUNT, Jibri 05 EDWARDS, Rob 06 CARPENTER, Kenny 01 HALES, Tarrall 05 SLOAN, Derek 11 HALES, Inorallan 14 HASBARCEN, Tim 14 MASWEL, Notastan 14 KASBARCEN, Tim 14 MASWEL, Nelson 22 SCALES, Aaron 34 ROGERES, Jaron 34 ROGULO, Vinny Taam Taam 1-2 5-12 4-8 4-7 0-1 1-1 0-0 1-2 0-4 0-1 0-0 2-6 Team Totals 18-44 200 FG % 1st Half: 8-22 36.4% 2nd half: 10-22 45.5% Game: 18-44 40.9% 3FG % 1st Half: 1-4 25.0% 2nd half: 2-6 33.3% Game: 3-10 30.0% FT % 1st Half: 6-9 66.7% 2nd half: 7-14 50.0% Game: 13-25.5% Valparaiso 77 • 18-4 (8-1) Player SKARA, David PETERS, Alec PETERS, Alec CARTER, Keith WALKER, Tevonn NICKERSON, E. Victor JOSEPH, Max WAL TP 10 18 8 7 Min 20 29 26 24 Off Def Tot 3 0 3 2 4 6 3 5 8 0 5 5 1 0 1 0 0 0 1 1 2 1 3 4 0 2 2 0 0 0 1 3 4 0 0 0 2 3 5 0 0 0 2 3 5 0 0 0 3 2 5 16 25 41 2 5 0 0 1 3 0 1 0 0 5 0 7 1 0 1 0 16 1 14 1 5 0 19 1 20 0 4 0 3 WILKERSON, E. Vic JOSEPH, Max WALKER, Darien HAMMINK, Shane WILLIAMS, Lexus DAVIDSON, Nick ADEKOYA, Jubril LEVINGSTON SIMC Team Team 29-58 11-24 8-14 200 FG % 1st Hall: 14-30 48.7% 2nd hall: 15-28 53.6% Game: 29-58 50.0% 3FG % 1st Hall: 6-13 46.2% 2nd hall: 5-11 45.5% Game: 11-24 45.8% FT % 1st Hall: 2-6 33.3% 2nd hall: 6-8 75.0% Game: 8-14 57.1% ials: Joe DeRosa, William Jacobson, Larry Martin mical fouls: Cleveland State-None. Valparaiso-None. rdance: 2313 1st 2nd Total 23 29 52 36 41 77 Score by periods In Off 2nd Fast Points Paint T/O Chance Break Bench CSU 22 6 3 2 16 VALPO 36 12 20 6 31 Last FG - CSU 2nd-06:40, VALPO 2nd-01:42. Largest lead - CSU by 2 1st-19:24, VALPO by 27 2nd-01:21. CSU led for 00:53. VALPO led for 37:34. Game was tied for 01:31. Score tied - 1 time. Lead changed - 1 time

### Game #20 Friday, Jan. 22, 2016 Wright State 73, Valpo 62



### Game #23 Saturday, Jan. 30, 2016 Valpo 97, Youngstown State 68

Backathall Box Score -- Came Totale -- Final S

You	icial Basketball Box Score Ingstown State vs Valparai 30/16 7:00 p.m. at Valparais	iso			nal Stati	stics									
Yo	ungstown State 68 • 9-14 (4	1-6)													
			Total	3-Ptr			oun								
44	Player				FT-FTA			Tot		TP	Α	TO	Blk	Stl	Min
00	Donlan, Matt	f	2-7	2-5	6-6	0	2	2	2	12	1	0	0	1	34
32	Kaufman, Jorden	с	2-5	0-0	2-3	1	2	3	4	6	0	0	1	0	15
12	Morse, Cameron	g	8-15	2-5	9-10	0	3	3	0	27	2	2	0	0	36
23	Santiago, Francisco	g	2-3	0-1	0-2	0	0	0	3	- 4	0	2	0	0	16
25	Andrews, Jordan	g	1-7	1-4	4-4	1	5	6	4	7	1	2	0	0	23
02	Haygood, Devin		0-0	0-0	2-4	0	0	0	2	2	0	0	0	0	6
10	Strollo, Ryan		1-1	1-1	0-0	0	0	0	0	3	0	0	0	0	3
11	Davis, Latin		1-6	0-1	0-0	2	1	3	2	2	3	0	0	1	27
Wardroff, Tyler         0-0															
15         Frantz, Brett         0-2         0-2         3-4         0         1         1         3         0         2         0         1         15           33         Nickels, Bryce         1-8         0-0         0-2         0         5         5         3         2         1         0         1         0         23															
33 Nickels, Bryce 1-8 0-0 0-2 0 5 5 3 2 1 0 1 0 23 Team 1 2 3															
	Totals		18-54	6-19	26-35	5	21	26	21	68	8	8	2	3	200
3	FG % 1st Half: 8-27 29.6% FG % 1st Half: 4-11 36.4% FT % 1st Half: 12-14 85.7% paraiso 97 • 19-4 (9-1)	2r	id half: 14	1-8 25. 1-21 66.	0% Ga	ne: 2	6-19 26-35	3	3.3% 1.6% 4.3%						Deadbal Iebound 3
			Total	3-Ptr			oun								
44	Player			FG-FGA				Tot		TP		TO	Blk	Stl	Min
10	SKARA, David	f	1-6	0-1	1-1	1	3	4	5	3	3	1	0	1	17
25	PETERS, Alec	f	7-10	1-3	3-3	3	4	7	3	18	0	1	0	1	21
14	FERNANDEZ, Vashil	c	5-8	0-0	1-5	3	10	13	2	11	0	0	2	0	23
00	CARTER, Keith	g	5-9	2-4	1-1	0	4	- 4	2	13	3	0	0	0	19
02	WALKER, Tevonn	g	3-5	0-1	1-2	0	4	4	3	7	3	0	0	1	22
01	NICKERSON, E. Victor		1-2	0-0	0-0	0	2	2	2	2	5	1	0	1	13
03	JOSEPH, Max		1-3	0-1	4-5	0	0	0	1	6	0	1	0	1	9
05	WALKER, Darien		2-4	2-2	2-2	0	3	3	4	8	1	- 4	0	0	24
11	HAMMINK, Shane		2-4	0-0	4-4	0	0	0	1	8	1	1	0	0	18
15	WILLIAMS, Lexus		0-1	0-0	0-0	0	0	0	0	0	0	0	0	0	5
22	DAVIDSON, Nick		1-2	1-2	2-2	0	1	1	2	5	0	1	0	0	4
23	ADEKOYA, Jubril		6-8	3-4	1-1	2	2	4	1	16	2	1	0	0	22
30	LEVINGSTON SIMON, C.		0-0	0-0	0-0	1	1	2	1	0	1	0	0	0	3
	Team					0	3	3							
3	Totals FG % 1st Half: 21-36 58.3% FG % 1st Half: 4-8 50.0% FT % 1st Half: 8-8 100.0%	2r		9-18 -26 50. -10 50. -18 66.	0% Ga	10 me: 3 me: 1 me: 2	9-18	5	27 4.8% 0.0% 6.9%	97	19	11	2		200 Deadba Iebound 3
Tech Atter	ials: Jeff Spedoske, Jeffrey Smith, inical fouls: Youngstown State-Nor idance: 4520 re by periods 1	st	/alparaiso-	otal					In	Of		2nd	Fr	ist	
You	ngstown State 3			68			Point YSU	5	Paint 16	T/C 11		hanci 5	Bre		Bench 12
Valp	varaiso 5	4	43 !	97			VALF	0	48	4		5 15		2	12 45
Laro	FG - YSU 2nd-00:45, VALPO 2nd-02:3 ist lead - YSU None, VALPO by 32 2nd led for 00:00. VALPO led for 38:50. Ga	6-01:	19. was tied for	01:10.					Si	core tie ad cha		imes.			



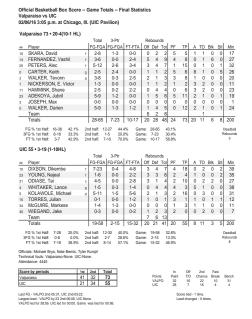
# **Men's Basketball Game Notes**

Contact: AARON LEAVITT Aaron.Leavitt@valpo.edu

Office: 219.464.6953 Cell: 219.476.6680 www.valpoathletics.com

Valpo Sports Media Relations Athletics-Recreation Center 1009 Union Street Valparaiso IN 46383

### Game #24 Saturday, Feb. 6, 2016 Valpo 73, UIC 55

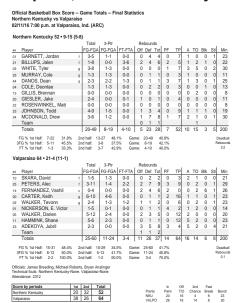


Game #27

Tuesday, Feb. 16, 2016

Valpo 66, Cleveland State 43

### Game #25 Thursday, Feb. 11, 2016 Valpo 64, Northern Kentucky 52



### Game #28 Friday, Feb. 19, 2016 Valpo 86, Oakland 84

Score tied - 1 time. Lead changed - 2 time:

#### Official Basketball Box Score – Game Totals – Final Statistics Valparaiso vs Cleveland State 2/16/16 7:00 pm at Cleveland, Ohio - Quicken Loans Arena Valparaiso 66 • 22-5, 12-2 HL Player PETERS, Alec PETERS, Alec FERNANDEZ, Vashil CARTER, Keith WALKER, Tevronn JOSEPH, Max WALKER, Darien SKARA, David SKARA, David SHARA, SON, Nick DOEKOYA, Jubril COEKOYA, SIMMA (2014) Min 28 27 25 27 24 5 21 18 2 18 2 23 ADEKOYA, Jubri 30 LEVINGSTON SIMON, C. Team Totals 7 200 FG % 1st Hall: 12-32 37.5% 2nd hall: 15-27 55.6% Game: 27-59 45.8% 3FG % 1st Hall: 2-10 20.0% 2nd hall: 4-8 50.0% Game: 6-18 33.3% FT % 1st Hall: 3-4 75.0% 2nd hall: 3-7 42.9% Game: 6-11 54.5% Deadball Cleveland State 43 • 8-19, 3-11 HL Player SLOAN, Derek FLANNIGAN, Demonte YATES, Andre EDWARDS, Rob HALES, Terrell CARPENTER, Kenny IANISEN, Jenethen A TO Bik Sti 0 2 0 1 3 6 2 0 Off Def Tot FG-FGA 0-0 0-1 1-2 1-3 0-0 2-5 0-0 1-1 1-1 0-0 0-0 0-0 Min 28 28 32 31 10 31 2 12 2-7 3-10 2-10 3-7 0-1 2-7 0-0 1-1 1-2 0-3 0-1 0-3 0-0 4-4 0-0 0-0 0-0 2-2 0-0 0-0 0-0 0-0 0-0 JANSSEN, Jonathar HASBARGEN, Tim MAXWELL, Nelson SCALES, Aaron 4 12 10 ROGERS, Jeron Team 14-49 6-13 3 200 9-13 FG % 1st Half: 7-28 25.0% 2nd half: 7-21 33.3% Game: 14-49 28.6% 3FG % 1st Half: 2-5 40.0% 2nd half: 4-8 50.0% Game: 6-13 48.2% FT % 1st Half: 1-5 20.0% 2nd half: 8-8 100.0% Game: 9-13 69.2% Officials: Bret Smith, Tim Gattis, Kevin Mathis Technical fouls: Valparaiso-None. Cleveland State-None Amendance: 1545 Score by periods In Off 2nd Fast Points Paint T/O Chance Break Bench VALPO 38 15 21 4 25 CSU 14 11 10 2 14 1st 2nd Total 29 37 66 17 26 43 araiso eland State

Last FG - VALPO 2nd-01:38, CSU 2nd-00:01. Largest lead - VALPO by 28 2nd-01:38, CSU None. VALPO led for 38:09. CSU led for 00:00. Game was

Oal	icial Basketball Box Sco kland vs Valparaiso 19/16 7:00 p.m. at Valpar				nal Stati	stic
Oa	kland 84 • 19-10 (11-5)					
			Total	3-Ptr		R
44	Player		FG-FGA	FG-FGA	FT-FTA	Of
04	HAYES, Jalen	f	5-10	1-1	8-10	1
13	BRECHTING, Brad	с	0-0	0-0	0-0	0
02	DANIELS, Nick	g	1-1	1-1	0-0	C
20	FELDER, Kay	9	9-21	3-9	5-9	1
30		g	0-1	0-1	2-2	1
10			0-2	0-2	3-3	0
14	HILL-MAIS, Xavier		0-0	0-0	0-0	0
21	CUMBERLAND, Jaevin		0-0	0-0	0-0	0
24	GIBSON, Percy		6-12	1-2	1-4	- 4
25			0-0	0-0	0-0	0
35	WALKER, Martez		5-9	2-4	5-8	0
	Team					- 4

Last FG - OAK 2nd-00:01, VALPO 2nd-01:00. Largest lead - OAK by 2 1st-19:03, VALPO by 17 1st-09:43. OAK led to: 01:37, VALPO led for 37:33, Game, was ted for 01:47.

Score tied - 1 time.

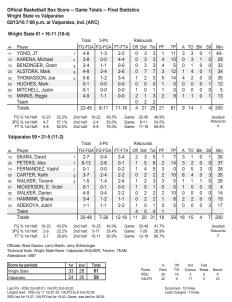
Last FG - NKU 2nd-01:27, VALPO 2nd-02:30. Lasrgest lead - NKU by 4 1st-17:08, VALPO by 22 2nd-12:57. NKU led for 07:27, VAL PO led for 35:27, Game, was tied for 01:16.

# Betounds M Def TO PF P A TO Bik Sti Min 0 1 7 8 4 19 1 2 0 1 33 0 0 0 0 0 6 0 4 4 3 3 4 0 0 2 2 1 5 6 4 26 8 4 0 2 40 1 0 1 0 1 0 1 0 1 0 1 0 1 2 40 1 2 1 0 1 2 1 0 1 1 0 1 2 1 0 1 2 1 0 1 2 1 0 1 2 1 0 1 1 0 1 2 1 0 1 1 1 1 1 1 1 1</td

30	DURSET-WALKER, S.		0-1	0-1	Z=2	1	0	- 1	2	- 2	0	- 1	0	0	17
10	HOOPER, Max		0-2	0-2	3-3	0	0	0	3	3	0	0	0	0	16
14	HILL-MAIS, Xavier		0-0	0-0	0-0	0	0	0	0	0	0	0	0	0	1
21	CUMBERLAND, Jaevin		0-0	0-0	0-0	0	0	0	0	0	0	0	0	0	1
4	GIBSON, Percy		6-12	1-2	1-4	- 4	8	12	3	14	0	3	1	1	25
5	OLUJOBI, Femi		0-0	0-0	0-0	0	0	0	0	0	0	1	0	0	- 4
35	WALKER, Martez		5-9	2-4	5-8	0	1	1	3	17	0	3	0	1	35
	Team					4	- 4	8	1						
	Totals		26-56	8-20	24-36	11	30	41	24	84	13	14	1	5	200
3	FG % 1st Half: 11-21 52.49 FG % 1st Half: 4-8 50.09 FT % 1st Half: 12-18 66.79	6 2r	id half: 1 id half: 4 id half: 1	1-12 33.	3% Ga	me: 2 me: me: 2	8-20	4	8.4% 0.0% 8.7%						Deadball Rebounds 2
Val	lparaiso 86 • 23-5 (13-2)		Total	3-Ptr		Po	boun	de							
	Player			FG-FGA	CT CTA			Tot	PF	TP		то	DII.	St	Min
	PETERS, Alec	ť	6-7	2-3	2-3	3	11	14	2	16	0	10	0	0	33
25 14	FERNANDEZ, Vashil		5-9	2-3	2-3	4	2	14	4	10	1	0	3	0	28
		c	6-12				2		4	13	7				
00	CARTER, Keith	9		1-4	0-0	1		2	4	13		1	2	1	29
12	WALKER, Tevonn	9	4-13 4-12	1-3	1-6	2	3	5	4	10	0	1	0	0	30 24
11	HAMMINK, Shane NICKERSON, E. Victor	9	4-12	0-2	3-3 5-7	1	2	2	2	7	2	0	0	1	24
01			1-2	0-0			2	2	2	4	2	0	0	1	
05	WALKER, Darien		0-0	0-4	2-2	2	0	2	0	4	0	0	0	0	23
10	SKARA, David		4-9	2-4	2-2	1	5	6	3	12	0	2	1	0	20
23	ADEKOYA, Jubril		4-9	Z-4	2-2	0	3	3	3	12	0	2	1	0	20
-	Team Totals		31-70	6-20	18-27	15	29	44	23	86	14	6	6	3	200
3	FG % 1st Half: 17-36 47.29 FG % 1st Half: 4-11 36.49 FT % 1st Half: 8-10 80.09	6 2r 6 2r	id half: 1 id half: id half: 1	4-34 41. 2-9 22.	2% Ga 2% Ga	me: :	31-70 6-20	4	4.3% 0.0% 8.7%	001	.4	0	0	,	Deadball Rebounds 3
Tech Atter	ials: Brent Hampton, Alfred Sm hnical fouls: Oakland-TEAM. Va ndance: 4863 we by periods		ó-None.	otal					In	0		2nd	F		
	dand	38		84			Poin	5	Paint	T)	0 0	hance	Bri	ak	Bench
	caraiso	46		86			OAK		30	2		11	1		34
v alļ		-+0	-10	~~			VAL	20	34	1	5	17	- 2		23

### Points Paint T/O Chance Break Bencl OAK 30 2 11 15 34 VALPO 34 15 17 2 23 Score tied - 1 time.

### Game #26 Saturday, Feb. 13, 2016 Wright State 61, Valpo 59



### Game #29 Sunday, Feb. 21, 2016 Valpo 90, Detroit 74

Official Basketball Box Score -- Game Totals -- Final Statistic

Det	roit vs Valparaiso 1/1/16 1:30 p.m. at Valpara				nai Stati	STICS								
Det	roit 74 • 15-13 (9-7)													
000			Total	3-Ptr		Rok	ounds							
	Player				FT-FTA				PF TI		то	Blk	Stl	Min
00	JENKINS, Chris	f	2-5	2-3	0-0	0	4	4	2 1		2	1	0	30
21	HOGAN, Jaleel	f	1-2	0-0	2-6	1	1	2	3		3	0	0	30
35	BASS. Paris		10-17	2-2	6-11	3	4	7	3 2		6	1	4	36
01	WILSON, Anton		5-11	4-10	3-3	1	3	4	4 1		0	0	1	36
01	BRUNDIDGE, Carlton	9	7-11	1-1	4-4	0	4	4	2 1		1	0	2	33
11	WILLIAMS, Jarod	9	0-0	0-0	0-1	0	0	0	1 1		1	0	0	6
15	FOSTER-SMITH, Aaron		0-0	0-0	0-0	0	0	0	1 1		0	0	1	8
23	MCFOLLEY, Josh		0-2	0-0	0-0	0	1	1	2		0	0	2	12
25	BLACKSHEAR, Gerald		0-0	0-0	0-2	0	0	0	2		1	0	0	9
20	Team		0-0	0-0	0-0	0	2	2	2	1 0		0	0	3
_	Totals		25-48	9-17	15-27	5			20 7.	1 13	14	2	10	200
	Totala		20.40	0.11	13-27	5	10 4	241.	20 //	113	1.4	2	10	200
	FG % 1st Half: 15-25 60.09		nd half: 10			me: 2		52.1						Deadball
	FG % 1st Half: 6-9 66.79 FT % 1st Half: 1-3 33.39			-8 37. I-24 58		ne: 1 ne: 1	9-17	52.1					F	lebounds 5
	PT 76 1St Piair: 1+3 33.37	5 21	nd nair: 14	-24 08.	3% Gai	ne: 1	0-27	00.1	076					5
Val	paraiso 90 • 24-5 (14-2)													
			Total	3-Ptr		Rok	ounds							
	Player			IFG-FGA	FT-FTA	Off			PF TI	> A	то	Blk	Stl	Min
_	PETERS, Alec	f	7-12	5-8	13-15	7		11	1 3		3	0	0	34
25 14	FERNANDEZ, Vashil	c	2-3	0-0	4-4	3	6	9	3 1		1	5	0	27
14	CARTER, Keith		4-9	3-4	2-4	0	4	4	4 1		1	0	5	36
00	NICKERSON, E. Victor	9	0-5	0-3	1-2	0	2	2	3		1	0	0	22
	WALKER, Darien	g	3-7	0-3	1-2	2	2	4	0		2	0	2	15
05	WALKER, Darien	g	2-9	0-2	2-3	1	2	4	3 1		2	0	2	28
02	JOSEPH. Max		0-0	0-0	0-0	0	0	0	0 1		1	0	2	20
03	HAMMINK, Shane		5-7	3-3	1-1	1	3	4	5 1		1	0	0	19
11	WILLIAMS, Lexus		0-0	0-0	0-0	0	0	0	0 1		0	0	0	0+
15 22	DAVIDSON, Nick		0-0	0-0	0-0	0	0	0	0 1		0	0	0	0+
	ADEKOYA, Jubril		4-6	1-1	0-0	1	1	2	2		0	0	0	19
23	LEVINGSTON SIMON. C		0-0	0-0	0-0	0	0	0	0 1		0	0	0	0+
30	Team		0-0	0-0	0-0	0	0	0	0 1	10	1	0	U	0+
_	Totals		27-58	12-26	24-31	15			21 9	20	13	5	9	200
	Iotais		27-58	12-20	24-31	15	24 .	391.	21 9	J 20	13	э	9	200
	G % 1st Half: 15-30 50.09		nd half: 12			ne: 2		46.						Deadball
	G % 1st Hall: 7-15 46.79			-11 45.		ne: 1		46.3					F	ebounds 4.1
	FT % 1st Hall: 11-13 84.69	5 21	nd half: 13	-18 72.	2% Gar	ne: 2	4-31	77.	4%					4,1
Offic	ials: Doug Sirmons, Paul Szelc.	Bert S	Smith											
	nical fouls: Detroit-None. Valpa	raiso-1	ione.											
	dance: 4151													
Valp	araiso clinches outright 2016 He	orizon	League reg	ular seaso	n title.									
Sco	re by periods	1st	2nd T	otal					In	0#	2nd	Fr	et.	
Detr		37		74			Points		Paint	T/O	Chanc	e Bre	sak	Bench
	araiso	48		90			DETRO		22	12	3	1		0
C. sub							VALPO	J	26	24	10	1	4	29
	FG - DETROIT 2nd-00:04, VALPO									tied - 0				
Large	st lead - DETROIT None, VALPO b OIT led for 00:00, VALPO led for 3	y 21 2r	d-07:22.	1 1-1 01-22					Lead	hanged	5 - 0 tin	nes.		
DETR	CONTINUE NOT DOUDD. VALIPUI RED TOP 3	0.36. G	ame was tie	ia iai d1:22.										

# 2015-2016 Valparaiso Men's Basketball Valparaiso Combined Team Statistics (as of Feb 24, 2016) All games

	RECOF	RD:			ov	'ERAI	LL	F	IOME		Α	WAY	,		NEU	TRA	L	_				
	ALL GA	AMES				24-5			14-1			10-4			0	-0		_				
	CONFE	-				14-2			8-1			6-1				0-0						
	NON-C	ONFE	RENC	E		10-3			6-0			4-3			0	-0						
					Total		3-Poii	nt.	F-Thro	14/		Rebo	inde									
##	Player	qp-qs	min	ava	fg-fga	fg%		". 3fg%		ft%	off	def	tot	avq	pf	dq	а	to	blk	stl	pts	avg
25	PETERS, Alec	<u>99-93</u> 29-29	879		162-322	.503			102-120	.850	75	162	237	8.2	61	0	30	44	7	22	495	17.1
02	WALKER, Tevonn	25-24	594		89-218	.408	26-82	.317		.640	25	67	92	3.7	66	2	46	31	3	24	252	10.1
00	CARTER, Keith	28-28	771		92-219	.420		.379		.594	14	76	90	3.2	62	3	120	41	7	44	269	9.6
11	HAMMINK, Shane	27-2	524		84-156	.538		.319		.797	15	62	77	2.9	52	2	43	53	3	19	230	8.5
05	WALKER, Darien	28-13	566	20.2	79-206	.383	32-95	.337	31-39	.795	23	84	107	3.8	40	0	29	30	3	20	221	7.9
23	ADEKOYA, Jubril	29-1	543	18.7	69-133	.519	15-24	.625	40-52	.769	35	87	122	4.2	62	1	26	37	8	21	193	6.7
10	SKARA, David	23-13	466	20.3	54-122	.443	15-51	.294	30-41	.732	25	44	69	3.0	48	2	37	29	8	10	153	6.7
14	FERNANDEZ, Vashil	28-28	708	25.3	71-139	.511	0-0	.000	28-57	.491	83	132	215	7.7	85	3	13	38	86	15	170	6.1
01	NICKERSON, E. Victor	24-6	367	15.3	28-98	.286	5-32	.156	45-61	.738	11	45	56	2.3	47	0	31	39	2	13	106	4.4
22	DAVIDSON, Nick	13-0	76	5.8	7-18	.389	2-8	.250	13-14	.929	1	4	5	0.4	6	0	6	1	0	3	29	2.2
15	WILLIAMS, Lexus	13-0	91	7.0	9-28	.321	3-17	.176	3-5	.600	3	8	11	0.8	8	0	6	4	0	6	24	1.8
03	JOSEPH, Max	20-1	174	8.7	8-33	.242	2-14	.143	15-23	.652	7	15	22	1.1	18	0	17	11	0	12	33	1.7
30	LEVINGSTON SIMON,	11-0	41	3.7	4-6	.667	0-0	.000	0-0	.000	5	7	12	1.1	11	1	2	1	0	0	8	0.7
	Team										47	50	97		1			7				
	Total	29	5800		756-1698	.445	228-638	.357	443-615	.720	369	843	1212	41.8	567	14	406	366	127	209	2183	75.3
	Opponents	29	5800		595-1570	.379	174-523	.333	384-597	.643	250	665	915	31.6	572	-	296	393	101	155	1748	60.3
TF	AM STATISTICS		VAI	PΩ	OP	P			Date		nnone	nt							Scor	ά		Att

TEAM STATISTICS	VALPO	OPP	Date	Opponent		Score	Att.
SCORING	2183	1748	11/13/15	IPFW	W	78-64	4117
Points per game	75.3	60.3	11/15/15	IONA	W	83-58	2769
Scoring margin	+15.0	-	11/17/15	at Rhode Island	W	58-55	4881
FIELD GOALS-ATT	756-1698	595-1570	11/18/15	Ιυ κοκομο	W	78-40	1340
Field goal pct	.445	.379	11/19/15	TRINITY CHRISTIAN	W	89-42	1422
3 POINT FG-ATT	228-638	174-523	11-22-15	at Oregon	L	67-73	5752
3-point FG pct	.357	.333	11/24/15	at Oregon State	W	63-57	5235
3-pt FG made per game	7.9	6.0	11/28/15	at Ball State	L	66-69	2447
FREE THROWS-ATT	443-615	384-597	12/03/15	BELMONT	W	61-57	3379
Free throw pct	.720	.643	12/09/15	at Indiana State	W	69-63	3621
F-Throws made per game	15.3	13.2	12/11/15	at Chicago State	W	71-53	1733
REBOUNDS	1212	915	12/19/15	MISSOURI STATE	W	74-45	3458
Rebounds per game	41.8	31.6	12/28/15	at Belmont	L	81-85	3024
Rebounding margin	+10.2	-	* 01/02/16	UIC	W	75-47	3773
ASSISTS	406	296	* 01/08/16	at Oakland	W	84-67	4110
Assists per game	14.0	10.2	* 01/10/16	at Detroit	W	92-74	1513
TURNOVERS	366	393	* 01/14/16	MILWAUKEE	W	68-56	2619
Turnovers per game	12.6	13.6	* 01/16/16	GREEN BAY	W	85-70	4939
Turnover margin	+0.9	-	* 01/18/16	at Youngstown State	W	96-65	1703
Assist/turnover ratio	1.1	0.8	* 1/22/16	at Wright State	L	62-73	5499
STEALS	209	155	* 01/24/16	at Northern Kentucky	W	71-46	2079
Steals per game	7.2	5.3	* 01/28/16	CLEVELAND STATE	W	77-52	2313
BLOCKS	127	101	* 01/30/16	YOUNGSTOWN STATE	W	97-68	4520
Blocks per game	4.4	3.5	* 02/06/16	at UIC	W	73-55	4445
ATTENDANCE	50962	47587	* 02/11/16	NORTHERN KENTUCKY	W	64-52	2312
Home games-Avg/Game	15-3397	14-3399	* 02/13/16	WRIGHT STATE	L	59-61	4987
Neutral site-Avg/Game	-	0-0	* 2/16/16	at Cleveland State	W	66-43	1545
			* 02/19/16	OAKLAND	W	86-84	4863
Score by Periods 1st			* 02/21/16	DETROIT	W	90-74	4151
	1106 2183						
Opponents 767	981 1748		* - Conference	game			

# 2015-2016 Valparaiso Men's Basketball Valparaiso Combined Team Statistics (as of Feb 24, 2016) Conference games

	RECOF				0\	/ERAL	L.	н	OME			WAY			NEU	TRA	L	_				
	ALL GA	-	_			14-2			8-1			6-1			-	-0						
	CONFE	-		_		14-2			8-1			6-1				-0						
	NON-C	ONFER	RENC	E		0-0			0-0			0-0			0	-0						
					Total		3-Poii	nt	F-Thro	w		Rebou	inds									
##	Player	gp-gs	min	avg	fg-fga	fg%	3fg-fga	3fg%	ft-fta	ft%	off	def	tot	avg	pf	dq	а	to	blk	stl	pts	avg
25	PETERS, Alec	16-16	484	30.3	94-178	.528	37-81	.457	50-60	.833	50	95	145	9.1	33	0	16	24	3	10	275	17.2
00	CARTER, Keith	16-16	429	26.8	53-119	.445	26-64	.406	25-40	.625	6	41	47	2.9	34	3	72	23	5	23	157	9.8
05	WALKER, Darien	16-1	311	19.4	52-120	.433	21-52	.404	19-24	.792	16	43	59	3.7	26	0	18	14	1	10	144	9.0
02	WALKER, Tevonn	16-15	393	24.6	48-140	.343	14-55	.255	30-50	.600	21	48	69	4.3	43	1	33	21	1	15	140	8.8
11	HAMMINK, Shane	16-2	297	18.6	48-86	.558	9-25	.360	28-31	.903	9	33	42	2.6	25	1	29	30	2	6	133	8.3
23	ADEKOYA, Jubril	16-0	304	19.0	43-81	.531	12-20	.600	18-23	.783	20	49	69	4.3	38	1	19	24	6	16	116	7.3
14	FERNANDEZ, Vashil	16-16	411	25.7	45-84	.536	0-0	.000	20-36	.556	59	82	141	8.8	49	1	7	24	60	6	110	6.9
10	SKARA, David	15-13	305	20.3	34-84	.405	8-33	.242	19-26	.731	19	23	42	2.8	29	2	28	20	2	5	95	6.3
01	NICKERSON, E. Victor	14-1	163	11.6	10-43	.233	1-15	.067	19-26	.731	5	15	20	1.4	27	0	19	19	2	5	40	2.9
22	DAVIDSON, Nick	7-0	21	3.0	2-4	.500	2-4	.500	6-6	1.000	0	1	1	0.1	2	0	0	1	0	0	12	1.7
03	JOSEPH, Max	10-0	40	4.0	4-11	.364	0-3	.000	8-11	.727	2	1	3	0.3	5	0	3	4	0	5	16	1.6
15	WILLIAMS, Lexus	7-0	27	3.9	2-7	.286	0-3	.000	1-2	.500	1	5	6	0.9	6	0	0	2	0	0	5	0.7
30	LEVINGSTON SIMON,	7-0	15	2.1	1-1	1.000	0-0	.000	0-0	.000	1	2	3	0.4	3	0	1	0	0	0	2	0.3
	Team										25	28	53		1			5				
	Total	16	3200		436-958	.455	130-355	.366	243-335	.725	234	466	700	43.8	321	9	245	211	82	101	1245	77.8
	Opponents	16	3200		332-871	.381	99-271	.365	224-352	.636	139	336	475	29.7	318	-	153	202	43	78	987	61.7
TE	AM STATISTICS		VAL	.PO	OF				Date	0	ppone	ent							Sco	re		Att.
	ORING			245	98			*	01/02/16	U	С						W		75-4	7	3	773
	oints per game			7.8	61	.7			01/08/16		Oakla						W		84-6			110
	coring margin ELD GOALS-ATT		+1 436-	6.1	332-8	- 71			01/10/16		Detro						W		92-7			513
	ield goal pct			958 455					01/14/16		ILWAU DEEN						W		68-5			619 020
	POINT FG-ATT		130-						01/16/16 01/18/16		REEN Youn		n Stat	0			W		85-7 96-6			939 703
						.381 * 99-271 *			01/10/10	al	Touli	ysiuw	n Siai				٧V		/0-0	J		103

i olino poi gallio	77.0	01.7		01/00/10		vv	04-07	4110
Scoring margin	+16.1	-	*	01/10/16	at Detroit	W	92-74	1513
FIELD GOALS-ATT	436-958	332-871	*	01/14/16	MILWAUKEE	W	68-56	2619
Field goal pct	.455	.381	*	01/16/16	GREEN BAY	W	85-70	4939
3 POINT FG-ATT	130-355	99-271	*	01/18/16	at Youngstown State	W	96-65	1703
3-point FG pct	.366	.365	*	1/22/16	at Wright State	L	62-73	5499
3-pt FG made per game	8.1	6.2	*	01/24/16	at Northern Kentucky	W	71-46	2079
FREE THROWS-ATT	243-335	224-352	*	01/28/16	CLEVELAND STATE	W	77-52	2313
Free throw pct	.725	.636	*	01/30/16	YOUNGSTOWN STATE	W	97-68	4520
F-Throws made per game	15.2	14.0	*	02/06/16	at UIC	W	73-55	4445
REBOUNDS	700	475	*	02/11/16	NORTHERN KENTUCKY	W	64-52	2312
Rebounds per game	43.8	29.7	*	02/13/16	WRIGHT STATE	L	59-61	4987
Rebounding margin	+14.1	-	*	2/16/16	at Cleveland State	W	66-43	1545
ASSISTS	245	153	*	02/19/16	OAKLAND	W	86-84	4863
Assists per game	15.3	9.6	*	02/21/16	DETROIT	W	90-74	4151
TURNOVERŠ	211	202						

\* - Conference game

TUNNUVLINJ			211	202
Turnovers per game			13.2	12.6
Turnover margin			-0.6	-
Assist/turnover ratio			1.2	0.8
STEALS			101	78
Steals per game			6.3	4.9
BLOCKS			82	43
Blocks per game			5.1	2.7
ATTENDANČE			34477	20894
Home games-Avg/Gan	ne		9-3831	7-2985
Neutral site-Avg/Game			-	0-0
Score by Periods	1st	2nd	Totals	
Valparaiso	622	623	1245	
Opponents	434	553	987	

### 2015-2016 Valparaiso Men's Basketball Valparaiso Team Game-by-Game (as of Feb 24, 2016) All games

### TEAM STATISTICS

PFW       11/13/15       78-64       w       24-50       .480       5-16       .313       25-38       .658       11       28       39       30.       15       13       12       4       10       78       78.0         ONA       11/15/15       83-58       w       23-54       .426       9-22       .409       28-36       .778       9       33       42       40.5       20       15       16       9       8       83       80.5         tl Rhode Island       11/17/15       58-55       w       22-54       .407       3-11       .273       11-13       .846       9       32       .41       40.7       19       6       17       4       8       58       73.0         U KOKOMO       11/18/15       78-40       w       28-55       .509       7-21       .333       15-23       .652       9       32       .41       40.7       10       78       74.2         IRINITY CHRISTIAN       11/1/15/15       63-57       w       21-51       .412       4-16       .500       17-23       .739       10       0.40       40.6       20       8       13       3       8       63					I	1		I		1				I							
PFW       11/13/15       78-64       w       24-50       .480       5-16       .313       25-38       .658       11       28       39       30.0       15       13       12       4       10       78       78.0         ONA       11/15/15       83-58       w       23-54       .426       9-22       .409       28-36       .778       9       33       42       40.5       20       15       16       9       8       83       80.5         tl Rhode Island       11/17/15       58-55       w       22-54       .407       3:11       .273       11-13       .846       9       32       41       40.7       19       6       17       4       8       58       73.0         U KOKOMO       11/18/15       78-40       w       28-55       .509       7-21       .333       15-23       .652       9       32       41       40.7       10       78       74.2         TRINITY CHRISTIAN       11/19/15       89-42       w       34-62       .504       73.1       120       10.32       .313       5-6       .833       10       21       31       8.63       73.7       11       10 <t< th=""><th></th><th></th><th></th><th></th><th>Total</th><th></th><th></th><th>ers</th><th></th><th>ows</th><th></th><th>Rebou</th><th>inds</th><th></th><th></th><th></th><th></th><th></th><th></th><th></th><th></th></t<>					Total			ers		ows		Rebou	inds								
ONA       11/15/15       83-58       W       23-54       .426       9-22       .409       28-36       .778       9       33       42       40.5       20       15       16       9       8       83       80.5         tt Rhode Island       11/17/15       58-55       W       22-54       .407       3-11       .273       11-13       .846       9       32       41       40.7       19       6       17       4       8       58       73.0         U KOKOMO       11/18/15       78-40       W       28-55       .509       7-21       .333       15-23       .652       9       32       41       40.8       15       17       7       1       10       78       74.2         TRINTY CHRISTIAN       11/12/15       63-57       W       24-56       .420       .710       7.39       10       30       40       62       8       3       8       63       73.7         th Coregon State       11/28/15       64-57       W       23-55       .354       6-25       .240       9-12       .750       12       26       38       39.3       10       2       6       61       71.4	Opponent														_						
Att Rhode Island       11/17/15       58-55       W       22-54       .407       3.11       .273       11.13       .846       9       32       41       40.7       19       6       17       4       8       58       73.0         U KOKOMO       11/18/15       78-40       W       28-55       .509       7.21       .333       15-23       .652       9       32       41       40.8       15       17       7       1       10       78       74.2         TRINITY CHRISTIAN       11/19/15       89-42       W       34-62       .548       4-21       .190       17-23       .739       14       36       50       42.6       16       18       9       2       9       89       77.2         th Oregon State       11/24/15       63-57       W       21-51       .412       4-16       .250       17.23       .739       10       30       40.6       20       8       13       3       8       63       73.7         th Blate       11/24/15       66-69       L       23-57       .404       7-20       .350       13-21       61       9       32       18       18       13       3																					
UKOKOMO       11/18/15       78-40       W       28-55       .509       7-21       .333       15-23       .652       9       32       41       40.8       15       17       7       1       10       78       74.2         TRINITY CHRISTIAN       11/19/15       89-42       W       34-62       .548       4-21       .190       17-23       .739       14       36       50       42.6       16       18       9       2       9       89       77.2         at Oregon State       11/24/15       63-57       W       21-51       .412       4-16       .250       17-23       .739       10       30       40       40.6       20       8       13       3       8       63       73.7         at Ball State       11/24/15       61-57       W       23-57       .404       7-20       .350       13-21       .619       9       23       32       39.3       19       8       10       2       46       61       71.4         BELMONT       12/03/15       61-57       W       23-56       .411       14-27       .519       11.5       .733       8       27       35       38       9	IONA																	-			
TRINITY CHRISTIAN       11/19/15       89-42       W       34.62       .548       4-21       .190       17-23       .739       14       36       50       42.6       16       18       9       2       9       89       77.2         at Oregon       11-22-15       67-73       L       26-60       .433       10-32       .313       5-6       .833       10       21       31       40.7       21       12       16       5       6       67       75.5         at Oregon State       11/24/15       63-57       W       21-51       .412       4-16       .250       17.23       .739       10       30       40       40.6       20       8       13       3       8       63       73.7         at Ball State       11/28/15       66-69       L       23-57       .404       7-20       .350       13-21       .619       9       23       32       39.3       19       8       10       2       6       61       71.4         Ball Mont       12/09/15       69-63       W       19.49       .388       8-21       .381       23.22       .719       8       31       39       .81       11																		4	-		
At Oregon       11-22-15       67-73       L       26-60       .433       10-32       .313       5-6       .833       10       21       31       40.7       21       12       16       5       6       67       75.5         at Oregon State       11/24/15       63-57       W       21-51       .412       4-16       .250       17-23       .739       10       30       40       40.6       20       8       13       3       8       63       73.7         at Ball State       11/28/15       66-69       L       23-57       .404       7-20       .350       13-21       .619       9       23       32       39.5       22       14       7       1       5       66       72.8         BELMONT       12/03/15       61-57       W       23-65       .354       6-25       .240       9-12       .750       12       26       38       39.3       19       8       11       3       9       69       71.2         At Idiana State       12/09/15       69-63       W       19-49       .388       8-21       .381       23-2       .719       8       31       39       39.7       18																••	•	1			
thorogon State       11/24/15       63-57       W       21-51       .412       4-16       .250       17-23       .739       10       30       40       40.6       20       8       13       3       8       63       73.7         at Ball State       11/28/15       66-69       L       23-57       .404       7-20       .350       13-21       .619       9       23       32       39.5       22       14       7       1       5       66       72.8         BELMONT       12/03/15       61-57       W       23-65       .354       6-25       .240       9-12       .750       12       26       38       39.3       10       8       10       2       6       61       71.4         at Indiana State       12/09/15       69-63       W       19-49       .388       8-21       .381       23-32       .719       8       31       39       39.3       19       8       11       3       9       69       71.2         MISSOURI STATE       12/19/15       74-45       W       27-67       .403       12-29       .414       8-11       .727       17       31       48       39.7       18				W										42.6		18	9		9		
Att Ball       State       11/28/15       66-69       L       23:57       .404       7-20       .350       13-21       .619       9       23       32       39.5       22       14       7       1       5       66       72.8         BELMONT       12/03/15       61-57       W       23:65       .354       6-25       .240       9-12       .750       12       26       38       39.3       20       8       10       2       6       61       71.4         att Indiana State       12/09/15       69-63       W       19-49       .388       8-21       .381       23:32       .719       8       31       39       39.3       19       8       11       3       9       69       71.2         att Chicago State       12/11/15       71-53       W       23-56       .411       14-27       .519       11-15       .733       8       27       35       38.9       16       18       13       4       12       71       71.2         MISSOURI STATE       12/28/15       81-85       L       27-67       .403       12-29       .414       8-11       .727       17       31       48       39.7 </td <td>at Oregon</td> <td></td> <td>67-73</td> <td>L</td> <td></td> <td></td> <td></td> <td></td> <td></td> <td></td> <td></td> <td></td> <td>31</td> <td>40.7</td> <td></td> <td>12</td> <td></td> <td>5</td> <td>6</td> <td></td> <td></td>	at Oregon		67-73	L									31	40.7		12		5	6		
BELMONT       12/03/15       61-57       W       23-65       .354       6-25       .240       9-12       .750       12       26       38       39.3       20       8       10       2       6       61       71.4         att       Indiana State       12/09/15       69-63       W       19-49       .388       8-21       .381       23-32       .719       8       31       39       39.3       19       8       11       3       9       69       71.2         att       Chicago State       12/11/15       71-53       W       23-56       .411       14-27       .519       11-15       .733       8       27       35       38.9       16       18       13       4       12       71       71.2         MISSOURI STATE       12/28/15       81-85       L       27-67       .403       12-29       .414       8-11       .727       17       31       48       39.7       18       15       12       3       9       74       71.4         MISSOURI STATE       12/28/15       81-85       L       27-67       .403       8-17       .471       17-24       .708       10       33       43	at Oregon State	11/24/15	63-57	W	21-51	.412	4-16	.250	17-23	.739	10	30	40	40.6		8	13	3	8	63	
at Indiana State       12/09/15       69-63       W       19-49       .388       8-21       .381       23-32       .719       8       31       39       39.3       19       8       11       3       9       69       71.2         at Chicago State       12/11/15       71-53       W       23-56       .411       14-27       .519       11-15       .733       8       27       35       38.9       16       18       13       4       12       71       71.2         MISSOURI STATE       12/19/15       74-45       W       27-67       .403       12-29       .414       8-11       .727       17       31       48       39.7       18       15       12       3       9       74       71.4         at Belmont       12/28/15       81-85       L       27-60       .450       9-22       .409       18-27       .667       9       27       36       39.4       25       9       12       4       8       81       72.2         JIC       01/02/16       75-47       W       28-57       .491       9-20       .450       19-24       .792       14       35       49       40.3       18	at Ball State	11/28/15	66-69	L				.350	13-21				32	39.5	22	14	7	1	5	66	72.8
At Chicago State12/11/1571-53W23-56.41114-27.51911-15.7338273538.91618134127171.2MISSOURI STATE12/19/1574-45W27-67.40312-29.4148-11.72717314839.7181512397471.4at Belmont12/28/1581-85L27-60.4509-22.40918-27.6679273639.425912488172.2JIC01/02/1675-47W25-54.4638-17.47117-24.70810334339.6161214997572.4at Oakland01/08/1684-67W28-57.4919-20.45019-24.79214354940.318181817638473.1at Detroit01/10/1692-74W28-55.4317-28.25029-33.87915304540.6231410549274.3AllUWAUKEE01/14/1668-56W28-56.5005-16.3137-17.41218294740.916914466873.9GREEN BAY01/16/1685-70W27-56.4825-18.27826-	BELMONT	12/03/15	61-57	W	23-65	.354	6-25	.240	9-12	.750	12	26	38	39.3	20	8	10	2	6	61	71.4
MISSOURI STATE12/19/1574-45w27-67.40312-29.4148-11.72717314839.7181512397471.4at Belmont12/28/1581-85L27-60.4509-22.40918-27.6679273639.425912488172.2JIC01/02/1675-47W25-54.4638-17.47117-24.70810334339.6161214997572.4at Oakland01/08/1684-67W28-57.4919-20.45019-24.79214354940.3181817638473.1at Detroit01/10/1692-74W28-55.4317-28.25029-33.87915304540.6231410549274.3AILWAUKEE01/14/1668-56W28-56.5005-16.3137-17.41218294740.916914466873.9GREEN BAY01/16/1685-70W27-56.4825-18.27826-36.72214385241.6231519768574.6at Youngstown State01/18/1696-65W34-72.47210-27.37018-19 <t< td=""><td>at Indiana State</td><td>12/09/15</td><td>69-63</td><td>W</td><td>19-49</td><td>.388</td><td>8-21</td><td>.381</td><td>23-32</td><td>.719</td><td>8</td><td>31</td><td>39</td><td>39.3</td><td>19</td><td>8</td><td>11</td><td>3</td><td>9</td><td>69</td><td>71.2</td></t<>	at Indiana State	12/09/15	69-63	W	19-49	.388	8-21	.381	23-32	.719	8	31	39	39.3	19	8	11	3	9	69	71.2
At Belmont12/28/1581-85L27-60.4509-22.40918-27.6679273639.425912488172.2JIC01/02/1675-47W25-54.4638-17.47117-24.70810334339.6161214997572.4at Oakland01/08/1684-67W28-57.4919-20.45019-24.79214354940.3181817638473.1at Detroit01/10/1692-74W28-55.4317-28.25029-33.87915304540.6231410549274.3MILWAUKEE01/14/1668-56W28-56.5005-16.3137-17.41218294740.916914466873.9GREEN BAY01/16/1685-70W27-56.4825-18.27826-36.72214385241.6231519768574.6at Youngstown State01/18/1696-65W34-72.47210-27.37018-19.94721305142.120149379675.7at Wright State1/22/1662-73L22-61.36110-28.3578-11 <td< td=""><td>at Chicago State</td><td>12/11/15</td><td>71-53</td><td>W</td><td>23-56</td><td>.411</td><td>14-27</td><td>.519</td><td>11-15</td><td>.733</td><td>8</td><td>27</td><td>35</td><td>38.9</td><td>16</td><td>18</td><td>13</td><td>4</td><td>12</td><td>71</td><td>71.2</td></td<>	at Chicago State	12/11/15	71-53	W	23-56	.411	14-27	.519	11-15	.733	8	27	35	38.9	16	18	13	4	12	71	71.2
JIC01/02/1675-47W25-54.4638-17.47117-24.70810334339.6161214997572.4at Oakland01/08/1684-67W28-57.4919-20.45019-24.79214354940.3181817638473.1at Detroit01/10/1692-74W28-65.4317-28.25029-33.87915304540.6231410549274.3AILWAUKEE01/14/1668-56W28-56.5005-16.3137-17.41218294740.916914466873.9GREEN BAY01/16/1685-70W27-56.4825-18.27826-36.72214385241.6231519768574.6at Youngstown State01/18/1696-65W34-72.47210-27.37018-19.94721305142.120149379675.7at Wright State1/22/1662-73L22-61.36110-28.3578-11.72714284242.023916166275.0at Wright State1/22/1662-73L22-61.36110-28.3578-11 <td>MISSOURI STATE</td> <td>12/19/15</td> <td>74-45</td> <td>W</td> <td>27-67</td> <td>.403</td> <td>12-29</td> <td>.414</td> <td>8-11</td> <td>.727</td> <td>17</td> <td>31</td> <td>48</td> <td>39.7</td> <td>18</td> <td>15</td> <td>12</td> <td>3</td> <td>9</td> <td>74</td> <td>71.4</td>	MISSOURI STATE	12/19/15	74-45	W	27-67	.403	12-29	.414	8-11	.727	17	31	48	39.7	18	15	12	3	9	74	71.4
At Oakland01/08/1684-67W28-57.4919-20.45019-24.79214354940.3181817638473.1at Detroit01/10/1692-74W28-65.4317-28.25029-33.87915304540.6231410549274.3MILWAUKEE01/14/1668-56W28-56.5005-16.3137-17.41218294740.916914466873.9GREEN BAY01/16/1685-70W27-56.4825-18.27826-36.72214385241.6231519768574.6at Youngstown State01/18/1696-65W34-72.47210-27.37018-19.94721305142.120149379675.7at Wright State1/22/1662-73L22-61.36110-28.3578-11.72714284242.023916166275.0at Wright State1/22/1662-73L22-61.36110-28.3578-11.72714284242.023916166275.0at Wright State1/22/1662-73L22-61.36110-28.357<	at Belmont	12/28/15	81-85	L	27-60	.450	9-22	.409	18-27	.667	9	27	36	39.4	25	9	12	4	8	81	72.2
At Detroit01/10/1692-74W28-65.4317-28.25029-33.87915304540.6231410549274.3MILWAUKEE01/14/1668-56W28-56.5005-16.3137-17.41218294740.916914466873.9GREEN BAY01/16/1685-70W27-56.4825-18.27826-36.72214385241.6231519768574.6at Youngstown State01/18/1696-65W34-72.47210-27.37018-19.94721305142.120149379675.7at Wright State1/22/1662-73L22-61.36110-28.3578-11.72714284242.023916166275.0at Northern Kentucky01/24/1671-46W23-57.4047-22.31818-23.78315284342.1171412577174.8CLEVELAND STATE01/28/1677-52W29-58.50011-24.4588-14.57116254142.0191914667774.9	UIC	01/02/16	75-47	W	25-54	.463	8-17	.471	17-24	.708	10	33	43	39.6	16	12	14	9	9	75	72.4
MILWAUKEE01/14/1668-56W28-56.5005-16.3137-17.41218294740.916914466873.9GREEN BAY01/16/1685-70W27-56.4825-18.27826-36.72214385241.6231519768574.6at Youngstown State01/18/1696-65W34-72.47210-27.37018-19.94721305142.120149379675.7at Wright State1/22/1662-73L22-61.36110-28.3578-11.72714284242.023916166275.0at Northern Kentucky01/24/1671-46W23-57.4047-22.31818-23.78315284342.1171412577174.8CLEVELAND STATE01/28/1677-52W29-58.50011-24.4588-14.57116254142.0191914667774.9	at Oakland	01/08/16	84-67	W	28-57	.491	9-20	.450	19-24	.792	14	35	49	40.3	18	18	17	6	3	84	73.1
GREEN BAY       01/16/16       85-70       W       27-56       .482       5-18       .278       26-36       .722       14       38       52       41.6       23       15       19       7       6       85       74.6         at Youngstown State       01/18/16       96-65       W       34-72       .472       10-27       .370       18-19       .947       21       30       51       42.1       20       14       9       3       7       96       75.7         at Wright State       1/22/16       62-73       L       22-61       .361       10-28       .357       8-11       .727       14       28       42       42.0       23       9       16       1       6       62       75.0         at Northern Kentucky       01/24/16       71-46       W       23-57       .404       7-22       .318       18-23       .783       15       28       43       42.1       17       14       12       5       7       71       74.8         CLEVELAND STATE       01/28/16       77-52       W       29-58       .500       11-24       .458       8-14       .571       16       25       41       42.0	at Detroit	01/10/16	92-74	W	28-65	.431	7-28	.250	29-33	.879	15	30	45	40.6	23	14	10	5	4	92	74.3
At Youngstown State01/18/1696-65W34-72.47210-27.37018-19.94721305142.120149379675.7at Wright State1/22/1662-73L22-61.36110-28.3578-11.72714284242.023916166275.0at Northern Kentucky01/24/1671-46W23-57.4047-22.31818-23.78315284342.1171412577174.8CLEVELAND STATE01/28/1677-52W29-58.50011-24.4588-14.57116254142.0191914667774.9	MILWAUKEE	01/14/16	68-56	W	28-56	.500	5-16	.313	7-17	.412	18	29	47	40.9	16	9	14	4	6	68	73.9
At Wright State1/22/1662-73L22-61.36110-28.3578-11.72714284242.023916166275.0at Northern Kentucky01/24/1671-46W23-57.4047-22.31818-23.78315284342.1171412577174.8CLEVELAND STATE01/28/1677-52W29-58.50011-24.4588-14.57116254142.0191914667774.9	GREEN BAY	01/16/16	85-70	W	27-56	.482	5-18	.278	26-36	.722	14	38	52	41.6	23	15	19	7	6	85	74.6
at Northern Kentucky         01/24/16         71-46         W         23-57         .404         7-22         .318         18-23         .783         15         28         43         42.1         17         14         12         5         7         71         74.8           CLEVELAND STATE         01/28/16         77-52         w         29-58         .500         11-24         .458         8-14         .571         16         25         41         42.0         19         14         6         6         77         74.9	at Youngstown State	01/18/16	96-65	W	34-72	.472	10-27	.370	18-19	.947	21	30	51	42.1	20	14	9	3	7	96	75.7
CLEVELAND STATE 01/28/16 77-52 W 29-58 .500 11-24 .458 8-14 .571 16 25 41 42.0 19 19 14 6 6 77 74.9	at Wright State	1/22/16	62-73	L	22-61	.361	10-28	.357	8-11	.727	14	28	42	42.0	23	9	16	1	6	62	75.0
	at Northern Kentucky	01/24/16	71-46	W	23-57	.404	7-22	.318	18-23	.783	15	28	43	42.1	17	14	12	5	7	71	74.8
OUNGSTOWN STATE 01/30/16 97-68 W 34-62 .548 9-18 .500 20-26 .769 10 37 47 42.3 27 19 11 2 5 97 75.9	CLEVELAND STATE	01/28/16	77-52	W	29-58	.500	11-24	.458	8-14	.571	16	25	41	42.0	19	19	14	6	6	77	74.9
	YOUNGSTOWN STATE	01/30/16	97-68	W	34-62	.548	9-18	.500	20-26	.769	10	37	47	42.3	27	19	11	2	5	97	75.9
at UIC 02/06/16 73-55 W 28-65 .431 7-23 .304 10-17 .588 20 28 48 42.5 24 20 11 6 8 73 75.8	at UIC	02/06/16	73-55	W	28-65	.431	7-23	.304	10-17	.588	20	28	48	42.5	24	20	11	6	8	73	75.8
NORTHERN KENTUCKY 02/11/16 64-52 W 25-60 .417 11-24 .458 3-4 .750 11 26 37 42.3 14 16 14 6 8 64 75.3	NORTHERN KENTUCKY	02/11/16	64-52	W	25-60	.417	11-24	.458	3-4	.750	11	26	37	42.3	14	16	14	6	8	64	75.3
NRIGHT STATE 02/13/16 59-61 L 20-48 .417 7-26 .269 12-18 .667 11 20 31 41.8 18 16 15 4 7 59 74.7	WRIGHT STATE	02/13/16	59-61	L	20-48	.417	7-26	.269	12-18	.667	11	20	31	41.8	18	16	15	4	7	59	74.7
at Cleveland State 2/16/16 66-43 W 27-59 .458 6-18 .333 6-11 .545 15 26 41 41.8 19 16 16 7 7 66 74.3	at Cleveland State	2/16/16	66-43	W	27-59	.458	6-18	.333	6-11	.545	15	26	41	41.8	19	16	16	7	7	66	74.3
DAKLAND 02/19/16 86-84 W 31-70 .443 6-20 .300 18-27 .667 15 29 44 41.9 23 14 6 6 3 86 74.8	OAKLAND	02/19/16	86-84	W	31-70	.443	6-20	.300	18-27	.667	15	29	44	41.9	23	14	6	6	3	86	74.8
DETROIT 02/21/16 90-74 W 27-58 .466 12-26 .462 24-31 .774 15 24 39 41.8 21 20 13 5 9 90 75.3	DETROIT	02/21/16	90-74	W	27-58	.466	12-26	.462	24-31	.774	15	24	39	41.8	21	20	13	5	9	90	75.3
/alparaiso 2183 756-1698 .445 228-638 .357 443-615 .720 369 843 1212 41.8 567 406 366 127 209 2183 75.3	Valparaiso		2183		756-1698	.445	228-638	.357	443-615	.720	369	843	1212	41.8	567	406	366	127	209	2183	75.3
	Opponents		1748		595-1570	.379	174-523	.333	384-597	.643	250	665	915	31.6	572	296	393	101	155	1748	60.3

Games played: 29 Points/game: 75.3 FG Pct: 44.5 3FG Pct: 35.7 FT Pct: 72.0 Rebounds/game: 41.8 Assists/game: 14.0 Turnovers/game: 12.6 Assist/turnover ratio: 1.1 Steals/game: 7.2 Blocks/game: 4.4

### 2015-2016 Valparaiso Men's Basketball Valparaiso Points-Rebounds-Assists (as of Feb 24, 2016) All games

OpponentDateScoreCARTER,KEINICKERSON,WALKER,TEVJOSEPH,MAXWALKER,DARIPFW11/13/1578-64w10-1-4DNP8-1-10-2-20-2-1IONA11/15/1583-58w11-4-510-2-017-0-32-5-54-1-1at Rhode Island11/17/1558-55w12-5-20-4-012-5-20-2-02-9-0IU KOKOMO11/18/1578-40wDNP4-9-15-0-06-7-5DNPTRINITY CHRISTIAN11/19/1589-42w5-5-35-3-210-3-29-1-020-10-1at Oregon11-22-1567-73L8-7-20-0014-3-20-0-111-4-1at Oregon State11/24/1563-57w55-47-0-115-4-1DNP0-0-0at Ball State11/28/1566-69L7-5-416-5-4DNP0-1-04-8-1BELMONT12/09/1569-63w7-0-215-7-1DNP0-0-012-3-0	SKARA,DAVI 14-7-3 2-1-0 DNP DNP DNP DNP DNP	HAMMINK,SH 10-3-0 16-7-0 2-3-1 DNP DNP
IONA11/15/1583-58w11-4-510-2-017-0-32-5-54-1-1at Rhode Island11/17/1558-55w12-5-20-4-012-5-20-2-02-9-0IU KOKOMO11/18/1578-40wDNP4-9-15-0-06-7-5DNPTRINITY CHRISTIAN11/19/1589-42w5-5-35-3-210-3-29-1-020-10-1at Oregon11-22-1567-73L8-7-20-0-014-3-20-0-111-4-1at Oregon State11/24/1563-57w5-5-47-0-115-4-1DNP0-0-0at Ball State11/28/1566-69L7-5-416-5-4DNP0-1-04-8-1BELMONT12/03/1561-57w14-4-19-6-2DNPDNP4-3-1	2-1-0 DNP DNP DNP DNP DNP DNP	16-7-0 2-3-1 DNP
at Rhode Island       11/17/15       58-55       w       12-5-2       0-4-0       12-5-2       0-2-0       2-9-0         IU KOKOMO       11/18/15       78-40       w       DNP       4-9-1       5-0-0       6-7-5       DNP         TRINITY CHRISTIAN       11/19/15       89-42       w       55-3       5-3-2       10-3-2       9-1-0       20-10-1         at Oregon       11-22-15       67-73       L       8-7-2       0-0-0       14-3-2       0-0-1       11-4-1         at Oregon State       11/24/15       63-57       w       5-5-4       7-0-1       15-4-1       DNP       0-0-0         at Ball State       11/28/15       66-69       L       7-5-4       16-5-4       DNP       0-1-0       4-8-1         BELMONT       12/03/15       61-57       w       14-4-1       9-6-2       DNP       DNP       4-3-1	DNP DNP DNP DNP DNP DNP	2-3-1 DNP
IU KOKOMO         11/18/15         78-40         w         DNP         4-9-1         5-0-0         6-7-5         DNP           TRINITY CHRISTIAN         11/19/15         89-42         w         5-5-3         5-3-2         10-3-2         9-1-0         20-10-1           at Oregon         11-22-15         67-73         L         8-7-2         0-00         14-3-2         0-0-1         11-4-1           at Oregon State         11/24/15         63-57         w         5-5-4         7-0-1         15-4-1         DNP         0-0-0           at Ball State         11/28/15         66-69         L         7-5-4         16-5-4         DNP         0-1-0         4-8-1           BELMONT         12/03/15         61-57         w         14-4-1         9-6-2         DNP         DNP         4-3-1	DNP DNP DNP DNP DNP	DNP
TRINITY CHRISTIAN11/19/1589-42w5-5-35-3-210-3-29-1-020-10-1at Oregon11-22-1567-73L8-7-20-0014-3-20-0-111-4-1at Oregon State11/24/1563-57w5-5-47-0-115-4-1DNP0-0-0at Ball State11/28/1566-69L7-5-416-5-4DNP0-1-04-8-1BELMONT12/03/1561-57w14-4-19-6-2DNPDNP4-3-1	DNP DNP DNP	DNP DNP
at Oregon       11-22-15       67-73       L       8-7-2       0-00       14-3-2       0-0-1       11-4-1         at Oregon State       11/24/15       63-57       w       5-5-4       7-0-1       15-4-1       DNP       0-0-0         at Ball State       11/28/15       66-69       L       7-5-4       16-5-4       DNP       0-1-0       4-8-1         BELMONT       12/03/15       61-57       w       14-4-1       9-6-2       DNP       DNP       4-3-1	DNP DNP	DNP
at Oregon State       11/24/15       63-57       w       5-5-4       7-0-1       15-4-1       DNP       0-0-0         at Ball State       11/28/15       66-69       L       7-5-4       16-5-4       DNP       0-1-0       4-8-1         BELMONT       12/03/15       61-57       w       14-4-1       9-6-2       DNP       DNP       4-3-1	DNP	
at Ball State         11/28/15         66-69         L         7-5-4         16-5-4         DNP         0-1-0         4-8-1           BELMONT         12/03/15         61-57         w         14-4-1         9-6-2         DNP         DNP         4-3-1	DINF	10-3-4 15-6-0
BELMONT 12/03/15 61-57 w 14-4-1 9-6-2 DNP DNP 4-3-1	0-0-1	2-1-1
at Indiana Stato 12/00/15 60.62 w 7.0.2 15.7.1 DND 0.0.0 12.2.0	7-5-0	5-2-0
at inuiana state 12/07/13 07-03 W 7-0-2 13-7-1 DIVP 0-0-0 12-3-0	12-1-1	4-3-2
at Chicago State 12/11/15 71-53 w 9-3-9 0-0-1 DNP 0-0-1 12-3-4	6-4-2	7-4-1
MISSOUŘI STATE 12/19/15 74-45 w 8-1-7 DNP 18-6-2 0-1-0 6-4-1	4-4-1	7-0-3
at Belmont 12/28/15 81-85 L 16-3-5 DNP 13-1-0 DNP 2-1-0	13-5-1	19-3-2
UIC 01/02/16 75-47 w 15-3-4 DNP 2-6-5 3-0-0 11-1-1	9-2-0	13-0-1
at Oakland 01/08/16 84-67 w 9-2-6 2-0-0 24-7-2 0-0-0 8-7-2	9-2-6	4-3-0
at Detroit         01/10/16         92-74         w         7-1-7         2-0-0         21-3-2         0-0-0         7-0-0           MILWAUKEE         01/14/16         68-56         w         5-3-1         0-0-0         11-6-3         DNP         6-3-1	10-5-1 8-3-1	2-5-2
MILWAUKEE         01/14/16         68-56         w         5-3-1         0-0-0         11-6-3         DNP         6-3-1           GREEN BAY         01/16/16         85-70         w         8-2-4         4-1-1         2-3-2         DNP         10-9-2	8-3-1 9-1-0	9-4-0 12-3-1
at Youngstown State 01/18/16 96-65 w 7-2-2 8-4-0 4-9-3 2-1-2 18-3-1	4-6-3	6-2-0
at Wright State 1/22/16 62-73 L 5-4-2 6-1-1 8-5-2 DNP 17-5-0	6-2-0	2-3-2
at Northern Kentucky 01/24/16 71-46 w 16-6-2 4-3-1 10-4-3 0-0-0 4-2-2	3-4-3	14-2-1
CLEVELAND STATE 01/28/16 77-52 w 7-5-7 0-0-3 3-1-1 1-2-0 7-4-1	10-3-2	10-2-3
YOUNGSTOWN STATE 01/30/16 97-68 w 13-4-3 2-2-5 7-4-3 6-0-0 8-3-1	3-4-3	8-0-1
at UIC 02/06/16 73-55 w 6-2-8 2-2-3 8-3-1 0-0-0 12-5-2	5-2-1	6-4-3
NORTHERN KENTUCKY 02/11/16 64-52 w 16-1-1 2-1-1 6-2-0 DNP 12-5-2	3-2-2	12-1-5
WRIGHT STATE 02/13/16 59-61 L 10-2-6 0-1-1 5-3-1 DNP 10-2-0	7-5-3	8-2-2
at Cleveland State         2/16/16         66-43         w         7-4-4         DNP         13-5-2         4-0-1         3-4-1           OAKLAND         02/19/16         86-84         w         13-2-7         7-3-2         10-5-0         DNP         4-2-1	9-0-3	2-5-2
OAKLAND         02/19/16         86-84         w         13-2-7         7-3-2         10-5-0         DNP         4-2-1           DETROIT         02/21/16         90-74         w         13-4-8         1-2-1         6-3-3         0-0-0         7-4-1	0-1-0 DNP	11-2-3 14-4-3
	DNF	14-4-5
14 15 22 23 25	30	
Opponent Date Score FERNANDEZ, WILLIAMS,L DAVIDSON,N ADEKOYA,JU PETERS,ALE	LEVINGSTON	
IPFW 11/13/15 78-64 w 4-3-1 0-0-0 0-0-0 8-7-1 24-7-0	DNP	-
IONA 11/15/15 83-58 w 5-7-0 0-1-0 0-0-0 4-4-0 12-7-1	DNP DNP	-
IONA         11/15/15         83-58         w         5-7-0         0-1-0         0-0-0         4-4-0         12-7-1           at Rhode Island         11/17/15         58-55         w         12-4-0         DNP         DNP         4-0-0         14-5-1	DNP DNP DNP	-
IONA         11/15/15         83-58         w         5-7-0         0-1-0         0-0-0         4-4-0         12-7-1           at Rhode Island         11/17/15         58-55         w         12-4-0         DNP         DNP         4-0-0         14-5-1           IU KOKOMO         11/18/15         78-40         w         DNP         8-2-4         13-2-4         20-8-1         18-4-2	DNP DNP DNP 4-4-0	-
IONA11/15/1583-58w5-7-00-1-00-0-04-4-012-7-1at Rhode Island11/17/1558-55w12-4-0DNPDNP4-0-014-5-1IU KOKOMO11/18/1578-40wDNP8-2-413-2-420-8-118-4-2TRINITY CHRISTIAN11/19/1589-42w11-10-29-2-22-1-16-3-110-6-3	DNP DNP DNP 4-4-0 2-4-1	-
IONA11/15/1583-58w5-7-00-1-00-0-04-4-012-7-1at Rhode Island11/17/1558-55w12-4-0DNPDNP4-0-014-5-1IU KOKOMO11/18/1578-40wDNP8-2-413-2-420-8-118-4-2TRINITY CHRISTIAN11/19/1589-42w11-10-29-2-22-1-16-3-110-6-3at Oregon11-22-1567-73L2-7-0DNPDNP9-2-013-3-2at Oregon State11/24/1563-57w4-4-1DNPDNP6-4-011-12-1	DNP DNP 4-4-0 2-4-1 DNP DNP	
IONA11/15/1583-58w5-7-00-1-00-0-04-4-012-7-1at Rhode Island11/17/1558-55w12-4-0DNPDNP4-0-014-5-1IU KOKOMO11/18/1578-40wDNP8-2-413-2-420-8-118-4-2TRINITY CHRISTIAN11/19/1589-42w11-10-29-2-22-1-16-3-110-6-3at Oregon11-22-1567-73L2-7-0DNPDNP9-2-013-3-2at Oregon State11/24/1563-57w4-4-1DNPDNP6-4-011-12-1at Ball State11/28/1566-69L7-3-0DNPDNP2-3-228-5-1	DNP DNP 4-4-0 2-4-1 DNP DNP DNP	
IONA11/15/1583-58w5-7-00-1-00-0-04-4-012-7-1at Rhode Island11/17/1558-55w12-4-0DNPDNP4-0-014-5-1IU KOKOMO11/18/1578-40wDNP8-2-413-2-420.8-118-4-2TRINITY CHRISTIAN11/19/1589-42w11-10-29-2-22-1-16-3-110-6-3at Oregon11-22-1567-73L2-7-0DNPDNP9-2-013-3-2at Oregon State11/24/1563-57w4-4-1DNPDNP6-4-011-12-1at Ball State11/28/1566-69L7-3-0DNPDNP2-3-228-5-1BELMONT12/03/1561-57w2.8-1DNPDNP3-3-017-5-3	DNP DNP DNP 4-4-0 2-4-1 DNP DNP DNP DNP	
IONA11/15/1583-58w5-7-00-1-00-0-04-4-012-7-1at Rhode Island11/17/1558-55w12-4-0DNPDNP4-0-014-5-1IU KOKOMO11/18/1578-40wDNP8-2-413-2-420.8-118-4-2TRINITY CHRISTIAN11/19/1589-42w11-10-29-2-22-1-16-3-110-6-3at Oregon11-22-1567-73L2-7-0DNPDNP9-2-013-3-2at Oregon State11/24/1563-57w4-4-1DNPDNP6-4-011-12-1at Ball State11/28/1566-69L7-3-0DNPDNP2-3-228-5-1BELMONT12/03/1561-57w2-8-1DNPDNP3-3-017-5-3at Indiana State12/09/1569-63w2-6-0DNPDNP2-3-215-11-0	DNP DNP DNP 4-4-0 2-4-1 DNP DNP DNP DNP DNP DNP	
IONA11/15/1583-58w5-7-00-1-00-0-04-4-012-7-1at Rhode Island11/17/1558-55w12-4-0DNPDNP4-0-014-5-1IU KOKOMO11/18/1578-40wDNP8-2-413-2-420-8-118-4-2TRINITY CHRISTIAN11/19/1589-42w11-10-29-2-22-1-16-3-110-6-3at Oregon11-22-1567-73L2-7-0DNPDNP9-2-013-3-2at Oregon State11/24/1563-57w4-4-1DNPDNP6-4-011-12-1at Ball State11/28/1566-69L7-3-0DNPDNP2-3-228-5-1BELMONT12/03/1561-57w2-8-1DNPDNP3-3-017-5-3at Indiana State12/09/1569-63w2-6-0DNPDNP2-3-215-11-0at Chicago State12/11/1571-53w5-7-00-0-00-0-06-6-026-7-0	DNP DNP 4-4-0 2-4-1 DNP DNP DNP DNP DNP DNP 0-0-0	
IONA11/15/1583-58w5-7-00-1-00-0-04-4-012-7-1at Rhode Island11/17/1558-55w12-4-0DNPDNP4-0-014-5-1IU KOKOMO11/18/1578-40wDNP8-2-413-2-420-8-118-4-2TRINITY CHRISTIAN11/19/1589-42w11-10-29-2-22-1-16-3-110-6-3at Oregon11-22-1567-73L2-7-0DNPDNP9-2-013-3-2at Oregon State11/24/1563-57w4-4-1DNPDNP6-4-011-12-1at Ball State11/28/1566-69L7-3-0DNPDNP2-3-228-5-1BELMONT12/03/1561-57w2-8-1DNPDNP2-3-217-5-3at Indiana State12/09/1569-63w2-6-0DNPDNP2-3-215-11-0at Chicago State12/11/1571-53w5-7-00-0-00-0-06-6-026-7-0MISSOURI STATE12/19/1574-45w4-7-02-0-02-1-14-6-019-10-0	DNP DNP 4-4-0 2-4-1 DNP DNP DNP DNP DNP DNP 0-0-0 0-1-0	
IONA11/15/1583-58w5-7-00-1-00-0-04-4-012-7-1at Rhode Island11/17/1558-55w12-4-0DNPDNP4-0-014-5-1IU KOKOMO11/18/1578-40wDNP8-2-413-2-420-8-118-4-2TRINITY CHRISTIAN11/19/1589-42w11-10-29-2-22-1-16-3-110-6-3at Oregon11-22-1567-73L2-7-0DNPDNP9-2-013-3-2at Oregon State11/24/1563-57w4-4-1DNPDNP6-4-011-12-1at Ball State11/28/1566-69L7-3-0DNPDNP2-3-228-5-1BELMONT12/03/1561-57w2-8-1DNPDNP2-3-217-5-3at Indiana State12/09/1569-63w2-6-0DNPDNP2-3-215-11-0at Chicago State12/11/1571-53w5-7-00-0-00-0-06-6-026-7-0MISSOURI STATE12/19/1574-45w4-7-02-0-02-1-14-6-019-10-0at Belmont12/28/1581-85L2-8-1DNPDNP3-4-013-10-0	DNP DNP 4-4-0 2-4-1 DNP DNP DNP DNP DNP DNP 0-0-0 0-1-0 DNP	
IONA11/15/1583-58w5-7-00-1-00-0-04-4-012-7-1at Rhode Island11/17/1558-55w12-4-0DNPDNP4-0-014-5-1IU KOKOMO11/18/1578-40wDNP8-2-413-2-420-8-118-4-2TRINITY CHRISTIAN11/19/1589-42w11-10-29-2-22-1-16-3-110-6-3at Oregon11-22-1567-73L2-7-0DNPDNP9-2-013-3-2at Oregon State11/24/1563-57w4-4-1DNPDNP6-4-011-12-1at Ball State11/28/1566-69L7-3-0DNPDNP2-3-228-5-1BELMONT12/03/1561-57w2-8-1DNPDNP2-3-215-11-0at Indiana State12/09/1569-63w2-6-0DNPDNP2-3-215-11-0at Chicago State12/11/1571-53w5-7-00-0-00-0-06-6-026-7-0MISSOURI STATE12/19/1574-45w4-7-02-0-02-1-14-6-019-10-0at Belmont12/28/1581-85L2-8-1DNPDNP3-4-013-10-0UIC01/02/1675-47w6-13-01-0-00-0-03-5-112-9-0	DNP DNP 4-4-0 2-4-1 DNP DNP DNP DNP DNP 0-0-0 0-1-0 DNP 0-0-0	
IONA11/15/1583-58w5-7-00-1-00-0-04-4-012-7-1at Rhode Island11/17/1558-55w12-4-0DNPDNP4-0-014-5-1IU KOKOMO11/18/1578-40wDNP8-2-413-2-420-8-118-4-2TRINITY CHRISTIAN11/19/1589-42w11-10-29-2-22-1-16-3-110-6-3at Oregon11-22-1567-73L2-7-0DNPDNP9-2-013-3-2at Oregon State11/24/1563-57w4-4-1DNPDNP6-4-011-12-1at Ball State11/28/1566-69L7-3-0DNPDNP2-3-228-5-1BELMONT12/03/1561-57w2-8-1DNPDNP3-3-017-5-3at Indiana State12/09/1569-63w2-6-0DNPDNP2-3-215-11-0at Chicago State12/11/1571-53w5-7-00-0-00-0-06-6-026-7-0MISSOURI STATE12/19/1574-45w4-7-02-0-02-1-14-6-019-10-0at Belmont12/28/1581-85L2-8-1DNPDNP3-4-013-10-0UIC01/02/1675-47w6-13-01-0-00-0-03-5-112-9-0at Oakland01/08/1684-67w9-12-1DNPDNP4-4-015-11-1	DNP DNP 4-4-0 2-4-1 DNP DNP DNP DNP DNP 0-0-0 0-1-0 DNP 0-0-0 DNP 0-0-0 DNP	
IONA11/15/1583-58w5-7-00-1-00-0-04-4-012-7-1at Rhode Island11/17/1558-55w12-4-0DNPDNP4-0-014-5-1IU KOKOMO11/18/1578-40wDNP8-2-413-2-420.8-118-4-2TRINITY CHRISTIAN11/19/1589-42w11-10-29-2-22-1-16-3-110-6-3at Oregon11-22-1567-73L2-7-0DNPDNP9-2-013-3-2at Oregon State11/24/1563-57w4-4-1DNPDNP6-4-011-12-1at Ball State11/28/1566-69L7-3-0DNPDNP2-3-228-5-1BELMONT12/03/1561-57w2-8-1DNPDNP3-3-017-5-3at Indiana State12/09/1569-63w2-6-0DNPDNP2-3-215-11-0at Chicago State12/11/1571-53w5-7-00-0-00-0-06-6-026-7-0MISSOURI STATE12/19/1574-45w4-7-02-0-02-1-14-6-019-10-0at Belmont12/28/1581-85L2-8-1DNPDNP3-4-013-10-0UIC01/02/1675-47w6-13-01-0-00-0-03-5-112-9-0at Detroit01/08/1684-67w9-12-1DNPDNP4-4-015-11-1at Detroit01/10/1692-74w0-7-0	DNP DNP 4-4-0 2-4-1 DNP DNP DNP DNP 0-0-0 0-1-0 DNP 0-0-0 DNP 0-0-0 DNP 0-0-0 DNP	
IONA11/15/1583-58w5-7-00-1-00-0-04-4-012-7-1at Rhode Island11/17/1558-55w12-4-0DNPDNP4-0-014-5-1IU KOKOMO11/18/1578-40wDNP8-2-413-2-420.8-118-4-2TRINITY CHRISTIAN11/19/1589-42w11-10-29-2-22-1-16-3-110-6-3at Oregon11-22-1567-73L2-7-0DNPDNP9-2-013-3-2at Oregon State11/24/1563-57w4-4-1DNPDNP6-4-011-12-1at Ball State11/28/1566-69L7-3-0DNPDNP2-3-228-5-1BELMONT12/03/1561-57w2-8-1DNPDNP2-3-215-11-0at Indiana State12/09/1569-63w2-6-0DNPDNP2-3-215-11-0at Chicago State12/11/1571-53w5-7-00-0-00-0-06-6-026-7-0MISSOURI STATE12/19/1574-45w4-7-02-0-02-1-14-6-019-10-0at Belmont12/28/1581-85L2-8-1DNPDNP3-4-013-10-0UIC01/02/1675-47w6-13-01-0-00-0-03-5-112-9-0at Oakland01/08/1684-67w9-12-1DNPDNP4-4-015-11-1at Detroit01/10/1692-74w0-7-0 <td< td=""><td>DNP DNP 4-4-0 2-4-1 DNP DNP DNP DNP DNP 0-0-0 0-1-0 DNP 0-0-0 DNP 0-0-0 DNP</td><td></td></td<>	DNP DNP 4-4-0 2-4-1 DNP DNP DNP DNP DNP 0-0-0 0-1-0 DNP 0-0-0 DNP 0-0-0 DNP	
IONA11/15/1583-58w5-7-00-1-00-0-04-4-012-7-1at Rhode Island11/17/1558-55w12-4-0DNPDNP4-0-014-5-1IU KOKOMO11/18/1578-40wDNP8-2-413-2-420.8-118-4-2TRINITY CHRISTIAN11/19/1589-42w11-10-29-2-22-1-16-3-110-6-3at Oregon11-22-1567-73L2-7-0DNPDNP9-2-013-3-2at Oregon State11/24/1563-57w4-4-1DNPDNP6-4-011-12-1at Ball State11/28/1566-69L7-3-0DNPDNP2-3-228-5-1BELMONT12/03/1561-57w2-8-1DNPDNP2-3-228-5-1at Indiana State12/09/1569-63w2-6-0DNPDNP2-3-215-11-0at Chicago State12/11/1571-53w5-7-00-0-00-0-06-6-026-7-0MISSOURI STATE12/19/1574-45w4-7-02-0-02-1-14-6-019-10-0at Belmont12/28/1581-85L2-8-1DNPDNP3-4-013-10-0UIC01/02/1675-47w6-13-01-0-00-0-03-5-112-9-0at Oakland01/08/1684-67w9-12-1DNPDNP4-4-015-11-1at Detroit01/10/1692-74w0-7-0	DNP DNP 4-4-0 2-4-1 DNP DNP DNP DNP DNP 0-0-0 0-1-0 DNP 0-0-0 DNP 0-0-0 DNP DNP DNP DNP DNP DNP DNP DNP	
IONA11/15/1583-58w5-7-00-1-00-0-04-4-012-7-1at Rhode Island11/17/1558-55w12-4-0DNPDNP4-0-014-5-1IU KOKOMO11/18/1578-40wDNP8-2-413-2-420.8-118-4-2TRINITY CHRISTIAN11/19/1589-42w11-10-29-2-22-1-16-3-110-6-3at Oregon11-22-1567-73L2-7-0DNPDNP9-2-013-3-2at Oregon State11/24/1563-57w4-4-1DNPDNP6-4-011-12-1at Ball State11/28/1566-69L7-30DNPDNP2-3-228-5-1BELMONT12/03/1561-57w2-8-1DNPDNP2-3-228-5-1at Indiana State12/09/1569-63w2-6-0DNPDNP2-3-215-11-0at Chicago State12/11/1571-53w5-7-00-0-00-0-06-6-026-7-0MISSOURI STATE12/19/1574-45w4-7-02-0-02-1-14-6-019-10-0at Belmont12/28/1581-85L2-8-1DNPDNP3-4-013-10-0UIC01/02/1675-47w6-13-01-0-00-0-03-5-112-9-0at Detroit01/02/1675-47w6-13-01-0-00-0-03-5-112-9-0MILWAUKEE01/10/1682-67w9-12-1 <t< td=""><td>DNP DNP 4-4-0 2-4-1 DNP DNP DNP DNP DNP 0-0-0 0-1-0 DNP 0-0-0 DNP 0-0-0 DNP DNP DNP DNP DNP DNP DNP DNP DNP</td><td></td></t<>	DNP DNP 4-4-0 2-4-1 DNP DNP DNP DNP DNP 0-0-0 0-1-0 DNP 0-0-0 DNP 0-0-0 DNP DNP DNP DNP DNP DNP DNP DNP DNP	
IONA11/15/1583-58w5-7-00-1-00-0-04-4-012-7-1at Rhode Island11/17/1558-55w12-4-0DNPDNP4-0-014-5-1IU KOKOMO11/18/1578-40wDNP8-2-413-2-420-8-118-4-2TRINITY CHRISTIAN11/19/1589-42w11-10-29-2-22-1-16-3-110-6-3at Oregon11-22-1567-73L2-7-0DNPDNP9-2-013-3-2at Oregon State11/24/1563-57w4-4-1DNPDNP6-4-011-12-1at Ball State11/28/1566-69L7-3-0DNPDNP2-3-228-5-1BELMONT12/03/1561-57w2-8-1DNPDNP2-3-215-11-0at Indiana State12/09/1569-63w2-6-0DNPDNP2-3-215-11-0at Chicago State12/11/1571-53w5-7-00-0-00-0-06-6-026-7-0MISSOURI STATE12/19/1574-54w4-7-02-0-02-1-14-6-019-10-0at Belmont12/28/1581-85L2-8-1DNPDNP3-4-013-10-0UIC01/02/1675-47w6-13-01-0-00-0-03-5-112-9-0at Oakland01/08/1684-67w9-12-1DNPDNP4-4-015-11-1at Detroit01/10/1692-74w0-7-0 <td< td=""><td>DNP DNP 4-4-0 2-4-1 DNP DNP DNP DNP DNP 0-0-0 0-1-0 DNP 0-0-0 DNP DNP DNP DNP DNP DNP DNP DNP DNP DNP</td><td></td></td<>	DNP DNP 4-4-0 2-4-1 DNP DNP DNP DNP DNP 0-0-0 0-1-0 DNP 0-0-0 DNP DNP DNP DNP DNP DNP DNP DNP DNP DNP	
IONA11/15/1583-58w5-7-00-1-00-0-04-4-012-7-1at Rhode Island11/17/1558-55w12-4-0DNPDNPDNP4-0-014-5-1IU KOKOMO11/18/1578-40wDNP8-2-413-2-420-8-118-4-2TRINITY CHRISTIAN11/19/1589-42w11-10-29-2-22-1-16-3-110-6-3at Oregon11-22-1567-73L2-7-0DNPDNP9-2-013-3-2at Oregon State11/24/1563-57w4-4-1DNPDNP6-4-011-12-1at Ball State11/28/1566-69L7-3-0DNPDNP2-3-228-5-1BELMONT12/09/1569-63w2-6-0DNPDNP2-3-215-11-0at Chicago State12/19/1574-45w4-7-02-0-02-1-14-6-019-10-0at Belmont12/28/1581-85L2-8-1DNPDNP3-4-013-10-0UIC01/02/1675-47w6-13-01-0-00-0-03-5-112-9-0at Oakland01/08/1682-67w9-12-1DNPDNP4-4-015-11-1at Detroit01/10/1692-74w0-7-0DNPDNP4-4-015-11-1at Chicago State01/10/1692-74w0-7-0DNPDNP4-4-015-11-1at Chicago State01/10/1682-77w9-	DNP DNP 4-4-0 2-4-1 DNP DNP DNP DNP DNP 0-0-0 0-1-0 DNP 0-0-0 DNP DNP DNP DNP DNP DNP DNP 0-1-0 DNP 0-1-0 DNP 0-1-0 DNP	
IONA11/15/1583-58w5-7-00-1-00-0-04-4-012-7-1at Rhode Island11/17/1558-55w12-4.0DNPDNP4-0.014-5-1IU KOKOMO11/18/1578-40wDNP8-2-413-2-420-8-118-4-2TRINITY CHRISTIAN11/19/1589-42w11-10-29-2-22-1-16-3-110-6-3at Oregon11-22-1567-73L2-7-0DNPDNP9-2-013-3-2at Oregon State11/24/1563-57w4-4-1DNPDNP6-4-011-12-1at Ball State11/28/1566-69L7-3-0DNPDNP2-3-228-5-1BELMONT12/03/1561-57w2-8-1DNPDNP2-3-215-11-0at Indiana State12/09/1569-63w2-6-0DNPDNP2-3-215-11-0at Chicago State12/11/1571-53w5-7-00-0-00-0-06-6026-7-0MISSOURI STATE12/19/1574-45w4-7-02-0-02-1-14-6-019-10-0at Belmont12/28/1581-85L2-8-1DNPDNP3-4-013-10-0UIC01/02/1675-47w6-13-01-0-00-0-03-5-112-9-0at Detroit01/10/1692-74w0-7-0DNPDNP4-8-039-14-2MILWAUKEE01/14/1668-56w14-9-0D	DNP DNP 4-4-0 2-4-1 DNP DNP DNP DNP DNP 0-0-0 0-1-0 DNP 0-0-0 DNP DNP DNP DNP DNP DNP 0-1-0 DNP 0-1-0 DNP 0-1-0 DNP 0-1-0 DNP 0-2-0 0-2-1	
IONA11/15/1583-58w5-7-00-1-00-0-04-4-012-7-1at Rhode Island11/17/1558-55w12-4-0DNPDNP4-0-014-5-1IU KOKOMO11/18/1578-40wDNP8-2-413-2-420-8-118-4-2TRINITY CHRISTIAN11/19/1589-42w11-10-29-2-22-1-16-3-110-6-3at Oregon11-22-1567-73L2-7-0DNPDNP9-2-013-3-2at Oregon State11/24/1563-57w4-4-1DNPDNP6-4-011-12-1at Ball State11/28/1566-69L7-3-0DNPDNP2-3-228-5-1BELMONT12/03/1561-57w2-8-1DNPDNP2-3-215-11-0at Chicago State12/11/1571-53w5-7-00-0-00-0-06-6-026-7-0MISSOURI STATE12/19/1574-45w4-7-02-0-02-1-14-6-019-10-0at Oakland01/08/1684-67w9-12-1DNPDNP3-4-013-10-0UIC01/02/1675-47w6-13-01-0-00-0-03-5-112-9-0at Oakland01/08/1684-67w9-12-1DNPDNP4-4-015-11-1at Detroit01/10/1692-74w0-7-0DNPDNP4-4-015-11-1at Oakland01/08/1684-67w9-12-1DNP	DNP DNP 4-4-0 2-4-1 DNP DNP DNP DNP 0-0-0 0-1-0 DNP 0-0-0 DNP DNP DNP DNP DNP DNP 0-1-0 DNP 0-1-0 DNP 0-1-0 DNP 0-1-0 DNP 0-1-0 DNP	
IONA         11/15/15         83-58         w         5-7-0         0-1-0         0-0-0         4-4-0         12-7-1           at Rhode Island         11/17/15         58-55         w         12-4-0         DNP         DNP         4-0-0         14-5-1           IU KOKOMO         11/18/15         78-40         w         DNP         8-2-4         13-2-4         20-8-1         18-4-2           TRINITY CHRISTIAN         11/19/15         89-42         w         11-10-2         9-2-2         2-1-1         6-3-1         10-6-3           at Oregon         11-22-15         67-73         L         2-7-0         DNP         DNP         9-2-0         13-3-2           at Oregon State         11/24/15         63-57         w         4-4-1         DNP         DNP         2-3-2         28-5-1           BELMONT         12/09/15         61-57         w         2-8-1         DNP         DNP         2-3-2         25-5-1           BELMONT         12/09/15         61-57         w         2-6-0         DNP         DNP         2-3-2         25-11-0           at Indiana State         12/09/15         74-45         w         4-7-0         2-0-0         2-1-1         4-60	DNP DNP 4-4-0 2-4-1 DNP DNP DNP DNP DNP 0-0-0 0-1-0 DNP 0-0-0 DNP DNP DNP DNP DNP 0-0-0 DNP 0-0-0 2-0-0 0-2-1 DNP	
IONA         11/15/15         83-58         w         5-7-0         0-1-0         0-0-0         4-4-0         12-7-1           at Rhode Island         11/17/15         58-55         w         12-4-0         DNP         DNP         4-0.0         14-5-1           IU KOKOMO         11/18/15         78-40         w         DNP         8-24         13-2-4         20-8-1         18-4-2           TRINITY CHRISTIAN         11/19/15         89-42         w         11-10-2         9-2-2         2-1-1         6-3-1         10-6-3           at Oregon         11-22-15         67-73         L         2-7-0         DNP         DNP         9-2-0         13-3-2           at Oregon State         11/24/15         63-57         w         4-4-1         DNP         DNP         2-3-2         28-51           BELMONT         12/03/15         61-57         w         2-8-1         DNP         DNP         2-3-2         15-11-0           at Indiana State         12/09/15         69-63         w         2-6-0         DNP         DNP         2-3-2         15-11-0           at Indiana State         12/19/15         71-45         w         4-7-0         2-0-0         2-1-1         4-6-0 <td>DNP DNP 4-4-0 2-4-1 DNP DNP DNP DNP DNP 0-0-0 0-1-0 DNP 0-0-0 DNP DNP DNP DNP DNP 0-1-0 DNP 0-1-0 DNP 0-2-0 0 0-2-1 DNP 0-2-1 DNP</td> <td></td>	DNP DNP 4-4-0 2-4-1 DNP DNP DNP DNP DNP 0-0-0 0-1-0 DNP 0-0-0 DNP DNP DNP DNP DNP 0-1-0 DNP 0-1-0 DNP 0-2-0 0 0-2-1 DNP 0-2-1 DNP	
IONA         11/15/15         83-58         w         5-7-0         0-1-0         0-0-0         4-4-0         12-7-1           at Rhode Island         11/17/15         58-55         w         12-4-0         DNP         DNP         4-0-0         14-5-1           IU KOKOMO         11/18/15         78-40         w         DNP         8-24         13-2-4         20-8-1         18-4-2           TRINITY CHRISTIAN         11/19/15         89-42         w         11-10-2         9-2-2         2-1-1         6-3-1         10-6-3           at Oregon         11-22-15         67-73         L         2-7-0         DNP         DNP         9-2-0         13-3-2           at Oregon State         11/24/15         63-57         w         4-4-1         DNP         DNP         2-3-2         28-5-1           BELMONT         12/03/15         61-57         w         2-8-1         DNP         DNP         2-3-2         25-5-1           BELMONT         12/03/15         61-57         w         2-8-1         DNP         DNP         2-3-2         25-11-0           at Indiana State         12/09/15         69-63         w         2-6-0         DNP         DNP         3-4-0 <td< td=""><td>DNP DNP 4-4-0 2-4-1 DNP DNP DNP DNP DNP 0-0-0 0-1-0 DNP 0-0-0 DNP DNP DNP DNP DNP 0-0-0 DNP 0-0-0 2-0-0 0-2-1 DNP</td><td></td></td<>	DNP DNP 4-4-0 2-4-1 DNP DNP DNP DNP DNP 0-0-0 0-1-0 DNP 0-0-0 DNP DNP DNP DNP DNP 0-0-0 DNP 0-0-0 2-0-0 0-2-1 DNP	

### 2015-2016 Valparaiso Men's Basketball Valparaiso Game-by-Game Highs (as of Feb 24, 2016) All games

Opponent	Date	Score	Points	Rebounds	Assists	Steals	Blocked shots
IPFW	11/13/15	78-64	24-PETERS, Alec	7-ADEKOYA, Jubril PETERS, Alec SKARA, David	4-CARTER, Keith	3-CARTER, Keith	2-SKARA, David
IONA	11/15/15	83-58	17-WALKER, Tevonn	7-PETERS, Alec FERNANDEZ, Vashi HAMMINK, Shane	5-CARTER, Keith JOSEPH, Max	3-JOSEPH, Max PETERS, Alec	7-FERNANDEZ, Vas
at Rhode Island	11/17/15	58-55	14-PETERS, Alec	9-WALKER, Darien	2-WALKER, Tevonn CARTER, Keith	3-CARTER, Keith	2-FERNANDEZ, Vas
IU KOKOMO	11/18/15	78-40	20-ADEKOYA, Jubril	9-NICKERSON, E. Vi	5-JOSEPH, Max	4-WILLIAMS, Lexus	1-WALKER, Tevonn
TRINITY CHRISTIAN	11/19/15	89-42	20-WALKER, Darien	10-WALKER, Darien	3-CARTER, Keith	2-FERNANDEZ, Vas	1-CARTER, Keith
at Oregon	11-22-15	67-73	14-WALKER, Tevonn	FERNANDEZ, Vashi 7-FERNANDEZ, Vas CARTER, Keith	PETERS, Alec 4-HAMMINK, Shane	DAVIDSON, Nick 3-WALKER, Darien	FERNANDEZ, Vashi 4-FERNANDEZ, Vas
at Oregon State	11/24/15	63-57	15-HAMMINK, Shane WALKER, Tevonn		4-CARTER, Keith	3-HAMMINK, Shane	2-FERNANDEZ, Vas
at Ball State	11/28/15	66-69	28-PETERS, Alec	8-WALKER, Darien	4-CARTER, Keith NICKERSON, E. Vic		1-FERNANDEZ, Vas
BELMONT at Indiana State	12/03/15 12/09/15		17-PETERS, Alec 15-NICKERSON, E. V PETERS, Alec	8-FERNANDEZ, Vas 11-PETERS, Alec	3-PETERS, Alec 2-HAMMINK, Shane CARTER, Keith ADEKOYA, Jubril	2-NICKERSON, E. Vi 2-CARTER, Keith NICKERSON, E. Vic PETERS, Alec	2-FERNANDEZ, Vas 2-FERNANDEZ, Vas
at Chicago State	12/11/15	71-53	26-PETERS, Alec	7-FERNANDEZ, Vas PETERS, Alec	9-CARTER, Keith	4-CARTER, Keith	2-FERNANDEZ, Vas
MISSOURI STATE	12/19/15	74-45	19-PETERS, Alec	10-PETERS, Alec	7-CARTER, Keith	2-CARTER, Keith FERNANDEZ, Vashi WALKER, Tevonn	1-SKARA, David FERNANDEZ, Vashi WALKER, Darien
at Belmont	12/28/15	81-85	19-HAMMINK, Shane	10-PETERS, Alec	5-CARTER, Keith	3-CARTER, Keith	1-FERNANDEZ, Vas SKARA, David ADEKOYA, Jubril PETERS, Alec
UIC	01/02/16	75-47	15-CARTER, Keith	13-FERNANDEZ, Vas	5-WALKER, Tevonn	3-CARTER, Keith ADEKOYA, Jubril	6-FERNANDEZ, Vas
at Oakland	01/08/16	84-67	24-WALKER, Tevonn	12-FERNANDEZ, Vas	SKARA, David	1-CARTER, Keith PETERS, Alec ADEKOYA, Jubril	3-FERNANDEZ, Vas
at Detroit	01/10/16		39-PETERS, Alec	14-PETERS, Alec	7-CARTER, Keith	2-CARTER, Keith	3-FERNANDEZ, Vas
MILWAUKEE	01/14/16	68-56	14-FERNANDEZ, Vas	9-FERNANDEZ, Vas PETERS, Alec	3-WALKER, Tevonn	2-WALKER, Darien WALKER, Tevonn	2-FERNANDEZ, Vas
GREEN BAY	01/16/16	85-70	21-PETERS, Alec	13-PETERS, Alec	4-CARTER, Keith	1-WALKER, Tevonn CARTER, Keith PETERS, Alec WALKER, Darien SKARA, David HAMMINK, Shane	5-FERNANDEZ, Vas
at Youngstown State	01/18/16	96-65	18-WALKER, Darien PETERS, Alec	12-FERNANDEZ, Vas	3-SKARA, David WALKER, Tevonn	3-WALKER, Tevonn	3-FERNANDEZ, Vas
at Wright State	1/22/16	62-73	17-WALKER, Darien	11-PETERS, Alec	2-WALKER, Tevonn FERNANDEZ, Vashi HAMMINK, Shane CARTER, Keith		1-FERNANDEZ, Vas
at Northern Kentucky	01/24/16	71-46	16-CARTER, Keith	11-FERNANDEZ, Vas		2-WALKER, Tevonn	2-ADEKOYA, Jubril
CLEVELAND STATE	01/28/16	77-52	18-PETERS, Alec	8-FERNANDEZ, Vas	7-CARTER, Keith	1-NICKERSON, E. VI	5-FERNANDEZ, Vas

### 2015-2016 Valparaiso Men's Basketball Valparaiso Game-by-Game Highs (as of Feb 24, 2016) All games

Opponent	Date	Score	Points	Rebounds	Assists	Steals	Blocked shots
						CARTER, Keith ADEKOYA, Jubril PETERS, Alec JOSEPH, Max HAMMINK, Shane	
YOUNGSTOWN STATE	01/30/16	97-68	18-PETERS, Alec	13-FERNANDEZ, Vas	5-NICKERSON, E. Vi	1-WALKER, Tevonn NICKERSON, E. Vic SKARA, David PETERS, Alec JOSEPH, Max	2-FERNANDEZ, Vas
at UIC	02/06/16	73-55	15-PETERS, Alec	9-FERNANDEZ, Vas	8-CARTER, Keith	5-CARTER, Keith	6-FERNANDEZ, Vas
NORTHERN KENTUCKY	02/11/16	64-52	16-CARTER, Keith	9-PETERS, Alec	5-ADEKOYA, Jubril HAMMINK, Shane	4-ADEKOYA, Jubril	6-FERNANDEZ, Vas
WRIGHT STATE	02/13/16	59-61	14-PETERS, Alec	6-PETERS, Alec	6-CARTER, Keith	3-ADEKOYA, Jubril CARTER, Keith	3-FERNANDEZ, Vas
at Cleveland State	2/16/16	66-43	15-PETERS, Alec	10-PETERS, Alec	4-CARTER, Keith	1-HAMMINK, Shane SKARA, David JOSEPH, Max FERNANDEZ, Vashi WALKER, Darien WALKER, Tevonn PETERS, Alec	6-FERNANDEZ, Vas
OAKLAND	02/19/16	86-84	16-PETERS, Alec	14-PETERS, Alec	7-CARTER, Keith	1-CARTER, Keith NICKERSON, E. Vic HAMMINK, Shane	3-FERNANDEZ, Vas
DETROIT	02/21/16	90-74	32-PETERS, Alec	11-PETERS, Alec	8-CARTER, Keith	5-CARTER, Keith	5-FERNANDEZ, Vas

### **Individual Career History**

### ADEKOYA, Jubril

			Total		3-Point		F-Throw	s		Rebo	unds								Scorii	ng
Season	gp-gs	min/avg	fg-fga	pct	fg-fga	pct	ft-fta	pct	off	def	tot	avg	pf	fo	ast	to	blk	stl	pts	avg
2013-14	34-24	650/19.1	73-136	.537	5-29	.172	45-73	.616	24	93	117	3.4	73	2	43	43	2	15	196	5.8
2014-15	32-4	633/19.8	56-117	.479	1-3	.333	38-68	.559	50	84	134	4.2	73	0	21	29	8	17	151	4.7
2015-16	29-1	543/18.7	69-133	.519	15-24	.625	40-52	.769	35	87	122	4.2	62	1	26	37	8	21	193	6.7
TOTAL	95-29	1826/19.2	198-386	.513	21-56	.375	123-193	.637	109	264	373	3.9	208	3	90	109	18	53	540	5.7

### CARTER, Keith

			Total		3-Poin	t	F-Throw	s		Rebo	ounds								Scorii	ng
Season	gp-gs	min/avg	fg-fga	pct	fg-fga	pct	ft-fta	pct	off	def	tot	avg	pf	fo	ast	to	blk	stl	pts	avg
2012-13*	3-0	39/13.0	3-4	.750	2-2	1.000	1-3	.333	0	3	3	1.0	3	0	3	1	0	1	9	3.0
2013-14	22-4	407/18.5	43-101	.426	18-45	.400	22-33	.667	3	36	39	1.8	47	1	51	37	3	23	126	5.7
2014-15	24-17	662/27.6	74-161	.460	32-86	.372	21-31	.677	12	72	84	3.5	48	2	89	43	6	30	201	8.4
2015-16	28-28	771/27.5	92-219	.420	44-116	.379	41-69	.594	14	76	90	3.2	62	3	120	41	7	44	269	9.6
TOTAL	74-49	1840/24.9	209-481	.435	94-247	.381	84-133	.632	29	184	213	2.9	157	6	260	121	16	97	596	8.1
All*	77-49	1879/24.4	212-485	.437	96-249	.386	85-136	.625	29	187	216	2.8	160	6	263	122	16	98	605	7.9

\* Statistics from prior team/school

							DAVIDSO	N, Nic	k											
			Total		3-Point		F-Throv	vs		Rebo	unds								Scorii	ng
Season	gp-gs	min/avg	fg-fga	pct	fg-fga	pct	ft-fta	pct	off	def	tot	avg	pf	fo	ast	to	blk	stl	pts	avg
2013-14	14-0	67/4.8	7-15	.467	2-5	.400	6-6	1.000	2	6	8	0.6	1	0	10	3	0	3	22	1.6
2014-15	15-1	94/6.3	8-22	.364	6-14	.429	6-6	1.000	3	5	8	0.5	3	0	6	6	0	3	28	1.9
2015-16	13-0	76/5.8	7-18	.389	2-8	.250	13-14	.929	1	4	5	0.4	6	0	6	1	0	3	29	2.2
TOTAL	42-1	237/5.6	22-55	.400	10-27	.370	25-26	.962	6	15	21	0.5	10	0	22	10	0	9	79	1.9

### FERNANDEZ, Vashil

			Total		3-Point		F-Throw	s		Rebo	ounds								Scori	ng
Season	gp-gs	min/avg	fg-fga	pct	fg-fga	pct	ft-fta	pct	off	def	tot	avg	pf	fo	ast	to	blk	stl	pts	avg
2012-13	27-0	197/7.3	13-22	.591	0-0	.000	4-14	.286	10	28	38	1.4	29	0	4	18	14	2	30	1.1
2013-14	34-17	655/19.3	52-90	.578	0-0	.000	41-86	.477	53	120	173	5.1	101	7	6	36	58	13	145	4.3
2014-15	34-32	841/24.7	93-165	.564	0-0	.000	48-94	.511	78	123	201	5.9	94	2	11	32	98	15	234	6.9
2015-16	28-28	708/25.3	71-139	.511	0-0	.000	28-57	.491	83	132	215	7.7	85	3	13	38	86	15	170	6.1
TOTAL	123-77	2401/19.5	229-416	.550	0-0	.000	121-251	.482	224	403	627	5.1	309	12	34	124	256	45	579	4.7

					HAMMINK, Shane															
			Total		3-Point		F-Throw	s		Rebo	unds								Scorii	ng
Season	gp-gs	min/avg	fg-fga	pct	fg-fga	pct	ft-fta	pct	off	def	tot	avg	pf	fo	ast	to	blk	stl	pts	avg
2012-13*	26-2	281/10.8	19-55	.345	5-22	.227	11-19	.579	24	19	43	1.7	29	0	20	20	3	4	54	2.1
2013-14*	21-0	121/5.8	9-16	.563	0-3	.000	2-7	.286	10	11	21	1.0	15	0	4	10	1	2	20	1.0
2015-16	27-2	524/19.4	84-156	.538	15-47	.319	47-59	.797	15	62	77	2.9	52	2	43	53	3	19	230	8.5
TOTAL	27-2	524/19.4	84-156	.538	15-47	.319	47-59	.797	15	62	77	2.9	52	2	43	53	3	19	230	8.5
All*	74-4	926/12.5	112-227	.493	20-72	.278	60-85	.706	49	92	141	1.9	96	2	67	83	7	25	304	4.1

\* Statistics from prior team/school

					JOSEPH, Max															
			Total		3-Point		F-Throw	s		Rebo	unds								Scorii	ng
Season	gp-gs	min/avg	fg-fga	pct	fg-fga	pct	ft-fta	pct	off	def	tot	avg	pf	fo	ast	to	blk	stl	pts	avg
2014-15	28-0	306/10.9	16-37	.432	4-12	.333	15-28	.536	9	19	28	1.0	31	1	31	27	3	8	51	1.8
2015-16	20-1	174/8.7	8-33	.242	2-14	.143	15-23	.652	7	15	22	1.1	18	0	17	11	0	12	33	1.7
TOTAL	48-1	480/10.0	24-70	.343	6-26	.231	30-51	.588	16	34	50	1.0	49	1	48	38	3	20	84	1.8

### Individual Career History

### LEVINGSTON SIMON, C.

			Total		3-Point	:	F-Throw	s		Rebo	unds								Scori	ng
Season	gp-gs	min/avg	fg-fga	pct	fg-fga	pct	ft-fta	pct	off	def	tot	avg	pf	fo	ast	to	blk	stl	pts	avg
2013-14*	8-0	18/2.3	0-2	.000	0-0	.000	0-0	.000	0	3	3	0.4	5	0	1	0	0	2	0	0.0
2015-16	11-0	41/3.7	4-6	.667	0-0	.000	0-0	.000	5	7	12	1.1	11	1	2	1	0	0	8	0.7
TOTAL	11-0	41/3.7	4-6	.667	0-0	.000	0-0	.000	5	7	12	1.1	11	1	2	1	0	0	8	0.7
All*	19-0	59/3.1	4-8	.500	0-0	.000	0-0	.000	5	10	15	0.8	16	1	3	1	0	2	8	0.4

\* Statistics from prior team/school

					NICKERSON, E. Victor															
			Total		3-Point		F-Throw	s		Rebo	ounds								Scori	ng
Season	gp-gs	min/avg	fg-fga	pct	fg-fga	pct	ft-fta	pct	off	def	tot	avg	pf	fo	ast	to	blk	stl	pts	avg
2011-12*	30-4	506/16.9	30-93	.323	3-19	.158	29-53	.547	25	37	62	2.1	52	1	24	32	6	23	92	3.1
2012-13*	30-15	674/22.5	54-151	.358	11-47	.234	54-80	.675	22	57	79	2.6	60	1	34	50	4	20	173	5.8
2014-15	33-17	628/19.0	70-170	.412	13-43	.302	53-75	.707	18	53	71	2.2	60	1	64	68	5	23	206	6.2
2015-16	24-6	367/15.3	28-98	.286	5-32	.156	45-61	.738	11	45	56	2.3	47	0	31	39	2	13	106	4.4
TOTAL	57-23	995/17.5	98-268	.366	18-75	.240	98-136	.721	29	98	127	2.2	107	1	95	107	7	36	312	5.5
All*	117-42	2175/18.6	182-512	.355	32-141	.227	181-269	.673	76	192	268	2.3	219	3	153	189	17	79	577	4.9

\* Statistics from prior team/school

					PETERS, Alec															
			Total	I	3-Point		F-Throw	s		Rebo	ounds								Scori	ng
Season	gp-gs	min/avg	fg-fga	pct	fg-fga	pct	ft-fta	pct	off	def	tot	avg	pf	fo	ast	to	blk	stl	pts	avg
2013-14	34-34	1006/29.6	154-314	.490	57-149	.383	68-88	.773	33	131	164	4.8	75	0	49	65	5	29	433	12.7
2014-15	34-34	1039/30.6	195-399	.489	83-178	.466	97-117	.829	64	163	227	6.7	67	0	42	49	11	24	570	16.8
2015-16	29-29	879/30.3	162-322	.503	69-152	.454	102-120	.850	75	162	237	8.2	61	0	30	44	7	22	495	17.1
TOTAL	97-97	2924/30.1	511-1035	.494	209-479	.436	267-325	.822	172	456	628	6.5	203	0	121	158	23	75	1498	15.4

					SKARA, David															
			Total		3-Point		F-Throw	s		Rebo	ounds								Scori	ng
Season	gp-gs	min/avg	fg-fga	pct	fg-fga	pct	ft-fta	pct	off	def	tot	avg	pf	fo	ast	to	blk	stl	pts	avg
2014-15	34-1	673/19.8	66-140	.471	14-48	.292	38-47	.809	28	80	108	3.2	64	4	60	46	10	20	184	5.4
2015-16	23-13	466/20.3	54-122	.443	15-51	.294	30-41	.732	25	44	69	3.0	48	2	37	29	8	10	153	6.7
TOTAL	57-14	1139/20.0	120-262	.458	29-99	.293	68-88	.773	53	124	177	3.1	112	6	97	75	18	30	337	5.9

					WALKER, Darien															
		1	Total	1	3-Point		F-Throw	s		Rebo	unds								Scori	ing
Season	gp-gs	min/avg	fg-fga	pct	fg-fga	pct	ft-fta	pct	off	def	tot	avg	pf	fo	ast	to	blk	stl	pts	avg
2014-15	34-29	924/27.2	129-333	.387	53-147	.361	53-83	.639	31	124	155	4.6	52	0	60	56	10	26	364	10.7
2015-16	28-13	566/20.2	79-206	.383	32-95	.337	31-39	.795	23	84	107	3.8	40	0	29	30	3	20	221	7.9
TOTAL	62-42	1490/24.0	208-539	.386	85-242	.351	84-122	.689	54	208	262	4.2	92	0	89	86	13	46	585	9.4

					WALKER, Tevonn															
			Total		3-Point		F-Throw	s		Rebo	unds								Scori	ng
Season	gp-gs	min/avg	fg-fga	pct	fg-fga	pct	ft-fta	pct	off	def	tot	avg	pf	fo	ast	to	blk	stl	pts	avg
2014-15	34-33	920/27.1	119-268	.444	27-79	.342	84-117	.718	37	78	115	3.4	62	0	57	52	3	37	349	10.3
2015-16	25-24	594/23.8	89-218	.408	26-82	.317	48-75	.640	25	67	92	3.7	66	2	46	31	3	24	252	10.1
TOTAL	59-57	1514/25.7	208-486	.428	53-161	.329	132-192	.688	62	145	207	3.5	128	2	103	83	6	61	601	10.2

					WILLIAMS, Lexus															
			Total		3-Point		F-Throw	s		Rebo	unds								Scorii	ng
Season	gp-gs	min/avg	fg-fga	pct	fg-fga	pct	ft-fta	pct	off	def	tot	avg	pf	fo	ast	to	blk	stl	pts	avg
2013-14	34-23	796/23.4	71-187	.380	28-83	.337	52-66	.788	12	58	70	2.1	70	2	81	59	3	35	222	6.5
2015-16	13-0	91/7.0	9-28	.321	3-17	.176	3-5	.600	3	8	11	0.8	8	0	6	4	0	6	24	1.8
TOTAL	47-23	887/18.9	80-215	.372	31-100	.310	55-71	.775	15	66	81	1.7	78	2	87	63	3	41	246	5.2