

## Men's Basketball Game Notes

Contact: AARON LEAVITT Aaron.Leavitt@valpo.edu Office: 219.464.6953 Cell: 219.476.6680 www.valpoathletics.com

Valpo Sports Media Relations Athletics-Recreation Center 1009 Union Street Valparaiso IN 46383

## 2015-16 Schedule and Results

Date	Opposent	Time/Result
Nov. 3	Opponent Indiananalia (arbibition)	W 75-67
Nov. 3 Nov. 13	Indianapolis (exhibition) IPFW	
		W 78-64
Nov. 15	Iona!	W 83-58
Nov. 17	at Rhode Island	W 58-55
Nov. 18	IU Kokomo!	W 78-40
Nov. 19	Trinity Christian!	W 89-42
Nov. 22	at #25/rv Oregon	L 73-67
Nov. 24	at Oregon State!	W 63-57
Nov. 28	at Ball State	L 69-66
Dec. 3	Belmont	W 61-57
Dec. 9	at Indiana State	W 69-63
Dec. 11	at Chicago State	W 71-53
Dec. 19	Missouri State	W 74-45
Dec. 28	at Belmont	L 85-81
Jan. 2	UIC *	W 75-47
Jan. 8	at Oakland *	W 84-67
Jan. 10	at Detroit *	W 92-74
Jan. 14	Milwaukee *	W 68-56
Jan. 16	Green Bay *	W 85-70
Jan. 18	at Youngstown State *	W 96-65
Jan. 22	at Wright State *	L 73-62
Jan. 24	at Northern Kentucky *	W 71-46
Jan. 28	Cleveland State *	W 77-52
Jan. 30	Youngstown State *	W 97-68
Feb. 6	at UIC *	W 73-55
Feb. 11	Northern Kentucky *	W 64-52
Feb. 13	Wright State *	L 61-59
Feb. 16	at Cleveland State *	W 66-43
Feb. 19	Oakland *	W 86-84
Feb. 21	Detroit *	1:30 p.m.
Feb. 26	at Milwaukee *	6 p.m.
Feb. 28	at Green Bay *	1 p.m.
Mar. 5-8	at Horizon League Champi	-
	(Detroit, Mich.)	r
	, ,	

#### All times Central.

Home games in bold and played at Athletics-Recreation Center.

- ! Beaver Showcase (Campus sites)
- \* indicates Horizon League game

# #--/rv Valparaiso (23-5, 13-2 Horizon) Game #29 - Sunday, February 21 - 1:30 p.m. Detroit (15-12, 9-7 Horizon) Athletics-Recreation Center (5,000) - Valparaiso, Ind.

**Next Up in Crusader Basketball:** The Valparaiso University men's basketball team takes to the court at the ARC for the final time in the 2015-16 regular season on Sunday afternoon, as the Crusaders host Detroit in matinee action on Senior Day. Valpo would secure the outright Horizon League regular season crown with a win over the Titans.

Last Time Out: In another classic matchup in the series, it was Valpo which held off Oakland runs throughout Friday night's matchup at the ARC, as the Crusaders led nearly start to finish and staved off one final rally from the Golden Grizzlies at the end to earn an 86-84 victory. The Crusaders led by 15 with 4:19 to play, and after a 10-0 Oakland run cut into the lead, Alec Peters connected on a key 3-pointer with one minute remaining. Peters paced Valpo with team highs of 16 points and 14 rebounds.

**Following the Crusaders:** *Video* – ESPN3 - Todd Ickow (PxP), David Huseman (Color) and Tommy Mantice (Sidelines) *Radio* - WVUR (95.1 FM, Valparaiso)

Links for the video, audio and live stats will be available at ValpoAthletics.com.

**Head Coach Bryce Drew:** Bryce Drew (117-47) is in his fifth season at the helm of the Crusader men's basketball program in 2015-16. In his first four years, Drew has led Valpo to three Horizon League regular season titles, two Horizon League tournament championships and four postseason berths, including a pair of NCAA Tournament appearances. The 2012 and 2015 HL Coach of the Year, Drew ascended to the head coaching position on May 17, 2011 after spending six seasons as an assistant and associate head coach with the Crusaders.

**Series Notes:** The Crusaders hold a 15-11 advantage in the all-time series over the Titans, including a 13-7 mark since joining the Horizon League prior to the 2007-08 campaign. Valpo captured the first meeting of the season in Detroit in early January behind a career effort from Alec Peters, who set new career highs with 39 points and 14 rebounds.



@ValpoBasketball
#ValpoGameday
#GoValpo



Valpo Men's Basketball



## Men's Basketball Game Notes

**Contact: AARON LEAVITT** Aaron.Leavitt@valpo.edu

Office: 219.464.6953 Cell: 219.476.6680 www.valpoathletics.com

Valpo Sports Media Relations Athletics-Recreation Center 1009 Union Street Valparaiso IN 46383

#### @ValpoBasketball...

- ...and the @HorizonLeague
- Valpo has been picked to win the Horizon League in preseason polling, earning 36 of the 43 first-place votes.
- The Crusaders have not finished worse than their preseason projection in the last
- Junior Alec Peters was named to the preseason First Team All-League for a second
- Seniors Vashil Fernandez and Darien Walker and sophomore Tevonn Walker all earned spots on the preseason Second Team.

#### ...looking back at last year

- Valpo won a program-record 28 games en route to the Horizon League regular season and tournament titles.
- The Crusaders advanced to the NCAA Tournament for the ninth time since 1996 and the 14th time overall.
- Valpo has won two of the last three Horizon League Championships and three of the last four HL regular season titles.
- The Crusaders are one of just four programs in league history to capture at least
- three regular season titles in a four-year span.

   Bryce Drew was named Horizon League Coach of the Year for the second time, as well as NABC District Coach of the Year.
- Alec Peters was a First Team All-League selection and an NABC First Team All-District choice
- Vashil Fernandez was named HL Defensive Player of the Year and a member of the All-Defensive Team.
- Jubril Adekoya claimed Sixth Man of the Year honors, while Tevonn Walker earned a spot on the All-Freshman Team.

#### ...notes from Oakland

- The win over the Golden Grizzlies secured at least a share of the regular season title for the Crusaders.
- Valpo won despite posting its worst defensive efficiency of the season, and earned its first win of the year when surrendering more than one point per possession (1-4).
- The Crusaders showcased their balance on Friday, as six players scored in double figures - including all five members of the starting lineup.
- Alec Peters posted his 10th double-double of the year with 16 points on 6-of-7 shooting and 14 rebounds.
- Valpo forced 14 Oakland turnovers while committing just six miscues of its own and held a 15-2 advantage in points off turnovers.
- The Crusaders led by as many as 17 points, and despite numerous Oakland runs, the Golden Grizzlies only had the ball with a chance to tie once in the second half.
- Valpo threw down six dunks during the game, including five slam jams by Vashil Fernandez.

- The Crusaders close the regular season with the Wisconsin road swing, heading to Milwaukee next Friday and Green Bay next Sunday.
- The game against the Panthers has been set for a 6 p.m. tip and will be televised on ESPN2 - the third game for the Crusaders on the network this season.

#### ...at the ARC

- Valpo has 15 regular season home games scheduled for the Athletics-Recreation Center in 2015-16 and is 13-1 at home this year.
- The Crusaders had their school-record 25-game home winning streak snapped last Saturday against Wright State - the winning streak had dated back to December 2014.
- The Crusaders posted a 15-1 record at the ARC last season, the second-most home wins in a single season since the building opened.
- Valpo's .938 home winning percentage last year was also the second-best since the ARC opened.
- Over the last 21 years, the Crusaders own a 263-58 (.819) winning percentage on their home court.

#### @DetroitMBB

- Detroit enters Sunday's contest at 15-12 overall and 9-7 in Horizon League play
- The Titans are coming off of an 83-72 victory at UIC Friday night Detroit's sixth win in its last seven games.
- Sophomore Paris Bass leads the way for the Titans, averaging 18.3 points and eight rebounds per game.

- Four Detroit players score in double figures as the Titans score 83.7 ppg as a team, but surrender 81.8 ppg on the defensive end.

#### **Celebrating the Seniors**

- Prior to Sunday's game, the Crusader men's basketball program will celebrate the four members of their senior class as part of Senior Day ceremonies.
- Darien Walker and E. Victor Nickerson have played two seasons for the Crusaders, wihle Keith Carter has played three years and Vashil Fernandez is in his fourth season.
- Valpo has enjoyed tremendous success on Senior Day over the past two-plus decades, as the Crusaders own a 22-2 record over the last 24 years in their final home game.

#### **Continued Tradition of Excellence**

- Friday's win over Oakland secured at least a share of the 2015-16 Horizon League regular season title for the Crusaders.
- It marks the fourth Horizon League regular season championship in the last five years for Valpo, all under current head coach Bryce Drew.
- The title is the 16th regular season championship in Crusader men's basketball history, 13 of which have come since 1995.
- With a win Sunday, Valpo will clinch the outright championship and the top seed for the upcoming Horizon League Championship.

#### Rolling in the Wins

- This season marked the fourth time in Crusader history that Valpo won 21 times in 25 games or fewer.
- Last year's team also was 21-4 through 25 games, and would go on to be 25-4 before suffering its fifth loss, en route to a school-record 28 victories.
- Prior to that, you had to go back to the FDR administration, as the "World's Tallest Team" in 1944-45 ended the season 21-3 - reaching 21 wins in just 24 games.
- The Crusaders won their first 19 games in 1923-24 en route to a 24-4 record, while the 1930-31 squad finished at 16-2.
- This year's Crusader team reached 20 victories with the win at UIC the 19th team in Valpo men's basketball history to win at least 20 games and the fourth under Bryce Drew.
- The victory last time out over Oakland was Valpo's 23rd of the season, just the 10th time in program history the Crusaders have won at least 23 games.

- While two of Valpo's last three games have been two-point decisions, that's been far from the norm this year for the Crusaders in league play.
- Outside of the two losses to WSU and the win last time out, the Crusaders have had little drama in the stretch run of Horizon League games, as each of their first 12 league wins came by at least 12 points - including five by at least 25 points.
- Valpo started the HL campaign with six straight wins, all by at least 12 points.
- Going back to the 1940's, this is the first time Valpo has won even five league games in a row, all by double figures.
- Valpo's previous high in HL play for double-figure victories was six, accomplished by the 2010-11 and 2012-13 Crusader squads.
- The Crusaders already own six league road wins by 17 or more points after winning just five such games total over the last four years combined.

#### **Challenging League Records**

- This year's Crusaders are in position to potentially break a number of Horizon League records.
- Valpo is poised to break the league record for rebounds in league-only play against Detroit, as the Crusaders enter Sunday with 661 boards in league play - the current record is 689, by Milwaukee in 2008-09.
- Other records the Crusaders could challenge include (Valpo current mark in parentheses):
- Overall scoring margin, +12.6, 2001-02 Butler (+15.0)
- Overall rebounding average, 41.8, 1990-91 Dayton (41.9)
- Overall rebounding margin, +10.4, 1989-90 Xavier (+10.1)
- League-only scoring margin, +13.2, 2009-10 Butler (+16.1)
- League-only rebounding average, 43.2, 1981-82 Loyola (44.1)

#### - League-only rebounding margin, +11.1, 1986-87 Loyola (+14.0)

#### Glance at the Rankings

- For the sixth straight week, Valpo received a vote in the coaches top-25 poll this week, while the Crusaders fell out of the AP poll for the first time in six weeks.



## Men's Basketball Game Notes

Contact: AARON LEAVITT Aaron.Leavitt@valpo.edu Office: 219.464.6953 Cell: 219.476.6680 www.valpoathletics.com Valpo Sports Media Relations Athletics-Recreation Center 1009 Union Street Valparaiso IN 46383

## **Horizon League Standings**

(through games of Feb. 19)

	Horizon		Overall	
<b>Team</b>	W-L	Pct.	W-L	Pct.
Valparaiso	13-2	.867	23-5	.821
Oakland	11-5	.688	19-10	.655
Wright State	10-5	.667	16-12	.571
Green Bay	8-6	.571	16-11	.593
Detroit	9-7	.562	15-12	.556
Milwaukee	7-7	.500	16-11	.593
Youngstown State	5-9	.357	10-17	.370
Northern Kentuck	y 5-10	.333	9-17	.346
Cleveland State	3-11	.214	8-19	.296
UIC	3-12	.200	5-21	.192

### **Around the Horizon League**

#### Saturday, February 20

- \*Youngstown State at Green Bay, 1 p.m.
- \*Cleveland State at Milwaukee, 3 p.m.
- \*Northern Kentucky at Wright State, 6 p.m.

#### Sunday, February 21

- \*Detroit at Valparaiso, 1:30 p.m.
- \*Oakland at UIC, 4 p.m.

#### Monday, February 22

- \*Youngstown State at Milwaukee, 7 p.m.
- \*Cleveland State at Green Bay, 7 p.m.

#### Thursday, February 25

- \*Northern Kentucky at Cleveland State, 6:30 p.m.
- \*Wright State at Youngstown State, 6:45 p.m.

#### Friday, February 26

- \*Valparaiso at Milwaukee, 6 p.m.
- \*UIC at Green Bay, 7 p.m.
- \*Detroit at Oakland, 8 p.m.

#### Saturday, February 27

- \*Wright State at Cleveland State, noon
- \*Northern Kentucky at Youngstown State, 6 p.m.

#### Sunday, February 28

- \*Valparaiso at Green Bay, 2 p.m.
- \*UIC at Milwaukee, 2 p.m.

- The Crusaders have received votes in seven editions of the AP poll this season, and picked up 30 points Jan. 18 their highest total of points ever in the AP poll.
- The Crusaders earned 16 points in the coaches poll Jan. 18 as well, their highest regular-season tally in poll history (Valpo finished ranked #23 in the postseason poll in 1998).
- As of Friday's results, Valpo ranked 58th in the nation in RPI.
- Following the win over Detroit and subsequent results, the Crusaders moved up to #18 in Ken Pomeroy's rankings their high-water mark this season.
- As of Friday's results, Valpo ranks #28 in the KenPom ratings.
- Valpo closed last season at #61 in the KenPom ratings its highest year-end ranking was back in 2001-02 (#51).

#### **Getting It Done With Defense**

- One of the best defensive teams in the nation last season, the Crusaders have been even stronger defensively this season.
- As of Friday's results, Valpo ranked third in the nation in Ken Pomeroy's adjusted defensive efficiency, trailing only Louisville and Wichita State.
- Despite surrendering 84 points last time out to Oakland, Valpo's scoring defense (59.8 ppg) and field goal percentage defense (37.5%) both rank third nationally.
- Valpo has held 12 Division I opponents to one of their three worst offensive efficiencies of the season.
- Valpo has given up 47 or fewer points six times already this year the first time the program has done that in one season since the 1946-47 campaign.

#### Crashing the Glass

- Combined with their stellar defense has been a tremendous effort on the glass, as Valpo currently ranks sixth nationally with a +10.0 rebound margin.
- Valpo's +31 advantage at Youngstown State was its best against a Division I opponent in at least two decades.
- The Crusaders have held the advantage on the glass in all 15 Horizon League games and have held a double-figure advantage in nine of the 15 games.
- In league play to date, Valpo owns an average edge on the boards of +13.9, while Alec Peters (8.9 rpg) and Vashil Fernandez (8.8 rpg) rank 2-3 in the league in rebounding in league-only action.

#### **Continued Success Within the League**

- Valpo has been strong within Horizon League play since joining the league prior to the 2007-08 season.
- The Crusaders own a league record of 98-55 (.641) in nine years as a Horizon League member and have had just one sub-.500 season in league play.
- Valpo has captured four of the last five Horizon League regular season titles.
- In Bryce Drew's fifth season at the helm, the Crusaders are 62-19 (.765) within Horizon League play.

#### Look at the Record Book

- Both senior Vashil Fernandez and junior Alec Peters are moving up the Crusader record books in a number of categories.
- Beyond his school-record block total (now at 251 total blocks), Fernandez also ranks 14th in Crusader history with 618 career rebounds, just four shy of 13th place.
- Meanwhile, Peters ranks 11th in Valpo history in scoring with 1,466 career points and is just four points shy of matching David Redmon for 10th place all-time at Valpo.
- Peters also ranks fourth in 3-point % (43.3%) and in 3-pointers made (204), eighth in free throw % (81.9%) and 15th in rebounding (617).
- In addition, senior Keith Carter moved into Valpo's all-time top-20 in assists at UIC and now ranks 18th in Crusader history with 252 career assists.
- With his three blocks last time out, Fernandez has 81 blocks this season second on the single-season charts, behind only his 98-block mark from last year.

#### Media Relations Information

Requests to cover home men's basketball games should be made through Aaron Leavitt, Assistant Director of Athletics for Media Relations, by contacting 219.464.6953 or Aaron.Leavitt@valpo.edu . Press row seating is available at the ARC for working media only. Updated statistics and notes from both schools will be available in the media room.

During the week, all player and coach interview requests should be directed to Aaron Leavitt. Media planning to attend practice should call ahead to confirm practice time. Game-day interviews prior to the contest are not permitted. Coach Drew and requested players will be available following the game in the media room.



## Men's Basketball Game Notes

Contact: AARON LEAVITT Aaron.Leavitt@valpo.edu Office: 219.464.6953 Cell: 219.476.6680 www.valpoathletics.com Valpo Sports Media Relations Athletics-Recreation Center 1009 Union Street Valparaiso IN 46383

#### What's Back This Season

- If you said "everything", you'd be close the Crusaders return nearly all their players from last year's record-setting squad.
- 10 of last year's 11 letterwinners are back for Valpo in 2015-16, comprising 98.8% of its scoring and rebounding and 98.3% of its minutes played from last year's squad.
- Forward David Chadwick, who averaged 2.3 points and 1.3 rebounds per game in 12 appearances last year, is the only loss from last season.

#### **High Praise Entering the Year**

- With the glut of returnees from last year's team, the Crusaders were on the receiving end of high praise from a myriad of national outlets entering the season.
- ESPN.com, SI.com, NBCSports.com, NCAA.com and CBSSports.com all listed Valpo at or near the top of their respective top mid-major teams during the preseason.
- The Crusaders were #35 in Ken Pomeroy's preseason ratings and were ranked #41 entering the year by CBSSports.com.
- Valpo picked up five points in the preseason AP Top 25 poll.
- Individually, head coach Bryce Drew was tabbed one of 10 Coaches on the Rise by CBSSports.com's Jon Rothstein.
- Vashil Fernandez was listed among the nation's top-seven rim protectors by NCAA.com.
- Alec Peters is one of 20 players on the watch list for the Karl Malone Award, presented to the nation's top power forward, and is also on the watch list for the Lou Henson Award.

#### The International Flavor

- This year's squad continues the international pipeline that Valpo has cultivated over the past two decades.
- The Crusaders boast five international players on this year's roster from four different countries.
- Represented are Canada (Joseph, T. Walker), Croatia (Skara), Jamaica (Fernandez) and Netherlands (Hammink).
- Over the past two decades, Valpo has welcomed 31 international players from 18 different countries.

#### **NBA Lineage**

- Three members of this year's Crusader roster boast fathers who played at the highest level of pro basketball in the NBA.
- Most notably, Derrik Smits' father, Rik, played 12 seasons with the Indiana Pacers and was an All-Star.
- Chandler Levingston Simon's father, Cliff Levingston, was an 11-year NBA vet who won two titles with the Chicago Bulls.
- Shane Hammink's father, Geert, was a 1993 first-round draft pick who played parts of three seasons in the NBA.

#### **Bryce Drew**

- Bryce Drew is in his fifth season as head coach of @ValpoBasketball and is in his 11th season overall on the coaching staff.
- Drew was named HL Coach of the Year in 2014-15, leading Valpo to a school-record 28 victories and the league regular season and tournament titles.
- In 2013-14, Drew led the Crusaders to 18 wins and their fourth straight postseason berth.
- In 2012-13, Drew guided Valpo to its second straight regular season title, its first tournament title and a then-school record  $26~{\rm wins}$ .
- Drew was named Horizon League Coach of the Year in 2011-12 in his first season as head coach, winning 22 games and the league regular season title.
- Drew was the first Crusader men's basketball Coach of the Year since 2001-02, when dad Homer won the honor in the Mid-Con.
- Drew ranks second among head coaches in program history in career wins.
- Prior to coaching, Drew spent seven seasons playing professionally, including six seasons in the NBA.
- Drew was a two-time Mid-Con MVP in his playing days with Valparaiso, helping the team to three NCAA tournament appearances.
- Drew hit "The Shot", a buzzer-beating 3-pointer in the first round of the 1998 NCAA tournament, to lift the Crusaders over Ole Miss.
- "The Shot" was named one of the top-35 All-Time Madness Moments by the NCAA as part of the celebration of 75 Years of March Madness.

#### #DrewFamilyDynasty

- $Bryce is the third member of the \ Drew \ family \ to \ serve \ as \ head \ coach \ of \ the \ Valpo \ program.$
- Father Homer was head coach from 1988-2002, and then returned to lead Valpo from 2003-11.

- Brother Scott (current head coach of Baylor) led the Crusaders during the 2002-03 season after nine seasons as an assistant under Homer.
- A Drew has been at the helm of the Crusaders for the last 27 years.
- The Drew family has combined to lead Valpo to 508 victories and 14 postseason appearances.
- Overall, the trio of Drews owns 1,025 collegiate victories over a combined 47 seasons of head coaching.

#### #CoachesWhoCanPlay

- Valpo boasts one of the nation's highest-scoring staffs, as a trio of coaches combined for 4,211 points during their D-I careers.
- Head coach Bryce Drew scored 2,142 points during his four-year career with the Crusaders.
- Assistant coach Roger Powell Jr. tallied 1,178 points during his four-year career with Illinois.
- Assistant coach Matt Lottich poured in 891 points over his four-year career at Stanford.
- Assistant coach Luke Gore also played collegiately at NAIA Bethel [Tenn.] College.

#### Alec Peters

- Peters has scored in double figures in 26 of 28 games this season.
- Peters has tallied 10 double-doubles this year, including most recently a 16-point, 14-rebound performance last time out in the win over Oakland.
- Peters matched his career best in rebounds against the Golden Grizzlies and scored his 16 points on just seven field goal attempts.
- Peters posted 21 points and 13 rebounds in the win over Green Bay.
- Peters recorded new career highs with 39 points and 14 rebounds in the win at Detroit, earning league and mid-major Player of the Week honors.
- Peters matched a Valpo program record by going 6-of-6 from 3-point range in the win over Chicago State in a 26-point effort.
- Peters led all players with 28 points at Ball State, hitting five 3-pointers and matching a career high with 10 field goals made.
- Peters opened the season with game highs of 24 points and seven rebounds in the win over IPFW.
- Peters was named to the preseason First Team All-Horizon League this year after earning First Team All-League honors last season.
- Peters was one of 20 players on the preseason watch list for the Karl Malone Award, given to the nation's top power forward.
- Peters was also on the watch list for the Lou Henson Award, awarded to the nation's top mid-major player.
- Peters was a First Team NABC All-District 12 honoree last year as a sophomore.
- Peters became the first player in Crusader history to reach the 1,000-point milestone by the end of his sophomore year.
- Peters led the Crusaders in 2014-15, averaging 16.8 points and 6.7 rebounds per game, both of which ranked among the top-six in the league.
- Peters finished ninth in the nation in Ken Pomeroy's Offensive Rating metric among players using at least 20% of their team's possessions.
- Peters also ranked third in the league in 3-pointers/game (2.4) and 3-point percentage (46.6%) and fourth in free throw percentage (82.9%).
- Peters was the Horizon League Championship tournament MVP last year and was an All-Freshman Team honoree in 2013-14.

#### Vashil Fernandez

- Fernandez threw down five dunks last time out in the win over Oakland, finishing with 13 points and six rebounds.
- Fernandez has blocked at least five shots seven times this year, including most recently tallying six blocks in the win at Cleveland State.
- Fernandez broke Valpo's career blocked shots record at UIC as part of an eightpoint, nine-rebound, six-block performance and currently has 251 career blocks.
- Fernandez registered 11 points and 13 rebounds for a double-double in the home win over YSU.
- Fernandez posted eight points, eight rebounds and five blocked shots in the win over Cleveland State.
- Fernandez tallied his second consecutive double-double with 10 points and 12 rebounds in the win at Youngstown State.
- Fernandez was named #HLMBB Player of the Week following his performances in the wins over Milwaukee and Green Bay.
- Fernandez posted his second double-double of the year, finishing with 13 points (6-7 FG), 11 rebounds and five blocks in the win over Green Bay.



## Men's Basketball Game Notes

**Contact: AARON LEAVITT** Aaron.Leavitt@valpo.edu

Office: 219.464.6953 Cell: 219.476.6680 www.valpoathletics.com

Valpo Sports Media Relations Athletics-Recreation Center 1009 Union Street Valparaiso IN 46383

- Fernandez paced the Crusaders with a season-high 14 points and nine rebounds, hitting his first six field goals, in the Milwaukee win.
- Fernandez narrowly missed a double-double in Valpo's win at Oakland with nine points and a game-best 12 rebounds.
- Fernandez set a season best with 13 rebounds and blocked six shots in the Crusaders' home win over UIC.
- Fernandez finished just one block shy of his own single-game record versus Iona, registering seven blocks.
- Fernandez was named a Second Team All-Horizon League preseason honoree entering this season.
- Fernandez was granted a fourth season of athletic eligibility by the NCAA over the summer.
- Fernandez was the Horizon League Defensive Player of the Year in 2014-15, blocking a school-record 98 shots.
- Fernandez ranked 11th in the nation in blocks/game and ranked sixth nationally in block percentage.

#### **Darien Walker**

- Walker scored 12 points and grabbed five rebounds in wins at UIC and at home over Northern Kentucky.
- Walker hit five first-half 3-pointers en route to a team-best 17 points at Wright State.
- Walker went 4-for-5 from the 3-point line in tying for team-high honors with 18 points in the win at Youngstown State.
- Walker narrowly missed a double-double in the victory over Green Bay, coming off the bench with 10 points and nine rebounds.
- Walker scored 12 points in back-to-back Crusader wins over Indiana State and Chicago State.
- Walker hit three 3-pointers in an 11-point, three-steal effort at #25/rv Oregon.
- Walker led the Crusaders with 20 points versus Trinity Christian and also pulled
- Walker was a preseason Second Team All-League choice entering this season.
- Walker was a finalist for the Riley Wallace Award last year, presented to the nation's top first-year transfer player.
- Walker averaged 10.7 points and 4.6 rebounds per game in his first year as a Crusader in 2014-15.
- Walker finished second on the team in scoring and third in rebounding, ranking among the league's top-20 in both categories.

#### **Tevonn Walker**

- Walker finished with 10 points and five rebounds last time out in the win over
- Walker hit a pair of 3-pointers in finishing with 13 points and five rebounds in the win at Cleveland State.
- Walker scored 21 points in the win at Detroit, going 8-of-10 from the foul line.
- Walker set a new career high with 24 points in the win at Oakland, going 6-of-8 from 3-point range.
- Walker scored all 13 of his points in the second half at Belmont.
   After missing four games, Walker returned to the lineup in the Missouri State win with 18 points and six rebounds.
- Walker tied for team-high honors with 15 points in the win at Oregon State and led the Crusaders with 14 points at #25/rv Oregon.
- Walker led the Crusaders against Iona with 17 points in just 20 minutes of action.
- Walker was a preseason Second Team All-League choice entering this season.
- Walker earned a spot on the Horizon League All-Freshman Team last year, averaging 10.3 points and 3.4 rebounds per game.
- Walker ranked third on the team in scoring and paced Valpo with 37 steals.
- A two-time league Freshman of the Week, Walker scored in double figures 19 times.

#### **Keith Carter**

- Carter posted 13 points and handed out seven assists last time out in the win over
- Carter scored 10 points and dished out six assists in the home game versus Wright State.
- Carter matched his season high with 16 points and tied a career best with four
- 3-pointers in the win over NKU.
- Carter set a career high with five steals and handed out eight assists in the win at UIC.
- Carter tallied 13 points in just 19 minutes of action in the victory over Youngstown
- Carter led the Crusaders and matched his season high with 16 points (4-5 3PT) in the win at NKU, adding six rebounds as well.

- Carter handed out assists on each of Valpo's first five baskets and finished with seven assists in the win at Detroit.
- Carter paced the Crusaders with 15 points in their home win over UIC.
- Carter set a season best at Belmont with 16 points while also dishing out five assists.
- Carter narrowly missed a double-double in the win over Chicago State, scoring nine points and handing out a career-best nine assists.
- Carter scored 12 of his 14 points in the first half in the home win over Belmont.
- Carter scored in double figures in each of Valpo's first three D-I games this year, including 12 at Rhode Island.
- Carter appeared in 24 games as a junior in 2014-15, missing 10 games in the Horizon League season due to injury.
- Carter averaged 8.4 points, 3.5 rebounds and a team-high 3.7 assists/game.
- Carter paced the Crusaders in assists 15 times and scored in double figures on eight occasions.

#### E. Victor Nickerson

- Nickerson scored seven points last time out in the win over Oakland, including four points in a key stretch midway through the second half.
- Nickerson handed out a career-best five assists in the home win over YSU.
- Nickerson posted eight points and four rebounds in the win at Youngstown State.
- Nickerson scored all 15 points in the final 20 minutes of the win over Indiana State, while adding seven rebounds as well.
- Nickerson scored all of his 16 points in the second half at Ball State, matching a career high.
- Nickerson returned from offseason wrist surgery in the win over Iona, posting 10 points in 12 minutes off the bench.
- Nickerson appeared in 33 games in his first season as a Crusader in 2014-15, starting the last 17 games.
- Nickerson averaged 6.2 points per game and ranked second on the team with 64
- Nickerson earned a spot on the Horizon League All-Tournament Team.

- Adekoya finished with 12 points last time out in the win over Oakland, hitting a pair of 3-pointers, and also grabbed six rebounds.
- Adekoya stuffed the stat sheet in the win over Northern Kentucky with eight rebounds, five assists (a season high) and four steals (a career best).
- Adekoya tallied 11 points and six rebounds in the win at UIC.
- Adekoya set a new career best with three made 3-pointers en route to 16 points (6-8 FG) in the home win over Youngstown State.
- For the third time in his career, Adekoya scored in double figures at YSU, finishing with 12 points (4-5 FG, 4-4 FT).
- Adekoya posted eight points and six rebounds in the win over Milwaukee.
- Adekoya hit all four of his field goal attempts to finish with nine points at #25/ rv Oregon.
- Adekoya scored a career-high 20 points on 8-of-10 shooting in the win over IU Kokomo.
- Adekoya posted eight points and a game-high seven rebounds off the bench versus
- Adekoya was the Horizon League Sixth Man of the Year last season.
- Adekoya averaged 4.7 points and 4.2 rebounds per game as a sophomore, and shot 59.3% from the field during league-only play.

#### **Shane Hammink**

- Hammink finished with 11 points last time out in the win over Oakland.
- Hammink went 5-of-6 from the floor for 12 points and handed out a season-high five assists in the win over Northern Kentucky.
- Hammink contributed 14 points off the bench in the win at NKU.
- Hammink came up with 13 points off the bench in the win over UIC.
- Hammink set a new season best and led Valpo with 19 points at Belmont, hitting 7-of-11 from the field.
- Hammink tied for team-high honors with 15 points in the win at Oregon State, including three monster dunks.
- Hammink scored in double figures in four of his first five games as a Crusader, including 16 points in the win over Iona.
- Hammink is eligible to play this season after sitting out last year post-transfer from LSU and has two seasons of eligibility remaining.
- Hammink scored in double figures in each of the Crusaders' five games on their summer trip to Canada.



## Men's Basketball Game Notes

**Contact: AARON LEAVITT** Aaron.Leavitt@valpo.edu

Office: 219.464.6953 Cell: 219.476.6680 www.valpoathletics.com

Valpo Sports Media Relations Athletics-Recreation Center 1009 Union Street Valparaiso IN 46383

#### **David Skara**

- Skara posted 10 points and five rebounds in the win at Detroit.
- Skara set a new career best with six assists and scored nine points in the win at Oakland.
- Skara hit 5-of-6 from the floor for 13 points while adding five rebounds at Belmont.
- Skara scored 12 points in 27 minutes of action in the win at Indiana State.
  Skara finished the season opener versus IPFW with 14 points and seven rebounds off the bench.
- Skara averaged 5.4 points and 3.2 rebounds per game in 2014-15 as a freshman.
- Skara was a member of the Horizon League All-Tournament Team after pacing Valpo with 12 points in the title game win over Green Bay.

- Joseph earned his first career start versus IU Kokomo, posting six points, seven rebounds and five assists.
- Joseph averaged 10.9 minutes per game over 28 appearances as a rookie in 2014-15.
- Joseph stepped into the backup point guard role in 10 games Keith Carter missed due to injury, playing 16.4 minutes/game and posting an assist/turnover ratio of better than 2-to-1.

#### Nick Davidson

- Davidson scored a career-best 13 points in 32 minutes in the win over IU Kokomo and handed out four assists.
- Davidson appeared in 15 games for the Crusaders as a sophomore in 2014-15.
- Davidson scored a season-high eight points at James Madison.

#### **Chandler Levingston Simon**

- Levingston Simon debuted for Valpo against IU Kokomo with four points and four rebounds.
- Levingston Simon sat out last season after transferring to Valpo from UMKC.
- Levingston Simon, a walk-on, has three seasons of eligibility remaining.

#### **Derrik Smits**

- Smits will redshirt the 2015-16 season as he undergoes surgery to repair two torn ligaments in his ankle.
- Smits, the lone true freshman on this year's team, was an Indiana All-Star last season at Zionsville H.S.
- Smits' father, Rik Smits, played 12 seasons in the NBA for the Indiana Pacers.

#### **Superlatives**

#### **Double-Digit Scoring:**

Valpo - 93. (Peters - 26; T. Walker - 13; Carter - 11; Hammink - 11: D. Walker - 11: Fernandez - 7; Adekoya - 5; Skara - 5; Nickerson - 3; Davidson - 1) Opponents - 67.

#### **Double-Digit Rebounding:**

Valpo - 18. (Peters - 10; Fernandez - 7; D. Walker - 1) Opponents - 9.

#### **Double Doubles:**

Valpo - 15. (Peters - 10; Fernandez - 4; D. Walker - 1) Opponents - 7.

#### **Dunks:**

Valpo - 67. (Fernandez - 28; Hammink - 17; Nickerson - 9; Skara - 5; D. Walker - 5; Peters - 3) Opponents - 15.

Valpo When						
Playing at home Playing on the road Playing at a neutral site  Playing at night (5 p.m. or later le Playing during the day (noon-4:5 Playing during the morning (befo	9 p.m.) 6-2	Under Bryce Drew 70-13 41-31 6-3 81-35 33-12 3-0	Outrebounding opponents Outrebounded by opponents Outscoring opponents Outscored by opponents Better FG% than opponents	2015-16 23-3 0-2 23-0 0-5 21-0 2-5	Under Bryce Drew 97-18 16-26 117-0 0-47 103-13 14-34	
Leading at halftime Tied at halftime Trailing at halftime Playing overtime Playing in November Playing in December	22-2 0-0 1-3 0-0 6-2 4-1	94-12 0-0 23-35 3-2 28-10 22-12	Worse FG% than opponents  Better FT% than opponents Worse FT% than opponents  Fewer turnovers than opponents More turnovers than opponents Scoring 80 or more points Scoring 70-79 points	18-2 4-3 15-2 6-3 8-1 8-0	71-20 43-26 49-12 55-34 35-5 44-5	
Playing in January Playing in February Playing in March  Playing on Sunday Playing on Monday Playing on Tuesday Playing on Wednesday Playing on Thursday Playing on Friday Playing on Saturday	9-1 4-1 0-0 3-1 1-1 3-0 2-0 5-0 4-1 5-2	33-10 28-8 6-7 14-7 4-3 16-3 12-7 13-5 19-11	Scoring 60-69 points Scoring less than 60 points  Opponents score 80 or more points Opponents score 70-79 points Opponents score 60-69 points Opponents score less than 60 points  Game decided by 5 points or less Game decided by 6-10 points Game decided by 11-15 points Game decided by more than 15 points	6-3 1-1 1-1 2-2 5-2 15-0 3-3 2-1 4-1 14-0	29-12 9-25 5-11 20-12 31-18 61-6 27-15 24-10 20-12 46-10	



## Men's Basketball Game Notes

Contact: AARON LEAVITT Aaron.Leavitt@valpo.edu **Office:** 219.464.6953 **Cell:** 219.476.6680 www.valpoathletics.com

Valpo Sports Media Relations Athletics-Recreation Center 1009 Union Street Valparaiso IN 46383

## 2015-16 Valparaiso Men's Basketball Roster

#	Name	Pos.	Ht.	Wt.	Yr.	Hometown/High School [Prev. School]
0	Keith Carter	G	6-1	180	Sr.	Maywood, Ill./Proviso East [Saint Louis]
1	E. Victor Nickerson	G/F	6-8	185	R-Sr.	Atlanta, Ga./Norcross [Charlotte]
2	Tevonn Walker	G	6-2	200	So.	Montreal, Quebec/Vanier College
3	Max Joseph	G	6-1	210	So.	Montreal, Quebec/Vanier College
5	Darien Walker	G	6-3	220	Sr.	Chicago, Ill./Simeon [John A. Logan/Arizona Western]
10	David Skara	F	6-8	205	So.	Zadar, Croatia/Ekonomska Skola Zadar
11	Shane Hammink	G	6-7	210	R-Jr.	Millingen aan de Rijn, Netherlands/Oakley College [LSU]
14	Vashil Fernandez	F	6-10	260	R-Sr.	Kingston, Jamaica/Princeton Day [Md.] Academy
15	Lexus Williams	G	6-0	160	R-So.	Chicago, Ill./Marist
21	Derrik Smits	C	7-1	235	Fr.	Zionsville, Ind./Zionsville
22	Nick Davidson	G	6-4	195	Jr.	Munster, Ind./Andrean
23	Jubril Adekoya	F	6-7	230	Jr.	Tinley Park, Ill./Andrew
25	Alec Peters	F	6-9	230	Jr.	Washington, Ill./Washington
30	Chandler Levingston Simo	on F	6-7	230	R-So.	Vernon Hills, Ill./Stevenson [UMKC]

## **Coaching Staff**

Head Coach: **Bryce Drew** (Valparaiso, 1998) – 5<sup>th</sup> season Assistant Coaches: **Roger Powell Jr.** – 5<sup>th</sup> season; **Luke Gore** – 14<sup>th</sup> season; **Matt Lottich** – 3<sup>rd</sup> season Director of Basketball Operations: **Luke Simons** – 1<sup>st</sup> season Strength and Conditioning Coach: **Derek Bol** - 4<sup>th</sup> season

#### **Pronunciation Guide**

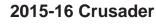
Jubril Adekoya: juh-BRILL add-uh-KOY-uh Vashil Fernandez: va-SHEEL Shane Hammink: HAM-ink David Skara: SKAR-uh

**Tevonn Walker**: tuh-VONN (first syllable sounds like the Le in LeBron)

Valpo Versus Detroit					
Date	Site	W/L	Score		
Dec. 8, 2007	Detroit, Mich.	W	81-68		
Feb. 28, 2008	Valparaiso, Ind.	W	59-56		
Jan. 8, 2009	Valparaiso, Ind.	W	64-41		
Feb. 7, 2009	Detroit, Mich.	L	56-55		
Jan. 8, 2010	Detroit, Mich.	L	77-67		
Feb. 6, 2010	Valparaiso, Ind.	W	74-70		
Mar. 2, 2010	Valparaiso, Ind.	L	89-82		
Jan. 16, 2011	Detroit, Mich.	W	78-68		
Feb. 10, 2011	Valparaiso, Ind.	W	82-74		
Mar. 4, 2011	Milwaukee, Wis.	W	88-78		
Jan. 6, 2012	Detroit, Mich.	W	73-71		
Feb. 2, 2012	Valparaiso, Ind.	W	78-73		
Mar. 6, 2012	Valparaiso, Ind.	L	70-50		
Jan. 17, 2013	Detroit, Mich.	W	89-88		
Feb. 16, 2013	Valparaiso, Ind.	L	84-74		
Jan. 15, 2014	Detroit, Mich.	W	78-70		
Feb. 7, 2014	Valparaiso, Ind.	L	59-57		
Feb. 4, 2015	Valparaiso, Ind.	W	78-70		
Feb. 25, 2015	Detroit, Mich.	L	63-60		
Jan. 10, 2016	Detroit, Mich.	W	92-74		
Only games	Only games since joining Horizon League listed				
All-time series: Valpo leads 15-11 At Valpo: Valpo leads 6-5					

At Detroit: Valpo leads 8-6 At neutral site: Valpo leads 1-0

Among the Horizon League				
Leaders				
	LCaacis			
Individu	al Leaders (within	top 5)		
Keith Carter	Assist/TO Ratio	2nd	2.8	
Keith Carter	Assists	4th	4.1	
Keith Carter	Steals	t-5th	1.4	
Vashil Fernandez	Blocked Shots	2nd	3.0	
Vashil Fernandez	Rebounding	5th	7.6	
Shane Hammink	Field Goal Pct.	4th	.530	
Alec Peters	Free Throw Pct.	3rd	.848	
Alec Peters	Rebounding	4th	8.1	
Alec Peters	Scoring	5th	16.5	
	Leaders (within to	<b>-</b> /		
Scoring Defense		1st	59.8	
Scoring Margin	1st	+15.0		
Field Goal Pct. Defe	1st	.375		
3-Point Pct. Defense		1st	.326	
Rebounding Offense	1st	41.9		
Rebounding Margin	1st	+10.0		
Free Throw Pct.		3rd	.717	
Steals		3rd	7.1	





Contact: AARON LEAVITT Aaron.Leavitt@valpo.edu Office: 219.464.6953 Cell: 219.476.6680 www.valpoathletics.com Valpo Sports Media Relations Athletics-Recreation Center 1009 Union Street Valparaiso IN 46383



## **Bryce Drew**

Head Coach
5th Season
117-47 overall and at Valpo
Valparaiso, 1998

A two-time Horizon League Coach of the Year, Bryce Drew was named head coach of the Valparaiso men's basketball program in May of 2011 and is in his fifth season at the helm of the program in 2015-2016.

Drew navigated perhaps his toughest coaching job during the 2014-2015 season, leading the Crusaders to the top of the league despite returning less than half his scoring from the previous year and losing his incumbent starting point guard to injury over the summer. The 2014-2015 campaign saw the Crusaders set a new program single-season record with 28 wins. Along

over the summer. The 2014-2015 campaign saw the Crusaders set a new program single-season record with 28 wins. Along the way, Valpo earned its third Horizon League regular season title and second league tournament crown in Drew's four seasons, earning Drew Coach of the Year honors for the second time, and returned to the NCAA Tournament for the second time in the last three years. He guided Alec Peters to a First Team All-League campaign, while also coaching the league's Defensive Player of the Year (Vashil Fernandez) and Sixth Man of the Year (Jubril Adekoya), as well as an All-Freshman selection (Tevonn Walker).

Drew reloaded the Valpo program entering the 2013-2014 campaign, as despite returning less than 25% of the scoring from the previous year's squad, the Crusaders won 18 games and earned their fourth consecutive postseason berth. Drew coached a First Team All-League and an All-District selection in Lavonte Dority, while a pair of members of the Crusaders' talented freshman class earned Horizon League All-Freshman Team accolades.

Drew guided the Crusaders to their second straight Horizon League regular season title during the 2012-2013 season and also led Valpo to its first Horizon League Championship crown, returning the Crusaders to the NCAA Tournament for the first time since 2004. Along the way, Valpo won a school-record 26 games, including a record 16 victories at the ARC and a Division I-best 10 true road victories. Drew guided four players who earned postseason honors from the Horizon League, including a pair of All-District honorees in Ryan Broekhoff and Kevin Van Wijk.

Drew led Valpo to 22 victories in his rookie season at the helm of the program, including a 14-4 mark in Horizon League play to capture the league regular season title by two games. He also guided the Crusaders to the Postseason NIT. Drew was honored as the Horizon League Coach of the Year for his efforts on the bench, while he coached two First Team All-League selections in Van Wijk and Broekhoff, the latter of whom was named the league Player of the Year and an Honorable Mention All-American.

Drew, the most decorated player in Crusader men's basketball history, spent the six seasons prior to his hiring as head coach as a member of the Valparaiso coaching staff, including the previous five years as associate head coach. Drew, who helped guide Valpo through their transition into a top-ten league in the Horizon League, became just the fourth new head coach of the Crusader men's basketball program in the last 31 years.

As a student-athlete, Drew cemented himself as the best player in Valparaiso men's basketball history. Drew, who arrived at Valpo after earning Indiana Mr. Basketball honors and being named Indiana Gatorade Player of the Year in 1994, began his career by garnering Mid-Continent Conference Newcomer of the Year and Mid-Con Tournament MVP honors as a freshman. Drew, a four time All-Conference honoree, shined during the conference tournaments, earning All-Tournament Team honors each of his four seasons and picking up three Mid-Continent Conference Tournament MVP awards. He was also twice decorated as Mid-Con Most Valuable Player, one of only four players to be so honored twice in their career. Drew's career culminated as a senior by being named a Third Team All-American by the Basketball Times.

Drew led the Crusaders to four Mid-Continent Conference regular season championships, four tournament titles and three trips to the NCAA Tournament. Drew, the career leader in points (2,142), three-point field goals (364) and assists (626) at Valpo, etched his name into the American consciousness in 1998 when he hit "The Shot" in the first round of the NCAA Tournament to beat Ole Miss. The play, in which Drew caught a tip pass from teammate Bill Jenkins off a full-court feed from Jamie Sykes, won Drew an ESPY award and gave Valpo its first NCAA Tournament win in school history, propelling the Crusaders to the Sweet Sixteen.

Drew also excelled internationally during his time on the court with the Crusaders, playing for the gold-medal winning Team USA at the World University Games in 1997. Following his collegiate career, Drew again made school history when the Houston Rockets drafted him with the 16th pick in the 1998 NBA Draft, the first time a Crusader had been chosen in the first round. Drew's NBA career lasted six seasons with the Rockets, Chicago Bulls, and Charlotte and New Orleans Hornets, with his best season coming in 2000-2001 when he started 41 games for the Bulls, averaging 6.3 points and 3.9 assists per game. A prolific shooter, Drew set a Hornet record when he connected on nine consecutive three-point attempts. He competed in the postseason twice as a pro, with Houston in 1999 and with Charlotte in 2002.

Over the course of his NBA career, Drew scored over 1,000 points and made 37% of his three-point attempts. In 1999, he was honored by the NBA with the Henry P. Iba Citizen Athlete Award for sportsmanship. Drew played alongside 12 NBA All-Stars during his time in the NBA, including three players who were named among the Top 50 NBA Players of All Time. He also played under a quintet of head coaches who have combined for five NBA Championship rings. Following his six seasons in the NBA, Drew played professionally overseas for a season, playing for Reggio Calabria (Italian Serie A) and Pamesa Valencia (Spanish Liga ACB) before returning to the States to join the Crusader coaching staff.

Drew is twice a member of the Valparaiso University Hall of Fame, as he was inducted as an individual in 2003 and as part of the 1997-1998 Sweet Sixteen team in 2009. He also has been honored as one of the 150 most influential people in Valparaiso University's 150 years.

Drew graduated from Valparaiso in 1998 with a bachelor's degree in sports management and a minor in business. He and his wife Tara reside in Valparaiso with their son, Bryson.

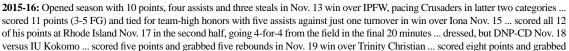


## Men's Basketball Game Notes

Contact: AARON LEAVITT Aaron.Leavitt@valpo.edu Office: 219.464.6953 Cell: 219.476.6680 www.valpoathletics.com Valpo Sports Media Relations Athletics-Recreation Center 1009 Union Street Valparaiso IN 46383

# **#0 Keith Carter**

# Guard \* 6'1" \* 180 lbs. \* Senior Maywood, III. \* Proviso East [Saint Louis]





seven rebounds Nov. 22 at #25/rv Oregon ... finished with five points, five rebounds and game-high four assists in win at Oregon State Nov. 24 ... posted seven points, five rebounds and four assists at Ball State Nov. 28 ... scored 12 of his 14 points in the first half, helping Valpo to four-point halftime lead in win over Belmont Dec. 3 ... knocked down a pair of 3-pointers in scoring seven points at Indiana State Dec. 9 ... narrowly missed a double-double in win at Chicago State Dec. 11, finishing with nine points and nine assists ... set new career high for assists against the Cougars and also matched career best with four steals ... scored eight points and dished out seven assists in Dec. 19 win over Missouri State ... scored 16 points and handed out five assists Dec. 28 at Belmont ... paced the Crusaders with 15 points (5-8 FG; 3-5 3PT) and added four assists and three steals in Jan. 2 win over UIC ... tied for game-high honors with six assists and added nine points Jan. 8 in win at Oakland ... assisted on Valpo's first five baskets and finished with seven assists and seven points in win at Detroit Jan. 10 ... tallied eight points and four assists in Jan. 16 win over Green Bay ... matched season high with 16 points, hitting 4-of-5 3-pointers, in Jan. 24 win at Northern Kentucky ... finished with seven points, five rebounds and seven assists in win over Cleveland State Jan. 28 ... recorded 13 points, four rebounds and three assists Jan. 30 in win over Youngstown State ... set new career high with five steals and handed out eight assists in Feb. 3 win at UIC ... tied season high with team-best 16 points in Feb. 11 win over Northern Kentucky, including going 4-of-6 from 3-point range to match a career best ... scored 10 points and dished out six assists Feb. 13 versus Wright State ... tallied 13 points and seven assists in win over Oakland Feb. 13 while also blocking two shots.

2014-15: Appeared in 24 games as a junior, starting on 17 occasions ... averaged 8.4 points, 3.5 rebounds and a team-high 3.7 assists per game ... also added 30 steals, second best on the team ... scored in double figures on eight occasions ... led Valpo in assists 15 times ... posted 10 points on 4-of-5 shooting versus IU South Bend Nov. 19 ... set career high with seven assists in win over Arkansas-Pine Bluff on Nov. 21 ... matched career best with seven assists in win at Eastern Kentucky Dec. 3 ... scored 15 points in win over Drake to kick off Challenge in Music City Nov. 28 ... tallied a career-best four steals in win over Murray State the next night, a mark he would match against New Mexico (Dec. 6) and at IPFW (Dec. 20) ... scored 12 points and grabbed seven rebounds Dec. 10 versus Trinity International ... pulled down eight boards and dished out five assists in victory over Ball State Dec. 13 ... scored in double figures five straight games Dec. 20-Jan. 4, including season-best 18-point efforts at IPFW (Dec. 20) and Oakland (Jan. 2) ... went 7-of-11 from the field against the Mastodons, including a perfect 4-of-4 performance from 3-point range ... also connected on four triples against the Golden Grizzlies ... ended string of consecutive double-figure games with 15-point, 10-rebound double-double in win over Youngstown State Jan. 4, his first career double-double and a career-high rebounding effort ... also handed out four assists without a turnover against the Penguins ... missed 10 games due to injury suffered late in win over YSU, returning Feb. 15 at Milwaukee ... scored eight points, including career-best five free throws (5-6), grabbed seven rebounds and dished out six assists in win over Green Bay Mar. 10 in Horizon League title game ... recorded five assists against just one turnover in NCAA Tournament game against Maryland Mar. 20.

2013-14: Sat out first semester due to NCAA transfer regulations ... debuted for the Crusaders Dec. 21 against Southeastern, scoring eight points and handing out five assists ... appeared in each of the season's final 22 games, averaging 5.7 points and 2.3 assists per game ... connected at a 40% rate from 3-point range on the season ... scored career-high and team-best 19 points Jan. 2 in come-from-behind win over UIC, going 7-of-8 from the field ... scored in double figures three times on the year, also posting 10 points apiece at Oakland (Jan. 4) and against Milwaukee (Jan. 18) ... also grabbed season-best five rebounds at Oakland ... tallied at least four assists on six occasions, including a season-high six helpers versus Youngstown State (Feb. 22) ... registered seven points and five assists without committing a turnover in CIT game against Columbia Mar. 18.

2012-13 (Saint Louis): Appeared in three games for the Billikens as a freshman while dealing with an injury ... scored six points in 21 minutes against Eastern Illinois and three points in 14 minutes versus USC Upstate ... also saw action against Santa Clara ... transferred to Valpo prior to the start of the spring semester.

Prep: A four-year letterwinner for the Pirates ... runner-up for Illinois Mr. Basketball 2012 ... a first-team All-State honoree from both the Associated Press and Chicago Tribune as a senior ... helped lead Proviso East to a runner-up finish in the 4A state championship and a 32-1 record during his final season ... averaged more than 20 points and five assists

CAREER HIGHS (at Valpo)		
Points	19, UIC (1/2/14)	
Rebounds	10, Youngstown St. (1/4/15)	
Assists	9, at Chicago State (12/11/15)	
Steals	5, at UIC (2/6/16)	
Blocks	2, Oakland (2/19/16)	
FG Made	7, three times (M.R. 1/2/15)	
3PT Made	4, four times (M.R. 2/11/16)	
FT Made	5, twice (M.R. 11/14/15)	

per game as a senior ... earned All-Conference honors his junior and sophomore seasons ... named MVP of the Proviso West Tournament his senior year after averaging more than 17 ppg during the four-game tourney ... played AAU basketball for Next Level Performance.

**Personal:** Keith is the son of Keith Carter Sr. and Rosalyn Martin ... major is sports management.

2015-16	SEASON HIGHS
Points	16, three times (M.R. 2/11/16)
Rebounds	7, at Oregon (11/22/15)
Assists	9, at Chicago State (12/11/15)
Steals	5, at UIC (2/6/16)
Blocks	2, Oakland (2/19/16)
FG Made	6, three times (M.R. 2/19/16)
3PT Made	4, twice (M.R. 2/11/16)
FT Made	5, IPFW (11/13/15)



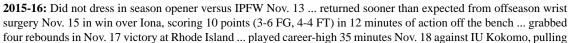
## Men's Basketball Game Notes


Contact: AARON LEAVITT Aaron.Leavitt@valpo.edu **Office:** 219.464.6953 **Cell:** 219.476.6680 www.valpoathletics.com

Valpo Sports Media Relations Athletics-Recreation Center 1009 Union Street Valparaiso IN 46383

## **#1 E. Victor Nickerson**

G/F \* 6'8" \* 185 lbs. \* R-Senior Atlanta, Ga. \* Norcross [Charlotte]





down career-best nine rebounds to go with four points ... finished with five points and three rebounds in Nov. 19 win over Trinity Christian ... scored seven points in 18 minutes off the bench in Nov. 24 win at Oregon State ... started for the first time this season Nov. 28 at Ball State, tying his career best with 16 points - all of which came in the second half ... also tallied five rebounds and four assists against the Cardinals ... scored nine points and grabbed six rebounds in Dec. 3 win over Belmont ... tied for team-high honors with 15 points in win at Indiana State Dec. 9, scoring all 15 points in the second half ... set a new career high with eight made free throws against the Sycamores while also grabbing seven rebounds ... missed three games Dec. 19-Jan. 2 due to injury ... returned to action Jan. 8 at Oakland ... played team-high 23 minutes in Jan. 18 win at Youngstown State, posting eight points and four rebounds ... handed out three assists in Jan. 28 win over Cleveland State ... set a new career high with five assists Jan. 30 in home victory over Youngstown State ... did not travel to Feb. 16 game at Cleveland State due to injury ... tallied seven points, five of which came on free throws, three rebounds and two steals in Feb. 19 win over Oakland.

2014-15: Appeared in 33 games in his first season in a Crusader uniform ... started each of the season's final 17 games ... averaged 6.2 points per game ... second on the team with 64 assists ... scored in double figures five times ... led Valpo in scoring three times and in assists on eight occasions ... posted strong effort in second game for the Crusaders at Missouri on Nov. 16, playing 17 minutes off the bench and scoring a team-high 12 points (4-5 FG; 3-3 FT) ... handed out four assists in win over Maine Nov. 23, a season-high mark he would match against Goshen (Dec. 21) and in the Horizon League Championship semifinal win versus Cleveland State (Mar. 7) ... hit 4-of-5 field goal attempts for eight points in just 11 minutes in win over Portland Nov. 30 ... grabbed a season-best six rebounds in back-to-back games Dec. 20 at IPFW and Dec. 21 against Goshen ... scored 10 points and grabbed five boards in nationally-televised league showdown at Green Bay Jan. 23 .... scored 10 points again Jan. 31 at UIC ... set a season best with 16 points in home win over Oakland Feb. 8, going 7-of-11 from the floor ... named to the Horizon League All-Tournament Team after scoring 11 points in title game win over Green Bay Mar. 10 ... locked down on defense in the tournament as well, helping to limit Trey Lewis and Keifer Sykes to a combined 24 points on 29 field goal attempts ... scored eight points in NCAA Tournament game against Maryland Mar. 20 ... member of Horizon League Academic Honor Roll.

2013-14: Sat out season due to NCAA transfer regulations ... retained two seasons of eligibility.

**Charlotte:** Appeared in 30 games for the 49ers as a sophomore in 2012-13 ... made 15 starts ... averaged 5.8 points and 2.6 rebounds per game ... scored a career-high 18 points and grabbed a career-best nine rebounds at St. Bonaventure, one of five double-figure scoring efforts on the season ... played in 30 games as a freshman in 2011-12, averaging nearly 17 minutes per game.

**Prep:** A four-year letterwinner for the Blue Devils ... led Norcross to Georgia 5A state title as a senior ... an Honorable Mention All-State selection, as well as First Team All-Metro and First Team All-County honors ... led team with 15 points in state title game victory ... also helped squad to state championship as a freshman in 2008, as well as quarterfinal appearances as a sophomore and as a junior ... appeared in ESPN's Top 100 ranking of players in his class; was ranked as 17th-best small forward in the nation.

#### **CAREER HIGHS (at Valpo)**

16, twice (M.R. 11/28/15) **Points** Rebounds 9, IU Kokomo (11/18/15) **Assists** 5, Youngstown St. (1/30/16) **Steals** 2, 10 times (M.R. 12/9/15) **Blocks** 2, Youngstown St. (1/4/15) **FG Made** 7, Oakland (2/8/15) **3PT Made** 2, vs. Maryland (3/20/15) 8, at Indiana St. (12/9/15) FT Made

**Personal:** E. Victor is the son of Stephanie Nickerson ... earned bachelor's degree in digital media in May of 2015 ... currently working towards master's degree in sports administration.

2015-16 SEASON HIGHS		
Points	16, at Ball St. (11/28/15)	
Rebounds	9, IU Kokomo (11/18/15)	
Assists	5, Youngstown St. (1/30/16)	
Steals	2, four times (M.R. 12/9/15)	
Blocks	1, twice (M.R. 1/28/16)	
FG Made	4, twice (M.R. 12/4/15)	
3PT Made	1, five times (M.R. 1/18/16)	
FT Made	8, at Indiana St. (12/9/15)	

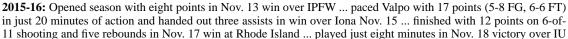


## Men's Basketball Game Notes

Contact: AARON LEAVITT Aaron.Leavitt@valpo.edu Office: 219.464.6953 Cell: 219.476.6680 www.valpoathletics.com Valpo Sports Media Relations Athletics-Recreation Center 1009 Union Street Valparaiso IN 46383

## #2 Tevonn Walker

# Guard \* 6'2" \* 200 lbs. \* Sophomore Montreal, Quebec, Canada Vanier College





Kokomo, scoring five points ... scored 10 points on 3-of-4 shooting in just 15 minutes of action Nov. 19 against Trinity Christian ... scored team-high 14 points at #25/rv Oregon Nov. 22 ... tied for team-high honors in Nov. 24 win at Oregon State, scoring 15 points while adding four rebounds and two steals ... missed four games Nov. 28-Dec. 11 due to injury ... returned to action in Dec. 19 win over Missouri State, setting season bests with 18 points and six rebounds ... matched career high with three 3-pointers made against the Bears ... scored 13 points, all in the second half, Dec. 28 at Belmont ... posted new career best with five assists and tied season high with six rebounds in Jan. 2 win over UIC ... set new career high with 24 points Jan. 8 in win at Oakland, going 6-of-8 from 3-point range to double previous career best for 3-pointers made ... also pulled down season-best seven rebounds in the win over the Golden Grizzlies ... scored 21 points in Jan. 10 win at Detroit, going 6-of-14 from the floor and 8-of-10 from the foul line ... matched career best for free throws made against the Titans ... became first Valpo player on the season to score 20+ points in back-to-back games ... scored 11 points and grabbed six rebounds in Jan. 14 win over Milwaukee ... tallied season highs with nine rebounds and three steals in Jan. 18 win at Youngstown State ... scored 10 points and grabbed four rebounds in Jan. 24 win at Northern Kentucky ... finished with seven points, four rebounds and three assists in home win over Youngstown State Jan. 30 ... scored 13 points and grabbed five rebounds in Feb. 16 win at Cleveland State ... registered 10 points and five rebounds in win over Oakland Feb. 19.

2014-15: Appeared in all 34 games in his freshman season at Valpo, making 33 starts ... named to the Horizon League All-Freshman Team ... averaged 10.3 points and 3.4 rebounds per game ... ranked third on the team in scoring and led the Crusaders with 37 steals ... finished the season 14th in the league in steals, 15th in free throw percentage and 20th in scoring ... scored in double figures 19 times ... led Valpo in scoring three times and in assists on seven occasions ... opened career with 16-point effort in win over East Tennessee State Nov. 14, going 8-of-8 from the free throw line ... posted season-high four steals Nov. 21 against Arkansas-Pine Bluff, a mark he matched Feb. 15 at Milwaukee ... scored 16 points in just 17 minutes of action in win over Maine Nov. 23 ... recorded season-best four assists in back-to-back games Dec. 20 at IPFW and Dec. 21 versus Goshen ... poured in season-high 22 points at Oakland in Horizon League opener Jan. 2, going 8-of-13 from the field ... named Horizon League Freshman of the Week Jan. 5 ... pulled down a Valpo season-best 13 rebounds at Green Bay Jan. 23 ... scored in double figures in six consecutive games Jan. 26-Feb. 15 ... scored 19 points in league win over Detroit Feb. 4 ... led Valpo with 20 points in home win over Green Bay Feb. 13 ... capped streak of six straight games in double figures Feb. 15 at Milwaukee with 12 points and six rebounds ... two of his points against the Panthers came on a fast-break dunk over Milwaukee's 6'10" JJ Panoske, a play which ranked #9 on SportsCenter's Top 10 Plays of the Day ... named league Freshman of the Week for a second time Feb. 16, as well as the Lou Henson Award National Player of the Week ... closed the regular season by scoring 11 points, hitting all four of his field goal attempts in regular season title-clinching win at Cleveland State Feb. 27 ... matched season high with three 3-pointers in the NCAA Tournament against Maryland Mar. 20, finishing with 14 points.

Prep: Most recently played for Vanier College ... one of just ten players named to the CCAA All-Canadian Team in 2013-14 ... ranked eighth in his class by Hoopstars Canada and tenth by North Pole Hoops ... named RSEQ Player of the Year last year and repeated as a member of the RSEQ First Team All-Star squad ... teamed up with fellow Crusader Max Joseph to lead 2013-14 Cheetahs to a 16-2 record in the regular season and the RSEQ league championship ... Vanier went on to win Provincial Championship as well and advanced to bronze medal match at CCAA National Championship ... led the league and ranked 14th nationally, averaging 20.8 points per game ... finished fourth in the league with 2.6 steals/game as well ... averaged 16.4 points/game, fourth-best in the league, in 2012-13 ... helped Vanier to seventh-place finish nationally in 2011-12 ... named team MVP each of his final two seasons ... previously played at Lauren Hill Academy, where he was team MVP and helped to three straight championships ... also played football, where he was

	CAREER HIGHS
Points	24, at Oakland (1/8/16)
Rebounds	13, at Green Bay (1/23/15)
Assists	4, twice (M.R. 12/21/14)
Steals	4, twice (M.R. 2/15/15)
Blocks	1, six times (M.R. 2/13/16)
FG Made	8, at Oakland (1/2/15)
<b>3PT Made</b>	6, at Oakland (1/8/16)
FT Made	8, twice (M.R. 1/10/16)

an All-League running back ... played AAU for Brookwood Elite (2012-2013) and Red Rush (2009-2011).

**Personal:** Tevonn is the son of Alicea Walker ... major is marketing with a computer science minor.

2015-16 SEASON HIGHS			
Points	24, at Oakland (1/8/16)		
Rebounds	9, at Youngstown St. (1/18/16)		
Assists	5, UIC (1/2/16)		
Steals	3, at Youngstown St. (1/18/16)		
Blocks	1, three times (M.R. 2/13/16)		
FG Made	7, twice (M.R. 1/8/16)		
3PT Made	6, at Oakland (1/8/16)		
FT Made	8, at Detroit (1/10/16)		



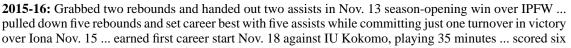


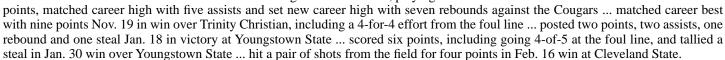
Contact: AARON LEAVITT Aaron.Leavitt@valpo.edu Office: 219.464.6953 Cell: 219.476.6680 www.valpoathletics.com

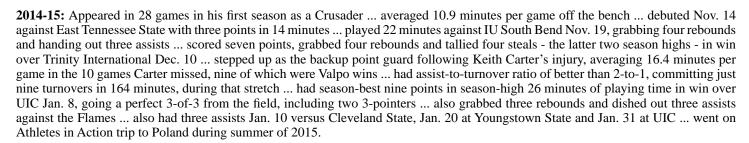
Valpo Sports Media Relations Athletics-Recreation Center 1009 Union Street Valparaiso IN 46383

# #3 Max Joseph

# Guard \* 6'1" \* 210 lbs. \* Sophomore Montreal, Quebec, Canada Vanier College







**Prep:** Joined forces with fellow Crusader Tevonn Walker at Vanier College last year ... helped Cheetahs to a 16-2 record in the regular season and the RSEQ league championship ... Vanier went on to win Provincial Championship as well and advanced to bronze medal match at CCAA National Championship ... earned First Team All-Star honors at the national tournament ... a RSEQ Second Team All-Star ... averaged 10 points, 5.9 rebounds and 3.4 assists per game, the latter mark ranking fifth in the league ... led league in assist/turnover ratio and ranked second in free throw percentage (76.4%) ... won Provincial title as well in 2012 while at Ahuntsic and helped squad to fifth-place finish nationally ... previously played for the Parc Ex Knights ... ranked 22nd in his class nationally by North Pole Hoops ... played AAU basketball for Brookwood Elite.

**Personal:** Max is the son of Nadege Joseph ... undecided on major.

	CAREER HIGHS
Points	9, twice (M.R. 11/19/15)
Rebounds	7, IU Kokomo (11/18/15)
Assists	5, twice (M.R. 11/18/15)
Steals	4, Trinity International (12/10/14)
Blocks	1, three times (M.R. 1/31/15)
FG Made	3, twice (M.R. 1/8/15)
3PT Made	2, UIC (1/8/15)
FT Made	4, twice (M.R. 1/30/16)

2015-16 SEASON HIGHS		
Points	9, Trinity Christian (11/19/15)	
Rebounds	7, IU Kokomo (11/18/15)	
Assists	5, twice (M.R. 11/18/15)	
Steals	3, Iona (11/15/15)	
Blocks		
FG Made	2, three times (M.R. 2/16/16)	
3PT Made	1, twice (M.R. 11/19/15)	
FT Made	4, twice (M.R. 1/30/16)	



## Men's Basketball Game Notes

Contact: AARON LEAVITT Aaron.Leavitt@valpo.edu Office: 219.464.6953 Cell: 219.476.6680 www.valpoathletics.com Valpo Sports Media Relations Athletics-Recreation Center 1009 Union Street Valparaiso IN 46383

## **#5 Darien Walker**

# Guard \* 6'3" \* 220 lbs. \* Senior Chicago, III. \* Simeon [John A. Logan/Arizona Western]

**2015-16:** Grabbed a pair of rebounds in season opener against IPFW Nov. 13 ... scored four points in win over Iona Nov. 15 ... led the Crusaders with nine rebounds in win at Rhode Island Nov. 17 ... did not dress Nov. 18 against IU Kokomo (ankle) ... returned to starting lineup Nov. 19 in win over Trinity Christian, finishing one point off his career



high with 20 points and also grabbing 10 rebounds for a double-double ... hit nine shots from the field against the Trolls, setting a new career best ... posted 11 points, hitting three 3-pointers, and tallied a career-best three steals Nov. 22 at #25/rv Oregon ... paced Crusaders with eight rebounds Nov. 28 at Ball State ... scored 12 points and grabbed three rebounds Dec. 9 in win at Indiana State ... knocked down four 3-pointers for 12 points in win Dec. 11 at Chicago State ... also handed out four assists against the Cougars ... hit a pair of triples in six-point, four-rebound effort in Dec. 19 victory over Missouri State ... scored 11 points off the bench Jan. 2 in league-opening win over UIC ... chipped in eight points and seven rebounds Jan. 8 in win at Oakland ... scored seven second-half points in Jan. 10 win at Detroit ... knocked down a pair of first-half 3-pointers in Jan. 14 win over Milwaukee ... narrowly missed a double-double in win over Green Bay Jan. 16, finishing with 10 points and nine rebounds off the bench ... drained four first-half 3-pointers, going 4-of-5 from downtown in sharing for team-high honors with 18 points in win at Youngstown State Jan. 18 ... connected on five first-half 3-pointers, scoring 15 of Valpo's 25 first-half points, and finished with team-high 17 points at Wright State Jan. 22 ... scored 12 points and grabbed five rebounds in return to Chicago Feb. 6 in win at UIC ... registered 12 points and five rebounds for the second straight game in Feb. 11 win over Northern Kentucky ... scored 10 points in just 14 minutes Feb. 13 against Wright State.

2014-15: Appeared in all 34 games in his first season as a Crusader, starting on 29 occasions ... national finalist for the Riley Wallace Award, presented annually to the nation's top first-year transfer player ... averaged 10.7 points and 4.6 rebounds per game ... ranked second on the team in scoring and third in rebounding, and was among the top-20 in the Horizon League in both categories ... finished year 11th in the league in 3-point percentage (36.1%) ... scored in double figures 21 times ... led Valpo in scoring four times, in rebounding in six games and in assists on seven occasions ... opened career at Valpo with a bang, scoring 20 points and grabbing eight rebounds in a win over East Tennessee State on Nov. 14 ... went 5-of-7 from downtown in the season-opening win, a season-high for made triples ... scored in double figures in all three of Valpo's wins at the Challenge in Music City Nov. 28-30, earning All-Tournament Team honors ... averaged 16.7 points per game in the three victories, shooting better than 54% from the floor and hitting eight 3-pointers ... led Valpo with 19 points in the tournament-opening win over Drake Nov. 28 ... hit 4-of-5 3-point attempts the next night en route to 18 points in a rout of Murray State ... grabbed nine rebounds in win over Goshen Dec. 21 ... handed out season-best seven assists Dec. 29 at James Madison in winning effort ... went 7-of-8 from the foul line down the stretch in Horizon League win over Youngstown State Jan. 4, finishing with 12 points and eight rebounds ... scored in double figures six straight games Jan. 2-20 ... posted first double-double as a Crusader Jan. 31 at UIC, going for 11 points and 12 rebounds ... scored the net for season-high 21 points versus Detroit Feb. 4, a mark he would match at Detroit on Feb. 25 ... over last seven games of regular season, averaged 15 points per game on 48.5% shooting from the 3-point line ... posted 18 points on 6-of-9 shooting in win at Milwaukee Feb. 15 ... closed out regular season with 13 points and eight rebou

**2013-14 (John A. Logan):** A First Team All-Region 24 and First Team All-Conference selection ... ranked among team leaders, averaging 13.4 points and 5.5 rebounds per game ... shot at a 50% clip from the floor and 77.4% from the foul line ... helped team to 20-win season.

2012-13 (Arizona Western): Averaged 11.1 points and 4.4 rebounds per game ... helped AWC to 25 victories and a spot in the nation's top-25.

#### **CAREER HIGHS (at Valpo)**

**Points** 21, twice (M.R. 2/25/15) Rebounds 12, at UIC (1/31/15) 7, at James Madison (12/29/14) **Assists Steals** 3, at Oregon (11/22/15) **Blocks** 2, Youngstown St. (1/4/15) **FG Made** 9, Trinity Christian (11/19/15) **3PT Made** 5, twice (M.R. 1/22/16) FT Made 7, Youngstown St. (1/4/15) **Prep:** A two-year letterwinner for the Wolverines ... helped the Chicago Public League powerhouse to back-to-back Illinois class 4A state titles ... played AAU basketball for Meanstreets (2009-2010), Warriors (2008) and Chicago Hawks (2007).

**Personal:** Darien is the son of Felton and Ruby Walker ... major is communication.

#### **2015-16 SEASON HIGHS**

Points	20, Trinity Christian (11/19/15)
Rebounds	10, Trinity Christian (11/19/15)
Assists	4, at Chicago St. (12/11/15)
Steals	3, at Oregon (11/22/15)
Blocks	1, three times (M.R. 1/8/16)
FG Made	9, Trinity Christian (11/19/15)
3PT Made	5, at Wright St. (1/22/16)
FT Made	5, Green Bay (1/16/16)



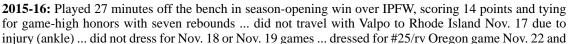
## Men's Basketball Game Notes

Contact: AARON LEAVITT Aaron.Leavitt@valpo.edu Office: 219.464.6953 Cell: 219.476.6680 www.valpoathletics.com

Valpo Sports Media Relations Athletics-Recreation Center 1009 Union Street Valparaiso IN 46383

## #10 David Skara

# Forward \* 6'8" \* 205 lbs. \* Sophomore Zadar, Croatia Ekonomska Skola Zadar





Oregon State game Nov. 24, but did not play in either contest ... returned to action Nov. 28 at Ball State, but played just three minutes, handing out an assist ... saw 26 minutes off the bench in Dec. 3 win over Belmont, scoring seven points and grabbed five rebounds ... pulled down pair of offensive rebounds on single possession with under two minutes to play against the Bruins, going back up and converting a 3-point play following the second board ... scored 12 points on 4-of-6 shooting off the bench in Dec. 9 win at Indiana State ... went 5-of-6 from the floor for 13 points and added five rebounds Dec. 28 at Belmont ... made first start of season Jan. 2 in win over UIC, scoring nine points ... matched career high and tied for game-high honors with six assists to go with nine points in Jan. 8 win at Oakland ... finished with 10 points (4-6 FG) and five rebounds in Jan. 10 victory at Detroit ... went 4-for-6 from the field for eight points Jan. 14 in home win over Milwaukee ... tallied eight points as well in the Jan. 16 win over Green Bay ... contributed four points, six rebounds and three assists in Jan. 18 win at Youngstown State ... tallied 10 points and grabbed three offensive boards in Jan. 28 win over Cleveland State ... posted seven points, five rebounds and three assists Feb. 15 versus Wright State ... knocked down a pair of 3-pointers as part of a 9-point, 3-assist effort at Cleveland State in Feb. 16 victory.

2014-15: Appeared in all 34 games for the Crusaders as a freshman, making the majority of his appearances off the bench ... earned one start, making first career starting appearance Dec. 10 against Trinity International ... averaged 5.4 points and 3.2 rebounds per game as a rookie ... tied for third on the team in both assists (60) and blocked shots, and ranked second with an .809 free throw percentage ... scored in double figures on eight occasions ... led Valpo in scoring twice, rebounding three times and assists in five games ... earned All-Tournament Team honors at the Horizon League Championship as he led Valpo with 12 points in its 54-44 title game win over Green Bay ... went 5-for-8 from the floor in the win over the Phoenix and hit a pair of 3-pointers ... debuted Nov. 14 against East Tennessee State with 11 points and five rebounds in 15 minutes off the bench ... scored season-best 17 points and also handed out a season-high six assists without committing a turnover in Nov. 19 win over IU South Bend ... grabbed a season-high nine rebounds in win at Eastern Kentucky Dec. 3 ... scored 11 points in his start against Trinity International ... filled up stat sheet in win over Goshen Dec. 21, posting nine points, seven rebounds and four assists ... grabbed seven rebounds in Horizon League win at Wright State Jan. 17 ... scored 14 points on 4-of-5 shooting from the field and a perfect 5-of-5 effort from the foul line Jan. 26 in win over Milwaukee ... played a season-high 29 minutes in win over Oakland Feb. 8, scoring 14 points to match his season high within league play ... handed out four assists without committing a turnover in NCAA Tournament game against Maryland Mar. 20.

**Prep:** Attended Ekonomska Skola Zadar in Croatia ... represented Croatia at the 2012 FIBA U17 World Championship, helping team capture bronze medal ... appeared in four games at the U17 World Championship, scoring ten points and grabbing five rebounds in a win over South Korea ... played final prep season for Don Bosco Prep (formerly MEPBA) in Indiana, averaging 16 points and eight rebounds per game.

CAREER HIGHS	
Points	17, IU South Bend (11/19/14)
Rebounds	9, at Eastern Kentucky (12/3/14)
Assists	6, twice (M.R. 1/8/16)
Steals	3, Detroit (2/4/15)
Blocks	2, four times (M.R. 11/13/15)
FG Made	6, IU South Bend (11/19/14)
<b>3PT Made</b>	2, seven times (M.R. 2/16/16)
FT Made	5, Milwaukee (1/26/15)

**Personal:** David is the son of Mladen and Slavica Skara ... major is international business.

2015-16 SEASON HIGHS	
Points	14, IPFW (11/13/15)
Rebounds	7, IPFW (11/13/15)
Assists	6, at Oakland (1/8/16)
Steals	1, 10 times (M.R. 2/16/16)
Blocks	2, IPFW (11/13/15)
FG Made	5, twice (M.R. 12/28/15)
3PT Made	2, three times (M.R. 2/16/16)
FT Made	4, twice (M.R. 1/8/16)



## Men's Basketball Game Notes

Contact: AARON LEAVITT Aaron.Leavitt@valpo.edu Office: 219.464.6953 Cell: 219.476.6680 www.valpoathletics.com

Valpo Sports Media Relations Athletics-Recreation Center 1009 Union Street Valparaiso IN 46383

# **#11 Shane Hammink**

# Guard \* 6'7" \* 210 lbs. \* R-Junior Millingen aan de Rijn, Netherlands Oakley College [LSU]

**2015-16:** Debuted Nov. 13 against IPFW, scoring 10 points, including a 6-of-8 effort from the foul line ... exploded for 16 points in just 18 minutes off the bench in win over Iona Nov. 15 ... went 4-of-6 from the floor, including two 3-pointers, and 6-of-8 from the foul line for the second straight game ... also tied for



team-high honors with seven rebounds ... did not dress for Nov. 18 or Nov. 19 games (suspension) ... scored 10 points and handed out a team-high four assists Nov. 22 at #25/rv Oregon ... shot 6-of-9 from the field in tying for team-high honors with 15 points Nov. 24 in win at Oregon State ... also grabbed six rebounds against the Beavers ... threw down a trio of monster dunks in first half to spark Valpo to nine-point halftime lead at OSU ... tallied four points, three rebounds and two assists in win at Indiana State Dec. 9 ... posted seven points and four rebounds and tied season-high with three steals Dec. 11 in win at Chicago State ... went 7-of-11 from the field for team-high 19 points off the bench Dec. 28 at Belmont ... scored 13 points in 22 minutes in league-opening win over UIC Jan. 2 ... posted nine points and four rebounds in win over Milwaukee Jan. 14 ... went 4-for-5 from the floor and from the foul line for 12 points in Jan. 16 victory against Green Bay ... scored 14 points in 21 minutes off the bench Jan. 26 in win at Northern Kentucky ... knocked down a pair of 3-pointers in 10-point, three-assist effort Jan. 28 in victory against Cleveland State ... hit 5-of-6 from the field, including pair of 3-pointers, in 12-point performance Feb. 11 in win over Northern Kentucky ... also handed out a season-best five assists against the Norse ... made first start as a Crusader in Feb. 16 win at Cleveland State ... posted 11 points and three assists in Feb. 19 win over Oakland.

2014-15: Sat out season as a redshirt ... maintained two seasons of eligibility.

**Summer of 2014:** Key component of the Netherlands' team at Division B of the FIBA U20 European Championship ... averaged 10.9 points and a team-best 6.0 rebounds per game as the Dutch went 5-1 in group play at the tournament ... later received his first call-up to the Dutch senior squad as the team prepared for European Championship qualifiers ... made his senior international debut in a friendly against the Czech Republic in early August, chipping in six points and six rebounds.

**International:** Has worked his way up through the Netherlands' youth teams over the years ... played for the Oranje at the U16 European Championship in 2009 (10.9 ppg, 6.3 rpg) and 2010 (17.8 ppg, 8.9 rpg) ... moved up to the U18 European Championship squad in 2011 (12.7 ppg, 7.3 rpg) and 2012 (11.5 ppg, 7.4 rpg) ... made his mark playing for the Canarias Basketball Academy, as he was named Tournament MVP at the 2012 U23 Tournament in Tourcoing, France, averaging 14 points per game ... also was tabbed Best Defensive Player at the 2012 Nike Euroleague International Junior Classification Tournament in Kaunas, Lithuania.

LSU: Appeared in 47 games over his two seasons with the Tigers, scoring 74 points and grabbing 64 rebounds ... scored in double figures twice.

**Personal:** Shane is the son of Geert and Rhonda Hammink ... father was drafted in the first round (26th overall) by the Orlando Magic in the 1993 NBA Draft ... father played 11 years of professional basketball, including stints with the Magic and Golden State Warriors.

2015-16 SEASON HIGHS	
Points	19, at Belmont (12/28/15)
Rebounds	7, Iona (11/15/15)
Assists	5, Northern Kentucky (2/11/16)
Steals	3, twice (M.R. 12/11/15)
Blocks	1, three times (M.R. 1/24/16)
FG Made	7, at Belmont (12/28/15)
3PT Made	2, three times (M.R. 2/11/16)
FT Made	6. twice (M.R. 11/15/15)



## Men's Basketball Game Notes

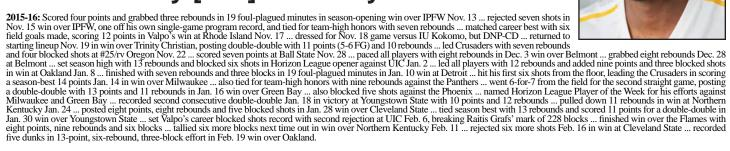
**Contact: AARON LEAVITT** Aaron.Leavitt@valpo.edu

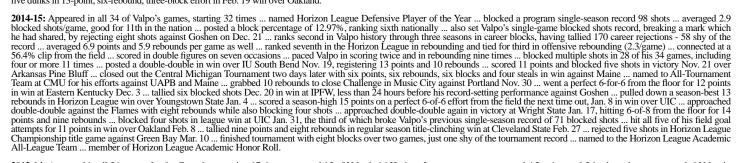
Office: 219.464.6953 Cell: 219.476.6680 www.valpoathletics.com

Valpo Sports Media Relations Athletics-Recreation Center 1009 Union Street Valparaiso IN 46383

## #14 Vashil Fernandez

## Center \* 6'10" \* 260 lbs. \* R-Senior Kingston, Jamaica Princeton Day [Md.] Academy





2013-14: Appeared in all 34 games for the Crusaders, starting 17 times ... started 15 of Valpo's 16 Horizon League games ... averaged 4.3 points and 5.1 rebounds per game ... led Valpo in rebounding nine times ... tallied 58 blocked shots, fourth-most in a single season in Crusader history ... ranked third in the league with 1.7 blocks/game ... averaged 2.4 blocks/game within league play, second-most among Horizon League players ... shot 57.8% from the floor on the season ... registered at least three blocks on nine occasions, including a program record-tying seven rejections Jan. 25 at UIC ... opened season with career-high 14-point effort in win over Murray State (Nov. 8) ... pulled down eight rebounds Nov. 10 versus North Park ... registered first career double-double Nov. 30 versus Cincinnati Christian, tallying 11 points and 12 rebounds ... registered double-double at East Tennessee State Dec. 29, playing a career-high 31 minutes and finishing with 10 points and a career-best 14 rebounds ... eight of his 14 rebounds at ETSU came on the offensive glass ... blocked five shots and grabbed seven rebounds Jan. 10 against Wright State ... tallied eight rebounds in win over Youngstown State Feb. 22 ... shot perfect 4-for-4 from the floor for 10 points at Wright State Feb. 25 ... tallied nine points and seven rebounds, including six offensive Mar. 18 in CTT came versus Calumbia. member of Horizon League games ... averaged 4.3 points and 5.1 rebounds at 5.1 rebounds are started 15 of Valpo's Playing and 5.1 rebounds per game ... led Valpo in the league games ... averaged 4.3 points and 5.1 rebounds per game ... averaged 4.3 points and 5.1 rebounds at 5.1 rebounds per game ... averaged 2.4 blocks/game ... averaged 2.4 blocks/game within league games ... averaged 4.3 points and 5.1 rebounds per game ... averaged 4.3 points and 5.1 rebounds per game ... averaged 4.3 points and 5.1 rebounds per game ... averaged 4.3 points and 5.1 rebounds per game ... averaged 4.4 points and 5.1 rebounds per game ... averaged 4.3 poin offensive, Mar. 18 in CIT game versus Columbia ... member of Horizon League Academic Honor Roll.

2012-13: Made 27 appearances off the bench in his first year playing for the Crusaders ... scored 30 points and grabbed 38 rebounds on the season ... averaged one blocked shot per 11 minutes of playing time ... opened Crusader career with five points, including a pair of dunks, and three rebounds in win over Georgia Southern Nov. 9 ... blocked season-high four shots in front of a national TV audience against Northern Illinois Nov. 13 ... blocked two shots in win at Kent State Nov. 18 ... grabbed five rebounds at Saint Louis Dec. 2 ... set season high with six rebounds in victory over Purdue Calumet Dec. 22, a mark he would match in just 10 minutes in BracketBusters win over Eastern Kentucky Feb. 23 ... combined to go 5-of-7 from the floor, including three dunks, in wins over Milwaukee Jan. 12 and Feb. 1 ... blocked two shots apiece in back-to-back league games against Milwaukee and UIC in early February ... named to the NABC Honors Court member of Horizon League Academic Honor Roll.

2011-12: Sat out his first season at Valparaiso

International: Made senior international debut for Jamaica at 2012 FIBA Central American and Caribbean Basketball Championship (Centrobasket) ... helped Jamaica to bronze medal, the country's top-ever finish at the tournament ... also played for Jamaica at 2013 FIBA Americas Championship (the country's first-ever trip to the tournament) and 2014 Centrobasket ... has traveled with Athletes in Action squads to New Zealand and China.

Prep: Concluded high school career at Princeton Day Academy in Maryland ... came on strong later in the season, posting a double-double over the second half of the year while also registering nearly five blocks per game ... helped Princeton Day to National Christian Schools Athletics Association

CAREER HIGHS

Academy in Maryland ... came on strong later in the season, posting a double-double over the second half of the year while also registering nearly five blocks per game ... helped Princeton Day to National Christian Schools Athletics Association

	CAREER HIGHS
Points	15, UIC (1/8/15)
Rebounds	14, at East Tennessee St. (12/29/13)
Assists	2, five times (M.R. 1/22/16)
Steals	4, vs. Maine (11/23/14)
Blocks	8, Goshen (12/21/14)
FG Made	6, five times (M.R. 1/14/16)
<b>3PT Made</b>	
FT Made	5, three times (M.R. 11/21/14)

(NCSAA) regional title ... previously played at Calabar H.S. in Jamaica ... averaged nearly a triple-double in points, rebounds and blocked shots ... led conference during 2009-10 season in both rebounds and blocked shots ... one of the founding players of the Jamaica Basketball Academy ... academically, ranked first in class in both 2008-09 and 2009-10.

**Personal:** Vashil is the son of Sophia Green ... graduated with bachelor's degree in international business in May of 2014 ... earned master's degree in international commerce & policy in May of 2015 ... currently pursuing second master's degree in international economics & finance.

2015-16 SEASON HIGHS	
Points	14, Milwaukee (1/14/16)
Rebounds	13, twice (M.R. 1/30/16)
Assists	2, twice (M.R. 1/22/16)
Steals	3, at Wright St. (1/22/16)
Blocks	7, Iona (11/15/15)
FG Made	6, three times (M.R. 1/16/16)
3PT Made	
FT Made	3, twice (M.R. 2/19/16)



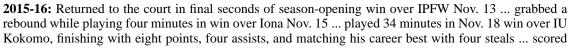


Contact: AARON LEAVITT Aaron.Leavitt@valpo.edu Office: 219.464.6953 Cell: 219.476.6680 www.valpoathletics.com

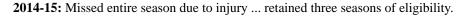
Valpo Sports Media Relations Athletics-Recreation Center 1009 Union Street Valparaiso IN 46383

## **#15 Lexus Williams**

# Guard \* 6'0" \* 160 lbs. \* R-Sophomore Chicago, III. Marist H.S.



nine points and handed out a pair of assists Nov. 19 in victory against Trinity Christian ... grabbed three rebounds and scored two points Jan. 18 in win at Youngstown State ... pulled down two rebounds in Feb. 16 win at Cleveland State.



**2013-14:** Earned spot on the Horizon League All-Freshman Team for his rookie season ... appeared in all 34 games for the Crusaders, making 23 starts ... averaged 6.5 points and 2.4 assists per game, the latter ranking second on the team ... paced Valpo with 35 steals on the year ... scored in double figures eight times ... debuted with eight points in win over Murray State Nov. 8 ... earned first career start Nov. 23 versus James Madison and scored in double digits for the first time, hitting 5-of-7 from the floor for 12 points to go with season-high four steals ... played 51 minutes in triple-overtime contest against Mercer Nov. 29, scoring 15 points ... earned Horizon League Freshman of the Week honor Dec. 2 for performances against UCF (Nov. 26 - 10 points, four assists), Mercer and Cincinnati Christian (Nov. 30 - 11 points, career-high eight rebounds) ... scored 11 points in back-to-back games to kick off league play Jan. 2 against UIC and Jan. 4 at Oakland ... paced the Crusaders with a season-best 22 points in win at Detroit Jan. 15 ... hit 5-of-7 from the floor and 10-of-12 from the free throw line against the Titans ... followed with 12 points the next game versus Milwaukee Jan. 18 ... earned HL Freshman of the Week accolades for the second time Jan. 20 ... dished out season-high eight assists in win over Green Bay Jan. 29.

**Prep:** A four-year letterwinner for the Redhawks ... earned All-Conference honors as a senior ... led Marist to regional final during his final season after helping program capture the regional championship as a junior ... set program record for assists as a senior ... named SouthtownStar Boys Basketball Player of the Week in November of 2012 after averaging better than 26 points per game in leading Marist to the District 218 tournament title ... played AAU basketball for the D-Rose All-Stars for two years after previously playing with Ferrari.

**Personal:** Lexus is the son of Reggie and Annetta Williams ... major is accounting.

CAREER HIGHS	
Points	22, at Detroit (1/15/14)
Rebounds	8, Cincinnati Christian (11/30/13)
Assists	8, Green Bay (1/29/14)
Steals	4, three times (M.R. 11/18/15)
Blocks	1, three times (M.R. 2/1/14)
FG Made	6, Mercer (11/29/13)
<b>3PT Made</b>	3, twice (M.R. 1/4/14)
FT Made	10, at Detroit (1/15/14)

2015-16 SEASON HIGHS	
Points	9, Trinity Christian (11/19/15)
Rebounds	3, at Youngstown St. (1/18/16)
Assists	4, IU Kokomo (11/18/15)
Steals	4, IU Kokomo (11/18/15)
Blocks	
FG Made	3, twice (M.R. 11/19/15)
3PT Made	2, IU Kokomo (11/18/15)
FT Made	2, Trinity Christian (11/19/15)

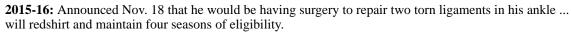


Contact: AARON LEAVITT Aaron.Leavitt@valpo.edu **Office:** 219.464.6953 **Cell:** 219.476.6680 www.valpoathletics.com

Valpo Sports Media Relations Athletics-Recreation Center 1009 Union Street Valparaiso IN 46383

# **#21 Derrik Smits**

Center \* 7'1" \* 235 lbs. \* Freshman Zionsville, Ind. Zionsville H.S.





**Prep:** Named an Indiana All-Star following his senior year at Zionsville H.S. ... had eight points, five rebounds and three blocks in Indiana's win over Kentucky to clinch two-game series sweep ... averaged 14.9 points, 5.8 rebounds and 2.6 blocks per game as a senior, helping lead Zionsville to 19 wins ... scored 10.6 points per game as a junior ... a two-time All-Conference honoree ... played AAU for Spiece Indy Heat.

Personal: Son of Rik and Candice Smits ... father played 12 seasons in the NBA for the Indiana Pacers and was an NBA All-Star in 1998.

#### **2015-16 SEASON HIGHS**

Points

Rebounds

Assists Steals

**Blocks** 

FG Made

3PT Made

FT Made

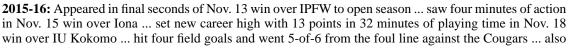


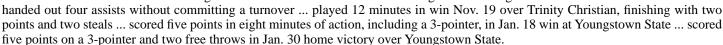


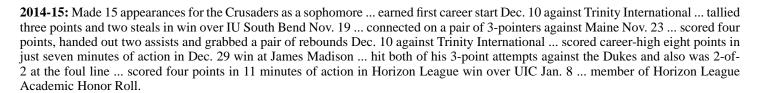
Contact: AARON LEAVITT Aaron.Leavitt@valpo.edu Office: 219.464.6953 Cell: 219.476.6680 www.valpoathletics.com Valpo Sports Media Relations Athletics-Recreation Center 1009 Union Street Valparaiso IN 46383

# **#22 Nick Davidson**

Guard \* 6'4" \* 195 lbs. \* Junior Munster, Ind. Andrean H.S.







**2013-14:** Appeared in 14 games off the bench during his freshman season ... debuted Nov. 10 against North Park with five points and three rebounds ... scored season-best seven points versus Cincinnati Christian Nov. 30, including a perfect 4-of-4 effort from the foul line ... also tallied five assists against CCU ... knocked down 3-pointer at UCF Dec. 22 ... scored four points at Cleveland State Jan. 25.

**Prep:** A four-year letterwinner for the 59ers ... named Player of the Year by both the NWI Times and the Post-Tribune as a senior ... helped squad capture regional title in 2013 ... First Team All-Area in each of his final two seasons ... named an Indiana Junior All-Star following his junior season ... a four-time First Team All-Conference honoree ... helped Andrean earn sectional championships in each of his four seasons ... played AAU basketball for Meanstreets Basketball, along with teammate Jubril Adekoya ... Meanstreets won a number of tournaments, including adidas Invitational and Nike Best of the Midwest Tournament.

**Personal:** Nick is the son of Greg Davidson and Kathy Korwek ... major is nursing.

CAREER HIGHS	
Points	13, IU Kokomo (11/18/15)
Rebounds	3, North Park (11/10/13)
Assists	5, Cincinnati Christian (11/30/13)
Steals	2, three times (M.R. 11/19/15)
Blocks	
FG Made	4, IU Kokomo (11/18/15)
<b>3PT Made</b>	2, twice (M.R. 12/29/14)
FT Made	5, IU Kokomo (11/18/15)

2015-16 SEASON HIGHS	
Points	13, IU Kokomo (11/18/15)
Rebounds	2, IU Kokomo (11/18/15)
Assists	4, IU Kokomo (11/18/15)
Steals	2, Trinity Christian (11/19/15)
Blocks	
FG Made	4, IU Kokomo (11/18/15)
3PT Made	1, twice (M.R. 1/30/16)
FT Made	5. IU Kokomo (11/18/15)



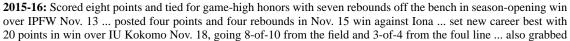
## Men's Basketball Game Notes

Contact: AARON LEAVITT Aaron.Leavitt@valpo.edu **Office:** 219.464.6953 **Cell:** 219.476.6680 www.valpoathletics.com

Valpo Sports Media Relations Athletics-Recreation Center 1009 Union Street Valparaiso IN 46383

# #23 Jubril Adekoya

# Forward \* 6'7" \* 230 lbs. \* Junior Tinley Park, III. Andrew H.S.





eight rebounds while playing 33 minutes in the starting assignment against the Cougars ... scored six points and pulled down three rebounds in Nov. 19 victory over Trinity Christian ... connected on all four of his field goal attempts, including a 3-pointer, for nine points Nov. 22 at #25/rv Oregon ... went a perfect 4-for-4 from the foul line in a six-point, four-rebound effort in Nov. 24 win at Oregon State ... posted six points and six rebounds Dec. 11 in win at Chicago State ... tallied five rebounds and three steals in Jan. 2 win to start Horizon League play against UIC ... matched season high with eight rebounds in win at Detroit Jan. 10 ... posted eight points and six rebounds in win over Milwaukee Jan. 14 ... finished with six points and five rebounds in Jan. 16 victory against Green Bay ... went 4-for-5 from the field and 4-for-4 from the foul line in 12-point effort in Jan. 18 win at Youngstown State ... recorded seven points and five rebounds Jan. 28 in win over Cleveland State ... set new career best with three made 3-pointers and went 6-of-8 from the field in 16-point effort Jan. 30 in victory over Youngstown State ... knocked down five shots from the floor in 11-point, six-rebound effort in Feb. 6 win at UIC ... posted strong all-around effort in win over Northern Kentucky Feb. 11, matching season high with eight rebounds, setting a new season best with five assists and tying his career high with four steals ... registered nine points, four rebounds and two assists in Feb. 16 win at Cleveland State ... finished with 12 points and six rebounds in Feb. 19 win over Oakland.

2014-15: Appeared in 32 games for Valpo during his sophomore season, starting on four occasions ... named Horizon League Sixth Man of the Year ... averaged 4.7 points and 4.2 rebounds per game ... scored in double figures twice ... led the Crusaders in rebounding three times ... opened season with eight points and six rebounds in Nov. 14 win over East Tennessee State ... grabbed eight rebounds at Missouri Nov. 16 ... went 4-of-5 from the floor in eight-point, six-rebound effort Nov. 19 versus IU South Bend ... scored seven points, pulled down nine boards and handed out four assists without committing a turnover in Horizon League opener Jan. 2 at Oakland ... narrowly missed double-double in Jan. 8 win over UIC, going 4-of-5 from the field and finishing with 10 points and nine rebounds ... set a new career high Jan. 20 at Youngstown State, scoring 14 points on 7-of-8 shooting in just 19 minutes of action ... finished Horizon League play shooting 59.3% from the field ... member of Horizon League Academic Honor Roll ... went on Athletes in Action trip to Poland during summer of 2015.

2013-14: Saw action in all 34 games for the Crusaders as a freshman, starting 24 times ... averaged 5.8 points and 3.4 rebounds per game ... shot 53.7% from the floor on the season ... led Valpo in rebounding on four occasions ... went a perfect 4-for-4 from the floor for 11 points in second career game, Nov. 10 versus North Park - first of seven double-figure efforts on the year ... played 14 second-half minutes in comeback effort Nov. 20 at Evansville, recording four points, three rebounds and season-high six assists ... tallied seven points and eight rebounds in win over Cincinnati Christian Nov. 30 ... followed with 12-point, eight-rebound effort in Dec. 4 win at Ball State, going 5-of-6 from the floor ... narrowly missed double-double at Detroit Jan. 15, recording 11 points and nine rebounds ... scored season-best 13 points Jan. 23 at Youngstown State ... followed two games later with 5-of-6 effort from the field for 12 points in Jan. 29 win over Green Bay ... scored 11 points in return showdown with the Phoenix in Green Bay Feb. 20.

**Prep:** A four-year letterwinner for the Thunderbolts ... a Third Team All-State honoree as a senior ... two-time All-Area and three-time All-Conference honoree ... finished career as school's all-time leading scorer and rebounder ... also set program records for single-game and single-season rebound totals, as well as mark for most free throws in a game and most field goals in a career ... three-time First Team All-Tournament honoree at Kankakee Holiday Tournament, earning MVP honors in 2012 ... also earned two letters in track and field, setting freshman and sophomore distance records in the discus and

CAREER HIGHS	
Points	20, IU Kokomo (11/18/15)
Rebounds	9, three times (M.R. 1/8/15)
Assists	6, at Evansville (11/20/13)
Steals	4, twice (M.R. 2/11/16)
Blocks	2, twice (M.R. 1/24/16)
FG Made	8, IU Kokomo (11/18/15)
<b>3PT Made</b>	3, Youngstown St. (1/30/16)
FT Made	5, twice (M.R. 1/23/14)

shot put ... played AAU basketball for Meanstreets Basketball, along with teammate Nick Davidson ... Meanstreets won a number of tournaments, including adidas Invitational and Nike Best of the Midwest Tournament.

**Personal:** Jubril is the son of Ade and Sade Adekoya ... major is sports management with a business minor.

201	5-16 SEASON HIGHS
Points	20, IU Kokomo (11/18/15)
Rebounds	8, three times (M.R. 2/11/16)
Assists	5, Northern Kentucky (2/11/16)
Steals	4, Northern Kentucky (2/11/16)
Blocks	2, at Northern Kentucky (1/24/16)
FG Made	8, IU Kokomo (11/18/15)
3PT Made	3, Youngstown St. (1/30/16)
FT Made	4, twice (M.R. 1/18/16)





**Contact: AARON LEAVITT** Aaron.Leavitt@valpo.edu

Office: 219.464.6953 Cell: 219.476.6680 www.valpoathletics.com Valpo Sports Media Relations Athletics-Recreation Center 1009 Union Street Valparaiso IN 46383

## #25 Alec Peters

## Forward \* 6'9" \* 230 lbs. \* Junior Washington, III. Washington H.S.



2015-16: Opened season with game-high 24 points and seven rebounds in win over IPFW Nov. 13 ... hit 7-of-12 from the floor and tied career high with nine free throws made ... needed just four field goal attempts for 12 points in Nov. 15 win over IPFW, hitting a pair of 3-pointers and going 4-of-4 from the fool line ... tied for team-high honors for second straight game with seven rebounds ... scored 14 points, including 10 in the second half, to lead Crusaders in Nov. 17 win at Rhode Island ... scored Valpo's final five points of the win ... needed just 12 minutes to score 18 points (6-8 FG; 2-3 3PT; 4-5 FT) and tally four rebounds in Nov. 18 win over IU kokomo ... scored 10 points (5-8 FG), grabbed six rebounds and handed out three assists in 18 minutes in victory over Trinity Christian Nov. 19 ... scored 13 points, including three 3-pointers, at #25/rv Oregon Nov. 22 ... claimed first double-double of the year in Nov. 24 win at Oregon State, finishing with 11 points and 12 rebounds ... led all players with 28 points Nov. 28 at Ball State, matching career high with 10 field goals made (10-18) and going 5-of-9 from 3-point range ... led all players with 17 points, scoring 14 in the second half of Dec. 3 win over Belmont ... posted second double-double of the season Dec. 9 in win at Indiana State, registering team highs with 15 points and 11 rebounds ... matched Valpo program record, going 6-for-6 from 3-point range in Dec. 11 win over Chicago State ... finished with 26 points and seven rebounds in the win over the Cougars ... picked up third double-double of the year Dec. 19 in win over Missouri State with 19 points and 10 rebounds ... scored 14 of his points in the first half ... tallied 13 points and 10 rebounds Dec. 28 at Belmont ... finished with 12 points (4-6 FG) and nine rebounds in Jan. 2 league-opening win over UIC ... posted double-double Jan. 8 in win at Oakland, going 6-of-8 inside the arc in 15-point, 11-rebound effort ... exploded for career-best game Jan. 10 in win at Detroit, posting new career

2014-15: Started all 34 games for Valpo as a sophomore ... a First Team All-Horizon League honoree and NABC First Team All-District 12 ... named Horizon League Championship tournament MVP ... became first Crusader in program history to score 1,000 points by the end of their sophomore season, cracking the milestone in the NCAA Tournament against Maryland ... led the Crusaders, averaging 16.8 points and 6.7 rebounds per game ... ranked fourth in the league in scoring and sixth in rebounding, the only Horizon League player to rank in the top-six in both categories ... also ranked third in the league in 3-pointers/game (2.4) and 3-point percentage (46.6%), fourth in free throw percentage (82.9%) and ninth in field goal percentage (48.9%) ... closed sophomore year among top-100 in the country in scoring, field goal percentage, free throw percentage and 3-pointers/game ... finished season ninth in the nation in Ken Pomeroy's Offensive Rating metric (124.7) among players who used at least 20% of their team's possessions ... scored in double figures on 28 occasions, including 11 games of at least 20 points ... posted six points-rebounds double-doubles on the year ... led Valpo in scoring in 20 games and in rebounding 17 times ... opened season with 27-point effort to lead Valpo to win in season opener Nov. 14 against East Tennessee State ... scored 50 points over Valpo's two wins at the Central Michigan Tournament, earning All-Tournament Team honors ... shot 69.2% (18-of-26) from the floor in the two games at CMU ... closed tournament with career-high 31-point effort in just 21 minutes of action against Maine Nov. 23 ... scored 22 of his points against Maine in the first half, helping stake Valpo to 25-point halftime lead ... named Horizon League Player of the Week Nov. 24 ... named Tournament Team honors ... shot 69.2% (18-of-26) from the floor in the two games at CMU ... closed own career-high seven 3-pointers (7-of-8) in Dec. 3 win at Eastern Kentucky ... posted first double-double of year (23 points, 10 rebounds) i

2013-14: Appeared in all 34 of the Crusaders' games as a freshman ... named to Horizon League All-Freshman Team ... four-time league Freshman of the Week ... averaged 12.7 points and 4.8 rebounds per game on the season ... highest-scoring Valpo freshman since Lubos Barton in 1998-99 ... posted most rebounds by a Crusader freshman since Raitis Grafs in 1999-2000 ... led Crusaders in scoring 12 times and in rebounding on nine occasions ... finished season 10th in the league in field goal percentage (.490), 3-point percentage (.383) and 3-pointers/game (1.7) ... also ranked among league's top-15 in scoring and free throw percentage (.773) ... debuted with 12 points and eight rebounds in win over Murray State Nov. 8 ... earned first league Freshman of the Week award Nov. 11 ... registered a double-double at Ohio Nov. 17 with 16 points and a season-high 13 rebounds ... followed by scoring 30 points at Evansville Nov. 20 ... hit 10-of-15 from the floor, including seven 3-pointers, against the Purple Aces ... 30 points matched the most by a Valpo freshman since Grafs in January of 2000 ... followed with a 15-point effort versus James Madison next time out ... picked up HL Freshman of the Week honors Nov. 25 ... narrowly missed double-double with 22 points and nine rebounds in triple-OT outing against Mercer Nov. 29 ... talled second 30-point effort of the season Dec. 14 in win over Loyola Marymount, going 9-16 from the field (4-7 3PT) and 8-of-9 from the foul line ... became just the fifth Crusader in the past two decades to score 30+ points at least twice in a career ... awarded league Player of the Week honor from College Sports Madness and earned third HL Freshman of the Week accolade Dec. 16 ... closed season strong, scoring in double figures in eight of the Crusaders' last ten games and leading Valpo in scoring eight times ... opened stretch with 16-point effort against Detroit Feb. 7 ... poured in 22 points, including five 3-pointers, in win over Vourgestown State Feb. 22 ... received final HL Freshman of the We

Points	39, at Detroit (1/10/16)
Rebounds	14, twice (M.R. 2/19/16)
Assists	5, Mercer (11/29/13)
Steals	4, Ball St. (12/13/14)
Blocks	2, twice (M.R. 3/7/15)
FG Made	12, at Detroit (1/10/16)
3PT Made	7. twice (M.R. 12/3/14)

FT Made

11, at Detroit (1/10/16)

**Prep:** A four-year letterwinner for the Panthers ... finished fifth in Illinois Mr. Basketball voting as a senior ... led Washington to 28 wins and a spot in the regional finals in his final season ... a First Team All-State selection in each of his final two seasons ... also twice earned First Team All-Conference honors ... team led squad to title at State Farm Tournament of Champions as a senior, earning tournament MVP honors ... played AAU basketball for Peoria Irish ... also earned two letters in football.

Personal: Alec is the son of Jeff and Carrie Peters ...

2015-1	16 SEASON HIGHS
Points	39, at Detroit (1/10/16)
Rebounds	14, twice (M.R. 2/19/16)
Assists	3, three times (M.R. 2/13/16)
Steals	3, Iona (11/15/15)
Blocks	1, six times (M.R. 1/24/16)
FG Made	12, at Detroit (1/10/16)
<b>3PT Made</b>	6, at Chicago State (12/11/15)
FT Made	11, at Detroit (1/10/16)

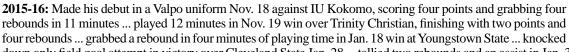





Contact: AARON LEAVITT Aaron.Leavitt@valpo.edu Office: 219.464.6953 Cell: 219.476.6680 www.valpoathletics.com Valpo Sports Media Relations Athletics-Recreation Center 1009 Union Street Valparaiso IN 46383

## #30 Chandler Levingston Simon

# Forward \* 6'7" \* 230 lbs. \* R-Sophomore Vernon Hills, III. \* Stevenson [UMKC]





down only field goal attempt in victory over Cleveland State Jan. 28 ... tallied two rebounds and an assist in Jan. 30 win over Youngstown State.

2014-15: Joined Crusader program as a walk-on ... sat out season due to NCAA transfer regulations ... retained three seasons of eligibility.

2013-14 (UMKC): Appeared in eight games in his freshman season with the Kangaroos.

**Prep:** Spent one season prior to his collegiate career at St. John's [Wis.] Military Academy, serving as team captain ... a two-year letterwinner for the Patriots ... helped Stevenson to a regional title in 2010 ... played AAU for First Class (2011), helping team to Sweet 16 at nationals, and Indiana Dawgs (2012).

**Personal:** Chandler is the son of Cliff Levingston and Denice Simon ... Cliff played 11 seasons in the NBA and won a pair of NBA championships in the early 1990's with the Chicago Bulls ... older siblings David and Kelsey both played Division I basketball as well ... major is business.

#### 2015-16 SEASON HIGHS

 Points
 4, IU Kokomo (11/18/15)

 Rebounds
 4, twice (M.R. 11/19/15)

 Assists
 1, twice (M.R. 1/30/16)

Steals Blocks

**FG Made** 2, IU Kokomo (11/18/15) **3PT Made** 

FT Made





**Contact: AARON LEAVITT** Aaron.Leavitt@valpo.edu

Office: 219.464.6953 Cell: 219.476.6680 www.valpoathletics.com Valpo Sports Media Relations Athletics-Recreation Center 1009 Union Street Valparaiso IN 46383

### **Exhibition Game Tuesday, Nov. 3, 2015** Valpo 75, Ulndy 67

Official Basketball Box Score -- Game Totals -- Final Statistics Indianapolis vs Valparaiso 11/03/15 7:00 p.m. at Valparaiso, Ind. (ARC)

IIIu	iai iapolio 01														
			Total	3-Ptr		Re	boun	ds							
**	Player		FG-FGA	FG-FGA	FT-FTA	Off	Def	Tot	PF	TP	Α	TO	Blk	Stl	Min
10	RAMBO, Tyler	f	5-17	0-3	4-4	4	3	7	3	14	1	4	0	0	29
32	SLAVIK, Andrej	С	0-3	0-0	0-0	0	5	5	3	0	0	- 1	2	2	18
03	LOYD, Jordan	9	4-13	0-6	6-8	2	9	11	4	14	3	2	0	2	36
11	BARKER, Lucas	9	3-11	1-4	4-6	0	5	5	1	11	7	2	0	2	36
30	DAVIDSON, Eric	g	4-8	3-5	2-2	0	2	2	2	13	- 1	- 1	0	-1	30
22	BOND-FLOURNOY, J.		0-0	0-0	1-2	0	0	0	0	- 1	0	- 1	0	- 1	6
24	RETIC, Joe		1-6	0-3	0-0	0	0	0	2	2	1	1	0	- 1	14
44	KEMPSON, Jesse		3-5	2-4	2-3	2	2	4	5	10	0	0	0	0	22
45	CROCKER, Jamel		1-4	0-0	0-0	2	- 1	3	3	2	0	0	0	0	9
	Team					3	2	5							
	Totals		21-67	6-25	19-25	13	29	42	23	67	13	12	2	9	200

FG % 1st Half:	6-31	19.4%	2nd half:	15-36	41.7%	Game:	21-67	31.3%	De
3FG % 1st Half:	4-10	40.0%	2nd half:	2-15	13.3%	Game:	6-25	24.0%	Reb
FT % 1st Half:	12-15	80.0%	2nd half:	7-10	70.0%	Game:	19-25	76.0%	

Valparaiso 75	5

88	Player		FG-FGA	FG-FGA	FT-FTA	Off	Def	Tot	PF	TP	Α	TO	Blk	Stl	Min
25	PETERS, Alec	f	10-17	2-4	12-15	2	4	6	0	34	1	1	1	0	28
14	FERNANDEZ, Vashil	О	1-2	0-0	5-10	2	4	6	2	7	0	3	4	0	24
00	CARTER, Keith	9	3-6	2-3	0-0	0	3	3	3	8	2	3	1	0	24
02	WALKER, Tevonn	9	1-5	0-2	1-2	0	2	2	4	3	1	- 1	0	2	28
05	WALKER, Darien	g	3-9	0-2	3-3	0	8	8	2	9	3	- 1	1	1	24
03	JOSEPH, Max		1-3	0-0	0-0	1	2	3	2	2	4	2	0	-1	16
10	SKARA, David		1-5	0-2	0-0	1	2	3	1	2	1	0	0	0	18
11	HAMMINK, Shane		1-4	0-0	0-0	0	3	3	0	2	1	- 1	1	- 1	12
15	WILLIAMS, Lexus		0-0	0-0	0-0	0	0	0	0	0	0	0	0	0	0+
21	SMITS, Derrik		2-6	0-0	0-0	1	2	3	1	4	1	0	1	0	12
22	DAVIDSON, Nick		0-0	0-0	0-0	0	0	0	0	0	0	0	0	0	0+
23	ADEKOYA, Jubril		2-5	0-1	0-0	3	3	6	4	4	0	1	0	0	14
	Team					2	3	5							
	Totals		25-62	4-14	21-30	12	36	48	19	75	14	13	9	5	200
38	FG % 1st Half: 15-37 40.5% FG % 1st Half: 4-10 40.0% FT % 1st Half: 5-6 83.3%	2r	nd half: 0	1-25 40.0 1-4 0.0 1-24 66.1	0% Ga	me:	25-62 4-14 21-30	2	0.3% 8.6% 0.0%						Deadball Rebounds 5

Score by periods	1st	2nd	Total
Indianapolis	28	39	67
Valparaiso	39	36	75

Last FG - UINDY 2nd-00:34, VALPO 2nd-03:59. Largest lead - UINDY None, VALPO by 14 1st-05:41. I IINDY led for 00:00. VALPO led for 38:25. Game was tied for 01:35

Points	In Paint	Off T/O	2nd Chance	Fast Break	Bench
UINDY	24	10	9	8	15
VALPO	36	8	14	11	14

### Game #3 Tuesday, Nov. 17, 2015 Valpo 58, Rhode Island 55

Official Basketball Box Score -- Game Totals -- Final Statistic Valparaiso vs Rhode Island 11/17/15 10:00 AM at Kingston, R.I. (Thomas M. Ryan Center)

#### Valparaiso 58 • 3-0

##	Player		FG-FGA	FG-FGA	FT-FTA	Off	Def	Tot	PF	TP	A	TO	Blk	Stl	Min
14	FERNANDEZ, Vashil	f	6-12	0-0	0-1	2	2	4	4	12	0	4	2	1	29
25	PETERS, Alec	f	4-12	1-5	5-5	0	5	5	3	14	1	3	0	0	37
00	CARTER, Keith	g	4-7	2-4	2-2	0	5	5	2	12	2	3	0	3	34
02	WALKER, Tevonn	g	6-11	0-1	0-1	1	4	5	3	12	2	- 1	1	2	31
05	WALKER, Darien	g	0-4	0-1	2-2	- 1	8	9	1	2	0	1	0	- 1	24
01	NICKERSON, E. Victor		0-3	0-0	0-0	0	4	4	1	0	0	2	0	0	10
03	JOSEPH, Max		0-1	0-0	0-0	-1	- 1	2	1	0	0	- 1	0	0	6
11	HAMMINK, Shane		1-3	0-0	0-0	-1	2	3	2	2	1	- 1	1	- 1	15
23	ADEKOYA, Jubril		1-1	0-0	2-2	0	0	0	2	4	0	0	0	0	14
	Team					3	- 1	4				- 1			
	Totals		22-54	3-11	11-13	9	32	41	19	58	6	17	4	8	200
	FG % 1st Half: 8-30 26.7% 3FG % 1st Half: 0-7 0.0%	21		I-24 58:	0% Ga	me:	22-54 3-11	2	0.7%						Deadball Debounds

#### Rhode Island 55 • 1-1

##	Player		FG-FGA	FG-FGA	FT-FTA	Off	Def	Tot	PF	TP	Α	TO	Blk	Stl	Min
12	MARTIN, Hassan	f	4-11	0-0	2-6	4	6	10	2	10	0	5	6	1	38
23	IVERSON, Kuran	f	2-6	0-0	2-2	1	- 1	2	4	6	- 1	3	1	-1	21
01	GARRETT, Jarvis	g	3-7	1-2	4-7	0	2	2	1	11	3	2	0	1	37
04	McGLYNN, Four	g	4-11	3-7	2-3	0	2	2	1	13	2	0	0	3	35
32	TERRELL, Jared	g	4-14	2-5	1-2	0	6	6	3	11	- 1	2	1	1	36
25	THOMPSON, Christion		0-0	0-0	0-0	0	0	0	0	0	0	0	0	0	10
33	WATSON, Earl		1-2	0-0	2-4	0	5	5	1	4	0	2	1	- 1	21
45	AKELE, Nicola		0-0	0-0	0-0	0	0	0	1	0	0	0	0	0	2
	Team					3	3	6							
	Totals		18-51	6-14	13-24	8	25	33	13	55	7	14	9	8	200
	FG % 1st Half: 6-25 24.0% 3FG % 1st Half: 3-7 42.9% FT % 1st Half: 5-12 41.7%	21	nd half: 3	1-26 46. 1-7 42. 1-12 66.	9% Ga	me:	18-51 6-14 13-24	- 4	5.3% 2.9% 4.2%						Deadbal Rebound 4

Score by periods	1st	2nd	Total		In	Off	2nd	Fas
Valparaiso	18	40	58	Points VALPO	Paint 32	T/O	Chance	Breal
Rhode Island	20	35	55	URI	22	16	7	3

#### Game #1 Friday, Nov. 13, 2015 Valpo 78, IPFW 64

Official Basketball Box Score -- Game Totals -- Final Statistics IPFW vs Valparaiso 11/13/15 7:30 p.m. at Valparaiso, Ind. (ARC)

#### IPFW 64 • 0-1

	Player		FG-FGA	FG-FGA	FT-FTA	Off	Def	Tot	PF	TP	A	TO	Blk	Stl	Min
44	Joe Reed	f	3-7	1-3	0-1	1	1	2	4	7	2	2	0	0	26
45	Brent Calhoun	С	0-1	0-0	0-0	0	3	3	5	0	- 1	0	0	0	19
00	Mo Evans	9	6-10	2-4	3-4	0	- 1	- 1	3	17	3	5	0	0	28
04	John Konchar	9	4-6	0-1	3-6	0	3	3	4	11	-1	-1	0	2	28
10	Max Landis	9	5-9	3-6	1-2	0	4	4	3	14	4	4	0	3	39
02	DeAngelo Stewart		0-0	0-0	0-0	0	2	2	-1	0	0	0	- 1	0	11
05	Charles Ruise Jr.		2-7	2-3	2-2	0	2	2	3	8	- 1	0	0	1	16
12	Michael Calder		3-5	1-2	0-0	0	0	0	2	7	- 1	2	0	0	13
34	Racine Talla		0-6	0-3	0-0	1	3	4	2	0	0	4	- 1	0	18
50	Andrew Poulter		0-1	0-0	0-0	0	0	0	0	0	0	0	0	0	2
	Team					5	3	8							
	Totals		23-52	9-22	9-15	7	22	29	27	64	13	18	2	6	200
				2-26 46.: -12 33.:		me: me:	23-52 9-22		4.2% 0.9%						Deadbal lebound

#### Valparaiso 78 • 1-0

	Player		FG-FGA	FG-FGA	FT-FTA	Off	Def	Tot	PF	TP	Α	TO	Blk	Stl	Min
25	PETERS, Alec	f	7-12	1-4	9-10	3	4	7	1	24	0	1	0	1	32
14	FERNANDEZ, Vashil	c	2-2	0-0	0-2	1	2	3	4	4	- 1	3	1	1	19
00	CARTER, Keith	9	2-5	1-2	5-7	1	0	- 1	3	10	4	1	0	3	30
02	WALKER, Tevonn	g	3-8	1-2	1-3	0	- 1	- 1	1	8	- 1	- 1	0	1	24
05	WALKER, Darien	9	0-4	0-2	0-0	0	2	2	1	0	- 1	1	0	1	19
03	JOSEPH, Max		0-1	0-1	0-2	0	2	2	1	0	2	2	0	1	11
10	SKARA, David		5-8	2-3	2-2	2	5	7	3	14	3	0	2	1	27
11	HAMMINK, Shane		2-3	0-1	6-8	0	3	3	1	10	0	2	0	1	16
15	WILLIAMS, Lexus		0-0	0-0	0-0	0	0	0	0	0	0	0	0	0	0+
22	DAVIDSON, Nick		0-0	0-0	0-0	0	0	0	0	0	0	0	0	0	0+
23	ADEKOYA, Jubril		3-7	0-1	2-4	2	5	7	0	8	- 1	1	- 1	0	22
	Team					2	4	6							
_	Totals		24-50	5-16	25-38	11	28	39	15	78	13	12	4	10	200
3	FG % 1st Half: 11-26 42.3 FG % 1st Half: 1-8 12.5 FT % 1st Half: 1-10 57.0	% 21	nd half: 4	-24 54. -8 50.	0% Gar	me:	24-50 5-16 25-38	3	8.0% 1.3%						Deadball ebounds 6
	FG % 1st Half: 1-8 12.5 FT % 1st Half: 11-19 57.9			⊢8 50. ⊢19 73.			5-16 25-38		1.3% 5.8%						н

1st	2nd	Total
29	35	64
34	44	78
	29	29 35

Last FG - IPPW 2nd-01:18, VALPO 2nd-00:44. Largest lead - IPPW by 2 1st-17:57, VALPO by 14 2nd-00:24. IRPW led for 00:19, VALPO led for 20:09, Camp, was find for 02:01

	In.	Ott	2na	Fast	
Points	Paint	T/O	Chance	Break	Bens
IPFW	24	9	6	5	15
VALPO	30	21	11	12	32
			4 times.		

#### Game #4 Wednesday, Nov. 18, 2015 Valpo 78, IU Kokomo 40

#### IU Kokomo 40 • 0-4

			Total	3-Ptr		Re	boun	ds							
**	Player		FG-FGA	FG-FGA	FT-FTA	Off	Def	Tot	PF	TP	Α	TO	Blk	Stl	Min
42	Micah Pier	С	3-4	0-0	2-3	1	0	1	3	8	0	0	0	0	18
11	Devon Burton	9	0-2	0-1	0-0	- 1	0	- 1	-1	0	- 1	0	0	0	- 11
20	Trent Elliot	9	3-14	1-6	0-0	- 1	2	3	2	7	- 1	4	0	0	30
24	Jerome Campbell	9	2-6	0-0	0-0	0	4	4	2	4	4	5	0	- 1	27
33	Christian Smith	9	2-8	1-5	2-2	0	- 1	- 1	1	7	0	1	0	1	24
04	Jonathan Hurt		0-2	0-2	2-2	0	2	2	-1	2	- 1	0	0	0	13
21	Bryan Powell		0-4	0-4	0-0	- 1	9	10	-1	0	0	2	0	0	30
22	David Kelly		2-5	1-3	3-4	0	3	3	4	8	0	- 1	- 1	0	18
41	Toby Vanliew		1-3	0-2	2-3	- 1	0	- 1	0	4	0	0	- 1	0	14
50	Stephen Calhoun		0-1	0-0	0-1	0	0	0	3	0	0	- 1	0	0	15
	Team					1	2	3							
	Totals		13-49	3-23	11-15	6	23	29	18	40	7	14	2	2	200
FG % 1st Half: 6-27 22.2% 2nd half: 7-22 31.8% Game: 13-49 26.5% Deadball 3FG % 1st Half: 2-12 16.7% 2nd half: 1-11 9.1% Game: 3-23 13.0% Rebounds															

			Total	3-Ptr		Re	boun	ds							
	Player		FG-FGA	FG-FGA	FT-FTA	Off	Def	Tot	PF	TP	Α	TO	Blk	Stl	Min
01	NICKERSON, E. Victor	f	1-4	0-2	2-4	0	9	9	0	4	- 1	4	0	2	35
23	ADEKOYA, Jubril	f	8-10	1-1	3-4	- 1	7	8	4	20	- 1	1	0	0	33
25	PETERS, Alec	f	6-8	2-3	4-5	0	4	4	-1	18	2	0	0	1	12
02	WALKER, Tevonn	g	2-3	1-2	0-1	0	0	0	1	5	0	0	- 1	0	8
03	JOSEPH, Max	g	2-6	1-3	1-3	3	4	7	1	6	5	0	0	2	35
15	WILLIAMS, Lexus		3-9	2-6	0-0	- 1	- 1	2	0	8	4	1	0	4	34
22	DAVIDSON, Nick		4-12	0-4	5-6	0	2	2	3	13	4	0	0	1	32
30	LEVINGSTON SIMON, C.		2-3	0-0	0-0	2	2	4	5	4	0	1	0	0	-11
	Team					2	3	5							
	Totals		28-55	7-21	15-23	9	32	41	15	78	17	7	1	10	200
3	FG % 1st Half: 18-29 62.1% FG % 1st Half: 5-12 41.7% FT % 1st Half: 12-19 63.2%	2r	d half: 2	0-26 38.5 2-9 22.3 3-4 75.6	2% Gar	me:	28-55 7-21 15-23	3	0.9% 3.3% 5.2%						Deadball lebounds 3,1

Score by periods	1st	2nd	Total
IU Kokomo	18	22	40
Valparaiso	53	25	78



#### Game #2 Sunday, Nov. 15, 2015 Valpo 83, Iona 58

Official Basketball Box Score — Game Totals — Final Statistics lona vs Valparaiso 11/15/15 1:30 p.m. at Valparaiso, Ind. (ARC)

#### Iona 58 • 0-1

23 25 01		FG-FGA 3-8 2-4 3-10	0-0	2-2 0-0	2	Def 3	Tot 5	PF 3	TP 8	A	TO	Blk	Stl	М
25 01	Rountree, Aaron Williams, Isaiah	2-4	0-0			3	5	3	8	0	- 4	- 0	- 0	
01	Williams, Isaiah			0.0									U	- 1
		3-10			0	4	4	4	4	1	2	2	- 1	- 1
	Casimir, Schadrac		2-6	0-0	0	3	3	3	8	0	2	0	- 1	3
04		2-4	0-0	0-0	0	2	2	1	4	- 1	- 1	0	- 1	2
05	English, A.J.	2-7	0-2	8-10	0	3	3	1	12	5	3	0	0	3
	McGill, Rickey	0-1	0-1	0-0	0	- 1	- 1	0	0	0	2	0	0	
02 .	Amayo, Kelvin	1-7	1-1	0-0	0	- 1	- 1	2	3	2	3	0	2	- 1
03	Muhammad, Ibn	0-2	0-2	2-2	0	0	0	2	2	- 1	0	0	- 1	
	Proctor, Jahaad	1-4	1-4	0-0	1	3	4	1	3	0	0	0	0	
	Much, Deyshonne	3-11	2-6	4-4	1	4	5	4	12	2	- 1	- 1	3	2
22	Bessick, Taylor	1-3	0-0	0-0	3	3	6	4	2	0	- 1	0	0	- 1
24	Nwokeabia, Benjamin	0-1	0-1	0-0	0	0	0	1	0	0	0	0	0	
33	Westrop, Saren	0-0	0-0	0-0	0	0	0	0	0	0	0	0	0	
	Team				4	0	4				- 1			
	Totals	18-62	6-23	16-18	11	27	38	26	58	12	17	3	9	20

FG % 1st Half: 10-31 32.3% 2nd half: 8-31 25.8% Game: 18-82 29.0% 3FG % 1st Half: 3-8 37.5% 2nd half: 3-15 20.0% Game: 6-23 28.1% FT% 1st Half: 2-2 100.0% 2nd half: 14-16 87.5% Game: 16-18 88.9%

#### Valparaiso 83 • 2-0

			Total	3-Ptr		Re	boun	ds							
0.0	Player		FG-FGA	FG-FGA	FT-FTA	Off	Def	Tot	PF	TP	Α	TO	Blk	Stl	Min
25	PETERS, Alec	f	3-4	2-3	4-4	0	7	7	0	12	- 1	- 1	- 1	3	27
14	FERNANDEZ, Vashil	С	1-5	0-0	3-4	3	4	7	2	5	0	2	7	- 1	26
00	CARTER, Keith	9	4-6	3-5	0-1	0	4	4	2	11	5	- 1	0	0	19
02	WALKER, Tevonn	9	5-8	1-2	6-6	0	0	0	3	17	3	- 1	0	- 1	20
05	WALKER, Darien	9	1-7	1-4	1-2	0	- 1	- 1	0	4	- 1	2	0	0	16
01	NICKERSON, E. Victor		3-6	0-0	4-4	- 1	- 1	2	1	10	0	0	0	0	12
03	JOSEPH, Max		0-5	0-2	2-3	1	4	5	4	2	5	- 1	0	3	21
10	SKARA, David		1-3	0-1	0-2	0	- 1	- 1	3	2	0	3	- 1	0	18
11	HAMMINK, Shane		4-6	2-3	6-8	- 1	6	7	3	16	0	3	0	0	18
15	WILLIAMS, Lexus		0-2	0-2	0-0	0	- 1	- 1	0	0	0	0	0	0	4
22	DAVIDSON, Nick		0-0	0-0	0-0	0	0	0	0	0	0	0	0	0	4
23	ADEKOYA, Jubril		1-2	0-0	2-2	0	4	4	2	4	0	- 1	0	0	15
	Team					3	0	3				- 1			
	Totals		23-54	9-22	28-36	9	33	42	20	83	15	16	9	8	200
3	FG % 1st Half: 14-30 46.7% FG % 1st Half: 7-14 50.0% FT % 1st Half: 7-13 53.8%	21	d half: 2	-24 37. 9-8 25. 1-23 91.	0% Ga	me:	23-54 9-22 28-36	4	2.6% 0.9% 7.8%						Deadba Sebound 3

Score by periods	1st	2nd	Total
Iona	25	33	58
Valparaiso	42	41	83

#### Game #5 Thursday, Nov. 19, 2015 Valpo 89, Trinity Christian 42

#### Trinity Christian 42

		I otal	3-Ptf		. Ke	boun	as .							
0.0	Player	FG-FGA	FG-FGA	FT-FTA	Off	Def	Tot	PF	TP	Α	TO	Blk	Stl	Min
24	Perry, Jordan f	7-21	1-5	2-5	2	2	4	3	17	1	2	1	0	33
50	Garrett, Nari c	1-7	0-0	0-0	2	2	4	2	2	- 1	- 1	- 1	0	22
21	Cantu, Christian g	0-1	0-0	0-0	- 1	2	3	3	0	- 1	0	0	0	13
22	Jonkman, Caleb g	3-9	3-7	1-2	0	2	2	3	10	2	4	0	-1	29
23	Birgans, Myles g	1-6	1-4	0-2	0	0	0	0	3	0	2	0	0	21
10	Tubbs, Ryan	1-1	0-0	0-1	2	2	4	1	2	6	3	0	- 1	23
20	Veldheer, Matt	0-1	0-1	0-0	0	0	0	0	0	0	0	0	0	2
30	Johnson, Aaron	0-3	0-3	0-0	0	0	0	2	0	0	0	0	2	8
32	Buffham, David	0-0	0-0	0-0	0	2	2	2	0	- 1	0	0	0	10
35	Austell, Zack	2-7	2-5	0-0	1	2	3	2	6	- 1	3	- 1	- 1	19
40	Zylstra, Tyler	0-1	0-0	0-0	- 1	0	- 1	0	0	0	0	0	0	2
45	Haan, Aaron	0-0	0-0	0-0	0	1	- 1	0	0	0	0	0	0	2
51	Brinks, Ben	1-1	0-0	0-2	1	2	3	4	2	0	0	0	0	16
	Team				2	2	4							
	Totals	16-58	7-25	3-12	12	19	31	22	42	13	15	3	5	200

FG % 1st Half: 10-28 35.7% 2nd half: 6-30 20.0% Game: 16-58 27.6% 3FG % 1st Half: 4-10 40.0% 2nd half: 3-15 20.0% Game: 7-25 28.0% FT % 1st Half: 3-7 42.9% 2nd half: 0-5 0.0% Game: 3-12 25.0%

88	Player		FG-FGA	FG-FGA	FT-FTA	Off	Def	Tot	PF	TP	Α	TO	Blk	Stl	Min
25	PETERS, Alec	f	5-8	0-1	0-0	3	3	6	1	10	3	- 1	0	0	18
14	FERNANDEZ, Vashil	c	5-6	0-0	1-3	3	7	10	0	11	2	0	1	2	21
00	CARTER, Keith	g	2-4	0-2	1-2	0	5	5	1	5	3	2	1	0	15
02	WALKER, Tevonn	g	3-4	1-2	3-4	0	3	3	3	10	2	- 1	0	- 1	15
05	WALKER, Darien	g	9-17	1-7	1-1	- 1	9	10	1	20	- 1	- 1	0	- 1	31
01	NICKERSON, E. Victor		1-5	0-2	3-4	2	1	3	3	5	2	3	0	0	21
03	JOSEPH, Max		2-6	1-4	4-4	0	- 1	- 1	2	9	0	0	0	- 1	29
15	WILLIAMS, Lexus		3-5	1-3	2-3	- 1	1	2	1	9	2	0	0	- 1	13
22	DAVIDSON, Nick		1-2	0-0	0-0	0	- 1	- 1	1	2	- 1	0	0	2	12
23	ADEKOYA, Jubril		2-3	0-0	2-2	2	1	3	1	6	- 1	- 1	0	- 1	13
30	LEVINGSTON SIMON, C.		1-2	0-0	0-0	- 1	3	4	2	2	- 1	0	0	0	12
	Team					- 1	1	2							
	Totals		34-62	4-21	17-23	14	36	50	16	89	18	9	2	9	200

FG % 1st Half: 19-34 55.9% 2nd half: 15-28 53.8% Game: 34-62 54.8% \$RG % 1st Half: 1-10 10.0% 2nd half: 3-11 27.3% Game: 4-21 19.0% FT % 1st Half: 9-14 64.3% 2nd half: 8-9 88.9% Game: 17-23 73.9%

Score by periods	1st	2nd	Total
Trinity Christian	27	15	42
Valparaiso	48	41	89







**Contact: AARON LEAVITT** Aaron.Leavitt@valpo.edu

Office: 219,464,6953 Cell: 219.476.6680 www.valpoathletics.com Valpo Sports Media Relations Athletics-Recreation Center 1009 Union Street Valparaiso IN 46383

Game #8

Saturday, Nov. 28, 2015

Ball State 69, Valpo 66

Official Basketball Box Score – Game Totals – Final Statistics Valparaiso vs Ball State 11/28/15 2 p.m. at Muncie, Ind. (Worthen Arena)

FG % 1st Half: 8-26 30.8% 2nd half: 15-31 48.4% Game: 23-57 40.4% 3FG % 1st Half: 3-10 30.0% 2nd half: 4-10 40.0% Game: 7-20 35.0% FT% 1st Half: 4-8 50.0% 2nd half: 9-13 68.2% Game: 13-21 61.9%

Valparaiso 66 • 6-2

CARTER, Kei NICKERSON, E. Victor NICKERSON, E. VI WALKER, Darien JOSEPH, Max SKARA, David HAMMINK, Shane ADEKOYA, Jubril Team Totals

Ball State 69 • 5-2

Player
CALHOUN, BO
HOUSE, Franko
WEBER, Ryan
KIAPWAY, Francis
SMITH, Naiel
TYLER, Jeremie
DAVIS, Jeremiah
SELLERS, Sean
MOSES, Trey
WELLS, Nate
Team

Attendance: 2447 Ball State #15 Fouled Out at 6:01 & #12 Fouled out at :49.9 Valoaraiso #11 Fouled Out at 5:14

#### Game #6 Sunday, Nov. 21, 2015 #25/rv Oregon 73, Valpo 67

Official Basketball Box Score -- Game Totals -- Final Statistics Valparaiso vs Oregon 11-22-15 3:02 PM at Matthew Knight Arena, Eugene, Ore.

va	Iparaiso	67 • 3	5-1	

		Total	3-1-0		Re	DOUI	us							
##	Player	FG-FGA	FG-FGA	FT-FTA	Off	Def	Tot	PF	TP	Α	TO	Blk	Stl	Min
25	PETERS, Alec f	4-9	3-7	2-3	1	2	3	2	13	2	3	0	1	35
14	FERNANDEZ, Vashil	1-4	0-0	0-0	3	4	7	4	2	0	0	4	0	21
00	CARTER, Keith 9	3-9	1-5	1-1	3	4	7	4	8	2	2	- 1	- 1	30
02	WALKER, Tevonn g	6-13	2-7	0-0	1	2	3	2	14	2	-1	0	0	30
05	WALKER, Darien	3-9	3-7	2-2	0	4	- 4	2	11	- 1	2	0	3	22
01	NICKERSON, E. Victor	0-1	0-1	0-0	0	0	0	2	0	0	2	0	0	5
03	JOSEPH, Max	0-0	0-0	0-0	0	0	0	1	0	1	1	0	0	11
11	HAMMINK, Shane	5-11	0-4	0-0	0	3	3	1	10	4	4	0	- 1	23
23	ADEKOYA, Jubril	4-4	1-1	0-0	-1	- 1	2	3	9	0	- 1	0	0	23
	Team				- 1	- 1	2							
	Totals	26-60	10-32	5-6	10	21	31	21	67	12	16	5	6	200

FG % 1st Hall: 15-33 45.5% 2nd half: 11-27 40.7% Game: 26-60 43.3% 3FG % 1st Hall: 4-14 28.6% 2nd half: 6-18 33.3% Game: 10-32 31.3% FT % 1st Hall: 1-2 50.0% 2nd half: 4-4 100.0% Game: 5-6 83.3%

#### Oregon 73 • 4-0

##	Player		FG-FGA	FG-FGA	FT-FTA	Off	Def	Tot	PF	TP	Α	TO	Blk	Stl	Min
23	Cook, Elgin	f	3-9	0-2	7-7	1	3	4	3	13	3	2	0	2	34
24	Brooks, Dillon	f	12-24	0-3	2-2	8	5	13	3	26	0	3	0	- 1	36
25	Boucher, Chris	С	0-5	0-1	3-5	-1	8	9	0	3	- 1	- 1	3	2	35
02	Benson, Casey	9	2-4	1-2	1-4	0	- 1	- 1	3	6	4	0	0	0	34
05	Dorsey, Tyler	g	7-9	3-4	4-5	- 1	4	5	1	21	- 1	4	0	2	33
00	Benjamin, Dwayne		0-5	0-3	0-0	0	- 1	- 1	1	0	0	0	0	2	19
21	Small, Kendall		2-2	0-0	0-1	0	0	0	0	4	0	3	0	0	6
35	Manuel, Trevor		0-0	0-0	0-0	0	- 1	- 1	0	0	0	0	0	0	2
41	Sorkin, Roman		0-0	0-0	0-0	0	0	0	0	0	0	0	0	0	- 1
	Team					3	- 1	4							
	Totals		26-58	4-15	17-24	14	24	38	11	73	9	13	3	9	200
	3FG % 1st Half: 1-5 20	0.0% 2r	d half: 3	i-30 50.1 -10 30.1 '-9 77.1	0% Ga	me:	26-58 4-15 17-24	2	4.8% 6.7% 0.8%						Deadball tebounds 4,1

Officials: Dick Cartmell, Gregory Nixon, Rick Batsell Technical fouls: Valparaiso-None. Oregon-None. Attendance: 5752

Points VALPO ORE	In Paint 24 34	Off T/O 16 13	2nd Chance 9 12	Fast Break 9 6	Bench 19 4
	Sco	ore tied -	10 times.		

### Game #7 Tuesday, Nov. 23, 2015 Valpo 63, Oregon State 57

Official Basketball Box Score – Game Totals – Final Statistics Valparaiso vs Oregon State 11/24/15 6:00 PM at Corvallis, Ore. (Gill Coliseum)

#### Valparaiso 63 • 6-1

			Total	3-PU		. Re	DOUL	us							
44	Player		FG-FGA	FG-FGA	FT-FTA	Off	Def	Tot	PF	TP	Α	TO	Blk	Stl	Min
14	FERNANDEZ, Vashil	f	2-3	0-0	0-0	2	2	4	5	4	- 1	0	2	0	26
25	PETERS, Alec	f	3-12	2-7	3-4	3	9	12	3	11	- 1	3	- 1	- 1	38
00	CARTER, Keith	9	2-8	0-4	1-5	- 1	4	5	1	5	4	- 1	0	0	32
02	WALKER, Tevonn	9	5-9	1-2	4-4	0	4	4	4	15	- 1	3	0	2	27
05	WALKER, Darien	g	0-3	0-1	0-0	0	0	0	2	0	0	- 1	0	0	10
01	NICKERSON, E. Victor		2-3	1-1	2-2	0	0	0	2	7	-1	3	0	0	18
11	HAMMINK, Shane		6-9	0-1	3-4	- 1	5	6	2	15	0	2	0	3	33
23	ADEKOYA, Jubril		1-4	0-0	4-4	0	4	4	1	6	0	0	0	2	16
	Team					3	2	5							
	Totals		21-51	4-16	17-23	10	30	40	20	63	8	13	3	8	200
	FG % 1st Half: 14-30 46.7% 3FG % 1st Half: 4-9 44.4% FT % 1st Half: 2-4 50.0%	2r	d half: 0	-21 33. i-7 0. i-19 78.	0% Gar	me:	21-51 4-16 17-23	2	1.2% 5.0% 3.9%						Deadball tebounds 4

#### Oregon State 57 • 4-1

¥	Player		FG-FGA	FG-FGA	FT-FTA	Off	Def	Tot	PF	TP	A	TO	Blk	Stl	Min
2	Eubanks, Drew	f	0-1	0-0	0-0	- 1	6	7	1	0	0	2	5	- 1	30
10	Schaftenaar, Olaf	f	1-4	1-3	0-0	0	3	3	3	3	2	- 1	0	0	19
11	PaytonII, Gary	9	11-25	0-2	3-5	6	5	11	1	25	2	2	0	3	40-
1	Duvivier, Malcolm	9	3-5	0-1	2-2	0	- 1	-1	2	8	0	- 1	0	0	30
3	Morris-Walker, Langs	9	0-3	0-1	1-2	0	2	2	2	- 1	2	- 1	0	0	19
12	Thompson Jr, Stephen		3-7	2-4	1-3	0	0	0	4	9	0	- 1	0	0	18
3	Tinkle, Tres		2-8	1-2	2-3	- 1	- 1	2	3	7	- 1	- 1	- 1	2	22
14	Bruce, Derrick		0-1	0-0	2-2	0	0	0	0	2	0	2	0	- 1	12
5	N'diaye, Cheikh		0-0	0-0	0-0	0	0	0	0	0	0	0	0	0	3
3	Rakocevic, Gliforije		1-2	0-0	0-0	0	- 1	-1	3	2	0	- 1	0	0	7
	Team					0	3	3							
	Totals		21-56	4-13	11-17	8	22	30	19	57	7	12	6	7	200
	FG % 1st Half: 9-27 33.3% FG % 1st Half: 1-6 16.7%	2r	d half: 3	-29 41.4 -7 42.1	9% Gar	ne:	21-56 4-13	3	7.5% 0.8%						Deadball lebounds

Total 3-Ptr Rebounds

Officials: Randy McCall, Bob Staffen, Kevin Brill Technical fouls: Valparaiso-None. Oregon State-None. Attendance: 5235

Score by periods	1st	2nd	Total
Valparaiso	34	29	63
Oregon State	25	32	57

Last FG - VALPO 2nd-05:05, OSU 2nd-00:09. Largest lead - VALPO by 17 2nd-12:28, OSU by 2 1st-14:22. VALPO lent for 35:06, OSU led for 02:21, Game, was tied for 02:15.



### **Game #10** Wednesday, Dec. 9, 2015 Valpo 69, Indiana State 63

## Official Basketball Box Score – Game Totals – Final Statistics Belmont vs Valparaiso 12/03/15 7:00 p.m. at Valparaiso, Ind. (ARC)

			rotai	3-PU		IK E	DOUN	us							
	Player		FG-FGA	FG-FGA	FT-FTA	Off	Def	Tot	PF	TP	Α	TO	Blk	Stl	Min
3.	2 EGEKEZE, Amanze	f	3-6	2-4	2-2	0	- 1	1	2	10	1	4	0	0	25
3	s BRADDS, Evan	f	3-5	0-1	5-7	1	7	8	4	-11	2	3	0	0	34
0	1 LUKE, Austin	g	3-6	2-5	2-2	0	- 1	- 1	3	10	3	3	0	0	19
2	BARNETTE, Taylor	g	1-5	1-4	0-0	0	3	3	0	3	0	0	0	0	25
2	BRADSHAW, Craig	Я	5-11	2-6	0-2	2	3	5	3	12	4	5	1	2	34
α	3 WINDLER, Dylan		2-3	0-1	1-1	0	6	6	4	5	1	2	1	-1	24
0	5 LAIDIG, Jeff		0-0	0-0	0-0	0	0	0	0	0	0	0	0	0	3
2	s SAMPSON, Burton		0-0	0-0	0-0	0	- 1	- 1	0	0	0	- 1	0	-1	6
2	5 MERCER, Mack		2-6	0-2	0-0	- 1	3	4	2	4	0	0	1	0	14
3	McCLAIN, Kevin		1-5	0-2	0-0	0	2	2	0	2	0	- 1	1	0	16
	Team					- 1	5	6							
	Totals		20-47	7-25	10-14	5	32	37	18	57	11	19	4	4	200
	FG % 1st Half: 10-24 41.7% 3FG % 1st Half: 2-10 20.0%			1-23 43.1 -15 33.1			20-47 7-25		2.6% 8.0%						Deadbal Rebound
	FT % 1st Half: 4-6 66.7%	21	nd half: 6	-8 75.1	0% Ga	me:	10-14	. 7	1.4%						0

Game #9

Thursday, Dec. 3, 2015

Valpo 61, Belmont 57

#### Valparaiso 61 • 7-2

	•		Total	3-Ptr		Re	boun	ds							
**	Player		FG-FGA	FG-FGA	FT-FTA	Off	Def	Tot	PF	TP	Α	TO	Blk	Stl	Min
25	PETERS, Alec	f	4-13	2-8	7-8	2	3	5	3	17	3	-1	0	1	32
14	FERNANDEZ, Vashil	О	1-5	0-0	0-1	2	6	8	1	2	1	- 1	2	0	28
00	CARTER, Keith	g	6-14	2-6	0-0	-1	3	4	4	14	- 1	- 1	0	- 1	33
01	NICKERSON, E. Victor	g	4-15	1-5	0-0	3	3	6	4	9	2	-1	0	2	30
05	WALKER, Darien	Я	2-4	0-1	0-0	- 1	2	3	0	4	- 1	2	0	0	15
10	SKARA, David		3-5	0-2	1-1	2	3	5	2	7	0	- 1	0	- 1	26
11	HAMMINK, Shane		2-6	1-3	0-0	0	2	2	4	5	0	2	0	0	17
23	ADEKOYA, Jubril		1-3	0-0	1-2	-1	2	3	2	3	0	- 1	0	-1	19
	Team					0	2	2							
	Totals		23-65	6-25	9-12	12	26	38	20	61	8	10	2	6	200
	FG % 1st Half: 13-35 37.1% FG % 1st Half: 4-14 28.6% FT % 1st Half: 0-0 0.0%	21	d half: 2	1-30 33: -11 18: -12 75:	2% Ga	me:	23-65 6-25 9-12	2	5.4% 4.0% 5.0%						Deadball Sebounds

Score by periods	1st	2nd	Total
Belmont	26	31	57
Valparaiso	30	31	61



Official Basketball Box Score – Game Totals – Final Statistics Valparaiso vs Indiana State 12/09/15 7:05 pm at Hulman Center

	Player		FG-FGA	FG-FGA	FT-FTA	Off	Def	Tot	PF	TP	Α	то	Blk	Stl	Min
00	CARTER, Keith		2-9	2-6	1-2	0	0	0	3	7	2	2	0	2	25
01	NICKERSON, E. Victor		3-9	1-2	8-11	0	7	7	2	15	1	1	0	2	31
05	WALKER, Darien	٠	4-8	0-3	4-6	0	3	3	2	12	0	0	0	1	26
14	FERNANDEZ, Vashil		0-1	0-0	2-3	1	5	6	5	2	0	- 1	2	0	22
25	PETERS, Alec	٠	4-12	3-7	4-6	1	10	11	3	15	0	4	0	2	36
03	JOSEPH, Max		0-0	0-0	0-0	0	0	0	0	0	0	0	0	0	0+
10	SKARA, David		4-6	2-3	2-2	1	0	- 1	1	12	-1	0	- 1	1	27
11	HAMMINK, Shane		2-3	0-0	0-0	1	2	3	3	4	2	2	0	1	15
23	ADEKOYA, Jubril		0-1	0-0	2-2	1	2	3	0	2	2	- 1	0	0	18
	Team					3	2	5							
	Totals		19-49	8-21	23-32	8	31	39	19	69	8	11	3	9	200
	FG % 1st Half: 12-28 42.9%	2r	nd half: 7-	21 33.	3% Gar	me:	19-49	3	8.8%						Deadball

3FG % 1st Half: 5-10 50.0% 2nd half: 3-11 27.3% Game: 8-21 38.1% FT % 1st Half: 2-3 68.7% 2nd half: 21-29 72.4% Game: 23-32 71.9%

**	Player		FG-FGA	FG-FGA	FT-FTA	Off	Def	Tot	PF	TP	Α	TO	Blk	Stl	Min
00	Clemons, Everett		1-4	0-0	0-0	2	4	6	3	2	2	1	0	3	25
01	Smith, Khristian		0-5	0-1	6-10	0	4	4	4	6	3	3	0	0	31
11	Brown, Devonte		1-7	0-2	2-3	2	6	8	4	4	3	5	0	2	32
30	Van Scyoc, Matt		6-11	5-8	3-6	- 1	4	5	3	20	- 1	0	0	1	30
34	Murphy, Brandon		1-4	0-0	2-2	3	0	3	4	4	0	2	- 1	1	15
04	Scott, Brenton		7-15	2-6	0-0	- 1	3	4	2	16	3	- 1	- 1	0	32
12	Bunschoten, Niels		2-2	1-1	0-0	0	0	0	4	5	0	0	- 1	0	7
20	Prusator, Grant		0-3	0-3	0-0	0	- 1	1	0	0	0	0	0	0	4
22	Burnett, Brandon		1-3	0-1	2-3	0	0	0	0	4	0	- 1	0	1	12
32	Paige, Laquarious		0-0	0-0	0-0	0	0	0	0	0	0	0	0	0	1
41	Rickman, Emondre		1-3	0-0	0-0	0	- 1	- 1	2	2	0	0	- 1	0	11
	Team					3	3	6							
Τ	Totals		20-57	8-22	15-24	12	26	38	26	63	12	13	4	8	200
	FG % 1st Half: 2-11	18.2% 2r	nd half: 6-	-30 50.0 -11 54.1 -11 54.1	5% Gar	me:	20-57 8-22 15-24	3	5.1% 6.4% 2.5%						Deadball lebounds 3

Score by periods

| In Off 2nd Fast | Points Paint T/O Chance Break Bench | VALPO 22 12 7 6 18 | INS 20 14 7 2 27 |

#### **Game #11** Friday, Dec. 11, 2015 Valpo 71, Chicago State 53

4 200

Score tied - 3 times. Lead changed - 3 times.

Official Basketball Box Score -- Game Totals -- Final Statistics Valparaiso vs Chicago State 12/11/15 7:05 p.m. at Jones Convocation Center - Chicago, IL

0.0	Player		FG-FGA	FG-FGA	FT-FTA	Off	Def	Tot	PF	TP	A	TO	Blk	Stl	Min
00	CARTER, Keith	٠	3-9	1-3	2-3	0	3	3	2	9	9	- 1	0	4	27
01	NICKERSON, E. Victor	٠	0-1	0-1	0-0	0	0	0	1	0	- 1	3	0	0	12
05	WALKER, Darien	٠	4-11	4-9	0-0	0	3	3	2	12	4	2	- 1	2	24
14	FERNANDEZ, Vashil		2-4	0-0	1-2	1	6	7	3	5	0	0	2	- 1	27
25	PETERS, Alec		8-11	6-6	4-4	2	5	7	1	26	0	0	- 1	- 1	32
03	JOSEPH, Max		0-0	0-0	0-0	0	0	0	0	0	1	2	0	0	10
10	SKARA, David		1-4	1-4	3-4	0	4	4	3	6	2	- 1	0	- 1	16
11	HAMMINK, Shane		3-6	1-2	0-0	2	2	4	0	7	- 1	- 1	0	3	23
15	WILLIAMS, Lexus		0-2	0-1	0-0	0	0	0	0	0	0	- 1	0	0	5
22	DAVIDSON, Nick		0-0	0-0	0-0	0	0	0	0	0	0	0	0	0	2
23	ADEKOYA, Jubril		2-8	1-1	1-2	3	3	6	3	6	0	2	0	0	21
30	LEVINGSTON SIMON, C.		0-0	0-0	0-0	0	0	0	1	0	0	0	0	0	1
	Team					0	- 1	- 1							
	Totals		23-56	14-27	11-15	8	27	35	16	71	18	13	4	12	200
	FG % 1st Half: 14-34 41.2%	2r	d half: 9	-22 40.		me:	23-56		1.1%						Deadball
	3FG % 1st Half: 9-18 50.0%			9 55.			14-27		1.9%					F	lebounds
	FT % 1st Half: 2-3 66.7%	21	d half: 9	-12 75.i	0% Gar	me:	11-15	- 7	3.3%						0

Chicago State 53 • 3-7

0.0	Player		FG-FGA	FG-FGA	FT-FTA	Off	Def	Tot	PF	TP	Α	TO	Blk	Stl	Min
00	Adekoya, Jawad	٠	1-4	1-2	2-2	1	1	2	1	5	1	2	0	0	28
03	Cole, Elliott	٠.	0-5	0-4	0-0	0	- 1	- 1	1	0	1	1	0	-1	15
15	Palmer, Trayvon		3-6	0-2	2-4	4	6	10	3	8	0	- 1	1	-1	38
21	Batson, Joshua	٠	3-4	0-1	0-0	0	1	- 1	3	6	2	4	0	0	24
44	Davis, Quron	٠	0-3	0-0	2-2	0	1	- 1	1	2	0	0	0	0	12
01	Woods, Kieran		5-12	1-3	3-4	0	2	2	1	14	5	4	0	0	28
05	Eaves, Anthony		3-5	3-4	0-0	0	4	4	0	9	0	2	0	0	12
10	Sims Jr., Fred		0-2	0-1	0-0	0	2	2	0	0	0	- 1	1	0	5
14	Dixon, Delundre		0-0	0-0	0-0	0	- 1	- 1	1	0	0	2	0	- 1	9
32	Byrd, Montana		0-0	0-0	0-0	0	1	- 1	0	0	0	0	0	0	2
33	Madrid-Andrews, J.		2-4	0-0	0-0	0	4	4	4	4	0	0	1	0	21
35	Friend, Devon		2-3	0-0	1-3	0	0	0	0	5	0	0	1	0	6
	Team					0	- 4	4							
	Totals	П	19-48	5-17	10-15	5	28	33	15	53	9	17	4	3	200

FG % 1st Half: 6-27 22.2% 2nd half: 13-21 61.9% Game: 19-48 39.6% 3FG % 1st Half: 3-12 25.0% 2nd half: 2-5 40.0% Game: 5-17 29.4% FT% 1st Half: 8-8 100.0% 2nd half: 2-7 28.6% Game: 10-15 68.7%

| In Off 2nd Fast | Points | Paint | T/O | Chance Break | Bench | VALPO | 18 | 13 | 12 | 6 | 19 | CHIST | 26 | 8 | 11 | 2 | 32 |



## Men's Basketball Game Notes

**Contact: AARON LEAVITT** Aaron.Leavitt@valpo.edu

Office: 219,464,6953 Cell: 219.476.6680 www.valpoathletics.com Valpo Sports Media Relations Athletics-Recreation Center 1009 Union Street Valparaiso IN 46383

#### **Game #12 Saturday, Dec. 19, 2015** Valpo 74, Missouri State 45

Official Basketball Box Score – Game Totals – Final Statistics Missouri State vs Valparaiso 12/19/15 1:30 p.m. at Valparaiso, Ind. (ARC)

MIS	SSOURI State 45 • 4-7														
			Total	3-Ptr		Re	boun	ds							
**	Player		FG-FGA	FG-FGA	FT-FTA	Off	Def	Tot	PF	TP	Α	TO	Blk	Stl	Min
05	Obediah Church	f	3-7	0-0	0-0	1	3	4	2	6	0	3	2	0	21
30	Camyn Boone	f	3-8	0-0	2-3	-1	3	4	1	8	1	- 1	1	- 1	20
04	Dequon Miller	9	4-12	0-3	4-4	0	5	5	3	12	- 1	2	0	- 1	33
23	Dorrian Williams	9	1-5	0-2	0-0	0	2	2	3	2	2	4	0	0	19
33	Chris Kendrix	я	0-1	0-0	1-2	- 1	0	- 1	2	- 1	- 1	2	0	0	13
01	Robin Thompson		1-2	0-0	0-2	0	0	0	0	2	0	0	0	0	4
03	Loomis Gerring		2-6	0-1	1-2	0	0	0	1	5	0	0	0	- 1	15
11	Jarred Dixon		2-4	0-0	0-2	0	2	2	0	4	1	2	0	2	25
20	Ryan Kreklow		1-6	1-4	0-0	- 1	5	6	0	3	3	- 1	- 1	- 1	31
25	Jordan Martin		0-1	0-0	2-4	-1	0	- 1	-4	2	1	0	1	- 1	9
50	Tyler McCullough		0-1	0-0	0-0	2	4	6	0	0	0	0	2	0	10
	Team					2	0	2							
	Totale		47 F2	4.40	10.10	0	24	22	40	AE	40	45	7	7	200

/ / 200	/	15	45  10	33 16	3 24	J-19   S	-10   10	3   1	17-5			lotais
Deadbal Rebound 5,1				10.0%	1-10	Game:	25.0%	1-4	2nd half: 2nd half: 2nd half:	0.0%	0-6	FG % 1st Half: 3FG % 1st Half: FT % 1st Half:

**	Player		FG-FGA	FG-FGA	FT-FTA	Off	Def	Tot	PF	TP	Α	TO	Blk	Stl	Min
25	PETERS, Alec	f	7-14	3-6	2-2	3	7	10	3	19	0	1	0	0	27
14	FERNANDEZ, Vashil	c	2-4	0-0	0-0	2	5	7	3	4	0	2	1	2	26
00	CARTER, Keith	g	3-5	2-4	0-0	0	- 1	1	0	8	7	2	0	2	27
02	WALKER, Tevonn	g	7-13	3-5	1-2	2	4	6	1	18	2	1	0	2	22
05	WALKER, Darien	9	2-7	2-4	0-0	2	2	4	0	6	1	0	1	- 1	19
03	JOSEPH, Max		0-2	0-0	0-0	0	- 1	- 1	2	0	0	0	0	0	7
10	SKARA, David		1-6	1-4	1-2	- 1	3	4	4	4	- 1	2	1	0	21
11	HAMMINK, Shane		3-9	1-4	0-0	0	0	0	2	7	3	3	0	- 1	20
15	WILLIAMS, Lexus		1-3	0-2	0-0	0	0	0	1	2	0	0	0	- 1	8
22	DAVIDSON, Nick		0-0	0-0	2-2	1	0	- 1	0	2	1	0	0	0	5
23	ADEKOYA, Jubril		1-4	0-0	2-3	2	4	6	2	4	0	- 1	0	0	16
30	LEVINGSTON SIMON, C.		0-0	0-0	0-0	1	0	1	0	0	0	0	0	0	2
	Team					3	4	7							
	Totals		27-67	12-29	8-11	17	31	48	18	74	15	12	3	9	200
3	FG % 1st Half: 14-36 38.9% FG % 1st Half: 7-16 43.8% FT % 1st Half: 0-0 0.0%	21	nd half: 5	1-31 41.1 -13 38.1 -11 72.1	5% Ga	me:	27-67 12-29 8-11	- 4	0.3% 1.4% 2.7%						Deadball Rebounds

Officials: Randy Heimerman, Larry Martin, John Moore Technical fouls: Missouri State-None. Valparaiso-None. Attendance: 3458

Score by periods	1st	2nd	Total		In	Off	2nd	Fast	
Missouri State	23	22	45	Points MSU	Paint 22	T/O	Chance	Break 10	Ben 16
Valparaiso	35	39	74	VALPO	22	7	17	10	16

#### **Game #15** Friday, Jan. 8, 2016 Valpo 84, Oakland 67

Official Basketball Box Score -- Game Totals -- Final Statistics Valparaiso vs Oakland 01/08/16 7:00 p.m. at Rochester, Mich.(Blacktop at the O'rena)

**	Player	FG-FGA	FG-FGA	FT-FTA	Off	Def	Tot	PF	TP	Α	TO	Blk	Stl	Min
10	SKARA, David f	2-4	1-2	4-6	1	1	2	3	9	6	1	0	0	22
25	PETERS, Alec f	6-10	0-2	3-4	4	7	11	0	15	- 1	- 1	0	1	32
14	FERNANDEZ, Vashil	4-9	0-0	1-2	5	7	12	4	9	- 1	2	3	0	33
00	CARTER, Keith 9	3-6	1-3	2-2	0	2	2	3	9	6	3	0	- 1	33
02	WALKER, Tevonn	7-13	6-8	4-4	1	6	7	2	24	2	- 1	0	0	28
01	NICKERSON, E. Victor	1-2	0-1	0-0	0	0	0	0	2	0	2	1	0	6
03	JOSEPH, Max	0-0	0-0	0-0	0	0	0	0	0	0	0	0	0	1
05	WALKER, Darien	3-5	1-2	1-2	1	6	7	- 1	8	2	- 1	1	0	19
11	HAMMINK, Shane	1-3	0-1	2-2	- 1	2	3	- 1	4	0	3	0	0	12
23	ADEKOYA, Jubril	1-5	0-1	2-2	1	3	4	4	4	0	2	1	- 1	14

Team							0	- 1	1				1			
Totals			28-5	7   9	9-20	19-24	14	35	49	18	84	18	17	6	3	200
FG % 1st Half: IFG % 1st Half: FT % 1st Half:	5-13	45.2% 38.5% 50.0%	2nd half: 2nd half: 2nd half:	4-7	57.	1% Ga	me:	28-57 9-20 19-24	4	9.1% 5.0% 9.2%						Deadball Rebounds 2

#### Oakland 67 • 9-7, 1-2

88	Player		FG-FGA	FG-FGA	FT-FTA	Off	Def	Tot	PF	TP	Α	TO	Blk	Stl	Min
04	HAYES, Jalen	f	5-12	0-0	3-6	3	3	6	4	13	2	-1	3	3	35
24	GIBSON, Percy	с	1-4	0-0	0-0	1	2	3	3	2	1	- 1	0	-1	18
20	FELDER, Kay	9	8-28	2-10	2-4	0	2	2	3	20	6	2	0	-1	39
30	DORSEY-WALKER, S.	9	4-7	2-3	1-2	1	3	4	2	11	2	-1	0	0	31
35	WALKER, Martez	п	1-3	0-1	1-2	4	2	6	2	3	0	2	0	0	22
02	DANIELS, Nick		1-8	0-4	4-4	0	2	2	3	6	1	- 1	0	2	25
10	HOOPER, Max		4-7	4-7	0-0	0	4	4	2	12	0	0	0	-1	23
13	BRECHTING, Brad		0-0	0-0	0-0	0	0	0	0	0	0	0	0	0	2
14	HILL-MAIS, Xavier		0-1	0-0	0-0	0	0	0	2	0	0	0	0	0	5
	Team					4	0	4							
	Totals	1	24-70	8-25	11-18	13	18	31	21	67	12	8	3	8	200

,								
1st	2nd	Total	1	In	Off	2nd	Fast	
37	47	84	Points	Paint	T/O	Chance	Break	Ber
34	33	67	VALPO	32 18	12	14 9	0	1
	1st 37	1st 2nd 37 47	1st 2nd Total 37 47 84	1st 2nd Total 37 47 84 Points VALPO	1st   2nd   Total   In	1st   2nd   Total     In Off	1st   2nd   Total	1st   2nd   Total

Last FG - VALPO 2nd-02:50, OAK 2nd-00:34. Largest lead - VALPO by 20 2nd-00:45, OAK by 4 1st-13:51. VALPO led for 27:07. OAK led for 05:53. Game was fied for 06:45

#### **Game #13** Monday, Dec. 28, 2015 Belmont 85, Valpo 81

Official Basketball Box Score – Game Totals – Final Statistics Valparaiso vs Belmont 12/28/15 7:00pm at Nashville, Tenn. (Curb Event Center)

Va	Iparaiso 81 • 10-3														
			Total	3-Ptr			oun								
**	Player		FG-FGA	FG-FGA	FT-FTA	Off	Def	Tot	PF	TP	A	TO	Blk	Stl	Min
14	FERNANDEZ, Vashil	f	1-4	0-0	0-2	2	6	8	2	2	- 1	1	- 1	1	24
25	PETERS, Alec	f	3-11	2-5	5-6	5	5	10	4	13	0	1	- 1	- 1	31
00	CARTER, Keith	9	5-12	3-6	3-4	1	2	3	4	16	5	- 1	0	3	34
02	WALKER, Tevonn	9	4-9	2-4	3-4	0	1	- 1	5	13	0	- 1	0	0	24
05	WALKER, Darien	9	1-6	0-3	0-0	0	1	- 1	1	2	0	2	0	0	21
10	SKARA, David		5-6	1-1	2-2	0	5	5	3	13	- 1	2	- 1	- 1	23
11	HAMMINK, Shane		7-11	1-3	4-7	0	3	3	4	19	2	2	0	2	28
23	ADEKOYA, Jubril		1-1	0-0	1-2	1	3	4	2	3	0	2	- 1	0	15
	Team					0	1	- 1							
	Totals		27-60	9-22	18-27	9	27	36	25	81	9	12	4	8	200
:	FG % 1st Half: 11-30 36.79 FG % 1st Half: 3-10 30.09 FT % 1st Half: 8-13 61.59	5 2r	nd half: 6	-30 53. -12 50. -14 71.	0% Gar	me:	7-60 9-22 8-27	4	5.0% 0.9% 6.7%						Deadball ebounds 6

#### Belmont 85 • 8-6

## Player         FG-FGA   FG-FGA   FT-FTA   Off Def Tot   PF   TP   A TO 8lk St   N   N   TO 8   TO 8
35 BRADDS, Evan
on LUKE, Austin g 1-3 1-2 2-2 0 4 4 1 5 6 4 1 1
20 BARNETTE, Taylor g 6-10 4-7 0-0 0 2 2 1 16 2 0 1 1
23 BRADSHAW, Craig g 5-13 2-6 9-10 1 5 6 4 21 4 2 1 3
02 SMITH, Nick 0-0 0-0 0-0 0 1 1 2 0 1 0 0 0
03 WINDLER, Dylan 1-4 0-3 1-1 1 2 3 3 3 1 0 0 0
os LAIDIG, Jeff 0-0 0-0 0-0 0 0 0 1 0 0 0
25 MERCER, Mack 2-3 0-1 1-2 0 1 1 2 5 1 2 0 0
30 MCCLAIN, Kevin 1-2 0-1 0-1 0 0 0 1 2 0 0 0 0
41 HADDEN, Tyler 0-3 0-1 0-0 1 1 2 1 0 0 2 0 0
Team 1 2 3
Totals   29-58   8-24   19-25   7 27 34 20 85 20 14 4 5 2
FG % 1st Half: 13-30 43.3% 2nd half: 16-28 57.1% Game: 29-58 50.0% Dea
3FG % 1st Half: 6-15 40.0% 2nd half: 2-9 22.2% Game: 8-24 33.3% Rebo

by periods	1st	2nd	Total
raiso	33	48	81
ont	34	51	85

#### **Game #16** Sunday, Jan. 10, 2016 Valpo 92, Detroit 74

Official Basketball Box Score — Game Totals — Final Statistics Valparaiso vs Detroit 01/10/16 1:05 PM at Calihan Hall - Detroit, Mich.

Valparaiso 92 • 13-3 (3-0 HL)

		Total 3-Ptr Rebounds													
	Player		FG-FGA	FG-FGA	FT-FTA	Off	Def	Tot	PF	TP	Α	TO	Blk	Stl	Min
10	SKARA, David	f	4-6	0-2	2-2	2	3	5	3	10	- 1	2	0	0	28
25	PETERS, Alec	f	12-20	4-10	11-11	5	9	14	3	39	2	0	- 1	0	37
14	FERNANDEZ, Vashil	С	0-0	0-0	0-0	4	3	7	5	0	0	- 1	3	0	19
00	CARTER, Keith	g	1-11	1-8	4-4	0	1	- 1	1	7	7	0	- 1	2	33
02	WALKER, Tevonn	9	6-14	1-4	8-10	1	2	3	3	21	2	0	0	0	28
01	NICKERSON, E. Victor		0-1	0-1	2-2	0	0	0	1	2	0	- 1	0	- 1	5
03	JOSEPH, Max		0-0	0-0	0-0	0	0	0	0	0	0	0	0	0	1
05	WALKER, Darien		3-8	1-2	0-0	0	0	0	4	7	0	2	0	1	12
11	HAMMINK, Shane		1-3	0-1	0-0	1	4	5	2	2	2	2	0	0	13
23	ADEKOYA, Jubril		1-2	0-0	2-4	1	7	8	1	4	0	- 1	0	0	24
	Team					1	- 1	2				- 1			
	Totals		28-65	7-28	29-33	15	30	45	23	92	14	10	5	4	200
											Deadball tebounds				

#### Detroit 74 • 9-6 (3-1 HI )

			Total	3-Ptr		Re	boun	ds							
	Player		FG-FGA	FG-FGA	FT-FTA	Off	Def	Tot	PF	TP	Α	TO	Blk	Stl	Min
21	HOGAN, Jaleel	f	3-6	0-0	0-3	2	2	4	4	6	0	2	0	0	21
25	BLACKSHEAR, Gerald	f	2-2	0-0	0-0	2	4	6	2	4	0	0	2	0	23
01	WILSON, Anton	9	5-7	4-5	9-9	1	2	3	4	23	0	3	2	0	34
04	BRUNDIDGE, Carlton	g	3-8	0-0	2-2	2	3	5	4	8	0	0	0	0	26
23	MCFOLLEY, Josh	g	0-5	0-2	2-2	0	0	0	5	2	- 1	0	0	0	14
00	JENKINS, Chris		4-10	3-5	2-2	1	4	5	5	13	4	- 1	0	0	28
05	GRANT, Matthew		0-2	0-0	0-0	1	- 1	2	0	0	0	0	0	1	7
11	WILLIAMS, Jarod		1-1	0-0	0-0	0	0	0	0	2	0	2	0	0	6
15	FOSTER-SMITH, Aaron		0-0	0-0	0-0	0	0	0	0	0	0	0	0	0	6
35	BASS, Paris		5-18	0-1	6-12	2	8	10	4	16	3	4	- 1	0	35
	Team					1	_ 1	2							
	Totals		23-59	7-13	21-30	12	25	37	28	74	8	12	5	1	200
	FG % 1st Half: 10-31 32.3% IFG % 1st Half: 3-7 42.9% FT % 1st Half: 6-12 50.0%	21	d half: 4	i-28 46.4 i-6 66.3 i-18 83.3	7% Gar	me:	23-59 7-13 21-30	5	9.0% 3.8% 0.0%						Deadball ebounds 3

Officials: Tim Gattis (R), Kevin Mathis (U), Larry Martin (U) Technical fouls: Valparaiso-None. Detroit-MCFOLLEY, Josh.

Score by periods	1st	2nd	Total
Valparaiso	50	42	92
Detroit	29	45	74

## Official Basketball Box Score – Game Totals – Final Statistics UIC vs Valparaiso 01/02/16 1:00 p.m. at Valparaiso, Ind. (ARC) UIC 47 • 2-10 (0-1)

**Game #14** 

Saturday, Jan. 2, 2016

Valpo 75, UIC 47

Player DIXSON, Dikemi YOUNG, Najeal ODIASE, Tai BURNS, Paris WHITAKER, Lance THOMAS, Hassan THOMAS, Hassan KOLAWOLE, Michael TORRES, Julian HACKETT, Drew McGUIRE, Markese WIEGAND, Jake 18-50 2-8 9-13 11 23

FG % 1st Half: 8-28 28.6% 2nd half: 10-31 32.3% Game: 18-59 30.5% \$FG % 1st Half: 0-11 0.0% 2nd half: 2-7 28.6% Game: 2-8 25.0% FT % 1st Half: 4-5 80.0% 2nd half: 5-8 62.5% Game: 9-13 89.2%

#### Valparaiso 75 • 11-3 (1-0)

			Total	3-Ptr		Re	boun	ds							
**	Player		FG-FGA	FG-FGA	FT-FTA	Off	Def	Tot	PF	TP	Α	TO	Blk	Stl	Min
10	SKARA, David	f	2-4	1-2	4-7	0	2	2	1	9	0	2	- 1	0	22
25	PETERS, Alec	f	4-6	1-2	3-3	2	7	9	1	12	0	0	- 1	- 1	27
14	FERNANDEZ, Vashil	c	2-5	0-0	2-4	6	7	13	2	6	0	2	6	0	23
00	CARTER, Keith	g	5-8	3-5	2-2	0	3	3	1	15	4	2	0	3	30
02	WALKER, Tevonn	g	1-9	0-1	0-0	1	5	6	0	2	5	- 1	0	- 1	20
03	JOSEPH, Max		1-2	0-0	1-2	0	0	0	0	3	0	0	0	- 1	- 4
05	WALKER, Darien		4-9	1-4	2-2	0	- 1	- 1	2	11	- 1	0	0	0	25
11	HAMMINK, Shane		5-8	1-2	2-2	0	0	0	3	13	- 1	4	0	0	22
15	WILLIAMS, Lexus		0-0	0-0	1-2	0	0	0	2	- 1	0	0	0	0	- 4
22	DAVIDSON, Nick		0-0	0-0	0-0	0	0	0	0	0	0	0	0	0	2
23	ADEKOYA, Jubril		1-3	1-1	0-0	0	5	5	4	3	- 1	2	- 1	3	19
30	LEVINGSTON SIMON, C.		0-0	0-0	0-0	0	0	0	0	0	0	0	0	0	2
	Team					1	3	4				- 1			
Т	Totals		25-54	8-17	17-24	10	33	43	16	75	12	14	9	9	200
	FG % 1st Half: 11-27 40.7% 8FG % 1st Half: 4-10 40.0%			I-27 51.			25-54 8-17		6.3% 7.1%						Deadba
-	FT % 1st Half: 11-13 84.6%			-7 57. -11 54.			8-17 17-24		0.8%						3

Officials: Jeff Spedoske, Tyler Kumpf, Kendal Smith Technical fouls: UIC-None. Valparaiso-None.

Score by periods	1st	2nd	Total		In	Off	2nd
UIC	20	27	47	Points UIC	Paint 28	T/O	Chance
Valparaiso	37	38	75	VALPO	28 26	12	8

#### **Game #17** Thursday, Jan. 14, 2016 Valpo 68, Milwaukee 56

Official Basketball Box Score -- Game Totals -- Final Statistics Milwaukee vs Valparaiso 01/14/16 7:00 p.m. at Valparaiso, Ind. (ARC)

0.0	Player	FG-FGA	FG-FGA	FT-FTA	Off	Def	Tot	PF	TP	Α	TO	Blk	Stl	Min
23	PANOSKE, J.J. f	3-7	1-3	0-0	0	1	- 1	4	7	2	2	0	0	17
31	TIBY, Matt	5-13	3-5	2-2	2	9	11	2	15	2	- 1	0	0	35
34	ARIANS, Austin f	1-3	0-2	0-0	0	- 1	- 1	0	2	0	- 1	0	0	28
01	JOHNSON, Jordan	7-13	2-7	3-4	0	2	2	4	19	6	2	0	0	39
02	SPRINGS, Akeem	5-9	3-5	0-1	0	3	3	4	13	1	3	0	0	37
03	STULL, Brock	0-0	0-0	0-0	0	0	0	0	0	0	2	0	0	- 1
05	WICHMANN, Cody	0-1	0-1	0-0	0	1	- 1	2	0	0	0	0	0	6
11	McCLOUD, JayQuan	0-4	0-2	0-0	- 1	0	- 1	1	0	0	- 1	0	- 1	20
30	LYLE, J.R.	0-1	0-1	0-2	0	0	0	0	0	0	0	0	- 1	16
50	PRAHL, Brett	0-0	0-0	0-0	0	1	- 1	1	0	0	0	0	0	- 1
	Team				- 1	0	- 1							
	Totals	21-51	9-26	5-9	4	18	22	18	56	11	12	0	2	200

#### FG % 1st Half: 11-27 40.7% 2nd half: 10-24 41.7% Game: 21-51 41.2% 3FG % 1st Half: 6-18 33.3% 2nd half: 3-8 37.5% Game: 9-26 34.6% FT % 1st Half: 2-2 100.0% 2nd half: 3-7 42.9% Game: 5-9 55.6% Valparaiso 68 • 14-3 (4-0)

Player		FG-FGA	FG-FGA	FT-FTA	Off	Def	Tot	PF	TP	Α	TO	Blk	Stl	Min
SKARA, David	f	4-6	0-0	0-0	2	1	3	0	8	1	- 1	1	0	26
PETERS, Alec	f	3-10	1-4	0-2	- 1	8	9	3	7	2	3	0	1	34
FERNANDEZ, Vashil	с	6-7	0-0	2-3	4	5	9	3	14	0	- 1	2	0	26
CARTER, Keith	g	1-6	1-4	2-8	- 1	2	3	2	5	1	- 1	1	0	28
WALKER, Tevonn	g	5-10	1-3	0-0	- 1	5	6	3	11	3	3	0	2	33
NICKERSON, E. Victor		0-0	0-0	0-0	0	0	0	1	0	0	- 1	0	0	2
WALKER, Darien		2-4	2-3	0-0	- 1	2	3	0	6	1	0	0	2	14
HAMMINK, Shane		4-6	0-1	1-2	2	2	4	3	9	0	3	0	1	17
ADEKOYA, Jubril		3-7	0-1	2-2	4	2	6	1	8	1	- 1	0	0	20
Team					2	2	4							
Totals		28-56	5-16	7-17	18	29	47	16	68	9	14	4	6	200
FG % 1st Half: 3-8 37.5%	2r	d half: 2	-8 25.0	0% Gar	ne:	5-16	3	1.3%						Deadball ebounds 2
	SKÁRA, David PÉTERS, Alec FÉRNANDEZ, Vashil CARTER, Keith WALKER, Tevoron NICKERSON, E. Victor WALKER, Darien HAMMINK, Shane ADEKOYA, Jubril Team Totals FG % 1st Hat: 15-28 53.6%	SKARA, David 1 PETERS, Alec 1 FERNANDEZ, Vashil c CARTER, Keith 9 WALKER, Tevonn NICKERSON, E. Victor WALKER, Darien HAMMINK, Shane ADEKOYA, David Team 1 Te	SKARA, David   4-6     FEFERS, Alee   3-10     FERNANDEZ Vashil   6-7     CARTER, Kashin   9-1     WALKER, Terom   5-10     WALKER, Tolarian   2-4     HAMMINK, Shane   4-6     ADEKOYA, Jubril   3-7     Totals   28-56     Si ta Hatt. 15-38   33/9   24     Totals   27/9   14     Totals   27/9   14	SKARA, David	SKARA, David   1 4-6 0.0 0-0   PETERS, Albe   1 3-10 1-4 0-2   FERNANDEZ, Vashil   6-7 0-0 2-3   CARTER, Keith   9 1-6 1-4 2-8   WALKER, Tevorn   5-10 1-3 0-0   WALKER, Tevorn   2-6 2-2 0-0 0-0 0-0   WALKER, Darien   2-6 2-3 0-0 0-0 0-0 0-0   WALKER, Darien   2-6 2-3 0-0 0-0 0-0 0-0 0-0 0-0 0-0 0-0 0-0 0	SKARA David   4-6 0-0 0-0 2 PETERS, Also   1-3 1-0 1-4 0-2 1 PETERS Also   1-3 1-0 1-4 0-2 1 PETERS Also   1-3 1-4 0-2 1 PETERS Also   1-3 1-4 0-2	SKARA, David   4-6	SKARA, David	SKARA David   46 0.0 0.0 0.1 2 1 3 0 0 0 0 0 2 1 3 3 0 0 0 0 0 2 1 3 3 0 0 0 0 0 0 1 2 1 3 0 0 0 0 0 0 0 0 0 0 0 0 0 0 0 0 0 0	SKARA Dwid   4-6   0-0   0-0   2   1   3   0   8   PETERS, Also   1   3-10   1-4   0-2   1   3   0   8   PETERS, Also   1   3-10   1-4   0-2   1   3   9   3   7   FERNANDEC, Vashul   6   6-7   0-0   2-3   4   5   9   3   14   CARTER, Keith   9   1-6   1-4   2-8   1   2   3   2   5   6   WALKER, Tevorn   5-10   1-3   0-0   1   5   6   3   11   WALKER, Darism   2-4   2-3   0-0   1   2   3   2   5   6   WALKER, Darism   2-4   2-3   0-0   1   2   2   2   4   0   6   WALKER, Darism   2-4   2-5   0-0   1   2   2   2   2   4   1   6   WALKER, Darism   2-5   6-16   7-17   1   2-7   4   2   6   1   5   WALKER, Darism   2-5   6-16   7-17   1   2-7   4   7   6   WALKER, Darism   2-5   6-16   7-17   1   2-7   4   7   6   WALKER, Darism   2-5   6-16   7-17   1   2-7   4   7   6   WALKER, Darism   2-5   6-16   7-17   1   2-7   4   7   6   WALKER, Darism   2-5   6-16   7-17   1   2-7   4   7   6   WALKER, Darism   2-5   6-16   7-17   1   2-7   4   WALKER, Darism   2-5   6-7   7-7   1   2-7   4   WALKER, Darism   2-5   6-7   7-7   1   2-7   4   WALKER, Darism   2-5   7-7   4   WALKER, Dar	SKARA, David 1 4-6 0-0 0-0 2 1 3 0 8 1 7 1 1 1 1 1 1 1 1 1 1 1 1 1 1 1 1 1	SKARA David   46 00 00 2 1 3 0 6 1 1 PETERS, Also   1 1 1 4 02 1 8 8 9 3 7 2 1	SKARA David   4-6   0-0   0-0   2   1   3   0   8   1   1   1   1   1   1   1   1   1	SKARA, David







**Contact: AARON LEAVITT** Aaron.Leavitt@valpo.edu

Office: 219.464.6953 Cell: 219.476.6680 www.valpoathletics.com Valpo Sports Media Relations Athletics-Recreation Center 1009 Union Street Valparaiso IN 46383

**Game #20** 

Friday, Jan. 22, 2016

Wright State 73, Valpo 62

FG-FGA FG-FGA FT-FTA Off Def Tot PF

22-61 10-28 8-11 14 FG % 1st Half: 10-26 38.5% 2nd half: 12-35 34.3% Game: 22-61 38.1% 3FG % 1st Half: 5-14 35.7% 2nd half: 5-14 35.7% Game: 10-28 35.7% FT % 1st Half: 0-0 0.0% 2nd half: 8-11 72.7% Game: 8-11 72.7%

22-49 8-17 21-29 4 27 31 17

FG % 1st Half: 8-26 30.8% 2nd half: 14-23 60.9% Game: 22-49 44.9% 32 2nd half: 5-8 62.5% Game: 8-17 47.1% FT % 1st Half: 3-7 42.9% 2nd half: 18-22 81.8% Game: 21-29 72.4%

4 200

Official Basketball Box Score – Game Totals – Final Statistics Valparaiso vs Wright State 1/22/16 7:00 PM EST at Wright State Nutter Center

Valparaiso 62 • 16-4, 6-1 HL

FERNANDEZ, Vashil CARTER, Keith WALKER, Tevonn NICKERSON, E. Victor

Wright State 73 • 12-8, 6-1 HL

Player
KARENA, Michael
HUGHES, Mark
BENZINGER, Grant
ALSTORK, Mark

### **Game #18** Saturday, Jan. 16, 2016 Valpo 85, Green Bay 70

Official Basketball Box Score — Game Totals — Final Statistics Green Bay vs Valparaiso 01/16/16 7:00 p.m. at Valparaiso, Ind. (ARC)

			Total	3-Ptr		Re	boun	ds							
м	Player		FG-FGA	FG-FGA	FT-FTA	Off	Def	Tot	PF	TP	Α	TO	Blk	Stl	Min
45	LOWE, Kenneth	f	1-8	0-0	0-0	3	3	6	5	2	1	3	1	0	25
13	SMALL, Khalil	g	1-8	0-3	1-2	-1	0	- 1	4	3	- 1	- 1	0	0	25
14	FOUSE, Jordan	g	6-14	2-6	0-0	3	3	6	3	14	4	3	2	2	32
2	LOVE, Carrington	g	9-20	3-11	1-7	-1	- 1	2	4	22	2	2	0	4	36
4	COOPER, Charles	g	3-12	1-2	15-19	4	4	8	4	22	0	1	0	4	31
1	KANTER, Kerem		0-1	0-0	0-0	0	0	0	0	0	0	0	0	0	1
2	BOTZ, Turner		1-4	0-1	0-0	3	2	5	3	2	- 1	0	0	0	27
1	BROWN, Anthony		1-1	1-1	0-0	0	2	2	1	3	0	- 1	0	-1	11
3	HURDLE, Jamar		1-2	0-0	0-0	0	- 1	1	4	2	0	0	0	0	7
2	FINDLAY, Tevin		0-1	0-0	0-0	0	0	0	0	0	0	0	0	0	5
	Team					- 1	3	4							
_	Totals		23-71	7-24	17-28	16	19	35	28	70	9	11	3	11	200

3FG % 1st Half:	3-8	37.5%	2nd half:	4-16	25.0%	Game:	7-24	29.2%	
FT % 1st Half:	7-12	58.3%	2nd half:	10-16	62.5%	Game:	17-28	60.7%	

**	Player		FG-FGA	FG-FGA	FT-FTA	Off	Def	Tot	PF	TP	Α	TO	Blk	Stl	Min
10	SKARA, David	f	3-8	0-3	3-3	0	1	1	2	9	0	3	0	1	20
25	PETERS, Alec	f	6-10	3-5	6-8	5	8	13	2	21	2	4	0	-1	35
14	FERNANDEZ, Vashil	О	6-7	0-0	1-2	3	8	11	2	13	- 1	- 1	5	0	29
00	CARTER, Keith	g	2-4	0-2	4-6	0	2	2	5	8	4	2	1	-1	25
02	WALKER, Tevonn	я	1-6	0-3	0-2	2	- 1	3	4	2	2	5	0	1	24
01	NICKERSON, E. Victor		1-5	0-1	2-2	0	- 1	- 1	1	4	1	- 1	0	0	11
05	WALKER, Darien		2-7	1-3	5-6	2	7	9	3	10	2	1	0	1	23
11	HAMMINK, Shane		4-5	0-0	4-5	0	3	3	4	12	1	2	1	-1	19
23	ADEKOYA, Jubril		2-4	1-1	1-2	- 1	4	5	0	6	2	0	0	0	14
	Team					1	3	4							
	Totals		27-56	5-18	26-36	14	38	52	23	85	15	19	7	6	200
3	FG % 1st Half: 12-33 36.4% FG % 1st Half: 1-12 8.3% FT % 1st Half: 8-14 57.1%	21	nd half: 4	i-23 65.: i-6 66.: i-22 81.:	7% Ga	me:	27-56 5-18 26-36	2	8.2% 7.8% 2.2%						Deadball tebounds 6

**Game #21** 

Sunday, Jan. 24, 2016

Valpo 71, Northern Kentucky 46

Score by periods	1st	2nd	Total
Green Bay	28	42	70
Valparaiso	33	52	85
	•	•	

Last FG - GB 2nd-00:48, VALPO 2nd-01:05. Largest lead - GB by 3 1st-08:59, VALPO by 17 2nd-01:55. GB led for 05:07 VALPO led for 30:38, Game, was tied for 04:20.

Official Basketball Box Score – Game Totals – Final Statistics Valparaiso vs Northern Kentucky 01/24/16 1:00 PM at Highland Heights, Ky

Valparaiso 71 • 17-4, 7-1 HL

Player

10 SKARA David

4 FERNANDEZ, Vashil

25 PETERS, Alee

26 CARTER, Keith

27 WALKER, Tevonn

10 JOSEPH, Max

27 WALKER, Darien

28 WALKER, Darien

39 WALKER, Darien

30 JUSEPH, Max

30 WALKER, Darien

30 JUSEPH, Max

31 HAMMINK, Shane

4 WALKER, Darien

30 WALKER, Darien

31 JUSEPH, Max

32 WALKER, Darien

4 JUSEPH, Max

4 JUSEPH, Max

5 WALKER, Darien

5 WILLIAMS, LEXUS

5 JAVISSON, Nick

	In	Off	2nd	Fast	
Points	Paint	T/O	Chance	Break	Bench
GB	28	17	22	2	7
VALPO	42	12	13	14	32

## Monday, Jan. 18, 2016 Valpo 96, Youngstown State 65

**Game #19** 

Official Basketball Box Score -- Game Totals -- Final Statistics Valparaiso vs Youngstown State

01/18/16	7:02	p.m.	at	Beegniy	Center -	roungstown,	U

			Total	3-Ptr		Re	boun	ds .							
	Player		FG-FGA	FG-FGA	FT-FTA	Off	Def	Tot	PF	TP	Α	TO	Blk	Stl	Mi
0	SKARA, David	f	2-6	0-2	0-0	4	2	6	2	4	3	0	0	- 1	18
5	PETERS, Alec	f	7-11	4-4	0-0	1	2	3	2	18	2	0	0	0	1
4	FERNANDEZ, Vashil	С	4-7	0-0	2-2	6	6	12	3	10	- 1	2	3	0	2
00	CARTER, Keith	9	3-7	0-3	1-1	0	2	2	0	7	2	- 1	0	0	18
2	WALKER, Tevonn	g	2-9	0-4	0-0	4	5	9	1	4	3	0	0	3	- 18
11	NICKERSON, E. Victor		3-8	1-3	1-2	0	4	4	3	8	0	- 1	0	0	2
13	JOSEPH, Max		0-2	0-1	2-2	1	0	1	2	2	2	- 1	0	- 1	12
05	WALKER, Darien		6-9	4-5	2-2	1	2	3	2	18	1	0	0	0	2
11	HAMMINK, Shane		1-2	0-1	4-4	0	2	2	1	6	0	- 1	0	- 1	- 16
15	WILLIAMS, Lexus		1-4	0-2	0-0	1	2	3	3	2	0	- 1	0	0	- 9
22	DAVIDSON, Nick		1-2	1-2	2-2	0	0	0	0	5	0	0	0	0	- 1
23	ADEKOYA, Jubril		4-5	0-0	4-4	1	0	1	1	12	0	2	0	1	18
80	LEVINGSTON SIMON, C.		0-0	0-0	0-0	0	- 1	- 1	0	0	0	0	0	0	
	Team					2	2	4							
	Totals		34-72	10-27	18-19	21	30	51	20	96	14	9	3	7	201

FG % 1st Half: 3FG % 1st Half: FT % 1st Half:	7-15	46.7%	2nd half:	3-12	25.0%	Game:	10-27	47.2% 37.0% 94.7%		Dea Rebo

	Today Storm State So 1 15, 2 5 112														
			Total	3-Ptr		Re	boun	ds							
44	Player		FG-FGA	FG-FGA	FT-FTA	Off	Def	Tot	PF	TP	Α	TO	Blk	Sti	Min
00	Donlan, Matt	f	2-5	1-2	0-0	0	2	2	1	5	2	- 1	0	0	28
32	Kaufman, Jorden	С	0-4	0-0	0-0	2	0	2	4	0	- 1	2	0	0	10
23	Santiago, Francisco	g	3-8	0-1	0-0	0	- 1	- 1	0	6	2	- 1	0	0	29
24	Morse, Cameron	g	10-16	2-5	1-1	0	- 1	- 1	0	23	- 1	2	0	0	37
25	Andrews, Jordan	g	4-10	2-4	2-5	1	- 1	2	4	12	0	- 1	0	0	30
02	Haygood, Devin		0-1	0-0	2-2	0	- 1	- 1	4	2	0	0	1	- 1	9
10	Strollo, Ryan		0-0	0-0	0-0	0	0	0	0	0	0	0	0	0	3
11	Davis, Latin		2-4	1-2	1-1	0	2	2	1	6	0	- 1	0	0	11
15	Frantz, Brett		0-5	0-5	0-0	0	2	2	2	0	2	- 1	0	2	22
33	Nickels, Bryce		3-5	0-0	5-8	- 1	4	5	1	11	0	0	1	0	21
	Team					0	2	2							
	Totals		24-58	6-19	11-17	4	16	20	17	65	8	9	2	3	200
3	FG % 1st Half: 11-28 39.3% FG % 1st Half: 2-9 22.2% FT % 1st Half: 4-7 57.1%	21	nd half: 4	1-30 43.: -10 40.: -10 70.:	0% Gar	ne:	24-58 6-19 11-17	3	1.4% 1.6% 4.7%						Deadbal Sebound 5,1

Officials: Joe DeRosa, Kipp Kissinger, Brocks Wells Technical fouls: Valparaiso-None. Youngstown State-None. Attendance: 17/13

Youngstown State 65 • 7-13, 2-5 HL

Points VALPO YSU	In Paint 40 30	Off T/O 14 9	2nd Chance 23 3	Fast Break 8 9	Bench 53 19
			0 times. ed - 0 time	s.	

## **Game #22** Thursday, Jan. 28, 2016 Valpo 77, Cleveland State 52

Cleveland State 52 • 7-15 (2-7)

Valparaiso 77 • 18-4 (8-1)

Total	3-Ptr		Re	boun	ds							
FG-FGA	FG-FGA	FT-FTA	Off	Def	Tot	PF	TP	Α	TO	Blk	Stl	Min
1-5	1-2	0-0	2	2	4	0	3	3	0	0	0	25
1-3	0-0	2-2	6	5	11	3	4	0	- 1	1	- 1	24
4-10	2-6	2-2	2	3	5	4	12	- 1	- 1	1	- 1	26
5-8	4-5	2-4	0	6	6	0	16	2	4	0	0	23
3-9	0-3	4-4	- 1	3	4	2	10	3	2	0	2	17
0-1	0-0	4-6	-1	2	3	2	4	1	0	0	- 1	13
0-0	0-0	0-0	0	0	0	0	0	0	0	0	0	2
2-9	0-4	0-0	0	2	2	2	4	2	- 1	0	- 1	18
5-8	0-2	4-5	2	0	2	0	14	- 1	0	1	0	21
0-0	0-0	0-0	0	- 1	- 1	0	0	0	0	0	0	2
0-0	0-0	0-0	0	0	0	0	0	0	0	0	0	2
2-4	0-0	0-0	0	- 1	- 1	3	4	1	3	2	- 1	25
0-0	0-0	0-0	0	0	0	1	0	0	0	0	0	2
			1	3	4							
23-57	7-22	18-23	15	28	43	17	71	14	12	5	7	200
d half- 1/	.33 42	694 Ga	me:	22,57		0.4%						Dearball

FG % 1st Half:	9-24	37.5%	2nd half:	14-33	42.4%	Game:	23-57	40.4%	
3FG % 1st Half:	4-11	36.4%	2nd half:	3-11	27.3%	Game:	7-22	31.8%	
FT % 1st Half:	12-14	85.7%	2nd half:	6-9	66.7%	Game:	18-23	78.3%	
Northern Kenti	ıcky 4	5 • 7-12,	3-5 HL						

			Total	3-Ptr		Re	boun	ds							
**	Player		FG-FGA	FG-FGA	FT-FTA	Off	Def	Tot	PF	TP	Α	TO	Blk	Stl	Min
01		f	0-4	0-0	3-4	0	3	3	2	3	0	1	0	1	19
21	BILLUPS, Jalen	f	7-15	0-0	3-3	4	4	8	1	17	1	4	1	- 1	25
03	WHITE, Tyler	g	1-8	1-7	1-2	0	2	2	1	4	2	2	0	0	31
11	HOLLAND II, Lavone	g	4-9	2-3	0-1	0	0	0	3	10	2	2	0	- 1	26
25	MURRAY, Cole	g	0-1	0-1	0-0	0	4	4	2	0	- 1	0	1	0	22
13	GILLIS, Brennan		0-1	0-1	2-2	1	0	- 1	1	2	1	- 1	0	0	9
20	GIESLER, Jake		0-1	0-0	0-0	- 1	- 1	2	2	0	0	0	0	0	10
22	ROSENWINKEL, Matt		0-1	0-1	0-0	0	0	0	1	0	0	0	0	0	12
23	JOHNSON, Todd		0-0	0-0	0-0	0	0	0	1	0	0	- 1	0	- 1	9
34	MCDONALD, Drew		2-9	0-0	3-4	3	3	6	1	7	2	3	0	0	26
44	DANOS, Dean		1-2	1-2	0-0	0	- 1	- 1	2	3	0	0	0	0	11
	Team					0	0	0				- 1			
	Totals		15-51	4-15	12-16	9	18	27	17	46	9	15	2	4	200
	3FG % 1st Half: 3-11 27.3%	2r	nd half: 1	-20 30.1 -4 25.1 -13 84.1	0% Ga	me:	15-51 4-15 12-16	2	9.4% 6.7% 5.0%						Deadball Rebounds 2,1

als: Jeff Spedoske, Glenn Mayborg, Archibald Whaley nical fouls: Valparaiso-None. Northern Kentucky-None.

		2nd	Total	
Valparaiso	34	37	71	Poin VAL
Northern Kentucky	22	24	46	NKU

Points	In Paint	T/O	2nd Chance	Fast Break	Bench
VALPO	28	18	8	6	26
NKU	18	6	8	0	12

## Official Basketball Box Score – Game Totals – Final Statistics Cleveland State vs Valparaiso 01/28/16 7:00 p.m. at Valparaiso, Ind. (ARC)

			Total	3-Ptr		Re	boun	ds							
**	Player		FG-FGA	FG-FGA	FT-FTA	Off	Def	Tot	PF	TP	Α	TO	Blk	Stl	Min
05	BLOUNT, Jibri	f	1-2	0-0	1-2	- 1	2	3	3	3	1	1	- 1	0	17
33	FLANNIGAN, Demonte	f	5-12	0-0	0-0	0	- 1	- 1	3	10	0	- 1	- 1	0	24
03	EDWARDS, Rob	g	4-8	1-3	4-7	0	0	0	4	13	- 1	5	0	1	34
04	CARPENTER, Kenny	9	4-7	1-2	1-2	0	3	3	0	10	2	2	- 1	2	32
11	HALES, Terrell	9	0-1	0-0	0-2	0	3	3	- 1	0	0	3	0	2	17
00	SLOAN, Derek		1-1	0-0	1-2	0	3	3	- 1	3	2	0	- 1	0	13
13	JANSSEN, Jonathan		0-0	0-0	0-0	0	0	0	0	0	0	0	0	0	3
21	HASBARGEN, Tim		1-2	1-2	0-0	0	0	0	3	3	0	- 1	0	0	17
31	MAXWELL, Nelson		0-4	0-1	3-4	- 1	0	- 1	3	3	0	0	0	1	14
32	SCALES, Aaron		0-1	0-0	2-2	0	0	0	2	2	0	0	- 1	0	6
34	ROGERS, Jeron		0-0	0-0	0-0	0	0	0	0	0	0	- 1	0	0	8
41	ZOLLO, Vinny		2-6	0-2	1-2	0	2	2	2	5	0	- 1	0	0	15
	Team					3	3	6							
_	Totals		18-44	3-10	13-23	5	17	22	22	52	6	15	5	6	200
	FG % 1st Half: 8-22 36.4%	2r	d half: 10	-22 45.	5% Ga	me:	18-44	- 4	0.9%						Deadball
	IFG % 1st Half: 1-4 25.0%			-6 33.		me:	3-10		0.0%					F	tebounds
	FT % 1st Half: 6-9 66.7%	2r	nd half: 7-	14 50.	0% Ga	me:	13-23	5	6.5%						6

V CI	iparaiso // - 10-4 (0-1)														
			Total	3-Ptr		Re	boun	ds							
**	Player		FG-FGA	FG-FGA	FT-FTA	Off	Def	Tot	PF	TP	Α	TO	Blk	Stl	Min
10	SKARA, David	f	4-7	1-4	1-2	3	0	3	1	10	2	5	0	0	20
25	PETERS, Alec	f	7-12	4-8	0-0	2	4	6	1	18	- 1	3	0	- 1	29
14	FERNANDEZ, Vashil	С	4-6	0-0	0-2	3	5	8	3	8	0	0	5	0	26
00	CARTER, Keith	g	2-5	1-3	2-2	0	5	5	0	7	7	1	0	- 1	24
02	WALKER, Tevonn	9	1-6	1-2	0-0	- 1	0	- 1	5	3	- 1	- 1	0	0	16
01	NICKERSON, E. Victor		0-1	0-0	0-0	0	0	0	4	0	3	3	- 1	- 1	14
03	JOSEPH, Max		0-0	0-0	1-2	- 1	- 1	2	- 1	- 1	0	0	0	- 1	5
05	WALKER, Darien		3-7	1-3	0-0	- 1	3	- 4	- 1	7	- 1	0	0	0	19
11	HAMMINK, Shane		4-6	2-2	0-0	0	2	2	- 1	10	3	- 1	0	1	20
15	WILLIAMS, Lexus		1-2	0-1	0-0	0	0	0	0	2	0	0	0	0	4
22	DAVIDSON, Nick		0-0	0-0	2-2	0	0	0	0	2	0	0	0	0	3
23	ADEKOYA, Jubril		2-5	1-1	2-4	2	3	5	- 1	7	- 1	0	0	1	18
30	LEVINGSTON SIMON, C.		1-1	0-0	0-0	0	0	0	- 1	2	0	0	0	0	2
	Team					3	2	5							
	Totals		29-58	11-24	8-14	16	25	41	19	77	19	14	6	6	200
	FG % 1st Half: 14-30 46.7% FG % 1st Half: 6-13 46.2% FT % 1st Half: 2-6 33.3%	2r	nd half: 5	5-28 53. -11 45. 3-8 75.	5% Gar	me:	29-58 11-24 8-14	- 4	0.0% 5.8% 7.1%						Deadball lebounds 2
	1 1 /4 104 1 mar. 2°0 33.370	21	no reset.	/ /0.	v~ Gai	HERAL.	0.14	- 0	1.170						

Score by periods	1st	2nd	Total		In	Off	2nd	F
Cleveland State	23	29	52	Points	Paint	T/O	Chance	Br
Valparaiso	36	41	77	VALPO	22 36	12	20	
ast FG - CSU 2nd-06:40, VALPO 2n argest lead - CSU by 2 1st-19:24, Vi CSU led for 00:53. VALPO led for 37:	LPO by 2						-1 time. ged - 1 time	t.

### **Game #23** Saturday, Jan. 30, 2016 Valpo 97, Youngstown State 68

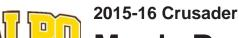
Official Basketball Box Score -- Game Totals -- Final Statistics Youngstown State vs Valparaiso 01/30/16 7:00 p.m. at Valparaiso, Ind. (ARC)

			Total	3-Ptr		Rel	boun	ds							
0.0	Player		FG-FGA	FG-FGA	FT-FTA	Off	Def	Tot	PF	TP	Α	TO	Blk	Stl	Min
00	Donlan, Matt	f	2-7	2-5	6-6	0	2	2	2	12	- 1	0	0	- 1	34
32	Kaufman, Jorden	С	2-5	0-0	2-3	1	2	3	4	6	0	0	- 1	0	15
12	Morse, Cameron	9	8-15	2-5	9-10	0	3	3	0	27	2	2	0	0	36
23	Santiago, Francisco	g	2-3	0-1	0-2	0	0	0	3	4	0	2	0	0	16
25	Andrews, Jordan	g	1-7	1-4	4-4	1	5	6	4	7	- 1	2	0	0	23
02	Haygood, Devin		0-0	0-0	2-4	0	0	0	2	2	0	0	0	0	6
10	Strollo, Ryan		1-1	1-1	0-0	0	0	0	0	3	0	0	0	0	3
11	Davis, Latin		1-6	0-1	0-0	2	1	3	2	2	3	0	0	- 1	27
14	Warford, Tyler		0-0	0-0	0-0	0	0	0	0	0	0	0	0	0	2
15	Frantz, Brett		0-2	0-2	3-4	0	1	- 1	1	3	0	2	0	- 1	15
33	Nickels, Bryce		1-8	0-0	0-2	0	5	5	3	2	- 1	0	- 1	0	23
	Team					1	2	3							
	Totals		18-54	6-19	26-35	5	21	26	21	68	8	8	2	3	200
	FG % 1st Half: 8-27 29.6%	21	nd half: 10	1-27 37	0% Gar	me:	18-54	30	3.3%						Deadba
3	FG % 1st Half: 4-11 36.4%	21		-8 25			6-19		1.6%					F	Rebound
	FT % 1st Half: 12-14 85.7%	21	nd half: 14	I-21 66.	7% Gar	me: 3	26-35	7	4.3%						3

			Total	3-Ptr		Re	boun	ds							
**	Player		FG-FGA	FG-FGA	FT-FTA	Off	Def	Tot	PF	TP	A	TO	Blk	Sti	Min
10	SKARA, David	f	1-6	0-1	1-1	1	3	4	5	3	3	1	0	-1	17
25	PETERS, Alec	f	7-10	1-3	3-3	3	4	7	3	18	0	- 1	0	- 1	21
14	FERNANDEZ, Vashil	c	5-8	0-0	1-5	3	10	13	2	11	0	0	2	0	23
00	CARTER, Keith	9	5-9	2-4	1-1	0	4	4	2	13	3	0	0	0	19
02	WALKER, Tevonn	g	3-5	0-1	1-2	0	4	4	3	7	3	0	0	- 1	22
01	NICKERSON, E. Victor		1-2	0-0	0-0	0	2	2	2	2	5	- 1	0	- 1	13
03	JOSEPH, Max		1-3	0-1	4-5	0	0	0	1	6	0	- 1	0	- 1	9
05	WALKER, Darien		2-4	2-2	2-2	0	3	3	4	8	-1	4	0	0	24
11	HAMMINK, Shane		2-4	0-0	4-4	0	0	0	1	8	- 1	- 1	0	0	18
15	WILLIAMS, Lexus		0-1	0-0	0-0	0	0	0	0	0	0	0	0	0	5
22	DAVIDSON, Nick		1-2	1-2	2-2	0	- 1	- 1	2	5	0	- 1	0	0	4
23	ADEKOYA, Jubril		6-8	3-4	1-1	2	2	4	1	16	2	- 1	0	0	22
30	LEVINGSTON SIMON, C.		0-0	0-0	0-0	1	1	2	1	0	1	0	0	0	3
	Team					0	3	3							
	Totals		34-62	9-18	20-26	10	37	47	27	97	19	11	2	5	200
3	FG % 1st Half: 21-36 58.3% FG % 1st Half: 4-8 50.0% FT % 1st Half: 8-8 100.0%	2r	d half: 5	-26 50. 10 50. -18 66.	0% Ga	me:	34-62 9-18 20-26	5	4.8% 0.0% 6.9%						Deadball lebounds 3

Score by periods	1st	2nd	Total
Youngstown State	32	36	68
Valparaiso	54	43	97







**Contact: AARON LEAVITT** Aaron.Leavitt@valpo.edu

Office: 219.464.6953 Cell: 219.476.6680 www.valpoathletics.com Valpo Sports Media Relations Athletics-Recreation Center 1009 Union Street Valparaiso IN 46383

### **Game #24** Saturday, Feb. 6, 2016 Valpo 73, UIC 55

Official Basketball Box Score -- Game Totals -- Final Statistics Valparaiso vs UIC 02/06/16 3:05 p.m. at Chicago, III. (UIC Pavilion)

			Total	3-Ptr		Re	boun	ds							
**	Player		FG-FGA	FG-FGA	FT-FTA	Off	Def	Tot	PF	TP	Α	TO	Blk	Stl	Min
10	SKARA, David	f	2-8	1-3	0-0	0	2	2	5	5	1	1	0	0	17
14	FERNANDEZ, Vashil	f	3-6	0-0	2-4	5	4	9	4	8	0	- 1	6	0	27
25	PETERS, Alec	f	5-12	2-6	3-4	3	4	7	1	15	0	- 1	0	- 1	32
0	CARTER, Keith	g	2-5	2-4	0-0	1	1	2	5	6	8	- 1	0	5	26
2	WALKER, Tevonn	g	3-8	0-3	2-5	2	- 1	3	3	8	- 1	0	0	0	20
1	NICKERSON, E. Victor		1-3	0-0	0-0	1	-1	2	1	2	3	2	0	0	11
11	HAMMINK, Shane		2-5	0-2	2-2	0	4	4	0	6	3	2	0	0	23
23	ADEKOYA, Jubril		5-9	1-2	0-0	-1	5	6	5	11	2	- 1	0	- 1	19
3	JOSEPH, Max		0-0	0-0	0-0	0	0	0	0	0	0	0	0	0	- 1
5	WALKER, Darien		5-9	1-3	1-2	-1	4	5	0	12	2	- 1	0	- 1	24
	Team					6	2	8				- 1			
	Totals		28-65	7-23	10-17	20	28	48	24	73	20	11	6	8	200
	FG % 1st Half: 16-38 42.1% FG % 1st Half: 6-18 33.3%			-27 44. -5 20.			28-65 7-23		3.1% 0.4%						Deadball

#### UIC 55 • 3-19 (1-10HL)

			Total	3-Ptr		Re	boun	ds							
**	Player		FG-FGA	FG-FGA	FT-FTA	Off	Def	Tot	PF	TP	Α	TO	Blk	Stl	Min
10	DIXSON, Dikembe	f	7-23	0-4	4-8	3	4	7	4	18	0	2	0	2	39
23	YOUNG, Najeal	f	1-6	0-0	2-2	3	3	6	2	4	- 1	0	0	2	35
21	ODIASE, Tai	С	4-5	0-0	2-8	3	- 1	4	2	10	0	2	2	0	27
4	WHITAKER, Lance	g	1-5	0-3	1-4	0	4	4	4	3	5	-1	0	0	38
5	KOLAWOLE, Michael	g	5-11	1-5	5-6	2	- 1	3	2	16	0	3	0	0	31
15	TORRES, Julian		0-1	0-0	1-2	-1	0	- 1	3	1	- 1	0	1	- 1	12
34	McGUIRE, Markese		1-4	1-3	0-0	0	0	0	1	3	- 1	1	0	0	11
40	WIEGAND, Jake		0-3	0-0	0-2	-1	2	3	2	0	0	2	0	0	7
	Team					7	6	13							
	Totals		19-58	2-15	15-32	20	21	41	20	55	8	11	3	5	200
	FG % 1st Half: 7-28 25.0% FG % 1st Half: 0-8 0.0% FT % 1st Half: 7-18 38.9%	2r	nd half: 2	2-30 40.0 2-7 28.0 -14 57.0	5% Ga	me:	19-58 2-15 15-32	- 1	2.8% 3.3% 6.9%						Deadball debounds 8

Officials: Michael Brya, Nate Bemis, Tyler Kumpf Technical fouls: Valparaiso-None. UIC-None. Attendance: 4445

Score by periods	1st	2nd	Total
Valparaiso	41	32	73
UIC	21	34	55



## **Game #25** Thursday, Feb. 11, 2016 Valpo 64, Northern Kentucky 52

Official Basketball Box Score – Game Totals – Final Statistics Northern Kentucky vs Valparaiso 02/11/16 7:00 p.m. at Valparaiso, Ind. (ARC)

#### Northern Kentucky 52 • 9-15 (5-8)

			TOTAL	3-PU			boun	us .							
**	Player		FG-FGA	FG-FGA	FT-FTA	Off	Def	Tot	PF	TP	Α	TO	Blk	Stl	Min
01	GARNETT, Jordan	f	3-5	1-1	0-0	0	4	4	0	7	1	0	0	1	23
21	BILLUPS, Jalen	f	1-8	0-0	3-6	2	4	6	2	5	1	2	- 1	0	22
03	WHITE, Tyler	9	3-8	1-3	0-0	0	0	0	- 1	7	3	5	0	2	30
25	MURRAY, Cole	g	1-3	1-3	0-0	0	1	- 1	0	3	-1	0	0	0	11
44	DANOS, Dean	я	2-3	2-2	1-3	0	1	- 1	3	7	- 1	3	0	1	25
04	COLE, Deontae		1-3	1-3	0-0	0	2	2	0	3	0	0	- 1	0	13
13	GILLIS, Brennan		0-0	0-0	0-0	0	0	0	0	0	0	2	0	0	8
20	GIESLER, Jake		2-4	0-0	0-1	1	0	1	0	4	0	0	0	0	11
22	ROSENWINKEL, Matt		0-0	0-0	0-0	0	0	0	0	0	0	0	0	0	8
23	JOHNSON, Todd		4-9	1-5	0-0	1	3	4	0	9	-1	1	1	0	19
34	MCDONALD, Drew		3-6	1-2	0-0	1	7	8	- 1	7	2	1	0	1	30
	Team					0	- 1	1				1			
	Totals		20-49	8-19	4-10	5	23	28	7	52	10	15	3	5	200
:	FG % 1st Half: 7-22 31.8% FG % 1st Half: 5-11 45.5% FT % 1st Half: 1-3 33.3%	21	nd half: 3	1-27 48.1 1-8 37.1 1-7 42.1	5% Gar	me:	20-49 8-19 4-10	43	0.8% 2.1% 0.0%						Deadball lebounds 3,2

**	Player		FG-FGA	FG-FGA	FT-FTA	Off	Def	Tot	PF	TP	Α	TO	Blk	Stl	Min
10	SKARA, David	f	1-5	1-3	0-0	0	2	2	0	3	2	1	0	0	21
25	PETERS, Alec	f	3-11	1-4	2-2	2	7	9	3	9	0	2	0	1	29
14	FERNANDEZ, Vashil	С	0-4	0-0	0-0	2	4	6	2	0	0	2	6	1	26
00	CARTER, Keith	9	6-10	4-6	0-0	0	- 1	- 1	2	16	- 1	1	0	1	23
02	WALKER, Tevonn	9	2-4	1-3	1-2	- 1	- 1	2	0	6	0	2	0	1	23
01	NICKERSON, E. Victor		1-5	0-1	0-0	0	- 1	- 1	4	2	- 1	2	0	0	14
05	WALKER, Darien		5-12	2-4	0-0	2	3	5	0	12	2	0	0	0	20
11	HAMMINK, Shane		5-6	2-3	0-0	0	- 1	- 1	0	12	5	2	0	0	23
23	ADEKOYA, Jubril		2-3	0-0	0-0	3	5	8	3	4	5	2	0	4	21
	Team					- 1	- 1	2							
	Totals		25-60	11-24	3-4	11	26	37	14	64	16	14	6	8	200
	FG % 1st Half: 15-31 48.4%	2r	nd half: 10	-29 34.5		me:	25-60		1.7%						Deadball
3	FG % 1st Half: 6-12 50.0%	2r	nd half: 5-	12 41.3		me:	11-24		5.8%					F	tebounds
															0.1

Officials: James Breeding, Michael Roberts, Bryan Anslinger Technical fouls: Northern Kentucky-None. Valparaiso-None. Attendance: 2312

Score by periods	1st	2nd	Total
Northern Kentucky	20	32	52
Valparaiso	38	26	64

## | In Off 2nd Fast | Points Paint T/IO Chance Break Bench NKU 20 16 4 8 23 | VALPO 26 16 14 8 30 |

### Game #26 Saturday, Feb. 13, 2016 Wright State 61, Valpo 59

Official Basketball Box Score – Game Totals – Final Statistics Wright State vs Valparaiso 02/13/16 7:00 p.m. at Valparaiso, Ind. (ARC)

#### Wright State 61 • 16-11 (10-4)

		Total	3-Ptr		Ret	boun	ds							
84	Player	FG-FGA	FG-FGA	FT-FTA	Off	Def	Tot	PF	TP	Α	TO	Blk	Stl	Min
11	YOHO, JT f	4-8	1-3	2-2	0	3	3	1	11	3	3	0	- 1	40-
14	KARENA, Michael	3-8	0-0	4-4	0	3	3	4	10	0	3	- 1	0	28
10	BENZINGER, Grant g	2-4	1-1	0-0	0	3	3	4	5	0	- 1	0	0	33
23	ALSTORK, Mark g	4-8	2-4	2-6	0	7	7	3	12	- 1	4	0	- 1	34
33	THOMASSON, Joe	5-6	1-2	3-4	1	2	3	5	14	4	2	0	0	35
00		0-1	0-0	0-0	0	0	0	1	0	0	0	0	- 1	12
0.0	MITCHELL, Justin	0-1	0-0	0-0	1	0	1	1	0	0	0	0	0	5
10	MINNIS, Biggie	4-9	1-1	0-0	2	- 1	3	2	9	- 1	- 1	0	- 1	13
	Team				0	2	2							
	Totals	22-45	6-11	11-16	4	21	25	21	61	9	14	1	4	200
	3FG % 1st Half: 4-7 57.1% 2	nd half:	0-22 45. 2-4 50. 6-8 75.	0% Ga	me:	22-45 6-11 11-16	5	8.9% 4.5% 8.8%						Deadbal Rebound 4

#### Valparaiso 59 • 21-5 (11-2)

			Total	3-Ptr		Re	boun	ds							
**	Player		FG-FGA	FG-FGA	FT-FTA	Off	Def	Tot	PF	TP	Α	TO	Blk	Stl	Min
10	SKARA, David	f	2-7	0-4	3-4	2	3	5	1	7	3	- 1	0	-1	26
25	PETERS, Alec	f	6-13	2-6	0-1	1	5	6	2	14	3	2	0	0	37
14	FERNANDEZ, Vashil	С	0-1	0-0	0-2	1	4	5	3	0	0	5	3	0	26
00	CARTER, Keith	g	3-7	2-4	2-2	0	2	2	2	10	6	4	0	3	35
02	WALKER, Tevonn	g	1-5	1-4	2-4	1	2	3	3	5	- 1	- 1	- 1	0	26
01	NICKERSON, E. Victor		0-1	0-1	0-0	1	0	- 1	0	0	1	0	0	0	4
05	WALKER, Darien		4-9	0-4	2-2	0	2	2	2	10	0	0	0	0	14
11	HAMMINK, Shane		3-4	1-2	1-1	0	2	2	1	8	2	2	0	0	15
23	ADEKOYA, Jubril		1-1	1-1	2-2	1	0	- 1	3	5	0	0	0	3	17
	Team					4	0	4	1						
	Totals		20-48	7-26	12-18	11	20	31	18	59	16	15	4	7	200
	FG % 1st Half: 10-23 43.5% FG % 1st Half: 2-9 22.2%			1-25 40. -17 29.			20-48 7-26		1.7% 6.9%						Deadball Rebound:

Score by periods	1st	2nd	Total
Wright State	33	28	61
Material	24	25	E0.

Wright State	33	28	61
Valparaiso	24	35	59

Points	In Paint	Off T/O	2nd Chance	Fast Break	Bench
WSU	26	19	2	5	9
VALPO	22	6	17	0	23

#### **Game #27** Tuesday, Feb. 16, 2016 Valpo 66, Cleveland State 43

Official Basketball Box Score -- Game Totals -- Final Statistics Valparaiso vs Cleveland State 2/16/16 7:00 pm at Cleveland, Ohio - Quicken Loans Arena

### Valparaiso 66 • 22-5, 12-2 HL Total 3-Ptr

			rotai	3-PU			ooun	us .							
##	Player		FG-FGA	FG-FGA	FT-FTA	Off	Def	Tot	PF	TP	Α	TO	Blk	Stl	Min
25	PETERS, Alec	f	6-10	1-3	2-2	5	5	10	1	15	0	0	0	1	28
14	FERNANDEZ, Vashil	О	2-5	0-0	0-0	0	2	2	2	4	1	3	6	-1	27
00	CARTER, Keith	g	3-8	0-2	1-4	2	2	4	2	7	4	0	0	0	25
02	WALKER, Tevonn	g	5-10	2-4	1-2	1	4	5	3	13	2	- 1	0	-1	27
11	HAMMINK, Shane	Я	1-4	0-1	0-0	-1	4	5	1	2	2	4	0	1	24
03	JOSEPH, Max		2-4	0-1	0-0	0	0	0	1	4	1	- 1	0	-1	5
05	WALKER, Darien		1-6	0-1	1-2	2	2	4	1	3	1	2	0	1	21
10	SKARA, David		3-5	2-3	1-1	0	0	0	4	9	3	- 1	0	-1	18
15	WILLIAMS, Lexus		0-0	0-0	0-0	0	2	2	1	0	0	- 1	0	0	3
22	DAVIDSON, Nick		0-0	0-0	0-0	0	0	0	0	0	0	0	0	0	2
23	ADEKOYA, Jubril		4-7	1-3	0-0	- 1	3	4	3	9	2	3	1	0	18
30	LEVINGSTON SIMON, C.		0-0	0-0	0-0	0	0	0	0	0	0	0	0	0	2
	Team					3	2	5							
	Totals		27-59	6-18	6-11	15	26	41	19	66	16	16	7	7	200
31	FG % 1st Half: 12-32 37.5% FG % 1st Half: 2-10 20.0% FT % 1st Half: 3-4 75.0%	21	nd half: 4	i-27 55.0 i-8 50.0 i-7 42.0	0% Ga	me:	27-59 6-18 6-11	3	5.8% 3.3% 4.5%						Deadball debounds 2

#### Cleveland State 43 • 8-19, 3-11 HL

			Total	3-Ptr		Re	boun	ds							
**	Player		FG-FGA	FG-FGA	FT-FTA	Off	Def	Tot	PF	TP	Α	TO	Blk	Stl	Min
00	SLOAN, Derek	f	2-7	0-0	3-4	1	- 1	2	2	7	0	2	0	1	28
33	FLANNIGAN, Demonte	f	3-10	0-1	0-3	1	4	5	1	6	3	6	2	0	28
01	YATES, Andre	g	2-10	1-2	0-0	2	- 1	3	4	5	- 1	2	1	0	32
03	EDWARDS, Rob	9	3-7	1-3	4-4	0	4	4	3	11	0	3	0	-1	31
11	HALES, Terrell	9	0-1	0-0	0-0	2	- 1	3	2	0	1	0	0	1	10
04	CARPENTER, Kenny		2-7	2-5	0-0	1	4	5	2	6	2	- 1	1	0	31
13	JANSSEN, Jonathan		0-0	0-0	0-0	0	2	2	0	0	0	0	0	0	2
21	HASBARGEN, Tim		1-1	1-1	2-2	0	0	0	0	5	1	3	1	0	12
31	MAXWELL, Nelson		1-2	1-1	0-0	0	0	0	0	3	0	0	0	0	4
32	SCALES, Aaron		0-3	0-0	0-0	2	0	2	2	0	0	0	1	0	12
34	ROGERS, Jeron		0-1	0-0	0-0	0	- 1	- 1	0	0	0	0	1	0	10
	Team					2	2	4							
	Totals		14-49	6-13	9-13	11	20	31	16	43	8	17	7	3	200
	G % 1st Half: 7-28 25.0% G % 1st Half: 2-5 40.0%			-21 33: I-8 50.			14-49 6-13		8.6%						Deadball
	T % 1st Half: 1-5 20.0%			-8 100.			9-13		9.2%						2

Score by periods	1st	2nd	Total
Valparaiso	29	37	66
Cleveland State	17	26	43



#### **Game #27** Friday, Feb. 19, 2016 Valpo 86, Oakland 84

Official Basketball Box Score – Game Totals – Final Statistics Oakland vs Valparaiso 02/19/16 7:00 p.m. at Valparaiso, Ind. (ARC)

			TOTAL	3-PU		Re	boun	us							
**	Player		FG-FGA	FG-FGA	FT-FTA	Off	Def	Tot	PF	TP	Α	TO	Blk	Stl	Min
04	HAYES, Jalen	f	5-10	1-1	8-10	1	7	8	4	19	- 1	2	0	1	33
13	BRECHTING, Brad	С	0-0	0-0	0-0	0	- 1	- 1	-1	0	0	0	0	0	6
02	DANIELS, Nick	9	1-1	1-1	0-0	0	4	4	3	3	4	0	0	0	22
20	FELDER, Kay	g	9-21	3-9	5-9	- 1	5	6	4	26	8	4	0	2	40
30	DORSEY-WALKER, S.	я	0-1	0-1	2-2	1	0	- 1	2	2	0	1	0	0	17
10	HOOPER, Max		0-2	0-2	3-3	0	0	0	3	3	0	0	0	0	16
14	HILL-MAIS, Xavier		0-0	0-0	0-0	0	0	0	0	0	0	0	0	0	1
21	CUMBERLAND, Jaevin		0-0	0-0	0-0	0	0	0	0	0	0	0	0	0	1
24	GIBSON, Percy		6-12	1-2	1-4	4	8	12	3	14	0	3	- 1	1	25
25	OLUJOBI, Femi		0-0	0-0	0-0	0	0	0	0	0	0	- 1	0	0	4
35	WALKER, Martez		5-9	2-4	5-8	0	- 1	- 1	3	17	0	3	0	1	35
	Team					4	4	8	-1						
	Totals		26-56	8-20	24-36	11	30	41	24	84	13	14	1	5	200
3	FG % 1st Half: 11-21 52.4% FG % 1st Half: 4-8 50.0% FT % 1st Half: 12-18 66.7%	21	nd half: 4	5-35 42.5 -12 33.3 2-18 66.3	3% Gar	me:	26-56 8-20 24-36	4	6.4% 0.0% 6.7%						Deadball lebounds 2

#### Valparaiso 86 • 23-5 (13-2)

			Total	3-Ptr		Re	boun	ds							
**	Player		FG-FGA	FG-FGA	FT-FTA	Off	Def	Tot	PF	TP	Α	TO	Blk	Stl	Min
25	PETERS, Alec	f	6-7	2-3	2-3	3	11	14	2	16	0	1	0	0	33
14	FERNANDEZ, Vashil	С	5-9	0-0	3-4	4	2	6	4	13	- 1	0	3	0	28
00	CARTER, Keith	g	6-12	1-4	0-0	1	1	2	5	13	7	- 1	2	1	29
02	WALKER, Tevonn	g	4-13	1-3	1-6	2	3	5	4	10	0	- 1	0	0	30
11	HAMMINK, Shane	9	4-12	0-2	3-3	0	2	2	2	11	3	1	0	1	24
01	NICKERSON, E. Victor		1-2	0-0	5-7	1	2	3	2	7	2	0	0	1	11
05	WALKER, Darien		1-6	0-4	2-2	2	0	2	- 1	4	- 1	0	0	0	23
10	SKARA, David		0-0	0-0	0-0	1	0	- 1	0	0	0	0	0	0	2
23	ADEKOYA, Jubril		4-9	2-4	2-2	1	5	6	3	12	0	2	- 1	0	20
	Team					0	3	3							
	Totals		31-70	6-20	18-27	15	29	44	23	86	14	6	6	3	200
	FG % 1st Half: 17-36 47.2% IFG % 1st Half: 4-11 36.4% ET % 1st Half: 8-10 80.0%	21	d half: 2	-34 41.3 99 22.3	2% Gar	me:	31-70 6-20	3	4.3% 0.0%						Deadball lebounds

Officials: Brent Hampton, Alfred Smith, Kelly Pfeifer Technical fouls: Oakland-TEAM. Valparaiso-None. Attendance: 4863

 Score by periods
 1st
 2nd
 Total

 Oakland
 38
 46
 84

 Valparaiso
 46
 40
 86

## 2015-2016 Valparaiso Men's Basketball Valparaiso Combined Team Statistics (as of Feb 20, 2016) All games

RECORD:	OVERALL	HOME	AWAY	NEUTRAL
ALL GAMES	23-5	13-1	10-4	0-0
CONFERENCE	13-2	7-1	6-1	0-0
NON-CONFERENCE	10-3	6-0	4-3	0-0

					Total		3-Poir	nt	F-Thro	w		Rebou	nds									
##	Player	gp-gs	min	avg	fg-fga	fg%	3fg-fga	3fg%	ft-fta	ft%	off	def	tot	avg	pf	dq	a	to	blk	stl	pts	avg
25	PETERS, Alec	28-28	845	30.2	155-310	.500	64-144	.444	89-105	.848	68	158	226	8.1	60	0	28	41	7	22	463	16.5
02	WALKER, Tevonn	24-24	566	23.6	87-209	.416	26-77	.338	46-72	.639	24	65	89	3.7	63	2	43	29	3	22	246	10.3
00	CARTER, Keith	27-27	735	27.2	88-210	.419	41-112	.366	39-65	.600	14	72	86	3.2	58	3	112	40	7	39	256	9.5
11	HAMMINK, Shane	26-2	505	19.4	79-149	.530	12-44	.273	46-58	.793	14	59	73	2.8	47	1	40	52	3	19	216	8.3
05	WALKER, Darien	27-12	551	20.4	76-199	.382	32-93	.344	30-37	.811	21	82	103	3.8	40	0	28	28	3	18	214	7.9
10	SKARA, David	23-13	466	20.3	54-122	.443	15-51	.294	30-41	.732	25	44	69	3.0	48	2	37	29	8	10	153	6.7
23	ADEKOYA, Jubril	28-1	524	18.7	65-127	.512	14-23	.609	40-52	.769	34	86	120	4.3	60	1	24	37	8	21	184	6.6
14	FERNANDEZ, Vashil	27-27	681	25.2	69-136	.507	0-0	.000	24-53	.453	80	126	206	7.6	82	3	13	37	81	15	162	6.0
01	NICKERSON, E. Victor	23-5	345	15.0	28-93	.301	5-29	.172	44-59	.746	11	43	54	2.3	44	0	30	38	2	13	105	4.6
22	DAVIDSON, Nick	12-0	76	6.3	7-18	.389	2-8	.250	13-14	.929	1	4	5	0.4	6	0	6	1	0	3	29	2.4
15	WILLIAMS, Lexus	12-0	91	7.6	9-28	.321	3-17	.176	3-5	.600	3	8	11	0.9	8	0	6	4	0	6	24	2.0
03	JOSEPH, Max	19-1	174	9.2	8-33	.242	2-14	.143	15-23	.652	7	15	22	1.2	18	0	17	10	0	12	33	1.7
30	LEVINGSTON SIMON,	10-0	41	4.1	4-6	.667	0-0	.000	0-0	.000	5	7	12	1.2	11	1	2	1	0	0	8	0.8
	Team										47	50	97		1			6				
	Total	28	5600		729-1640	.445	216-612	.353	419-584	.717	354	819	1173	41.9	546	13	386	353	122	200	2093	74.8
	Opponents	28	5600		570-1522	.375	165-506	.326	369-570	.647	245	646	891	31.8	552	-	283	379	99	145	1674	59.8

TEAM STATISTICS	VALPO	OPP		Date	Opponent		Score	Att.
SCORING	2093	1674	_	11/13/15	IPFW	W	78-64	4117
Points per game	74.8	59.8		11/15/15	IONA	W	83-58	2769
Scoring margin	+15.0	-		11/17/15	at Rhode Island	W	58-55	4881
FIELD GOALS-ATT	729-1640	570-1522		11/18/15	IU KOKOMO	W	78-40	1340
Field goal pct	.445	.375		11/19/15	TRINITY CHRISTIAN	W	89-42	1422
3 POINT FG-ATT	216-612	165-506		11-22-15	at Oregon	L	67-73	5752
3-point FG pct	.353	.326		11/24/15	at Oregon State	W	63-57	5235
3-pt FG made per game	7.7	5.9		11/28/15	at Ball State	L	66-69	2447
FREE THROWS-ATT	419-584	369-570		12/03/15	BELMONT	W	61-57	3379
Free throw pct	.717	.647		12/09/15	at Indiana State	W	69-63	3621
F-Throws made per game	15.0	13.2		12/11/15	at Chicago State	W	71-53	1733
REBOUNDS	1173	891		12/19/15	MISSOURI STATE	W	74-45	3458
Rebounds per game	41.9	31.8		12/28/15	at Belmont	L	81-85	3024
Rebounding margin	+10.1	-	*	01/02/16	UIC	W	75-47	3773
ASSISTS	386	283	*	01/08/16	at Oakland	W	84-67	4110
Assists per game	13.8	10.1	*	01/10/16	at Detroit	W	92-74	1513
TURNOVERS	353	379	*	01/14/16	MILWAUKEE	W	68-56	2619
Turnovers per game	12.6	13.5	*	01/16/16	GREEN BAY	W	85-70	4939
Turnover margin	+0.9	-	*	01/18/16	at Youngstown State	W	96-65	1703
Assist/turnover ratio	1.1	0.7	*	1/22/16	at Wright State	L	62-73	5499
STEALS	200	145	*	01/24/16	at Northern Kentucky	W	71-46	2079
Steals per game	7.1	5.2	*	01/28/16	CLEVELAND STATE	W	77-52	2313
BLOCKS	122	99	*	01/30/16	YOUNGSTOWN STATE	W	97-68	4520
Blocks per game	4.4	3.5	*	02/06/16	at UIC	W	73-55	4445
ATTENDANCE	46811	47587	*	02/11/16	NORTHERN KENTUCKY	W	64-52	2312
Home games-Avg/Game	14-3344	14-3399	*	02/13/16	WRIGHT STATE	L	59-61	4987
Neutral site-Avg/Game	-	0-0	*	2/16/16	at Cleveland State	W	66-43	1545
			*	02/19/16	OAKLAND	W	86-84	4863
Score by Periods 1st	2nd Totals		*	02/19/16	OAKLAND	W	86-84	4863

Score by Periods	1st	2nd	<u>Totals</u>
Valparaiso	1029	1064	2093
Opponents	730	944	1674

<sup>\* -</sup> Conference game

## 2015-2016 Valparaiso Men's Basketball Valparaiso Combined Team Statistics (as of Feb 20, 2016) Conference games

RECORD:	OVERALL	HOME	AWAY	NEUTRAL
ALL GAMES	13-2	7-1	6-1	0-0
CONFERENCE	13-2	7-1	6-1	0-0
NON-CONFERENCE	0-0	0-0	0-0	0-0

					Total		3-Point F-Throw		Rebounds													
##	Player	gp-gs	min	avg	fg-fga	fg%	3fg-fga	3fg%	ft-fta	ft%	off	def	tot	avg	pf	dq	a	to	blk	stl	pts	avg
25	PETERS, Alec	15-15	450	30.0	87-166	.524	32-73	.438	37-45	.822	43	91	134	8.9	32	0	14	21	3	10	243	16.2
00	CARTER, Keith	15-15	393	26.2	49-110	.445	23-60	.383	23-36	.639	6	37	43	2.9	30	3	64	22	5	18	144	9.6
05	WALKER, Darien	15-0	296	19.7	49-113	.434	21-50	.420	18-22	.818	14	41	55	3.7	26	0	17	12	1	8	137	9.1
02	WALKER, Tevonn	15-15	365	24.3	46-131	.351	14-50	.280	28-47	.596	20	46	66	4.4	40	1	30	19	1	13	134	8.9
11	HAMMINK, Shane	15-2	278	18.5	43-79	.544	6-22	.273	27-30	.900	8	30	38	2.5	20	0	26	29	2	6	119	7.9
23	ADEKOYA, Jubril	15-0	285	19.0	39-75	.520	11-19	.579	18-23	.783	19	48	67	4.5	36	1	17	24	6	16	107	7.1
14	FERNANDEZ, Vashil	15-15	384	25.6	43-81	.531	0-0	.000	16-32	.500	56	76	132	8.8	46	1	7	23	55	6	102	6.8
10	SKARA, David	15-13	305	20.3	34-84	.405	8-33	.242	19-26	.731	19	23	42	2.8	29	2	28	20	2	5	95	6.3
01	NICKERSON, E. Victor	13-0	141	10.8	10-38	.263	1-12	.083	18-24	.750	5	13	18	1.4	24	0	18	18	2	5	39	3.0
22	DAVIDSON, Nick	6-0	21	3.5	2-4	.500	2-4	.500	6-6	1.000	0	1	1	0.2	2	0	0	1	0	0	12	2.0
03	JOSEPH, Max	9-0	40	4.4	4-11	.364	0-3	.000	8-11	.727	2	1	3	0.3	5	0	3	3	0	5	16	1.8
15	WILLIAMS, Lexus	6-0	27	4.5	2-7	.286	0-3	.000	1-2	.500	1	5	6	1.0	6	0	0	2	0	0	5	0.8
30	LEVINGSTON SIMON,	6-0	15	2.5	1-1	1.000	0-0	.000	0-0	.000	1	2	3	0.5	3	0	1	0	0	0	2	0.3
	Team										25	28	53		1			4				
	Total	15	3000		409-900	.454	118-329	.359	219-304	.720	219	442	661	44.1	300	8	225	198	77	92	1155	77.0
	Opponents	15	3000		307-823	.373	90-254	.354	209-325	.643	134	317	451	30.1	298	-	140	188	41	68	913	60.9

TEAM STATISTICS	VALPO	OPP
SCORING	1155	913
Points per game	77.0	60.9
Scoring margin	+16.1	-
FIELD GOALS-ATT	409-900	307-823
Field goal pct	.454	.373
3 POINT FG-ATT	118-329	90-254
3-point FG pct	.359	.354
3-pt FG made per game	7.9	6.0
FREE THROWS-ATT	219-304	209-325
Free throw pct	.720	.643
F-Throws made per game	14.6	13.9
REBOUNDS	661	451
Rebounds per game	44.1	30.1
Rebounding margin	+14.0	-
ASSISTS	225	140
Assists per game	15.0	9.3
TURNOVERS	198	188
Turnovers per game	13.2	12.5
Turnover margin	-0.7	-
Assist/turnover ratio	1.1	0.7
STEALS	92	68
Steals per game	6.1	4.5
BLOCKS	77	41
Blocks per game	5.1	2.7
ATTENDANCE	30326	20894
Home games-Avg/Game	8-3791	7-2985
Neutral site-Avg/Game	-	0-0

Score by Periods	1st	2nd	Totals
Valparaiso	574	581	1155
Opponents	397	516	913

	<b>.</b> .	•			
_	Date	Opponent		Score	Att.
*	01/02/16	UIC	W	75-47	3773
*	01/08/16	at Oakland	W	84-67	4110
*	01/10/16	at Detroit	W	92-74	1513
*	01/14/16	MILWAUKEE	W	68-56	2619
*	01/16/16	GREEN BAY	W	85-70	4939
*	01/18/16	at Youngstown State	W	96-65	1703
*	1/22/16	at Wright State	L	62-73	5499
*	01/24/16	at Northern Kentucky	W	71-46	2079
*	01/28/16	CLEVELAND STATE	W	77-52	2313
*	01/30/16	YOUNGSTOWN STATE	W	97-68	4520
*	02/06/16	at UIC	W	73-55	4445
*	02/11/16	NORTHERN KENTUCKY	W	64-52	2312
*	02/13/16	WRIGHT STATE	L	59-61	4987
*	2/16/16	at Cleveland State	W	66-43	1545
*	02/19/16	OAKLAND	W	86-84	4863

<sup>\* -</sup> Conference game

#### 2015-2016 Valparaiso Men's Basketball Valparaiso Team Game-by-Game (as of Feb 20, 2016) All games

#### TEAM STATISTICS

				Total		3-Pointe	ers	Free thre	ows		Rebou	ınds	- 1							
Opponent	Date	Score		fg-fga	pct	3fg-fga	pct	ft-fta	pct	off	def	tot	avg	pf	a	t/o	blk	stl	pts	avg
IPFW	11/13/15	78-64	W	24-50	.480	5-16	.313	25-38	.658	11	28	39	39.0	15	13	12	4	10	78	78.0
IONA	11/15/15	83-58	W	23-54	.426	9-22	.409	28-36	.778	9	33	42	40.5	20	15	16	9	8	83	80.5
at Rhode Island	11/17/15	58-55	W	22-54	.407	3-11	.273	11-13	.846	9	32	41	40.7	19	6	17	4	8	58	73.0
IU KOKOMO	11/18/15	78-40	W	28-55	.509	7-21	.333	15-23	.652	9	32	41	40.8	15	17	7	1	10	78	74.2
TRINITY CHRISTIAN	11/19/15	89-42	W	34-62	.548	4-21	.190	17-23	.739	14	36	50	42.6	16	18	9	2	9	89	77.2
at Oregon	11-22-15	67-73	L	26-60	.433	10-32	.313	5-6	.833	10	21	31	40.7	21	12	16	5	6	67	75.5
at Oregon State	11/24/15	63-57	W	21-51	.412	4-16	.250	17-23	.739	10	30	40	40.6	20	8	13	3	8	63	73.7
at Ball State	11/28/15	66-69	L	23-57	.404	7-20	.350	13-21	.619	9	23	32	39.5	22	14	7	1	5	66	72.8
BELMONT	12/03/15	61-57	W	23-65	.354	6-25	.240	9-12	.750	12	26	38	39.3	20	8	10	2	6	61	71.4
at Indiana State	12/09/15	69-63	W	19-49	.388	8-21	.381	23-32	.719	8	31	39	39.3	19	8	11	3	9	69	71.2
at Chicago State	12/11/15	71-53	W	23-56	.411	14-27	.519	11-15	.733	8	27	35	38.9	16	18	13	4	12	71	71.2
MISSOURI STATE	12/19/15	74-45	W	27-67	.403	12-29	.414	8-11	.727	17	31	48	39.7	18	15	12	3	9	74	71.4
at Belmont	12/28/15	81-85	L	27-60	.450	9-22	.409	18-27	.667	9	27	36	39.4	25	9	12	4	8	81	72.2
UIC	01/02/16	75-47	W	25-54	.463	8-17	.471	17-24	.708	10	33	43	39.6	16	12	14	9	9	75	72.4
at Oakland	01/08/16	84-67	W	28-57	.491	9-20	.450	19-24	.792	14	35	49	40.3	18	18	17	6	3	84	73.1
at Detroit	01/10/16	92-74	W	28-65	.431	7-28	.250	29-33	.879	15	30	45	40.6	23	14	10	5	4	92	74.3
MILWAUKEE	01/14/16	68-56	W	28-56	.500	5-16	.313	7-17	.412	18	29	47	40.9	16	9	14	4	6	68	73.9
GREEN BAY	01/16/16	85-70	W	27-56	.482	5-18	.278	26-36	.722	14	38	52	41.6	23	15	19	7	6	85	74.6
at Youngstown State	01/18/16	96-65	W	34-72	.472	10-27	.370	18-19	.947	21	30	51	42.1	20	14	9	3	7	96	75.7
at Wright State	1/22/16	62-73	L	22-61	.361	10-28	.357	8-11	.727	14	28	42	42.0	23	9	16	1	6	62	75.0
at Northern Kentucky	01/24/16	71-46	W	23-57	.404	7-22	.318	18-23	.783	15	28	43	42.1	17	14	12	5	7	71	74.8
CLEVELAND STATE	01/28/16	77-52	W	29-58	.500	11-24	.458	8-14	.571	16	25	41	42.0	19	19	14	6	6	77	74.9
YOUNGSTOWN STATE	01/30/16	97-68	W	34-62	.548	9-18	.500	20-26	.769	10	37	47	42.3	27	19	11	2	5	97	75.9
at UIC	02/06/16	73-55	W	28-65	.431	7-23	.304	10-17	.588	20	28	48	42.5	24	20	11	6	8	73	75.8
NORTHERN KENTUCKY	02/11/16	64-52	W	25-60	.417	11-24	.458	3-4	.750	11	26	37	42.3	14	16	14	6	8	64	75.3
WRIGHT STATE	02/13/16	59-61	L	20-48	.417	7-26	.269	12-18	.667	11	20	31	41.8	18	16	15	4	7	59	74.7
at Cleveland State	2/16/16	66-43	W	27-59	.458	6-18	.333	6-11	.545	15	26	41	41.8	19	16	16	7	7	66	74.3
OAKLAND	02/19/16	86-84	W	31-70	.443	6-20	.300	18-27	.667	15	29	44	41.9	23	14	6	6	3	86	74.8
Valparaiso		2093		729-1640	.445	216-612	.353	419-584	.717	354	819	1173	41.9	546	386	353	122	200	2093	74.8
Opponents		1674		570-1522	.375	165-506	.326	369-570	.647	245	646	891	31.8	552	283	379	99	145	1674	59.8

Games played: 28 Points/game: 74.8 FG Pct: 44.5 3FG Pct: 35.3 FT Pct: 71.7 Rebounds/game: 41.9 Assists/game: 13.8 Turnovers/game: 12.6 Assist/turnover ratio: 1.1 Steals/game: 7.1 Blocks/game: 4.4

#### 2015-2016 Valparaiso Men's Basketball Valparaiso Points-Rebounds-Assists (as of Feb 20, 2016) All games

				00	01	02	03	05	10	11
Opponent	Date	Score		CARTER,KEI	NICKERSON,	WALKER,TEV	JOSEPH,MAX	WALKER,DAR	SKARA,DAVI	HAMMINK,SH
IPFW	11/13/15	78-64	W	10-1-4	DNP	8-1-1	0-2-2	0-2-1	14-7-3	10-3-0
IONA	11/15/15	83-58	W	11-4-5	10-2-0	17-0-3	2-5-5	4-1-1	2-1-0	16-7-0
at Rhode Island	11/17/15	58-55	W	12-5-2	0-4-0	12-5-2	0-2-0	2-9-0	DNP	2-3-1
IU KOKOMO	11/18/15	78-40	W	DNP	4-9-1	5-0-0	6-7-5	DNP	DNP	DNP
TRINITY CHRISTIAN	11/19/15	89-42	W	5-5-3	5-3-2	10-3-2	9-1-0	20-10-1	DNP	DNP
at Oregon	11-22-15	67-73	L	8-7-2	0-0-0	14-3-2	0-0-1	11-4-1	DNP	10-3-4
at Oregon State	11/24/15 11/28/15	63-57	W	5-5-4	7-0-1	15-4-1 DNP	DNP	0-0-0	DNP	15-6-0
at Ball State BELMONT	12/03/15	66-69 61-57	L W	7-5-4 14-4-1	16-5-4 9-6-2	DNP	0-1-0 DNP	4-8-1 4-3-1	0-0-1 7-5-0	2-1-1 5-2-0
at Indiana State	12/03/15	69-63	W	7-0-2	15-7-1	DNP	0-0-0	12-3-0	12-1-1	4-3-2
at Chicago State	12/07/13	71-53	W	9-3-9	0-0-1	DNP	0-0-1	12-3-4	6-4-2	7-4-1
MISSOURI STATE	12/11/15	74-45	W	8-1-7	DNP	18-6-2	0-1-0	6-4-1	4-4-1	7-0-3
at Belmont	12/28/15	81-85	L	16-3-5	DNP	13-1-0	DNP	2-1-0	13-5-1	19-3-2
UIC	01/02/16	75-47	W	15-3-4	DNP	2-6-5	3-0-0	11-1-1	9-2-0	13-0-1
at Oakland	01/08/16	84-67	W	9-2-6	2-0-0	24-7-2	0-0-0	8-7-2	9-2-6	4-3-0
at Detroit	01/10/16	92-74	W	7-1-7	2-0-0	21-3-2	0-0-0	7-0-0	10-5-1	2-5-2
MILWAUKEE	01/14/16	68-56	W	5-3-1	0-0-0	11-6-3	DNP	6-3-1	8-3-1	9-4-0
GREEN BAY	01/16/16	85-70	W	8-2-4	4-1-1	2-3-2	DNP	10-9-2	9-1-0	12-3-1
at Youngstown State	01/18/16	96-65	W	7-2-2	8-4-0	4-9-3	2-1-2	18-3-1	4-6-3	6-2-0
at Wright State	1/22/16	62-73	L	5-4-2	6-1-1	8-5-2	DNP	17-5-0	6-2-0	2-3-2
at Northern Kentucky	01/24/16	71-46	W	16-6-2	4-3-1	10-4-3	0-0-0	4-2-2	3-4-3	14-2-1
CLEVELAND STATE	01/28/16	77-52	W	7-5-7	0-0-3	3-1-1	1-2-0	7-4-1	10-3-2	10-2-3
YOUNGSTOWN STATE	01/30/16	97-68	W	13-4-3	2-2-5	7-4-3	6-0-0	8-3-1	3-4-3	8-0-1
at UIC	02/06/16	73-55	W	6-2-8	2-2-3	8-3-1	0-0-0	12-5-2	5-2-1	6-4-3
NORTHERN KENTUCKY	02/11/16	64-52	W	16-1-1	2-1-1	6-2-0	DNP	12-5-2	3-2-2	12-1-5
WRIGHT STATE	02/13/16	59-61	L	10-2-6	0-1-1	5-3-1	DNP	10-2-0	7-5-3	8-2-2
at Cleveland State	2/16/16 02/19/16	66-43 86-84	W	7-4-4 13-2-7	DNP 7-3-2	13-5-2 10-5-0	4-0-1 DNP	3-4-1 4-2-1	9-0-3 0-1-0	2-5-2 11-2-3
OAKLAND	02/19/10	00-04	W	13-2-1	7-3-2	10-3-0	DINP	4-2-1	0-1-0	11-2-3
				14	15	22	23	25	30	
Opponent	Date	Score		14 Fernandez,	15 Williams,L	22 Davidson,n	23 ADEKOYA,JU	25 PETERS,ALE	30 LEVINGSTON	
IPFW	11/13/15	78-64	W	FERNANDEZ, 4-3-1	WILLIAMS,L 0-0-0	DAVIDSON,N 0-0-0	ADEKOYA,JU 8-7-1	PETERS,ALE 24-7-0	LEVINGSTON DNP	
IPFW IONA	11/13/15 11/15/15	78-64 83-58	W W	FERNANDEZ, 4-3-1 5-7-0	0-0-0 0-1-0	0-0-0 0-0-0	8-7-1 4-4-0	PETERS,ALE 24-7-0 12-7-1	DNP DNP	
IPFW IONA at Rhode Island	11/13/15 11/15/15 11/17/15	78-64 83-58 58-55	W	4-3-1 5-7-0 12-4-0	0-0-0 0-1-0 DNP	0-0-0 0-0-0 DNP	8-7-1 4-4-0 4-0-0	24-7-0 12-7-1 14-5-1	DNP DNP DNP DNP	
IPFW IONA at Rhode Island IU KOKOMO	11/13/15 11/15/15 11/17/15 11/18/15	78-64 83-58 58-55 78-40	W W W	4-3-1 5-7-0 12-4-0 DNP	0-0-0 0-1-0 DNP 8-2-4	0-0-0 0-0-0 DNP 13-2-4	8-7-1 4-4-0 4-0-0 20-8-1	PETERS,ALE 24-7-0 12-7-1 14-5-1 18-4-2	DNP DNP DNP DNP 4-4-0	
IPFW IONA at Rhode Island IU KOKOMO TRINITY CHRISTIAN	11/13/15 11/15/15 11/17/15 11/18/15 11/19/15	78-64 83-58 58-55 78-40 89-42	W W W	4-3-1 5-7-0 12-4-0 DNP 11-10-2	0-0-0 0-1-0 DNP 8-2-4 9-2-2	0-0-0 0-0-0 DNP 13-2-4 2-1-1	8-7-1 4-4-0 4-0-0 20-8-1 6-3-1	24-7-0 12-7-1 14-5-1 18-4-2 10-6-3	DNP DNP DNP DNP 4-4-0 2-4-1	
IPFW IONA at Rhode Island IU KOKOMO TRINITY CHRISTIAN at Oregon	11/13/15 11/15/15 11/17/15 11/18/15 11/19/15 11-22-15	78-64 83-58 58-55 78-40 89-42 67-73	W W W L	4-3-1 5-7-0 12-4-0 DNP 11-10-2 2-7-0	0-0-0 0-1-0 DNP 8-2-4 9-2-2 DNP	DAVIDSON,N 0-0-0 0-0-0 DNP 13-2-4 2-1-1 DNP	8-7-1 4-4-0 4-0-0 20-8-1 6-3-1 9-2-0	24-7-0 12-7-1 14-5-1 18-4-2 10-6-3 13-3-2	DNP DNP DNP A-4-0 2-4-1 DNP	
IPFW IONA at Rhode Island IU KOKOMO TRINITY CHRISTIAN at Oregon at Oregon State	11/13/15 11/15/15 11/17/15 11/18/15 11/19/15 11-22-15 11/24/15	78-64 83-58 58-55 78-40 89-42 67-73 63-57	W W W L W	4-3-1 5-7-0 12-4-0 DNP 11-10-2 2-7-0 4-4-1	0-0-0 0-1-0 DNP 8-2-4 9-2-2 DNP DNP	DAVIDSON,N  0-0-0  0-0-0  DNP  13-2-4  2-1-1  DNP  DNP	8-7-1 4-4-0 4-0-0 20-8-1 6-3-1 9-2-0 6-4-0	PETERS,ALE  24-7-0  12-7-1  14-5-1  18-4-2  10-6-3  13-3-2  11-12-1	DNP DNP DNP DNP 4-4-0 2-4-1 DNP DNP	
IPFW IONA at Rhode Island IU KOKOMO TRINITY CHRISTIAN at Oregon at Oregon State at Ball State	11/13/15 11/15/15 11/17/15 11/18/15 11/19/15 11/22-15 11/24/15 11/28/15	78-64 83-58 58-55 78-40 89-42 67-73 63-57 66-69	W W W L W	4-3-1 5-7-0 12-4-0 DNP 11-10-2 2-7-0 4-4-1 7-3-0	WILLIAMS,L  0-0-0  0-1-0  DNP  8-2-4  9-2-2  DNP  DNP  DNP  DNP	DAVIDSON,N  0-0-0  0-0-0  DNP  13-2-4  2-1-1  DNP  DNP  DNP  DNP	8-7-1 4-4-0 4-0-0 20-8-1 6-3-1 9-2-0 6-4-0 2-3-2	24-7-0 12-7-1 14-5-1 18-4-2 10-6-3 13-3-2 11-12-1 28-5-1	DNP DNP DNP 4-4-0 2-4-1 DNP DNP DNP	
IPFW IONA at Rhode Island IU KOKOMO TRINITY CHRISTIAN at Oregon at Oregon State at Ball State BELMONT	11/13/15 11/15/15 11/17/15 11/18/15 11/19/15 11/22-15 11/24/15 11/28/15 12/03/15	78-64 83-58 58-55 78-40 89-42 67-73 63-57 66-69 61-57	W W W L W L	4-3-1 5-7-0 12-4-0 DNP 11-10-2 2-7-0 4-4-1 7-3-0 2-8-1	0-0-0 0-1-0 DNP 8-2-4 9-2-2 DNP DNP DNP DNP	DAVIDSON,N  0-0-0  0-0-0  DNP  13-2-4  2-1-1  DNP  DNP  DNP  DNP  DNP	8-7-1 4-4-0 4-0-0 20-8-1 6-3-1 9-2-0 6-4-0 2-3-2 3-3-0	24-7-0 12-7-1 14-5-1 18-4-2 10-6-3 13-3-2 11-12-1 28-5-1 17-5-3	DNP DNP DNP 4-4-0 2-4-1 DNP DNP DNP DNP DNP DNP	
IPFW IONA at Rhode Island IU KOKOMO TRINITY CHRISTIAN at Oregon at Oregon State at Ball State BELMONT at Indiana State	11/13/15 11/15/15 11/17/15 11/18/15 11/19/15 11-22-15 11/24/15 11/28/15 12/03/15 12/09/15	78-64 83-58 58-55 78-40 89-42 67-73 63-57 66-69 61-57 69-63	W W W L W L	4-3-1 5-7-0 12-4-0 DNP 11-10-2 2-7-0 4-4-1 7-3-0 2-8-1 2-6-0	WILLIAMS,L  0-0-0  0-1-0  DNP  8-2-4  9-2-2  DNP  DNP  DNP  DNP  DNP  DNP	DAVIDSON,N  0-0-0  0-0-0  DNP  13-2-4  2-1-1  DNP  DNP  DNP  DNP  DNP  DNP	8-7-1 4-4-0 4-0-0 20-8-1 6-3-1 9-2-0 6-4-0 2-3-2 3-3-0 2-3-2	24-7-0 12-7-1 14-5-1 18-4-2 10-6-3 13-3-2 11-12-1 28-5-1 17-5-3 15-11-0	DNP DNP DNP 4-4-0 2-4-1 DNP DNP DNP DNP DNP DNP DNP DNP DNP	
IPFW IONA at Rhode Island IU KOKOMO TRINITY CHRISTIAN at Oregon at Oregon State at Ball State BELMONT at Indiana State at Chicago State	11/13/15 11/15/15 11/17/15 11/18/15 11/19/15 11-22-15 11/24/15 11/28/15 12/03/15 12/09/15 12/11/15	78-64 83-58 58-55 78-40 89-42 67-73 63-57 66-69 61-57 69-63 71-53	W W W W L W L W	4-3-1 5-7-0 12-4-0 DNP 11-10-2 2-7-0 4-4-1 7-3-0 2-8-1 2-6-0 5-7-0	0-0-0 0-1-0 DNP 8-2-4 9-2-2 DNP DNP DNP DNP DNP DNP DNP DNP	DAVIDSON,N  0-0-0  0-0-0  DNP  13-2-4  2-1-1  DNP  DNP  DNP  DNP  DNP  DNP  DNP  DN	8-7-1 4-4-0 4-0-0 20-8-1 6-3-1 9-2-0 6-4-0 2-3-2 3-3-0 2-3-2 6-6-0	24-7-0 12-7-1 14-5-1 18-4-2 10-6-3 13-3-2 11-12-1 28-5-1 17-5-3 15-11-0 26-7-0	DNP DNP DNP 4-4-0 2-4-1 DNP	
IPFW IONA at Rhode Island IU KOKOMO TRINITY CHRISTIAN at Oregon State at Ball State BELMONT at Indiana State at Chicago State MISSOURI STATE	11/13/15 11/15/15 11/17/15 11/18/15 11/19/15 11-22-15 11/24/15 11/28/15 12/03/15 12/03/15 12/11/15 12/11/15	78-64 83-58 58-55 78-40 89-42 67-73 63-57 66-69 61-57 69-63 71-53 74-45	W W W L W L W	4-3-1 5-7-0 12-4-0 DNP 11-10-2 2-7-0 4-4-1 7-3-0 2-8-1 2-6-0 5-7-0 4-7-0	0-0-0 0-1-0 DNP 8-2-4 9-2-2 DNP DNP DNP DNP DNP DNP DNP DNP 0-0-0 2-0-0	DAVIDSON,N  0-0-0  0-0-0  DNP  13-2-4  2-1-1  DNP  DNP  DNP  DNP  DNP  DNP  DNP  DN	8-7-1 4-4-0 4-0-0 20-8-1 6-3-1 9-2-0 6-4-0 2-3-2 3-3-0 2-3-2 6-6-0 4-6-0	24-7-0 12-7-1 14-5-1 18-4-2 10-6-3 13-3-2 11-12-1 28-5-1 17-5-3 15-11-0 26-7-0 19-10-0	DNP DNP DNP 4-4-0 2-4-1 DNP	
IPFW IONA at Rhode Island IU KOKOMO TRINITY CHRISTIAN at Oregon State at Ball State BELMONT at Indiana State at Chicago State MISSOURI STATE at Belmont	11/13/15 11/15/15 11/17/15 11/18/15 11/19/15 11-22-15 11/24/15 11/28/15 12/03/15 12/03/15 12/11/15 12/19/15 12/19/15	78-64 83-58 58-55 78-40 89-42 67-73 63-57 66-69 61-57 69-63 71-53 74-45 81-85	W W W L W L W W W	4-3-1 5-7-0 12-4-0 DNP 11-10-2 2-7-0 4-4-1 7-3-0 2-8-1 2-6-0 5-7-0 4-7-0 2-8-1	WILLIAMS,L  0-0-0  0-1-0  DNP  8-2-4  9-2-2  DNP  DNP  DNP  DNP  DNP  DNP  DNP  DN	DAVIDSON,N  0-0-0 0-0-0 DNP 13-2-4 2-1-1 DNP	8-7-1 4-4-0 4-0-0 20-8-1 6-3-1 9-2-0 6-4-0 2-3-2 3-3-0 2-3-2 6-6-0 4-6-0 3-4-0	24-7-0 12-7-1 14-5-1 18-4-2 10-6-3 13-3-2 11-12-1 28-5-1 17-5-3 15-11-0 26-7-0 19-10-0 13-10-0	DNP DNP DNP 4-4-0 2-4-1 DNP	
IPFW IONA at Rhode Island IU KOKOMO TRINITY CHRISTIAN at Oregon at Oregon State at Ball State BELMONT at Indiana State at Chicago State MISSOURI STATE at Belmont UIC	11/13/15 11/15/15 11/17/15 11/18/15 11/19/15 11/22/15 11/24/15 11/28/15 12/03/15 12/09/15 12/11/15 12/19/15 12/28/15 01/02/16	78-64 83-58 58-55 78-40 89-42 67-73 63-57 66-69 61-57 69-63 71-53 74-45 81-85 75-47	W W W L W L W	4-3-1 5-7-0 12-4-0 DNP 11-10-2 2-7-0 4-4-1 7-3-0 2-8-1 2-6-0 5-7-0 4-7-0 2-8-1 6-13-0	0-0-0 0-1-0 DNP 8-2-4 9-2-2 DNP	DAVIDSON,N  0-0-0  0-0-0  DNP  13-2-4  2-1-1  DNP  DNP  DNP  DNP  DNP  DNP  DNP  DN	8-7-1 4-4-0 4-0-0 20-8-1 6-3-1 9-2-0 6-4-0 2-3-2 3-3-0 2-3-2 6-6-0 4-6-0	24-7-0 12-7-1 14-5-1 18-4-2 10-6-3 13-3-2 11-12-1 28-5-1 17-5-3 15-11-0 26-7-0 19-10-0 13-10-0 12-9-0	DNP DNP DNP 4-4-0 2-4-1 DNP	
IPFW IONA at Rhode Island IU KOKOMO TRINITY CHRISTIAN at Oregon at Oregon State at Ball State BELMONT at Indiana State at Chicago State MISSOURI STATE at Belmont UIC at Oakland	11/13/15 11/15/15 11/17/15 11/18/15 11/19/15 11/22/15 11/24/15 11/28/15 12/03/15 12/09/15 12/11/15 12/19/15 12/28/15 01/02/16 01/08/16	78-64 83-58 58-55 78-40 89-42 67-73 63-57 66-69 61-57 69-63 71-53 74-45 81-85 75-47 84-67	W W W W L W W W W W	4-3-1 5-7-0 12-4-0 DNP 11-10-2 2-7-0 4-4-1 7-3-0 2-8-1 2-6-0 5-7-0 4-7-0 2-8-1 6-13-0 9-12-1	0-0-0 0-1-0 DNP 8-2-4 9-2-2 DNP	DAVIDSON,N  0-0-0  0-0-0  DNP  13-2-4  2-1-1  DNP  DNP  DNP  DNP  DNP  DNP  DNP  DN	8-7-1 4-4-0 4-0-0 20-8-1 6-3-1 9-2-0 6-4-0 2-3-2 3-3-0 2-3-2 6-6-0 4-6-0 3-4-0 3-5-1 4-4-0	24-7-0 12-7-1 14-5-1 18-4-2 10-6-3 13-3-2 11-12-1 28-5-1 17-5-3 15-11-0 26-7-0 19-10-0 13-10-0	DNP DNP DNP 4-4-0 2-4-1 DNP	
IPFW IONA at Rhode Island IU KOKOMO TRINITY CHRISTIAN at Oregon at Oregon State at Ball State BELMONT at Indiana State at Chicago State MISSOURI STATE at Belmont UIC	11/13/15 11/15/15 11/17/15 11/18/15 11/19/15 11/24/15 11/24/15 11/28/15 12/03/15 12/09/15 12/11/15 12/19/15 01/02/16 01/108/16 01/10/16	78-64 83-58 58-55 78-40 89-42 67-73 63-57 66-69 61-57 69-63 71-53 74-45 81-85 75-47 84-67	W W W L W W W W W	4-3-1 5-7-0 12-4-0 DNP 11-10-2 2-7-0 4-4-1 7-3-0 2-8-1 2-6-0 5-7-0 4-7-0 2-8-1 6-13-0 9-12-1 0-7-0 14-9-0	0-0-0 0-1-0 DNP 8-2-4 9-2-2 DNP	DAVIDSON,N  0-0-0  0-0-0  DNP  13-2-4  2-1-1  DNP  DNP  DNP  DNP  DNP  DNP  DNP  DN	8-7-1 4-4-0 4-0-0 20-8-1 6-3-1 9-2-0 6-4-0 2-3-2 3-3-0 2-3-2 6-6-0 4-6-0 3-4-0 3-5-1 4-4-0 4-8-0 8-6-1	24-7-0 12-7-1 14-5-1 18-4-2 10-6-3 13-3-2 11-12-1 28-5-1 17-5-3 15-11-0 26-7-0 19-10-0 13-10-0 12-9-0 15-11-1 39-14-2 7-9-2	DNP DNP DNP 4-4-0 2-4-1 DNP	
IPFW IONA at Rhode Island IU KOKOMO TRINITY CHRISTIAN at Oregon at Oregon State at Ball State BELMONT at Indiana State at Chicago State MISSOURI STATE at Belmont UIC at Oakland at Detroit MILWAUKEE GREEN BAY	11/13/15 11/15/15 11/17/15 11/18/15 11/19/15 11-22-15 11/24/15 11/28/15 12/03/15 12/09/15 12/11/15 12/19/15 12/19/15 01/02/16 01/08/16 01/10/16 01/16/16	78-64 83-58 58-55 78-40 89-42 67-73 63-57 66-69 61-57 69-63 71-53 74-45 81-85 75-47 84-67 92-74	W W W W L W W W W W W W	4-3-1 5-7-0 12-4-0 DNP 11-10-2 2-7-0 4-4-1 7-3-0 2-8-1 2-6-0 5-7-0 4-7-0 2-8-1 6-13-0 9-12-1 0-7-0	0-0-0 0-1-0 DNP 8-2-4 9-2-2 DNP	DAVIDSON,N  0-0-0  0-0-0  DNP  13-2-4  2-1-1  DNP  DNP  DNP  DNP  DNP  DNP  O-0-0  2-1-1  DNP  ONP  DNP  ONP  ONP  DNP  ONP  ONP	8-7-1 4-4-0 4-0-0 20-8-1 6-3-1 9-2-0 6-4-0 2-3-2 3-3-0 2-3-2 6-6-0 4-6-0 3-4-0 3-5-1 4-8-0 8-6-1 6-5-2	24-7-0 12-7-1 14-5-1 18-4-2 10-6-3 13-3-2 11-12-1 28-5-1 17-5-3 15-11-0 26-7-0 19-10-0 13-10-0 12-9-0 15-11-1 39-14-2 7-9-2 21-13-2	DNP DNP DNP 4-4-0 2-4-1 DNP	
IPFW IONA at Rhode Island IU KOKOMO TRINITY CHRISTIAN at Oregon at Oregon State at Ball State BELMONT at Indiana State at Chicago State MISSOURI STATE at Belmont UIC at Oakland at Detroit MILWAUKEE GREEN BAY	11/13/15 11/15/15 11/17/15 11/18/15 11/19/15 11-22-15 11/24/15 11/28/15 12/03/15 12/09/15 12/11/15 12/19/15 12/19/15 01/02/16 01/08/16 01/10/16 01/16/16 01/18/16	78-64 83-58 58-55 78-40 89-42 67-73 63-57 66-69 61-57 69-63 71-53 74-45 81-85 75-47 84-67 92-74 68-56	W W W U L W W W W W W W W W W W W W W W	4-3-1 5-7-0 12-4-0 DNP 11-10-2 2-7-0 4-4-1 7-3-0 2-8-1 2-6-0 5-7-0 4-7-0 2-8-1 6-13-0 9-12-1 0-7-0 14-9-0	0-0-0 0-1-0 DNP 8-2-4 9-2-2 DNP	DAVIDSON,N  0-0-0  0-0-0  DNP  13-2-4  2-1-1  DNP  DNP  DNP  DNP  DNP  DNP  O-0-0  2-1-1  DNP  0-0-0  DNP  DNP  DNP	8-7-1 4-4-0 4-0-0 20-8-1 6-3-1 9-2-0 6-4-0 2-3-2 3-3-0 2-3-2 6-6-0 4-6-0 3-4-0 3-5-1 4-4-0 4-8-0 8-6-1 6-5-2 12-1-0	24-7-0 12-7-1 14-5-1 18-4-2 10-6-3 13-3-2 11-12-1 28-5-1 17-5-3 15-11-0 26-7-0 19-10-0 13-10-0 12-9-0 15-11-1 39-14-2 7-9-2	DNP DNP DNP 4-4-0 2-4-1 DNP	
IPFW IONA at Rhode Island IU KOKOMO TRINITY CHRISTIAN at Oregon at Oregon State at Ball State BELMONT at Indiana State at Chicago State MISSOURI STATE at Belmont UIC at Oakland at Detroit MILWAUKEE GREEN BAY at Youngstown State at Wright State	11/13/15 11/15/15 11/15/15 11/17/15 11/18/15 11/19/15 11-22-15 11/24/15 11/28/15 12/03/15 12/03/15 12/03/15 12/11/15 12/11/15 12/19/15 01/02/16 01/08/16 01/10/16 01/10/16 01/16/16 01/18/16	78-64 83-58 58-55 78-40 89-42 67-73 63-57 66-69 61-57 69-63 71-53 74-45 81-85 75-47 84-67 92-74 68-56 85-70 96-65 62-73	W W W U U W W W W W W W W W W W W W W W	4-3-1 5-7-0 12-4-0 DNP 11-10-2 2-7-0 4-4-1 7-3-0 2-8-1 2-6-0 5-7-0 4-7-0 2-8-1 6-13-0 9-12-1 0-7-0 14-9-0 13-11-1 10-12-1 2-8-2	WILLIAMS,L  0-0-0  0-1-0  DNP  8-2-4  9-2-2  DNP  DNP  DNP  DNP  DNP  DNP  DNP  DN	DAVIDSON,N  0-0-0 0-0-0 DNP 13-2-4 2-1-1 DNP	8-7-1 4-4-0 4-0-0 20-8-1 6-3-1 9-2-0 6-4-0 2-3-2 3-3-0 2-3-2 4-6-0 4-6-0 3-4-0 3-5-1 4-4-0 4-8-0 8-6-1 6-5-2 12-1-0 2-3-0	24-7-0 12-7-1 14-5-1 18-4-2 10-6-3 13-3-2 11-12-1 28-5-1 17-5-3 15-11-0 26-7-0 19-10-0 13-10-0 12-9-0 15-11-1 39-14-2 7-9-2 21-13-2 18-3-2 14-11-0	DNP DNP DNP 4-4-0 2-4-1 DNP	
IPFW IONA at Rhode Island IU KOKOMO TRINITY CHRISTIAN at Oregon State at Ball State BELMONT at Indiana State at Chicago State MISSOURI STATE at Belmont UIC at Oakland at Detroit MILWAUKEE GREEN BAY at Youngstown State at Wright State at Northern Kentucky	11/13/15 11/15/15 11/15/15 11/17/15 11/18/15 11/19/15 11-22-15 11/24/15 11/28/15 12/03/15 12/03/15 12/03/15 12/19/15 12/19/15 12/28/15 01/02/16 01/08/16 01/10/16 01/14/16 01/16/16 01/18/16 01/22/16	78-64 83-58 58-55 78-40 89-42 67-73 63-57 66-69 61-57 69-63 71-53 74-45 81-85 75-47 84-67 92-74 68-56 85-70 96-65 62-73 71-46	W W W L W W W W W W W W W W W W W W W W	4-3-1 5-7-0 12-4-0 DNP 11-10-2 2-7-0 4-4-1 7-3-0 2-8-1 2-6-0 5-7-0 4-7-0 2-8-1 6-13-0 9-12-1 0-7-0 14-9-0 13-11-1 10-12-1 2-8-2 4-11-0	WILLIAMS,L  0-0-0  0-1-0  DNP  8-2-4  9-2-2  DNP  DNP  DNP  DNP  DNP  DNP  DNP  1-0-0  DNP  DNP  DNP  DNP  DNP  DNP  DNP  DN	DAVIDSON,N  0-0-0 0-0-0 DNP 13-2-4 2-1-1 DNP DNP DNP DNP DNP DNP DNP DNP DNP 0-0-0 2-1-1 DNP	8-7-1 4-4-0 4-0-0 20-8-1 6-3-1 9-2-0 6-4-0 2-3-2 3-3-0 2-3-2 6-6-0 4-6-0 3-4-0 3-5-1 4-4-0 4-8-0 8-6-1 6-5-2 12-1-0 2-3-0 4-1-1	24-7-0 12-7-1 14-5-1 18-4-2 10-6-3 13-3-2 11-12-1 28-5-1 17-5-3 15-11-0 26-7-0 19-10-0 13-10-0 12-9-0 15-11-1 39-14-2 7-9-2 21-13-2 18-3-2 14-11-0 12-5-1	DNP DNP DNP 4-4-0 2-4-1 DNP	
IPFW IONA at Rhode Island IU KOKOMO TRINITY CHRISTIAN at Oregon State at Ball State BELMONT at Indiana State at Chicago State MISSOURI STATE at Belmont UIC at Oakland at Detroit MILWAUKEE GREEN BAY at Youngstown State at Wright State at Northern Kentucky CLEVELAND STATE	11/13/15 11/15/15 11/15/15 11/17/15 11/18/15 11/19/15 11-22-15 11/24/15 11/28/15 12/03/15 12/03/15 12/11/15 12/19/15 12/19/15 12/19/16 01/02/16 01/02/16 01/16/16 01/16/16 01/18/16 01/22/16 01/24/16 01/28/16	78-64 83-58 58-55 78-40 89-42 67-73 63-57 66-69 61-57 69-63 71-53 74-45 81-85 75-47 84-67 92-74 68-56 85-70 96-65 62-73 71-46 77-52	W W W L L W W W W W W W W W W W W W W W	4-3-1 5-7-0 12-4-0 DNP 11-10-2 2-7-0 4-4-1 7-3-0 2-8-1 2-6-0 5-7-0 4-7-0 2-8-1 6-13-0 9-12-1 0-7-0 14-9-0 13-11-1 10-12-1 2-8-2 4-11-0 8-8-0	0-0-0 0-1-0 0-1-0 DNP 8-2-4 9-2-2 DNP DNP DNP DNP DNP DNP DNP DNP DNP 0-0-0 2-0-0 DNP 1-0-0 DNP	DAVIDSON,N  0-0-0 0-0-0 DNP 13-2-4 2-1-1 DNP DNP DNP DNP DNP DNP DNP 0-0-0 2-1-1 DNP	8-7-1 4-4-0 4-0-0 20-8-1 6-3-1 9-2-0 6-4-0 2-3-2 3-3-0 2-3-2 6-6-0 4-6-0 3-4-0 3-5-1 4-4-0 4-8-0 8-6-1 6-5-2 12-1-0 2-3-0 4-1-1 7-5-1	24-7-0 12-7-1 14-5-1 18-4-2 10-6-3 13-3-2 11-12-1 28-5-1 17-5-3 15-11-0 26-7-0 19-10-0 13-10-0 12-9-0 15-11-1 39-14-2 7-9-2 21-13-2 18-3-2 14-11-0 12-5-1 18-6-1	DNP DNP DNP L-4-4-0 2-4-1 DNP	
IPFW IONA at Rhode Island IU KOKOMO TRINITY CHRISTIAN at Oregon State at Ball State BELMONT at Indiana State at Chicago State MISSOURI STATE at Belmont UIC at Oakland at Detroit MILWAUKEE GREEN BAY at Youngstown State at Wright State at Northern Kentucky CLEVELAND STATE YOUNGSTOWN STATE	11/13/15 11/15/15 11/15/15 11/17/15 11/18/15 11/19/15 11-22-15 11/24/15 11/28/15 12/03/15 12/09/15 12/19/15 12/19/15 12/19/15 12/28/15 01/02/16 01/08/16 01/16/16 01/16/16 01/18/16 01/28/16 01/28/16 01/28/16 01/28/16 01/28/16 01/28/16	78-64 83-58 58-55 78-40 89-42 67-73 63-57 66-69 61-57 69-63 71-53 74-45 81-85 75-47 84-67 92-74 68-56 85-70 96-65 62-73 71-46 77-52 97-68	W W W L L W W W W W W W W W W W W W W W	4-3-1 5-7-0 12-4-0 DNP 11-10-2 2-7-0 4-4-1 7-3-0 2-8-1 2-6-0 5-7-0 4-7-0 2-8-1 6-13-0 9-12-1 0-7-0 14-9-0 13-11-1 10-12-1 2-8-2 4-11-0 8-8-0 11-13-0	WILLIAMS,L  0-0-0  0-1-0  DNP  8-2-4  9-2-2  DNP  DNP  DNP  DNP  DNP  O-0-0  2-0-0  DNP  DNP  DNP  DNP  DNP  DNP  DNP  DN	DAVIDSON,N  0-0-0 0-0-0 DNP 13-2-4 2-1-1 DNP DNP DNP DNP DNP DNP 0-0-0 2-1-1 DNP DNP DNP DNP DNP DNP DNP 0-0-0 DNP	8-7-1 4-4-0 4-0-0 20-8-1 6-3-1 9-2-0 6-4-0 2-3-2 3-3-0 2-3-2 6-6-0 4-6-0 3-4-0 3-5-1 4-4-0 4-8-0 8-6-1 6-5-2 12-1-0 2-3-0 4-1-1 7-5-1 16-4-2	24-7-0 12-7-1 14-5-1 18-4-2 10-6-3 13-3-2 11-12-1 28-5-1 17-5-3 15-11-0 26-7-0 19-10-0 13-10-0 12-9-0 15-11-1 39-14-2 7-9-2 21-13-2 18-3-2 14-11-0 12-5-1 18-6-1 18-7-0	DNP	
IPFW IONA at Rhode Island IU KOKOMO TRINITY CHRISTIAN at Oregon at Oregon State at Ball State BELMONT at Indiana State at Chicago State MISSOURI STATE at Belmont UIC at Oakland at Detroit MILWAUKEE GREEN BAY at Youngstown State at Wright State at Northern Kentucky CLEVELAND STATE YOUNGSTOWN STATE at UIC	11/13/15 11/15/15 11/17/15 11/18/15 11/19/15 11/24/15 11/24/15 11/28/15 12/03/15 12/09/15 12/11/15 12/19/15 01/02/16 01/02/16 01/10/16 01/16/16 01/16/16 01/18/16 01/24/16 01/24/16 01/28/16 01/28/16 01/28/16 01/28/16 01/30/16 02/06/16	78-64 83-58 58-55 78-40 89-42 67-73 63-57 66-69 61-57 69-63 71-53 74-45 81-85 75-47 84-67 92-74 68-56 85-70 96-65 62-73 71-46 77-52 97-68 73-55	W W W W W W W W W W W W W W W W W W W	4-3-1 5-7-0 12-4-0 DNP 11-10-2 2-7-0 4-4-1 7-3-0 2-8-1 2-6-0 5-7-0 4-7-0 2-8-1 6-13-0 9-12-1 0-7-0 14-9-0 13-11-1 10-12-1 2-8-2 4-11-0 8-8-0 11-13-0 8-9-0	0-0-0 0-1-0 0-1-0 DNP 8-2-4 9-2-2 DNP DNP DNP DNP DNP 0-0-0 2-0-0 DNP	DAVIDSON,N  0-0-0 0-0-0 DNP 13-2-4 2-1-1 DNP	8-7-1 4-4-0 4-0-0 20-8-1 6-3-1 9-2-0 6-4-0 2-3-2 3-3-0 2-3-2 6-6-0 4-6-0 3-4-0 3-5-1 4-4-0 4-8-0 8-6-1 6-5-2 12-1-0 2-3-0 4-1-1 7-5-1 16-4-2 11-6-2	24-7-0 24-7-0 12-7-1 14-5-1 18-4-2 10-6-3 13-3-2 11-12-1 28-5-1 17-5-3 15-11-0 26-7-0 19-10-0 13-10-0 12-9-0 15-11-1 39-14-2 7-9-2 21-13-2 18-3-2 14-11-0 12-5-1 18-6-1 18-7-0 15-7-0	DNP	
IPFW IONA at Rhode Island IU KOKOMO TRINITY CHRISTIAN at Oregon at Oregon State at Ball State BELMONT at Indiana State at Chicago State MISSOURI STATE at Belmont UIC at Oakland at Detroit MILWAUKEE GREEN BAY at Youngstown State at Wright State at Wright State at Northern Kentucky CLEVELAND STATE at UIC NORTHERN KENTUCKY	11/13/15 11/15/15 11/17/15 11/18/15 11/19/15 11/24/15 11/24/15 11/28/15 12/03/15 12/03/15 12/11/15 12/19/15 12/11/15 12/19/15 01/02/16 01/02/16 01/16/16 01/16/16 01/16/16 01/18/16 01/24/16 01/28/16 01/28/16 01/28/16 01/28/16 01/28/16 01/28/16 01/28/16 01/28/16 01/28/16 01/28/16 01/28/16 01/28/16 01/28/16 01/28/16 01/28/16 01/28/16 01/28/16	78-64 83-58 58-55 78-40 89-42 67-73 63-57 66-69 61-57 69-63 71-53 74-45 81-85 75-47 84-67 92-74 68-56 85-70 96-65 62-73 71-46 77-52 97-68 73-55 64-52	W W W W W W W W W W W W W W W W W W W	4-3-1 5-7-0 12-4-0 DNP 11-10-2 2-7-0 4-4-1 7-3-0 2-8-1 2-6-0 5-7-0 4-7-0 2-8-1 6-13-0 9-12-1 0-7-0 14-9-0 13-11-1 10-12-1 2-8-2 4-11-0 8-8-0 11-13-0 8-9-0 0-6-0	0-0-0 0-1-0 DNP 8-2-4 9-2-2 DNP DNP DNP DNP DNP DNP DNP 0-0-0 2-0-0 DNP DNP DNP DNP DNP 0-0-0 DNP	DAVIDSON,N  0-0-0 0-0-0 DNP 13-2-4 2-1-1 DNP DNP DNP DNP DNP DNP O-0-0 2-1-1 DNP DNP DNP DNP DNP DNP DNP O-0-0 DNP	8-7-1 4-4-0 4-0-0 20-8-1 6-3-1 9-2-0 6-4-0 2-3-2 3-3-0 2-3-2 6-6-0 4-6-0 3-4-0 3-5-1 4-4-0 4-8-0 8-6-1 6-5-2 12-1-0 2-3-0 4-1-1 7-5-1 16-4-2 11-6-2 4-8-5	24-7-0 12-7-1 14-5-1 18-4-2 10-6-3 13-3-2 11-12-1 28-5-1 17-5-3 15-11-0 26-7-0 19-10-0 13-10-0 12-9-0 15-11-1 39-14-2 7-9-2 21-13-2 18-3-2 14-11-0 12-5-1 18-6-1 18-7-0 15-7-0 9-9-0	DNP	
IPFW IONA at Rhode Island IU KOKOMO TRINITY CHRISTIAN at Oregon at Oregon State at Ball State BELMONT at Indiana State at Chicago State MISSOURI STATE at Belmont UIC at Oakland at Detroit MILWAUKEE GREEN BAY at Youngstown State at Wright State at Northern Kentucky CLEVELAND STATE YOUNGSTOWN STATE at UIC NORTHERN KENTUCKY WRIGHT STATE	11/13/15 11/15/15 11/15/15 11/17/15 11/18/15 11/19/15 11-22-15 11/24/15 11/28/15 12/09/15 12/19/15 12/11/15 12/19/15 12/19/15 01/02/16 01/08/16 01/10/16 01/16/16 01/16/16 01/18/16 01/24/16 01/28/16 01/28/16 01/28/16 01/28/16 01/28/16 01/28/16 02/11/16 02/13/16	78-64 83-58 58-55 78-40 89-42 67-73 63-57 66-69 61-57 69-63 71-53 74-45 81-85 75-47 84-67 92-74 68-56 85-70 96-65 62-73 71-46 77-52 97-68 73-55 64-52 59-61	W W W L W W W W W W W W W W W W L W	4-3-1 5-7-0 12-4-0 DNP 11-10-2 2-7-0 4-4-1 7-3-0 2-8-1 2-6-0 5-7-0 4-7-0 2-8-1 6-13-0 9-12-1 0-7-0 14-9-0 13-11-1 10-12-1 2-8-2 4-11-0 8-8-0 11-13-0 8-9-0 0-6-0 0-5-0	0-0-0 0-1-0 DNP 8-2-4 9-2-2 DNP DNP DNP DNP DNP DNP DNP DNP D-0-0 2-0-0 DNP	DAVIDSON,N  0-0-0 0-0-0 DNP 13-2-4 2-1-1 DNP DNP DNP DNP DNP 0-0-0 2-1-1 DNP	8-7-1 4-4-0 4-0-0 20-8-1 6-3-1 9-2-0 6-4-0 2-3-2 3-3-0 2-3-2 6-6-0 4-6-0 3-4-0 3-5-1 4-4-0 4-8-0 8-6-1 6-5-2 12-1-0 2-3-0 4-1-1 7-5-1 16-4-2 11-6-2 4-8-5 5-1-0	24-7-0 12-7-1 14-5-1 18-4-2 10-6-3 13-3-2 11-12-1 28-5-1 17-5-3 15-11-0 26-7-0 19-10-0 13-10-0 12-9-0 15-11-1 39-14-2 7-9-2 21-13-2 18-3-2 14-11-0 12-5-1 18-6-1 18-7-0 15-7-0 9-9-0 14-6-3	DNP	
IPFW IONA at Rhode Island IU KOKOMO TRINITY CHRISTIAN at Oregon at Oregon State at Ball State BELMONT at Indiana State at Chicago State MISSOURI STATE at Belmont UIC at Oakland at Detroit MILWAUKEE GREEN BAY at Youngstown State at Wright State at Northern Kentucky CLEVELAND STATE at UIC NORTHERN KENTUCKY	11/13/15 11/15/15 11/17/15 11/18/15 11/19/15 11/24/15 11/24/15 11/28/15 12/03/15 12/03/15 12/11/15 12/19/15 12/11/15 12/19/15 01/02/16 01/02/16 01/16/16 01/16/16 01/16/16 01/18/16 01/24/16 01/28/16 01/28/16 01/28/16 01/28/16 01/28/16 01/28/16 01/28/16 01/28/16 01/28/16 01/28/16 01/28/16 01/28/16 01/28/16 01/28/16 01/28/16 01/28/16 01/28/16	78-64 83-58 58-55 78-40 89-42 67-73 63-57 66-69 61-57 69-63 71-53 74-45 81-85 75-47 84-67 92-74 68-56 85-70 96-65 62-73 71-46 77-52 97-68 73-55 64-52	W W W W W W W W W W W W W W W W W W W	4-3-1 5-7-0 12-4-0 DNP 11-10-2 2-7-0 4-4-1 7-3-0 2-8-1 2-6-0 5-7-0 4-7-0 2-8-1 6-13-0 9-12-1 0-7-0 14-9-0 13-11-1 10-12-1 2-8-2 4-11-0 8-8-0 11-13-0 8-9-0 0-6-0	0-0-0 0-1-0 DNP 8-2-4 9-2-2 DNP DNP DNP DNP DNP DNP DNP 0-0-0 2-0-0 DNP DNP DNP DNP DNP 0-0-0 DNP	DAVIDSON,N  0-0-0 0-0-0 DNP 13-2-4 2-1-1 DNP DNP DNP DNP DNP DNP O-0-0 2-1-1 DNP DNP DNP DNP DNP DNP DNP O-0-0 DNP	8-7-1 4-4-0 4-0-0 20-8-1 6-3-1 9-2-0 6-4-0 2-3-2 3-3-0 2-3-2 6-6-0 4-6-0 3-4-0 3-5-1 4-4-0 4-8-0 8-6-1 6-5-2 12-1-0 2-3-0 4-1-1 7-5-1 16-4-2 11-6-2 4-8-5	24-7-0 12-7-1 14-5-1 18-4-2 10-6-3 13-3-2 11-12-1 28-5-1 17-5-3 15-11-0 26-7-0 19-10-0 13-10-0 12-9-0 15-11-1 39-14-2 7-9-2 21-13-2 18-3-2 14-11-0 12-5-1 18-6-1 18-7-0 15-7-0 9-9-0	DNP	

## 2015-2016 Valparaiso Men's Basketball Valparaiso Game-by-Game Highs (as of Feb 20, 2016) All games

Opponent				Rebounds	Assists	Steals	Blocked shots
IPFW	11/13/15 78-64 24-PETER		24-PETERS, Alec	7-ADEKOYA, Jubril PETERS, Alec SKARA, David	4-CARTER, Keith	3-CARTER, Keith	2-SKARA, David
IONA	11/15/15	83-58	17-WALKER, Tevonn	7-PETERS, Alec FERNANDEZ, Vashi HAMMINK, Shane	5-CARTER, Keith JOSEPH, Max	3-JOSEPH, Max PETERS, Alec	7-FERNANDEZ, Vas
at Rhode Island	11/17/15	58-55	14-PETERS, Alec	CARTER, Keith		3-CARTER, Keith	2-FERNANDEZ, Vas
IU KOKOMO	11/18/15	78-40	20-ADEKOYA, Jubril	9-NICKERSON, E. Vi	5-JOSEPH, Max	4-WILLIAMS, Lexus	1-WALKER, Tevonn
TRINITY CHRISTIAN	11/19/15	89-42	20-WALKER, Darien	10-WALKER, Darien FERNANDEZ, Vashi	3-CARTER, Keith PETERS, Alec	2-FERNANDEZ, Vas DAVIDSON, Nick	1-CARTER, Keith FERNANDEZ, Vashi
at Oregon	11-22-15	67-73	14-WALKER, Tevonn	7-FERNANDEZ, Vas CARTER, Keith	4-HAMMINK, Shane	3-WALKER, Darien	4-FERNANDEZ, Vas
at Oregon State	11/24/15	63-57	15-HAMMINK, Shane WALKER, Tevonn	12-PETERS, Alec	4-CARTER, Keith	3-HAMMINK, Shane	2-FERNANDEZ, Vas
at Ball State	11/28/15	66-69	28-PETERS, Alec	8-WALKER, Darien	4-CARTER, Keith NICKERSON, E. Vic		1-FERNANDEZ, Vas
BELMONT	12/03/15	61-57	17-PETERS, Alec	8-FERNANDEZ, Vas	3-PETERS, Alec	2-NICKERSON, E. Vi	2-FERNANDEZ, Vas
at Indiana State	12/09/15	69-63	15-NICKERSON, E. Vi PETERS, Alec	11-PETERS, Alec	2-HAMMINK, Shane CARTER, Keith ADEKOYA, Jubril	2-CARTER, Keith NICKERSON, E. Vic PETERS, Alec	2-FERNANDEZ, Vas
at Chicago State	12/11/15	71-53	26-PETERS, Alec	7-FERNANDEZ, Vas PETERS, Alec	9-CARTER, Keith	4-CARTER, Keith	2-FERNANDEZ, Vas
MISSOURI STATE	12/19/15	74-45	19-PETERS, Alec	10-PETERS, Alec	7-CARTER, Keith	2-CARTER, Keith FERNANDEZ, Vashi WALKER, Tevonn	1-SKARA, David FERNANDEZ, Vashi WALKER, Darien
at Belmont	12/28/15	81-85	19-HAMMINK, Shane	10-PETERS, Alec	5-CARTER, Keith	3-CARTER, Keith	1-FERNANDEZ, Vas SKARA, David ADEKOYA, Jubril PETERS, Alec
UIC	01/02/16	75-47	15-CARTER, Keith	13-FERNANDEZ, Vas	5-WALKER, Tevonn	3-CARTER, Keith ADEKOYA, Jubril	6-FERNANDEZ, Vas
at Oakland	01/08/16	84-67	24-WALKER, Tevonn	12-FERNANDEZ, Vas	6-CARTER, Keith SKARA, David	1-CARTER, Keith PETERS, Alec ADEKOYA, Jubril	3-FERNANDEZ, Vas
at Detroit MILWAUKEE	01/10/16 01/14/16		39-PETERS, Alec 14-FERNANDEZ, Vas	14-PETERS, Alec	7-CARTER, Keith 3-WALKER, Tevonn	2-CARTER, Keith 2-WALKER, Darien	3-FERNANDEZ, Vas 2-FERNANDEZ, Vas
MILWAUKLL	01/14/10	00-00	14-1 ERNANDEZ, Vas	PETERS, Alec	3-WALKER, TEVOIIII	WALKER, Tevonn	2-1 ERNANDEZ, Vas
GREEN BAY	01/16/16	85-70	21-PETERS, Alec	13-PETERS, Alec	4-CARTER, Keith	1-WALKER, Tevonn CARTER, Keith PETERS, Alec WALKER, Darien SKARA, David HAMMINK, Shane	5-FERNANDEZ, Vas
at Youngstown State	01/18/16	96-65	18-WALKER, Darien PETERS, Alec	12-FERNANDEZ, Vas	3-SKARA, David WALKER, Tevonn	3-WALKER, Tevonn	3-FERNANDEZ, Vas
at Wright State	1/22/16	62-73		11-PETERS, Alec	2-WALKER, Tevonn FERNANDEZ, Vashi HAMMINK, Shane CARTER, Keith	3-FERNANDEZ, Vas	1-FERNANDEZ, Vas
at Northern Kentucky	01/24/16	71-46	16-CARTER, Keith	11-FERNANDEZ, Vas	3-SKARA, David WALKER, Tevonn	2-WALKER, Tevonn	2-ADEKOYA, Jubril
CLEVELAND STATE	01/28/16	77-52	18-PETERS, Alec	8-FERNANDEZ, Vas	7-CARTER, Keith	1-NICKERSON, E. Vi	5-FERNANDEZ, Vas

## 2015-2016 Valparaiso Men's Basketball Valparaiso Game-by-Game Highs (as of Feb 20, 2016) All games

Opponent	Date	Score	Points	Rebounds	Assists	Steals	Blocked shots
VOUNOGEOWN GEATE	04/04/4	27.42	40.057500.11	40.55504440557.44	E MOVEDOON E M	CARTER, Keith ADEKOYA, Jubril PETERS, Alec JOSEPH, Max HAMMINK, Shane	0.550VVVD57.V
YOUNGSTOWN STATE	01/30/16	97-68	18-PETERS, Alec	13-FERNANDEZ, Vas	5-NICKERSON, E. Vi	1-WALKER, Tevonn NICKERSON, E. Vic SKARA, David PETERS, Alec JOSEPH, Max	2-FERNANDEZ, Vas
at UIC	02/06/16	73-55	15-PETERS, Alec	9-FERNANDEZ, Vas	8-CARTER, Keith	5-CARTER, Keith	6-FERNANDEZ, Vas
NORTHERN KENTUCKY	02/11/16	64-52	16-CARTER, Keith	9-PETERS, Alec	5-ADEKOYA, Jubril HAMMINK, Shane	4-ADEKOYA, Jubril	6-FERNANDEZ, Vas
WRIGHT STATE	02/13/16	59-61	14-PETERS, Alec	6-PETERS, Alec	6-CARTER, Keith	3-ADEKOYA, Jubril CARTER, Keith	3-FERNANDEZ, Vas
at Cleveland State	2/16/16	66-43	15-PETERS, Alec	10-PETERS, Alec	4-CARTER, Keith	1-HAMMINK, Shane SKARA, David JOSEPH, Max FERNANDEZ, Vashi WALKER, Darien WALKER, Tevonn PETERS, Alec	6-FERNANDEZ, Vas
OAKLAND	02/19/16	86-84	16-PETERS, Alec	14-PETERS, Alec	7-CARTER, Keith	1-CARTER, Keith NICKERSON, E. Vic HAMMINK, Shane	3-FERNANDEZ, Vas

### **Individual Career History**

ADEKOYA, Jubril																			
			Total		3-Point		F-Throws		Rebounds		unds								Scoring
Season	gp-gs	min/avg	fg-fga	pct	fg-fga	pct	ft-fta	pct	off	def	tot	avg	pf	fo	ast	to	blk	stl	pts avg
2013-14	34-24	650/19.1	73-136	.537	5-29	.172	45-73	.616	24	93	117	3.4	73	2	43	43	2	15	196 5.8
2014-15 2015-16	32-4 28-1	633/19.8 524/18.7	56-117 65-127	.479 .512	1-3 14-23	.333	38-68 40-52	.559 .769	50 34	84 86	134 120	4.2 4.3	73 60	0 1	21 24	29 37	8 8	17 21	151 4.7 184 6.6
TOTAL	94-29	1807/19.2	194-380	.512	20-55	.364	123-193	.637	108	263	371	3.9	206	3	88	109	18	53	531 5.6
,							CARTER,					- '							
				1				1											
			Total		3-Point		F-Throw			Rebo									Scoring
Season	gp-gs	min/avg	fg-fga	pct	fg-fga	pct	ft-fta	pct	off	def	tot	avg	pf	fo	ast	to	<u>blk</u>	stl	pts avg
2012-13* 2013-14	3-0 22-4	39/13.0 407/18.5	3-4 43-101	.750 .426	2-2 18-45	1.000	1-3 22-33	.333 .667	0	3 36	3 39	1.0 1.8	3 47	0 1	3 51	1 37	0 3	23	9 3.0 126 5.7
2013-14	24-17	662/27.6	74-161	.460	32-86	.372	21-31	.677	12	72	84	3.5	48	2	89	43	6	30	201 8.4
2015-16	27-27	735/27.2	88-210	.419	41-112	.366	39-65	.600	14	72	86	3.2	58	3	112	40	7	39	256 9.5
TOTAL		1804/24.7	205-472	.434	91-243	.374	82-129	.636	29	180	209	2.9	153	6	252	120	16	92	583 8.0
All*	76-48	1843/24.3	208-476	.437	93-245	.380	83-132	.629	29	183	212	2.8	156	6	255	121	16	93	592 7.8
* Statistics	from prior	team/schoo	I																
							DAVIDSOI	N, Nic	k										
		1	Total	1	3-Point	1	F-Throw	,		Rebo	unds	1						ı	Scoring
Season	gp-gs	min/avg	fg-fga	pct	fg-fga	pct	ft-fta	pct	off	def	tot	avg	pf	fo	ast	to	blk	stl	pts avg
2013-14	14-0	67/4.8	7-15	.467	2-5	.400		1.000	2	6	8	0.6	1	0	10	3	0	3	22 1.6
2014-15	15-1	94/6.3	8-22	.364	6-14	.429		1.000	3	5	8	0.5	3	0	6	6	0	3	28 1.9
2015-16	12-0	76/6.3	7-18	.389	2-8	.250	13-14	.929	1	4	5	0.4	6	0	6	1	0	3	29 2.4
TOTAL	41-1	237/5.8	22-55	.400	10-27	.370	25-26	.962	6	15	21	0.5	10	0	22	10	0	9	79 1.9
						FI	ERNANDE	Z, Vas	hil										
		1	Total	1	3-Point	- 1	F-Throw	s		Rebo	unds								Scoring
Season	gp-gs	min/avg	fg-fga	pct	fg-fga	pct	ft-fta	pct	off	def	tot	avg	pf	fo	ast	to	blk	stl	pts avg
2012-13	27-0	197/7.3	13-22	.591	0-0	.000	4-14	.286	10	28	38	1.4	29	0	4	18	14	2	30 1.1
2013-14	34-17	655/19.3	52-90	.578	0-0	.000	41-86	.477	53	120	173	5.1	101	7	6	36	58	13	145 4.3
2014-15	34-32	841/24.7	93-165	.564	0-0	.000	48-94	.511	78	123	201	5.9	94	2	11	32	98	15	234 6.9
2015-16 TOTAL	27-27 122-76	681/25.2 2374/19.5	69-136 227-413	.507 .550	0-0 0-0	.000	24-53 117-247	.453 .474	80 221	126 397	206 618	7.6 5.1	82 306	3 12	13 34	37 123	81 251	15 45	162 6.0 571 4.7
,							HAMMINK,	'											
		1		ſ		<u>'</u>		1				ı						1	
Season	an ac	min/avg	Total fg-fga	nct	3-Point fg-fga	nct	F-Throw ft-fta	s pct	off	Rebo def	unds tot	ava	pf	fo	act	to	blk	stl	Scoring
2012-13*	<b>gp-gs</b> 26-2	281/10.8	19-19a 19-55	.345	5-22	.227	11-119	.579	24	19	43	avg 1.7	29	0	20	20	3	4	<b>pts avg</b> 54 2.1
2012-13	21-0	121/5.8	9-16	.563	0-3	.000	2-7	.286	10	11	21	1.0	15	0	4	10	1	2	20 1.0
2015-16	26-2	505/19.4	79-149	.530	12-44	.273	46-58	.793	14	59	73	2.8	47	1	40	52	3	19	216 8.3
TOTAL	26-2	505/19.4	79-149	.530	12-44	.273	46-58	.793	14	59	73	2.8	47	1	40	52	3	19	216 8.3
All*	73-4	907/12.4	107-220	.486	17-69	.246	59-84	.702	48	89	137	1.9	91	1	64	82	7	25	290 4.0
* Statistics from prior team/school																			
				JOSEPH, Max															
					3-Point F-Throws Rebounds														
		1	Total	1	3-Point	- 1	F-Throw	s		Rehn	unds							1	Scorina
Season	gp-as	min/aval	Total fg-fga	pct	3-Point fg-fga	pct	F-Throw ft-fta		off			avo	pf	fo	ast	to	blk	stl	Scoring pts avg
Season 2014-15	<b>gp-gs</b> 28-0	min/avg 306/10.9	Total fg-fga 16-37	pct .432	3-Point fg-fga 4-12	pct .333	F-Throw ft-fta 15-28	s pct .536	off 9	Rebo def	unds tot 28	<b>avg</b>	<b>pf</b> 31	<u>fo</u>	ast 31	to 27	blk 3	stl 8	Scoring  pts avg  51 1.8
			fg-fga		fg-fga		ft-fta	pct		def	tot								pts avg

#### **Individual Career History**

LEVINGSTON SIMON, C.																			
			Total		3-Point F-Throws				Rebo	unds								Scoring	
Season	gp-gs	min/avg	fg-fga	pct	fg-fga	pct	ft-fta	pct	off	def	tot	avg	pf	fo	ast	to	blk	stl	pts avg
2013-14*	8-0	18/2.3	0-2	.000	0-0	.000	0-0	.000	0	3	3	0.4	5	0	1	0	0	2	0.0
2015-16 TOTAL	10-0 10-0	41/4.1 41/4.1	4-6 4-6	.667 .667	0-0 0-0	.000	0-0 0-0	.000	5 5	7 7	12 12	1.2 1.2	11 11	1 1	2 2	1 1	0	0	8 0.8 8 0.8
All*	18-0	59/3.3	4-0 4-8	.500	0-0	.000	0-0	.000	5	10	15	0.8	16	1	3	1	0	2	8 0.4
7.11	10 0	07/0.0[	10	.000	0 0	.0001	0 0	.000	0	10	10	0.0	10	· ·	3	•	O	-1	0 0.1
* Statistics f	rom prior	team/schoo	ol																
						NIC	CKERSON	E. Vi	ctor										
			Total		3-Point F-Throws Rebou						unds								Scoring
Season	gp-gs	min/avg	fg-fga	pct	fg-fga	pct	ft-fta	pct	off	def	tot	avg	pf	fo	ast	to	blk	stl	pts avg
2011-12*	30-4	506/16.9	30-93	.323	3-19	.158	29-53	.547	25	37	62	2.1	52	1	24	32	6	23	92 3.1
2012-13* 2014-15	30-15 33-17	674/22.5	54-151 70-170	.358	11-47 13-43	.234	54-80 53-75	.675 .707	22	57 53	79 71	2.6 2.2	60 60	1 1	34 64	50 68	4 5	20 23	173 5.8 206 6.2
2014-15	23-5	628/19.0 345/15.0	28-93	.412 .301	5-29	.302	44-59	.746	18 11	43	54	2.2	60 44	0	30	38	2	13	105 4.6
TOTAL	56-22	973/17.4	98-263	.373	18-72	.250	97-134	.724	29	96	125	2.2	104	1	94	106	7	36	311 5.6
All*	116-41	2153/18.6	182-507	.359	32-138	.232	180-267	.674	76	190	266	2.3	216	3	152	188	17	79	576 5.0
* Statistics f	rom prior	team/schoo	ol																
							PETERS,	Alec											
		1	Tatal	1	2 Daint	1	ГТЬ	. 1		Daha		1						1	Caarina
Socon	an ac	min/aya	Total fg-fga	nct	3-Point fg-fga	nct	F-Throw: ft-fta	pct	off	Rebo def	unas tot	2)/(2	pf	fo	act	to	blk	stl	Scoring
Season 2013-14	gp-gs 34-34	min/avg 1006/29.6	154-314	.490	57-149	.383	68-88	.773	33	131	164	4.8	— <del>рі</del> 75	<b>fo</b> 0	<u>ast</u> 49	<u>to</u> 65	5	29	pts avg 433 12.7
2014-15		1039/30.6	195-399	.489	83-178	.466	97-117	.829	64	163	227	6.7	67	0	42	49	11	24	570 16.8
2015-16	28-28	845/30.2	155-310	.500	64-144	.444	89-105	.848	68	158	226	8.1	60	0	28	41	7	22	463 16.5
TOTAL	96-96	2890/30.1	504-1023	.493	204-471	.433	254-310	.819	165	452	617	6.4	202	0	119	155	23	75	1466 15.3
							SKARA, I	David											
			Total		3-Point		F-Throw:	s		Rebo	unds								Scoring
Season	gp-gs	min/avg	fg-fga	pct	fg-fga	pct	ft-fta	pct	off	def	tot	avg	pf	fo	ast	to	blk	stl	pts avg
2014-15	34-1	673/19.8	66-140	.471	14-48	.292	38-47	.809	28	80	108	3.2	64	4	60	46	10	20	184 5.4
2015-16 TOTAL	23-13 57-14	466/20.3 1139/20.0	54-122 120-262	.443 .458	15-51 29-99	.294	30-41 68-88	.732 .773	25 53	44 124	69 177	3.0 3.1	48 112	2	37 97	29 75	8 18	10 30	153 6.7 337 5.9
1011/12	07 11	1107/20.0	120 202	. 100		•		·		121		5.1	112	O	,,	70	10	301	301 3.7
							WALKER,	<u>Darie</u>	n										
			Total		3-Point		F-Throw:	s		Rebo	unds								Scoring
Season	gp-gs	min/avg	fg-fga	pct	fg-fga	pct	ft-fta	pct	off	def	tot	avg	pf	fo	ast	to	blk	stl	pts avg
2014-15	34-29	924/27.2	129-333	.387	53-147	.361	53-83	.639	31	124	155	4.6	52	0	60	56	10	26	364 10.7
2015-16 TOTAL	27-12 61-41	551/20.4 1475/24.2	76-199 205-532	.382 .385	32-93 85-240	.344	30-37 83-120	.811 .692	21 52	82 206	103 258	3.8 4.2	40 92	0	28 88	28 84	3 13	18 44	214 7.9 578 9.5
	<b>0.</b>		200 002	.000				•				1	,_	Ū	00	0.	.0	,	0.0 7.0
		1		1		\	NALKER,		<u>n</u>									1	
			Total		3-Point		F-Throw:			Rebo			_			į.			Scoring
Season	gp-gs	min/avg	fg-fga	pct	fg-fga	pct	ft-fta	pct	off	def	tot	avg	pf	fo_	ast	to	blk	stl	pts avg
2014-15 2015-16	34-33 24-24	920/27.1 566/23.6	119-268 87-209	.444 .416	27-79 26-77	.342	84-117 46-72	.718 .639	37 24	78 65	115 89	3.4 3.7	62 63	0 2	57 43	52 29	3	37 22	349 10.3 246 10.3
TOTAL	58-57		206-477	.432	53-156	.340	130-189	.688		143	204	3.5	125	2	100	81	6	59	595 10.3
·		,		•			NILLIAMS,	·	S									•	
		1	<b>.</b>	1	25::	1		1		D.1		ı						1	Coorter
Concor	an ac	minlove	Total	not	3-Point	not	F-Throw:		off	Rebo		20.72	nf	fo	act.	to	Ыŀ	اب	Scoring
Season	<u>gp-gs</u>	min/avg	fg-fga 71 107	200	fg-fga	227	ft-fta	700l	0ff 12	def 50	tot	avg	pf	fo 2	ast on	to	blk 2	stl 25	pts avg

.380 .321 .372

71-187

9-28 80-215

796/23.4

91/7.6 887/19.3

34-23

12-0

46-23

2013-14 2015-16

TOTAL

.337 .176 .310

28-83

3-17

31-100

52-66

3-5 55-71

58

8

66

12 3 15

.788

.600 .775

70

11

81

2.1 0.9 1.8

2

0 2

81 59

6 87

70 8 78

3 0 3

4

63

35 6 41

222 24 246 6.5 2.0 5.3