

# Men's Basketball Game Notes

Contact: AARON LEAVITT Aaron.Leavitt@valpo.edu Office: 219.464.6953 Cell: 219.476.6680 www.valpoathletics.com

Valpo Sports Media Relations Athletics-Recreation Center 1009 Union Street Valparaiso IN 46383

# 2015-16 Schedule and Results

|          | 10 Corrodate arta                | - Tooulto     |
|----------|----------------------------------|---------------|
| Date     | Opponent                         | Time/Result   |
| Nov. 3   | <b>Indianapolis</b> (exhibition) | W 75-67       |
| Nov. 13  | IPFW                             | W 78-64       |
| Nov. 15  | Iona!                            | W 83-58       |
| Nov. 17  | at Rhode Island                  | W 58-55       |
| Nov. 18  | IU Kokomo!                       | W 78-40       |
| Nov. 19  | Trinity Christian!               | W 89-42       |
| Nov. 22  | at #25/rv Oregon                 | L 73-67       |
| Nov. 24  | at Oregon State!                 | W 63-57       |
| Nov. 28  | at Ball State                    | L 69-66       |
| Dec. 3   | Belmont                          | W 61-57       |
| Dec. 9   | at Indiana State                 | W 69-63       |
| Dec. 11  | at Chicago State                 | W 71-53       |
| Dec. 19  | Missouri State                   | W 74-45       |
| Dec. 28  | at Belmont                       | L 85-81       |
| Jan. 2   | UIC *                            | W 75-47       |
| Jan. 8   | at Oakland *                     | W 84-67       |
| Jan. 10  | at Detroit *                     | W 92-74       |
| Jan. 14  | Milwaukee *                      | W 68-56       |
| Jan. 16  | Green Bay *                      | W 85-70       |
| Jan. 18  | at Youngstown State *            | W 96-65       |
| Jan. 22  | at Wright State *                | L 73-62       |
| Jan. 24  | at Northern Kentucky *           | W 71-46       |
| Jan. 28  | Cleveland State *                | W 77-52       |
| Jan. 30  | Youngstown State *               | W 97-68       |
| Feb. 6   | at UIC *                         | W 73-55       |
| Feb. 11  | Northern Kentucky *              | W 64-52       |
| Feb. 13  | Wright State *                   | L 61-59       |
| Feb. 16  | at Cleveland State *             | 6 p.m.        |
| Feb. 19  | Oakland *                        | 7 p.m.        |
| Feb. 21  | Detroit *                        | 1:30 p.m.     |
| Feb. 26  | at Milwaukee *                   | 6 p.m./8 p.m. |
| Feb. 28  | at Green Bay *                   | 1 p.m.        |
| Mar. 5-8 | at Horizon League Champi         | ionship       |
|          | (D. 4                            | •             |

### All times Central.

(Detroit, Mich.)

Home games in bold and played at Athletics-Recreation Center.

- ! Beaver Showcase (Campus sites)
- \* indicates Horizon League game

# #--/rv Valparaiso (21-5, 11-2 Horizon) Game #27 - Tuesday, February 16 - 6 p.m. CT at Cleveland State (8-18, 3-10 Horizon) Quicken Loans Arena (20,562) - Cleveland, Ohio

**Next Up in Crusader Basketball:** The Valparaiso University men's basketball team looks to bounce back from just its second loss of the Horizon League slate on Tuesday evening as the Crusaders take on Cleveland State at Quicken Loans Arena. Valpo has not lost consecutive games in the last two seasons.

**Last Time Out:** The Crusaders rallied back from a nine-point halftime deficit and led by six points with inside of two minutes to play, but Wright State scored the final eight points of the game – capped by a tip-in from Biggie Minnis with one second remaining – to defeat Valpo 61-59 on Saturday evening at the ARC. Alec Peters paced the Crusaders with 14 points and six rebounds.

Following the Crusaders: Video – ESPN3

Radio - WVUR (95.1 FM, Valparaiso) - Todd Ickow (PxP) and Aaron Leavitt (Color)

Links for the video, audio and live stats will be available at ValpoAthletics.com.

**Head Coach Bryce Drew:** Bryce Drew (115-47) is in his fifth season at the helm of the Crusader men's basketball program in 2015-16. In his first four years, Drew has led Valpo to three Horizon League regular season titles, two Horizon League tournament championships and four postseason berths, including a pair of NCAA Tournament appearances. The 2012 and 2015 HL Coach of the Year, Drew ascended to the head coaching position on May 17, 2011 after spending six seasons as an assistant and associate head coach with the Crusaders.

**Series Notes:** Cleveland State holds a 30-17 advantage in the all-time series over Valpo, but the Crusaders have a slight 10-9 edge since they joined the Horizon League for the 2007-08 season. Valpo has won eight of the last 10 matchups between the two teams, including a 77-52 victory over the Vikings earlier this season at the ARC. Alec Peters scored a team-high 18 points in the win, as Valpo shot 50% from the field and out-rebounded CSU by a 41-22 margin.



@ValpoBasketball
#ValpoGameday
#GoValpo



Valpo Men's Basketball



# Men's Basketball Game Notes

Contact: AARON LEAVITT Aaron.Leavitt@valpo.edu Office: 219.464.6953 Cell: 219.476.6680 www.valpoathletics.com

Valpo Sports Media Relations Athletics-Recreation Center 1009 Union Street Valparaiso IN 46383

### @ValpoBasketball...

- ...and the @HorizonLeague
- Valpo has been picked to win the Horizon League in preseason polling, earning 36 of the 43 first-place votes.
- The Crusaders have not finished worse than their preseason projection in the last five years.
- Junior Alec Peters was named to the preseason First Team All-League for a second straight season.
- Seniors Vashil Fernandez and Darien Walker and sophomore Tevonn Walker all earned spots on the preseason Second Team.

### ...looking back at last year

- Valpo won a program-record 28 games en route to the Horizon League regular season and tournament titles.
- The Crusaders advanced to the NCAA Tournament for the ninth time since 1996 and the 14th time overall.
- Valpo has won two of the last three Horizon League Championships and three of the last four HL regular season titles.
- The Crusaders are one of just four programs in league history to capture at least three regular season titles in a four-year span.
- Bryce Drew was named Horizon League Coach of the Year for the second time, as well as NABC District Coach of the Year.
- Alec Peters was a First Team All-League selection and an NABC First Team All-District choice.
- Vashil Fernandez was named HL Defensive Player of the Year and a member of the All-Defensive Team.
- Jubril Adekoya claimed Sixth Man of the Year honors, while Tevonn Walker earned a spot on the All-Freshman Team.

### ...notes from Wright State

- The Crusaders suffered their first home loss since December of 2014 in falling to the Raiders.
- Valpo trailed at halftime for the first time in Horizon League play this year.
- The Crusaders' nine-point halftime deficit (33-24) was their largest since being down 10 at the break to New Mexico in their last previous home loss.
- Valpo out-rebounded Wright State 31-25 and pulled down 11 offensive rebounds to the Raiders' four.
- The Crusaders out-scored WSU on second chance points, 17-2, but the Raiders' two second chance points came on the game-deciding basket.
- Valpo scored just six points off of 14 Wright State turnovers, while the Raiders tallied 19 points off of 15 Crusader miscues..
- The Crusaders shot just 26.9% (7-of-26) from 3-point range, their worst percentage from deep since hitting 7-of-28 at Detroit earlier this year.

### ...looking ahead

- Valpo then returns home for its final home weekend of the season this coming weekend, hosting Oakland on Friday, Feb. 19 and Detroit on Sunday, Feb. 21.
- The game against the Golden Grizzlies will be broadcast live on ESPNU.

### ...on the road

- The game at Cleveland State is the seventh road test for the Crusaders within Horizon League play, as Valpo now owns a 5-1 mark on the road in league action.
- Valpo ended the non-league slate 4-3 in true road games.
- The Crusaders have secured an above-.500 winning percentage in true road games this season, the third time in the last four years they've had a winning road record after not doing so in the previous 10 seasons.
- Last season, Valpo went 8-4 in true road games, including a 5-3 mark in Horizon League road contests, and 13-5 overall in games away from home.

### @CSU\_Basketball

- Cleveland State enters Tuesday night's game at 8-18 overall this season and own a 3-10 record in Horizon League play.
- The Vikings snapped a five-game losing streak last time out, earning a 64-59 win at Youngstown State.
- CSU is paced by Rob Edwards and Demonte Flannigan, both of whom average 11.8 ppg Flannigan on 49.4% shooting from the field.

- The Vikings will be short their leading rebounder, Vinny Zollo, against the Crusaders due to suspension.

### **Bouncing Back After a Loss**

- In Bryce Drew's fifth season as head coach, the Crusaders have proven strong at bouncing back with a victory following a defeat.
- Valpo owns a 34-8 record in games following a loss under Bryce Drew, including an 9-0 mark in the last two seasons the Crusaders own an average margin of victory of 18.6 points in such games in the last two years.
- The Crusaders have not suffered back-to-back losses since closing the 2013-14 season with a loss in the HL tournament semifinals and a defeat in the first round of the CIT.

#### Rolling in the Wins

- This season marks the fourth time in Crusader history that Valpo won 21 times in 25 games or fewer.
- Last year's team also was 21-4 through 25 games, and would go on to be 25-4 before suffering its fifth loss, en route to a school-record 28 victories.
- Prior to that, you had to go back to the FDR administration, as the "World's Tallest Team" in 1944-45 ended the season 21-3 reaching 21 wins in just 24 games.
- The Crusaders won their first 19 games in 1923-24 en route to a 24-4 record, while the 1930-31 squad finished at 16-2.
- This year's team reached 20 victories with the win over UIC the 19th team in Valpo men's basketball history to win at least 20 games and the fourth under Bryce Drew.

### No Doubt In League Play

- Outside of the losses to WSU, the Crusaders have had little drama in the stretch run of Horizon League games, as each of their first 11 league wins have come by at least 12 points including five by at least 25 points.
- In fact, the most recent loss to Wright State was the first game decided by single digits either way for the Crusaders in league play this year.
- Valpo started the HL campaign with six straight wins, all by at least 12 points.
- Going back to the 1940's, this is the first time Valpo has won even five league games in a row, all by double figures.
- Valpo's previous high in HL play for double-figure victories was six, accomplished by the 2010-11 and 2012-13 Crusader squads.
- The Crusaders already own five league road wins by 17 or more points after winning just five such games total over the last four years combined.

### Glance at the Rankings

- For the sixth straight week, Valpo received a vote in the coaches top-25 poll this week, while the Crusaders fell out of the AP poll for the first time in six weeks.
- The Crusaders have received votes in seven editions of the AP poll this season, and picked up 30 points Jan. 18 their highest total of points ever in the AP poll.
- The Crusaders earned 16 points in the coaches poll Jan. 18 as well, their highest regular-season tally in poll history (Valpo finished ranked #23 in the postseason poll in 1998).
- As of Sunday's results, Valpo ranked 66th in the nation in RPI.
- Following the win over Detroit and subsequent results, the Crusaders moved up to #18 in Ken Pomeroy's rankings their high-water mark this season.
- As of Sunday's results, Valpo ranks #29 in the KenPom ratings.
- Valpo closed last season at #61 in the KenPom ratings its highest year-end ranking was back in 2001-02 (#51).

### **Getting It Done With Defense**

- One of the best defensive teams in the nation last season, the Crusaders have been even stronger defensively this season.
- As of Sunday's results, Valpo was second in the nation in Ken Pomeroy's adjusted defensive efficiency, trailing only Louisville.
- Valpo's scoring defense (59.5 ppg) ranks second nationally, while its field goal percentage defense (37.4%) is good for fourth in the nation.
- Valpo has held 11 Division I opponents to one of their three worst offensive efficiencies of the season.
- Valpo has given up 47 or fewer points five times already this year the first time the program has done that in one season since the 1946-47 campaign.



# Men's Basketball Game Notes

Contact: AARON LEAVITT Aaron.Leavitt@valpo.edu Office: 219.464.6953 Cell: 219.476.6680 www.valpoathletics.com Valpo Sports Media Relations Athletics-Recreation Center 1009 Union Street Valparaiso IN 46383

### **Horizon League Standings**

(through games of Feb. 14)

|                  | Horizon |      | Overall |      |
|------------------|---------|------|---------|------|
| Team             | W-L     | Pct. | W-L     | Pct. |
| Valparaiso       | 11-2    | .846 | 21-5    | .808 |
| Oakland          | 10-4    | .714 | 18-9    | .667 |
| Wright State     | 10-4    | .714 | 16-11   | .593 |
| Milwaukee        | 7-6     | .538 | 16-10   | .615 |
| Green Bay        | 7-6     | .538 | 15-11   | .577 |
| Detroit          | 7-7     | .500 | 13-12   | .520 |
| Northern Kentuck | y 5-9   | .357 | 9-16    | .360 |
| Youngstown State | 4-9     | .308 | 9-17    | .346 |
| Cleveland State  | 3-10    | .231 | 8-18    | .308 |
| UIC              | 3-10    | .231 | 5-19    | .208 |

## **Around the Horizon League**

### Monday, February 15

- \*Oakland at Wright State, 4 p.m.
- \*Milwaukee at Green Bay, 7 p.m.

### Tuesday, February 16

- \*UIC at Youngstown State, 6 p.m.
- \*Valparaiso at Cleveland State, 6 p.m.
- \*Detroit at Northern Kentucky, 6 p.m.

### Friday, February 19

- \*Oakland at Valparaiso, 7 p.m.
- \*Detroit at UIC, 7 p.m.

### Saturday, February 20

- \*Youngstown State at Green Bay, 1 p.m.
- \*Cleveland State at Milwaukee, 3 p.m.
- \*Northern Kentucky at Wright State, 6 p.m.

### Sunday, February 21

- \*Detroit at Valparaiso, 1:30 p.m.
- \*Oakland at UIC, 4 p.m.

### Monday, February 22

- \*Youngstown State at Milwaukee, 7 p.m.
- \*Cleveland State at Green Bay, 7 p.m.

### **Crashing the Glass**

- Combined with their stellar defense has been a tremendous effort on the glass, as Valpo currently ranks sixth nationally with a +10.3 rebound margin.
- Valpo's +31 advantage at Youngstown State was its best against a Division I opponent in at least two decades.
- The Crusaders have been at least +6 on the boards in all 13 Horizon League games and have held a double-figure advantage in eight of the 13 games.
- In league play to date, Valpo owns an average edge on the boards of +15.1, while Vashil Fernandez (9.5 rpg) and Alec Peters (8.5 rpg) rank 1-3 in the league in rebounding in league-only action.
- With 576 rebounds through 13 Horizon League games, Valpo is on pace to shatter the previous record for league-only rebounds of 689 the Crusaders are also on track to shatter the record for league-only rebounding margin of +11.1.

### **Continued Success Within the League**

- Valpo has been strong within Horizon League play since joining the league prior to the 2007-08 season.
- The Crusaders own a league record of 96-55 (.636) over the last eight-plus years and have had just one sub-.500 season in league play.
- Valpo has captured three of the last four Horizon League regular season titles.
- In Bryce Drew's fifth season at the helm, the Crusaders are 60-19 (.759) within Horizon League play.

### Look at the Record Book

- Both senior Vashil Fernandez and junior Alec Peters are moving up the Crusader career record books in a number of categories.
- Beyond his school-record block total (now sitting at 242 total blocks), Fernandez also ranks 14th in Crusader history with 610 career rebounds.
- Meanwhile, Peters passed John Wolfenberg last time out for 12th place in Valpo history in scoring with 1,435 career points.
- Peters is just one point shy of Jim Ford in 11th place in program history, and is just 35 points away from cracking the top-10.
- Peters also ranks fourth in 3-point % (43.2%) and in 3-pointers made (201), eighth in free throw % (82.0%) and 15th in rebounding (593).
- In addition, senior Keith Carter moved into Valpo's all-time top-20 in assists at UIC and now ranks 20th in Crusader history with 241 career assists.

### What's Back This Season

- If you said "everything", you'd be close the Crusaders return nearly all their players from last year's record-setting squad.
- 10 of last year's 11 letterwinners are back for Valpo in 2015-16, comprising 98.8% of its scoring and rebounding and 98.3% of its minutes played from last year's squad.
- Forward David Chadwick, who averaged 2.3 points and 1.3 rebounds per game in 12 appearances last year, is the only loss from last season.

### **High Praise Entering the Year**

- With the glut of returnees from last year's team, the Crusaders were on the receiving end of high praise from a myriad of national outlets entering the season.
- ESPN.com, SI.com, NBCSports.com, NCAA.com and CBSSports.com all listed Valpo at or near the top of their respective top mid-major teams during the preseason.
- The Crusaders were #35 in Ken Pomeroy's preseason ratings and were ranked #41 entering the year by CBSSports.com.
- Valpo picked up five points in the preseason AP Top 25 poll.
- Individually, head coach Bryce Drew was tabbed one of 10 Coaches on the Rise by CBSSports.com's Jon Rothstein.

### **Media Relations Information**

Requests to cover home men's basketball games should be made through Aaron Leavitt, Assistant Director of Athletics for Media Relations, by contacting 219.464.6953 or Aaron.Leavitt@valpo.edu . Press row seating is available at the ARC for working media only. Updated statistics and notes from both schools will be available in the media room.

During the week, all player and coach interview requests should be directed to Aaron Leavitt. Media planning to attend practice should call ahead to confirm practice time. Game-day interviews prior to the contest are not permitted. Coach Drew and requested players will be available following the game in the media room.



# Men's Basketball Game Notes

Contact: AARON LEAVITT Aaron.Leavitt@valpo.edu Office: 219.464.6953 Cell: 219.476.6680 www.valpoathletics.com

Valpo Sports Media Relations Athletics-Recreation Center 1009 Union Street Valparaiso IN 46383

- Vashil Fernandez was listed among the nation's top-seven rim protectors by NCAA.com.
- Alec Peters is one of 20 players on the watch list for the Karl Malone Award, presented to the nation's top power forward, and is also on the watch list for the Lou Henson Award.

### The International Flavor

- This year's squad continues the international pipeline that Valpo has cultivated over the past two decades.
- The Crusaders boast five international players on this year's roster from four different countries.
- Represented are Canada (Joseph, T. Walker), Croatia (Skara), Jamaica (Fernandez) and Netherlands (Hammink).
- Over the past two decades, Valpo has welcomed 31 international players from 18 different countries.

### **NBA** Lineage

- Three members of this year's Crusader roster boast fathers who played at the highest level of pro basketball in the NBA.
- Most notably, Derrik Smits' father, Rik, played 12 seasons with the Indiana Pacers and was an All-Star.
- Chandler Levingston Simon's father, Cliff Levingston, was an 11-year NBA vet who won two titles with the Chicago Bulls.
- Shane Hammink's father, Geert, was a 1993 first-round draft pick who played parts of three seasons in the NBA.

### **Bryce Drev**

- Bryce Drew is in his fifth season as head coach of @ValpoBasketball and is in his 11th season overall on the coaching staff.
- Drew was named HL Coach of the Year in 2014-15, leading Valpo to a school-record 28 victories and the league regular season and tournament titles.
- In 2013-14, Drew led the Crusaders to 18 wins and their fourth straight postseason berth.
- In 2012-13, Drew guided Valpo to its second straight regular season title, its first tournament title and a then-school record 26 wins.
- Drew was named Horizon League Coach of the Year in 2011-12 in his first season as head coach, winning 22 games and the league regular season title.
- Drew was the first Crusader men's basketball Coach of the Year since 2001-02, when dad Homer won the honor in the Mid-Con.
- Drew ranks second among head coaches in program history in career wins.
- Prior to coaching, Drew spent seven seasons playing professionally, including six seasons in the NBA.
- Drew was a two-time Mid-Con MVP in his playing days with Valparaiso, helping the team to three NCAA tournament appearances.
- Drew hit "The Shot", a buzzer-beating 3-pointer in the first round of the 1998 NCAA tournament, to lift the Crusaders over Ole Miss.
- "The Shot" was named one of the top-35 All-Time Madness Moments by the NCAA as part of the celebration of 75 Years of March Madness.

### #DrewFamilyDynasty

- Bryce is the third member of the Drew family to serve as head coach of the Valpo program.
- Father Homer was head coach from 1988-2002, and then returned to lead Valpo from 2003-11.
- Brother Scott (current head coach of Baylor) led the Crusaders during the 2002-03 season after nine seasons as an assistant under Homer.
- A Drew has been at the helm of the Crusaders for the last 27 years.
- The Drew family has combined to lead Valpo to 506 victories and 14 postseason appearances.
- Overall, the trio of Drews owns 1,021 collegiate victories over a combined 47 seasons of head coaching.

### #CoachesWhoCanPlay

- Valpo boasts one of the nation's highest-scoring staffs, as a trio of coaches combined for 4,211 points during their D-I careers.

- Head coach Bryce Drew scored 2,142 points during his four-year career with the Crusaders.
- Assistant coach Roger Powell Jr. tallied 1,178 points during his four-year career with Illinois.
- Assistant coach Matt Lottich poured in 891 points over his four-year career at Stanford.
- Assistant coach Luke Gore also played collegiately at NAIA Bethel [Tenn.] College.

### **Alec Peters**

- Peters has scored in double figures in 24 of 26 games this season, including most recently a team-best 14 points last time out versus Wright State.
- Peters has tallied eight double-doubles this year.
- Peters posted 21 points and 13 rebounds in the win over Green Bay.
- Peters recorded new career highs with 39 points and 14 rebounds in the win at Detroit, earning league and mid-major Player of the Week honors.
- Peters matched a Valpo program record by going 6-of-6 from 3-point range in the win over Chicago State in a 26-point effort.
- Peters led all players with 28 points at Ball State, hitting five 3-pointers and matching a career high with 10 field goals made.
- Peters opened the season with game highs of 24 points and seven rebounds in the win over IPFW.
- Peters was named to the preseason First Team All-Horizon League this year after earning First Team All-League honors last season.
- Peters was one of 20 players on the preseason watch list for the Karl Malone Award, given to the nation's top power forward.
- Peters was also on the watch list for the Lou Henson Award, awarded to the nation's top mid-major player.
- Peters was a First Team NABC All-District 12 honoree last year as a sophomore.
- Peters became the first player in Crusader history to reach the 1,000-point milestone by the end of his sophomore year.
- Peters led the Crusaders in 2014-15, averaging 16.8 points and 6.7 rebounds per game, both of which ranked among the top-six in the league.
- Peters finished ninth in the nation in Ken Pomeroy's Offensive Rating metric among players using at least 20% of their team's possessions.
- Peters also ranked third in the league in 3-pointers/game (2.4) and 3-point percentage (46.6%) and fourth in free throw percentage (82.9%).
- Peters was the Horizon League Championship tournament MVP last year and was an All-Freshman Team honoree in 2013-14.

### Vashil Fernandez

- Fernandez has blocked at least five shots on six occasions this year, including most recently tallying six blocks in the win over Northern Kentucky.
- Fernandez broke Valpo's career blocked shots record at UIC as part of an eightpoint, nine-rebound, six-block performance and currently has 242 career blocks.
- Fernandez registered 11 points and 13 rebounds for a double-double in the home win over YSU.
- Fernandez posted eight points, eight rebounds and five blocked shots in the win over Cleveland State.
- Fernandez tallied his second consecutive double-double with 10 points and 12 rebounds in the win at Youngstown State.
- Fernandez was named #HLMBB Player of the Week following his performances in the wins over Milwaukee and Green Bay.
- Fernandez posted his second double-double of the year, finishing with 13 points (6-7 FG), 11 rebounds and five blocks in the win over Green Bay.
- Fernandez paced the Crusaders with a season-high 14 points and nine rebounds, hitting his first six field goals, in the Milwaukee win.
- Fernandez narrowly missed a double-double in Valpo's win at Oakland with nine points and a game-best 12 rebounds.
- Fernandez set a season best with 13 rebounds and blocked six shots in the Crusaders' home win over UIC.
- Fernandez finished just one block shy of his own single-game record versus Iona, registering seven blocks.
- Fernandez was named a Second Team All-Horizon League preseason honoree entering this season.
- Fernandez was granted a fourth season of athletic eligibility by the NCAA over the summer.



# Men's Basketball Game Notes

Contact: AARON LEAVITT Aaron.Leavitt@valpo.edu Office: 219.464.6953 Cell: 219.476.6680 www.valpoathletics.com Valpo Sports Media Relations Athletics-Recreation Center 1009 Union Street Valparaiso IN 46383

- Fernandez was the Horizon League Defensive Player of the Year in 2014-15, blocking a school-record 98 shots.
- Fernandez ranked 11th in the nation in blocks/game and ranked sixth nationally in block percentage.

#### **Darien Walker**

- Walker scored 12 points and grabbed five rebounds in wins at UIC and at home over Northern Kentucky.
- Walker hit five first-half 3-pointers en route to a team-best 17 points at Wright State.
- Walker went 4-for-5 from the 3-point line in tying for team-high honors with 18 points in the win at Youngstown State.
- Walker narrowly missed a double-double in the victory over Green Bay, coming off the bench with 10 points and nine rebounds.
- Walker scored 12 points in back-to-back Crusader wins over Indiana State and Chicago State.
- Walker hit three 3-pointers in an 11-point, three-steal effort at #25/rv Oregon.
- Walker led the Crusaders with 20 points versus Trinity Christian and also pulled down 10 rebounds.
- Walker was a preseason Second Team All-League choice entering this season.
- Walker was a finalist for the Riley Wallace Award last year, presented to the nation's top first-year transfer player.
- Walker averaged 10.7 points and 4.6 rebounds per game in his first year as a Crusader in 2014-15.
- Walker finished second on the team in scoring and third in rebounding, ranking among the league's top-20 in both categories.

### Tevonn Walker

- Walker finished with 10 points in just 17 minutes of action in the win at NKU.
- Walker grabbed nine rebounds and handed out three assists in the win at Youngstown State.
- Walker scored 21 points in the win at Detroit, going 8-of-10 from the foul line.
- Walker set a new career high with 24 points in the win at Oakland, going 6-of-8 from 3-point range.
- Walker scored all 13 of his points in the second half at Belmont.
- After missing four games, Walker returned to the lineup in the Missouri State win with 18 points and six rebounds.
- Walker tied for team-high honors with 15 points in the win at Oregon State and led the Crusaders with 14 points at #25/rv Oregon.
- Walker led the Crusaders against Iona with 17 points in just 20 minutes of action.
- Walker was a preseason Second Team All-League choice entering this season.
- Walker earned a spot on the Horizon League All-Freshman Team last year, averaging 10.3 points and 3.4 rebounds per game.
- Walker ranked third on the team in scoring and paced Valpo with 37 steals.
- A two-time league Freshman of the Week, Walker scored in double figures 19 times.

### Keith Carter

- Carter scored 10 points and dished out six assists last time out against Wright State.
- Carter matched his season high with 16 points and tied a career best with four 3-pointers in the win over NKU.
- Carter set a career high with five steals and handed out eight assists in the win at UIC.
- Carter tallied 13 points in just 19 minutes of action in the victory over Youngstown State.
- Carter finished with seven points, seven assists and five rebounds in Valpo's win over Cleveland State.
- Carter led the Crusaders and matched his season high with 16 points (4-5 3PT) in the win at NKU, adding six rebounds as well.
- Carter handed out assists on each of Valpo's first five baskets and finished with seven assists in the win at Detroit.
- Carter paced the Crusaders with 15 points in their home win over UIC.
- Carter set a season best at Belmont with 16 points while also dishing out five assists.
- Carter narrowly missed a double-double in the win over Chicago State, scoring nine points and handing out a career-best nine assists.
- Carter scored 12 of his 14 points in the first half in the home win over Belmont.
- Carter scored in double figures in each of Valpo's first three D-I games this year, including 12 at Rhode Island.

- Carter appeared in 24 games as a junior in 2014-15, missing 10 games in the Horizon League season due to injury.
- Carter averaged 8.4 points, 3.5 rebounds and a team-high 3.7 assists/game.
- Carter paced the Crusaders in assists 15 times and scored in double figures on eight occasions.

### E. Victor Nickerson

- Nickerson handed out a career-best five assists in the home win over YSU.
- Nickerson posted eight points and four rebounds in the win at Youngstown State.
- Nickerson scored all 15 points in the final 20 minutes of the win over Indiana State, while adding seven rebounds as well.
- Nickerson scored all of his 16 points in the second half at Ball State, matching a career high.
- Nickerson returned from offseason wrist surgery in the win over Iona, posting 10 points in 12 minutes off the bench.
- Nickerson appeared in 33 games in his first season as a Crusader in 2014-15, starting the last 17 games.
- Nickerson averaged 6.2 points per game and ranked second on the team with 64 total assists.
- Nickerson earned a spot on the Horizon League All-Tournament Team.

### Jubril Adekoya

- Adekoya stuffed the stat sheet in the win over Northern Kentucky with eight rebounds, five assists (a season high) and four steals (a career best).
- Adekoya tallied 11 points and six rebounds in the win at UIC.
- Adekoya set a new career best with three made 3-pointers en route to 16 points (6-8 FG) in the home win over Youngstown State.
- For the third time in his career, Adekoya scored in double figures at YSU, finishing with 12 points (4-5 FG, 4-4 FT).
- Adekoya posted eight points and six rebounds in the win over Milwaukee.
- Adekoya hit all four of his field goal attempts to finish with nine points at #25/rv Oregon.
- Adekoya scored a career-high 20 points on 8-of-10 shooting in the win over IU Kokomo.
- Adekoya posted eight points and a game-high seven rebounds off the bench versus IPFW
- Adekoya was the Horizon League Sixth Man of the Year last season.
- Adekoya averaged 4.7 points and 4.2 rebounds per game as a sophomore, and shot 59.3% from the field during league-only play.

### Shane Hammink

- Hammink went 5-of-6 from the floor for 12 points and handed out a season-high five assists in the win over Northern Kentucky.
- Hammink contributed 14 points off the bench in the win at NKU.
- Hammink came up with 13 points off the bench in the win over UIC.
- Hammink set a new season best and led Valpo with 19 points at Belmont, hitting 7-of-11 from the field.
- Hammink tied for team-high honors with 15 points in the win at Oregon State, including three monster dunks.
- Hammink scored in double figures in four of his first five games as a Crusader, including 16 points in the win over Iona.
- Hammink is eligible to play this season after sitting out last year post-transfer from LSU and has two seasons of eligibility remaining.
- Hammink scored in double figures in each of the Crusaders' five games on their summer trip to Canada.

### David Skara

- Skara posted 10 points and five rebounds in the win at Detroit.
- Skara set a new career best with six assists and scored nine points in the win at Oakland.
- Skara hit 5-of-6 from the floor for 13 points while adding five rebounds at Belmont.
- Skara scored 12 points in 27 minutes of action in the win at Indiana State.
- Skara finished the season opener versus IPFW with 14 points and seven rebounds off the bench.



# Men's Basketball Game Notes

Contact: AARON LEAVITT Aaron.Leavitt@valpo.edu Office: 219.464.6953 Cell: 219.476.6680 www.valpoathletics.com Valpo Sports Media Relations Athletics-Recreation Center 1009 Union Street Valparaiso IN 46383

- Skara averaged 5.4 points and 3.2 rebounds per game in 2014-15 as a freshman.
- Skara was a member of the Horizon League All-Tournament Team after pacing Valpo with 12 points in the title game win over Green Bay.

### Max Joseph

- Joseph earned his first career start versus IU Kokomo, posting six points, seven rebounds and five assists.
- Joseph averaged 10.9 minutes per game over 28 appearances as a rookie in 2014-15.
- Joseph stepped into the backup point guard role in 10 games Keith Carter missed due to injury, playing 16.4 minutes/game and posting an assist/turnover ratio of better than 2-to-1.

#### **Nick Davidson**

- Davidson scored a career-best 13 points in 32 minutes in the win over IU Kokomo and handed out four assists.
- Davidson appeared in 15 games for the Crusaders as a sophomore in 2014-15.
- Davidson scored a season-high eight points at James Madison.

### **Chandler Levingston Simon**

- Levingston Simon debuted for Valpo against IU Kokomo with four points and four rebounds.
- Levingston Simon sat out last season after transferring to Valpo from UMKC.
- Levingston Simon, a walk-on, has three seasons of eligibility remaining.

### **Derrik Smits**

- Smits will redshirt the 2015-16 season as he undergoes surgery to repair two torn ligaments in his ankle.
- Smits, the lone true freshman on this year's team, was an Indiana All-Star last season at Zionsville H.S.
- Smits' father, Rik Smits, played 12 seasons in the NBA for the Indiana Pacers.

## **Superlatives**

### **Double-Digit Scoring:**

Valpo - 85. (Peters - 24; D. Walker - 11; T. Walker - 11; Carter - 10; Hammink - 10; Fernandez - 6; Skara - 5; Adekoya - 4; Nickerson - 3; Davidson - 1)

Opponents - 62.

### **Double-Digit Rebounding:**

Valpo - 16. (Peters - 8; Fernandez - 7; D. Walker - 1) Opponents - 8.

### **Double Doubles:**

Valpo - 13. (Peters - 8; Fernandez - 4; D. Walker - 1) Opponents - 6.

### **Dunks:**

Valpo - 60. (Fernandez - 22; Hammink - 16; Nickerson - 9; Skara - 5; D. Walker - 5; Peters - 3) Opponents - 14.

| Valpo When                        |             |                         |                                     |         |                         |  |
|-----------------------------------|-------------|-------------------------|-------------------------------------|---------|-------------------------|--|
|                                   | 2015-16     | <b>Under Bryce Drew</b> |                                     | 2015-16 | <b>Under Bryce Drew</b> |  |
| Playing at home                   | 12-1        | 69-13                   | Outrebounding opponents             | 21-3    | 95-18                   |  |
| Playing on the road               | 9-4         | 40-31                   | Outrebounded by opponents           | 0-2     | 16-26                   |  |
| Playing at a neutral site         | 0-0         | 6-3                     |                                     |         |                         |  |
| •                                 |             |                         | Outscoring opponents                | 21-0    | 115-0                   |  |
| Playing at night (5 p.m. or later | local) 14-3 | 79-35                   | Outscored by opponents              | 0-5     | 0-47                    |  |
| Playing during the day (noon-4:   |             | 33-12                   | Better FG% than opponents           | 20-0    | 102-13                  |  |
| Playing during the morning (bet   |             | 3-0                     | Worse FG% than opponents            | 1-5     | 13-34                   |  |
|                                   | ,           |                         | vvoise i G/v than opponents         | 1 5     | 13 3 1                  |  |
| Leading at halftime               | 20-2        | 92-12                   | Better FT% than opponents           | 18-2    | 71-20                   |  |
| Tied at halftime                  | 0-0         | 0-0                     | Worse FT% than opponents            | 3-3     | 42-26                   |  |
| Trailing at halftime              | 1-3         | 23-35                   |                                     |         |                         |  |
| Playing overtime                  | 0-0         | 3-2                     | Fewer turnovers than opponents      | 13-2    | 47-12                   |  |
| •                                 |             |                         | More turnovers than opponents       | 6-3     | 55-34                   |  |
| Playing in November               | 6-2         | 28-10                   | Scoring 80 or more points           | 7-1     | 34-5                    |  |
| Playing in December               | 4-1         | 22-12                   | Scoring 70-79 points                | 8-0     | 44-5                    |  |
| Playing in January                | 9-1         | 33-10                   | Scoring 60-69 points                | 5-3     | 28-12                   |  |
| Playing in February               | 2-1         | 26-8                    | Scoring less than 60 points         | 1-1     | 9-25                    |  |
| Playing in March                  | 0-0         | 6-7                     | •                                   |         |                         |  |
|                                   |             |                         | Opponents score 80 or more points   | 0-1     | 4-11                    |  |
| Playing on Sunday                 | 3-1         | 14-7                    | Opponents score 70-79 points        | 2-2     | 20-12                   |  |
| Playing on Monday                 | 1-1         | 4-3                     | Opponents score 60-69 points        | 5-2     | 31-18                   |  |
| Playing on Tuesday                | 2-0         | 15-3                    | Opponents score less than 60 points | 14-0    | 60-6                    |  |
| Playing on Wednesday              | 2-0         | 12-7                    | Game decided by 5 points or less    | 2-3     | 26-15                   |  |
| Playing on Thursday               | 5-0         | 13-5                    | Game decided by 6-10 points         | 2-3     | 24-10                   |  |
| Playing on Friday                 | 3-1         | 18-11                   | Game decided by 11-15 points        | 4-1     | 20-12                   |  |
| Playing on Saturday               | 5-2         | 39-11                   | Game decided by more than 15 points |         | 45-10                   |  |
| 1 mj mg on Satarday               | J 2         | 37 11                   |                                     |         |                         |  |



# Men's Basketball Game Notes

Contact: AARON LEAVITT Aaron.Leavitt@valpo.edu **Office:** 219.464.6953 **Cell:** 219.476.6680 www.valpoathletics.com

Valpo Sports Media Relations Athletics-Recreation Center 1009 Union Street Valparaiso IN 46383

### 2015-16 Valparaiso Men's Basketball Roster

| #  | Name                      | Pos. | Ht.  | Wt. | Yr.   | Hometown/High School [Prev. School]                     |
|----|---------------------------|------|------|-----|-------|---|
| 0  | <b>Keith Carter</b>       | G    | 6-1  | 180 | Sr.   | Maywood, Ill./Proviso East [Saint Louis]                |
| 1  | E. Victor Nickerson       | G/F  | 6-8  | 185 | R-Sr. | Atlanta, Ga./Norcross [Charlotte]                       |
| 2  | <b>Tevonn Walker</b>      | G    | 6-2  | 200 | So.   | Montreal, Quebec/Vanier College                         |
| 3  | Max Joseph                | G    | 6-1  | 210 | So.   | Montreal, Quebec/Vanier College                         |
| 5  | Darien Walker             | G    | 6-3  | 220 | Sr.   | Chicago, Ill./Simeon [John A. Logan/Arizona Western]    |
| 10 | David Skara               | F    | 6-8  | 205 | So.   | Zadar, Croatia/Ekonomska Skola Zadar                    |
| 11 | Shane Hammink             | G    | 6-7  | 210 | R-Jr. | Millingen aan de Rijn, Netherlands/Oakley College [LSU] |
| 14 | Vashil Fernandez          | F    | 6-10 | 260 | R-Sr. | Kingston, Jamaica/Princeton Day [Md.] Academy           |
| 15 | Lexus Williams            | G    | 6-0  | 160 | R-So. | Chicago, Ill./Marist                                    |
| 21 | Derrik Smits              | C    | 7-1  | 235 | Fr.   | Zionsville, Ind./Zionsville                             |
| 22 | Nick Davidson             | G    | 6-4  | 195 | Jr.   | Munster, Ind./Andrean                                   |
| 23 | Jubril Adekoya            | F    | 6-7  | 230 | Jr.   | Tinley Park, Ill./Andrew                                |
| 25 | Alec Peters               | F    | 6-9  | 230 | Jr.   | Washington, Ill./Washington                             |
| 30 | Chandler Levingston Simon | n F  | 6-7  | 230 | R-So. | Vernon Hills, Ill./Stevenson [UMKC]                     |

# **Coaching Staff**

Head Coach: **Bryce Drew** (Valparaiso, 1998) – 5<sup>th</sup> season Assistant Coaches: **Roger Powell Jr.** – 5<sup>th</sup> season; **Luke Gore** – 14<sup>th</sup> season; **Matt Lottich** – 3<sup>rd</sup> season Director of Basketball Operations: **Luke Simons** – 1<sup>st</sup> season Strength and Conditioning Coach: **Derek Bol** – 4<sup>th</sup> season

### **Pronunciation Guide**

Jubril Adekoya: juh-BRILL add-uh-KOY-uh Vashil Fernandez: va-SHEEL Shane Hammink: HAM-ink David Skara: SKAR-uh

**Tevonn Walker**: tuh-VONN (first syllable sounds like the Le in LeBron)

# Valpo Versus Cleveland State

| Date          | Site               | W/L | Score |
|---------------|--------------------|-----|-------|
| Jan. 19, 2008 | Cleveland, Ohio    | L   | 69-63 |
| Feb. 14, 2008 | Valparaiso, Ind.   | L   | 71-58 |
| Mar. 8, 2008  | Indianapolis, Ind. | L   | 78-73 |
| Dec. 2, 2008  | Cleveland, Ohio    | L   | 66-42 |
| Feb. 26, 2009 | Valparaiso, Ind.   | L   | 71-64 |
| Jan. 16, 2010 | Valparaiso, Ind.   | W   | 78-71 |
| Feb. 11, 2010 | Cleveland, Ohio    | L   | 80-71 |
| Jan. 9, 2011  | Valparaiso, Ind.   | W   | 64-58 |
| Feb. 3, 2011  | Cleveland, Ohio    | L   | 76-65 |
| Jan. 15, 2012 | Valparaiso, Ind.   | W   | 72-66 |
| Feb. 9, 2012  | Cleveland, Ohio    | W   | 59-41 |
| Jan. 4, 2013  | Valparaiso, Ind.   | W   | 74-50 |
| Feb. 9, 2013  | Cleveland, Ohio    | W   | 80-72 |
| Jan. 25, 2014 | Cleveland, Ohio    | L   | 69-50 |
| Mar. 1, 2014  | Valparaiso, Ind.   | L   | 63-52 |
| Jan. 10, 2015 | Valparaiso, Ind.   | W   | 58-56 |
| Feb. 27, 2015 | Cleveland, Ohio    | W   | 56-53 |
| Mar. 7, 2015  | Valparaiso, Ind.   | W   | 60-55 |
| Jan. 28, 2016 | Valparaiso, Ind.   | W   | 77-52 |

### Only games since joining Horizon League listed

All-time series: Cleveland State leads 30-17 At Valpo: Cleveland State leads 13-11 At Cleveland State: Cleveland State leads 16-6 At neutral site: Cleveland State leads 1-0

# Among the Horizon League Leaders

| Leauers  |                                   |     |      |  |  |
|--|-----------------------------------|-----|------|--|--|
| Individu   | Individual Leaders (within top 5) |     |      |  |  |
| Keith Carter   | Assist/TO Ratio                   | 4th | 2.6  |  |  |
| Keith Carter   | Assists                           | 5th | 4.0  |  |  |
| Keith Carter   | Steals                            | 5th | 1.5  |  |  |
| Vashil Fernandez   | Blocked Shots                     | 2nd | 2.9  |  |  |
| Vashil Fernandez   | Rebounding                        | 4th | 7.9  |  |  |
| Shane Hammink  | Field Goal Pct.                   | 3rd | .556 |  |  |
| Alec Peters  | Free Throw Pct.                   | 3rd | .850 |  |  |
| Alec Peters  | Scoring                           | 5th | 16.6 |  |  |
| Alec Peters  | Rebounding                        | 5th | 7.8  |  |  |
| Team Leaders (within top 3)  Scoring Defense 1st 5  Scoring Margin 1st +1  Field Goal Pct. Defense 1st .3  3-Point Pct. Defense 1st .4  Rebounding Offense 1st 4  Rebounding Margin 1st +1  Steals 2nd  Free Throw Pct. 3rd .7 |                                   |     |      |  |  |
|  |                                   |     |      |  |  |





Contact: AARON LEAVITT Aaron.Leavitt@valpo.edu Office: 219.464.6953 Cell: 219.476.6680 www.valpoathletics.com Valpo Sports Media Relations Athletics-Recreation Center 1009 Union Street Valparaiso IN 46383



# **Bryce Drew**

Head Coach
5th Season
115-47 overall and at Valpo
Valparaiso, 1998

A two-time Horizon League Coach of the Year, Bryce Drew was named head coach of the Valparaiso men's basketball program in May of 2011 and is in his fifth season at the helm of the program in 2015-2016.

Drew navigated perhaps his toughest coaching job during the 2014-2015 season, leading the Crusaders to the top of the league despite returning less than half his scoring from the previous year and losing his incumbent starting point guard to injury over the summer. The 2014-2015 campaign saw the Crusaders set a new program single-season record with 28 wins. Along

over the summer. The 2014-2015 campaign saw the Crusaders set a new program single-season record with 28 wins. Along the way, Valpo earned its third Horizon League regular season title and second league tournament crown in Drew's four seasons, earning Drew Coach of the Year honors for the second time, and returned to the NCAA Tournament for the second time in the last three years. He guided Alec Peters to a First Team All-League campaign, while also coaching the league's Defensive Player of the Year (Vashil Fernandez) and Sixth Man of the Year (Jubril Adekoya), as well as an All-Freshman selection (Tevonn Walker).

Drew reloaded the Valpo program entering the 2013-2014 campaign, as despite returning less than 25% of the scoring from the previous year's squad, the Crusaders won 18 games and earned their fourth consecutive postseason berth. Drew coached a First Team All-League and an All-District selection in Lavonte Dority, while a pair of members of the Crusaders' talented freshman class earned Horizon League All-Freshman Team accolades.

Drew guided the Crusaders to their second straight Horizon League regular season title during the 2012-2013 season and also led Valpo to its first Horizon League Championship crown, returning the Crusaders to the NCAA Tournament for the first time since 2004. Along the way, Valpo won a school-record 26 games, including a record 16 victories at the ARC and a Division I-best 10 true road victories. Drew guided four players who earned postseason honors from the Horizon League, including a pair of All-District honorees in Ryan Broekhoff and Kevin Van Wijk.

Drew led Valpo to 22 victories in his rookie season at the helm of the program, including a 14-4 mark in Horizon League play to capture the league regular season title by two games. He also guided the Crusaders to the Postseason NIT. Drew was honored as the Horizon League Coach of the Year for his efforts on the bench, while he coached two First Team All-League selections in Van Wijk and Broekhoff, the latter of whom was named the league Player of the Year and an Honorable Mention All-American.

Drew, the most decorated player in Crusader men's basketball history, spent the six seasons prior to his hiring as head coach as a member of the Valparaiso coaching staff, including the previous five years as associate head coach. Drew, who helped guide Valpo through their transition into a top-ten league in the Horizon League, became just the fourth new head coach of the Crusader men's basketball program in the last 31 years.

As a student-athlete, Drew cemented himself as the best player in Valparaiso men's basketball history. Drew, who arrived at Valpo after earning Indiana Mr. Basketball honors and being named Indiana Gatorade Player of the Year in 1994, began his career by garnering Mid-Continent Conference Newcomer of the Year and Mid-Con Tournament MVP honors as a freshman. Drew, a four time All-Conference honoree, shined during the conference tournaments, earning All-Tournament Team honors each of his four seasons and picking up three Mid-Continent Conference Tournament MVP awards. He was also twice decorated as Mid-Con Most Valuable Player, one of only four players to be so honored twice in their career. Drew's career culminated as a senior by being named a Third Team All-American by the Basketball Times.

Drew led the Crusaders to four Mid-Continent Conference regular season championships, four tournament titles and three trips to the NCAA Tournament. Drew, the career leader in points (2,142), three-point field goals (364) and assists (626) at Valpo, etched his name into the American consciousness in 1998 when he hit "The Shot" in the first round of the NCAA Tournament to beat Ole Miss. The play, in which Drew caught a tip pass from teammate Bill Jenkins off a full-court feed from Jamie Sykes, won Drew an ESPY award and gave Valpo its first NCAA Tournament win in school history, propelling the Crusaders to the Sweet Sixteen.

Drew also excelled internationally during his time on the court with the Crusaders, playing for the gold-medal winning Team USA at the World University Games in 1997. Following his collegiate career, Drew again made school history when the Houston Rockets drafted him with the 16th pick in the 1998 NBA Draft, the first time a Crusader had been chosen in the first round. Drew's NBA career lasted six seasons with the Rockets, Chicago Bulls, and Charlotte and New Orleans Hornets, with his best season coming in 2000-2001 when he started 41 games for the Bulls, averaging 6.3 points and 3.9 assists per game. A prolific shooter, Drew set a Hornet record when he connected on nine consecutive three-point attempts. He competed in the postseason twice as a pro, with Houston in 1999 and with Charlotte in 2002.

Over the course of his NBA career, Drew scored over 1,000 points and made 37% of his three-point attempts. In 1999, he was honored by the NBA with the Henry P. Iba Citizen Athlete Award for sportsmanship. Drew played alongside 12 NBA All-Stars during his time in the NBA, including three players who were named among the Top 50 NBA Players of All Time. He also played under a quintet of head coaches who have combined for five NBA Championship rings. Following his six seasons in the NBA, Drew played professionally overseas for a season, playing for Reggio Calabria (Italian Serie A) and Pamesa Valencia (Spanish Liga ACB) before returning to the States to join the Crusader coaching staff.

Drew is twice a member of the Valparaiso University Hall of Fame, as he was inducted as an individual in 2003 and as part of the 1997-1998 Sweet Sixteen team in 2009. He also has been honored as one of the 150 most influential people in Valparaiso University's 150 years.

Drew graduated from Valparaiso in 1998 with a bachelor's degree in sports management and a minor in business. He and his wife Tara reside in Valparaiso with their son, Bryson.



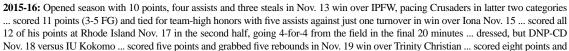
# Men's Basketball Game Notes

Contact: AARON LEAVITT Aaron.Leavitt@valpo.edu Office: 219.464.6953 Cell: 219.476.6680 www.valpoathletics.com

Valpo Sports Media Relations Athletics-Recreation Center 1009 Union Street Valparaiso IN 46383

# **#0 Keith Carter**

# Guard \* 6'1" \* 180 lbs. \* Senior Maywood, III. \* Proviso East [Saint Louis]





grabbed seven rebounds Nov. 22 at #25/rv Oregon ... finished with five points, five rebounds and game-high four assists in win at Oregon State Nov. 24 ... posted seven points, five rebounds and four assists at Ball State Nov. 28 ... scored 12 of his 14 points in the first half, helping Valpo to four-point halftime lead in win over Belmont Dec. 3 ... knocked down a pair of 3-pointers in scoring seven points at Indiana State Dec. 9 ... narrowly missed a double-double in win at Chicago State Dec. 11, finishing with nine points and nine assists ... set new career high for assists against the Cougars and also matched career best with four steals ... scored eight points and dished out seven assists in Dec. 19 win over Missouri State ... scored 16 points and handed out five assists Dec. 28 at Belmont ... paced the Crusaders with 15 points (5-8 FG; 3-5 3PT) and added four assists and three steals in Jan. 2 win over UIC ... tied for game-high honors with six assists and added nine points Jan. 8 in win at Oakland ... assisted on Valpo's first five baskets and finished with seven assists and seven points in win at Detroit Jan. 10 ... tallied eight points and four assists in Jan. 16 win over Green Bay ... matched season high with 16 points, hitting 4-of-5 3-pointers, in Jan. 24 win at Northern Kentucky ... finished with seven points, five rebounds and seven assists in win over Cleveland State Jan. 28 ... recorded 13 points, four rebounds and three assists Jan. 30 in win over Youngstown State ... set new career high with five steals and handed out eight assists in Feb. 3 win at UIC ... tied season high with team-best 16 points in Feb. 11 win over Northern Kentucky, including going 4-of-6 from 3-point range to match a career best ... scored 10 points and dished out six assists Feb. 13 versus Wright State.

2014-15: Appeared in 24 games as a junior, starting on 17 occasions ... averaged 8.4 points, 3.5 rebounds and a team-high 3.7 assists per game ... also added 30 steals, second best on the team ... scored in double figures on eight occasions ... led Valpo in assists 15 times ... posted 10 points on 4-of-5 shooting versus IU South Bend Nov. 19 ... set career high with seven assists in win over Arkansas-Pine Bluff on Nov. 21 ... matched career best with seven assists in win at Eastern Kentucky Dec. 3 ... scored 15 points in win over Drake to kick off Challenge in Music City Nov. 28 ... tallied a career-best four steals in win over Murray State the next night, a mark he would match against New Mexico (Dec. 6) and at IPFW (Dec. 20) ... scored 12 points and grabbed seven rebounds Dec. 10 versus Trinity International ... pulled down eight boards and dished out five assists in victory over Ball State Dec. 13 ... scored in double figures five straight games Dec. 20-Jan. 4, including season-best 18-point efforts at IPFW (Dec. 20) and Oakland (Jan. 2) ... went 7-of-11 from the field against the Mastodons, including a perfect 4-of-4 performance from 3-point range ... also connected on four triples against the Golden Grizzlies ... ended string of consecutive double-figure games with 15-point, 10-rebound double-double in win over Youngstown State Jan. 4, his first career double-double and a career-high rebounding effort ... also handed out four assists without a turnover against the Penguins ... missed 10 games due to injury suffered late in win over YSU, returning Feb. 15 at Milwaukee ... scored eight points, including career-best five free throws (5-6), grabbed seven rebounds and dished out six assists in win over Green Bay Mar. 10 in Horizon League title game ... recorded five assists against just one turnover in NCAA Tournament game against Maryland Mar. 20.

2013-14: Sat out first semester due to NCAA transfer regulations ... debuted for the Crusaders Dec. 21 against Southeastern, scoring eight points and handing out five assists ... appeared in each of the season's final 22 games, averaging 5.7 points and 2.3 assists per game ... connected at a 40% rate from 3-point range on the season ... scored career-high and team-best 19 points Jan. 2 in come-from-behind win over UIC, going 7-of-8 from the field ... scored in double figures three times on the year, also posting 10 points apiece at Oakland (Jan. 4) and against Milwaukee (Jan. 18) ... also grabbed season-best five rebounds at Oakland ... tallied at least four assists on six occasions, including a season-high six helpers versus Youngstown State (Feb. 22) ... registered seven points and five assists without committing a turnover in CIT game against Columbia Mar. 18.

2012-13 (Saint Louis): Appeared in three games for the Billikens as a freshman while dealing with an injury ... scored six points in 21 minutes against Eastern Illinois and three points in 14 minutes versus USC Upstate ... also saw action against Santa Clara ... transferred to Valpo prior to the start of the spring semester.

Prep: A four-year letterwinner for the Pirates ... runner-up for Illinois Mr. Basketball 2012 ... a first-team All-State honoree from both the Associated Press and Chicago Tribune as a senior ... helped lead Proviso East to a runner-up finish in the 4A state championship and a 32-1 record during his final season ... averaged more than 20 points and five assists per game as a senior ... earned All-Conference honors his junior and sophomore seasons ... named MVP of the Proviso West Tournament his senior year after averaging more than

| CAREER HIGHS (at Valpo) |                                |  |  |  |
|-------------------------|--------------------------------|--|--|--|
| Points                  | 19, UIC (1/2/14)               |  |  |  |
| Rebounds                | 10, Youngstown St. (1/4/15)    |  |  |  |
| Assists                 | 9, at Chicago State (12/11/15) |  |  |  |
| Steals                  | 5, at UIC (2/6/16)             |  |  |  |
| Blocks                  | 1, 13 times (M.R. 1/16/16)     |  |  |  |
| FG Made                 | 7, three times (M.R. 1/2/15)   |  |  |  |
| 3PT Made                | 4, four times (M.R. 2/11/16)   |  |  |  |
| FT Made                 | 5, twice (M.R. 11/14/15)       |  |  |  |

17 ppg during the four-game tourney ... played AAU basketball for Next Level Performance.

**Personal:** Keith is the son of Keith Carter Sr. and Rosalyn Martin ... major is sports management.

| 2015-16 SEASON HIGHS |                                |  |  |  |
|----------------------|--------------------------------|--|--|--|
| Points               | 16, three times (M.R. 2/11/16) |  |  |  |
| Rebounds             | 7, at Oregon (11/22/15)        |  |  |  |
| Assists              | 9, at Chicago State (12/11/15) |  |  |  |
| Steals               | 5, at UIC (2/6/16)             |  |  |  |
| Blocks               | 1, five times (M.R. 1/16/16)   |  |  |  |
| FG Made              | 6, twice (M.R. 2/11/16)        |  |  |  |
| 3PT Made             | 4, twice (M.R. 2/11/16)        |  |  |  |
| FT Made              | 5, IPFW (11/13/15)             |  |  |  |



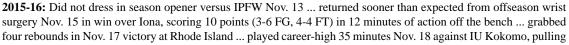
# Men's Basketball Game Notes


Contact: AARON LEAVITT Aaron.Leavitt@valpo.edu **Office:** 219.464.6953 **Cell:** 219.476.6680 www.valpoathletics.com

Valpo Sports Media Relations Athletics-Recreation Center 1009 Union Street Valparaiso IN 46383

# **#1 E. Victor Nickerson**

G/F \* 6'8" \* 185 lbs. \* R-Senior Atlanta, Ga. \* Norcross [Charlotte]





down career-best nine rebounds to go with four points ... finished with five points and three rebounds in Nov. 19 win over Trinity Christian ... scored seven points in 18 minutes off the bench in Nov. 24 win at Oregon State ... started for the first time this season Nov. 28 at Ball State, tying his career best with 16 points - all of which came in the second half ... also tallied five rebounds and four assists against the Cardinals ... scored nine points and grabbed six rebounds in Dec. 3 win over Belmont ... tied for team-high honors with 15 points in win at Indiana State Dec. 9, scoring all 15 points in the second half ... set a new career high with eight made free throws against the Sycamores while also grabbing seven rebounds ... missed three games Dec. 19-Jan. 2 due to injury ... returned to action Jan. 8 at Oakland ... played team-high 23 minutes in Jan. 18 win at Youngstown State, posting eight points and four rebounds ... handed out three assists in Jan. 28 win over Cleveland State ... set a new career high with five assists Jan. 30 in home victory over Youngstown State.

2014-15: Appeared in 33 games in his first season in a Crusader uniform ... started each of the season's final 17 games ... averaged 6.2 points per game ... second on the team with 64 assists ... scored in double figures five times ... led Valpo in scoring three times and in assists on eight occasions ... posted strong effort in second game for the Crusaders at Missouri on Nov. 16, playing 17 minutes off the bench and scoring a team-high 12 points (4-5 FG; 3-3 FT) ... handed out four assists in win over Maine Nov. 23, a season-high mark he would match against Goshen (Dec. 21) and in the Horizon League Championship semifinal win versus Cleveland State (Mar. 7) ... hit 4-of-5 field goal attempts for eight points in just 11 minutes in win over Portland Nov. 30 ... grabbed a season-best six rebounds in back-to-back games Dec. 20 at IPFW and Dec. 21 against Goshen ... scored 10 points and grabbed five boards in nationally-televised league showdown at Green Bay Jan. 23 .... scored 10 points again Jan. 31 at UIC ... set a season best with 16 points in home win over Oakland Feb. 8, going 7-of-11 from the floor ... named to the Horizon League All-Tournament Team after scoring 11 points in title game win over Green Bay Mar. 10 ... locked down on defense in the tournament as well, helping to limit Trey Lewis and Keifer Sykes to a combined 24 points on 29 field goal attempts ... scored eight points in NCAA Tournament game against Maryland Mar. 20 ... member of Horizon League Academic Honor Roll.

2013-14: Sat out season due to NCAA transfer regulations ... retained two seasons of eligibility.

**Charlotte:** Appeared in 30 games for the 49ers as a sophomore in 2012-13 ... made 15 starts ... averaged 5.8 points and 2.6 rebounds per game ... scored a career-high 18 points and grabbed a career-best nine rebounds at St. Bonaventure, one of five double-figure scoring efforts on the season ... played in 30 games as a freshman in 2011-12, averaging nearly 17 minutes per game.

**Prep:** A four-year letterwinner for the Blue Devils ... led Norcross to Georgia 5A state title as a senior ... an Honorable Mention All-State selection, as well as First Team All-Metro and First Team All-County honors ... led team with 15 points in state title game victory ... also helped squad to state championship as a freshman in 2008, as well as quarterfinal appearances as a sophomore and as a junior ... appeared in ESPN's Top 100 ranking of players in his class; was ranked as 17th-best small forward in the nation.

Personal: E. Victor is the son of Stephanie Nickerson ... earned bachelor's degree in digital media in May of 2015.

| CAREER HIGHS (at valpo) |                             |  |  |  |
|-------------------------|-----------------------------|--|--|--|
| Points                  | 16, twice (M.R. 11/28/15)   |  |  |  |
| Rebounds                | 9, IU Kokomo (11/18/15)     |  |  |  |
| Assists                 | 5, Youngstown St. (1/30/16) |  |  |  |
| Steals                  | 2, 10 times (M.R. 12/9/15)  |  |  |  |
| Blocks                  | 2, Youngstown St. (1/4/15)  |  |  |  |
| FG Made                 | 7, Oakland (2/8/15)         |  |  |  |
| 3PT Made                | 2, vs. Maryland (3/20/15)   |  |  |  |
| FT Made                 | 8, at Indiana St. (12/9/15) |  |  |  |

| 2015-16 SEASON HIGHS |                              |  |  |  |
|----------------------|------------------------------|--|--|--|
| Points               | 16, at Ball St. (11/28/15)   |  |  |  |
| Rebounds             | 9, IU Kokomo (11/18/15)      |  |  |  |
| Assists              | 5, Youngstown St. (1/30/16)  |  |  |  |
| Steals               | 2, four times (M.R. 12/9/15) |  |  |  |
| Blocks               | 1, twice (M.R. 1/28/16)      |  |  |  |
| FG Made              | 4, twice (M.R. 12/4/15)      |  |  |  |
| 3PT Made             | 1, five times (M.R. 1/18/16) |  |  |  |
| FT Made              | 8, at Indiana St. (12/9/15)  |  |  |  |

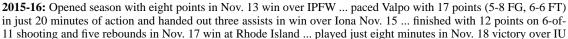


# Men's Basketball Game Notes

Contact: AARON LEAVITT Aaron.Leavitt@valpo.edu Office: 219.464.6953 Cell: 219.476.6680 www.valpoathletics.com Valpo Sports Media Relations Athletics-Recreation Center 1009 Union Street Valparaiso IN 46383

# #2 Tevonn Walker

# Guard \* 6'2" \* 200 lbs. \* Sophomore Montreal, Quebec, Canada Vanier College





Kokomo, scoring five points ... scored 10 points on 3-of-4 shooting in just 15 minutes of action Nov. 19 against Trinity Christian ... scored team-high 14 points at #25/rv Oregon Nov. 22 ... tied for team-high honors in Nov. 24 win at Oregon State, scoring 15 points while adding four rebounds and two steals ... missed four games Nov. 28-Dec. 11 due to injury ... returned to action in Dec. 19 win over Missouri State, setting season bests with 18 points and six rebounds ... matched career high with three 3-pointers made against the Bears ... scored 13 points, all in the second half, Dec. 28 at Belmont ... posted new career best with five assists and tied season high with six rebounds in Jan. 2 win over UIC ... set new career high with 24 points Jan. 8 in win at Oakland, going 6-of-8 from 3-point range to double previous career best for 3-pointers made ... also pulled down season-best seven rebounds in the win over the Golden Grizzlies ... scored 21 points in Jan. 10 win at Detroit, going 6-of-14 from the floor and 8-of-10 from the foul line ... matched career best for free throws made against the Titans ... became first Valpo player on the season to score 20+ points in back-to-back games ... scored 11 points and grabbed six rebounds in Jan. 14 win over Milwaukee ... tallied season highs with nine rebounds and three steals in Jan. 18 win at Youngstown State ... scored 10 points and grabbed four rebounds in Jan. 24 win at Northern Kentucky ... finished with seven points, four rebounds and three assists in home win over Youngstown State Jan. 30.

2014-15: Appeared in all 34 games in his freshman season at Valpo, making 33 starts ... named to the Horizon League All-Freshman Team ... averaged 10.3 points and 3.4 rebounds per game ... ranked third on the team in scoring and led the Crusaders with 37 steals ... finished the season 14th in the league in steals, 15th in free throw percentage and 20th in scoring ... scored in double figures 19 times ... led Valpo in scoring three times and in assists on seven occasions ... opened career with 16-point effort in win over East Tennessee State Nov. 14, going 8-of-8 from the free throw line ... posted season-high four steals Nov. 21 against Arkansas-Pine Bluff, a mark he matched Feb. 15 at Milwaukee ... scored 16 points in just 17 minutes of action in win over Maine Nov. 23 ... recorded season-best four assists in back-to-back games Dec. 20 at IPFW and Dec. 21 versus Goshen ... poured in season-high 22 points at Oakland in Horizon League opener Jan. 2, going 8-of-13 from the field ... named Horizon League Freshman of the Week Jan. 5 ... pulled down a Valpo season-best 13 rebounds at Green Bay Jan. 23 ... scored in double figures in six consecutive games Jan. 26-Feb. 15 ... scored 19 points in league win over Detroit Feb. 4 ... led Valpo with 20 points in home win over Green Bay Feb. 13 ... capped streak of six straight games in double figures Feb. 15 at Milwaukee with 12 points and six rebounds ... two of his points against the Panthers came on a fast-break dunk over Milwaukee's 6'10" JJ Panoske, a play which ranked #9 on SportsCenter's Top 10 Plays of the Day ... named league Freshman of the Week for a second time Feb. 16, as well as the Lou Henson Award National Player of the Week ... closed the regular season by scoring 11 points, hitting all four of his field goal attempts in regular season title-clinching win at Cleveland State Feb. 27 ... matched season high with three 3-pointers in the NCAA Tournament against Maryland Mar. 20, finishing with 14 points.

Prep: Most recently played for Vanier College ... one of just ten players named to the CCAA All-Canadian Team in 2013-14 ... ranked eighth in his class by Hoopstars Canada and tenth by North Pole Hoops ... named RSEQ Player of the Year last year and repeated as a member of the RSEQ First Team All-Star squad ... teamed up with fellow Crusader Max Joseph to lead 2013-14 Cheetahs to a 16-2 record in the regular season and the RSEQ league championship ... Vanier went on to win Provincial Championship as well and advanced to bronze medal match at CCAA National Championship ... led the league and ranked 14th nationally, averaging 20.8 points per game ... finished fourth in the league with 2.6 steals/game as well ... averaged 16.4 points/game, fourth-best in the league, in 2012-13 ... helped Vanier to seventh-place finish nationally in 2011-12 ... named team MVP each of his final two seasons ... previously played at Lauren Hill Academy, where he was team MVP and helped to three straight championships ... also played football, where he was an All-League running back ... played AAU for Brookwood Elite (2012-2013) and Red Rush (2009-2011).

|                 | CAREER HIGHS                |
|-----------------|-----------------------------|
| Points          | 24, at Oakland (1/8/16)     |
| Rebounds        | 13, at Green Bay (1/23/15)  |
| Assists         | 4, twice (M.R. 12/21/14)    |
| Steals          | 4, twice (M.R. 2/15/15)     |
| Blocks          | 1, six times (M.R. 2/13/16) |
| FG Made         | 8, at Oakland (1/2/15)      |
| <b>3PT Made</b> | 6, at Oakland (1/8/16)      |
| FT Made         | 8, twice (M.R. 1/10/16)     |
|                 |                             |

**Personal:** Tevonn is the son of Alicea Walker ... major is marketing with a computer science minor.

| 2015-16 SEASON HIGHS |                                |  |  |  |
|----------------------|--------------------------------|--|--|--|
| Points               | 24, at Oakland (1/8/16)        |  |  |  |
| Rebounds             | 9, at Youngstown St. (1/18/16) |  |  |  |
| Assists              | 5, UIC (1/2/16)                |  |  |  |
| Steals               | 3, at Youngstown St. (1/18/16) |  |  |  |
| Blocks               | 1, three times (M.R. 2/13/16)  |  |  |  |
| FG Made              | 7, twice (M.R. 1/8/16)         |  |  |  |
| 3PT Made             | 6, at Oakland (1/8/16)         |  |  |  |
| FT Made              | 8, at Detroit (1/10/16)        |  |  |  |



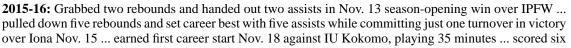


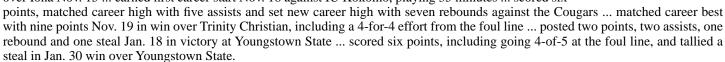
Contact: AARON LEAVITT Aaron.Leavitt@valpo.edu Office: 219.464.6953 Cell: 219.476.6680 www.valpoathletics.com

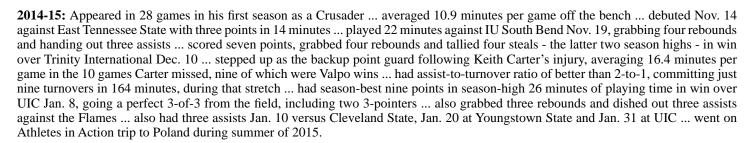
Valpo Sports Media Relations Athletics-Recreation Center 1009 Union Street Valparaiso IN 46383

# #3 Max Joseph

# Guard \* 6'1" \* 210 lbs. \* Sophomore Montreal, Quebec, Canada Vanier College







**Prep:** Joined forces with fellow Crusader Tevonn Walker at Vanier College last year ... helped Cheetahs to a 16-2 record in the regular season and the RSEQ league championship ... Vanier went on to win Provincial Championship as well and advanced to bronze medal match at CCAA National Championship ... earned First Team All-Star honors at the national tournament ... a RSEQ Second Team All-Star ... averaged 10 points, 5.9 rebounds and 3.4 assists per game, the latter mark ranking fifth in the league ... led league in assist/turnover ratio and ranked second in free throw percentage (76.4%) ... won Provincial title as well in 2012 while at Ahuntsic and helped squad to fifth-place finish nationally ... previously played for the Parc Ex Knights ... ranked 22nd in his class nationally by North Pole Hoops ... played AAU basketball for Brookwood Elite.

**Personal:** Max is the son of Nadege Joseph ... undecided on major.

|                 | CAREER HIGHS                        |
|-----------------|-------------------------------------|
| Points          | 9, twice (M.R. 11/19/15)            |
| Rebounds        | 7, IU Kokomo (11/18/15)             |
| Assists         | 5, twice (M.R. 11/18/15)            |
| Steals          | 4, Trinity International (12/10/14) |
| Blocks          | 1, three times (M.R. 1/31/15)       |
| FG Made         | 3, twice (M.R. 1/8/15)              |
| <b>3PT Made</b> | 2, UIC (1/8/15)                     |
| FT Made         | 4, twice (M.R. 1/30/16)             |

| 2015-16 SEASON HIGHS |                                 |  |
|----------------------|---------------------------------|--|
| Points               | 9, Trinity Christian (11/19/15) |  |
| Rebounds             | 7, IU Kokomo (11/18/15)         |  |
| Assists              | 5, twice (M.R. 11/18/15)        |  |
| Steals               | 3, Iona (11/15/15)              |  |
| Blocks               |                                 |  |
| FG Made              | 2, twice (M.R. 11/19/15)        |  |
| 3PT Made             | 1, twice (M.R. 11/19/15)        |  |
| FT Made              | 4, twice (M.R. 1/30/16)         |  |



# Men's Basketball Game Notes

Contact: AARON LEAVITT Aaron.Leavitt@valpo.edu Office: 219.464.6953 Cell: 219.476.6680 www.valpoathletics.com Valpo Sports Media Relations Athletics-Recreation Center 1009 Union Street Valparaiso IN 46383

# **#5 Darien Walker**

# Guard \* 6'3" \* 220 lbs. \* Senior Chicago, III. \* Simeon [John A. Logan/Arizona Western]

**2015-16:** Grabbed a pair of rebounds in season opener against IPFW Nov. 13 ... scored four points in win over Iona Nov. 15 ... led the Crusaders with nine rebounds in win at Rhode Island Nov. 17 ... did not dress Nov. 18 against IU Kokomo (ankle) ... returned to starting lineup Nov. 19 in win over Trinity Christian, finishing one point off his career



high with 20 points and also grabbing 10 rebounds for a double-double ... hit nine shots from the field against the Trolls, setting a new career best ... posted 11 points, hitting three 3-pointers, and tallied a career-best three steals Nov. 22 at #25/rv Oregon ... paced Crusaders with eight rebounds Nov. 28 at Ball State ... scored 12 points and grabbed three rebounds Dec. 9 in win at Indiana State ... knocked down four 3-pointers for 12 points in win Dec. 11 at Chicago State ... also handed out four assists against the Cougars ... hit a pair of triples in six-point, four-rebound effort in Dec. 19 victory over Missouri State ... scored 11 points off the bench Jan. 2 in league-opening win over UIC ... chipped in eight points and seven rebounds Jan. 8 in win at Oakland ... scored seven second-half points in Jan. 10 win at Detroit ... knocked down a pair of first-half 3-pointers in Jan. 14 win over Milwaukee ... narrowly missed a double-double in win over Green Bay Jan. 16, finishing with 10 points and nine rebounds off the bench ... drained four first-half 3-pointers, going 4-of-5 from downtown in sharing for team-high honors with 18 points in win at Youngstown State Jan. 18 ... connected on five first-half 3-pointers, scoring 15 of Valpo's 25 first-half points, and finished with team-high 17 points at Wright State Jan. 22 ... scored 12 points and grabbed five rebounds in return to Chicago Feb. 6 in win at UIC ... registered 12 points and five rebounds for the second straight game in Feb. 11 win over Northern Kentucky ... scored 10 points in just 14 minutes Feb. 13 against Wright State.

2014-15: Appeared in all 34 games in his first season as a Crusader, starting on 29 occasions ... national finalist for the Riley Wallace Award, presented annually to the nation's top first-year transfer player ... averaged 10.7 points and 4.6 rebounds per game ... ranked second on the team in scoring and third in rebounding, and was among the top-20 in the Horizon League in both categories ... finished year 11th in the league in 3-point percentage (36.1%) ... scored in double figures 21 times ... led Valpo in scoring four times, in rebounding in six games and in assists on seven occasions ... opened career at Valpo with a bang, scoring 20 points and grabbing eight rebounds in a win over East Tennessee State on Nov. 14 ... went 5-of-7 from downtown in the season-opening win, a season-high for made triples ... scored in double figures in all three of Valpo's wins at the Challenge in Music City Nov. 28-30, earning All-Tournament Team honors ... averaged 16.7 points per game in the three victories, shooting better than 54% from the floor and hitting eight 3-pointers ... led Valpo with 19 points in the tournament-opening win over Drake Nov. 28 ... hit 4-of-5 3-point attempts the next night en route to 18 points in a rout of Murray State ... grabbed nine rebounds in win over Goshen Dec. 21 ... handed out season-best seven assists Dec. 29 at James Madison in winning effort ... went 7-of-8 from the foul line down the stretch in Horizon League win over Youngstown State Jan. 4, finishing with 12 points and eight rebounds ... scored in double figures six straight games Jan. 2-20 ... posted first double-double as a Crusader Jan. 31 at UIC, going for 11 points and 12 rebounds ... scored the net for season-high 21 points versus Detroit Feb. 4, a mark he would match at Detroit on Feb. 25 ... over last seven games of regular season, averaged 15 points per game on 48.5% shooting from the 3-point line ... posted 18 points on 6-of-9 shooting in win at Milwaukee Feb. 15 ... closed out regular season with 13 points and eight rebou

**2013-14 (John A. Logan):** A First Team All-Region 24 and First Team All-Conference selection ... ranked among team leaders, averaging 13.4 points and 5.5 rebounds per game ... shot at a 50% clip from the floor and 77.4% from the foul line ... helped team to 20-win season.

2012-13 (Arizona Western): Averaged 11.1 points and 4.4 rebounds per game ... helped AWC to 25 victories and a spot in the nation's top-25.

### **CAREER HIGHS (at Valpo)**

**Points** 21, twice (M.R. 2/25/15) Rebounds 12, at UIC (1/31/15) 7, at James Madison (12/29/14) **Assists Steals** 3, at Oregon (11/22/15) **Blocks** 2, Youngstown St. (1/4/15) **FG Made** 9, Trinity Christian (11/19/15) **3PT Made** 5, twice (M.R. 1/22/16) FT Made 7, Youngstown St. (1/4/15) **Prep:** A two-year letterwinner for the Wolverines ... helped the Chicago Public League powerhouse to back-to-back Illinois class 4A state titles ... played AAU basketball for Meanstreets (2009-2010), Warriors (2008) and Chicago Hawks (2007).

**Personal:** Darien is the son of Felton and Ruby Walker ... major is communication.

### **2015-16 SEASON HIGHS**

| Points   | 20, Trinity Christian (11/19/15) |
|----------|----------------------------------|
| Rebounds | 10, Trinity Christian (11/19/15) |
| Assists  | 4, at Chicago St. (12/11/15)     |
| Steals   | 3, at Oregon (11/22/15)          |
| Blocks   | 1, three times (M.R. 1/8/16)     |
| FG Made  | 9, Trinity Christian (11/19/15)  |
| 3PT Made | 5, at Wright St. (1/22/16)       |
| FT Made  | 5, Green Bay (1/16/16)           |



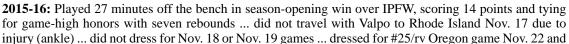
# Men's Basketball Game Notes

Contact: AARON LEAVITT Aaron.Leavitt@valpo.edu **Office:** 219.464.6953 **Cell:** 219.476.6680 www.valpoathletics.com

Valpo Sports Media Relations Athletics-Recreation Center 1009 Union Street Valparaiso IN 46383

# #10 David Skara

# Forward \* 6'8" \* 205 lbs. \* Sophomore Zadar, Croatia Ekonomska Skola Zadar





Oregon State game Nov. 24, but did not play in either contest ... returned to action Nov. 28 at Ball State, but played just three minutes, handing out an assist ... saw 26 minutes off the bench in Dec. 3 win over Belmont, scoring seven points and grabbed five rebounds ... pulled down pair of offensive rebounds on single possession with under two minutes to play against the Bruins, going back up and converting a 3-point play following the second board ... scored 12 points on 4-of-6 shooting off the bench in Dec. 9 win at Indiana State ... went 5-of-6 from the floor for 13 points and added five rebounds Dec. 28 at Belmont ... made first start of season Jan. 2 in win over UIC, scoring nine points ... matched career high and tied for game-high honors with six assists to go with nine points in Jan. 8 win at Oakland ... finished with 10 points (4-6 FG) and five rebounds in Jan. 10 victory at Detroit ... went 4-for-6 from the field for eight points Jan. 14 in home win over Milwaukee ... tallied eight points as well in the Jan. 16 win over Green Bay ... contributed four points, six rebounds and three assists in Jan. 18 win at Youngstown State ... tallied 10 points and grabbed three offensive boards in Jan. 28 win over Cleveland State ... posted seven points, five rebounds and three assists Feb. 15 versus Wright State.

2014-15: Appeared in all 34 games for the Crusaders as a freshman, making the majority of his appearances off the bench ... earned one start, making first career starting appearance Dec. 10 against Trinity International ... averaged 5.4 points and 3.2 rebounds per game as a rookie ... tied for third on the team in both assists (60) and blocked shots, and ranked second with an .809 free throw percentage ... scored in double figures on eight occasions ... led Valpo in scoring twice, rebounding three times and assists in five games ... earned All-Tournament Team honors at the Horizon League Championship as he led Valpo with 12 points in its 54-44 title game win over Green Bay ... went 5-for-8 from the floor in the win over the Phoenix and hit a pair of 3-pointers ... debuted Nov. 14 against East Tennessee State with 11 points and five rebounds in 15 minutes off the bench ... scored season-best 17 points and also handed out a season-high six assists without committing a turnover in Nov. 19 win over IU South Bend ... grabbed a season-high nine rebounds in win at Eastern Kentucky Dec. 3 ... scored 11 points in his start against Trinity International ... filled up stat sheet in win over Goshen Dec. 21, posting nine points, seven rebounds and four assists ... grabbed seven rebounds in Horizon League win at Wright State Jan. 17 ... scored 14 points on 4-of-5 shooting from the field and a perfect 5-of-5 effort from the foul line Jan. 26 in win over Milwaukee ... played a season-high 29 minutes in win over Oakland Feb. 8, scoring 14 points to match his season high within league play ... handed out four assists without committing a turnover in NCAA Tournament game against Maryland Mar. 20.

**Prep:** Attended Ekonomska Skola Zadar in Croatia ... represented Croatia at the 2012 FIBA U17 World Championship, helping team capture bronze medal ... appeared in four games at the U17 World Championship, scoring ten points and grabbing five rebounds in a win over South Korea ... played final prep season for Don Bosco Prep (formerly MEPBA) in Indiana, averaging 16 points and eight rebounds per game.

**Personal:** David is the son of Mladen and Slavica Skara ... major is international business.

| CAREER HIGHS |                                  |
|--------------|----------------------------------|
| Points       | 17, IU South Bend (11/19/14)     |
| Rebounds     | 9, at Eastern Kentucky (12/3/14) |
| Assists      | 6, twice (M.R. 1/8/16)           |
| Steals       | 3, Detroit (2/4/15)              |
| Blocks       | 2, four times (M.R. 11/13/15)    |
| FG Made      | 6, IU South Bend (11/19/14)      |
| 3PT Made     | 2, six times (M.R. 12/9/15)      |
| FT Made      | 5, Milwaukee (1/26/15)           |

| 2015-16 SEASON HIGHS |                              |  |
|----------------------|------------------------------|--|
| Points               | 14, IPFW (11/13/15)          |  |
| Rebounds             | 7, IPFW (11/13/15)           |  |
| Assists              | 6, at Oakland (1/8/16)       |  |
| Steals               | 1, nine times (M.R. 2/13/16) |  |
| Blocks               | 2, IPFW (11/13/15)           |  |
| FG Made              | 5, twice (M.R. 12/28/15)     |  |
| 3PT Made             | 2, twice (M.R. 12/9/15)      |  |
| FT Made              | 4, twice (M.R. 1/8/16)       |  |





Contact: AARON LEAVITT Aaron.Leavitt@valpo.edu Office: 219.464.6953 Cell: 219.476.6680 www.valpoathletics.com Valpo Sports Media Relations Athletics-Recreation Center 1009 Union Street Valparaiso IN 46383

# #11 Shane Hammink

# Guard \* 6'7" \* 210 lbs. \* R-Junior Millingen aan de Rijn, Netherlands Oakley College [LSU]

**2015-16:** Debuted Nov. 13 against IPFW, scoring 10 points, including a 6-of-8 effort from the foul line ... exploded for 16 points in just 18 minutes off the bench in win over Iona Nov. 15 ... went 4-of-6 from the floor, including two 3-pointers, and 6-of-8 from the foul line for the second straight game ... also tied



for team-high honors with seven rebounds ... did not dress for Nov. 18 or Nov. 19 games (suspension) ... scored 10 points and handed out a team-high four assists Nov. 22 at #25/rv Oregon ... shot 6-of-9 from the field in tying for team-high honors with 15 points Nov. 24 in win at Oregon State ... also grabbed six rebounds against the Beavers ... threw down a trio of monster dunks in first half to spark Valpo to nine-point halftime lead at OSU ... tallied four points, three rebounds and two assists in win at Indiana State Dec. 9 ... posted seven points and four rebounds and tied season-high with three steals Dec. 11 in win at Chicago State ... went 7-of-11 from the field for team-high 19 points off the bench Dec. 28 at Belmont ... scored 13 points in 22 minutes in league-opening win over UIC Jan. 2 ... posted nine points and four rebounds in win over Milwaukee Jan. 14 ... went 4-for-5 from the floor and from the foul line for 12 points in Jan. 16 victory against Green Bay ... scored 14 points in 21 minutes off the bench Jan. 26 in win at Northern Kentucky ... knocked down a pair of 3-pointers in 10-point, three-assist effort Jan. 28 in victory against Cleveland State ... hit 5-of-6 from the field, including pair of 3-pointers, in 12-point performance Feb. 11 in win over Northern Kentucky ... also handed out a season-best five assists against the Norse.

2014-15: Sat out season as a redshirt ... maintained two seasons of eligibility.

**Summer of 2014:** Key component of the Netherlands' team at Division B of the FIBA U20 European Championship ... averaged 10.9 points and a team-best 6.0 rebounds per game as the Dutch went 5-1 in group play at the tournament ... later received his first call-up to the Dutch senior squad as the team prepared for European Championship qualifiers ... made his senior international debut in a friendly against the Czech Republic in early August, chipping in six points and six rebounds.

**International:** Has worked his way up through the Netherlands' youth teams over the years ... played for the Oranje at the U16 European Championship in 2009 (10.9 ppg, 6.3 rpg) and 2010 (17.8 ppg, 8.9 rpg) ... moved up to the U18 European Championship squad in 2011 (12.7 ppg, 7.3 rpg) and 2012 (11.5 ppg, 7.4 rpg) ... made his mark playing for the Canarias Basketball Academy, as he was named Tournament MVP at the 2012 U23 Tournament in Tourcoing, France, averaging 14 points per game ... also was tabbed Best Defensive Player at the 2012 Nike Euroleague International Junior Classification Tournament in Kaunas, Lithuania.

LSU: Appeared in 47 games over his two seasons with the Tigers, scoring 74 points and grabbing 64 rebounds ... scored in double figures twice.

**Personal:** Shane is the son of Geert and Rhonda Hammink ... father was drafted in the first round (26th overall) by the Orlando Magic in the 1993 NBA Draft ... father played 11 years of professional basketball, including stints with the Magic and Golden State Warriors.

| 2015-16 SEASON HIGHS |                                |  |
|----------------------|--------------------------------|--|
| Points               | 19, at Belmont (12/28/15)      |  |
| Rebounds             | 7, Iona (11/15/15)             |  |
| Assists              | 5, Northern Kentucky (2/11/16) |  |
| Steals               | 3, twice (M.R. 12/11/15)       |  |
| Blocks               | 1, three times (M.R. 1/24/16)  |  |
| FG Made              | 7, at Belmont (12/28/15)       |  |
| 3PT Made             | 2, three times (M.R. 2/11/16)  |  |
| FT Made              | 6, twice (M.R. 11/15/15)       |  |
|                      |                                |  |



# Men's Basketball Game Notes

**Contact: AARON LEAVITT** Aaron.Leavitt@valpo.edu

Office: 219.464.6953 Cell: 219.476.6680 www.valpoathletics.com Valpo Sports Media Relations Athletics-Recreation Center 1009 Union Street Valparaiso IN 46383

# #14 Vashil Fernandez

# Center \* 6'10" \* 260 lbs. \* R-Senior Kingston, Jamaica Princeton Day [Md.] Academy



2015-16: Scored four points and grabbed three rebounds in 19 foul-plagued minutes in season-opening win over IPFW Nov. 13 ... rejected seven shots in Nov. 15 win over IPFW, one off his own single-game program record, and tied for team-high honors with seven rebounds ... matched career best with six field goals made, scoring 12 points in Valpo's win at Rhode Island Nov. 17 ... dressed for Nov. 18 game versus IU Kokomo, but DNP-CD ... returned to starting lineup Nov. 19 in win over Trinity Christian, posting double-double with 11 points (5-6 FG) and 10 rebounds ... led Crusaders with seven rebounds and four blocked shots at #25/rv Oregon Nov. 22 ... scored seven points at Ball State Nov. 28 ... paced all players with eight rebounds in Dec. 3 win over Belmont ... grabbed eight rebounds Dec. 28 at Belmont ... set season high with 13 rebounds and blocked six shots in Horizon League opener against UIC Jan. 2 ... led all players with 12 rebounds and added nine points and three blocked shots in win at Oakland Jan. 8 ... finished with seven rebounds and three blocks in 19 foul-plagued minutes in Jan. 10 win at Detroit ... hit his first six shots from the floor, leading the Crusaders in scoring a season-best 14 points Jan. 14 in win over Milwaukee ... also tied for team-high honors with nine rebounds against the Panthers ... went 6-for-7 from the field for the second straight game, posting a double-double with 13 points and 11 rebounds in Jan. 16 win over Green Bay ... also blocked five shots against the Phoenix ... named Horizon League Player of the Week for his efforts against Milwaukee and Green Bay ... recorded second consecutive double-double Jan. 18 in victory at Youngstown State with 10 points and 12 rebounds ... pulled down 11 rebounds in win at Northern Kentucky Jan. 24 ... posted eight points, eight rebounds and five blocked shots in Jan. 28 win over Cleveland State ... tied season best with 13 rebounds and scored 11 points for a double-double in Jan. 30 win over Youngstown State ... set Valpo's career blocked

2014-15: Appeared in all 34 of Valpo's games, starting 32 times ... named Horizon League Defensive Player of the Year ... blocked a program single-season record 98 shots ... averaged 2.9 blocked shots/game, good for 11th in the nation ... posted a block percentage of 12.97%, ranking sixth nationally ... also set Valpo's single-game blocked shots record, breaking a mark which he had shared, by rejecting eight shots against Goshen on Dec. 21 ... ranks second in Valpo history through three seasons in career blocks, having tallied 170 career rejections - 58 shy of the record ... averaged 6.9 points and 5.9 rebounds per game as well ... ranked seventh in the Horizon League in rebounding nine times ... blocked multiple shots in 28 of his 34 games, including four or more 11 times ... posted a double-double in win over IU South Bend Nov. 19, registering 13 points and 10 rebounds ... scored 11 points and blocked five shots in victory Nov. 21 over Arkansas Pine Bluff ... closed out the Central Michigan Tournament two days later with six points, six rebounds, six blocks and four steals in win against Maine ... named to All-Tournament Team at CMU for his efforts against UAPB and Maine ... grabbed 10 rebounds to close Challenge in Music City against Portland Nov. 30 ... went a perfect 6-for-6 from the floor for 12 points in win at Eastern Kentucky Dec. 3 .. tallied six blocked shots Dec. 20 in win at IPFW, less than 24 hours before his record-setting performance against Goshen ... pulled down a season-best 13 rebounds in Horizon League win over Youngstown State Jan. 4 ... scored a season-high 15 points on a perfect 6-of-6 effort from the field the next time out, Jan. 8 in win over UIC ... approached double-double against the Flames with eight rebounds while also blocking four shots ... approached double-double against to the Flames with eight rebounds while also blocking four shots ... approached double-double again in victory at Wright State Jan. 17, hitting 6-of-8 from the floor for 14 points and nine rebounds ... blocked

2013-14: Appeared in all 34 games for the Crusaders, starting 17 times ... started 15 of Valpo's 16 Horizon League games ... averaged 4.3 points and 5.1 rebounds per game ... led Valpo in rebounding nine times ... tallied 58 blocked shots, fourth-most in a single season in Crusader history ... ranked third in the league with 1.7 blocks/game ... averaged 2.4 blocks/game within league play, second-most among Horizon League players ... shot 57.8% from the floor on the season ... registered at least three blocks on nine occasions, including a program record-tying seven rejections Jan. 25 at UIC ... opened season with career-high 14-point effort in win over Murray State (Nov. 8) ... pulled down eight rebounds Nov. 10 versus Cortinated in the career-high 11 points and 12 rebounds ... registered double-double at East Tennessee State Dec. 29, playing a career-high 31 minutes and finishing with 10 points and a career-best 14 rebounds ... eight of his 14 rebounds at ETSU came on the offensive glass ... blocked five shots and grabbed seven rebounds Jan. 10 against Wright State ... tallied eight rebounds in win over Youngstown State Feb. 22 ... shot perfect 4-for-4 from the floor for 10 points at Wright State Feb. 25 ... tallied nine points and seven rebounds, including six offensive, Mar. 18 in CIT game versus Columbia ... member of Horizon League Academic Honor Roll.

2012-13: Made 27 appearances off the bench in his first year playing for the Crusaders ... scored 30 points and grabbed 38 rebounds on the season ... averaged one blocked shot per 11 minutes of playing time ... opened Crusader career with five points, including a pair of dunks, and three rebounds in win over Georgia Southern Nov. 9 ... blocked season-high four shots in front of a national TV audience against Northern Illinois Nov. 13 ... blocked two shots in win at Kent State Nov. 18 ... grabbed five rebounds at Saint Louis Dec. 2 ... set season high with six rebounds in victory over Purdue Calumet Dec. 22, a mark he would match in just 10 minutes in BracketBusters win over Eastern Kentucky Feb. 23 ... combined to go 5-of-7 from the floor, including three dunks, in wins over Milwaukee Jan. 12 and Feb. 1 ... blocked two shots apiece in back-to-back league games against Milwaukee and UIC in early February ... named to the NABC Honors Court member of Horizon League Academic Honor Roll ... member of Horizon League Academic Honor Roll.

2011-12: Sat out his first season at Valparaiso.

International: Made senior international debut for Jamaica at 2012 FIBA Central American and Caribbean Basketball Championship (Centrobasket) ... helped Jamaica to bronze medal, the country's top-ever finish at the tournament ... also played for Jamaica at 2013 FIBA Americas Championship (the country's first-ever trip to the tournament) and 2014 Centrobasket ... has traveled with Athletes in Action squads to New Zealand and China.

Prep: Concluded high school career at Princeton Day Academy in Maryland ... came on strong later in the season, posting a double-double over the second half of the year while also registering nearly five blocks per game ... helped Princeton Day to National Christian Schools Athletics Association (NCSAA) regional title ... previously played at Calabar H.S. in Jamaica ... averaged nearly a triple-double in points, rebounds and blocked shots ...

| CAREER HIGHS    |                                      |
|-----------------|--------------------------------------|
| Points          | 15, UIC (1/8/15)                     |
| Rebounds        | 14, at East Tennessee St. (12/29/13) |
| Assists         | 2, five times (M.R. 1/22/16)         |
| Steals          | 4, vs. Maine (11/23/14)              |
| Blocks          | 8, Goshen (12/21/14)                 |
| FG Made         | 6, five times (M.R. 1/14/16)         |
| <b>3PT Made</b> |                                      |
| FT Made         | 5, three times (M.R. 11/21/14)       |

led conference during 2009-10 season in both rebounds and blocked shots ... one of the founding players of the Jamaica Basketball Academy ... academically, ranked first in class in both 2008-09 and 2009-10.

Personal: Vashil is the son of Sophia Green ... graduated with bachelor's degree in international business in May of 2014 ... earned master's degree in international commerce & policy in May of 2015 ... currently pursuing second master's degree in international economics & finance

| 2015-16 SEASON HIGHS          |  |
|-------------------------------|--|
| 14, Milwaukee (1/14/16)       |  |
| 13, twice (M.R. 1/30/16)      |  |
| 2, twice (M.R. 1/22/16)       |  |
| 3, at Wright St. (1/22/16)    |  |
| 7, Iona (11/15/15)            |  |
| 6, three times (M.R. 1/16/16) |  |
|                               |  |
| 3, Iona (11/15/15)            |  |
|                               |  |



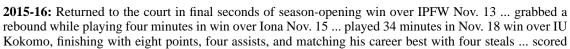


Contact: AARON LEAVITT Aaron.Leavitt@valpo.edu Office: 219.464.6953 Cell: 219.476.6680 www.valpoathletics.com

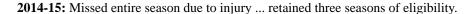
Valpo Sports Media Relations Athletics-Recreation Center 1009 Union Street Valparaiso IN 46383

# **#15 Lexus Williams**

# Guard \* 6'0" \* 160 lbs. \* R-Sophomore Chicago, III. Marist H.S.



nine points and handed out a pair of assists Nov. 19 in victory against Trinity Christian ... grabbed three rebounds and scored two points Jan. 18 in win at Youngstown State.



**2013-14:** Earned spot on the Horizon League All-Freshman Team for his rookie season ... appeared in all 34 games for the Crusaders, making 23 starts ... averaged 6.5 points and 2.4 assists per game, the latter ranking second on the team ... paced Valpo with 35 steals on the year ... scored in double figures eight times ... debuted with eight points in win over Murray State Nov. 8 ... earned first career start Nov. 23 versus James Madison and scored in double digits for the first time, hitting 5-of-7 from the floor for 12 points to go with season-high four steals ... played 51 minutes in triple-overtime contest against Mercer Nov. 29, scoring 15 points ... earned Horizon League Freshman of the Week honor Dec. 2 for performances against UCF (Nov. 26 - 10 points, four assists), Mercer and Cincinnati Christian (Nov. 30 - 11 points, career-high eight rebounds) ... scored 11 points in back-to-back games to kick off league play Jan. 2 against UIC and Jan. 4 at Oakland ... paced the Crusaders with a season-best 22 points in win at Detroit Jan. 15 ... hit 5-of-7 from the floor and 10-of-12 from the free throw line against the Titans ... followed with 12 points the next game versus Milwaukee Jan. 18 ... earned HL Freshman of the Week accolades for the second time Jan. 20 ... dished out season-high eight assists in win over Green Bay Jan. 29.

**Prep:** A four-year letterwinner for the Redhawks ... earned All-Conference honors as a senior ... led Marist to regional final during his final season after helping program capture the regional championship as a junior ... set program record for assists as a senior ... named SouthtownStar Boys Basketball Player of the Week in November of 2012 after averaging better than 26 points per game in leading Marist to the District 218 tournament title ... played AAU basketball for the D-Rose All-Stars for two years after previously playing with Ferrari.

**Personal:** Lexus is the son of Reggie and Annetta Williams ... major is accounting.

|                 | CAREER HIGHS                       |
|-----------------|------------------------------------|
| Points          | 22, at Detroit (1/15/14)           |
| Rebounds        | 8, Cincinnati Christian (11/30/13) |
| Assists         | 8, Green Bay (1/29/14)             |
| Steals          | 4, three times (M.R. 11/18/15)     |
| Blocks          | 1, three times (M.R. 2/1/14)       |
| FG Made         | 6, Mercer (11/29/13)               |
| <b>3PT Made</b> | 3, twice (M.R. 1/4/14)             |
| FT Made         | 10, at Detroit (1/15/14)           |

| 2015-16 SEASON HIGHS |                                 |
|----------------------|---------------------------------|
| Points               | 9, Trinity Christian (11/19/15) |
| Rebounds             | 3, at Youngstown St. (1/18/16)  |
| Assists              | 4, IU Kokomo (11/18/15)         |
| Steals               | 4, IU Kokomo (11/18/15)         |
| Blocks               |                                 |
| FG Made              | 3, twice (M.R. 11/19/15)        |
| 3PT Made             | 2, IU Kokomo (11/18/15)         |
| FT Made              | 2, Trinity Christian (11/19/15) |

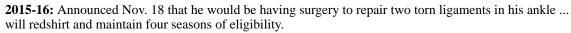


Contact: AARON LEAVITT Aaron.Leavitt@valpo.edu **Office:** 219.464.6953 **Cell:** 219.476.6680 www.valpoathletics.com

Valpo Sports Media Relations Athletics-Recreation Center 1009 Union Street Valparaiso IN 46383

# **#21 Derrik Smits**

Center \* 7'1" \* 235 lbs. \* Freshman Zionsville, Ind. Zionsville H.S.





**Prep:** Named an Indiana All-Star following his senior year at Zionsville H.S. ... had eight points, five rebounds and three blocks in Indiana's win over Kentucky to clinch two-game series sweep ... averaged 14.9 points, 5.8 rebounds and 2.6 blocks per game as a senior, helping lead Zionsville to 19 wins ... scored 10.6 points per game as a junior ... a two-time All-Conference honoree ... played AAU for Spiece Indy Heat.

Personal: Son of Rik and Candice Smits ... father played 12 seasons in the NBA for the Indiana Pacers and was an NBA All-Star in 1998.

### **2015-16 SEASON HIGHS**

Points

Rebounds

Assists Steals

**Blocks** 

FG Made

3PT Made

FT Made

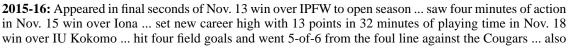


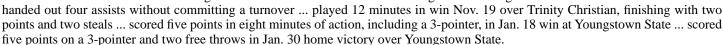


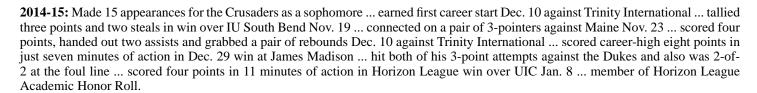
Contact: AARON LEAVITT Aaron.Leavitt@valpo.edu Office: 219.464.6953 Cell: 219.476.6680 www.valpoathletics.com Valpo Sports Media Relations Athletics-Recreation Center 1009 Union Street Valparaiso IN 46383

# **#22 Nick Davidson**

Guard \* 6'4" \* 195 lbs. \* Junior Munster, Ind. Andrean H.S.







**2013-14:** Appeared in 14 games off the bench during his freshman season ... debuted Nov. 10 against North Park with five points and three rebounds ... scored season-best seven points versus Cincinnati Christian Nov. 30, including a perfect 4-of-4 effort from the foul line ... also tallied five assists against CCU ... knocked down 3-pointer at UCF Dec. 22 ... scored four points at Cleveland State Jan. 25.

**Prep:** A four-year letterwinner for the 59ers ... named Player of the Year by both the NWI Times and the Post-Tribune as a senior ... helped squad capture regional title in 2013 ... First Team All-Area in each of his final two seasons ... named an Indiana Junior All-Star following his junior season ... a four-time First Team All-Conference honoree ... helped Andrean earn sectional championships in each of his four seasons ... played AAU basketball for Meanstreets Basketball, along with teammate Jubril Adekoya ... Meanstreets won a number of tournaments, including adidas Invitational and Nike Best of the Midwest Tournament.

**Personal:** Nick is the son of Greg Davidson and Kathy Korwek ... major is nursing.

|                 | CAREER HIGHS                       |
|-----------------|------------------------------------|
| Points          | 13, IU Kokomo (11/18/15)           |
| Rebounds        | 3, North Park (11/10/13)           |
| Assists         | 5, Cincinnati Christian (11/30/13) |
| Steals          | 2, three times (M.R. 11/19/15)     |
| Blocks          |                                    |
| FG Made         | 4, IU Kokomo (11/18/15)            |
| <b>3PT Made</b> | 2, twice (M.R. 12/29/14)           |
| FT Made         | 5, IU Kokomo (11/18/15)            |

| 2015-16 SEASON HIGHS |                                 |  |
|----------------------|---------------------------------|--|
| Points               | 13, IU Kokomo (11/18/15)        |  |
| Rebounds             | 2, IU Kokomo (11/18/15)         |  |
| Assists              | 4, IU Kokomo (11/18/15)         |  |
| Steals               | 2, Trinity Christian (11/19/15) |  |
| Blocks               |                                 |  |
| FG Made              | 4, IU Kokomo (11/18/15)         |  |
| 3PT Made             | 1, twice (M.R. 1/30/16)         |  |
| FT Made              | 5. IU Kokomo (11/18/15)         |  |



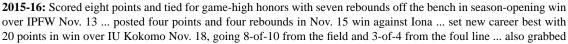
# Men's Basketball Game Notes

Contact: AARON LEAVITT Aaron.Leavitt@valpo.edu Office: 219.464.6953 Cell: 219.476.6680 www.valpoathletics.com

Valpo Sports Media Relations Athletics-Recreation Center 1009 Union Street Valparaiso IN 46383

# #23 Jubril Adekoya

# Forward \* 6'7" \* 230 lbs. \* Junior Tinley Park, III. Andrew H.S.





eight rebounds while playing 33 minutes in the starting assignment against the Cougars ... scored six points and pulled down three rebounds in Nov. 19 victory over Trinity Christian ... connected on all four of his field goal attempts, including a 3-pointer, for nine points Nov. 22 at #25/rv Oregon ... went a perfect 4-for-4 from the foul line in a six-point, four-rebound effort in Nov. 24 win at Oregon State ... posted six points and six rebounds Dec. 11 in win at Chicago State ... tallied five rebounds and three steals in Jan. 2 win to start Horizon League play against UIC ... matched season high with eight rebounds in win at Detroit Jan. 10 ... posted eight points and six rebounds in win over Milwaukee Jan. 14 ... finished with six points and five rebounds in Jan. 16 victory against Green Bay ... went 4-for-5 from the field and 4-for-4 from the foul line in 12-point effort in Jan. 18 win at Youngstown State ... recorded seven points and five rebounds Jan. 28 in win over Cleveland State ... set new career best with three made 3-pointers and went 6-of-8 from the field in 16-point effort Jan. 30 in victory over Youngstown State ... knocked down five shots from the floor in 11-point, six-rebound effort in Feb. 6 win at UIC ... posted strong all-around effort in win over Northern Kentucky Feb. 11, matching season high with eight rebounds, setting a new season best with five assists and tying his career high with four steals.

2014-15: Appeared in 32 games for Valpo during his sophomore season, starting on four occasions ... named Horizon League Sixth Man of the Year ... averaged 4.7 points and 4.2 rebounds per game ... scored in double figures twice ... led the Crusaders in rebounding three times ... opened season with eight points and six rebounds in Nov. 14 win over East Tennessee State ... grabbed eight rebounds at Missouri Nov. 16 ... went 4-of-5 from the floor in eight-point, six-rebound effort Nov. 19 versus IU South Bend ... scored seven points, pulled down nine boards and handed out four assists without committing a turnover in Horizon League opener Jan. 2 at Oakland ... narrowly missed double-double in Jan. 8 win over UIC, going 4-of-5 from the field and finishing with 10 points and nine rebounds ... set a new career high Jan. 20 at Youngstown State, scoring 14 points on 7-of-8 shooting in just 19 minutes of action ... finished Horizon League play shooting 59.3% from the field ... member of Horizon League Academic Honor Roll ... went on Athletes in Action trip to Poland during summer of 2015.

2013-14: Saw action in all 34 games for the Crusaders as a freshman, starting 24 times ... averaged 5.8 points and 3.4 rebounds per game ... shot 53.7% from the floor on the season ... led Valpo in rebounding on four occasions ... went a perfect 4-for-4 from the floor for 11 points in second career game, Nov. 10 versus North Park - first of seven double-figure efforts on the year ... played 14 second-half minutes in comeback effort Nov. 20 at Evansville, recording four points, three rebounds and season-high six assists ... tallied seven points and eight rebounds in win over Cincinnati Christian Nov. 30 ... followed with 12-point, eight-rebound effort in Dec. 4 win at Ball State, going 5-of-6 from the floor ... narrowly missed double-double at Detroit Jan. 15, recording 11 points and nine rebounds ... scored season-best 13 points Jan. 23 at Youngstown State ... followed two games later with 5-of-6 effort from the field for 12 points in Jan. 29 win over Green Bay ... scored 11 points in return showdown with the Phoenix in Green Bay Feb. 20.

**Prep:** A four-year letterwinner for the Thunderbolts ... a Third Team All-State honoree as a senior ... two-time All-Area and three-time All-Conference honoree ... finished career as school's all-time leading scorer and rebounder ... also set program records for single-game and single-season rebound totals, as well as mark for most free throws in a game and most field goals in a career ... three-time First Team All-Tournament honoree at Kankakee Holiday Tournament, earning MVP honors in 2012 ... also earned two letters in track and field, setting freshman and sophomore distance records in the discus and

|                 | CAREER HIGHS                 |
|-----------------|------------------------------|
| Points          | 20, IU Kokomo (11/18/15)     |
| Rebounds        | 9, three times (M.R. 1/8/15) |
| Assists         | 6, at Evansville (11/20/13)  |
| Steals          | 4, twice (M.R. 2/11/16)      |
| Blocks          | 2, twice (M.R. 1/24/16)      |
| FG Made         | 8, IU Kokomo (11/18/15)      |
| <b>3PT Made</b> | 3, Youngstown St. (1/30/16)  |
| FT Made         | 5, twice (M.R. 1/23/14)      |
|                 | ·                            |

shot put ... played AAU basketball for Meanstreets Basketball, along with teammate Nick Davidson ... Meanstreets won a number of tournaments, including adidas Invitational and Nike Best of the Midwest Tournament.

**Personal:** Jubril is the son of Ade and Sade Adekoya ... major is sports management with a business minor.

| 201      | 5-16 SEASON HIGHS                 |
|----------|-----------------------------------|
| Points   | 20, IU Kokomo (11/18/15)          |
| Rebounds | 8, three times (M.R. 2/11/16)     |
| Assists  | 5, Northern Kentucky (2/11/16)    |
| Steals   | 4, Northern Kentucky (2/11/16)    |
| Blocks   | 2, at Northern Kentucky (1/24/16) |
| FG Made  | 8, IU Kokomo (11/18/15)           |
| 3PT Made | 3, Youngstown St. (1/30/16)       |
| FT Made  | 4, twice (M.R. 1/18/16)           |



# Men's Basketball Game Notes

**Contact: AARON LEAVITT** Aaron.Leavitt@valpo.edu

Office: 219.464.6953 Cell: 219.476.6680 www.valpoathletics.com Valpo Sports Media Relations Athletics-Recreation Center 1009 Union Street Valparaiso IN 46383

# #25 Alec Peters

# Forward \* 6'9" \* 230 lbs. \* Junior Washington, III. Washington H.S.



2015-16: Opened season with game-high 24 points and seven rebounds in win over IPFW Nov. 13 ... hit 7-of-12 from the floor and tied career high with nine free throws made ... needed just four field goal attempts for 12 points in Nov. 15 win over IPFW, hitting a pair of 3-pointers and going 4-of-4 from the foul line ... tied for team-high honors for second straight game with seven rebounds ... scored 14 points, including 10 in the second half, to lead Crusaders in Nov. 17 win at Rhode Island ... scored Valpo's final five points of the win ... needed just 12 minutes to score 18 points (6-8 FG; 2-3 3PT; 4-5 FT) and tally four rebounds in Nov. 18 win over IU Kokomo ... scored 10 points (5-8 FG), grabbed six rebounds and handed out three assists in 18 minutes in victory over Trinity Christian Nov. 19 ... scored 13 points, including three 3-pointers, at #25/rv Oregon Nov. 22 ... claimed first double-double of the year in Nov. 24 win at Oregon State, finishing with 11 points and 12 rebounds ... led all players with 28 points Nov. 28 at Ball State, matching career high with 10 field goals made (10-18) and going 5-of-9 from 3-point range ... led all players with 17 points, scoring 14 in the second half of Dec. 3 win over Belmont ... posted second double-double of the year loc. 3 win over Belmont ... posted second double-double of the year Dec. 19 in win at Indiana State, registering team highs with 15 points and 11 rebounds ... scored 14 of his points in the first half ... tallied 13 points and 10 rebounds Dec. 28 at Belmont ... finished with 26 points and seven rebounds in the win over the Cougars ... picked up third double-double of the year Dec. 19 in win over Missouri State with 19 points and 10 rebounds ... scored 14 of his points in the first half ... tallied 13 points and 10 rebounds Dec. 28 at Belmont ... finished with 26 points and 14 rebounds ... and 10 rebounds Dec. 28 at Belmont ... finished with 12 points (4-6 FG) and nine rebounds in Jan. 20 leave popening win over IUC ... posted double-double Jan. 8 in wi

2014-15: Started all 34 games for Valpo as a sophomore ... a First Team All-Horizon League honoree and NABC First Team All-District 12 ... named Horizon League Championship tournament MVP ... became first Crusader in program history to score 1,000 points by the end of their sophomore season, cracking the milestone in the NCAA Tournament against Maryland ... led the Crusaders, averaging 16.8 points and 6.7 rebounds per game ... ranked fourth in the league in scoring and sixth in rebounding, the only Horizon League player to rank in the top-six in both categories ... also ranked third in the league in 3-pointers/game (2.4) and 3-point percentage (46.6%), fourth in free throw percentage (82.9%) and ninth in field goal percentage (48.9%) ... closed sophomore year among top-100 in the country in scoring, field goal percentage, free throw percentage and 3-pointers/game ... finished season ninth in the nation in Ken Pomeroy's Offensive Rating metric (124.7) among players who used at least 20% of their team's possessions ... scored in double figures on 28 occasions, including 11 games of at least 20 points ... posted six points-rebounds double-doubles on the year ... led Valpo in scoring in 20 games and in rebounding 17 times ... opened season with 27-point effort to lead Valpo to win in season opener Nov. 14 against East Tennessee State ... scored 50 points over Valpo's two wins at the Central Michigan Tournament, earning All-Tournament Team honors ... shot 69.2% (18-of-26) from the floor in the two games at CMU ... to such that the career-high 31-point effort in just 21 minutes of action against Maine Nov. 23 ... scored 20 points against Maine in the first half, helping stake Valpo to 25-point halftime lead ... named Horizon League Player of the Week Nov. 24 ... named Tournament MVP the next weekend at the Challenge in Music City, averaging 18.7 ppg and 5.7 rpg over three Valpo wins and hitting 58.8% of his 3-point attempts ... went for 26 points and eight rebounds in rout of Murray State Nov. 29 ... scored 20 points

2013-14: Appeared in all 34 of the Crusaders' games as a freshman ... named to Horizon League All-Freshman ... four-time league Freshman of the Week ... averaged 12.7 points and 4.8 rebounds per game on the season ... highest-scoring Valpo freshman since Lubos Barton in 1998-99 ... posted most rebounds by a Crusader freshman of the Crusaders in 1999-2000 ... led Crusaders in scoring 12 times and in rebounding on nine occasions ... finished season 10th in the league in field goal percentage (.490), 3-point percentage (.383) and 3-pointers/game (1.7) ... also ranked among league's top-15 in scoring and free throw percentage (.773) ... debuted with 12 points and eight rebounds in win over Murray State Nov. 8 ... earned first league Freshman of the Week award Nov. 11 ... registered a double-double at Ohio Nov. 17 with 16 points and a season-high 13 rebounds ... followed by scoring 30 points at Evansville Nov. 20 ... hit 10-of-15 from the floor, including seven 3-pointers, against the Purple Aces ... 30 points matched the most by a Valpo freshman since Grafs in January of 2000 ... followed with a 15-point effort versus James Madison next time out ... picked up HL Freshman of the Week honors Nov. 25 ... narrowly missed double-double with 22 points and nine rebounds in triple-OT outing against Mercer Nov. 29 ... talled second 30-point effort of the season Dec. 14 in win over Loyola Marymount, going 9-16 from the field (4-7 3PT) and 8-of-9 from the foul line ... became just the fifth Crusader in the past two decades to score 30+ points at least twice in a career ... awarded league Player of the Week honor from College Sports Madness and earned third HL Freshman of the Week accolade Dec. 16 ... closed season strong, scoring in double figures in eight of the Crusaders' last ten games and leading Valpo in scoring eight times ... opened stretch with 16-point effort against Detroit Feb. 7 ... poured in 22 points, including five 3-pointers, in win over Voungstown State Feb. 22 ... received final HL Freshman of the Week accol against Columbia Mar. 18 with 14 points.

| CAR      | EER HIGHS                |
|----------|--------------------------|
| Points   | 39, at Detroit (1/10/16) |
| Rebounds | 14, at Detroit (1/10/16) |
| Assists  | 5, Mercer (11/29/13)     |
| Steals   | 4, Ball St. (12/13/14)   |
| Blocks   | 2, twice (M.R. 3/7/15)   |
| FG Made  | 12, at Detroit (1/10/16) |
| 3PT Made | 7, twice (M.R. 12/3/14)  |
| FT Made  | 11. at Detroit (1/10/16) |

Prep: A four-year letterwinner for the Panthers ... finished fifth in Illinois Mr. Basketball voting as a senior ... led Washington to 28 wins and a spot in the regional finals in his final season ... a First Team All-State selection in each of his final two seasons ... also twice earned First Team All-Conference honors ... team led squad to title at State Farm Tournament of Champions as a senior, earning tournament MVP honors ... played AAU basketball for Peoria Irish ... also earned two letters in football.

Personal: Alec is the son of Jeff and Carrie Peters ... major is sports management.

| 2015-1   | 16 SEASON HIGHS                |
|----------|--------------------------------|
| Points   | 39, at Detroit (1/10/16)       |
| Rebounds | 14, at Detroit (1/10/16)       |
| Assists  | 3, three times (M.R. 2/13/16)  |
| Steals   | 3, Iona (11/15/15)             |
| Blocks   | 1, six times (M.R. 1/24/16)    |
| FG Made  | 12, at Detroit (1/10/16)       |
| 3PT Made | 6, at Chicago State (12/11/15) |
| FT Made  | 11, at Detroit (1/10/16)       |

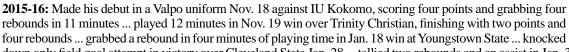





Contact: AARON LEAVITT Aaron.Leavitt@valpo.edu Office: 219.464.6953 Cell: 219.476.6680 www.valpoathletics.com Valpo Sports Media Relations Athletics-Recreation Center 1009 Union Street Valparaiso IN 46383

# #30 Chandler Levingston Simon

# Forward \* 6'7" \* 230 lbs. \* R-Sophomore Vernon Hills, III. \* Stevenson [UMKC]





down only field goal attempt in victory over Cleveland State Jan. 28 ... tallied two rebounds and an assist in Jan. 30 win over Youngstown State.

2014-15: Joined Crusader program as a walk-on ... sat out season due to NCAA transfer regulations ... retained three seasons of eligibility.

2013-14 (UMKC): Appeared in eight games in his freshman season with the Kangaroos.

**Prep:** Spent one season prior to his collegiate career at St. John's [Wis.] Military Academy, serving as team captain ... a two-year letterwinner for the Patriots ... helped Stevenson to a regional title in 2010 ... played AAU for First Class (2011), helping team to Sweet 16 at nationals, and Indiana Dawgs (2012).

**Personal:** Chandler is the son of Cliff Levingston and Denice Simon ... Cliff played 11 seasons in the NBA and won a pair of NBA championships in the early 1990's with the Chicago Bulls ... older siblings David and Kelsey both played Division I basketball as well ... major is business.

### 2015-16 SEASON HIGHS

 Points
 4, IU Kokomo (11/18/15)

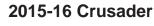
 Rebounds
 4, twice (M.R. 11/19/15)

 Assists
 1, twice (M.R. 1/30/16)

Steals Blocks

**FG Made** 2, IU Kokomo (11/18/15) **3PT Made** 

FT Made





**Contact: AARON LEAVITT** Aaron.Leavitt@valpo.edu

Office: 219.464.6953 Cell: 219.476.6680 www.valpoathletics.com Valpo Sports Media Relations Athletics-Recreation Center 1009 Union Street Valparaiso IN 46383

## **Exhibition Game Tuesday, Nov. 3, 2015** Valpo 75, Ulndy 67

Official Basketball Box Score -- Game Totals -- Final Statistics Indianapolis vs Valparaiso 11/03/15 7:00 p.m. at Valparaiso, Ind. (ARC)

| IIIu | iai iapolio 01    |   |        |        |        |     |      |     |    |     |     |     |     |     |     |
|------|-------------------|---|--------|--------|--------|-----|------|-----|----|-----|-----|-----|-----|-----|-----|
|      |                   |   | Total  | 3-Ptr  |        | Re  | boun | ds  |    |     |     |     |     |     |     |
| **   | Player            |   | FG-FGA | FG-FGA | FT-FTA | Off | Def  | Tot | PF | TP  | Α   | TO  | Blk | Stl | Min |
| 10   | RAMBO, Tyler      | f | 5-17   | 0-3    | 4-4    | 4   | 3    | 7   | 3  | 14  | 1   | 4   | 0   | 0   | 29  |
| 32   | SLAVIK, Andrej    | С | 0-3    | 0-0    | 0-0    | 0   | 5    | 5   | 3  | 0   | 0   | - 1 | 2   | 2   | 18  |
| 03   | LOYD, Jordan      | 9 | 4-13   | 0-6    | 6-8    | 2   | 9    | 11  | 4  | 14  | 3   | 2   | 0   | 2   | 36  |
| 11   | BARKER, Lucas     | 9 | 3-11   | 1-4    | 4-6    | 0   | 5    | 5   | 1  | 11  | 7   | 2   | 0   | 2   | 36  |
| 30   | DAVIDSON, Eric    | g | 4-8    | 3-5    | 2-2    | 0   | 2    | 2   | 2  | 13  | - 1 | - 1 | 0   | -1  | 30  |
| 22   | BOND-FLOURNOY, J. |   | 0-0    | 0-0    | 1-2    | 0   | 0    | 0   | 0  | - 1 | 0   | - 1 | 0   | - 1 | 6   |
| 24   | RETIC, Joe        |   | 1-6    | 0-3    | 0-0    | 0   | 0    | 0   | 2  | 2   | 1   | 1   | 0   | - 1 | 14  |
| 44   | KEMPSON, Jesse    |   | 3-5    | 2-4    | 2-3    | 2   | 2    | 4   | 5  | 10  | 0   | 0   | 0   | 0   | 22  |
| 45   | CROCKER, Jamel    |   | 1-4    | 0-0    | 0-0    | 2   | - 1  | 3   | 3  | 2   | 0   | 0   | 0   | 0   | 9   |
|      | Team              |   |        |        |        | 3   | 2    | 5   |    |     |     |     |     |     |     |
|      | Totals            |   | 21-67  | 6-25   | 19-25  | 13  | 29   | 42  | 23 | 67  | 13  | 12  | 2   | 9   | 200 |

| FG % 1st Half:  | 6-31  | 19.4% | 2nd half: | 15-36 | 41.7% | Game: | 21-67 | 31.3% | De  |
|-----------------|-------|-------|-----------|-------|-------|-------|-------|-------|-----|
| 3FG % 1st Half: | 4-10  | 40.0% | 2nd half: | 2-15  | 13.3% | Game: | 6-25  | 24.0% | Reb |
| FT % 1st Half:  | 12-15 | 80.0% | 2nd half: | 7-10  | 70.0% | Game: | 19-25 | 76.0% |     |

| Valparaiso 75 | 5 |
|---------------|---|
|               |   |

| 88 | Player  |    | FG-FGA     | FG-FGA                            | FT-FTA | Off | Def                    | Tot | PF                   | TP | Α  | TO  | Blk | Stl | Min                       |
|----|---|----|------------|-----------------------------------|--------|-----|------------------------|-----|----------------------|----|----|-----|-----|-----|---------------------------|
| 25 | PETERS, Alec  | f  | 10-17      | 2-4                               | 12-15  | 2   | 4                      | 6   | 0                    | 34 | 1  | 1   | 1   | 0   | 28                        |
| 14 | FERNANDEZ, Vashil   | О  | 1-2        | 0-0                               | 5-10   | 2   | 4                      | 6   | 2                    | 7  | 0  | 3   | 4   | 0   | 24                        |
| 00 | CARTER, Keith   | 9  | 3-6        | 2-3                               | 0-0    | 0   | 3                      | 3   | 3                    | 8  | 2  | 3   | 1   | 0   | 24                        |
| 02 | WALKER, Tevonn  | 9  | 1-5        | 0-2                               | 1-2    | 0   | 2                      | 2   | 4                    | 3  | 1  | - 1 | 0   | 2   | 28                        |
| 05 | WALKER, Darien  | g  | 3-9        | 0-2                               | 3-3    | 0   | 8                      | 8   | 2                    | 9  | 3  | - 1 | 1   | 1   | 24                        |
| 03 | JOSEPH, Max   |    | 1-3        | 0-0                               | 0-0    | 1   | 2                      | 3   | 2                    | 2  | 4  | 2   | 0   | -1  | 16                        |
| 10 | SKARA, David  |    | 1-5        | 0-2                               | 0-0    | 1   | 2                      | 3   | 1                    | 2  | 1  | 0   | 0   | 0   | 18                        |
| 11 | HAMMINK, Shane  |    | 1-4        | 0-0                               | 0-0    | 0   | 3                      | 3   | 0                    | 2  | 1  | - 1 | 1   | - 1 | 12                        |
| 15 | WILLIAMS, Lexus   |    | 0-0        | 0-0                               | 0-0    | 0   | 0                      | 0   | 0                    | 0  | 0  | 0   | 0   | 0   | 0+                        |
| 21 | SMITS, Derrik   |    | 2-6        | 0-0                               | 0-0    | 1   | 2                      | 3   | 1                    | 4  | 1  | 0   | 1   | 0   | 12                        |
| 22 | DAVIDSON, Nick  |    | 0-0        | 0-0                               | 0-0    | 0   | 0                      | 0   | 0                    | 0  | 0  | 0   | 0   | 0   | 0+                        |
| 23 | ADEKOYA, Jubril   |    | 2-5        | 0-1                               | 0-0    | 3   | 3                      | 6   | 4                    | 4  | 0  | 1   | 0   | 0   | 14                        |
|    | Team  |    |            |                                   |        | 2   | 3                      | 5   |                      |    |    |     |     |     |                           |
|    | Totals  |    | 25-62      | 4-14                              | 21-30  | 12  | 36                     | 48  | 19                   | 75 | 14 | 13  | 9   | 5   | 200                       |
| 38 | FG % 1st Half: 15-37 40.5%<br>FG % 1st Half: 4-10 40.0%<br>FT % 1st Half: 5-6 83.3% | 2r | nd half: 0 | 1-25 40.0<br>1-4 0.0<br>1-24 66.1 | 0% Ga  | me: | 25-62<br>4-14<br>21-30 | 2   | 0.3%<br>8.6%<br>0.0% |    |    |     |     |     | Deadball<br>Rebounds<br>5 |

| Score by periods | 1st | 2nd | Total |
|------------------|-----|-----|-------|
| Indianapolis     | 28  | 39  | 67    |
| Valparaiso       | 39  | 36  | 75    |

Last FG - UINDY 2nd-00:34, VALPO 2nd-03:59. Largest lead - UINDY None, VALPO by 14 1st-05:41. I IINDY led for 00:00. VALPO led for 38:25. Game was tied for 01:35.

| Points | In<br>Paint | Off<br>T/O | 2nd<br>Chance | Fast<br>Break | Bench |
|--------|-------------|------------|---------------|---------------|-------|
| UINDY  | 24          | 10         | 9             | 8             | 15    |
| VALPO  | 36          | 8          | 14            | 11            | 14    |

## Game #3 Tuesday, Nov. 17, 2015 Valpo 58, Rhode Island 55

Official Basketball Box Score -- Game Totals -- Final Statistic Valparaiso vs Rhode Island 11/17/15 10:00 AM at Kingston, R.I. (Thomas M. Ryan Center)

### Valparaiso 58 • 3-0

| V di | paraiso 30 * 3-0                                     |    |         |          |        |     |               |     |      |    |   |     |     |     |                      |
|------|--|----|---------|----------|--------|-----|---------------|-----|------|----|---|-----|-----|-----|----------------------|
|      |  |    | Total   | 3-Ptr    |        | Re  | boun          | ds  |      |    |   |     |     |     |                      |
| **   | Player   |    | FG-FGA  | FG-FGA   | FT-FTA | Off | Def           | Tot | PF   | TP | Α | TO  | Blk | Stl | Min                  |
| 14   | FERNANDEZ, Vashil                                    | f  | 6-12    | 0-0      | 0-1    | 2   | 2             | 4   | 4    | 12 | 0 | 4   | 2   | 1   | 29                   |
| 25   | PETERS, Alec   | f  | 4-12    | 1-5      | 5-5    | 0   | 5             | 5   | 3    | 14 | 1 | 3   | 0   | 0   | 37                   |
| 00   | CARTER, Keith  | g  | 4-7     | 2-4      | 2-2    | 0   | 5             | 5   | 2    | 12 | 2 | 3   | 0   | 3   | 34                   |
| 02   | WALKER, Tevonn                                       | g  | 6-11    | 0-1      | 0-1    | 1   | 4             | 5   | 3    | 12 | 2 | - 1 | - 1 | 2   | 31                   |
| 05   | WALKER, Darien                                       | g  | 0-4     | 0-1      | 2-2    | - 1 | 8             | 9   | 1    | 2  | 0 | 1   | 0   | - 1 | 24                   |
| 01   | NICKERSON, E. Victor                                 |    | 0-3     | 0-0      | 0-0    | 0   | 4             | 4   | 1    | 0  | 0 | 2   | 0   | 0   | 10                   |
| 03   | JOSEPH, Max  |    | 0-1     | 0-0      | 0-0    | 1   | - 1           | 2   | 1    | 0  | 0 | 1   | 0   | 0   | 6                    |
| 11   | HAMMINK, Shane                                       |    | 1-3     | 0-0      | 0-0    | -1  | 2             | 3   | 2    | 2  | 1 | - 1 | 1   | - 1 | 15                   |
| 23   | ADEKOYA, Jubril                                      |    | 1-1     | 0-0      | 2-2    | 0   | 0             | 0   | 2    | 4  | 0 | 0   | 0   | 0   | 14                   |
|      | Team   |    |         |          |        | 3   | - 1           | 4   |      |    |   | - 1 |     |     |                      |
|      | Totals   |    | 22-54   | 3-11     | 11-13  | 9   | 32            | 41  | 19   | 58 | 6 | 17  | 4   | 8   | 200                  |
| 3    | FG % 1st Half: 8-30 26.7%<br>FG % 1st Half: 0-7 0.0% | 21 | d half: | I-24 58: | 0% Ga  |     | 22-54<br>3-11 | 2   | 0.7% |    |   |     |     |     | Deadball<br>Rebounds |

### Rhode Island 55 • 1-1

|    |                             | Total    | 3-1-0                           |        | IL6 | DOUL                   | us  |                      |    |     |    |     |     |                        |
|----|-----------------------------|----------|---------------------------------|--------|-----|------------------------|-----|----------------------|----|-----|----|-----|-----|------------------------|
| #4 | Player                      | FG-FGA   | FG-FGA                          | FT-FTA | Off | Def                    | Tot | PF                   | TP | Α   | TO | Blk | Stl | Min                    |
| 12 | MARTIN, Hassan              | 4-11     | 0-0                             | 2-6    | 4   | 6                      | 10  | 2                    | 10 | 0   | 5  | 6   | - 1 | 38                     |
| 23 | IVERSON, Kuran              | 2-6      | 0-0                             | 2-2    | -1  | - 1                    | 2   | 4                    | 6  | - 1 | 3  | 1   | - 1 | 21                     |
| 01 | GARRETT, Jarvis             | 3-7      | 1-2                             | 4-7    | 0   | 2                      | 2   | - 1                  | 11 | 3   | 2  | 0   | - 1 | 37                     |
| 04 | McGLYNN, Four               | 4-11     | 3-7                             | 2-3    | 0   | 2                      | 2   | - 1                  | 13 | 2   | 0  | 0   | 3   | 35                     |
| 32 | TERRELL, Jared              | 4-14     | 2-5                             | 1-2    | 0   | 6                      | 6   | 3                    | 11 | - 1 | 2  | 1   | 1   | 36                     |
| 25 | THOMPSON, Christion         | 0-0      | 0-0                             | 0-0    | 0   | 0                      | 0   | 0                    | 0  | 0   | 0  | 0   | 0   | 10                     |
| 33 | WATSON, Earl                | 1-2      | 0-0                             | 2-4    | 0   | 5                      | 5   | - 1                  | 4  | 0   | 2  | 1   | - 1 | 21                     |
| 45 | AKELE, Nicola               | 0-0      | 0-0                             | 0-0    | 0   | 0                      | 0   | 1                    | 0  | 0   | 0  | 0   | 0   | 2                      |
|    | Team                        |          |                                 |        | 3   | 3                      | 6   |                      |    |     |    |     |     |                        |
|    | Totals                      | 18-51    | 6-14                            | 13-24  | 8   | 25                     | 33  | 13                   | 55 | 7   | 14 | 9   | 8   | 200                    |
|    | 3FG % 1st Half: 3-7 42.9% 2 | nd half: | 2-26 46.<br>3-7 42.<br>1-12 66. | 9% Ga  | me: | 18-51<br>6-14<br>13-24 | 4   | 5.3%<br>2.9%<br>4.2% |    |     |    |     |     | Deadba<br>teboun:<br>4 |

| Score by periods | 1st | 2nd | Total |                 | In          | Off | 2nd    | Fas   |
|------------------|-----|-----|-------|-----------------|-------------|-----|--------|-------|
| Valparaiso       | 18  | 40  | 58    | Points<br>VALPO | Paint<br>32 | T/O | Chance | Breal |
| Rhode Island     | 20  | 35  | 55    | URI             | 22          | 16  | 7      | 3     |

### Game #1 Friday, Nov. 13, 2015 Valpo 78, IPFW 64

Official Basketball Box Score – Game Totals – Final Statistics IPFW vs Valparaiso 11/13/15 7:30 p.m. at Valparaiso, Ind. (ARC)

### IPFW 64 • 0-1

|    |                     |         | Total      | 3-Ptr                          |        | Re  | boun                  | ds  |                      |    |     |     |     |     |                           |
|----|---------------------|---------|------------|--------------------------------|--------|-----|-----------------------|-----|----------------------|----|-----|-----|-----|-----|---------------------------|
|    | Player              |         | FG-FGA     | FG-FGA                         | FT-FTA | Off | Def                   | Tot | PF                   | TP | Α   | TO  | Blk | Stl | Min                       |
| 44 | Joe Reed            | f       | 3-7        | 1-3                            | 0-1    | 1   | 1                     | 2   | 4                    | 7  | 2   | 2   | 0   | 0   | 26                        |
| 45 | Brent Calhoun       | c       | 0-1        | 0-0                            | 0-0    | 0   | 3                     | 3   | 5                    | 0  | - 1 | 0   | 0   | 0   | 19                        |
| 00 | Mo Evans            | g       | 6-10       | 2-4                            | 3-4    | 0   | - 1                   | - 1 | 3                    | 17 | 3   | 5   | 0   | 0   | 28                        |
| 04 | John Konchar        | 9       | 4-6        | 0-1                            | 3-6    | 0   | 3                     | 3   | 4                    | 11 | - 1 | - 1 | 0   | 2   | 28                        |
| 10 | Max Landis          | 9       | 5-9        | 3-6                            | 1-2    | 0   | 4                     | 4   | 3                    | 14 | 4   | 4   | 0   | 3   | 39                        |
| 02 | DeAngelo Stewart    |         | 0-0        | 0-0                            | 0-0    | 0   | 2                     | 2   | -1                   | 0  | 0   | 0   | - 1 | 0   | 11                        |
| 05 | Charles Ruise Jr.   |         | 2-7        | 2-3                            | 2-2    | 0   | 2                     | 2   | 3                    | 8  | - 1 | 0   | 0   | 1   | 16                        |
| 12 | Michael Calder      |         | 3-5        | 1-2                            | 0-0    | 0   | 0                     | 0   | 2                    | 7  | 1   | 2   | 0   | 0   | 13                        |
| 34 | Racine Talla        |         | 0-6        | 0-3                            | 0-0    | 1   | 3                     | 4   | 2                    | 0  | 0   | 4   | - 1 | 0   | 18                        |
| 50 | Andrew Poulter      |         | 0-1        | 0-0                            | 0-0    | 0   | 0                     | 0   | 0                    | 0  | 0   | 0   | 0   | 0   | 2                         |
|    | Team                |         |            |                                |        | 5   | 3                     | 8   |                      |    |     |     |     |     |                           |
|    | Totals              |         | 23-52      | 9-22                           | 9-15   | 7   | 22                    | 29  | 27                   | 64 | 13  | 18  | 2   | 6   | 200                       |
| 3  | FG % 1st Half: 5-10 | 50.0% 2 | nd half: 4 | 2-26 46.<br>-12 33.<br>-13 53. | 3% Gar | me: | 23-52<br>9-22<br>9-15 | 4   | 4.2%<br>0.9%<br>0.0% |    |     |     |     |     | Deadball<br>lebounds<br>0 |

#### Valparaiso 78 • 1-0

|    | Player                |        | FG-FGA    | FG-FGA             | FT-FTA | Off | Def           | Tot | PF           | TP | Α   | TO | Blk | Stl | Min                  |
|----|-----------------------|--------|-----------|--------------------|--------|-----|---------------|-----|--------------|----|-----|----|-----|-----|----------------------|
| 25 | PETERS, Alec          | - 1    | 7-12      | 1-4                | 9-10   | 3   | 4             | 7   | 1            | 24 | 0   | 1  | 0   | 1   | 32                   |
| 14 | FERNANDEZ, Vashil     | c      | 2-2       | 0-0                | 0-2    | 1   | 2             | 3   | 4            | 4  | - 1 | 3  | - 1 | 1   | 19                   |
| 00 | CARTER, Keith         | g      | 2-5       | 1-2                | 5-7    | 1   | 0             | - 1 | 3            | 10 | 4   | 1  | 0   | 3   | 30                   |
| 02 | WALKER, Tevonn        | g      | 3-8       | 1-2                | 1-3    | 0   | - 1           | - 1 | -1           | 8  | - 1 | 1  | 0   | 1   | 24                   |
| 05 | WALKER, Darien        | 9      | 0-4       | 0-2                | 0-0    | 0   | 2             | 2   | 1            | 0  | - 1 | 1  | 0   | 1   | 19                   |
| 03 | JOSEPH, Max           |        | 0-1       | 0-1                | 0-2    | 0   | 2             | 2   | 1            | 0  | 2   | 2  | 0   | 1   | 11                   |
| 10 | SKARA, David          |        | 5-8       | 2-3                | 2-2    | 2   | 5             | 7   | 3            | 14 | 3   | 0  | 2   | 1   | 27                   |
| 11 | HAMMINK, Shane        |        | 2-3       | 0-1                | 6-8    | 0   | 3             | 3   | 1            | 10 | 0   | 2  | 0   | 1   | 16                   |
| 15 | WILLIAMS, Lexus       |        | 0-0       | 0-0                | 0-0    | 0   | 0             | 0   | 0            | 0  | 0   | 0  | 0   | 0   | 0+                   |
| 22 | DAVIDSON, Nick        |        | 0-0       | 0-0                | 0-0    | 0   | 0             | 0   | 0            | 0  | 0   | 0  | 0   | 0   | 0+                   |
| 23 | ADEKOYA, Jubril       |        | 3-7       | 0-1                | 2-4    | 2   | 5             | 7   | 0            | 8  | - 1 | 1  | - 1 | 0   | 22                   |
|    | Team                  |        |           |                    |        | 2   | 4             | 6   |              |    |     |    |     |     |                      |
|    | Totals                |        | 24-50     | 5-16               | 25-38  | 11  | 28            | 39  | 15           | 78 | 13  | 12 | 4   | 10  | 200                  |
| 3  | FG % 1st Half: 1-8 12 | .5% 2n | d half: 4 | -24 54.:<br>-8 50. | 0% Ga  | me: | 24-50<br>5-16 | 3   | 8.0%<br>1.3% |    |     |    |     |     | Deadball<br>lebounds |
|    |                       |        |           |                    |        |     |               |     | 5.8%         |    |     |    |     |     | 6                    |

Officials: Bryan Anslinger, Larry Martin, Michael Brya Technical fouls: IPFW-None. Valparaiso-None. Attendance: 4117

| Score by periods | 1st | 2nd | Total |
|------------------|-----|-----|-------|
| IPFW             | 29  | 35  | 64    |
| Valparaiso       | 34  | 44  | 78    |

Last FG - IPPW 2nd-01:18, VALPO 2nd-00:44. Largest lead - IPPW by 2 1st-17:57, VALPO by 14 2nd-00:24. IRPW led for 00:19, VALPO led for 20:09, Camp, was find for 02:01

|        | In    | Off | 2nd      | Fast  |       |
|--------|-------|-----|----------|-------|-------|
| Points | Paint | T/O | Chance   | Break | Bench |
| IPFW   | 24    | 9   | 6        | 5     | 15    |
| VALPO  | 30    | 21  | 11       | 12    | 32    |
|        |       |     | 4 times. |       |       |

### Game #4 Wednesday, Nov. 18, 2015 Valpo 78, IU Kokomo 40

### IU Kokomo 40 • 0-4

|    |                     |         | Total      | 3-Ptr             |        | Re  | boun          | ds  |              |    |     |     |     |     |                      |
|----|---------------------|---------|------------|-------------------|--------|-----|---------------|-----|--------------|----|-----|-----|-----|-----|----------------------|
| ** | Player              |         | FG-FGA     | FG-FGA            | FT-FTA | Off | Def           | Tot | PF           | TP | Α   | TO  | Blk | Stl | Min                  |
| 42 | Micah Pier          | С       | 3-4        | 0-0               | 2-3    | 1   | 0             | 1   | 3            | 8  | 0   | 0   | 0   | 0   | 18                   |
| 11 | Devon Burton        | 9       | 0-2        | 0-1               | 0-0    | - 1 | 0             | - 1 | -1           | 0  | - 1 | 0   | 0   | 0   | - 11                 |
| 20 | Trent Elliot        | 9       | 3-14       | 1-6               | 0-0    | - 1 | 2             | 3   | 2            | 7  | - 1 | 4   | 0   | 0   | 30                   |
| 24 | Jerome Campbell     | 9       | 2-6        | 0-0               | 0-0    | 0   | 4             | 4   | 2            | 4  | 4   | 5   | 0   | - 1 | 27                   |
| 33 | Christian Smith     | 9       | 2-8        | 1-5               | 2-2    | 0   | 1             | - 1 | -1           | 7  | 0   | - 1 | 0   | 1   | 24                   |
| 04 | Jonathan Hurt       |         | 0-2        | 0-2               | 2-2    | 0   | 2             | 2   | 1            | 2  | 1   | 0   | 0   | 0   | 13                   |
| 21 | Bryan Powell        |         | 0-4        | 0-4               | 0-0    | - 1 | 9             | 10  | -1           | 0  | 0   | 2   | 0   | 0   | 30                   |
| 22 | David Kelly         |         | 2-5        | 1-3               | 3-4    | 0   | 3             | 3   | 4            | 8  | 0   | 1   | - 1 | 0   | 18                   |
| 41 | Toby Vanliew        |         | 1-3        | 0-2               | 2-3    | - 1 | 0             | - 1 | 0            | 4  | 0   | 0   | - 1 | 0   | 14                   |
| 50 | Stephen Calhoun     |         | 0-1        | 0-0               | 0-1    | 0   | 0             | 0   | 3            | 0  | 0   | 1   | 0   | 0   | 15                   |
|    | Team                |         |            |                   |        | - 1 | 2             | 3   |              |    |     |     |     |     |                      |
|    | Totals              |         | 13-49      | 3-23              | 11-15  | 6   | 23            | 29  | 18           | 40 | 7   | 14  | 2   | 2   | 200                  |
| 3  | FG % 1st Half: 2-12 | 16.7% 2 | nd half: 1 | -22 31.<br>-11 9. | 1% Gar | me: | 13-49<br>3-23 | - 1 | 6.5%<br>3.0% |    |     |     |     |     | Deadball<br>lebounds |

|    |   |    | Total      | 3-Ptr                             |        | Re  | boun                   | ds  |                      |    |     |     |     |     |                             |
|----|---|----|------------|-----------------------------------|--------|-----|------------------------|-----|----------------------|----|-----|-----|-----|-----|-----------------------------|
|    | Player  |    | FG-FGA     | FG-FGA                            | FT-FTA | Off | Def                    | Tot | PF                   | TP | Α   | TO  | Blk | Stl | Min                         |
| 01 | NICKERSON, E. Victor  | f  | 1-4        | 0-2                               | 2-4    | 0   | 9                      | 9   | 0                    | 4  | - 1 | 4   | 0   | 2   | 35                          |
| 23 | ADEKOYA, Jubril   | f  | 8-10       | 1-1                               | 3-4    | 1   | 7                      | 8   | 4                    | 20 | - 1 | 1   | 0   | 0   | 33                          |
| 25 | PETERS, Alec  | f  | 6-8        | 2-3                               | 4-5    | 0   | 4                      | 4   | -1                   | 18 | 2   | 0   | 0   | 1   | 12                          |
| 02 | WALKER, Tevonn  | g  | 2-3        | 1-2                               | 0-1    | 0   | 0                      | 0   | 1                    | 5  | 0   | 0   | - 1 | 0   | 8                           |
| 03 | JOSEPH, Max   | 9  | 2-6        | 1-3                               | 1-3    | 3   | 4                      | 7   | -1                   | 6  | 5   | 0   | 0   | 2   | 35                          |
| 15 | WILLIAMS, Lexus   |    | 3-9        | 2-6                               | 0-0    | 1   | -1                     | 2   | 0                    | 8  | 4   | 1   | 0   | 4   | 34                          |
| 22 | DAVIDSON, Nick  |    | 4-12       | 0-4                               | 5-6    | 0   | 2                      | 2   | 3                    | 13 | 4   | 0   | 0   | 1   | 32                          |
| 30 | LEVINGSTON SIMON, C.  |    | 2-3        | 0-0                               | 0-0    | 2   | 2                      | 4   | 5                    | 4  | 0   | - 1 | 0   | 0   | -11                         |
|    | Team  |    |            |                                   |        | 2   | 3                      | 5   |                      |    |     |     |     |     |                             |
|    | Totals  |    | 28-55      | 7-21                              | 15-23  | 9   | 32                     | 41  | 15                   | 78 | 17  | 7   | - 1 | 10  | 200                         |
| 3  | FG % 1st Half: 18-29 62.1%<br>FG % 1st Half: 5-12 41.7%<br>FT % 1st Half: 12-19 63.2% | 21 | nd half: 2 | 0-26 38.5<br>2-9 22.5<br>3-4 75.6 | 2% Gar | me: | 28-55<br>7-21<br>15-23 | 3   | 0.9%<br>3.3%<br>5.2% |    |     |     |     |     | Deadball<br>lebounds<br>3,1 |

| Score by periods | 1st | 2nd | Total |
|------------------|-----|-----|-------|
| IU Kokomo        | 18  | 22  | 40    |
| Valparaiso       | 53  | 25  | 78    |



### Game #2 Sunday, Nov. 15, 2015 Valpo 83, Iona 58

Official Basketball Box Score — Game Totals — Final Statistics lona vs Valparaiso 11/15/15 1:30 p.m. at Valparaiso, Ind. (ARC)

### Iona 58 • 0-1

|    |                     |   | Total  | 3-Ptr  |        | Re  | boun | ds  |     |    |     |     |     |     |      |
|----|---------------------|---|--------|--------|--------|-----|------|-----|-----|----|-----|-----|-----|-----|------|
| ** | Player              |   | FG-FGA | FG-FGA | FT-FTA | Off | Def  | Tot | PF  | TP | Α   | TO  | Blk | Sti | Mi   |
| 23 | Washington, Jordan  | f | 3-8    | 0-0    | 2-2    | 2   | 3    | 5   | 3   | 8  | 0   | - 1 | 0   | 0   | 15   |
| 25 | Rountree, Aaron     | f | 2-4    | 0-0    | 0-0    | 0   | 4    | 4   | 4   | 4  | 1   | 2   | 2   | - 1 | - 19 |
| 01 | Williams, Isaiah    | 9 | 3-10   | 2-6    | 0-0    | 0   | 3    | 3   | 3   | 8  | 0   | 2   | 0   | - 1 | 3    |
| 04 | Casimir, Schadrac   | 9 | 2-4    | 0-0    | 0-0    | 0   | 2    | 2   | 1   | 4  | - 1 | - 1 | 0   | - 1 | 2    |
| 05 | English, A.J.       | 9 | 2-7    | 0-2    | 8-10   | 0   | 3    | 3   | 1   | 12 | 5   | 3   | 0   | 0   | 3    |
| 00 | McGill, Rickey      |   | 0-1    | 0-1    | 0-0    | 0   | - 1  | - 1 | 0   | 0  | 0   | 2   | 0   | 0   |      |
| 02 | Amayo, Kelvin       |   | 1-7    | 1-1    | 0-0    | 0   | - 1  | - 1 | 2   | 3  | 2   | 3   | 0   | 2   | 1    |
| 03 | Muhammad, Ibn       |   | 0-2    | 0-2    | 2-2    | 0   | 0    | 0   | 2   | 2  | 1   | 0   | 0   | - 1 |      |
| 13 | Proctor, Jahaad     |   | 1-4    | 1-4    | 0-0    | - 1 | 3    | 4   | - 1 | 3  | 0   | 0   | 0   | 0   |      |
| 15 | Much, Deyshonne     |   | 3-11   | 2-6    | 4-4    | 1   | 4    | 5   | 4   | 12 | 2   | - 1 | - 1 | 3   | 2    |
| 22 | Bessick, Taylor     |   | 1-3    | 0-0    | 0-0    | 3   | 3    | 6   | 4   | 2  | 0   | - 1 | 0   | 0   | 13   |
| 24 | Nwokeabia, Benjamin |   | 0-1    | 0-1    | 0-0    | 0   | 0    | 0   | 1   | 0  | 0   | 0   | 0   | 0   |      |
| 33 | Westrop, Saren      |   | 0-0    | 0-0    | 0-0    | 0   | 0    | 0   | 0   | 0  | 0   | 0   | 0   | 0   |      |
|    | Team                |   |        |        |        | 4   | 0    | 4   |     |    |     | - 1 |     |     |      |
|    | Totals              |   | 18-62  | 6-23   | 16-18  | 11  | 27   | 38  | 26  | 58 | 12  | 17  | 3   | 9   | 20   |

FG % 1st Half: 10-31 32.3% 2nd half: 8-31 25.8% Game: 18-62 29.0% 3FG % 1st Half: 3-8 37.5% 2nd half: 3-15 20.0% Game: 6-23 28.1% FT % 1st Half: 2-2 10.0% 2nd half: 14-18 R 75% Game: 16-18 R 8 9%

#### Valparaiso 83 • 2-0

|     |  |    | Total     | 3-Ptr                          |        | Re  | boun                   | ds  |                      |    |     |     |     |     |                        |
|-----|--|----|-----------|--------------------------------|--------|-----|------------------------|-----|----------------------|----|-----|-----|-----|-----|------------------------|
| 0.0 | Player   |    | FG-FGA    | FG-FGA                         | FT-FTA | Off | Def                    | Tot | PF                   | TP | Α   | TO  | Blk | Stl | Min                    |
| 25  | PETERS, Alec   | f  | 3-4       | 2-3                            | 4-4    | 0   | 7                      | 7   | 0                    | 12 | - 1 | - 1 | - 1 | 3   | 27                     |
| 14  | FERNANDEZ, Vashil  | С  | 1-5       | 0-0                            | 3-4    | 3   | 4                      | 7   | 2                    | 5  | 0   | 2   | 7   | - 1 | 26                     |
| 00  | CARTER, Keith  | 9  | 4-6       | 3-5                            | 0-1    | 0   | 4                      | 4   | 2                    | 11 | 5   | - 1 | 0   | 0   | 19                     |
| 02  | WALKER, Tevonn   | 9  | 5-8       | 1-2                            | 6-6    | 0   | 0                      | 0   | 3                    | 17 | 3   | - 1 | 0   | - 1 | 20                     |
| 05  | WALKER, Darien   | 9  | 1-7       | 1-4                            | 1-2    | 0   | - 1                    | - 1 | 0                    | 4  | - 1 | 2   | 0   | 0   | 16                     |
| 01  | NICKERSON, E. Victor   |    | 3-6       | 0-0                            | 4-4    | - 1 | - 1                    | 2   | 1                    | 10 | 0   | 0   | 0   | 0   | 12                     |
| 03  | JOSEPH, Max  |    | 0-5       | 0-2                            | 2-3    | 1   | 4                      | 5   | 4                    | 2  | 5   | - 1 | 0   | 3   | 21                     |
| 10  | SKARA, David   |    | 1-3       | 0-1                            | 0-2    | 0   | - 1                    | - 1 | 3                    | 2  | 0   | 3   | - 1 | 0   | 18                     |
| 11  | HAMMINK, Shane   |    | 4-6       | 2-3                            | 6-8    | - 1 | 6                      | 7   | 3                    | 16 | 0   | 3   | 0   | 0   | 18                     |
| 15  | WILLIAMS, Lexus  |    | 0-2       | 0-2                            | 0-0    | 0   | - 1                    | - 1 | 0                    | 0  | 0   | 0   | 0   | 0   | 4                      |
| 22  | DAVIDSON, Nick   |    | 0-0       | 0-0                            | 0-0    | 0   | 0                      | 0   | 0                    | 0  | 0   | 0   | 0   | 0   | 4                      |
| 23  | ADEKOYA, Jubril  |    | 1-2       | 0-0                            | 2-2    | 0   | 4                      | 4   | 2                    | 4  | 0   | - 1 | 0   | 0   | 15                     |
|     | Team   |    |           |                                |        | 3   | 0                      | 3   |                      |    |     | - 1 |     |     |                        |
|     | Totals   |    | 23-54     | 9-22                           | 28-36  | 9   | 33                     | 42  | 20                   | 83 | 15  | 16  | 9   | 8   | 200                    |
| 3   | FG % 1st Half: 14-30 46.7%<br>FG % 1st Half: 7-14 50.0%<br>FT % 1st Half: 7-13 53.8% | 21 | d half: 2 | -24 37.<br>9-8 25.<br>1-23 91. | 0% Ga  | me: | 23-54<br>9-22<br>28-36 | 4   | 2.6%<br>0.9%<br>7.8% |    |     |     |     |     | Deadba<br>Sebound<br>3 |

Officials: James Breeding, Brent Hampton, Tim Gattis Technical fouls: Iona-None. Valparaiso-None.

| Score by periods | 1st | 2nd | Total |
|------------------|-----|-----|-------|
| lona             | 25  | 33  | 58    |
| Valparaiso       | 42  | 41  | 83    |

### Game #5 Thursday, Nov. 19, 2015 Valpo 89, Trinity Christian 42

Official Basketball Box Score -- Game Totals -- Final Sta Trinity Christian vs Valparaiso 11/19/15 7:00 p.m. at Valparaiso, Ind. (ARC)

### Trinity Christian 42

|    |                    | Total  | 3-Ptr  |        | Re  | boun | ds  |    |    |     |     |     |     |     |
|----|--------------------|--------|--------|--------|-----|------|-----|----|----|-----|-----|-----|-----|-----|
| ** | Player             | FG-FGA | FG-FGA | FT-FTA | Off | Def  | Tot | PF | TP | Α   | TO  | Blk | Stl | Min |
| 24 | Perry, Jordan f    | 7-21   | 1-5    | 2-5    | 2   | 2    | 4   | 3  | 17 | 1   | 2   | 1   | 0   | 33  |
| 50 | Garrett, Nari c    | 1-7    | 0-0    | 0-0    | 2   | 2    | 4   | 2  | 2  | -1  | - 1 | - 1 | 0   | 22  |
| 21 | Cantu, Christian g | 0-1    | 0-0    | 0-0    | - 1 | 2    | 3   | 3  | 0  | - 1 | 0   | 0   | 0   | 13  |
| 22 | Jonkman, Caleb g   | 3-9    | 3-7    | 1-2    | 0   | 2    | 2   | 3  | 10 | 2   | 4   | 0   | 1   | 29  |
| 23 | Birgans, Myles g   | 1-6    | 1-4    | 0-2    | 0   | 0    | 0   | 0  | 3  | 0   | 2   | 0   | 0   | 21  |
| 10 | Tubbs, Ryan        | 1-1    | 0-0    | 0-1    | 2   | 2    | 4   | 1  | 2  | 6   | 3   | 0   | - 1 | 23  |
| 20 | Veldheer, Matt     | 0-1    | 0-1    | 0-0    | 0   | 0    | 0   | 0  | 0  | 0   | 0   | 0   | 0   | 2   |
| 30 | Johnson, Aaron     | 0-3    | 0-3    | 0-0    | 0   | 0    | 0   | 2  | 0  | 0   | 0   | 0   | 2   | 8   |
| 32 | Buffham, David     | 0-0    | 0-0    | 0-0    | 0   | 2    | 2   | 2  | 0  | - 1 | 0   | 0   | 0   | 10  |
| 35 | Austell, Zack      | 2-7    | 2-5    | 0-0    | 1   | 2    | 3   | 2  | 6  | - 1 | 3   | - 1 | - 1 | 19  |
| 40 | Zylstra, Tyler     | 0-1    | 0-0    | 0-0    | - 1 | 0    | - 1 | 0  | 0  | 0   | 0   | 0   | 0   | 2   |
| 45 | Haan, Aaron        | 0-0    | 0-0    | 0-0    | 0   | 1    | - 1 | 0  | 0  | 0   | 0   | 0   | 0   | 2   |
| 51 | Brinks, Ben        | 1-1    | 0-0    | 0-2    | 1   | 2    | 3   | 4  | 2  | 0   | 0   | 0   | 0   | 16  |
|    | Team               |        |        |        | 2   | 2    | 4   |    |    |     |     |     |     |     |
| _  | Totale             | 10.50  | 7.0E   | 2.12   | 40  | 40   | 24  | 22 | 40 | 42  | 45  | 2   |     | 200 |


FG % 1st Half: 10-28 35.7% 2nd half: 6-30 20.0% Game: 16-58 27.6% 3FG % 1st Half: 4-10 40.0% 2nd half: 3-15 20.0% Game: 7-25 28.0% FT % 1st Half: 3-7 42-9% 2nd half: 0-5 0.0% Game: 3-12 25.0%

| 88 | Player               |   | FG-FGA | FG-FGA | FT-FTA | Off | Def | Tot | PF | TP | Α   | TO  | Blk | Stl | Min |
|----|----------------------|---|--------|--------|--------|-----|-----|-----|----|----|-----|-----|-----|-----|-----|
| 25 | PETERS, Alec         | f | 5-8    | 0-1    | 0-0    | 3   | 3   | 6   | 1  | 10 | 3   | - 1 | 0   | 0   | 18  |
| 14 | FERNANDEZ, Vashil    | c | 5-6    | 0-0    | 1-3    | 3   | 7   | 10  | 0  | 11 | 2   | 0   | 1   | 2   | 21  |
| 00 | CARTER, Keith        | g | 2-4    | 0-2    | 1-2    | 0   | 5   | 5   | 1  | 5  | 3   | 2   | 1   | 0   | 15  |
| 02 | WALKER, Tevonn       | g | 3-4    | 1-2    | 3-4    | 0   | 3   | 3   | 3  | 10 | 2   | - 1 | 0   | - 1 | 15  |
| 05 | WALKER, Darien       | g | 9-17   | 1-7    | 1-1    | - 1 | 9   | 10  | 1  | 20 | - 1 | - 1 | 0   | - 1 | 31  |
| 01 | NICKERSON, E. Victor |   | 1-5    | 0-2    | 3-4    | 2   | 1   | 3   | 3  | 5  | 2   | 3   | 0   | 0   | 21  |
| 03 | JOSEPH, Max          |   | 2-6    | 1-4    | 4-4    | 0   | - 1 | - 1 | 2  | 9  | 0   | 0   | 0   | - 1 | 29  |
| 15 | WILLIAMS, Lexus      |   | 3-5    | 1-3    | 2-3    | - 1 | 1   | 2   | 1  | 9  | 2   | 0   | 0   | - 1 | 13  |
| 22 | DAVIDSON, Nick       |   | 1-2    | 0-0    | 0-0    | 0   | - 1 | - 1 | 1  | 2  | - 1 | 0   | 0   | 2   | 12  |
| 23 | ADEKOYA, Jubril      |   | 2-3    | 0-0    | 2-2    | 2   | 1   | 3   | 1  | 6  | - 1 | - 1 | 0   | - 1 | 13  |
| 30 | LEVINGSTON SIMON, C. |   | 1-2    | 0-0    | 0-0    | - 1 | 3   | 4   | 2  | 2  | - 1 | 0   | 0   | 0   | 12  |
|    | Team                 |   |        |        |        | - 1 | 1   | 2   |    |    |     |     |     |     |     |
|    | Totals               |   | 34-62  | 4-21   | 17-23  | 14  | 36  | 50  | 16 | 89 | 18  | 9   | 2   | 9   | 200 |

FG % 1st Half: 19-34 55.9% 2nd half: 15-28 53.8% Game: 34-62 54.8% \$RG % 1st Half: 1-10 10.0% 2nd half: 3-11 27.3% Game: 4-21 19.0% FT % 1st Half: 9-14 64.3% 2nd half: 8-9 88.9% Game: 17-23 73.9%

| Score by periods  | 1st | 2nd | Total |
|-------------------|-----|-----|-------|
| Trinity Christian | 27  | 15  | 42    |
| Valparaiso        | 48  | 41  | 89    |







**Contact: AARON LEAVITT** Aaron.Leavitt@valpo.edu

Office: 219.464.6953 Cell: 219.476.6680 www.valpoathletics.com Valpo Sports Media Relations Athletics-Recreation Center 1009 Union Street Valparaiso IN 46383

Game #8

Saturday, Nov. 28, 2015

Ball State 69, Valpo 66

FG-FGA FG-FGA FT-FTA Off Def Tot PF

Official Basketball Box Score – Game Totals – Final Statistics Valparaiso vs Ball State 11/28/15 2 p.m. at Muncie, Ind. (Worthen Arena)

FG % 1st Half: 8-26 30.8% 2nd half: 15-31 48.4% Game: 23-57 40.4% 3FG % 1st Half: 3-10 30.0% 2nd half: 4-10 40.0% Game: 7-20 35.0% FT % 1st Half: 4-8 50.0% 2nd half: 9-13 68.2% Game: 13-21 61.9%

23-50

7-19 16-23

4 200

| In Off 2nd Fast | Points | Paint T/O Chance Break Bench | VALPO 28 7 7 2 4 | Point | 16 7 7 5 24 |

Score tied - 3 times. Lead changed - 3 times.

Valparaiso 66 • 6-2

CARTER, Kei NICKERSON, E. Victor NICKERSON, E. VI WALKER, Darien JOSEPH, Max SKARA, David HAMMINK, Shane ADEKOYA, Jubril Team Totals

Ball State 69 • 5-2

Player
CALHOUN, BO
HOUSE, Franko
WEBER, Ryan
KIAPWAY, Francis
SMITH, Naiel
TYLER, Jeremie
DAVIS, Jeremiah
SELLERS, Sean
MOSES, Trey
WELLS, Nate
Team

Attendance: 2447 Ball State #15 Fouled Out at 6:01 & #12 Fouled out at :49.9 Valoaraiso #11 Fouled Out at 5:14

### Game #6 Sunday, Nov. 21, 2015 #25/rv Oregon 73, Valpo 67

Official Basketball Box Score -- Game Totals -- Final Statistics Valparaiso vs Oregon 11-22-15 3:02 PM at Matthew Knight Arena, Eugene, Ore.

| va | Iparaiso | 67 • 3 | 5-1 |  |
|----|----------|--------|-----|--|

|    |                      | Total  | 3-1-0  |        | Re  | DOUI | us  |    |    |     |     |     |     |     |
|----|----------------------|--------|--------|--------|-----|------|-----|----|----|-----|-----|-----|-----|-----|
| ## | Player               | FG-FGA | FG-FGA | FT-FTA | Off | Def  | Tot | PF | TP | Α   | TO  | Blk | Stl | Min |
| 25 | PETERS, Alec f       | 4-9    | 3-7    | 2-3    | 1   | 2    | 3   | 2  | 13 | 2   | 3   | 0   | 1   | 35  |
| 14 | FERNANDEZ, Vashil    | 1-4    | 0-0    | 0-0    | 3   | 4    | 7   | 4  | 2  | 0   | 0   | 4   | 0   | 21  |
| 00 | CARTER, Keith 9      | 3-9    | 1-5    | 1-1    | 3   | 4    | 7   | 4  | 8  | 2   | 2   | - 1 | - 1 | 30  |
| 02 | WALKER, Tevonn g     | 6-13   | 2-7    | 0-0    | 1   | 2    | 3   | 2  | 14 | 2   | -1  | 0   | 0   | 30  |
| 05 | WALKER, Darien       | 3-9    | 3-7    | 2-2    | 0   | 4    | - 4 | 2  | 11 | - 1 | 2   | 0   | 3   | 22  |
| 01 | NICKERSON, E. Victor | 0-1    | 0-1    | 0-0    | 0   | 0    | 0   | 2  | 0  | 0   | 2   | 0   | 0   | 5   |
| 03 | JOSEPH, Max          | 0-0    | 0-0    | 0-0    | 0   | 0    | 0   | 1  | 0  | 1   | 1   | 0   | 0   | 11  |
| 11 | HAMMINK, Shane       | 5-11   | 0-4    | 0-0    | 0   | 3    | 3   | 1  | 10 | 4   | 4   | 0   | - 1 | 23  |
| 23 | ADEKOYA, Jubril      | 4-4    | 1-1    | 0-0    | - 1 | - 1  | 2   | 3  | 9  | 0   | - 1 | 0   | 0   | 23  |
|    | Team                 |        |        |        | - 1 | - 1  | 2   |    |    |     |     |     |     |     |
|    | Totals               | 26-60  | 10-32  | 5-6    | 10  | 21   | 31  | 21 | 67 | 12  | 16  | 5   | 6   | 200 |
|    |                      |        |        |        |     |      |     |    |    |     |     |     |     |     |

FG % 1st Hall: 15-33 45.5% 2nd half: 11-27 40.7% Game: 26-60 43.3% FG % 1st Hall: 4-14 28.6% 2nd half: 6-18 33.3% Game: 10-32 31.3% FT % 1st Hall: 1-2 50.0% 2nd half: 4-4 100.0% Game: 5-6 83.3%

### Oregon 73 • 4-0

| ** | Player                 |         | FG-FGA    | FG-FGA                            | FT-FTA | Off | Def                    | Tot | PF                   | TP | Α   | TO  | Blk | Stl | Min                         |
|----|------------------------|---------|-----------|-----------------------------------|--------|-----|------------------------|-----|----------------------|----|-----|-----|-----|-----|-----------------------------|
| 23 | Cook, Elgin            | f       | 3-9       | 0-2                               | 7-7    | 1   | 3                      | 4   | 3                    | 13 | 3   | 2   | 0   | 2   | 34                          |
| 24 | Brooks, Dillon         | f       | 12-24     | 0-3                               | 2-2    | 8   | 5                      | 13  | 3                    | 26 | 0   | 3   | 0   | - 1 | 36                          |
| 25 | Boucher, Chris         | С       | 0-5       | 0-1                               | 3-5    | -1  | 8                      | 9   | 0                    | 3  | - 1 | - 1 | 3   | 2   | 35                          |
| 02 | Benson, Casey          | 9       | 2-4       | 1-2                               | 1-4    | 0   | - 1                    | - 1 | 3                    | 6  | 4   | 0   | 0   | 0   | 34                          |
| 05 | Dorsey, Tyler          | g       | 7-9       | 3-4                               | 4-5    | - 1 | 4                      | 5   | 1                    | 21 | - 1 | 4   | 0   | 2   | 33                          |
| 00 | Benjamin, Dwayne       |         | 0-5       | 0-3                               | 0-0    | 0   | - 1                    | - 1 | 1                    | 0  | 0   | 0   | 0   | 2   | 19                          |
| 21 | Small, Kendall         |         | 2-2       | 0-0                               | 0-1    | 0   | 0                      | 0   | 0                    | 4  | 0   | 3   | 0   | 0   | 6                           |
| 35 | Manuel, Trevor         |         | 0-0       | 0-0                               | 0-0    | 0   | - 1                    | - 1 | 0                    | 0  | 0   | 0   | 0   | 0   | 2                           |
| 41 | Sorkin, Roman          |         | 0-0       | 0-0                               | 0-0    | 0   | 0                      | 0   | 0                    | 0  | 0   | 0   | 0   | 0   | - 1                         |
|    | Team                   |         |           |                                   |        | 3   | - 1                    | 4   |                      |    |     |     |     |     |                             |
|    | Totals                 |         | 26-58     | 4-15                              | 17-24  | 14  | 24                     | 38  | 11                   | 73 | 9   | 13  | 3   | 9   | 200                         |
|    | 3FG % 1st Half: 1-5 20 | 0.0% 2r | d half: 3 | i-30 50.1<br>-10 30.1<br>'-9 77.1 | 0% Ga  | me: | 26-58<br>4-15<br>17-24 | 2   | 4.8%<br>6.7%<br>0.8% |    |     |     |     |     | Deadball<br>tebounds<br>4,1 |

Officials: Dick Cartmell, Gregory Nixon, Rick Batsell Technical fouls: Valparaiso-None. Oregon-None. Attendance: 5752

| Points<br>VALPO<br>ORE | In<br>Paint<br>24<br>34 | Off<br>T/O<br>16<br>13 | 2nd<br>Chance<br>9<br>12 | Fast<br>Break<br>9<br>6 | Bench<br>19<br>4 |
|------------------------|-------------------------|------------------------|--------------------------|-------------------------|------------------|
|                        | Sco                     | ore tied -             | 10 times.                |                         |                  |

## Game #7 Tuesday, Nov. 23, 2015 Valpo 63, Oregon State 57

Official Basketball Box Score – Game Totals – Final Statistics Valparaiso vs Oregon State 11/24/15 6:00 PM at Corvallis, Ore. (Gill Coliseum)

#### Valparaiso 63 • 6-1

|    |   |    | Total     | 3-PU                          |        | . Re | DOUL                   | us  |                      |    |     |     |     |     |                           |
|----|---|----|-----------|-------------------------------|--------|------|------------------------|-----|----------------------|----|-----|-----|-----|-----|---------------------------|
| 44 | Player  |    | FG-FGA    | FG-FGA                        | FT-FTA | Off  | Def                    | Tot | PF                   | TP | Α   | TO  | Blk | Stl | Min                       |
| 14 | FERNANDEZ, Vashil   | f  | 2-3       | 0-0                           | 0-0    | 2    | 2                      | 4   | 5                    | 4  | - 1 | 0   | 2   | 0   | 26                        |
| 25 | PETERS, Alec  | f  | 3-12      | 2-7                           | 3-4    | 3    | 9                      | 12  | 3                    | 11 | - 1 | 3   | - 1 | - 1 | 38                        |
| 00 | CARTER, Keith   | 9  | 2-8       | 0-4                           | 1-5    | - 1  | 4                      | 5   | 1                    | 5  | 4   | - 1 | 0   | 0   | 32                        |
| 02 | WALKER, Tevonn  | 9  | 5-9       | 1-2                           | 4-4    | 0    | 4                      | 4   | 4                    | 15 | - 1 | 3   | 0   | 2   | 27                        |
| 05 | WALKER, Darien  | g  | 0-3       | 0-1                           | 0-0    | 0    | 0                      | 0   | 2                    | 0  | 0   | - 1 | 0   | 0   | 10                        |
| 01 | NICKERSON, E. Victor  |    | 2-3       | 1-1                           | 2-2    | 0    | 0                      | 0   | 2                    | 7  | -1  | 3   | 0   | 0   | 18                        |
| 11 | HAMMINK, Shane  |    | 6-9       | 0-1                           | 3-4    | - 1  | 5                      | 6   | 2                    | 15 | 0   | 2   | 0   | 3   | 33                        |
| 23 | ADEKOYA, Jubril   |    | 1-4       | 0-0                           | 4-4    | 0    | 4                      | 4   | 1                    | 6  | 0   | 0   | 0   | 2   | 16                        |
|    | Team  |    |           |                               |        | 3    | 2                      | 5   |                      |    |     |     |     |     |                           |
|    | Totals  |    | 21-51     | 4-16                          | 17-23  | 10   | 30                     | 40  | 20                   | 63 | 8   | 13  | 3   | 8   | 200                       |
|    | FG % 1st Half: 14-30 46.7%<br>3FG % 1st Half: 4-9 44.4%<br>FT % 1st Half: 2-4 50.0% | 2r | d half: 0 | -21 33.<br>i-7 0.<br>i-19 78. | 0% Gar | me:  | 21-51<br>4-16<br>17-23 | 2   | 1.2%<br>5.0%<br>3.9% |    |     |     |     |     | Deadball<br>tebounds<br>4 |

### Oregon State 57 • 4-1

| 10 | Player   |    | FG-FGA    | FG-FGA             | FT-FTA | Off | Def           | Tot | PF   | TP  | A   | TO  | Blk | Stl | Min                  |
|----|--|----|-----------|--------------------|--------|-----|---------------|-----|------|-----|-----|-----|-----|-----|----------------------|
| 12 | Eubanks, Drew  | f  | 0-1       | 0-0                | 0-0    | - 1 | 6             | 7   | 1    | 0   | 0   | 2   | 5   | 1   | 30                   |
| 30 | Schaftenaar, Olaf                                      | f  | 1-4       | 1-3                | 0-0    | 0   | 3             | 3   | 3    | 3   | 2   | 1   | 0   | 0   | 19                   |
| 01 | PaytonII, Gary   | 9  | 11-25     | 0-2                | 3-5    | 6   | 5             | 11  | 1    | 25  | 2   | 2   | 0   | 3   | 40-                  |
| 11 | Duvivier, Malcolm                                      | 9  | 3-5       | 0-1                | 2-2    | 0   | - 1           | -1  | 2    | 8   | 0   | - 1 | 0   | 0   | 30                   |
| 13 | Morris-Walker, Langs                                   | 9  | 0-3       | 0-1                | 1-2    | 0   | 2             | 2   | 2    | - 1 | 2   | - 1 | 0   | 0   | 19                   |
| 02 | Thompson Jr, Stephen                                   |    | 3-7       | 2-4                | 1-3    | 0   | 0             | 0   | 4    | 9   | 0   | - 1 | 0   | 0   | 18                   |
| 03 | Tinkle, Tres   |    | 2-8       | 1-2                | 2-3    | - 1 | - 1           | 2   | 3    | 7   | - 1 | - 1 | - 1 | 2   | 22                   |
| 04 | Bruce, Derrick   |    | 0-1       | 0-0                | 2-2    | 0   | 0             | 0   | 0    | 2   | 0   | 2   | 0   | -1  | 12                   |
| 05 | N'diaye, Cheikh  |    | 0-0       | 0-0                | 0-0    | 0   | 0             | 0   | 0    | 0   | 0   | 0   | 0   | 0   | 3                    |
| 23 | Rakocevic, Gliforije                                   |    | 1-2       | 0-0                | 0-0    | 0   | - 1           | -1  | 3    | 2   | 0   | 1   | 0   | 0   | 7                    |
|    | Team   |    |           |                    |        | 0   | 3             | 3   |      |     |     |     |     |     |                      |
|    | Totals   |    | 21-56     | 4-13               | 11-17  | 8   | 22            | 30  | 19   | 57  | 7   | 12  | 6   | 7   | 200                  |
|    | FG % 1st Half: 9-27 33.3%<br>3FG % 1st Half: 1-6 16.7% | 2r | d half: 3 | -29 41.<br>-7 42.1 | 9% Gar |     | 21-56<br>4-13 | 3   | 7.5% |     |     |     |     |     | Deadball<br>Sebounds |

Total 3-Ptr Rebounds

Officials: Randy McCall, Bob Staffen, Kevin Brill Technical fouls: Valparaiso-None. Oregon State-None. Attendance: 5235

| Score by periods | 1st | 2nd | Total |
|------------------|-----|-----|-------|
| Valparaiso       | 34  | 29  | 63    |
| Oregon State     | 25  | 32  | 57    |

Last FG - VALPO 2nd-05:05, OSU 2nd-00:09. Largest lead - VALPO by 17 2nd-12:28, OSU by 2 1st-14:22. VALPO lent for 35:06, OSU led for 02:21, Game, was tied for 02:15.



# **Game #10**

Official Basketball Box Score – Game Totals – Final Statistics Valparaiso vs Indiana State 12/09/15 7:05 pm at Hulman Center

# Official Basketball Box Score – Game Totals – Final Statistics Belmont vs Valparaiso 12/03/15 7:00 p.m. at Valparaiso, Ind. (ARC)

| 88 | Player                   |       | FG-FGA     | FG-FGA    | FT-FTA | Off | Def   | Tot | PF   | TP | A  | TO  | Blk | Stl | Min     |
|----|--------------------------|-------|------------|-----------|--------|-----|-------|-----|------|----|----|-----|-----|-----|---------|
| 32 | EGEKEZE, Amanze          | f     | 3-6        | 2-4       | 2-2    | 0   | - 1   | 1   | 2    | 10 | 1  | 4   | 0   | 0   | 25      |
| 35 | BRADDS, Evan             | f     | 3-5        | 0-1       | 5-7    | 1   | 7     | 8   | 4    | 11 | 2  | 3   | 0   | 0   | 34      |
| 01 | LUKE, Austin             | 9     | 3-6        | 2-5       | 2-2    | 0   | - 1   | - 1 | 3    | 10 | 3  | 3   | 0   | 0   | 19      |
| 20 | BARNETTE, Taylor         | g     | 1-5        | 1-4       | 0-0    | 0   | 3     | 3   | 0    | 3  | 0  | 0   | 0   | 0   | 25      |
| 23 | BRADSHAW, Craig          | 9     | 5-11       | 2-6       | 0-2    | 2   | 3     | 5   | 3    | 12 | 4  | 5   | - 1 | 2   | 34      |
| 03 | WINDLER, Dylan           |       | 2-3        | 0-1       | 1-1    | 0   | 6     | 6   | 4    | 5  | 1  | 2   | 1   | - 1 | 24      |
| 05 | LAIDIG, Jeff             |       | 0-0        | 0-0       | 0-0    | 0   | 0     | 0   | 0    | 0  | 0  | 0   | 0   | 0   | 3       |
| 21 | SAMPSON, Burton          |       | 0-0        | 0-0       | 0-0    | 0   | - 1   | - 1 | 0    | 0  | 0  | - 1 | 0   | 1   | 6       |
| 25 | MERCER, Mack             |       | 2-6        | 0-2       | 0-0    | - 1 | 3     | 4   | 2    | 4  | 0  | 0   | - 1 | 0   | 14      |
| 30 | McCLAIN, Kevin           |       | 1-5        | 0-2       | 0-0    | 0   | 2     | 2   | 0    | 2  | 0  | - 1 | 1   | 0   | 16      |
|    | Team                     |       |            |           |        | - 1 | 5     | 6   |      |    |    |     |     |     |         |
|    | Totals                   |       | 20-47      | 7-25      | 10-14  | 5   | 32    | 37  | 18   | 57 | 11 | 19  | 4   | 4   | 200     |
|    | FG % 1st Half: 10-24 41. | 7% 2r | d half: 10 | 1-23 43.1 | 5% Ga  | me: | 20-47 | - 4 | 2.6% |    |    |     |     |     | Deadbal |

Game #9

Thursday, Dec. 3, 2015

Valpo 61, Belmont 57

#### 3FG % 1st Half: 2-10 20.0% 2nd half: 5-15 33.3% Game: 7-25 28.0% FT % 1st Half: 4-6 66.7% 2nd half: 6-8 75.0% Game: 10-14 71.4% Valparaiso 61 • 7-2

|    |   |    | Total     | 3-Ptr                          |        | Re  | boun                  | ds  |                      |    |     |     |     |     |                           |
|----|---|----|-----------|--------------------------------|--------|-----|-----------------------|-----|----------------------|----|-----|-----|-----|-----|---------------------------|
| ** | Player  |    | FG-FGA    | FG-FGA                         | FT-FTA | Off | Def                   | Tot | PF                   | TP | Α   | TO  | Blk | Stl | Min                       |
| 25 | PETERS, Alec  | f  | 4-13      | 2-8                            | 7-8    | 2   | 3                     | 5   | 3                    | 17 | 3   | -1  | 0   | 1   | 32                        |
| 14 | FERNANDEZ, Vashil   | О  | 1-5       | 0-0                            | 0-1    | 2   | 6                     | 8   | 1                    | 2  | - 1 | - 1 | 2   | 0   | 28                        |
| 00 | CARTER, Keith   | g  | 6-14      | 2-6                            | 0-0    | 1   | 3                     | 4   | 4                    | 14 | 1   | - 1 | 0   | - 1 | 33                        |
| 01 | NICKERSON, E. Victor  | g  | 4-15      | 1-5                            | 0-0    | 3   | 3                     | 6   | 4                    | 9  | 2   | - 1 | 0   | 2   | 30                        |
| 05 | WALKER, Darien  | g  | 2-4       | 0-1                            | 0-0    | 1   | 2                     | 3   | 0                    | 4  | - 1 | 2   | 0   | 0   | 15                        |
| 10 | SKARA, David  |    | 3-5       | 0-2                            | 1-1    | 2   | 3                     | 5   | 2                    | 7  | 0   | - 1 | 0   | - 1 | 26                        |
| 11 | HAMMINK, Shane  |    | 2-6       | 1-3                            | 0-0    | 0   | 2                     | 2   | 4                    | 5  | 0   | 2   | 0   | 0   | 17                        |
| 23 | ADEKOYA, Jubril   |    | 1-3       | 0-0                            | 1-2    | 1   | 2                     | 3   | 2                    | 3  | 0   | 1   | 0   | - 1 | 19                        |
| _  | Team  |    |           |                                |        | 0   | 2                     | 2   |                      |    |     |     |     |     |                           |
|    | Totals  |    | 23-65     | 6-25                           | 9-12   | 12  | 26                    | 38  | 20                   | 61 | 8   | 10  | 2   | 6   | 200                       |
| :  | FG % 1st Half: 13-35 37.1%<br>3FG % 1st Half: 4-14 28.6%<br>FT % 1st Half: 0-0 0.0% | 2r | d half: 2 | 1-30 33:<br>-11 18:<br>-12 75: | 2% Ga  | ne: | 23-65<br>6-25<br>9-12 | 2   | 5.4%<br>4.0%<br>5.0% |    |     |     |     |     | Deadball<br>Rebounds<br>1 |

| Score by periods | 1st | 2nd | Total |
|------------------|-----|-----|-------|
| Belmont          | 26  | 31  | 57    |
| Valparaiso       | 30  | 31  | 61    |



# Wednesday, Dec. 9, 2015 Valpo 69, Indiana State 63

| 44 | Player                     |    | FG-FGA      | FG-FGA | FT-FTA | Off   | Def   | Tot | PF    | TP | Α   | TO  | Blk | Stl | Min      |
|----|----------------------------|----|-------------|--------|--------|-------|-------|-----|-------|----|-----|-----|-----|-----|----------|
| 00 | CARTER, Keith              |    | 2-9         | 2-6    | 1-2    | 0     | 0     | 0   | 3     | 7  | 2   | 2   | 0   | 2   | 25       |
| 01 | NICKERSON, E. Victor       |    | 3-9         | 1-2    | 8-11   | 0     | 7     | 7   | 2     | 15 | - 1 | 1   | 0   | 2   | 31       |
| 05 | WALKER, Darien             |    | 4-8         | 0-3    | 4-6    | 0     | 3     | 3   | 2     | 12 | 0   | 0   | 0   | 1   | 26       |
| 14 | FERNANDEZ, Vashil          |    | 0-1         | 0-0    | 2-3    | 1     | 5     | 6   | 5     | 2  | 0   | - 1 | 2   | 0   | 22       |
| 25 | PETERS, Alec               |    | 4-12        | 3-7    | 4-6    | 1     | 10    | 11  | 3     | 15 | 0   | 4   | 0   | 2   | 36       |
| 03 | JOSEPH, Max                |    | 0-0         | 0-0    | 0-0    | 0     | 0     | 0   | 0     | 0  | 0   | 0   | 0   | 0   | 0+       |
| 10 | SKARA, David               |    | 4-6         | 2-3    | 2-2    | 1     | 0     | - 1 | 1     | 12 | - 1 | 0   | 1   | 1   | 27       |
| 11 | HAMMINK, Shane             |    | 2-3         | 0-0    | 0-0    | 1     | 2     | 3   | 3     | 4  | 2   | 2   | 0   | 1   | 15       |
| 23 | ADEKOYA, Jubril            |    | 0-1         | 0-0    | 2-2    | 1     | 2     | 3   | 0     | 2  | 2   | - 1 | 0   | 0   | 18       |
|    | Team                       |    |             |        |        | 3     | 2     | 5   |       |    |     |     |     |     |          |
|    | Totals                     |    | 19-49       | 8-21   | 23-32  | 8     | 31    | 39  | 19    | 69 | 8   | 11  | 3   | 9   | 200      |
|    | EC % 1et Holf: 12-28 42 0% | 21 | of half: 7. | .21 33 | 3% Ga  | mar . | 10.40 |     | 298.8 |    |     |     |     |     | Deadhall |

FG % 1st Half: 5-10 50.0% 2nd half: 3-11 27.3% Game: 8-21 38.1% FT % 1st Half: 2-3 66.7% 2nd half: 21-29 72.4% Game: 23-32 71.9%

| ** | Player              |          | FG-FGA      | FG-FGA                           | FT-FTA | Off | Def                    | Tot | PF                   | TP | Α   | TO  | Blk | Stl | Min                       |
|----|---------------------|----------|-------------|----------------------------------|--------|-----|------------------------|-----|----------------------|----|-----|-----|-----|-----|---------------------------|
| 00 | Clemons, Everett    |          | 1-4         | 0-0                              | 0-0    | 2   | 4                      | 6   | 3                    | 2  | 2   | 1   | 0   | 3   | 25                        |
| 01 | Smith, Khristian    |          | 0-5         | 0-1                              | 6-10   | 0   | 4                      | 4   | 4                    | 6  | 3   | 3   | 0   | 0   | 31                        |
| 11 | Brown, Devonte      |          | 1-7         | 0-2                              | 2-3    | 2   | 6                      | 8   | 4                    | 4  | 3   | 5   | 0   | 2   | 32                        |
| 30 | Van Scyoc, Matt     |          | 6-11        | 5-8                              | 3-6    | - 1 | 4                      | 5   | 3                    | 20 | - 1 | 0   | 0   | 1   | 30                        |
| 34 | Murphy, Brandon     |          | 1-4         | 0-0                              | 2-2    | 3   | 0                      | 3   | 4                    | 4  | 0   | 2   | - 1 | 1   | 15                        |
| 04 | Scott, Brenton      |          | 7-15        | 2-6                              | 0-0    | - 1 | 3                      | 4   | 2                    | 16 | 3   | - 1 | - 1 | 0   | 32                        |
| 12 | Bunschoten, Niels   |          | 2-2         | 1-1                              | 0-0    | 0   | 0                      | 0   | 4                    | 5  | 0   | 0   | - 1 | 0   | 7                         |
| 20 | Prusator, Grant     |          | 0-3         | 0-3                              | 0-0    | 0   | - 1                    | 1   | 0                    | 0  | 0   | 0   | 0   | 0   | 4                         |
| 22 | Burnett, Brandon    |          | 1-3         | 0-1                              | 2-3    | 0   | 0                      | 0   | 0                    | 4  | 0   | - 1 | 0   | 1   | 12                        |
| 32 | Paige, Laquarious   |          | 0-0         | 0-0                              | 0-0    | 0   | 0                      | 0   | 0                    | 0  | 0   | 0   | 0   | 0   | 1                         |
| 41 | Rickman, Emondre    |          | 1-3         | 0-0                              | 0-0    | 0   | - 1                    | - 1 | 2                    | 2  | 0   | 0   | - 1 | 0   | 11                        |
|    | Team                |          |             |                                  |        | 3   | 3                      | 6   |                      |    |     |     |     |     |                           |
| Π  | Totals              |          | 20-57       | 8-22                             | 15-24  | 12  | 26                     | 38  | 26                   | 63 | 12  | 13  | 4   | 8   | 200                       |
|    | FG % 1st Half: 2-11 | 18.2% 2r | nd half: 6- | -30 50.6<br>-11 54.6<br>-11 54.6 | 5% Gar | me: | 20-57<br>8-22<br>15-24 | 3   | 5.1%<br>6.4%<br>2.5% |    |     |     |     |     | Deadball<br>lebounds<br>3 |

Score by periods

| In Off 2nd Fast | Points Paint T/O Chance Break Bench | VALPO 22 12 7 6 18 | INS 20 14 7 2 27 |

# Friday, Dec. 11, 2015 Valpo 71, Chicago State 53

**Game #11** 

Official Basketball Box Score -- Game Totals -- Final Statistics Valparaiso vs Chicago State 12/11/15 7:05 p.m. at Jones Convocation Center - Chicago, IL

| 0.0 | Player   |    | FG-FGA    | FG-FGA                        | FT-FTA | Off | Def                     | Tot | PF                   | TP | Α   | TO  | Blk | Stl | Min                       |
|-----|--|----|-----------|-------------------------------|--------|-----|-------------------------|-----|----------------------|----|-----|-----|-----|-----|---------------------------|
| 00  | CARTER, Keith  | ٠  | 3-9       | 1-3                           | 2-3    | 0   | 3                       | 3   | 2                    | 9  | 9   | - 1 | 0   | 4   | 27                        |
| 01  | NICKERSON, E. Victor   | ٠  | 0-1       | 0-1                           | 0-0    | 0   | 0                       | 0   | 1                    | 0  | - 1 | 3   | 0   | 0   | 12                        |
| 05  | WALKER, Darien   | ٠  | 4-11      | 4-9                           | 0-0    | 0   | 3                       | 3   | 2                    | 12 | 4   | 2   | - 1 | 2   | 24                        |
| 14  | FERNANDEZ, Vashil  |    | 2-4       | 0-0                           | 1-2    | 1   | 6                       | 7   | 3                    | 5  | 0   | 0   | 2   | - 1 | 27                        |
| 25  | PETERS, Alec   | ٠  | 8-11      | 6-6                           | 4-4    | 2   | 5                       | 7   | 1                    | 26 | 0   | 0   | - 1 | - 1 | 32                        |
| 03  | JOSEPH, Max  |    | 0-0       | 0-0                           | 0-0    | 0   | 0                       | 0   | 0                    | 0  | - 1 | 2   | 0   | 0   | 10                        |
| 10  | SKARA, David   |    | 1-4       | 1-4                           | 3-4    | 0   | 4                       | 4   | 3                    | 6  | 2   | - 1 | 0   | - 1 | 16                        |
| 11  | HAMMINK, Shane   |    | 3-6       | 1-2                           | 0-0    | 2   | 2                       | 4   | 0                    | 7  | - 1 | - 1 | 0   | 3   | 23                        |
| 15  | WILLIAMS, Lexus  |    | 0-2       | 0-1                           | 0-0    | 0   | 0                       | 0   | 0                    | 0  | 0   | - 1 | 0   | 0   | 5                         |
| 22  | DAVIDSON, Nick   |    | 0-0       | 0-0                           | 0-0    | 0   | 0                       | 0   | 0                    | 0  | 0   | 0   | 0   | 0   | 2                         |
| 23  | ADEKOYA, Jubril  |    | 2-8       | 1-1                           | 1-2    | 3   | 3                       | 6   | 3                    | 6  | 0   | 2   | 0   | 0   | 21                        |
| 30  | LEVINGSTON SIMON, C.   |    | 0-0       | 0-0                           | 0-0    | 0   | 0                       | 0   | 1                    | 0  | 0   | 0   | 0   | 0   | 1                         |
|     | Team   |    |           |                               |        | 0   | 1                       | - 1 |                      |    |     |     |     |     |                           |
|     | Totals   |    | 23-56     | 14-27                         | 11-15  | 8   | 27                      | 35  | 16                   | 71 | 18  | 13  | 4   | 12  | 200                       |
|     | FG % 1st Half: 14-34 41.2%<br>3FG % 1st Half: 9-18 50.0%<br>FT % 1st Half: 2-3 68.7% | 2r | d half: 5 | -22 40:<br>i-9 55:<br>-12 75: | 3% Gar | me: | 23-56<br>14-27<br>11-15 | 5   | 1.1%<br>1.9%<br>3.3% |    |     |     |     |     | Deadball<br>tebounds<br>0 |
|     |  |    |           |                               |        |     |                         |     |                      |    |     |     |     |     |                           |

Chicago State 53 • 3-7

| ** | Player             |   | FG-FGA | FG-FGA | FT-FTA | Off | Def | Tot | PF | TP | Α | TO  | Blk | Stl | Min |
|----|--------------------|---|--------|--------|--------|-----|-----|-----|----|----|---|-----|-----|-----|-----|
| 00 | Adekoya, Jawad     |   | 1-4    | 1-2    | 2-2    | 1   | 1   | 2   | 1  | 5  | 1 | 2   | 0   | 0   | 28  |
| 03 | Cole, Elliott      | ٠ | 0-5    | 0-4    | 0-0    | 0   | 1   | - 1 | 1  | 0  | 1 | - 1 | 0   | 1   | 15  |
| 15 | Palmer, Trayvon    | ٠ | 3-6    | 0-2    | 2-4    | 4   | 6   | 10  | 3  | 8  | 0 | - 1 | - 1 | -1  | 38  |
| 21 | Batson, Joshua     | ٠ | 3-4    | 0-1    | 0-0    | 0   | 1   | - 1 | 3  | 6  | 2 | 4   | 0   | 0   | 24  |
| 44 | Davis, Quron       | ٠ | 0-3    | 0-0    | 2-2    | 0   | 1   | - 1 | 1  | 2  | 0 | 0   | 0   | 0   | 12  |
| 01 | Woods, Kieran      |   | 5-12   | 1-3    | 3-4    | 0   | 2   | 2   | 1  | 14 | 5 | 4   | 0   | 0   | 28  |
| 05 | Eaves, Anthony     |   | 3-5    | 3-4    | 0-0    | 0   | 4   | 4   | 0  | 9  | 0 | 2   | 0   | 0   | 12  |
| 10 | Sims Jr., Fred     |   | 0-2    | 0-1    | 0-0    | 0   | 2   | 2   | 0  | 0  | 0 | - 1 | - 1 | 0   | 5   |
| 14 | Dixon, Delundre    |   | 0-0    | 0-0    | 0-0    | 0   | - 1 | - 1 | 1  | 0  | 0 | 2   | 0   | - 1 | 9   |
| 32 | Byrd, Montana      |   | 0-0    | 0-0    | 0-0    | 0   | 1   | - 1 | 0  | 0  | 0 | 0   | 0   | 0   | 2   |
| 33 | Madrid-Andrews, J. |   | 2-4    | 0-0    | 0-0    | 0   | 4   | 4   | 4  | 4  | 0 | 0   | 1   | 0   | 21  |
| 35 | Friend, Devon      |   | 2-3    | 0-0    | 1-3    | 0   | 0   | 0   | 0  | 5  | 0 | 0   | 1   | 0   | 6   |
|    | Team               |   |        |        |        | 0   | 4   | 4   |    |    |   |     |     |     |     |
|    | Totals             |   | 19-48  | 5-17   | 10-15  | 5   | 28  | 33  | 15 | 53 | 9 | 17  | 4   | 3   | 200 |

FG % 1st Half: 6-27 22.2% 2nd half: 13-21 61.9% Game: 19-48 39.6% 3FG % 1st Half: 3-12 25.0% 2nd half: 2-5 40.0% Game: 5-17 29.4% FT% 1st Half: 8-8 100.0% 2nd half: 2-7 28.6% Game: 10-15 68.7%

| In Off 2nd Fast | Points | Paint | T/O | Chance Break | Bench | VALPO | 18 | 13 | 12 | 6 | 19 | CHIST | 26 | 8 | 11 | 2 | 32 |



# Men's Basketball Game Notes

**Contact: AARON LEAVITT** Aaron.Leavitt@valpo.edu

Office: 219.464.6953 Cell: 219.476.6680 www.valpoathletics.com Valpo Sports Media Relations Athletics-Recreation Center 1009 Union Street Valparaiso IN 46383

### **Game #12 Saturday, Dec. 19, 2015** Valpo 74, Missouri State 45

Official Basketball Box Score – Game Totals – Final Statistics Missouri State vs Valparaiso 12/19/15 1:30 p.m. at Valparaiso, Ind. (ARC)

| MIS | SSOURI State 45 • 4-7 |   |        |        |        |     |      |     |    |     |     |     |     |     |     |
|-----|-----------------------|---|--------|--------|--------|-----|------|-----|----|-----|-----|-----|-----|-----|-----|
|     |                       |   | Total  | 3-Ptr  |        | Re  | boun | ds  |    |     |     |     |     |     |     |
| **  | Player                |   | FG-FGA | FG-FGA | FT-FTA | Off | Def  | Tot | PF | TP  | Α   | TO  | Blk | Stl | Min |
| 05  | Obediah Church        | f | 3-7    | 0-0    | 0-0    | 1   | 3    | 4   | 2  | 6   | 0   | 3   | 2   | 0   | 21  |
| 30  | Camyn Boone           | f | 3-8    | 0-0    | 2-3    | -1  | 3    | 4   | 1  | 8   | 1   | - 1 | 1   | - 1 | 20  |
| 04  | Dequon Miller         | 9 | 4-12   | 0-3    | 4-4    | 0   | 5    | 5   | 3  | 12  | - 1 | 2   | 0   | - 1 | 33  |
| 23  | Dorrian Williams      | 9 | 1-5    | 0-2    | 0-0    | 0   | 2    | 2   | 3  | 2   | 2   | 4   | 0   | 0   | 19  |
| 33  | Chris Kendrix         | я | 0-1    | 0-0    | 1-2    | - 1 | 0    | - 1 | 2  | - 1 | - 1 | 2   | 0   | 0   | 13  |
| 01  | Robin Thompson        |   | 1-2    | 0-0    | 0-2    | 0   | 0    | 0   | 0  | 2   | 0   | 0   | 0   | 0   | 4   |
| 03  | Loomis Gerring        |   | 2-6    | 0-1    | 1-2    | 0   | 0    | 0   | 1  | 5   | 0   | 0   | 0   | - 1 | 15  |
| 11  | Jarred Dixon          |   | 2-4    | 0-0    | 0-2    | 0   | 2    | 2   | 0  | 4   | 1   | 2   | 0   | 2   | 25  |
| 20  | Ryan Kreklow          |   | 1-6    | 1-4    | 0-0    | - 1 | 5    | 6   | 0  | 3   | 3   | - 1 | - 1 | - 1 | 31  |
| 25  | Jordan Martin         |   | 0-1    | 0-0    | 2-4    | -1  | 0    | - 1 | -4 | 2   | 1   | 0   | 1   | - 1 | 9   |
| 50  | Tyler McCullough      |   | 0-1    | 0-0    | 0-0    | 2   | 4    | 6   | 0  | 0   | 0   | 0   | 2   | 0   | 10  |
|     | Team                  |   |        |        |        | 2   | 0    | 2   |    |     |     |     |     |     |     |
|     | Totale                |   | 47 F2  | 4.40   | 10.10  | 0   | 24   | 22  | 40 | AE  | 40  | 45  | 7   | 7   | 200 |

| / / 200                   | / | 15 | 45  10 | 33 16 | 3 24 | J-19   S | -10   10 | 3   1 | 17-5                                |      |     | lotais  |
|---------------------------|---|----|--------|-------|------|----------|----------|-------|-------------------------------------|------|-----|---|
| Deadbal<br>Rebound<br>5,1 |   |    |        | 10.0% | 1-10 | Game:    | 25.0%    | 1-4   | 2nd half:<br>2nd half:<br>2nd half: | 0.0% | 0-6 | FG % 1st Half:<br>3FG % 1st Half:<br>FT % 1st Half: |
|                           |   |    |        |       |      |          |          |       |                                     |      |     |   |

| ** | Player   |    | FG-FGA     | FG-FGA                            | FT-FTA | Off | Def                    | Tot | PF                   | TP | Α   | TO  | Blk | Stl | Min                  |
|----|--|----|------------|-----------------------------------|--------|-----|------------------------|-----|----------------------|----|-----|-----|-----|-----|----------------------|
| 25 | PETERS, Alec   | f  | 7-14       | 3-6                               | 2-2    | 3   | 7                      | 10  | 3                    | 19 | 0   | 1   | 0   | 0   | 27                   |
| 14 | FERNANDEZ, Vashil  | c  | 2-4        | 0-0                               | 0-0    | 2   | 5                      | 7   | 3                    | 4  | 0   | 2   | 1   | 2   | 26                   |
| 00 | CARTER, Keith  | g  | 3-5        | 2-4                               | 0-0    | 0   | - 1                    | 1   | 0                    | 8  | 7   | 2   | 0   | 2   | 27                   |
| 02 | WALKER, Tevonn   | g  | 7-13       | 3-5                               | 1-2    | 2   | 4                      | 6   | 1                    | 18 | 2   | 1   | 0   | 2   | 22                   |
| 05 | WALKER, Darien   | 9  | 2-7        | 2-4                               | 0-0    | 2   | 2                      | 4   | 0                    | 6  | 1   | 0   | 1   | - 1 | 19                   |
| 03 | JOSEPH, Max  |    | 0-2        | 0-0                               | 0-0    | 0   | - 1                    | - 1 | 2                    | 0  | 0   | 0   | 0   | 0   | 7                    |
| 10 | SKARA, David   |    | 1-6        | 1-4                               | 1-2    | - 1 | 3                      | 4   | 4                    | 4  | - 1 | 2   | 1   | 0   | 21                   |
| 11 | HAMMINK, Shane   |    | 3-9        | 1-4                               | 0-0    | 0   | 0                      | 0   | 2                    | 7  | 3   | 3   | 0   | - 1 | 20                   |
| 15 | WILLIAMS, Lexus  |    | 1-3        | 0-2                               | 0-0    | 0   | 0                      | 0   | 1                    | 2  | 0   | 0   | 0   | - 1 | 8                    |
| 22 | DAVIDSON, Nick   |    | 0-0        | 0-0                               | 2-2    | 1   | 0                      | - 1 | 0                    | 2  | 1   | 0   | 0   | 0   | 5                    |
| 23 | ADEKOYA, Jubril  |    | 1-4        | 0-0                               | 2-3    | 2   | 4                      | 6   | 2                    | 4  | 0   | - 1 | 0   | 0   | 16                   |
| 30 | LEVINGSTON SIMON, C.   |    | 0-0        | 0-0                               | 0-0    | 1   | 0                      | 1   | 0                    | 0  | 0   | 0   | 0   | 0   | 2                    |
|    | Team   |    |            |                                   |        | 3   | 4                      | 7   |                      |    |     |     |     |     |                      |
|    | Totals   |    | 27-67      | 12-29                             | 8-11   | 17  | 31                     | 48  | 18                   | 74 | 15  | 12  | 3   | 9   | 200                  |
| 3  | FG % 1st Half: 14-36 38.9%<br>FG % 1st Half: 7-16 43.8%<br>FT % 1st Half: 0-0 0.0% | 21 | nd half: 5 | 1-31 41.1<br>-13 38.1<br>-11 72.1 | 5% Ga  | me: | 27-67<br>12-29<br>8-11 | - 4 | 0.3%<br>1.4%<br>2.7% |    |     |     |     |     | Deadball<br>Rebounds |

Officials: Randy Heimerman, Larry Martin, John Moore Technical fouls: Missouri State-None. Valparaiso-None. Attendance: 345R

| Score by periods | 1st | 2nd | Total |               | In          | Off | 2nd    | Fast        |
|------------------|-----|-----|-------|---------------|-------------|-----|--------|-------------|
| Missouri State   | 23  | 22  | 45    | Points<br>MSU | Paint<br>22 | T/O | Chance | Break<br>10 |
| Valparaiso       | 35  | 39  | 74    | VALPO         | 22          | 7   | 17     | 10          |

### **Game #15** Friday, Jan. 8, 2016 Valpo 84, Oakland 67

Official Basketball Box Score – Game Totals – Final Statistics Valparaiso vs Oakland 01/08/16 7:00 p.m. at Rochester, Mich.(Blacktop at the O'rena)

Valparaiso 84 • 12-3, 2-0

|    |   |    | Total  | 3-Ptr     |        |     | boun          | ds  |      |    |     |     |     |     |                      |
|----|---|----|--------|-----------|--------|-----|---------------|-----|------|----|-----|-----|-----|-----|----------------------|
| ** | Player  |    | FG-FGA | FG-FGA    | FT-FTA | Off | Def           | Tot | PF   | TP | Α   | TO  | Blk | Stl | Min                  |
| 10 | SKARA, David  | f  | 2-4    | 1-2       | 4-6    | 1   | - 1           | 2   | 3    | 9  | 6   | 1   | 0   | 0   | 22                   |
| 25 | PETERS, Alec  | f  | 6-10   | 0-2       | 3-4    | 4   | 7             | 11  | 0    | 15 | 1   | -1  | 0   | 1   | 32                   |
| 14 | FERNANDEZ, Vashil                                       | О  | 4-9    | 0-0       | 1-2    | 5   | 7             | 12  | 4    | 9  | - 1 | 2   | 3   | 0   | 33                   |
| 00 | CARTER, Keith   | g  | 3-6    | 1-3       | 2-2    | 0   | 2             | 2   | 3    | 9  | 6   | 3   | 0   | - 1 | 33                   |
| 02 | WALKER, Tevonn  | g  | 7-13   | 6-8       | 4-4    | - 1 | 6             | 7   | 2    | 24 | 2   | - 1 | 0   | 0   | 28                   |
| 01 | NICKERSON, E. Victor                                    |    | 1-2    | 0-1       | 0-0    | 0   | 0             | 0   | 0    | 2  | 0   | 2   | 1   | 0   | 6                    |
| 03 | JOSEPH, Max   |    | 0-0    | 0-0       | 0-0    | 0   | 0             | 0   | 0    | 0  | 0   | 0   | 0   | 0   | 1                    |
| 05 | WALKER, Darien  |    | 3-5    | 1-2       | 1-2    | -1  | 6             | 7   | 1    | 8  | 2   | - 1 | 1   | 0   | 19                   |
| 11 | HAMMINK, Shane  |    | 1-3    | 0-1       | 2-2    | -1  | 2             | 3   | 1    | 4  | 0   | 3   | 0   | 0   | 12                   |
| 23 | ADEKOYA, Jubril   |    | 1-5    | 0-1       | 2-2    | -1  | 3             | 4   | 4    | 4  | 0   | 2   | 1   | - 1 | 14                   |
|    | Team  |    |        |           |        | 0   | - 1           | 1   |      |    |     | -1  |     |     |                      |
|    | Totals  |    | 28-57  | 9-20      | 19-24  | 14  | 35            | 49  | 18   | 84 | 18  | 17  | 6   | 3   | 200                  |
| 3  | FG % 1st Half: 14-31 45.2%<br>FG % 1st Half: 5-13 38.5% | 2r |        | i-26 53.i | 1% Ga  | me: | 28-57<br>9-20 | 4   | 9.1% |    |     |     |     |     | Deadball<br>debounds |

### Oakland 67 • 9-7. 1-2

| 84 | Player   |    | FG-FGA    | FG-FGA               | FT-FTA | Off | Def                    | Tot | PF                   | TP | A  | TO | Blk | Stl | Min                       |
|----|--|----|-----------|----------------------|--------|-----|------------------------|-----|----------------------|----|----|----|-----|-----|---------------------------|
| 04 | HAYES, Jalen   | f  | 5-12      | 0-0                  | 3-6    | 3   | 3                      | 6   | 4                    | 13 | 2  | 1  | 3   | 3   | 35                        |
| 24 | GIBSON, Percy  | О  | 1-4       | 0-0                  | 0-0    | 1   | 2                      | 3   | 3                    | 2  | 1  | 1  | 0   | 1   | 18                        |
| 20 | FELDER, Kay  | 9  | 8-28      | 2-10                 | 2-4    | 0   | 2                      | 2   | 3                    | 20 | 6  | 2  | 0   | 1   | 39                        |
| 30 | DORSEY-WALKER, S.  | g  | 4-7       | 2-3                  | 1-2    | 1   | 3                      | 4   | 2                    | 11 | 2  | 1  | 0   | 0   | 31                        |
| 35 | WALKER, Martez   | g  | 1-3       | 0-1                  | 1-2    | 4   | 2                      | 6   | 2                    | 3  | 0  | 2  | 0   | 0   | 22                        |
| 02 | DANIELS, Nick  |    | 1-8       | 0-4                  | 4-4    | 0   | 2                      | 2   | 3                    | 6  | 1  | 1  | 0   | 2   | 25                        |
| 10 | HOOPER, Max  |    | 4-7       | 4-7                  | 0-0    | 0   | 4                      | 4   | 2                    | 12 | 0  | 0  | 0   | - 1 | 23                        |
| 13 | BRECHTING, Brad  |    | 0-0       | 0-0                  | 0-0    | 0   | 0                      | 0   | 0                    | 0  | 0  | 0  | 0   | 0   | 2                         |
| 14 | HILL-MAIS, Xavier  |    | 0-1       | 0-0                  | 0-0    | 0   | 0                      | 0   | 2                    | 0  | 0  | 0  | 0   | 0   | 5                         |
|    | Team   |    |           |                      |        | 4   | 0                      | 4   |                      |    |    |    |     |     |                           |
| _  | Totals   |    | 24-70     | 8-25                 | 11-18  | 13  | 18                     | 31  | 21                   | 67 | 12 | 8  | 3   | 8   | 200                       |
|    | FG % 1st Half: 12-37 32.4%<br>3FG % 1st Half: 5-17 29.4%<br>FT % 1st Half: 5-8 62.5% | 2r | d half: 3 | 1-33 36.<br>1-8 37.1 | 5% Ga  | me: | 24-70<br>8-25<br>11-18 | 3   | 4.3%<br>2.0%<br>1.1% |    |    |    |     |     | Deadball<br>Rebounds<br>5 |

| argest crowd in O rena nisti | ory |     |       |                 |             |     |         |   |
|------------------------------|-----|-----|-------|-----------------|-------------|-----|---------|---|
| Score by periods             | 1st | 2nd | Total |                 | In          | Off | 2nd     |   |
| /alparaiso                   | 37  | 47  | 84    | Points<br>VALPO | Paint<br>32 | T/O | Chance  | 8 |
| Dakland                      | 34  | 33  | 67    | OAK             | 18          | 10  | 14<br>9 |   |

Last FG - VALPO 2nd-02:50, OAK 2nd-00:34. Largest lead - VALPO by 20 2nd-00:45, OAK by 4 1st-13:51. VALPO led for 27:07. OAK led for 05:53. Game was fied for 06:45.

### **Game #13** Monday, Dec. 28, 2015 Belmont 85, Valpo 81

Official Basketball Box Score – Game Totals – Final Statistics Valparaiso vs Belmont 12/28/15 7:00pm at Nashville, Tenn. (Curb Event Center)

| va | iparaiso 81 • 10-3         |    |            |         |        |       |      |      |      |    |     |     |     |     |               |
|----|----------------------------|----|------------|---------|--------|-------|------|------|------|----|-----|-----|-----|-----|---------------|
|    |                            |    | Total      | 3-Ptr   |        |       | boun | ds . |      |    |     |     |     |     |               |
| ** | Player                     |    | FG-FGA     | FG-FGA  | FT-FTA | Off   | Def  | Tot  | PF   | TP | A   | TO  | Blk | Stl | Min           |
| 14 | FERNANDEZ, Vashil          | f  | 1-4        | 0-0     | 0-2    | 2     | 6    | 8    | 2    | 2  | - 1 | 1   | - 1 | 1   | 24            |
| 25 | PETERS, Alec               | f  | 3-11       | 2-5     | 5-6    | 5     | 5    | 10   | 4    | 13 | 0   | 1   | - 1 | - 1 | 31            |
| 00 | CARTER, Keith              | 9  | 5-12       | 3-6     | 3-4    | - 1   | 2    | 3    | 4    | 16 | 5   | - 1 | 0   | 3   | 34            |
| 02 | WALKER, Tevonn             | 9  | 4-9        | 2-4     | 3-4    | 0     | 1    | 1    | 5    | 13 | 0   | 1   | 0   | 0   | 24            |
| 05 | WALKER, Darien             | я  | 1-6        | 0-3     | 0-0    | 0     | 1    | - 1  | - 1  | 2  | 0   | 2   | 0   | 0   | 21            |
| 10 | SKARA, David               |    | 5-6        | 1-1     | 2-2    | 0     | 5    | 5    | 3    | 13 | - 1 | 2   | - 1 | - 1 | 23            |
| 11 | HAMMINK, Shane             |    | 7-11       | 1-3     | 4-7    | 0     | 3    | 3    | 4    | 19 | 2   | 2   | 0   | 2   | 28            |
| 23 | ADEKOYA, Jubril            |    | 1-1        | 0-0     | 1-2    | - 1   | 3    | 4    | 2    | 3  | 0   | 2   | - 1 | 0   | 15            |
|    | Team                       |    |            |         |        | 0     | 1    | - 1  |      |    |     |     |     |     |               |
|    | Totals                     |    | 27-60      | 9-22    | 18-27  | 9     | 27   | 36   | 25   | 81 | 9   | 12  | 4   | 8   | 200           |
|    | FG % 1st Half: 11-30 36.7% | 2n | d half: 16 | -30 53. |        | me: 2 | 7-60 |      | 5.0% |    |     |     |     |     | Deadball      |
| 3  | FG % 1st Half: 3-10 30.0%  | 2n | d half: 6- | 12 50.  |        |       | 9-22 |      | 0.9% |    |     |     |     | F   | lebounds<br>6 |

#### Belmont 85 • 8-6

| ** | Player  |    | FG-FGA    | FG-FGA                         | FT-FTA | Off | Def           | Tot | PF                   | TP | Α               | TO | Blk | Stl | Min |  |  |  |  |  |
|----|---|----|-----------|--------------------------------|--------|-----|---------------|-----|----------------------|----|-----------------|----|-----|-----|-----|--|--|--|--|--|
| 32 | EGEKEZE, Amanze   | f  | 2-3       | 1-2                            | 2-2    | 1   | - 1           | 2   | 5                    | 7  | 2               | 3  | - 1 | 0   | 19  |  |  |  |  |  |
| 35 | BRADDS, Evan  | f  | 11-17     | 0-1                            | 4-7    | 2   | 8             | 10  | 0                    | 26 | 2               | 1  | 0   | 0   | 34  |  |  |  |  |  |
| 01 | LUKE, Austin  | 9  | 1-3       | 1-2                            | 2-2    | 0   | 4             | 4   | -1                   | 5  | 6               | 4  | - 1 | - 1 | 30  |  |  |  |  |  |
| 20 | BARNETTE, Taylor  | 9  | 6-10      | 4-7                            | 0-0    | 0   | 2             | 2   | 1                    | 16 | 2               | 0  | - 1 | -1  | 34  |  |  |  |  |  |
| 23 | BRADSHAW, Craig   | 9  | 5-13      | 2-6                            | 9-10   | 1   | 5             | 6   | 4                    | 21 | 4               | 2  | - 1 | 3   | 35  |  |  |  |  |  |
| 02 | SMITH, Nick   |    | 0-0       | 0-0                            | 0-0    | 0   | - 1           | - 1 | 2                    | 0  | - 1             | 0  | 0   | 0   | 4   |  |  |  |  |  |
| 03 | WINDLER, Dylan  |    | 1-4       | 0-3                            | 1-1    | - 1 | 2             | 3   | 3                    | 3  | - 1             | 0  | 0   | 0   | 17  |  |  |  |  |  |
| 05 | LAIDIG, Jeff  |    | 0-0       | 0-0                            | 0-0    | 0   | 0             | 0   | 0                    | 0  | - 1             | 0  | 0   | 0   | 3   |  |  |  |  |  |
| 25 | MERCER, Mack  |    | 2-3       | 0-1                            | 1-2    | 0   | - 1           | - 1 | 2                    | 5  | - 1             | 2  | 0   | 0   | 11  |  |  |  |  |  |
| 30 | MCCLAIN, Kevin  |    | 1-2       | 0-1                            | 0-1    | 0   | 0             | 0   | -1                   | 2  | 0               | 0  | 0   | 0   | 6   |  |  |  |  |  |
| 41 | HADDEN, Tyler   |    | 0-3       | 0-1                            | 0-0    | - 1 | - 1           | 2   | -1                   | 0  | 0               | 2  | 0   | 0   | 7   |  |  |  |  |  |
|    | Team  |    |           |                                |        | - 1 | 2             | 3   |                      |    |                 |    |     |     |     |  |  |  |  |  |
|    | Totals  |    | 29-58     | 8-24                           | 19-25  | 7   | 27            | 34  | 20                   | 85 | 20              | 14 | 4   | 5   | 200 |  |  |  |  |  |
|    | FG % 1st Half: 13-30 43.3%<br>FG % 1st Half: 6-15 40.0%<br>FT % 1st Half: 2-4 50.0% | 2r | d half: 2 | 3-28 57.<br>2-9 22.<br>7-21 81 | 2% Gar |     | 29-58<br>8-24 | 3   | 0.0%<br>3.3%<br>6.0% |    | Deadb<br>Rebour |    |     |     |     |  |  |  |  |  |
|    |   |    |           |                                |        |     |               |     |                      |    |                 |    |     |     |     |  |  |  |  |  |

| by periods 1st 2nd | Total |
|--------------------|-------|
| raiso 33 48        | 81    |
| ont 34 51          | 85    |

### **Game #16** Sunday, Jan. 10, 2016 Valpo 92, Detroit 74

Official Basketball Box Score — Game Totals — Final Statistics Valparaiso vs Detroit 01/10/16 1:05 PM at Calihan Hall - Detroit, Mich.

Valparaiso 92 • 13-3 (3-0 HL)

|    |                            |    | Total      | 3-Ptr     |        | Re    | boun  | ds  |      |    |     |     |     |     |          |
|----|----------------------------|----|------------|-----------|--------|-------|-------|-----|------|----|-----|-----|-----|-----|----------|
| ** | Player                     |    | FG-FGA     | FG-FGA    | FT-FTA | Off   | Def   | Tot | PF   | TP | Α   | TO  | Blk | Stl | Min      |
| 10 | SKARA, David               | f  | 4-6        | 0-2       | 2-2    | 2     | 3     | 5   | 3    | 10 | - 1 | 2   | 0   | 0   | 28       |
| 25 | PETERS, Alec               | f  | 12-20      | 4-10      | 11-11  | 5     | 9     | 14  | 3    | 39 | 2   | 0   | - 1 | 0   | 37       |
| 14 | FERNANDEZ, Vashil          | С  | 0-0        | 0-0       | 0-0    | 4     | 3     | 7   | 5    | 0  | 0   | - 1 | 3   | 0   | 19       |
| 00 | CARTER, Keith              | g  | 1-11       | 1-8       | 4-4    | 0     | 1     | - 1 | 1    | 7  | 7   | 0   | - 1 | 2   | 33       |
| 02 | WALKER, Tevonn             | 9  | 6-14       | 1-4       | 8-10   | 1     | 2     | 3   | 3    | 21 | 2   | 0   | 0   | 0   | 28       |
| 01 | NICKERSON, E. Victor       |    | 0-1        | 0-1       | 2-2    | 0     | 0     | 0   | 1    | 2  | 0   | - 1 | 0   | - 1 | 5        |
| 03 | JOSEPH, Max                |    | 0-0        | 0-0       | 0-0    | 0     | 0     | 0   | 0    | 0  | 0   | 0   | 0   | 0   | - 1      |
| 05 | WALKER, Darien             |    | 3-8        | 1-2       | 0-0    | 0     | 0     | 0   | 4    | 7  | 0   | 2   | 0   | - 1 | 12       |
| 11 | HAMMINK, Shane             |    | 1-3        | 0-1       | 0-0    | 1     | 4     | 5   | 2    | 2  | 2   | 2   | 0   | 0   | 13       |
| 23 | ADEKOYA, Jubril            |    | 1-2        | 0-0       | 2-4    | 1     | 7     | 8   | -1   | 4  | 0   | 1   | 0   | 0   | 24       |
|    | Team                       |    |            |           |        | 1     | - 1   | 2   |      |    |     | - 1 |     |     |          |
|    | Totals                     |    | 28-65      | 7-28      | 29-33  | 15    | 30    | 45  | 23   | 92 | 14  | 10  | 5   | 4   | 200      |
|    | FG % 1st Half: 18-39 46.2% | 20 | d half: 10 | )-26 38.5 | ER Co  | me: 3 | 28-65 |     | 3.1% |    |     |     |     |     | Deadhall |
|    | FG % 1st Half: 4-16 25.0%  |    |            | -12 25.I  |        |       | 7-28  |     | 5.0% |    |     |     |     |     | tehounds |
|    | FT % 1st Half: 10-11 90.9% |    |            | 9-22 86.4 |        |       | 29-33 |     | 7.9% |    |     |     |     |     | 1        |
|    |                            |    |            |           |        |       |       |     |      |    |     |     |     |     |          |
|    |                            |    |            |           |        |       |       |     |      |    |     |     |     |     |          |

|    |   |    | Lotal      | 3-Ptr                           |        | Ke  | boun                   | as  |                      |    |     |     |     |     |                           |
|----|---|----|------------|---------------------------------|--------|-----|------------------------|-----|----------------------|----|-----|-----|-----|-----|---------------------------|
| ** | Player  |    | FG-FGA     | FG-FGA                          | FT-FTA | Off | Def                    | Tot | PF                   | TP | Α   | TO  | Blk | Stl | Min                       |
| 21 | HOGAN, Jaleel   | f  | 3-6        | 0-0                             | 0-3    | 2   | 2                      | 4   | 4                    | 6  | 0   | 2   | 0   | 0   | 21                        |
| 25 | BLACKSHEAR, Gerald  | f  | 2-2        | 0-0                             | 0-0    | 2   | 4                      | 6   | 2                    | 4  | 0   | 0   | 2   | 0   | 23                        |
| 01 | WILSON, Anton   | 9  | 5-7        | 4-5                             | 9-9    | 1   | 2                      | 3   | 4                    | 23 | 0   | 3   | 2   | 0   | 34                        |
| 04 | BRUNDIDGE, Carlton  | g  | 3-8        | 0-0                             | 2-2    | 2   | 3                      | 5   | 4                    | 8  | 0   | 0   | 0   | 0   | 26                        |
| 23 | MCFOLLEY, Josh  | 9  | 0-5        | 0-2                             | 2-2    | 0   | 0                      | 0   | 5                    | 2  | - 1 | 0   | 0   | 0   | 14                        |
| 00 | JENKINS, Chris  |    | 4-10       | 3-5                             | 2-2    | 1   | 4                      | 5   | 5                    | 13 | 4   | - 1 | 0   | 0   | 28                        |
| 05 | GRANT, Matthew  |    | 0-2        | 0-0                             | 0-0    | 1   | 1                      | 2   | 0                    | 0  | 0   | 0   | 0   | 1   | 7                         |
| 11 | WILLIAMS, Jarod   |    | 1-1        | 0-0                             | 0-0    | 0   | 0                      | 0   | 0                    | 2  | 0   | 2   | 0   | 0   | 6                         |
| 15 | FOSTER-SMITH, Aaron   |    | 0-0        | 0-0                             | 0-0    | 0   | 0                      | 0   | 0                    | 0  | 0   | 0   | 0   | 0   | 6                         |
| 35 | BASS, Paris   |    | 5-18       | 0-1                             | 6-12   | 2   | 8                      | 10  | 4                    | 16 | 3   | 4   | - 1 | 0   | 35                        |
|    | Team  |    |            |                                 |        | 1   | - 1                    | 2   |                      |    |     |     |     |     |                           |
|    | Totals  |    | 23-59      | 7-13                            | 21-30  | 12  | 25                     | 37  | 28                   | 74 | 8   | 12  | 5   | 1   | 200                       |
|    | FG % 1st Half: 10-31 32.3%<br>FG % 1st Half: 3-7 42.9%<br>FT % 1st Half: 6-12 50.0% | 21 | nd half: 4 | -28 46.4<br>-6 66.1<br>-18 83.1 | 7% Gar |     | 23-59<br>7-13<br>21-30 | 5   | 9.0%<br>3.8%<br>0.0% |    |     |     |     |     | Deadball<br>lebounds<br>3 |

Officials: Tim Gattis (R), Kevin Mathis (U), Larry Martin (U) Technical fouls: Valparaiso-None. Detroit-MCFOLLEY, Josh. Attendance: 1513

| Score by periods | 1st | 2nd | Total |
|------------------|-----|-----|-------|
| Valparaiso       | 50  | 42  | 92    |
| Detroit          | 29  | 45  | 74    |

### **Game #14** Saturday, Jan. 2, 2016 Valpo 75, UIC 47

Official Basketball Box Score – Game Totals – Final Statistics UIC vs Valparaiso 01/02/16 1:00 p.m. at Valparaiso, Ind. (ARC)

#### UIC 47 • 2-10 (0-1)

|     |                   | Total  | 3-Ptr  |        | Re  | boun | ds  |    |    |     |     |     |     |     |
|-----|-------------------|--------|--------|--------|-----|------|-----|----|----|-----|-----|-----|-----|-----|
| 0.0 | Player            | FG-FGA | FG-FGA | FT-FTA | Off | Def  | Tot | PF | TP | Α   | TO  | Blk | Stl | Mi  |
| 10  | DIXSON, Dikembe f | 2-10   | 0-3    | 3-4    | 1   | 1    | 2   | 3  | 7  | 3   | 5   | 0   | 0   | 3   |
| 23  | YOUNG, Najeal f   | 3-10   | 0-0    | 0-0    | 1   | 5    | 6   | 2  | 6  | -1  | 2   | 0   | - 1 | 2   |
| 21  | ODIASE, Tai o     | 3-9    | 0-0    | 1-2    | 0   | 4    | 4   | 1  | 7  | 0   | 2   | - 1 | 0   | 2   |
| 01  | BURNS, Paris g    | 1-4    | 0-1    | 0-0    | 0   | 1    | - 1 | 2  | 2  | 0   | - 1 | 0   | 0   | - 1 |
| 04  | WHITAKER, Lance g | 3-6    | 2-2    | 0-0    | 0   | 3    | 3   | 4  | 8  | 3   | 0   | - 1 | - 1 | 2   |
| 03  | THOMAS, Hassan    | 0-2    | 0-0    | 0-0    | 0   | 1    | - 1 | 0  | 0  | 0   | 0   | 0   | - 1 |     |
| 05  | KOLAWOLE, Michael | 1-4    | 0-1    | 1-1    | 1   | 0    | - 1 | 1  | 3  | 1   | 2   | 0   | 0   | - 1 |
| 15  | TORRES, Julian    | 1-2    | 0-0    | 1-3    | 2   | 3    | 5   | 0  | 3  | 2   | 0   | 0   | 0   | - 1 |
| 22  | HACKETT, Drew     | 0-3    | 0-1    | 0-0    | 0   | 0    | 0   | 3  | 0  | - 1 | - 1 | - 1 | - 1 | - 1 |
| 34  | McGUIRE, Markese  | 1-3    | 0-0    | 2-2    | 1   | 1    | 2   | 1  | 4  | 0   | 2   | 0   | 0   | - 1 |
| 40  | WIEGAND, Jake     | 3-6    | 0-0    | 1-1    | 1   | 2    | 3   | 4  | 7  | 0   | - 1 | 0   | 0   | - 1 |
|     | Team              |        |        |        | 4   | 2    | 6   |    |    |     |     |     |     |     |
|     | Totals            | 18-59  | 2-8    | 9-13   | 11  | 23   | 34  | 21 | 47 | 11  | 16  | 3   | 4   | 20  |

FG % 1st Half: 8-28 28.6% 2nd half: 10-31 32.3% Game: 18-59 30.5% 3FG % 1st Half: 0-1 0.0% 2nd half: 2-7 28.6% Game: 2-8 25.0% 5FT % 1st Half: 4-5 80.0% 2nd half: 5-8 62.5% Game: 9-13 80.2%

#### Valparaiso 75 • 11-3 (1-0)

|    |  |   | Total  | 3-Ptr             |        | Re  | boun          | ds  |              |     |     |     |     |     |        |
|----|--|---|--------|-------------------|--------|-----|---------------|-----|--------------|-----|-----|-----|-----|-----|--------|
| ** | Player   |   | FG-FGA | FG-FGA            | FT-FTA | Off | Def           | Tot | PF           | TP  | Α   | TO  | Blk | Stl | Min    |
| 10 | SKARA, David   | f | 2-4    | 1-2               | 4-7    | 0   | 2             | 2   | 1            | 9   | 0   | 2   | - 1 | 0   | 22     |
| 25 | PETERS, Alec   | f | 4-6    | 1-2               | 3-3    | 2   | 7             | 9   | 1            | 12  | 0   | 0   | - 1 | - 1 | 27     |
| 14 | FERNANDEZ, Vashil  | c | 2-5    | 0-0               | 2-4    | 6   | 7             | 13  | 2            | 6   | 0   | 2   | 6   | 0   | 23     |
| 00 | CARTER, Keith  | g | 5-8    | 3-5               | 2-2    | 0   | 3             | 3   | 1            | 15  | 4   | 2   | 0   | 3   | 30     |
| 02 | WALKER, Tevonn   | g | 1-9    | 0-1               | 0-0    | 1   | 5             | 6   | 0            | 2   | 5   | - 1 | 0   | - 1 | 20     |
| 03 | JOSEPH, Max  |   | 1-2    | 0-0               | 1-2    | 0   | 0             | 0   | 0            | 3   | 0   | 0   | 0   | - 1 | - 4    |
| 05 | WALKER, Darien   |   | 4-9    | 1-4               | 2-2    | 0   | - 1           | - 1 | 2            | 11  | - 1 | 0   | 0   | 0   | 25     |
| 11 | HAMMINK, Shane   |   | 5-8    | 1-2               | 2-2    | 0   | 0             | 0   | 3            | 13  | - 1 | 4   | 0   | 0   | 22     |
| 15 | WILLIAMS, Lexus  |   | 0-0    | 0-0               | 1-2    | 0   | 0             | 0   | 2            | - 1 | 0   | 0   | 0   | 0   | - 4    |
| 22 | DAVIDSON, Nick   |   | 0-0    | 0-0               | 0-0    | 0   | 0             | 0   | 0            | 0   | 0   | 0   | 0   | 0   | 2      |
| 23 | ADEKOYA, Jubril  |   | 1-3    | 1-1               | 0-0    | 0   | 5             | 5   | 4            | 3   | - 1 | 2   | - 1 | 3   | 19     |
| 30 | LEVINGSTON SIMON, C.                                     |   | 0-0    | 0-0               | 0-0    | 0   | 0             | 0   | 0            | 0   | 0   | 0   | 0   | 0   | 2      |
|    | Team   |   |        |                   |        | 1   | 3             | 4   |              |     |     | - 1 |     |     |        |
| Т  | Totals   |   | 25-54  | 8-17              | 17-24  | 10  | 33            | 43  | 16           | 75  | 12  | 14  | 9   | 9   | 200    |
|    | FG % 1st Half: 11-27 40.7%<br>8FG % 1st Half: 4-10 40.0% |   |        | I-27 51.          |        |     | 25-54<br>8-17 |     | 6.3%<br>7.1% |     |     |     |     |     | Deadba |
| -  | FT % 1st Half: 11-13 84.6%                               |   |        | -7 57.<br>-11 54. |        |     | 8-17<br>17-24 |     | 0.8%         |     |     |     |     |     | 3      |

Officials: Jeff Spedoske, Tyler Kumpf, Kendal Smith Technical fouls: UIC-None. Valparaiso-None.

| Score by periods | 1st | 2nd | Total |       |
|------------------|-----|-----|-------|-------|
| UIC              | 20  | 27  | 47    | Point |
| Valparaiso       | 37  | 38  | 75    | UIC   |

Thursday, Jan. 14, 2016 Valpo 68, Milwaukee 56

**Game #17** 

Official Basketball Box Score -- Game Totals -- Final Statistics Milwaukee vs Valparaiso 01/14/16 7:00 p.m. at Valparaiso, Ind. (ARC)

| ** | Player           |   | FG-FGA | FG-FGA | FT-FTA | Off | Def | Tot | PF | TP | Α   | TO  | Blk | Stl | Min |
|----|------------------|---|--------|--------|--------|-----|-----|-----|----|----|-----|-----|-----|-----|-----|
| 23 | PANOSKE, J.J.    | f | 3-7    | 1-3    | 0-0    | 0   | 1   | 1   | 4  | 7  | 2   | 2   | 0   | 0   | 17  |
| 31 | TIBY, Matt       | f | 5-13   | 3-5    | 2-2    | 2   | 9   | 11  | 2  | 15 | 2   | - 1 | 0   | 0   | 35  |
| 34 | ARIANS, Austin   | f | 1-3    | 0-2    | 0-0    | 0   | - 1 | - 1 | 0  | 2  | 0   | - 1 | 0   | 0   | 28  |
| 01 | JOHNSON, Jordan  | 9 | 7-13   | 2-7    | 3-4    | 0   | 2   | 2   | 4  | 19 | 6   | 2   | 0   | 0   | 39  |
| 02 | SPRINGS, Akeem   | g | 5-9    | 3-5    | 0-1    | 0   | 3   | 3   | 4  | 13 | - 1 | 3   | 0   | 0   | 37  |
| 03 | STULL, Brock     |   | 0-0    | 0-0    | 0-0    | 0   | 0   | 0   | 0  | 0  | 0   | 2   | 0   | 0   | - 1 |
| 05 | WICHMANN, Cody   |   | 0-1    | 0-1    | 0-0    | 0   | 1   | - 1 | 2  | 0  | 0   | 0   | 0   | 0   | 6   |
| 11 | McCLOUD, JayQuan |   | 0-4    | 0-2    | 0-0    | - 1 | 0   | - 1 | 1  | 0  | 0   | - 1 | 0   | - 1 | 20  |
| 30 | LYLE, J.R.       |   | 0-1    | 0-1    | 0-2    | 0   | 0   | 0   | 0  | 0  | 0   | 0   | 0   | - 1 | 16  |
| 50 | PRAHL, Brett     |   | 0-0    | 0-0    | 0-0    | 0   | 1   | - 1 | 1  | 0  | 0   | 0   | 0   | 0   | - 1 |
|    | Team             |   |        |        |        | - 1 | 0   | - 1 |    |    |     |     |     |     |     |
|    | Totals           |   | 21-51  | 9-26   | 5-9    | 4   | 18  | 22  | 18 | 56 | 11  | 12  | 0   | 2   | 200 |
|    |                  |   |        |        |        |     |     |     |    |    |     |     |     |     |     |

FG % 1st Half: 11-27 40.7% 2nd half: 10-24 41.7% Game: 21-51 41.2% SFG % 1st Half: 6-18 33.3% 2nd half: 3-8 37.5% Game: 9-26 34.6% FT % 1st Half: 2-2 100.0% 2nd half: 3-7 42.9% Game: 5-9 55.6%

FG % 1st Half: 15-28 53.6% 2nd half: 13-28 46.4% Game: 28-56 50.0% 3FG % 1st Half: 3-8 37.5% 2nd half: 2-8 25.0% Game: 5-16 31.3% FT % 1st Half: 5-10 50.0% 2nd half: 2-7 28.6% Game: 5-17 41.2%

| Ilparaiso 68 • 14-3 (4-0) |        |        |        |     |      |     |    |     |     |     |     |     |     |
|---------------------------|--------|--------|--------|-----|------|-----|----|-----|-----|-----|-----|-----|-----|
|                           | Total  | 3-Ptr  |        | Re  | boun | ds  |    |     |     |     |     |     |     |
| Player                    | FG-FGA | FG-FGA | FT-FTA | Off | Def  | Tot | PF | TP  | Α   | TO  | Blk | Stl | Min |
| SKARA, David f            | 4-6    | 0-0    | 0-0    | 2   | 1    | 3   | 0  | 8   | 1   | - 1 | 1   | 0   | 26  |
| PETERS, Alec f            | 3-10   | 1-4    | 0-2    | 1   | 8    | 9   | 3  | 7   | 2   | 3   | 0   | - 1 | 34  |
| FERNANDEZ, Vashil c       | 6-7    | 0-0    | 2-3    | 4   | 5    | 9   | 3  | 14  | 0   | - 1 | 2   | 0   | 26  |
| CARTER, Keith g           | 1-6    | 1-4    | 2-8    | 1   | 2    | 3   | 2  | 5   | 1   | - 1 | - 1 | 0   | 28  |
| WALKER, Tevonn g          | 5-10   | 1-3    | 0-0    | 1   | 5    | 6   | 3  | -11 | 3   | 3   | 0   | 2   | 33  |
| NICKERSON, E. Victor      | 0-0    | 0-0    | 0-0    | 0   | 0    | 0   | 1  | 0   | 0   | - 1 | 0   | 0   | 2   |
| WALKER, Darien            | 2-4    | 2-3    | 0-0    | 1   | 2    | 3   | 0  | 6   | 1   | 0   | 0   | 2   | 14  |
| HAMMINK, Shane            | 4-6    | 0-1    | 1-2    | 2   | 2    | 4   | 3  | 9   | 0   | 3   | 0   | - 1 | 17  |
| ADEKOYA, Jubril           | 3-7    | 0-1    | 2-2    | 4   | 2    | 6   | 1  | 8   | - 1 | - 1 | 0   | 0   | 20  |
| Team                      |        |        |        | 2   | 2    | 4   |    |     |     |     |     |     |     |
| Totals                    | 28-56  | 5-16   | 7-17   | 18  | 29   | 47  | 16 | 68  | 9   | 14  | 4   | 6   | 200 |
|                           |        |        |        |     |      |     |    |     |     |     |     |     |     |

Score by period

| ods | 1st | 2nd | Total |        | In       | Off | 2nd    | Fast  |      |
|-----|-----|-----|-------|--------|----------|-----|--------|-------|------|
|     | 30  | 26  | 56    | Points | Paint    | T/O | Chance | Break | Bend |
|     | 38  | 30  | 68    | VALPO  | 16<br>40 | 11  | 20     | 9     | 23   |
|     |     |     |       |        |          |     | 26     |       |      |





**Contact: AARON LEAVITT** Aaron.Leavitt@valpo.edu

Office: 219.464.6953 Cell: 219.476.6680 www.valpoathletics.com Valpo Sports Media Relations Athletics-Recreation Center 1009 Union Street Valparaiso IN 46383

Game #20

Friday, Jan. 22, 2016

Wright State 73, Valpo 62

Official Basketball Box Score – Game Totals – Final Statistics Valparaiso vs Wright State 1/22/16 7:00 PM EST at Wright State Nutter Center

FG % 1st Half: 10-26 38.5% 2nd half: 12-35 34.3% Game: 22-61 38.1% 3FG % 1st Half: 5-14 35.7% 2nd half: 5-14 35.7% Game: 10-28 35.7% FT % 1st Half: 0-0 0.0% 2nd half: 8-11 72.7% Game: 8-11 72.7%

Valparaiso 62 • 16-4, 6-1 HL

FERNANDEZ, Vashil CARTER, Keith WALKER, Tevonn NICKERSON, E. Victor

Wright State 73 • 12-8, 6-1 HL

## **Game #18** Saturday, Jan. 16, 2016 Valpo 85, Green Bay 70

Official Basketball Box Score — Game Totals — Final Statistics Green Bay vs Valparaiso 01/16/16 7:00 p.m. at Valparaiso, Ind. (ARC)

|    |                  |   | Total  | 3-Ptr  |        | Re  | boun | ds  |    |    |     |     |     |     |     |
|----|------------------|---|--------|--------|--------|-----|------|-----|----|----|-----|-----|-----|-----|-----|
| м  | Player           |   | FG-FGA | FG-FGA | FT-FTA | Off | Def  | Tot | PF | TP | Α   | TO  | Blk | Stl | Min |
| 45 | LOWE, Kenneth    | f | 1-8    | 0-0    | 0-0    | 3   | 3    | 6   | 5  | 2  | 1   | 3   | 1   | 0   | 25  |
| 13 | SMALL, Khalil    | g | 1-8    | 0-3    | 1-2    | -1  | 0    | - 1 | 4  | 3  | - 1 | - 1 | 0   | 0   | 25  |
| 14 | FOUSE, Jordan    | g | 6-14   | 2-6    | 0-0    | 3   | 3    | 6   | 3  | 14 | 4   | 3   | 2   | 2   | 32  |
| 2  | LOVE, Carrington | g | 9-20   | 3-11   | 1-7    | -1  | - 1  | 2   | 4  | 22 | 2   | 2   | 0   | 4   | 36  |
| 4  | COOPER, Charles  | g | 3-12   | 1-2    | 15-19  | 4   | 4    | 8   | 4  | 22 | 0   | 1   | 0   | 4   | 31  |
| 1  | KANTER, Kerem    |   | 0-1    | 0-0    | 0-0    | 0   | 0    | 0   | 0  | 0  | 0   | 0   | 0   | 0   | 1   |
| 2  | BOTZ, Turner     |   | 1-4    | 0-1    | 0-0    | 3   | 2    | 5   | 3  | 2  | - 1 | 0   | 0   | 0   | 27  |
| 1  | BROWN, Anthony   |   | 1-1    | 1-1    | 0-0    | 0   | 2    | 2   | 1  | 3  | 0   | - 1 | 0   | -1  | 11  |
| 3  | HURDLE, Jamar    |   | 1-2    | 0-0    | 0-0    | 0   | - 1  | 1   | 4  | 2  | 0   | 0   | 0   | 0   | 7   |
| 2  | FINDLAY, Tevin   |   | 0-1    | 0-0    | 0-0    | 0   | 0    | 0   | 0  | 0  | 0   | 0   | 0   | 0   | 5   |
|    | Team             |   |        |        |        | - 1 | 3    | 4   |    |    |     |     |     |     |     |
| _  | Totals           |   | 23-71  | 7-24   | 17-28  | 16  | 19   | 35  | 28 | 70 | 9   | 11  | 3   | 11  | 200 |

| 3FG % 1st Half: | 3-8  | 37.5% | 2nd half: | 4-16  | 25.0% | Game: | 7-24  | 29.2% |  |
|-----------------|------|-------|-----------|-------|-------|-------|-------|-------|--|
| FT % 1st Half:  | 7-12 | 58.3% | 2nd half: | 10-16 | 62.5% | Game: | 17-28 | 60.7% |  |
|                 |      |       |           |       |       |       |       |       |  |

| ** | Player  |    | FG-FGA     | FG-FGA                             | FT-FTA | Off | Def                    | Tot | PF                   | TP | Α   | TO  | Blk | Stl | Min                       |
|----|---|----|------------|------------------------------------|--------|-----|------------------------|-----|----------------------|----|-----|-----|-----|-----|---------------------------|
| 10 | SKARA, David  | f  | 3-8        | 0-3                                | 3-3    | 0   | 1                      | 1   | 2                    | 9  | 0   | 3   | 0   | 1   | 20                        |
| 25 | PETERS, Alec  | f  | 6-10       | 3-5                                | 6-8    | 5   | 8                      | 13  | 2                    | 21 | 2   | 4   | 0   | -1  | 35                        |
| 14 | FERNANDEZ, Vashil   | О  | 6-7        | 0-0                                | 1-2    | 3   | 8                      | 11  | 2                    | 13 | - 1 | - 1 | 5   | 0   | 29                        |
| 00 | CARTER, Keith   | g  | 2-4        | 0-2                                | 4-6    | 0   | 2                      | 2   | 5                    | 8  | 4   | 2   | 1   | -1  | 25                        |
| 02 | WALKER, Tevonn  | я  | 1-6        | 0-3                                | 0-2    | 2   | - 1                    | 3   | 4                    | 2  | 2   | 5   | 0   | 1   | 24                        |
| 01 | NICKERSON, E. Victor  |    | 1-5        | 0-1                                | 2-2    | 0   | - 1                    | - 1 | 1                    | 4  | 1   | - 1 | 0   | 0   | 11                        |
| 05 | WALKER, Darien  |    | 2-7        | 1-3                                | 5-6    | 2   | 7                      | 9   | 3                    | 10 | 2   | - 1 | 0   | 1   | 23                        |
| 11 | HAMMINK, Shane  |    | 4-5        | 0-0                                | 4-5    | 0   | 3                      | 3   | 4                    | 12 | - 1 | 2   | 1   | -1  | 19                        |
| 23 | ADEKOYA, Jubril   |    | 2-4        | 1-1                                | 1-2    | - 1 | 4                      | 5   | 0                    | 6  | 2   | 0   | 0   | 0   | 14                        |
|    | Team  |    |            |                                    |        | 1   | 3                      | 4   |                      |    |     |     |     |     |                           |
|    | Totals  |    | 27-56      | 5-18                               | 26-36  | 14  | 38                     | 52  | 23                   | 85 | 15  | 19  | 7   | 6   | 200                       |
| 3  | FG % 1st Half: 12-33 36.4%<br>FG % 1st Half: 1-12 8.3%<br>FT % 1st Half: 8-14 57.1% | 21 | nd half: 4 | i-23 65.:<br>i-6 66.:<br>i-22 81.: | 7% Ga  | me: | 27-56<br>5-18<br>26-36 | 2   | 8.2%<br>7.8%<br>2.2% |    |     |     |     |     | Deadball<br>Sebounds<br>6 |

| Score by periods | 1st | 2nd | Total |
|------------------|-----|-----|-------|
| Green Bay        | 28  | 42  | 70    |
| Valparaiso       | 33  | 52  | 85    |

Last FG - GB 2nd-00:48, VALPO 2nd-01:05. Largest lead - GB by 3 1st-08:59, VALPO by 17 2nd-01:55. GB lead for 05:72 VALPO led for 30:38, Game, was find for 04:26

| Points<br>GB<br>VALPO | In<br>Paint<br>28<br>42 | Off<br>T/O<br>17<br>12 | 2nd<br>Chance<br>22<br>13 | Fast<br>Break<br>2<br>14 | Bench<br>7<br>32 |
|-----------------------|-------------------------|------------------------|---------------------------|--------------------------|------------------|
|-----------------------|-------------------------|------------------------|---------------------------|--------------------------|------------------|

# **Game #21** Sunday, Jan. 24, 2016 Valpo 71, Northern Kentucky 46

Official Basketball Box Score -- Game Totals -- Final Statistics Valparaiso vs Northern Kentucky 01/24/16 1:00 PM at Highland Heights, Ky

Valnarajeo 71 a 17-4 7-1 III

| vai | paraiso /1 • 1/-4, /-1 HL                            |    |            |                    |        |     |               |     |      |    |     |     |     |     |                    |
|-----|--|----|------------|--------------------|--------|-----|---------------|-----|------|----|-----|-----|-----|-----|--------------------|
|     |  |    | Total      | 3-Ptr              |        | Re  | boun          | ds  |      |    |     |     |     |     |                    |
| **  | Player   |    | FG-FGA     | FG-FGA             | FT-FTA | Off | Def           | Tot | PF   | TP | Α   | TO  | Blk | Stl | Min                |
| 10  | SKARA, David   | f  | 1-5        | 1-2                | 0-0    | 2   | 2             | 4   | 0    | 3  | 3   | 0   | 0   | 0   | 25                 |
| 14  | FERNANDEZ, Vashil                                    | f  | 1-3        | 0-0                | 2-2    | 6   | 5             | 11  | 3    | 4  | 0   | - 1 | 1   | - 1 | 24                 |
| 25  | PETERS, Alec   | f  | 4-10       | 2-6                | 2-2    | 2   | 3             | 5   | 4    | 12 | - 1 | - 1 | 1   | - 1 | 26                 |
| 00  | CARTER, Keith  | g  | 5-8        | 4-5                | 2-4    | 0   | 6             | 6   | 0    | 16 | 2   | 4   | 0   | 0   | 23                 |
| 02  | WALKER, Tevonn                                       | Я  | 3-9        | 0-3                | 4-4    | - 1 | 3             | 4   | 2    | 10 | 3   | 2   | 0   | 2   | 17                 |
| 01  | NICKERSON, E. Victor                                 |    | 0-1        | 0-0                | 4-6    | -1  | 2             | 3   | 2    | 4  | - 1 | 0   | 0   | - 1 | 13                 |
| 03  | JOSEPH, Max  |    | 0-0        | 0-0                | 0-0    | 0   | 0             | 0   | 0    | 0  | 0   | 0   | 0   | 0   | 2                  |
| 05  | WALKER, Darien                                       |    | 2-9        | 0-4                | 0-0    | 0   | 2             | 2   | 2    | 4  | 2   | - 1 | 0   | - 1 | 18                 |
| 11  | HAMMINK, Shane                                       |    | 5-8        | 0-2                | 4-5    | 2   | 0             | 2   | 0    | 14 | - 1 | 0   | 1   | 0   | 21                 |
| 15  | WILLIAMS, Lexus                                      |    | 0-0        | 0-0                | 0-0    | 0   | - 1           | - 1 | 0    | 0  | 0   | 0   | 0   | 0   | 2                  |
| 22  | DAVIDSON, Nick                                       |    | 0-0        | 0-0                | 0-0    | 0   | 0             | 0   | 0    | 0  | 0   | 0   | 0   | 0   | 2                  |
| 23  | ADEKOYA, Jubril                                      |    | 2-4        | 0-0                | 0-0    | 0   | - 1           | - 1 | 3    | 4  | 1   | 3   | 2   | - 1 | 25                 |
| 30  | LEVINGSTON SIMON, C.                                 |    | 0-0        | 0-0                | 0-0    | 0   | 0             | 0   | 1    | 0  | 0   | 0   | 0   | 0   | 2                  |
|     | Team   |    |            |                    |        | 1   | 3             | 4   |      |    |     |     |     |     |                    |
|     | Totals   |    | 23-57      | 7-22               | 18-23  | 15  | 28            | 43  | 17   | 71 | 14  | 12  | 5   | 7   | 200                |
|     | G % 1st Half: 9-24 37.5%<br>G % 1st Half: 4-11 36.4% |    |            | 4-33 42<br>-11 27: |        | me: | 23-57<br>7-22 | 3   | 0.4% |    |     |     |     |     | Deadbal<br>Rebound |
|     | FT % 1st Half: 12-14 85.7%                           | 2r | nd half: 6 | 3-9 66.            | 7% Ga  | me: | 18-23         | 7   | 8.3% |    |     |     |     |     | 5,1                |

### Northern Kentucky 46 • 7-12, 3-5 HL

| Northern Kentucky 46 • 7-12, 3-5 HL |  |   |        |                     |        |     |       |     |              |    |     |     |     |     |                      |
|-------------------------------------|--|---|--------|---------------------|--------|-----|-------|-----|--------------|----|-----|-----|-----|-----|----------------------|
|                                     |  |   | Total  | 3-Ptr               |        | Re  | boun  | ds  |              |    |     |     |     |     |                      |
| **                                  | Player   |   | FG-FGA | FG-FGA              | FT-FTA | Off | Def   | Tot | PF           | TP | Α   | TO  | Blk | Stl | Min                  |
| 01                                  | GARNETT, Jordan  | f | 0-4    | 0-0                 | 3-4    | 0   | 3     | 3   | 2            | 3  | 0   | - 1 | 0   | - 1 | 19                   |
| 21                                  | BILLUPS, Jalen   | f | 7-15   | 0-0                 | 3-3    | 4   | 4     | 8   | 1            | 17 | - 1 | 4   | 1   | - 1 | 25                   |
| 03                                  | WHITE, Tyler   | g | 1-8    | 1-7                 | 1-2    | 0   | 2     | 2   | 1            | 4  | 2   | 2   | 0   | 0   | 31                   |
| 11                                  | HOLLAND II, Lavone                                     | g | 4-9    | 2-3                 | 0-1    | 0   | 0     | 0   | 3            | 10 | 2   | 2   | 0   | - 1 | 26                   |
| 25                                  | MURRAY, Cole   | g | 0-1    | 0-1                 | 0-0    | 0   | 4     | 4   | 2            | 0  | - 1 | 0   | 1   | 0   | 22                   |
| 13                                  | GILLIS, Brennan  |   | 0-1    | 0-1                 | 2-2    | 1   | 0     | - 1 | 1            | 2  | - 1 | - 1 | 0   | 0   | 9                    |
| 20                                  | GIESLER, Jake  |   | 0-1    | 0-0                 | 0-0    | - 1 | - 1   | 2   | 2            | 0  | 0   | 0   | 0   | 0   | 10                   |
| 22                                  | ROSENWINKEL, Matt                                      |   | 0-1    | 0-1                 | 0-0    | 0   | 0     | 0   | 1            | 0  | 0   | 0   | 0   | 0   | 12                   |
| 23                                  | JOHNSON, Todd  |   | 0-0    | 0-0                 | 0-0    | 0   | 0     | 0   | 1            | 0  | 0   | - 1 | 0   | - 1 | 9                    |
| 34                                  | MCDONALD, Drew   |   | 2-9    | 0-0                 | 3-4    | 3   | 3     | 6   | 1            | 7  | 2   | 3   | 0   | 0   | 26                   |
| 44                                  | DANOS, Dean  |   | 1-2    | 1-2                 | 0-0    | 0   | - 1   | - 1 | 2            | 3  | 0   | 0   | 0   | 0   | 11                   |
|                                     | Team   |   |        |                     |        | 0   | 0     | 0   |              |    |     | - 1 |     |     |                      |
|                                     | Totals   |   | 15-51  | 4-15                | 12-16  | 9   | 18    | 27  | 17           | 46 | 9   | 15  | 2   | 4   | 200                  |
|                                     | FG % 1st Half: 9-31 29.0%<br>FG % 1st Half: 3-11 27.3% |   |        | -20 30.1<br>-4 25.1 |        |     | 15-51 |     | 9.4%<br>6.7% |    |     |     |     |     | Deadball<br>Rebounds |
| 3                                   | FT % 1st Half: 1-3 33.3%                               |   |        | -13 84.0            |        |     | 12-16 |     | 5.0%         |    |     |     |     |     | 2,1                  |

| /alparaiso 34 37 <b>71</b> |
|----------------------------|
| forthern Kentucky 22 24 46 |

| oints | Paint | T/O       | Chance                  | Break | Bench |  |
|-------|-------|-----------|-------------------------|-------|-------|--|
| ALPO  | 28    | 18        | 8                       | 6     | 26    |  |
| KU    | 18    | 6         | 8                       | 0     | 12    |  |
|       |       | re tied - | 1 time.<br>ped - 1 time |       |       |  |

## **Game #19** Monday, Jan. 18, 2016 Valpo 96, Youngstown State 65

Official Basketball Box Score -- Game Totals -- Final Statistics Valparaiso vs Youngstown State 01/18/16 7:02 p.m. at Beeghly Center - Youngstown, Ohio

#### Valparaiso 96 • 16-3, 6-0 HL

| 44  | Player               |   | FG-FGA | FG-FGA | FT-FTA | Off | Def | Tot | PF | TP | A   | TO  | Blk | Stl | Min |
|---|----------------------|---|--------|--------|--------|-----|-----|-----|----|----|-----|-----|-----|-----|-----|
| 10  | SKARA, David         | t | 2-6    | 0-2    | 0-0    | 4   | 2   | 6   | 2  | 4  | 3   | 0   | 0   | - 1 | 18  |
| 25  | PETERS, Alec         | f | 7-11   | 4-4    | 0-0    | 1   | 2   | 3   | 2  | 18 | 2   | 0   | 0   | 0   | 14  |
| 14  | FERNANDEZ, Vashil    | С | 4-7    | 0-0    | 2-2    | 6   | 6   | 12  | 3  | 10 | - 1 | 2   | 3   | 0   | 21  |
| 00  | CARTER, Keith        | g | 3-7    | 0-3    | 1-1    | 0   | 2   | 2   | 0  | 7  | 2   | - 1 | 0   | 0   | 18  |
| 02  | WALKER, Tevonn       | g | 2-9    | 0-4    | 0-0    | 4   | 5   | 9   | 1  | 4  | 3   | 0   | 0   | 3   | 18  |
| 01  | NICKERSON, E. Victor |   | 3-8    | 1-3    | 1-2    | 0   | 4   | 4   | 3  | 8  | 0   | - 1 | 0   | 0   | 23  |
| 03  | JOSEPH, Max          |   | 0-2    | 0-1    | 2-2    | 1   | 0   | - 1 | 2  | 2  | 2   | - 1 | 0   | - 1 | 12  |
| 05  | WALKER, Darien       |   | 6-9    | 4-5    | 2-2    | 1   | 2   | 3   | 2  | 18 | 1   | 0   | 0   | 0   | 21  |
| 11  | HAMMINK, Shane       |   | 1-2    | 0-1    | 4-4    | 0   | 2   | 2   | 1  | 6  | 0   | - 1 | 0   | - 1 | 16  |
| 15  | WILLIAMS, Lexus      |   | 1-4    | 0-2    | 0-0    | 1   | 2   | 3   | 3  | 2  | 0   | - 1 | 0   | 0   | 9   |
| 22  | DAVIDSON, Nick       |   | 1-2    | 1-2    | 2-2    | 0   | 0   | 0   | 0  | 5  | 0   | 0   | 0   | 0   | 8   |
| 23  | ADEKOYA, Jubril      |   | 4-5    | 0-0    | 4-4    | 1   | 0   | 1   | 1  | 12 | 0   | 2   | 0   | - 1 | 18  |
| 30  | LEVINGSTON SIMON, C. |   | 0-0    | 0-0    | 0-0    | 0   | -1  | - 1 | 0  | 0  | 0   | 0   | 0   | 0   | 4   |
|   | Team                 |   |        |        |        | 2   | 2   | 4   |    |    |     |     |     |     |     |
|   | Totals               |   | 34-72  | 10-27  | 18-19  | 21  | 30  | 51  | 20 | 96 | 14  | 9   | 3   | 7   | 200 |
| FG % 1st Half: 20-38 52.6% 2nd half: 14-34 41.2% Game: 34-72 47.2% Deadball |                      |   |        |        |        |     |     |     |    |    |     |     |     |     |     |

| Youngstown S    | tate 65 | • 7-13. 2 | 2-5 HL    |       |       |       |       |       |  |
|-----------------|---------|-----------|-----------|-------|-------|-------|-------|-------|--|
| FT % 1st Half:  | 5-5     | 100.0%    | 2nd half: | 13-14 | 92.9% | Game: | 18-19 | 94.7% |  |
| 3FG % 1st Half: | 7-15    | 46.7%     | 2nd half: | 3-12  | 25.0% | Game: | 10-27 | 37.0% |  |
| FG % 1st Half:  | 20-38   | 52.6%     | 2nd half: | 14-34 | 41.2% | Game: | 34-72 | 47.2% |  |

|    |  |    | Total      | 3-Ptr                             |        | Re  | boun                   | ds  |                      |    |   |     |     |     |                          |
|----|--|----|------------|-----------------------------------|--------|-----|------------------------|-----|----------------------|----|---|-----|-----|-----|--------------------------|
| 44 | Player   |    | FG-FGA     | FG-FGA                            | FT-FTA | Off | Def                    | Tot | PF                   | TP | Α | TO  | Blk | Sti | Min                      |
| 00 | Donlan, Matt   | f  | 2-5        | 1-2                               | 0-0    | 0   | 2                      | 2   | 1                    | 5  | 2 | - 1 | 0   | 0   | 28                       |
| 32 | Kaufman, Jorden  | О  | 0-4        | 0-0                               | 0-0    | 2   | 0                      | 2   | 4                    | 0  | 1 | 2   | 0   | 0   | 10                       |
| 23 | Santiago, Francisco  | 9  | 3-8        | 0-1                               | 0-0    | 0   | - 1                    | - 1 | 0                    | 6  | 2 | - 1 | 0   | 0   | 29                       |
| 24 | Morse, Cameron   | 9  | 10-16      | 2-5                               | 1-1    | 0   | - 1                    | - 1 | 0                    | 23 | 1 | 2   | 0   | 0   | 37                       |
| 25 | Andrews, Jordan  | g  | 4-10       | 2-4                               | 2-5    | 1   | - 1                    | 2   | 4                    | 12 | 0 | - 1 | 0   | 0   | 30                       |
| 02 | Haygood, Devin   |    | 0-1        | 0-0                               | 2-2    | 0   | - 1                    | - 1 | 4                    | 2  | 0 | 0   | 1   | -1  | 9                        |
| 10 | Strollo, Ryan  |    | 0-0        | 0-0                               | 0-0    | 0   | 0                      | 0   | 0                    | 0  | 0 | 0   | 0   | 0   | 3                        |
| 11 | Davis, Latin   |    | 2-4        | 1-2                               | 1-1    | 0   | 2                      | 2   | 1                    | 6  | 0 | - 1 | 0   | 0   | 11                       |
| 15 | Frantz, Brett  |    | 0-5        | 0-5                               | 0-0    | 0   | 2                      | 2   | 2                    | 0  | 2 | - 1 | 0   | 2   | 22                       |
| 33 | Nickels, Bryce   |    | 3-5        | 0-0                               | 5-8    | - 1 | 4                      | 5   | 1                    | 11 | 0 | 0   | 1   | 0   | 21                       |
|    | Team   |    |            |                                   |        | 0   | 2                      | 2   |                      |    |   |     |     |     |                          |
|    | Totals   |    | 24-58      | 6-19                              | 11-17  | 4   | 16                     | 20  | 17                   | 65 | 8 | 9   | 2   | 3   | 200                      |
| 3  | FG % 1st Half: 11-28 39.3%<br>FG % 1st Half: 2-9 22.2%<br>FT % 1st Half: 4-7 57.1% | 21 | nd half: 4 | 1-30 43.:<br>-10 40.:<br>-10 70.: | 0% Gar | ne: | 24-58<br>6-19<br>11-17 | 3   | 1.4%<br>1.6%<br>4.7% |    |   |     |     |     | Deadba<br>Sebound<br>5,1 |

| Officials: Joe DeRosa,  | Kipp Kissinger, Brooks | Wells         |
|-------------------------|------------------------|---------------|
| Technical fouls: Valpar | raiso-None, Youngstow  | n State-None. |

| Score by periods | 1st | 2nd | Total |
|------------------|-----|-----|-------|
| Valparaiso       | 52  | 44  | 96    |
| Youngstown State | 28  | 37  | 65    |

| Points<br>VALPO<br>YSU | In<br>Paint<br>40<br>30 | Off<br>T/O<br>14<br>9 | 2nd<br>Chance<br>23<br>3 | Fast<br>Break<br>8<br>9 | Benci<br>53<br>19 |
|------------------------|-------------------------|-----------------------|--------------------------|-------------------------|-------------------|
|                        |                         |                       | 0 times.<br>ged - 0 time | s.                      |                   |

### **Game #22** Thursday, Jan. 28, 2016 Valpo 77, Cleveland State 52

Official Basketball Box Score – Game Totals – Final Statistics Cleveland State vs Valparaiso 01/28/16 7:00 p.m. at Valparaiso, Ind. (ARC)

Cleveland State 52 • 7-15 (2-7)

Total 3-Ptr

|    |                      | Lotai  | 3-Ptr  |        |     | boun |     |    |    |     |     |     |     |  |
|----|----------------------|--------|--------|--------|-----|------|-----|----|----|-----|-----|-----|-----|--|
| 44 | Player               | FG-FGA | FG-FGA | FT-FTA | Off | Def  | Tot | PF | TP | Α   | TO  | Blk | Stl |  |
| 05 | BLOUNT, Jibri f      | 1-2    | 0-0    | 1-2    | - 1 | 2    | 3   | 3  | 3  | - 1 | 1   | - 1 | 0   |  |
| 33 | FLANNIGAN, Demonte f | 5-12   | 0-0    | 0-0    | 0   | - 1  | - 1 | 3  | 10 | 0   | - 1 | - 1 | 0   |  |
| 03 | EDWARDS, Rob g       | 4-8    | 1-3    | 4-7    | 0   | 0    | 0   | 4  | 13 | - 1 | 5   | 0   | 1   |  |
| 04 | CARPENTER, Kenny g   | 4-7    | 1-2    | 1-2    | 0   | 3    | 3   | 0  | 10 | 2   | 2   | - 1 | 2   |  |
| 11 | HALES, Terrell g     | 0-1    | 0-0    | 0-2    | 0   | 3    | 3   | 1  | 0  | 0   | 3   | 0   | 2   |  |
| 00 | SLOAN, Derek         | 1-1    | 0-0    | 1-2    | 0   | 3    | 3   | 1  | 3  | 2   | 0   | - 1 | 0   |  |
| 13 | JANSSEN, Jonathan    | 0-0    | 0-0    | 0-0    | 0   | 0    | 0   | 0  | 0  | 0   | 0   | 0   | 0   |  |
| 21 | HASBARGEN, Tim       | 1-2    | 1-2    | 0-0    | 0   | 0    | 0   | 3  | 3  | 0   | - 1 | 0   | 0   |  |
| 31 | MAXWELL, Nelson      | 0-4    | 0-1    | 3-4    | - 1 | 0    | - 1 | 3  | 3  | 0   | 0   | 0   | 1   |  |
| 32 | SCALES, Aaron        | 0-1    | 0-0    | 2-2    | 0   | 0    | 0   | 2  | 2  | 0   | 0   | - 1 | 0   |  |
| 34 | ROGERS, Jeron        | 0-0    | 0-0    | 0-0    | 0   | 0    | 0   | 0  | 0  | 0   | - 1 | 0   | 0   |  |
|    |                      |        |        |        |     |      |     |    |    |     |     |     |     |  |

|   | Team           |      |       |    |         |    |          |       | 3   | 3     | 6  |      |    |   |    |   |   |          |  |
|---|----------------|------|-------|----|---------|----|----------|-------|-----|-------|----|------|----|---|----|---|---|----------|--|
|   | Totals         |      |       |    | 18-4    | 4  | 3-10     | 13-23 | 5   | 17    | 22 | 22   | 52 | 6 | 15 | 5 | 6 | 200      |  |
|   | FG % 1st Half: | 8-22 | 36.4% | 2n | d half: | 10 | -22 45.5 | 5% Ga | me: | 18-44 | 4  | 0.9% |    |   |    |   |   | Deadball |  |
| 3 | FG % 1st Half: | 1-4  | 25.0% | 2n | d half: | 2  | ·6 33.1  | 3% Ga | me: | 3-10  | 3  | 0.0% |    |   |    |   | R | ebounds  |  |
|   | FT % 1st Half: | 6-9  | 66.7% | 2n | d half: | 7- | 14 50.0  | 0% Ga | me: | 13-23 | 5  | 6.5% |    |   |    |   |   | 6        |  |

### Valparaiso 77 • 18-4 (8-1)

|    |   |   | Total  | 3-Ptr                |        | Re  | boun           | ds  |      |     |     |     |     |     |       |
|----|---|---|--------|----------------------|--------|-----|----------------|-----|------|-----|-----|-----|-----|-----|-------|
|    | Player  |   | FG-FGA | FG-FGA               | FT-FTA | Off | Def            | Tot | PF   | TP  | Α   | TO  | Blk | Stl | Mir   |
| 10 | SKARA, David  | f | 4-7    | 1-4                  | 1-2    | 3   | 0              | 3   | 1    | 10  | 2   | 5   | 0   | 0   | 20    |
| 25 | PETERS, Alec  | f | 7-12   | 4-8                  | 0-0    | 2   | 4              | 6   | 1    | 18  | 1   | 3   | 0   | 1   | 29    |
| 14 | FERNANDEZ, Vashil                                       | С | 4-6    | 0-0                  | 0-2    | 3   | 5              | 8   | 3    | 8   | 0   | 0   | 5   | 0   | 26    |
| 00 | CARTER, Keith   | 9 | 2-5    | 1-3                  | 2-2    | 0   | 5              | 5   | 0    | 7   | 7   | - 1 | 0   | 1   | 24    |
| 02 | WALKER, Tevonn  | я | 1-6    | 1-2                  | 0-0    | - 1 | 0              | - 1 | 5    | 3   | - 1 | - 1 | 0   | 0   | 16    |
| 01 | NICKERSON, E. Victor                                    |   | 0-1    | 0-0                  | 0-0    | 0   | 0              | 0   | 4    | 0   | 3   | 3   | - 1 | - 1 | 14    |
| 03 | JOSEPH, Max   |   | 0-0    | 0-0                  | 1-2    | - 1 | - 1            | 2   | - 1  | - 1 | 0   | 0   | 0   | 1   |       |
| 05 | WALKER, Darien  |   | 3-7    | 1-3                  | 0-0    | - 1 | 3              | - 4 | - 1  | 7   | - 1 | 0   | 0   | 0   | 19    |
| 11 | HAMMINK, Shane  |   | 4-6    | 2-2                  | 0-0    | 0   | 2              | 2   | - 1  | 10  | 3   | - 1 | 0   | 1   | 20    |
| 15 | WILLIAMS, Lexus   |   | 1-2    | 0-1                  | 0-0    | 0   | 0              | 0   | 0    | 2   | 0   | 0   | 0   | 0   | 4     |
| 22 | DAVIDSON, Nick  |   | 0-0    | 0-0                  | 2-2    | 0   | 0              | 0   | 0    | 2   | 0   | 0   | 0   | 0   | 3     |
| 23 | ADEKOYA, Jubril   |   | 2-5    | 1-1                  | 2-4    | 2   | 3              | 5   | - 1  | 7   | - 1 | 0   | 0   | - 1 | 18    |
| 30 | LEVINGSTON SIMON, C.                                    |   | 1-1    | 0-0                  | 0-0    | 0   | 0              | 0   | - 1  | 2   | 0   | 0   | 0   | 0   | - 2   |
|    | Team  |   |        |                      |        | 3   | 2              | 5   |      |     |     |     |     |     |       |
|    | Totals  |   | 29-58  | 11-24                | 8-14   | 16  | 25             | 41  | 19   | 77  | 19  | 14  | 6   | 6   | 200   |
|    | FG % 1st Half: 14-30 46.7%<br>FG % 1st Half: 6-13 46.2% |   |        | -28 53.6<br>-11 45.5 |        |     | 29-58<br>11-24 |     | 0.0% |     |     |     |     |     | Deadb |

| Score by periods | 1st | 2nd | Total |             |
|------------------|-----|-----|-------|-------------|
| Cleveland State  | 23  | 29  | 52    | Points      |
| Valparaiso       | 36  | 41  | 77    | CSU<br>VALP |

# Total 3-Ptr Rebounds FG-FGA FG-FGA FT-FTA Off De Tot PF 3-9 0-0 0-2 1 2 3 2 0-2 0-1 0-0 0 3 3 0 3-6 3-5 0-0 1 3 4 3 4-6 2-3 2-3 0 4 4 4 3-8 1-3 14-16 0 8 8 4 3-8 0-1 1-4 0 1 1 3 6-10 2-4 4-4 1 5 6 1 0-0 0-0 0-0 0 0 0 0 Player KARENA, Michael HUGHES, Mark BENZINGER, Grant ALSTORK, Mark THOMASSON, Joe MINNIS, Biggie YOHO, JT MORTENSEN, Daniel Team 22-49 8-17 21-29 4 27 31 17 4 200 FG % 1st Half: 8-26 30.8% 2nd half: 14-23 60.9% Game: 22-49 44.9% 3FG % 1st Half: 3-9 33.3% 2nd half: 5-8 62.5% Game: 8-17 47.1% FT % 1st Half: 3-7 42.9% 2nd half: 18-22 81.8% Game: 21-29 72.4%

### **Game #23** Saturday, Jan. 30, 2016 Valpo 97, Youngstown State 68

Official Basketball Box Score -- Game Totals -- Final Statistics Youngstown State vs Valparaiso 01/30/16 7:00 p.m. at Valparaiso, Ind. (ARC)

| 0.0 | Player  |    | FG-FGA    | FG-FGA                          | FT-FTA | Off | Def                    | Tot | PF                   | TP | A   | TO | Blk | Stl | Min                       |
|-----|---|----|-----------|---------------------------------|--------|-----|------------------------|-----|----------------------|----|-----|----|-----|-----|---------------------------|
| 00  | Donlan, Matt  | f  | 2-7       | 2-5                             | 6-6    | 0   | 2                      | 2   | 2                    | 12 | 1   | 0  | 0   | -1  | 34                        |
| 32  | Kaufman, Jorden   | С  | 2-5       | 0-0                             | 2-3    | 1   | 2                      | 3   | 4                    | 6  | 0   | 0  | - 1 | 0   | 15                        |
| 12  | Morse, Cameron  | 9  | 8-15      | 2-5                             | 9-10   | 0   | 3                      | 3   | 0                    | 27 | 2   | 2  | 0   | 0   | 36                        |
| 23  | Santiago, Francisco   | 9  | 2-3       | 0-1                             | 0-2    | 0   | 0                      | 0   | 3                    | 4  | 0   | 2  | 0   | 0   | 16                        |
| 25  | Andrews, Jordan   | g  | 1-7       | 1-4                             | 4-4    | 1   | 5                      | 6   | 4                    | 7  | - 1 | 2  | 0   | 0   | 23                        |
| 02  | Haygood, Devin  |    | 0-0       | 0-0                             | 2-4    | 0   | 0                      | 0   | 2                    | 2  | 0   | 0  | 0   | 0   | 6                         |
| 10  | Strollo, Ryan   |    | 1-1       | 1-1                             | 0-0    | 0   | 0                      | 0   | 0                    | 3  | 0   | 0  | 0   | 0   | 3                         |
| 11  | Davis, Latin  |    | 1-6       | 0-1                             | 0-0    | 2   | 1                      | 3   | 2                    | 2  | 3   | 0  | 0   | - 1 | 27                        |
| 14  | Warford, Tyler  |    | 0-0       | 0-0                             | 0-0    | 0   | 0                      | 0   | 0                    | 0  | 0   | 0  | 0   | 0   | 2                         |
| 15  | Frantz, Brett   |    | 0-2       | 0-2                             | 3-4    | 0   | 1                      | -1  | 1                    | 3  | 0   | 2  | 0   | - 1 | 15                        |
| 33  | Nickels, Bryce  |    | 1-8       | 0-0                             | 0-2    | 0   | 5                      | 5   | 3                    | 2  | - 1 | 0  | - 1 | 0   | 23                        |
|     | Team  |    |           |                                 |        | 1   | 2                      | 3   |                      |    |     |    |     |     |                           |
|     | Totals  |    | 18-54     | 6-19                            | 26-35  | 5   | 21                     | 26  | 21                   | 68 | 8   | 8  | 2   | 3   | 200                       |
|     | FG % 1st Half: 8-27 29.6%<br>3FG % 1st Half: 4-11 36.4%<br>FT % 1st Half: 12-14 85.7% | 2r | d half: 2 | 1-27 37.<br>1-8 25.<br>1-21 66. | 0% Ga  | me: | 18-54<br>6-19<br>26-35 | 3   | 3.3%<br>1.6%<br>4.3% |    |     |    |     |     | Deadball<br>Sebounds<br>3 |

### Valparaiso 97 • 19-4 (9-1)

| Va  | Iparaiso 97 • 19-4 (9-1) |   |        |        |        |     |      |      |    |    |     |     |     |     |     |
|-----|--------------------------|---|--------|--------|--------|-----|------|------|----|----|-----|-----|-----|-----|-----|
|     |                          |   | Total  | 3-Ptr  |        | Re  | boun | ds . |    |    |     |     |     |     |     |
| 0.0 | Player                   |   | FG-FGA | FG-FGA | FT-FTA | Off | Def  | Tot  | PF | TP | Α   | TO  | Blk | Stl | Min |
| 10  | SKARA, David             | f | 1-6    | 0-1    | 1-1    | - 1 | 3    | 4    | 5  | 3  | 3   | - 1 | 0   | - 1 | 17  |
| 25  | PETERS, Alec             | f | 7-10   | 1-3    | 3-3    | 3   | 4    | 7    | 3  | 18 | 0   | - 1 | 0   | - 1 | 21  |
| 14  | FERNANDEZ, Vashil        | С | 5-8    | 0-0    | 1-5    | 3   | 10   | 13   | 2  | 11 | 0   | 0   | 2   | 0   | 23  |
| 00  | CARTER, Keith            | g | 5-9    | 2-4    | 1-1    | 0   | 4    | 4    | 2  | 13 | 3   | 0   | 0   | 0   | 19  |
| 02  | WALKER, Tevonn           | g | 3-5    | 0-1    | 1-2    | 0   | 4    | 4    | 3  | 7  | 3   | 0   | 0   | -1  | 22  |
| 01  | NICKERSON, E. Victor     |   | 1-2    | 0-0    | 0-0    | 0   | 2    | 2    | 2  | 2  | 5   | - 1 | 0   | - 1 | 13  |
| 03  | JOSEPH, Max              |   | 1-3    | 0-1    | 4-5    | 0   | 0    | 0    | 1  | 6  | 0   | - 1 | 0   | - 1 | 9   |
| 05  | WALKER, Darien           |   | 2-4    | 2-2    | 2-2    | 0   | 3    | 3    | 4  | 8  | - 1 | 4   | 0   | 0   | 24  |
| 11  | HAMMINK, Shane           |   | 2-4    | 0-0    | 4-4    | 0   | 0    | 0    | 1  | 8  | - 1 | - 1 | 0   | 0   | 18  |
| 15  | WILLIAMS, Lexus          |   | 0-1    | 0-0    | 0-0    | 0   | 0    | 0    | 0  | 0  | 0   | 0   | 0   | 0   | 5   |
| 22  | DAVIDSON, Nick           |   | 1-2    | 1-2    | 2-2    | 0   | 1    | 1    | 2  | 5  | 0   | - 1 | 0   | 0   | 4   |
| 23  | ADEKOYA, Jubril          |   | 6-8    | 3-4    | 1-1    | 2   | 2    | 4    | 1  | 16 | 2   | - 1 | 0   | 0   | 22  |
| 30  | LEVINGSTON SIMON, C.     |   | 0-0    | 0-0    | 0-0    | - 1 | 1    | 2    | 1  | 0  | - 1 | 0   | 0   | 0   | 3   |
|     | Team                     |   |        |        |        | 0   | 3    | 3    |    |    |     |     |     |     |     |
|     | Totals                   |   | 34-62  | 9-18   | 20-26  | 10  | 37   | 47   | 27 | 97 | 19  | 11  | 2   | 5   | 200 |
|     |                          |   |        |        |        |     |      |      |    |    |     |     |     |     |     |

Officials: Jeff Spedoske, Jeffrey Smith, Matt Morales Technical fouls: Youngstown State-None. Valparaiso-None

FG % 1st Half: 21-36 58.3% 2nd half: 13-26 50.0% Game: 34-62 54.8% 3FG % 1st Half: 4-8 50.0% 2nd half: 5-10 50.0% Game: 9-18 50.0% FT % 1st Half: 8-8 100.0% 2nd half: 12-18 66.7% Game: 20-26 76.9%

| Attendance: 4520 |     |     |       |
|------------------|-----|-----|-------|
| Score by periods | 1st | 2nd | Total |
| Youngstown State | 32  | 36  | 68    |
| Valparaiso       | 54  | 43  | 97    |

| Points<br>YSU<br>VALPO | In<br>Paint<br>16<br>48 | Off<br>T/O<br>11<br>4 | 2nd<br>Chance<br>5<br>15 | Fast<br>Break<br>7<br>12 | Bench<br>12<br>45 |
|------------------------|-------------------------|-----------------------|--------------------------|--------------------------|-------------------|
|                        | Sco                     | re tied -             | 0 times.                 |                          |                   |

Last FG - YSU 2nd-00:45, VALPO 2nd-02:39. Largest lead - YSU None, VALPO by 32 2nd-01:19. YSU led for 00:00. VALPO led for 38:50. Game was tied for 01:10.



# Men's Basketball Game Notes

**Contact: AARON LEAVITT** Aaron.Leavitt@valpo.edu

Office: 219.464.6953 Cell: 219.476.6680 www.valpoathletics.com Valpo Sports Media Relations Athletics-Recreation Center 1009 Union Street Valparaiso IN 46383

### **Game #24** Saturday, Feb. 6, 2016 **Valpo 73, UIC 55**

Official Basketball Box Score -- Game Totals -- Final Statistics Valparaiso vs UIC 02/06/16 3:05 p.m. at Chicago, III. (UIC Pavilion)

### Valparaiso 73 • 20-4(10-1 HL)

|    |                            |    | rotai     | 3-Ptr   |        | Re  | boun  | as . |      |    |    |     |     |     |              |
|----|----------------------------|----|-----------|---------|--------|-----|-------|------|------|----|----|-----|-----|-----|--------------|
| ** | Player                     |    | FG-FGA    | FG-FGA  | FT-FTA | Off | Def   | Tot  | PF   | TP | Α  | TO  | Blk | Stl | Min          |
| 10 | SKARA, David               | f  | 2-8       | 1-3     | 0-0    | 0   | 2     | 2    | 5    | 5  | 1  | -1  | 0   | 0   | 17           |
| 14 | FERNANDEZ, Vashil          | f  | 3-6       | 0-0     | 2-4    | 5   | 4     | 9    | 4    | 8  | 0  | - 1 | 6   | 0   | 27           |
| 25 | PETERS, Alec               | f  | 5-12      | 2-6     | 3-4    | 3   | 4     | 7    | 1    | 15 | 0  | - 1 | 0   | - 1 | 32           |
| 0  | CARTER, Keith              | g  | 2-5       | 2-4     | 0-0    | 1   | - 1   | 2    | 5    | 6  | 8  | - 1 | 0   | 5   | 26           |
| 2  | WALKER, Tevonn             | g  | 3-8       | 0-3     | 2-5    | 2   | - 1   | 3    | 3    | 8  | 1  | 0   | 0   | 0   | 20           |
| 1  | NICKERSON, E. Victor       |    | 1-3       | 0-0     | 0-0    | 1   | - 1   | 2    | 1    | 2  | 3  | 2   | 0   | 0   | 11           |
| 11 | HAMMINK, Shane             |    | 2-5       | 0-2     | 2-2    | 0   | 4     | 4    | 0    | 6  | 3  | 2   | 0   | 0   | 23           |
| 23 | ADEKOYA, Jubril            |    | 5-9       | 1-2     | 0-0    | 1   | 5     | 6    | 5    | 11 | 2  | -1  | 0   | 1   | 19           |
| 3  | JOSEPH, Max                |    | 0-0       | 0-0     | 0-0    | 0   | 0     | 0    | 0    | 0  | 0  | 0   | 0   | 0   | 1            |
| 5  | WALKER, Darien             |    | 5-9       | 1-3     | 1-2    | 1   | 4     | 5    | 0    | 12 | 2  | - 1 | 0   | - 1 | 24           |
|    | Team                       |    |           |         |        | 6   | 2     | 8    |      |    |    | - 1 |     |     |              |
|    | Totals                     |    | 28-65     | 7-23    | 10-17  | 20  | 28    | 48   | 24   | 73 | 20 | 11  | 6   | 8   | 200          |
|    | FG % 1st Half: 16-38 42.1% |    |           | -27 44. |        |     | 28-65 |      | 3.1% |    |    |     |     |     | Deadball     |
| 3  | IFG % 1st Half: 6-18 33.3% |    |           | -5 20.0 |        |     | 7-23  |      | 0.4% |    |    |     |     | R   | ebounds<br>3 |
|    | FT % 1st Half: 3-7 42.9%   | 2r | d half: 7 | -10 70J | 0% Ga  | me: | 10-17 | - 5  | 8.8% |    |    |     |     |     | 3            |

#### UIC 55 • 3-19 (1-10HL)

|    |   |    | Total 3-Ptr Rebounds |                                   |        |     |                        |     |                      |    |   |     |     |     |                           |
|----|---|----|----------------------|-----------------------------------|--------|-----|------------------------|-----|----------------------|----|---|-----|-----|-----|---------------------------|
| ** | Player  |    | FG-FGA               | FG-FGA                            | FT-FTA | Off | Def                    | Tot | PF                   | TP | Α | TO  | Blk | Stl | Min                       |
| 10 | DIXSON, Dikembe   | f  | 7-23                 | 0-4                               | 4-8    | 3   | 4                      | 7   | 4                    | 18 | 0 | 2   | 0   | 2   | 39                        |
| 23 | YOUNG, Najeal   | f  | 1-6                  | 0-0                               | 2-2    | 3   | 3                      | 6   | 2                    | 4  | 1 | 0   | 0   | 2   | 35                        |
| 21 | ODIASE, Tai   | О  | 4-5                  | 0-0                               | 2-8    | 3   | - 1                    | 4   | 2                    | 10 | 0 | 2   | 2   | 0   | 27                        |
| 4  | WHITAKER, Lance   | g  | 1-5                  | 0-3                               | 1-4    | 0   | 4                      | 4   | 4                    | 3  | 5 | -1  | 0   | 0   | 38                        |
| 5  | KOLAWOLE, Michael   | Я  | 5-11                 | 1-5                               | 5-6    | 2   | - 1                    | 3   | 2                    | 16 | 0 | 3   | 0   | 0   | 31                        |
| 15 | TORRES, Julian  |    | 0-1                  | 0-0                               | 1-2    | - 1 | 0                      | - 1 | 3                    | 1  | 1 | 0   | - 1 | - 1 | 12                        |
| 34 | McGUIRE, Markese  |    | 1-4                  | 1-3                               | 0-0    | 0   | 0                      | 0   | 1                    | 3  | 1 | - 1 | 0   | 0   | 11                        |
| 40 | WIEGAND, Jake   |    | 0-3                  | 0-0                               | 0-2    | 1   | 2                      | 3   | 2                    | 0  | 0 | 2   | 0   | 0   | 7                         |
|    | Team  |    |                      |                                   |        | 7   | 6                      | 13  |                      |    |   |     |     |     |                           |
|    | Totals  |    | 19-58                | 2-15                              | 15-32  | 20  | 21                     | 41  | 20                   | 55 | 8 | 11  | 3   | 5   | 200                       |
| 3  | FG % 1st Half: 7-28 25.0%<br>FG % 1st Half: 0-8 0.0%<br>FT % 1st Half: 7-18 38.9% | 21 | nd half:             | 2-30 40.0<br>2-7 28.0<br>-14 57.0 | 5% Ga  | me: | 19-58<br>2-15<br>15-32 | - 1 | 2.8%<br>3.3%<br>6.9% |    |   |     |     |     | Deadball<br>Rebounds<br>8 |

| Score by periods | 1st | 2nd | Total    |
|------------------|-----|-----|----------|
| Valparaiso       | 41  | 32  | 73<br>55 |
| UIC              | 21  | 34  | 55       |



### **Game #25** Thursday, Feb. 11, 2016 Valpo 64, Northern Kentucky 52

Official Basketball Box Score – Game Totals – Final Statistics Northern Kentucky vs Valparaiso 02/11/16 7:00 p.m. at Valparaiso, Ind. (ARC)

| Northern Kentucky 52 • 9-15 (5-8) |   |    |            |                                |        |     |                       |      |                      |    |     |    |     |     |                             |
|-----------------------------------|---|----|------------|--------------------------------|--------|-----|-----------------------|------|----------------------|----|-----|----|-----|-----|-----------------------------|
|                                   |   |    | Total      | 3-Ptr                          |        |     | boun                  | ds . |                      |    |     |    |     |     |                             |
| **                                | Player  |    | FG-FGA     | FG-FGA                         | FT-FTA | Off | Def                   | Tot  | PF                   | TP | Α   | TO | Blk | Stl | Min                         |
| 01                                | GARNETT, Jordan   | f  | 3-5        | 1-1                            | 0-0    | 0   | 4                     | 4    | 0                    | 7  | - 1 | 0  | 0   | 1   | 23                          |
| 21                                | BILLUPS, Jalen  | f  | 1-8        | 0-0                            | 3-6    | 2   | 4                     | 6    | 2                    | 5  | - 1 | 2  | - 1 | 0   | 22                          |
| 03                                | WHITE, Tyler  | g  | 3-8        | 1-3                            | 0-0    | 0   | 0                     | 0    | 1                    | 7  | 3   | 5  | 0   | 2   | 30                          |
| 25                                | MURRAY, Cole  | 9  | 1-3        | 1-3                            | 0-0    | 0   | - 1                   | 1    | 0                    | 3  | - 1 | 0  | 0   | 0   | - 11                        |
| 44                                | DANOS, Dean   | я  | 2-3        | 2-2                            | 1-3    | 0   | - 1                   | - 1  | 3                    | 7  | - 1 | 3  | 0   | - 1 | 25                          |
| 04                                | COLE, Deontae   |    | 1-3        | 1-3                            | 0-0    | 0   | 2                     | 2    | 0                    | 3  | 0   | 0  | - 1 | 0   | 13                          |
| 13                                | GILLIS, Brennan   |    | 0-0        | 0-0                            | 0-0    | 0   | 0                     | 0    | 0                    | 0  | 0   | 2  | 0   | 0   | 8                           |
| 20                                | GIESLER, Jake   |    | 2-4        | 0-0                            | 0-1    | 1   | 0                     | 1    | 0                    | 4  | 0   | 0  | 0   | 0   | - 11                        |
| 22                                | ROSENWINKEL, Matt   |    | 0-0        | 0-0                            | 0-0    | 0   | 0                     | 0    | 0                    | 0  | 0   | 0  | 0   | 0   | 8                           |
| 23                                | JOHNSON, Todd   |    | 4-9        | 1-5                            | 0-0    | 1   | 3                     | 4    | 0                    | 9  | - 1 | 1  | - 1 | 0   | 19                          |
| 34                                | MCDONALD, Drew  |    | 3-6        | 1-2                            | 0-0    | 1   | 7                     | 8    | 1                    | 7  | 2   | 1  | 0   | 1   | 30                          |
|                                   | Team  |    |            |                                |        | 0   | - 1                   | 1    |                      |    |     | 1  |     |     |                             |
|                                   | Totals  |    | 20-49      | 8-19                           | 4-10   | 5   | 23                    | 28   | 7                    | 52 | 10  | 15 | 3   | 5   | 200                         |
|                                   | FG % 1st Half: 7-22 31.8%<br>3FG % 1st Half: 5-11 45.5%<br>FT % 1st Half: 1-3 33.3% | 21 | nd half: 3 | I-27 48.<br>I-8 37.<br>I-7 42. | 5% Gar | me: | 20-49<br>8-19<br>4-10 | 4    | 0.8%<br>2.1%<br>0.0% |    |     |    |     |     | Deadball<br>lebound:<br>3,2 |

|    |   |   |        | 1000 010             |        |       |                |     |              |    |     |    |     |     |                      |
|----|---|---|--------|----------------------|--------|-------|----------------|-----|--------------|----|-----|----|-----|-----|----------------------|
| ** | Player  |   | FG-FGA | FG-FGA               | FT-FTA | Off   | Def            | Tot | PF           | TP | A   | TO | Blk | Stl | Min                  |
| 10 | SKARA, David  | f | 1-5    | 1-3                  | 0-0    | 0     | 2              | 2   | 0            | 3  | 2   | 1  | 0   | 0   | 21                   |
| 25 | PETERS, Alec  | f | 3-11   | 1-4                  | 2-2    | 2     | 7              | 9   | 3            | 9  | 0   | 2  | 0   | - 1 | 29                   |
| 14 | FERNANDEZ, Vashil                                       | С | 0-4    | 0-0                  | 0-0    | 2     | 4              | 6   | 2            | 0  | 0   | 2  | 6   | 1   | 26                   |
| 00 | CARTER, Keith   | 9 | 6-10   | 4-6                  | 0-0    | 0     | - 1            | - 1 | 2            | 16 | -1  | 1  | 0   | -1  | 23                   |
| 02 | WALKER, Tevonn  | 9 | 2-4    | 1-3                  | 1-2    | 1     | 1              | 2   | 0            | 6  | 0   | 2  | 0   | 1   | 23                   |
| 01 |   |   | 1-5    | 0-1                  | 0-0    | 0     | - 1            | 1   | 4            | 2  | - 1 | 2  | 0   | 0   | 14                   |
| 05 | WALKER, Darien  |   | 5-12   | 2-4                  | 0-0    | 2     | 3              | 5   | 0            | 12 | 2   | 0  | 0   | 0   | 20                   |
| 11 | HAMMINK, Shane  |   | 5-6    | 2-3                  | 0-0    | 0     | - 1            | 1   | 0            | 12 | 5   | 2  | 0   | 0   | 23                   |
| 23 | ADEKOYA, Jubril   |   | 2-3    | 0-0                  | 0-0    | 3     | 5              | 8   | 3            | 4  | 5   | 2  | 0   | 4   | 21                   |
|    | Team  |   |        |                      |        | 1     | 1              | 2   |              |    |     |    |     |     |                      |
|    | Totals  |   | 25-60  | 11-24                | 3-4    | 11    | 26             | 37  | 14           | 64 | 16  | 14 | 6   | 8   | 200                  |
|    | FG % 1st Half: 15-31 48.4%<br>FG % 1st Half: 6-12 50.0% |   |        | -29 34.5<br>-12 41.3 |        | me: I | 25-60<br>11-24 |     | 1.7%<br>5.8% |    |     |    |     |     | Deadball<br>lebounds |

Officials: James Breeding, Michael Roberts, Bryan Anslinger Technical fouls: Northern Kentucky-None. Valparaiso-None. Attendance: 2312

| Score by periods  | 1st | 2nd | Total |
|-------------------|-----|-----|-------|
| Northern Kentucky | 20  | 32  | 52    |
| Valparaiso        | 38  | 26  | 64    |

# | In | Off | 2nd | Fast | Points | Paint | TiO | Chance | Break | Bench | NKU | 20 | 16 | 4 | 8 | 23 | VALPO | 26 | 16 | 14 | 8 | 30 |

## **Game #26** Saturday, Feb. 13, 2016 Wright State 61, Valpo 59

Official Basketball Box Score -- Game Totals -- Final Statistics Wright State vs Valparaiso 02/13/16 7:00 p.m. at Valparaiso, Ind. (ARC)

| Wright | State | 61 | • | 16-11 | (10-4) |
|--------|-------|----|---|-------|--------|
|        |       |    |   |       |        |

|    |  | Total 3-Ptr Rebounds |        |                     |        |            |               |     |              |    |     |     |     |     |         |
|----|--|----------------------|--------|---------------------|--------|------------|---------------|-----|--------------|----|-----|-----|-----|-----|---------|
| ** | Player   |                      | FG-FGA | FG-FGA              | FT-FTA | Off        | Def           | Tot | PF           | TP | Α   | TO  | Blk | Stl | Min     |
| 11 | YOHO, JT   | f                    | 4-8    | 1-3                 | 2-2    | 0          | 3             | 3   | 1            | 11 | 3   | 3   | 0   | 1   | 40-     |
| 14 | KARENA, Michael  | С                    | 3-8    | 0-0                 | 4-4    | 0          | 3             | 3   | 4            | 10 | 0   | 3   | 1   | 0   | 28      |
| 13 | BENZINGER, Grant                                       | g                    | 2-4    | 1-1                 | 0-0    | 0          | 3             | 3   | 4            | 5  | 0   | - 1 | 0   | 0   | 33      |
| 23 | ALSTORK, Mark  | g                    | 4-8    | 2-4                 | 2-6    | 0          | 7             | 7   | 3            | 12 | - 1 | 4   | 0   | -1  | 34      |
| 32 | THOMASSON, Joe   | g                    | 5-6    | 1-2                 | 3-4    | 1          | 2             | 3   | 5            | 14 | 4   | 2   | 0   | 0   | 35      |
| 03 | HUGHES, Mark   |                      | 0-1    | 0-0                 | 0-0    | 0          | 0             | 0   | 1            | 0  | 0   | 0   | 0   | -1  | 12      |
| 05 | MITCHELL, Justin                                       |                      | 0-1    | 0-0                 | 0-0    | 1          | 0             | 1   | 1            | 0  | 0   | 0   | 0   | 0   | 5       |
| 10 | MINNIS, Biggie   |                      | 4-9    | 1-1                 | 0-0    | 2          | 1             | 3   | 2            | 9  | - 1 | - 1 | 0   | -1  | 13      |
|    | Team   |                      |        |                     |        | 0          | 2             | 2   |              |    |     |     |     |     |         |
|    | Totals   |                      | 22-45  | 6-11                | 11-16  | 4          | 21            | 25  | 21           | 61 | 9   | 14  | 1   | 4   | 200     |
|    | FG % 1st Half: 12-23 52.2%<br>FG % 1st Half: 4-7 57.1% |                      |        | 1-22 45.<br>1-4 50. |        | me:<br>me: | 22-45<br>6-11 |     | 8.9%<br>4.5% |    |     |     |     |     | Deadbai |

#### Valparaiso 59 • 21-5 (11-2)

|    |                            |    | Total       | 3-Ptr   |        | Re  | boun  | ds  |      |    |     |     |     |     |          |
|----|----------------------------|----|-------------|---------|--------|-----|-------|-----|------|----|-----|-----|-----|-----|----------|
| ** | Player                     |    | FG-FGA      | FG-FGA  | FT-FTA | Off | Def   | Tot | PF   | TP | Α   | TO  | Blk | Stl | Min      |
| 10 | SKARA, David               | f  | 2-7         | 0-4     | 3-4    | 2   | 3     | 5   | 1    | 7  | 3   | 1   | 0   | - 1 | 26       |
| 25 | PETERS, Alec               | f  | 6-13        | 2-6     | 0-1    | 1   | 5     | 6   | 2    | 14 | 3   | 2   | 0   | 0   | 37       |
| 14 | FERNANDEZ, Vashil          | О  | 0-1         | 0-0     | 0-2    | 1   | 4     | 5   | 3    | 0  | 0   | 5   | 3   | 0   | 26       |
| 00 | CARTER, Keith              | 9  | 3-7         | 2-4     | 2-2    | 0   | 2     | 2   | 2    | 10 | 6   | 4   | 0   | 3   | 35       |
| 02 | WALKER, Tevonn             | 9  | 1-5         | 1-4     | 2-4    | 1   | 2     | 3   | 3    | 5  | - 1 | - 1 | - 1 | 0   | 26       |
| 01 | NICKERSON, E. Victor       |    | 0-1         | 0-1     | 0-0    | 1   | 0     | - 1 | 0    | 0  | 1   | 0   | 0   | 0   | 4        |
| 05 | WALKER, Darien             |    | 4-9         | 0-4     | 2-2    | 0   | 2     | 2   | 2    | 10 | 0   | 0   | 0   | 0   | 14       |
| 11 | HAMMINK, Shane             |    | 3-4         | 1-2     | 1-1    | 0   | 2     | 2   | 1    | 8  | 2   | 2   | 0   | 0   | 15       |
| 23 | ADEKOYA, Jubril            |    | 1-1         | 1-1     | 2-2    | 1   | 0     | - 1 | 3    | 5  | 0   | 0   | 0   | 3   | 17       |
|    | Team                       |    |             |         |        | 4   | 0     | 4   | 1    |    |     |     |     |     |          |
|    | Totals                     |    | 20-48       | 7-26    | 12-18  | 11  | 20    | 31  | 18   | 59 | 16  | 15  | 4   | 7   | 200      |
|    | FG % 1st Half: 10-23 43.5% | 21 | nd half: 10 | 1-25 40 | 0% Ga  | me: | 20-48 | 4   | 1.7% |    |     |     |     |     | Deadball |
| 3  | FG % 1st Half: 2-9 22.2%   |    | nd half: 5  | -17 29  |        |     | 7-26  |     | 6.9% |    |     |     |     | F   | Rebounds |
|    |                            |    |             |         |        |     |       |     |      |    |     |     |     |     |          |

| Sc  | core by periods   | 1st    | 2nd | Total |               | In       | Off       | 2nd                       | Fast  |      |
|-----|---|--------|-----|-------|---------------|----------|-----------|---------------------------|-------|------|
| W   | right State   | 33     | 28  | 61    | Points<br>WSU | Paint    | T/O<br>19 | Chance                    | Break | Beno |
| ٧a  | alparaiso   | 24     | 35  | 59    | VALPO         | 26<br>22 | 6         | 17                        | 0     | 23   |
| Lar | st FG - WSU 2nd-00:01, VALPO 2nd-<br>gest lead - WSU by 11 1st-01:33, VA<br>5U led for 14:27. VALPO led for 19:03 | LPO by |     |       |               |          |           | 10 times.<br>ged - 7 time | s.    |      |

### 2015-2016 Valparaiso Men's Basketball Valparaiso Combined Team Statistics (as of Feb 15, 2016) All games

| RECORD:        | OVERALL | HOME | AWAY | NEUTRAL |
|----------------|---------|------|------|---------|
| ALL GAMES      | 21-5    | 12-1 | 9-4  | 0-0     |
| CONFERENCE     | 11-2    | 6-1  | 5-1  | 0-0     |
| NON-CONFERENCE | 10-3    | 6-0  | 4-3  | 0-0     |

|    |                      |       |      |      | Total    |      | 3-Poir  | nt   | F-Thro  | w    |     | Rebou | ınds |      |     |    |     |     |     |     |      |      |
|----|----------------------|-------|------|------|----------|------|---------|------|---------|------|-----|-------|------|------|-----|----|-----|-----|-----|-----|------|------|
| ## | Player               | gp-gs | min  | avg  | fg-fga   | fg%  | 3fg-fga | 3fg% | ft-fta  | ft%  | off | def   | tot  | avg  | pf  | dq | a   | to  | blk | stl | pts  | avg  |
| 25 | PETERS, Alec         | 26-26 | 784  | 30.2 | 143-293  | .488 | 61-138  | .442 | 85-100  | .850 | 60  | 142   | 202  | 7.8  | 57  | 0  | 28  | 40  | 7   | 21  | 432  | 16.6 |
| 02 | WALKER, Tevonn       | 22-22 | 509  | 23.1 | 78-186   | .419 | 23-70   | .329 | 44-64   | .688 | 21  | 58    | 79   | 3.6  | 56  | 2  | 41  | 27  | 3   | 21  | 223  | 10.1 |
| 00 | CARTER, Keith        | 25-25 | 681  | 27.2 | 79-190   | .416 | 40-106  | .377 | 38-61   | .623 | 11  | 69    | 80   | 3.2  | 51  | 2  | 101 | 39  | 5   | 38  | 236  | 9.4  |
| 11 | HAMMINK, Shane       | 24-0  | 457  | 19.0 | 74-133   | .556 | 12-41   | .293 | 43-55   | .782 | 13  | 53    | 66   | 2.8  | 44  | 1  | 35  | 47  | 3   | 17  | 203  | 8.5  |
| 05 | WALKER, Darien       | 25-12 | 507  | 20.3 | 74-187   | .396 | 32-88   | .364 | 27-33   | .818 | 17  | 80    | 97   | 3.9  | 38  | 0  | 26  | 26  | 3   | 17  | 207  | 8.3  |
| 10 | SKARA, David         | 21-13 | 446  | 21.2 | 51-117   | .436 | 13-48   | .271 | 29-40   | .725 | 24  | 44    | 68   | 3.2  | 44  | 2  | 34  | 28  | 8   | 9   | 144  | 6.9  |
| 23 | ADEKOYA, Jubril      | 26-1  | 486  | 18.7 | 57-111   | .514 | 11-16   | .688 | 38-50   | .760 | 32  | 78    | 110  | 4.2  | 54  | 1  | 22  | 32  | 6   | 21  | 163  | 6.3  |
| 14 | FERNANDEZ, Vashil    | 25-25 | 626  | 25.0 | 62-122   | .508 | 0-0     | .000 | 21-49   | .429 | 76  | 122   | 198  | 7.9  | 76  | 3  | 11  | 34  | 72  | 14  | 145  | 5.8  |
| 01 | NICKERSON, E. Victor | 22-5  | 334  | 15.2 | 27-91    | .297 | 5-29    | .172 | 39-52   | .750 | 10  | 41    | 51   | 2.3  | 42  | 0  | 28  | 38  | 2   | 12  | 98   | 4.5  |
| 22 | DAVIDSON, Nick       | 11-0  | 74   | 6.7  | 7-18     | .389 | 2-8     | .250 | 13-14   | .929 | 1   | 4     | 5    | 0.5  | 6   | 0  | 6   | 1   | 0   | 3   | 29   | 2.6  |
| 15 | WILLIAMS, Lexus      | 11-0  | 88   | 8.0  | 9-28     | .321 | 3-17    | .176 | 3-5     | .600 | 3   | 6     | 9    | 8.0  | 7   | 0  | 6   | 3   | 0   | 6   | 24   | 2.2  |
| 03 | JOSEPH, Max          | 18-1  | 169  | 9.4  | 6-29     | .207 | 2-13    | .154 | 15-23   | .652 | 7   | 15    | 22   | 1.2  | 17  | 0  | 16  | 9   | 0   | 11  | 29   | 1.6  |
| 30 | LEVINGSTON SIMON,    | 9-0   | 39   | 4.3  | 4-6      | .667 | 0-0     | .000 | 0-0     | .000 | 5   | 7     | 12   | 1.3  | 11  | 1  | 2   | 1   | 0   | 0   | 8    | 0.9  |
|    | Team                 |       |      |      |          |      |         |      |         |      | 44  | 45    | 89   |      | 1   |    |     | 6   |     |     |      |      |
|    | Total                | 26    | 5200 |      | 671-1511 | .444 | 204-574 | .355 | 395-546 | .723 | 324 | 764   | 1088 | 41.8 | 504 | 12 | 356 | 331 | 109 | 190 | 1941 | 74.7 |
|    | Opponents            | 26    | 5200 |      | 530-1417 | .374 | 151-473 | .319 | 336-521 | .645 | 223 | 596   | 819  | 31.5 | 512 | -  | 262 | 348 | 91  | 137 | 1547 | 59.5 |

| TEAM STATISTICS        | VALPO    | OPP      |   | Date     | Opponent             |   | Score | Att. |
|------------------------|----------|----------|---|----------|----------------------|---|-------|------|
| SCORING                | 1941     | 1547     | _ | 11/13/15 | IPFW                 | W | 78-64 | 4117 |
| Points per game        | 74.7     | 59.5     |   | 11/15/15 | IONA                 | W | 83-58 | 2769 |
| Scoring margin         | +15.2    | -        |   | 11/17/15 | at Rhode Island      | W | 58-55 | 4881 |
| FIELD GOALS-ATT        | 671-1511 | 530-1417 |   | 11/18/15 | IU KOKOMO            | W | 78-40 | 1340 |
| Field goal pct         | .444     | .374     |   | 11/19/15 | TRINITY CHRISTIAN    | W | 89-42 | 1422 |
| 3 POINT FG-ATT         | 204-574  | 151-473  |   | 11-22-15 | at Oregon            | L | 67-73 | 5752 |
| 3-point FG pct         | .355     | .319     |   | 11/24/15 | at Oregon State      | W | 63-57 | 5235 |
| 3-pt FG made per game  | 7.8      | 5.8      |   | 11/28/15 | at Ball State        | L | 66-69 | 2447 |
| FREE THROWS-ATT        | 395-546  | 336-521  |   | 12/03/15 | BELMONT              | W | 61-57 | 3379 |
| Free throw pct         | .723     | .645     |   | 12/09/15 | at Indiana State     | W | 69-63 | 3621 |
| F-Throws made per game | 15.2     | 12.9     |   | 12/11/15 | at Chicago State     | W | 71-53 | 1733 |
| REBOUNDS               | 1088     | 819      |   | 12/19/15 | MISSOURI STATE       | W | 74-45 | 3458 |
| Rebounds per game      | 41.8     | 31.5     |   | 12/28/15 | at Belmont           | L | 81-85 | 3024 |
| Rebounding margin      | +10.3    | -        | * | 01/02/16 | UIC                  | W | 75-47 | 3773 |
| ASSISTS                | 356      | 262      | * | 01/08/16 | at Oakland           | W | 84-67 | 4110 |
| Assists per game       | 13.7     | 10.1     | * | 01/10/16 | at Detroit           | W | 92-74 | 1513 |
| TURNOVERS              | 331      | 348      | * | 01/14/16 | MILWAUKEE            | W | 68-56 | 2619 |
| Turnovers per game     | 12.7     | 13.4     | * | 01/16/16 | GREEN BAY            | W | 85-70 | 4939 |
| Turnover margin        | +0.7     | -        | * | 01/18/16 | at Youngstown State  | W | 96-65 | 1703 |
| Assist/turnover ratio  | 1.1      | 0.8      | * | 1/22/16  | at Wright State      | L | 62-73 | 5499 |
| STEALS                 | 190      | 137      | * | 01/24/16 | at Northern Kentucky | W | 71-46 | 2079 |
| Steals per game        | 7.3      | 5.3      | * | 01/28/16 | CLEVELAND STATE      | W | 77-52 | 2313 |
| BLOCKS                 | 109      | 91       | * | 01/30/16 | YOUNGSTOWN STATE     | W | 97-68 | 4520 |
| Blocks per game        | 4.2      | 3.5      | * | 02/06/16 | at UIC               | W | 73-55 | 4445 |
| ATTENDANCE             | 41948    | 46042    | * | 02/11/16 | NORTHERN KENTUCKY    | W | 64-52 | 2312 |
| Home games-Avg/Game    | 13-3227  | 13-3542  | * | 02/13/16 | WRIGHT STATE         | L | 59-61 | 4987 |
| Neutral site-Avg/Game  | -        | 0-0      |   |          |                      |   |       |      |
|                        |          |          |   |          |                      |   |       |      |

Score by Periods
 1st
 2nd
 Totals

 Valparaiso
 954
 987
 1941

 Opponents
 675
 872
 1547

<sup>\* -</sup> Conference game

## 2015-2016 Valparaiso Men's Basketball Valparaiso Combined Team Statistics (as of Feb 15, 2016) Conference games

| RECORD:        | OVERALL | HOME | AWAY | NEUTRAL |
|----------------|---------|------|------|---------|
| ALL GAMES      | 11-2    | 6-1  | 5-1  | 0-0     |
| CONFERENCE     | 11-2    | 6-1  | 5-1  | 0-0     |
| NON-CONFERENCE | 0-0     | 0-0  | 0-0  | 0-0     |

|    |                      |       |      |      | Total   |       | 3-Point |      | F-Throw Rebounds |       |     |     |     |      |     |    |     |     |     |     |      |      |
|----|----------------------|-------|------|------|---------|-------|---------|------|------------------|-------|-----|-----|-----|------|-----|----|-----|-----|-----|-----|------|------|
| ## | Player               | gp-gs | min  | avg  | fg-fga  | fg%   | 3fg-fga | 3fg% | ft-fta           | ft%   | off | def | tot | avg  | pf  | dq | a   | to  | blk | stl | pts  | avg  |
| 25 | PETERS, Alec         | 13-13 | 389  | 29.9 | 75-149  | .503  | 29-67   | .433 | 33-40            | .825  | 35  | 75  | 110 | 8.5  | 29  | 0  | 14  | 20  | 3   | 9   | 212  | 16.3 |
| 05 | WALKER, Darien       | 13-0  | 252  | 19.4 | 47-101  | .465  | 21-45   | .467 | 15-18            | .833  | 10  | 39  | 49  | 3.8  | 24  | 0  | 15  | 10  | 1   | 7   | 130  | 10.0 |
| 00 | CARTER, Keith        | 13-13 | 339  | 26.1 | 40-90   | .444  | 22-54   | .407 | 22-32            | .688  | 3   | 34  | 37  | 2.8  | 23  | 2  | 53  | 21  | 3   | 17  | 124  | 9.5  |
| 02 | WALKER, Tevonn       | 13-13 | 308  | 23.7 | 37-108  | .343  | 11-43   | .256 | 26-39            | .667  | 17  | 39  | 56  | 4.3  | 33  | 1  | 28  | 17  | 1   | 12  | 111  | 8.5  |
| 11 | HAMMINK, Shane       | 13-0  | 230  | 17.7 | 38-63   | .603  | 6-19    | .316 | 24-27            | .889  | 7   | 24  | 31  | 2.4  | 17  | 0  | 21  | 24  | 2   | 4   | 106  | 8.2  |
| 10 | SKARA, David         | 13-13 | 285  | 21.9 | 31-79   | .392  | 6-30    | .200 | 18-25            | .720  | 18  | 23  | 41  | 3.2  | 25  | 2  | 25  | 19  | 2   | 4   | 86   | 6.6  |
| 23 | ADEKOYA, Jubril      | 13-0  | 247  | 19.0 | 31-59   | .525  | 8-12    | .667 | 16-21            | .762  | 17  | 40  | 57  | 4.4  | 30  | 1  | 15  | 19  | 4   | 16  | 86   | 6.6  |
| 14 | FERNANDEZ, Vashil    | 13-13 | 329  | 25.3 | 36-67   | .537  | 0-0     | .000 | 13-28            | .464  | 52  | 72  | 124 | 9.5  | 40  | 1  | 5   | 20  | 46  | 5   | 85   | 6.5  |
| 01 | NICKERSON, E. Victor | 12-0  | 130  | 10.8 | 9-36    | .250  | 1-12    | .083 | 13-17            | .765  | 4   | 11  | 15  | 1.3  | 22  | 0  | 16  | 18  | 2   | 4   | 32   | 2.7  |
| 22 | DAVIDSON, Nick       | 5-0   | 19   | 3.8  | 2-4     | .500  | 2-4     | .500 | 6-6              | 1.000 | 0   | 1   | 1   | 0.2  | 2   | 0  | 0   | 1   | 0   | 0   | 12   | 2.4  |
| 03 | JOSEPH, Max          | 8-0   | 35   | 4.4  | 2-7     | .286  | 0-2     | .000 | 8-11             | .727  | 2   | 1   | 3   | 0.4  | 4   | 0  | 2   | 2   | 0   | 4   | 12   | 1.5  |
| 15 | WILLIAMS, Lexus      | 5-0   | 24   | 4.8  | 2-7     | .286  | 0-3     | .000 | 1-2              | .500  | 1   | 3   | 4   | 8.0  | 5   | 0  | 0   | 1   | 0   | 0   | 5    | 1.0  |
| 30 | LEVINGSTON SIMON,    | 5-0   | 13   | 2.6  | 1-1     | 1.000 | 0-0     | .000 | 0-0              | .000  | 1   | 2   | 3   | 0.6  | 3   | 0  | 1   | 0   | 0   | 0   | 2    | 0.4  |
|    | Team                 |       |      |      |         |       |         |      |                  |       | 22  | 23  | 45  |      | 1   |    |     | 4   |     |     |      |      |
|    | Total                | 13    | 2600 |      | 351-771 | .455  | 106-291 | .364 | 195-266          | .733  | 189 | 387 | 576 | 44.3 | 258 | 7  | 195 | 176 | 64  | 82  | 1003 | 77.2 |
|    | Opponents            | 13    | 2600 |      | 267-718 | .372  | 76-221  | .344 | 176-276          | .638  | 112 | 267 | 379 | 29.2 | 258 | -  | 119 | 157 | 33  | 60  | 786  | 60.5 |

| TEAM STATISTICS        | VALPO   | OPP     |
|------------------------|---------|---------|
| SCORING                | 1003    | 786     |
| Points per game        | 77.2    | 60.5    |
| Scoring margin         | +16.7   | -       |
| FIELD GOALS-ATT        | 351-771 | 267-718 |
| Field goal pct         | .455    | .372    |
| 3 POINT FG-ATT         | 106-291 | 76-221  |
| 3-point FG pct         | .364    | .344    |
| 3-pt FG made per game  | 8.2     | 5.8     |
| FREE THROWS-ATT        | 195-266 | 176-276 |
| Free throw pct         | .733    | .638    |
| F-Throws made per game | 15.0    | 13.5    |
| REBOUNDS               | 576     | 379     |
| Rebounds per game      | 44.3    | 29.2    |
| Rebounding margin      | +15.2   | -       |
| ASSISTS                | 195     | 119     |
| Assists per game       | 15.0    | 9.2     |
| TURNOVERŠ              | 176     | 157     |
| Turnovers per game     | 13.5    | 12.1    |
| Turnover margin        | -1.5    | -       |
| Assist/turnover ratio  | 1.1     | 0.8     |
| STEALS                 | 82      | 60      |
| Steals per game        | 6.3     | 4.6     |
| BLOCKS                 | 64      | 33      |
| Blocks per game        | 4.9     | 2.5     |
| ATTENDANČE             | 25463   | 19349   |
| Home games-Avg/Game    | 7-3638  | 6-3225  |
| Neutral site-Avg/Game  | -       | 0-0     |

| Score by Periods | 1st | 2nd | Totals |
|------------------|-----|-----|--------|
| Valparaiso       | 499 | 504 | 1003   |
| Opponents        | 342 | 444 | 786    |

|   | Date     | Opponent             |   | Score | Att. |
|---|----------|----------------------|---|-------|------|
| * | 01/02/16 | UIC                  | W | 75-47 | 3773 |
| * | 01/08/16 | at Oakland           | W | 84-67 | 4110 |
| * | 01/10/16 | at Detroit           | W | 92-74 | 1513 |
| * | 01/14/16 | MILWAUKEE            | W | 68-56 | 2619 |
| * | 01/16/16 | GREEN BAY            | W | 85-70 | 4939 |
| * | 01/18/16 | at Youngstown State  | W | 96-65 | 1703 |
| * | 1/22/16  | at Wright State      | L | 62-73 | 5499 |
| * | 01/24/16 | at Northern Kentucky | W | 71-46 | 2079 |
| * | 01/28/16 | CLEVELAND STATÉ      | W | 77-52 | 2313 |
| * | 01/30/16 | YOUNGSTOWN STATE     | W | 97-68 | 4520 |
| * | 02/06/16 | at UIC               | W | 73-55 | 4445 |
| * | 02/11/16 | NORTHERN KENTUCKY    | W | 64-52 | 2312 |
| * | 02/13/16 | WRIGHT STATE         | L | 59-61 | 4987 |
|   |          |                      |   |       |      |

<sup>\* -</sup> Conference game

### 2015-2016 Valparaiso Men's Basketball Valparaiso Team Game-by-Game (as of Feb 15, 2016) All games

### TEAM STATISTICS

|                      |          |       |   | Total    |      |         | Free thr | Free throws Rebounds |      |     |     |      |      |     |     |     |     |     |      |      |
|----------------------|----------|-------|---|----------|------|---------|----------|----------------------|------|-----|-----|------|------|-----|-----|-----|-----|-----|------|------|
| Opponent             | Date     | Score |   | fg-fga   | pct  | 3fg-fga | pct      | ft-fta               | pct  | off | def | tot  | avg  | pf  | a   | t/o | blk | stl | pts  | avg  |
| IPFW                 | 11/13/15 | 78-64 | W | 24-50    | .480 | 5-16    | .313     | 25-38                | .658 | 11  | 28  | 39   | 39.0 | 15  | 13  | 12  | 4   | 10  | 78   | 78.0 |
| IONA                 | 11/15/15 | 83-58 | W | 23-54    | .426 | 9-22    | .409     | 28-36                | .778 | 9   | 33  | 42   | 40.5 | 20  | 15  | 16  | 9   | 8   | 83   | 80.5 |
| at Rhode Island      | 11/17/15 | 58-55 | W | 22-54    | .407 | 3-11    | .273     | 11-13                | .846 | 9   | 32  | 41   | 40.7 | 19  | 6   | 17  | 4   | 8   | 58   | 73.0 |
| IU KOKOMO            | 11/18/15 | 78-40 | W | 28-55    | .509 | 7-21    | .333     | 15-23                | .652 | 9   | 32  | 41   | 40.8 | 15  | 17  | 7   | 1   | 10  | 78   | 74.2 |
| TRINITY CHRISTIAN    | 11/19/15 | 89-42 | W | 34-62    | .548 | 4-21    | .190     | 17-23                | .739 | 14  | 36  | 50   | 42.6 | 16  | 18  | 9   | 2   | 9   | 89   | 77.2 |
| at Oregon            | 11-22-15 | 67-73 | L | 26-60    | .433 | 10-32   | .313     | 5-6                  | .833 | 10  | 21  | 31   | 40.7 | 21  | 12  | 16  | 5   | 6   | 67   | 75.5 |
| at Oregon State      | 11/24/15 | 63-57 | W | 21-51    | .412 | 4-16    | .250     | 17-23                | .739 | 10  | 30  | 40   | 40.6 | 20  | 8   | 13  | 3   | 8   | 63   | 73.7 |
| at Ball State        | 11/28/15 | 66-69 | L | 23-57    | .404 | 7-20    | .350     | 13-21                | .619 | 9   | 23  | 32   | 39.5 | 22  | 14  | 7   | 1   | 5   | 66   | 72.8 |
| BELMONT              | 12/03/15 | 61-57 | W | 23-65    | .354 | 6-25    | .240     | 9-12                 | .750 | 12  | 26  | 38   | 39.3 | 20  | 8   | 10  | 2   | 6   | 61   | 71.4 |
| at Indiana State     | 12/09/15 | 69-63 | W | 19-49    | .388 | 8-21    | .381     | 23-32                | .719 | 8   | 31  | 39   | 39.3 | 19  | 8   | 11  | 3   | 9   | 69   | 71.2 |
| at Chicago State     | 12/11/15 | 71-53 | W | 23-56    | .411 | 14-27   | .519     | 11-15                | .733 | 8   | 27  | 35   | 38.9 | 16  | 18  | 13  | 4   | 12  | 71   | 71.2 |
| MISSOURI STATE       | 12/19/15 | 74-45 | W | 27-67    | .403 | 12-29   | .414     | 8-11                 | .727 | 17  | 31  | 48   | 39.7 | 18  | 15  | 12  | 3   | 9   | 74   | 71.4 |
| at Belmont           | 12/28/15 | 81-85 | L | 27-60    | .450 | 9-22    | .409     | 18-27                | .667 | 9   | 27  | 36   | 39.4 | 25  | 9   | 12  | 4   | 8   | 81   | 72.2 |
| UIC                  | 01/02/16 | 75-47 | W | 25-54    | .463 | 8-17    | .471     | 17-24                | .708 | 10  | 33  | 43   | 39.6 | 16  | 12  | 14  | 9   | 9   | 75   | 72.4 |
| at Oakland           | 01/08/16 | 84-67 | W | 28-57    | .491 | 9-20    | .450     | 19-24                | .792 | 14  | 35  | 49   | 40.3 | 18  | 18  | 17  | 6   | 3   | 84   | 73.1 |
| at Detroit           | 01/10/16 | 92-74 | W | 28-65    | .431 | 7-28    | .250     | 29-33                | .879 | 15  | 30  | 45   | 40.6 | 23  | 14  | 10  | 5   | 4   | 92   | 74.3 |
| MILWAUKEE            | 01/14/16 | 68-56 | W | 28-56    | .500 | 5-16    | .313     | 7-17                 | .412 | 18  | 29  | 47   | 40.9 | 16  | 9   | 14  | 4   | 6   | 68   | 73.9 |
| GREEN BAY            | 01/16/16 | 85-70 | W | 27-56    | .482 | 5-18    | .278     | 26-36                | .722 | 14  | 38  | 52   | 41.6 | 23  | 15  | 19  | 7   | 6   | 85   | 74.6 |
| at Youngstown State  | 01/18/16 | 96-65 | W | 34-72    | .472 | 10-27   | .370     | 18-19                | .947 | 21  | 30  | 51   | 42.1 | 20  | 14  | 9   | 3   | 7   | 96   | 75.7 |
| at Wright State      | 1/22/16  | 62-73 | L | 22-61    | .361 | 10-28   | .357     | 8-11                 | .727 | 14  | 28  | 42   | 42.0 | 23  | 9   | 16  | 1   | 6   | 62   | 75.0 |
| at Northern Kentucky | 01/24/16 | 71-46 | W | 23-57    | .404 | 7-22    | .318     | 18-23                | .783 | 15  | 28  | 43   | 42.1 | 17  | 14  | 12  | 5   | 7   | 71   | 74.8 |
| CLEVELAND STATE      | 01/28/16 | 77-52 | W | 29-58    | .500 | 11-24   | .458     | 8-14                 | .571 | 16  | 25  | 41   | 42.0 | 19  | 19  | 14  | 6   | 6   | 77   | 74.9 |
| YOUNGSTOWN STATE     | 01/30/16 | 97-68 | W | 34-62    | .548 | 9-18    | .500     | 20-26                | .769 | 10  | 37  | 47   | 42.3 | 27  | 19  | 11  | 2   | 5   | 97   | 75.9 |
| at UIC               | 02/06/16 | 73-55 | W | 28-65    | .431 | 7-23    | .304     | 10-17                | .588 | 20  | 28  | 48   | 42.5 | 24  | 20  | 11  | 6   | 8   | 73   | 75.8 |
| NORTHERN KENTUCKY    | 02/11/16 | 64-52 | W | 25-60    | .417 | 11-24   | .458     | 3-4                  | .750 | 11  | 26  | 37   | 42.3 | 14  | 16  | 14  | 6   | 8   | 64   | 75.3 |
| WRIGHT STATE         | 02/13/16 | 59-61 | L | 20-48    | .417 | 7-26    | .269     | 12-18                | .667 | 11  | 20  | 31   | 41.8 | 18  | 16  | 15  | 4   | 7   | 59   | 74.7 |
| Valparaiso           |          | 1941  |   | 671-1511 | .444 | 204-574 | .355     | 395-546              | .723 | 324 | 764 | 1088 | 41.8 | 504 | 356 | 331 | 109 | 190 | 1941 | 74.7 |
| Opponents            |          | 1547  |   | 530-1417 | .374 | 151-473 | .319     | 336-521              | .645 | 223 | 596 | 819  | 31.5 | 512 | 262 | 348 | 91  | 137 | 1547 | 59.5 |

Games played: 26 Points/game: 74.7 FG Pct: 44.4 3FG Pct: 35.5 FT Pct: 72.3 Rebounds/game: 41.8 Assists/game: 13.7 Turnovers/game: 12.7 Assist/turnover ratio: 1.1 Steals/game: 7.3 Blocks/game: 4.2

## 2015-2016 Valparaiso Men's Basketball Valparaiso Points-Rebounds-Assists (as of Feb 15, 2016) All games

|  |   |   |  | 00   | 01   | 02  | 3  | 05  | 10  | 11         |
|--|---|---|--|--|--|---|--|---|---|------------|
| Opponent   | Date  | Score   |  | CARTER,KEI   | NICKERSON,   | WALKER,TEV  | JOSEPH,MAX   | WALKER,DAR  | SKARA,DAVI  | HAMMINK,SH |
| IPFW   | 11/13/15  | 78-64   | W  | 10-1-4   | DNP  | 8-1-1   | 0-2-2  | 0-2-1   | 14-7-3  | 10-3-0     |
| IONA   | 11/15/15  | 83-58   | W  | 11-4-5   | 10-2-0   | 17-0-3  | 2-5-5  | 4-1-1   | 2-1-0   | 16-7-0     |
| at Rhode Island  | 11/17/15  | 58-55   | W  | 12-5-2   | 0-4-0  | 12-5-2  | 0-2-0  | 2-9-0   | DNP   | 2-3-1      |
| IU KOKOMO  | 11/18/15  | 78-40   | W  | DNP  | 4-9-1  | 5-0-0   | 6-7-5  | DNP   | DNP   | DNP        |
| TRINITY CHRISTIAN  | 11/19/15  | 89-42   | W  | 5-5-3  | 5-3-2  | 10-3-2  | 9-1-0  | 20-10-1   | DNP   | DNP        |
| at Oregon  | 11-22-15  | 67-73   | L  | 8-7-2  | 0-0-0  | 14-3-2  | 0-0-1  | 11-4-1  | DNP   | 10-3-4     |
| at Oregon State  | 11/24/15  | 63-57   | W  | 5-5-4  | 7-0-1  | 15-4-1  | DNP  | 0-0-0   | DNP   | 15-6-0     |
| at Ball State  | 11/28/15  | 66-69   | L  | 7-5-4  | 16-5-4   | DNP   | 0-1-0  | 4-8-1   | 0-0-1   | 2-1-1      |
| BELMONT  | 12/03/15  | 61-57   | W  | 14-4-1   | 9-6-2  | DNP   | DNP  | 4-3-1   | 7-5-0   | 5-2-0      |
| at Indiana State   | 12/09/15  | 69-63   | W  | 7-0-2  | 15-7-1   | DNP   | 0-0-0  | 12-3-0  | 12-1-1  | 4-3-2      |
| at Chicago State   | 12/11/15  | 71-53   | W  | 9-3-9  | 0-0-1  | DNP   | 0-0-1  | 12-3-4  | 6-4-2   | 7-4-1      |
| MISSOURI STATE   | 12/19/15  | 74-45   | W  | 8-1-7  | DNP  | 18-6-2  | 0-1-0  | 6-4-1   | 4-4-1   | 7-0-3      |
| at Belmont   | 12/28/15  | 81-85   | L  | 16-3-5   | DNP  | 13-1-0  | DNP  | 2-1-0   | 13-5-1  | 19-3-2     |
| UIC  | 01/02/16  | 75-47   | W  | 15-3-4   | DNP  | 2-6-5   | 3-0-0  | 11-1-1  | 9-2-0   | 13-0-1     |
| at Oakland   | 01/08/16  | 84-67   | W  | 9-2-6  | 2-0-0  | 24-7-2  | 0-0-0  | 8-7-2   | 9-2-6   | 4-3-0      |
| at Detroit   | 01/10/16  | 92-74   | W  | 7-1-7  | 2-0-0  | 21-3-2  | 0-0-0  | 7-0-0   | 10-5-1  | 2-5-2      |
| MILWAUKEE  | 01/14/16  | 68-56   | W  | 5-3-1  | 0-0-0  | 11-6-3  | DNP  | 6-3-1   | 8-3-1   | 9-4-0      |
| GREEN BAY  | 01/16/16  | 85-70   | W  | 8-2-4  | 4-1-1  | 2-3-2   | DNP  | 10-9-2  | 9-1-0   | 12-3-1     |
| at Youngstown State  | 01/18/16  | 96-65   | W  | 7-2-2  | 8-4-0  | 4-9-3   | 2-1-2  | 18-3-1  | 4-6-3   | 6-2-0      |
| at Wright State  | 1/22/16   | 62-73   | L  | 5-4-2  | 6-1-1  | 8-5-2   | DNP  | 17-5-0  | 6-2-0   | 2-3-2      |
| at Northern Kentucky   | 01/24/16  | 71-46   | W  | 16-6-2   | 4-3-1  | 10-4-3  | 0-0-0  | 4-2-2   | 3-4-3   | 14-2-1     |
| CLEVELAND STATÉ  | 01/28/16  | 77-52   | W  | 7-5-7  | 0-0-3  | 3-1-1   | 1-2-0  | 7-4-1   | 10-3-2  | 10-2-3     |
| YOUNGSTOWN STATE   | 01/30/16  | 97-68   | W  | 13-4-3   | 2-2-5  | 7-4-3   | 6-0-0  | 8-3-1   | 3-4-3   | 8-0-1      |
| at UIC   | 02/06/16  | 73-55   | W  | 6-2-8  | 2-2-3  | 8-3-1   | 0-0-0  | 12-5-2  | 5-2-1   | 6-4-3      |
| NORTHERN KENTUCKY  | 02/11/16  | 64-52   | W  | 16-1-1   | 2-1-1  | 6-2-0   | DNP  | 12-5-2  | 3-2-2   | 12-1-5     |
| WRIGHT STATE   | 02/13/16  | 59-61   | L  | 10-2-6   | 0-1-1  | 5-3-1   | DNP  | 10-2-0  | 7-5-3   | 8-2-2      |
|  | 02/10/10  | 37 01   |  | 10 2 0   | 0 1 1  | 001   | DIVI   | 10 2 0  | , 0 0   | 022        |
|  | 02/10/10  | 3701  |  |  |  |   |  |   |   | 022        |
|  |   |   | _  | 14   | 15   | 22  | 23   | 25  | 30  | 022        |
| Opponent   | Date  | Score   |  | 14<br>FERNANDEZ,   | 15<br>WILLIAMS,L   | 22<br>DAVIDSON,N  | 23<br>ADEKOYA,JU   | 25<br>PETERS,ALE  | 30<br>LEVINGSTON  |            |
| Opponent<br>IPFW   | <b>Date</b> 11/13/15  | Score 78-64   | W  | 14<br><u>FERNANDEZ,</u><br>4-3-1   | 15<br>WILLIAMS,L<br>0-0-0  | 22<br>DAVIDSON,N<br>0-0-0   | 23<br>ADEKOYA,JU<br>8-7-1  | 25<br>PETERS,ALE<br>24-7-0  | 30<br>LEVINGSTON<br>DNP   |            |
| Opponent<br>IPFW<br>IONA   | Date<br>11/13/15<br>11/15/15  | Score<br>78-64<br>83-58   | W  | 14<br>FERNANDEZ,<br>4-3-1<br>5-7-0   | 15<br>WILLIAMS,L<br>0-0-0<br>0-1-0   | 22<br>DAVIDSON,N<br>0-0-0<br>0-0-0  | 23<br>ADEKOYA,JU<br>8-7-1<br>4-4-0   | 25<br>PETERS,ALE<br>24-7-0<br>12-7-1  | 30<br>LEVINGSTON<br>DNP<br>DNP  |            |
| Opponent IPFW IONA at Rhode Island   | Date<br>11/13/15<br>11/15/15<br>11/17/15  | Score<br>78-64<br>83-58<br>58-55  | W<br>W<br>W  | 14<br>FERNANDEZ,<br>4-3-1<br>5-7-0<br>12-4-0   | 15<br>WILLIAMS,L<br>0-0-0<br>0-1-0<br>DNP  | 22<br>DAVIDSON,N<br>0-0-0<br>0-0-0<br>DNP   | 23<br>ADEKOYA,JU<br>8-7-1<br>4-4-0<br>4-0-0  | 25<br>PETERS,ALE<br>24-7-0<br>12-7-1<br>14-5-1  | 30<br>LEVINGSTON<br>DNP<br>DNP<br>DNP   |            |
| Opponent IPFW IONA at Rhode Island IU KOKOMO   | Date 11/13/15 11/15/15 11/17/15 11/18/15  | Score<br>78-64<br>83-58<br>58-55<br>78-40   | W<br>W<br>W  | 14<br>FERNANDEZ,<br>4-3-1<br>5-7-0<br>12-4-0<br>DNP  | 15<br>WILLIAMS,L<br>0-0-0<br>0-1-0<br>DNP<br>8-2-4   | 22<br>DAVIDSON,N<br>0-0-0<br>0-0-0<br>DNP<br>13-2-4   | 23<br>ADEKOYA,JU<br>8-7-1<br>4-4-0<br>4-0-0<br>20-8-1  | 25<br>PETERS,ALE<br>24-7-0<br>12-7-1<br>14-5-1<br>18-4-2  | 30<br>LEVINGSTON<br>DNP<br>DNP<br>DNP<br>4-4-0  |            |
| Opponent IPFW IONA at Rhode Island IU KOKOMO TRINITY CHRISTIAN   | Date 11/13/15 11/15/15 11/17/15 11/18/15 11/19/15   | Score<br>78-64<br>83-58<br>58-55<br>78-40<br>89-42  | W<br>W<br>W  | 14<br>FERNANDEZ,<br>4-3-1<br>5-7-0<br>12-4-0<br>DNP<br>11-10-2   | 15<br>WILLIAMS,L<br>0-0-0<br>0-1-0<br>DNP<br>8-2-4<br>9-2-2  | 22<br>DAVIDSON,N<br>0-0-0<br>0-0-0<br>DNP<br>13-2-4<br>2-1-1  | 23<br>ADEKOYA,JU<br>8-7-1<br>4-4-0<br>4-0-0<br>20-8-1<br>6-3-1   | 25<br>PETERS,ALE<br>24-7-0<br>12-7-1<br>14-5-1<br>18-4-2<br>10-6-3  | 30<br>LEVINGSTON<br>DNP<br>DNP<br>DNP<br>4-4-0<br>2-4-1   |            |
| Opponent IPFW IONA at Rhode Island IU KOKOMO TRINITY CHRISTIAN at Oregon   | Date 11/13/15 11/15/15 11/17/15 11/18/15 11/19/15 11-22-15  | Score<br>78-64<br>83-58<br>58-55<br>78-40<br>89-42<br>67-73   | W<br>W<br>W<br>W   | 14<br>FERNANDEZ,<br>4-3-1<br>5-7-0<br>12-4-0<br>DNP<br>11-10-2<br>2-7-0  | 15<br>WILLIAMS,L<br>0-0-0<br>0-1-0<br>DNP<br>8-2-4<br>9-2-2<br>DNP   | 22<br>DAVIDSON,N<br>0-0-0<br>0-0-0<br>DNP<br>13-2-4<br>2-1-1<br>DNP   | 23<br>ADEKOYA,JU<br>8-7-1<br>4-4-0<br>4-0-0<br>20-8-1<br>6-3-1<br>9-2-0  | 25<br>PETERS,ALE<br>24-7-0<br>12-7-1<br>14-5-1<br>18-4-2<br>10-6-3<br>13-3-2  | 30<br>LEVINGSTON<br>DNP<br>DNP<br>DNP<br>4-4-0<br>2-4-1<br>DNP  |            |
| Opponent IPFW IONA at Rhode Island IU KOKOMO TRINITY CHRISTIAN at Oregon at Oregon State   | Date 11/13/15 11/15/15 11/17/15 11/18/15 11/19/15 11-22-15 11/24/15   | Score<br>78-64<br>83-58<br>58-55<br>78-40<br>89-42<br>67-73<br>63-57  | W<br>W<br>W<br>W<br>L                                    | 14<br>FERNANDEZ,<br>4-3-1<br>5-7-0<br>12-4-0<br>DNP<br>11-10-2<br>2-7-0<br>4-4-1   | 15<br>WILLIAMS,L<br>0-0-0<br>0-1-0<br>DNP<br>8-2-4<br>9-2-2<br>DNP<br>DNP  | 22<br>DAVIDSON,N<br>0-0-0<br>0-0-0<br>DNP<br>13-2-4<br>2-1-1<br>DNP<br>DNP  | 23<br>ADEKOYA,JU<br>8-7-1<br>4-4-0<br>4-0-0<br>20-8-1<br>6-3-1<br>9-2-0<br>6-4-0   | 25<br>PETERS,ALE<br>24-7-0<br>12-7-1<br>14-5-1<br>18-4-2<br>10-6-3<br>13-3-2<br>11-12-1   | 30<br>LEVINGSTON<br>DNP<br>DNP<br>DNP<br>4-4-0<br>2-4-1<br>DNP<br>DNP   |            |
| Opponent IPFW IONA at Rhode Island IU KOKOMO TRINITY CHRISTIAN at Oregon at Oregon State at Ball State   | Date  11/13/15 11/15/15 11/17/15 11/18/15 11/19/15 11-22-15 11/24/15 11/28/15   | Score<br>78-64<br>83-58<br>58-55<br>78-40<br>89-42<br>67-73<br>63-57<br>66-69   | W<br>W<br>W<br>W<br>L                                    | 14<br>FERNANDEZ,<br>4-3-1<br>5-7-0<br>12-4-0<br>DNP<br>11-10-2<br>2-7-0<br>4-4-1<br>7-3-0  | 15<br>WILLIAMS,L<br>0-0-0<br>0-1-0<br>DNP<br>8-2-4<br>9-2-2<br>DNP<br>DNP<br>DNP   | 22<br>DAVIDSON,N<br>0-0-0<br>0-0-0<br>DNP<br>13-2-4<br>2-1-1<br>DNP<br>DNP<br>DNP   | 23<br>ADEKOYA,JU<br>8-7-1<br>4-4-0<br>4-0-0<br>20-8-1<br>6-3-1<br>9-2-0<br>6-4-0<br>2-3-2  | 25<br>PETERS,ALE<br>24-7-0<br>12-7-1<br>14-5-1<br>18-4-2<br>10-6-3<br>13-3-2<br>11-12-1<br>28-5-1   | 30<br>LEVINGSTON<br>DNP<br>DNP<br>DNP<br>4-4-0<br>2-4-1<br>DNP<br>DNP<br>DNP  |            |
| Opponent  IPFW IONA at Rhode Island IU KOKOMO TRINITY CHRISTIAN at Oregon at Oregon State at Ball State BELMONT  | Date  11/13/15 11/15/15 11/17/15 11/18/15 11/19/15 11-22-15 11/24/15 11/28/15 12/03/15  | Score  78-64 83-58 58-55 78-40 89-42 67-73 63-57 66-69 61-57  | W<br>W<br>W<br>W<br>L<br>W                               | 14<br>FERNANDEZ,<br>4-3-1<br>5-7-0<br>12-4-0<br>DNP<br>11-10-2<br>2-7-0<br>4-4-1<br>7-3-0<br>2-8-1   | 15<br>WILLIAMS,L<br>0-0-0<br>0-1-0<br>DNP<br>8-2-4<br>9-2-2<br>DNP<br>DNP<br>DNP<br>DNP  | 22<br>DAVIDSON,N<br>0-0-0<br>0-0-0<br>DNP<br>13-2-4<br>2-1-1<br>DNP<br>DNP<br>DNP<br>DNP  | 23<br>ADEKOYA,JU<br>8-7-1<br>4-4-0<br>4-0-0<br>20-8-1<br>6-3-1<br>9-2-0<br>6-4-0<br>2-3-2<br>3-3-0   | 25<br>PETERS,ALE<br>24-7-0<br>12-7-1<br>14-5-1<br>18-4-2<br>10-6-3<br>13-3-2<br>11-12-1<br>28-5-1<br>17-5-3   | 30<br>LEVINGSTON  DNP  DNP  DNP  4-4-0  2-4-1  DNP  DNP  DNP  DNP  DNP  |            |
| Opponent  IPFW IONA at Rhode Island IU KOKOMO TRINITY CHRISTIAN at Oregon at Oregon State at Ball State BELMONT at Indiana State   | Date  11/13/15 11/15/15 11/17/15 11/18/15 11/19/15 11-22-15 11/28/15 11/28/15 12/03/15 12/09/15   | Score<br>78-64<br>83-58<br>58-55<br>78-40<br>89-42<br>67-73<br>63-57<br>66-69<br>61-57<br>69-63   | W<br>W<br>W<br>W<br>L<br>W                               | 14<br>FERNANDEZ,<br>4-3-1<br>5-7-0<br>12-4-0<br>DNP<br>11-10-2<br>2-7-0<br>4-4-1<br>7-3-0<br>2-8-1<br>2-6-0  | 15<br>WILLIAMS,L<br>0-0-0<br>0-1-0<br>DNP<br>8-2-4<br>9-2-2<br>DNP<br>DNP<br>DNP<br>DNP<br>DNP   | 22<br>DAVIDSON,N<br>0-0-0<br>0-0-0<br>DNP<br>13-2-4<br>2-1-1<br>DNP<br>DNP<br>DNP<br>DNP<br>DNP                                     | 23<br>ADEKOYA,JU<br>8-7-1<br>4-4-0<br>4-0-0<br>20-8-1<br>6-3-1<br>9-2-0<br>6-4-0<br>2-3-2<br>3-3-0<br>2-3-2  | 25<br>PETERS,ALE<br>24-7-0<br>12-7-1<br>14-5-1<br>18-4-2<br>10-6-3<br>13-3-2<br>11-12-1<br>28-5-1<br>17-5-3<br>15-11-0  | 30 LEVINGSTON  DNP DNP DNP 4-4-0 2-4-1 DNP DNP DNP DNP DNP DNP DNP  |            |
| Opponent  IPFW IONA at Rhode Island IU KOKOMO TRINITY CHRISTIAN at Oregon at Oregon State at Ball State BELMONT at Indiana State at Chicago State  | Date  11/13/15 11/15/15 11/17/15 11/18/15 11/19/15 11-22-15 11/24/15 11/28/15 12/03/15 12/09/15 12/11/15  | Score<br>78-64<br>83-58<br>58-55<br>78-40<br>89-42<br>67-73<br>63-67<br>66-69<br>61-57<br>69-63<br>71-53  | W<br>W<br>W<br>W<br>L<br>W                               | 14<br>FERNANDEZ,<br>4-3-1<br>5-7-0<br>12-4-0<br>DNP<br>11-10-2<br>2-7-0<br>4-4-1<br>7-3-0<br>2-8-1<br>2-6-0<br>5-7-0   | 15<br>WILLIAMS,L<br>0-0-0<br>0-1-0<br>DNP<br>8-2-4<br>9-2-2<br>DNP<br>DNP<br>DNP<br>DNP<br>DNP<br>DNP<br>DNP<br>DNP                          | 22<br>DAVIDSON,N<br>0-0-0<br>0-0-0<br>DNP<br>13-2-4<br>2-1-1<br>DNP<br>DNP<br>DNP<br>DNP<br>DNP<br>DNP<br>DNP<br>DNP                | 23<br>ADEKOYA,JU<br>8-7-1<br>4-4-0<br>4-0-0<br>20-8-1<br>6-3-1<br>9-2-0<br>6-4-0<br>2-3-2<br>3-3-0<br>2-3-2<br>6-6-0   | 25<br>PETERS,ALE<br>24-7-0<br>12-7-1<br>14-5-1<br>18-4-2<br>10-6-3<br>13-3-2<br>11-12-1<br>28-5-1<br>17-5-3<br>15-11-0<br>26-7-0  | 30<br>LEVINGSTON  DNP  DNP  DNP  4-4-0  2-4-1  DNP  DNP  DNP  DNP  DNP  DNP  DNP  DN  |            |
| Opponent  IPFW IONA at Rhode Island IU KOKOMO TRINITY CHRISTIAN at Oregon at Oregon State at Ball State BELMONT at Indiana State at Chicago State MISSOURI STATE   | Date  11/13/15 11/15/15 11/17/15 11/18/15 11/19/15 11-22-15 11/24/15 11/28/15 12/03/15 12/03/15 12/11/15 12/19/15   | 8core<br>78-64<br>83-58<br>58-55<br>78-40<br>89-42<br>67-73<br>63-57<br>66-69<br>61-57<br>69-63<br>71-53<br>74-45   | W<br>W<br>W<br>W<br>L<br>W<br>W<br>W<br>W                | 14<br>FERNANDEZ,<br>4-3-1<br>5-7-0<br>12-4-0<br>DNP<br>11-10-2<br>2-7-0<br>4-4-1<br>7-3-0<br>2-8-1<br>2-6-0<br>5-7-0<br>4-7-0  | 15<br>WILLIAMS,L<br>0-0-0<br>0-1-0<br>DNP<br>8-2-4<br>9-2-2<br>DNP<br>DNP<br>DNP<br>DNP<br>DNP<br>DNP<br>DNP<br>DNP                          | 22<br>DAVIDSON,N<br>0-0-0<br>0-0-0<br>DNP<br>13-2-4<br>2-1-1<br>DNP<br>DNP<br>DNP<br>DNP<br>DNP<br>DNP<br>DNP<br>DNP                | 23<br>ADEKOYA,JU<br>8-7-1<br>4-4-0<br>4-0-0<br>20-8-1<br>6-3-1<br>9-2-0<br>6-4-0<br>2-3-2<br>3-3-0<br>2-3-2<br>6-6-0<br>4-6-0  | 25<br>PETERS,ALE<br>24-7-0<br>12-7-1<br>14-5-1<br>18-4-2<br>10-6-3<br>13-3-2<br>11-12-1<br>28-5-1<br>17-5-3<br>15-11-0<br>26-7-0<br>19-10-0   | 30<br>LEVINGSTON  DNP DNP DNP 4-4-0 2-4-1 DNP   |            |
| Opponent  IPFW IONA at Rhode Island IU KOKOMO TRINITY CHRISTIAN at Oregon at Oregon State at Ball State BELMONT at Indiana State at Chicago State MISSOURI STATE at Belmont  | Date  11/13/15 11/15/15 11/17/15 11/18/15 11/19/15 11-22-15 11/24/15 11/28/15 12/03/15 12/09/15 12/11/15 12/19/15 12/28/15  | Score 78-64 83-58 58-55 78-40 89-42 67-73 63-57 66-69 61-57 69-63 71-53 74-45 81-85   | W<br>W<br>W<br>W<br>L<br>W<br>W<br>W                     | 14<br>FERNANDEZ,<br>4-3-1<br>5-7-0<br>12-4-0<br>DNP<br>11-10-2<br>2-7-0<br>4-4-1<br>7-3-0<br>2-8-1<br>2-6-0<br>5-7-0<br>4-7-0<br>2-8-1   | 15<br>WILLIAMS,L<br>0-0-0<br>0-1-0<br>DNP<br>8-2-4<br>9-2-2<br>DNP<br>DNP<br>DNP<br>DNP<br>DNP<br>DNP<br>DNP<br>DNP                          | 22<br>DAVIDSON,N<br>0-0-0<br>0-0-0<br>DNP<br>13-2-4<br>2-1-1<br>DNP<br>DNP<br>DNP<br>DNP<br>DNP<br>DNP<br>DNP<br>DNP                | 23<br>ADEKOYA,JU<br>8-7-1<br>4-4-0<br>4-0-0<br>20-8-1<br>6-3-1<br>9-2-0<br>6-4-0<br>2-3-2<br>3-3-0<br>2-3-2<br>6-6-0<br>4-6-0<br>3-4-0   | 25<br>PETERS,ALE<br>24-7-0<br>12-7-1<br>14-5-1<br>18-4-2<br>10-6-3<br>13-3-2<br>11-12-1<br>28-5-1<br>17-5-3<br>15-11-0<br>26-7-0<br>19-10-0<br>13-10-0                                | 30 LEVINGSTON  DNP DNP DNP 4-4-0 2-4-1 DNP  |            |
| Opponent  IPFW IONA at Rhode Island IU KOKOMO TRINITY CHRISTIAN at Oregon at Oregon State at Ball State BELMONT at Indiana State at Chicago State MISSOURI STATE at Belmont UIC  | Date  11/13/15 11/15/15 11/17/15 11/18/15 11/19/15 11-22-15 11/24/15 11/28/15 12/03/15 12/09/15 12/19/15 12/19/15 12/28/15 01/02/16   | 8core 78-64 83-58 58-55 78-40 89-42 67-73 63-57 66-69 61-57 69-63 71-53 74-45 81-85 75-47   | W<br>W<br>W<br>W<br>L<br>W<br>W<br>W<br>W                | 14<br>FERNANDEZ,<br>4-3-1<br>5-7-0<br>12-4-0<br>DNP<br>11-10-2<br>2-7-0<br>4-4-1<br>7-3-0<br>2-8-1<br>2-6-0<br>5-7-0<br>4-7-0<br>2-8-1<br>6-13-0   | 15<br>WILLIAMS,L<br>0-0-0<br>0-1-0<br>DNP<br>8-2-4<br>9-2-2<br>DNP<br>DNP<br>DNP<br>DNP<br>DNP<br>DNP<br>DNP<br>DNP                          | 22<br>DAVIDSON,N<br>0-0-0<br>0-0-0<br>DNP<br>13-2-4<br>2-1-1<br>DNP<br>DNP<br>DNP<br>DNP<br>DNP<br>DNP<br>DNP<br>DNP                | 23<br>ADEKOYA,JU<br>8-7-1<br>4-4-0<br>4-0-0<br>20-8-1<br>6-3-1<br>9-2-0<br>6-4-0<br>2-3-2<br>3-3-0<br>2-3-2<br>6-6-0<br>4-6-0<br>3-4-0<br>3-5-1  | 25<br>PETERS,ALE<br>24-7-0<br>12-7-1<br>14-5-1<br>18-4-2<br>10-6-3<br>13-3-2<br>11-12-1<br>28-5-1<br>17-5-3<br>15-11-0<br>26-7-0<br>19-10-0<br>13-10-0<br>12-9-0                      | 30 LEVINGSTON  DNP DNP DNP 4-4-0 2-4-1 DNP  |            |
| Opponent  IPFW IONA at Rhode Island IU KOKOMO TRINITY CHRISTIAN at Oregon at Oregon State at Ball State BELMONT at Indiana State at Chicago State MISSOURI STATE at Belmont UIC at Oakland   | Date  11/13/15 11/15/15 11/17/15 11/18/15 11/19/15 11-22-15 11/24/15 11/28/15 12/03/15 12/09/15 12/11/15 12/28/15 01/02/16 01/08/16   | Score 78-64 83-58 58-55 78-40 89-42 67-73 63-57 66-69 61-57 69-63 71-53 74-45 81-85 75-47 84-67   | W<br>W<br>W<br>W<br>W<br>L<br>W<br>W<br>W<br>W<br>W      | 14<br>FERNANDEZ,<br>4-3-1<br>5-7-0<br>12-4-0<br>DNP<br>11-10-2<br>2-7-0<br>4-4-1<br>7-3-0<br>2-8-1<br>2-6-0<br>5-7-0<br>4-7-0<br>2-8-1<br>6-13-0<br>9-12-1   | 15<br>WILLIAMS,L<br>0-0-0<br>0-1-0<br>DNP<br>8-2-4<br>9-2-2<br>DNP<br>DNP<br>DNP<br>DNP<br>DNP<br>DNP<br>DNP<br>DNP                          | 22 DAVIDSON,N  0-0-0 0-0-0 DNP 13-2-4 2-1-1 DNP   | 23<br>ADEKOYA,JU<br>8-7-1<br>4-4-0<br>4-0-0<br>20-8-1<br>6-3-1<br>9-2-0<br>6-4-0<br>2-3-2<br>3-3-0<br>2-3-2<br>6-6-0<br>4-6-0<br>3-4-0<br>3-5-1<br>4-4-0   | 25 PETERS,ALE 24-7-0 12-7-1 14-5-1 18-4-2 10-6-3 13-3-2 11-12-1 28-5-1 17-5-3 15-11-0 26-7-0 19-10-0 13-10-0 12-9-0 15-11-1   | 30 LEVINGSTON  DNP DNP DNP 4-4-0 2-4-1 DNP  |            |
| Opponent  IPFW IONA at Rhode Island IU KOKOMO TRINITY CHRISTIAN at Oregon at Oregon State at Ball State BELMONT at Indiana State at Chicago State MISSOURI STATE at Belmont UIC at Oakland at Detroit  | Date  11/13/15 11/15/15 11/17/15 11/18/15 11/19/15 11-22-15 11/24/15 11/28/15 12/03/15 12/03/15 12/19/15 12/19/15 12/19/15 12/28/15 01/02/16 01/08/16 01/10/16  | Score  78-64 83-58 58-55 78-40 89-42 67-73 63-57 66-69 61-57 69-63 71-53 74-45 81-85 75-47 84-67 92-74  | W<br>W<br>W<br>W<br>L<br>W<br>W<br>W<br>W<br>W<br>W<br>W | 14<br>FERNANDEZ,<br>4-3-1<br>5-7-0<br>12-4-0<br>DNP<br>11-10-2<br>2-7-0<br>4-4-1<br>7-3-0<br>2-8-1<br>2-6-0<br>5-7-0<br>4-7-0<br>2-8-1<br>6-13-0<br>9-12-1<br>0-7-0  | 15 WILLIAMS,L  0-0-0 0-1-0 DNP 8-2-4 9-2-2 DNP   | 22 DAVIDSON,N  0-0-0 0-0-0 DNP 13-2-4 2-1-1 DNP DNP DNP DNP DNP DNP DNP DNP O-0-0 2-1-1 DNP 0-0-0 DNP DNP                           | 23<br>ADEKOYA,JU  8-7-1 4-4-0 4-0-0 20-8-1 6-3-1 9-2-0 6-4-0 2-3-2 3-3-0 2-3-2 6-6-0 4-6-0 3-4-0 3-5-1 4-4-0 4-8-0   | 25 PETERS,ALE 24-7-0 12-7-1 14-5-1 18-4-2 10-6-3 13-3-2 11-12-1 28-5-1 17-5-3 15-11-0 26-7-0 19-10-0 13-10-0 12-9-0 15-11-1 39-14-2   | 30 LEVINGSTON  DNP DNP DNP 4-4-0 2-4-1 DNP  |            |
| Opponent  IPFW IONA at Rhode Island IU KOKOMO TRINITY CHRISTIAN at Oregon at Oregon State at Ball State BELMONT at Indiana State at Chicago State MISSOURI STATE at Belmont UIC at Oakland at Detroit MILWAUKEE  | Date  11/13/15 11/15/15 11/17/15 11/18/15 11/19/15 11-22-15 11/28/15 11/28/15 12/03/15 12/09/15 12/11/15 12/19/15 01/02/16 01/08/16 01/10/16 01/14/16   | Score  78-64 83-58 58-55 78-40 89-42 67-73 63-57 66-69 61-57 69-63 71-53 74-45 81-85 75-47 84-67 92-74 68-56  | W W W W L W W W W W W W W W W W W W W W                  | 14<br>FERNANDEZ,<br>4-3-1<br>5-7-0<br>12-4-0<br>DNP<br>11-10-2<br>2-7-0<br>4-4-1<br>7-3-0<br>2-8-1<br>2-6-0<br>5-7-0<br>4-7-0<br>2-8-1<br>6-13-0<br>9-12-1<br>0-7-0<br>14-9-0  | 15 WILLIAMS,L  0-0-0 0-1-0 DNP 8-2-4 9-2-2 DNP   | 22 DAVIDSON,N  0-0-0 0-0-0 DNP 13-2-4 2-1-1 DNP DNP DNP DNP DNP DNP DNP O-0-0 2-1-1 DNP 0-0-0 DNP DNP DNP                           | 23<br>ADEKOYA,JU<br>8-7-1<br>4-4-0<br>4-0-0<br>20-8-1<br>6-3-1<br>9-2-0<br>6-4-0<br>2-3-2<br>3-3-0<br>2-3-2<br>6-6-0<br>4-6-0<br>3-4-0<br>3-5-1<br>4-4-0<br>4-8-0<br>8-6-1                             | 25 PETERS,ALE 24-7-0 12-7-1 14-5-1 18-4-2 10-6-3 13-3-2 11-12-1 28-5-1 17-5-3 15-11-0 26-7-0 19-10-0 13-10-0 12-9-0 15-11-1 39-14-2 7-9-2   | 30 LEVINGSTON  DNP DNP DNP 4-4-0 2-4-1 DNP  |            |
| Opponent  IPFW IONA at Rhode Island IU KOKOMO TRINITY CHRISTIAN at Oregon at Oregon State at Ball State BELMONT at Indiana State at Chicago State MISSOURI STATE at Belmont UIC at Oakland at Detroit MILWAUKEE GREEN BAY  | Date  11/13/15 11/15/15 11/17/15 11/18/15 11/19/15 11-22-15 11/28/15 11/28/15 12/03/15 12/19/15 12/19/15 12/19/15 01/02/16 01/10/16 01/10/16 01/16/16   | Score  78-64 83-58 58-55 78-40 89-42 67-73 63-57 66-69 61-57 69-63 71-53 74-45 81-85 75-47 84-67 92-74 68-56 85-70  | W W W W L L W W W W W W W W W W W W W W                  | 14<br>FERNANDEZ,<br>4-3-1<br>5-7-0<br>12-4-0<br>DNP<br>11-10-2<br>2-7-0<br>4-4-1<br>7-3-0<br>2-8-1<br>2-6-0<br>5-7-0<br>4-7-0<br>2-8-1<br>6-13-0<br>9-12-1<br>0-7-0<br>14-9-0<br>13-11-1   | 15 WILLIAMS,L  0-0-0 0-1-0 DNP 8-2-4 9-2-2 DNP DNP DNP DNP DNP DNP DNP DNP DNP 0-0-0 2-0-0 DNP 1-0-0 DNP DNP DNP DNP                         | 22 DAVIDSON,N  0-0-0 0-0-0 DNP 13-2-4 2-1-1 DNP DNP DNP DNP DNP DNP DNP O-0-0 2-1-1 DNP 0-0-0 DNP DNP DNP DNP                       | 23<br>ADEKOYA,JU<br>8-7-1<br>4-4-0<br>4-0-0<br>20-8-1<br>6-3-1<br>9-2-0<br>6-4-0<br>2-3-2<br>3-3-0<br>2-3-2<br>6-6-0<br>4-6-0<br>3-4-0<br>3-5-1<br>4-4-0<br>4-8-0<br>8-6-1<br>6-5-2                    | 25 PETERS,ALE 24-7-0 12-7-1 14-5-1 18-4-2 10-6-3 13-3-2 11-12-1 28-5-1 17-5-3 15-11-0 26-7-0 19-10-0 13-10-0 12-9-0 15-11-1 39-14-2 7-9-2 21-13-2                                     | 30 LEVINGSTON  DNP DNP DNP 4-4-0 2-4-1 DNP  |            |
| Opponent  IPFW IONA at Rhode Island IU KOKOMO TRINITY CHRISTIAN at Oregon at Oregon State at Ball State BELMONT at Indiana State at Chicago State MISSOURI STATE at Belmont UIC at Oakland at Detroit MILWAUKEE GREEN BAY at Youngstown State  | Date  11/13/15 11/15/15 11/17/15 11/18/15 11/19/15 11-22-15 11/28/15 11/28/15 12/03/15 12/19/15 12/19/15 12/19/15 01/02/16 01/08/16 01/10/16 01/16/16 01/16/16  | 78-64<br>83-58<br>58-55<br>78-40<br>89-42<br>67-73<br>63-67<br>66-69<br>61-57<br>69-63<br>71-53<br>74-45<br>81-85<br>75-47<br>84-67<br>92-74<br>96-65   | W W W W L L W W W W W W W W W W W W W W                  | 14<br>FERNANDEZ,<br>4-3-1<br>5-7-0<br>12-4-0<br>DNP<br>11-10-2<br>2-7-0<br>4-4-1<br>7-3-0<br>2-8-1<br>2-6-0<br>5-7-0<br>4-7-0<br>2-8-1<br>6-13-0<br>9-12-1<br>0-7-0<br>14-9-0<br>13-11-1<br>10-12-1  | 15 WILLIAMS,L  0-0-0 0-1-0 DNP 8-2-4 9-2-2 DNP DNP DNP DNP DNP DNP DNP DNP 0-0-0 2-0-0 DNP 1-0-0 DNP DNP DNP DNP DNP DNP DNP DNP 2-3-0       | 22 DAVIDSON,N  0-0-0 0-0-0 DNP 13-2-4 2-1-1 DNP DNP DNP DNP DNP DNP DNP O-0-0 2-1-1 DNP O-0-0 DNP DNP DNP DNP DNP DNP DNP DNP 0-0-0 | 23<br>ADEKOYA,JU<br>8-7-1<br>4-4-0<br>4-0-0<br>20-8-1<br>6-3-1<br>9-2-0<br>6-4-0<br>2-3-2<br>3-3-0<br>2-3-2<br>6-6-0<br>4-6-0<br>3-4-0<br>3-5-1<br>4-4-0<br>4-8-0<br>8-6-1<br>6-5-2<br>12-1-0          | 25 PETERS,ALE 24-7-0 12-7-1 14-5-1 18-4-2 10-6-3 13-3-2 11-12-1 28-5-1 17-5-3 15-11-0 26-7-0 19-10-0 13-10-0 12-9-0 15-11-1 39-14-2 7-9-2 21-13-2 18-3-2                              | 30 LEVINGSTON  DNP DNP DNP 4-4-0 2-4-1 DNP DNP DNP DNP DNP DNP DNP DNP DNP O-0-0 0-1-0 DNP DNP DNP DNP DNP O-1-0                  |            |
| Opponent  IPFW IONA at Rhode Island IU KOKOMO TRINITY CHRISTIAN at Oregon at Oregon State at Ball State BELMONT at Indiana State at Chicago State MISSOURI STATE at Belmont UIC at Oakland at Detroit MILWAUKEE GREEN BAY at Youngstown State at Wright State  | Date  11/13/15 11/15/15 11/17/15 11/18/15 11/19/15 11-22-15 11/24/15 11/28/15 12/03/15 12/09/15 12/11/15 12/19/15 12/28/15 01/02/16 01/10/16 01/10/16 01/16/16 01/18/16 1/22/16   | 8core 78-64 83-58 58-55 78-40 89-42 67-73 63-57 66-69 61-57 69-63 71-53 74-45 81-85 75-47 84-67 92-74 68-56 85-70 96-65 62-73   | W W W W W W W W W W W W W W W W W W W                    | 14<br>FERNANDEZ,<br>4-3-1<br>5-7-0<br>12-4-0<br>DNP<br>11-10-2<br>2-7-0<br>4-4-1<br>7-3-0<br>2-8-1<br>2-6-0<br>5-7-0<br>4-7-0<br>2-8-1<br>6-13-0<br>9-12-1<br>0-7-0<br>14-9-0<br>13-11-1<br>10-12-1<br>2-8-2                               | 15 WILLIAMS,L  0-0-0 0-1-0 DNP 8-2-4 9-2-2 DNP DNP DNP DNP DNP DNP DNP 0-0-0 2-0-0 DNP 1-0-0 DNP         | 22 DAVIDSON,N  0-0-0 0-0-0 DNP 13-2-4 2-1-1 DNP DNP DNP DNP DNP DNP DNP DNP 0-0-0 2-1-1 DNP     | 23<br>ADEKOYA,JU<br>8-7-1<br>4-4-0<br>4-0-0<br>20-8-1<br>6-3-1<br>9-2-0<br>6-4-0<br>2-3-2<br>3-3-0<br>2-3-2<br>6-6-0<br>4-6-0<br>3-4-0<br>3-5-1<br>4-4-0<br>4-8-0<br>8-6-1<br>6-5-2<br>12-1-0<br>2-3-0 | 25 PETERS,ALE 24-7-0 12-7-1 14-5-1 18-4-2 10-6-3 13-3-2 11-12-1 28-5-1 17-5-3 15-11-0 26-7-0 19-10-0 13-10-0 12-9-0 15-11-1 39-14-2 7-9-2 21-13-2 18-3-2 14-11-0                      | 30 LEVINGSTON  DNP DNP DNP 4-4-0 2-4-1 DNP  |            |
| Opponent  IPFW IONA at Rhode Island IU KOKOMO TRINITY CHRISTIAN at Oregon at Oregon State at Ball State BELMONT at Indiana State at Chicago State MISSOURI STATE at Belmont UIC at Oakland at Detroit MILWAUKEE GREEN BAY at Youngstown State at Wright State at Northern Kentucky                                 | Date  11/13/15 11/15/15 11/17/15 11/18/15 11/19/15 11/22/15 11/24/15 11/28/15 12/03/15 12/09/15 12/11/15 12/19/15 12/28/15 01/02/16 01/10/16 01/10/16 01/14/16 01/16/16 01/18/16 01/18/16 01/22/16 01/24/16                           | 8core 78-64 83-58 58-55 78-40 89-42 67-73 63-57 66-69 61-57 69-63 71-53 74-45 81-85 75-47 84-67 92-74 68-56 85-70 96-65 62-73 71-46   | W W W W W W W W W W W W W W W W W W W                    | 14<br>FERNANDEZ,<br>4-3-1<br>5-7-0<br>12-4-0<br>DNP<br>11-10-2<br>2-7-0<br>4-4-1<br>7-3-0<br>2-8-1<br>2-6-0<br>5-7-0<br>4-7-0<br>2-8-1<br>6-13-0<br>9-12-1<br>0-7-0<br>14-9-0<br>13-11-1<br>10-12-1<br>2-8-2<br>4-11-0                     | 15 WILLIAMS,L  0-0-0 0-1-0 DNP 8-2-4 9-2-2 DNP DNP DNP DNP DNP DNP DNP DNP DNP 0-0-0 2-0-0 DNP 1-0-0 DNP | 22 DAVIDSON,N  0-0-0 0-0-0 DNP 13-2-4 2-1-1 DNP   | 23<br>ADEKOYA,JU  8-7-1  4-4-0  4-0-0  20-8-1  6-3-1  9-2-0  6-4-0  2-3-2  3-3-0  2-3-2  6-6-0  4-6-0  3-4-0  3-5-1  4-4-0  4-8-0  8-6-1  6-5-2  12-1-0  2-3-0  4-1-1                                  | 25 PETERS,ALE 24-7-0 12-7-1 14-5-1 18-4-2 10-6-3 13-3-2 11-12-1 28-5-1 17-5-3 15-11-0 26-7-0 19-10-0 13-10-0 12-9-0 15-11-1 39-14-2 7-9-2 21-13-2 18-3-2 14-11-0 12-5-1               | 30 LEVINGSTON  DNP DNP DNP 4-4-0 2-4-1 DNP  |            |
| Opponent  IPFW IONA at Rhode Island IU KOKOMO TRINITY CHRISTIAN at Oregon at Oregon State at Ball State BELMONT at Indiana State at Chicago State MISSOURI STATE at Belmont UIC at Oakland at Detroit MILWAUKEE GREEN BAY at Youngstown State at Wright State at Northern Kentucky CLEVELAND STATE                 | Date  11/13/15 11/15/15 11/17/15 11/18/15 11/19/15 11-22-15 11/24/15 11/28/15 12/03/15 12/03/15 12/11/15 12/19/15 12/19/15 12/19/16 01/08/16 01/10/16 01/16/16 01/18/16 01/18/16 01/18/16 01/18/16 01/128/16 01/28/16                 | \$core  78-64 83-58 58-55 78-40 89-42 67-73 63-57 66-69 61-57 69-63 71-53 74-45 81-85 75-47 84-67 92-74 68-56 85-70 96-65 62-73 71-46 77-52   | W W W W W W W W W W W W W W W W W W W                    | 14<br>FERNANDEZ,<br>4-3-1<br>5-7-0<br>12-4-0<br>DNP<br>11-10-2<br>2-7-0<br>4-4-1<br>7-3-0<br>2-8-1<br>2-6-0<br>5-7-0<br>4-7-0<br>2-8-1<br>6-13-0<br>9-12-1<br>0-7-0<br>14-9-0<br>13-11-1<br>10-12-1<br>2-8-2<br>4-11-0<br>8-8-0            | 15 WILLIAMS,L  0-0-0 0-1-0 DNP 8-2-4 9-2-2 DNP DNP DNP DNP DNP DNP DNP DNP DNP 1-0-0 DNP                 | 22 DAVIDSON,N  0-0-0 0-0-0 DNP 13-2-4 2-1-1 DNP   | 23<br>ADEKOYA,JU  8-7-1 4-4-0 4-0-0 20-8-1 6-3-1 9-2-0 6-4-0 2-3-2 3-3-0 2-3-2 6-6-0 4-6-0 3-4-0 3-5-1 4-4-0 4-8-0 8-6-1 6-5-2 12-1-0 2-3-0 4-1-1 7-5-1  | 25 PETERS,ALE 24-7-0 12-7-1 14-5-1 18-4-2 10-6-3 13-3-2 11-12-1 28-5-1 17-5-3 15-11-0 26-7-0 19-10-0 13-10-0 12-9-0 15-11-1 39-14-2 7-9-2 21-13-2 18-3-2 14-11-0 12-5-1 18-6-1        | 30  LEVINGSTON  DNP  DNP  DNP  4-4-0  2-4-1  DNP  DNP  DNP  DNP  DNP  DNP  DNP  DN  |            |
| Opponent  IPFW IONA at Rhode Island IU KOKOMO TRINITY CHRISTIAN at Oregon at Oregon State at Ball State BELMONT at Indiana State at Chicago State MISSOURI STATE at Belmont UIC at Oakland at Detroit MILWAUKEE GREEN BAY at Youngstown State at Wright State at Wright State at Northern Kentucky CLEVELAND STATE | Date  11/13/15 11/15/15 11/17/15 11/18/15 11/19/15 11-22-15 11/24/15 11/28/15 12/03/15 12/03/15 12/19/15 12/19/15 12/19/15 12/28/15 01/02/16 01/10/16 01/16/16 01/18/16 1/22/16 01/28/16 01/28/16 01/28/16 01/28/16 01/28/16 01/30/16 | 78-64<br>83-58<br>58-55<br>78-40<br>89-42<br>67-73<br>63-57<br>66-69<br>61-57<br>69-63<br>71-53<br>74-45<br>81-85<br>75-47<br>84-67<br>92-74<br>68-56<br>85-70<br>96-65<br>62-73<br>71-46<br>77-52<br>97-68 | W W W W W W W W W W W W W W W W W W W                    | 14<br>FERNANDEZ,<br>4-3-1<br>5-7-0<br>12-4-0<br>DNP<br>11-10-2<br>2-7-0<br>4-4-1<br>7-3-0<br>2-8-1<br>2-6-0<br>5-7-0<br>4-7-0<br>2-8-1<br>6-13-0<br>9-12-1<br>0-7-0<br>14-9-0<br>13-11-1<br>10-12-1<br>2-8-2<br>4-11-0<br>8-8-0<br>11-13-0 | 15 WILLIAMS,L  0-0-0 0-1-0 DNP 8-2-4 9-2-2 DNP DNP DNP DNP DNP DNP DNP DNP 0-0-0 2-0-0 DNP               | 22 DAVIDSON,N  0-0-0 0-0-0 DNP 13-2-4 2-1-1 DNP   | 23<br>ADEKOYA,JU  8-7-1  4-4-0  4-0-0  20-8-1  6-3-1  9-2-0  6-4-0  2-3-2  3-3-0  2-3-2  6-6-0  4-6-0  3-4-0  3-5-1  4-4-0  4-8-0  8-6-1  6-5-2  12-1-0  2-3-0  4-1-1  7-5-1  16-4-2                   | 25 PETERS,ALE 24-7-0 12-7-1 14-5-1 18-4-2 10-6-3 13-3-2 11-12-1 28-5-1 17-5-3 15-11-0 26-7-0 19-10-0 13-10-0 12-9-0 15-11-1 39-14-2 7-9-2 21-13-2 18-3-2 14-11-0 12-5-1 18-6-1 18-7-0 | 30<br>LEVINGSTON  DNP DNP DNP 4-4-0 2-4-1 DNP DNP DNP DNP DNP DNP DNP DNP DNP O-0-0 0-1-0 DNP |            |
| Opponent  IPFW IONA at Rhode Island IU KOKOMO TRINITY CHRISTIAN at Oregon at Oregon State at Ball State BELMONT at Indiana State at Chicago State MISSOURI STATE at Belmont UIC at Oakland at Detroit MILWAUKEE GREEN BAY at Youngstown State at Wright State at Northern Kentucky CLEVELAND STATE                 | Date  11/13/15 11/15/15 11/17/15 11/18/15 11/19/15 11-22-15 11/24/15 11/28/15 12/03/15 12/03/15 12/11/15 12/19/15 12/19/15 12/19/16 01/08/16 01/10/16 01/16/16 01/18/16 01/18/16 01/18/16 01/18/16 01/128/16 01/28/16                 | \$core  78-64 83-58 58-55 78-40 89-42 67-73 63-57 66-69 61-57 69-63 71-53 74-45 81-85 75-47 84-67 92-74 68-56 85-70 96-65 62-73 71-46 77-52   | W W W W W W W W W W W W W W W W W W W                    | 14<br>FERNANDEZ,<br>4-3-1<br>5-7-0<br>12-4-0<br>DNP<br>11-10-2<br>2-7-0<br>4-4-1<br>7-3-0<br>2-8-1<br>2-6-0<br>5-7-0<br>4-7-0<br>2-8-1<br>6-13-0<br>9-12-1<br>0-7-0<br>14-9-0<br>13-11-1<br>10-12-1<br>2-8-2<br>4-11-0<br>8-8-0            | 15 WILLIAMS,L  0-0-0 0-1-0 DNP 8-2-4 9-2-2 DNP DNP DNP DNP DNP DNP DNP DNP DNP 1-0-0 DNP                 | 22 DAVIDSON,N  0-0-0 0-0-0 DNP 13-2-4 2-1-1 DNP   | 23<br>ADEKOYA,JU  8-7-1 4-4-0 4-0-0 20-8-1 6-3-1 9-2-0 6-4-0 2-3-2 3-3-0 2-3-2 6-6-0 4-6-0 3-4-0 3-5-1 4-4-0 4-8-0 8-6-1 6-5-2 12-1-0 2-3-0 4-1-1 7-5-1  | 25 PETERS,ALE 24-7-0 12-7-1 14-5-1 18-4-2 10-6-3 13-3-2 11-12-1 28-5-1 17-5-3 15-11-0 26-7-0 19-10-0 13-10-0 12-9-0 15-11-1 39-14-2 7-9-2 21-13-2 18-3-2 14-11-0 12-5-1 18-6-1        | 30  LEVINGSTON  DNP  DNP  DNP  4-4-0  2-4-1  DNP  DNP  DNP  DNP  DNP  DNP  DNP  DN  |            |

## 2015-2016 Valparaiso Men's Basketball Valparaiso Game-by-Game Highs (as of Feb 15, 2016) All games

| Opponent                | Date                 | Score | Points                               | Rebounds   | Assists   | Steals  | Blocked shots   |
|-------------------------|----------------------|-------|--------------------------------------|--|---|---|---|
| IPFW                    | 11/13/15             | 78-64 | 24-PETERS, Alec                      | 7-ADEKOYA, Jubril<br>PETERS, Alec<br>SKARA, David    | 4-CARTER, Keith   | 3-CARTER, Keith   | 2-SKARA, David  |
| IONA                    | 11/15/15             | 83-58 | 17-WALKER, Tevonn                    | 7-PETERS, Alec<br>FERNANDEZ, Vashi<br>HAMMINK, Shane | 5-CARTER, Keith<br>JOSEPH, Max  | 3-JOSEPH, Max<br>PETERS, Alec   | 7-FERNANDEZ, Vas  |
| at Rhode Island         | 11/17/15             | 58-55 | 14-PETERS, Alec                      | 9-WALKER, Darien                                     | 2-WALKER, Tevonn<br>CARTER, Keith                                       | 3-CARTER, Keith   | 2-FERNANDEZ, Vas  |
| IU KOKOMO               | 11/18/15             | 78-40 | 20-ADEKOYA, Jubril                   | 9-NICKERSON, E. Vi                                   | 5-JOSEPH, Max   | 4-WILLIAMS, Lexus   | 1-WALKER, Tevonn  |
| TRINITY CHRISTIAN       | 11/19/15             | 89-42 | 20-WALKER, Darien                    | 10-WALKER, Darien<br>FERNANDEZ, Vashi                | 3-CARTER, Keith<br>PETERS, Alec   | 2-FERNANDEZ, Vas<br>DAVIDSON, Nick  | 1-CARTER, Keith<br>FERNANDEZ, Vashi                                 |
| at Oregon               | 11-22-15             | 67-73 | 14-WALKER, Tevonn                    | 7-FERNANDEZ, Vas<br>CARTER, Keith                    | 4-HAMMINK, Shane  | 3-WALKER, Darien  | 4-FERNANDEZ, Vas  |
| at Oregon State         | 11/24/15             | 63-57 | 15-HAMMINK, Shane<br>WALKER, Tevonn  | 12-PETERS, Alec                                      | 4-CARTER, Keith   | 3-HAMMINK, Shane  | 2-FERNANDEZ, Vas  |
| at Ball State           | 11/28/15             | 66-69 | 28-PETERS, Alec                      | 8-WALKER, Darien                                     | 4-CARTER, Keith<br>NICKERSON, E. Vic                                    |   | 1-FERNANDEZ, Vas  |
| BELMONT                 | 12/03/15             | 61-57 | 17-PETERS, Alec                      | 8-FERNANDEZ, Vas                                     | 3-PETERS, Alec  | 2-NICKERSON, E. Vi  | 2-FERNANDEZ, Vas  |
| at Indiana State        | 12/09/15             | 69-63 | 15-NICKERSON, E. Vi<br>PETERS, Alec  | i 11-PETERS, Alec                                    | 2-HAMMINK, Shane<br>CARTER, Keith<br>ADEKOYA, Jubril                    | 2-CARTER, Keith<br>NICKERSON, E. Vic<br>PETERS, Alec  | 2-FERNANDEZ, Vas  |
| at Chicago State        | 12/11/15             | 71-53 | 26-PETERS, Alec                      | 7-FERNANDEZ, Vas<br>PETERS, Alec                     | 9-CARTER, Keith   | 4-CARTER, Keith   | 2-FERNANDEZ, Vas  |
| MISSOURI STATE          | 12/19/15             | 74-45 | 19-PETERS, Alec                      | 10-PETERS, Alec                                      | 7-CARTER, Keith   | 2-CARTER, Keith<br>FERNANDEZ, Vashi<br>WALKER, Tevonn   | 1-SKARA, David<br>FERNANDEZ, Vashi<br>WALKER, Darien                |
| at Belmont              | 12/28/15             | 81-85 | 19-HAMMINK, Shane                    | 10-PETERS, Alec                                      | 5-CARTER, Keith   | 3-CARTER, Keith   | 1-FERNANDEZ, Vas<br>SKARA, David<br>ADEKOYA, Jubril<br>PETERS, Alec |
| UIC                     | 01/02/16             | 75-47 | 15-CARTER, Keith                     | 13-FERNANDEZ, Vas                                    | 5-WALKER, Tevonn  | 3-CARTER, Keith<br>ADEKOYA, Jubril  | 6-FERNANDEZ, Vas  |
| at Oakland              | 01/08/16             | 84-67 | 24-WALKER, Tevonn                    | 12-FERNANDEZ, Vas                                    | 6-CARTER, Keith<br>SKARA, David   | 1-CARTER, Keith<br>PETERS, Alec<br>ADEKOYA, Jubril  | 3-FERNANDEZ, Vas  |
| at Detroit<br>MILWAUKEE | 01/10/16<br>01/14/16 |       | 39-PETERS, Alec<br>14-FERNANDEZ, Vas | 14-PETERS, Alec                                      | 7-CARTER, Keith<br>3-WALKER, Tevonn                                     | 2-CARTER, Keith<br>2-WALKER, Darien   | 3-FERNANDEZ, Vas<br>2-FERNANDEZ, Vas                                |
| MILWAOKEE               | 01/14/10             | 00-30 | 14-1 LINIMINDEZ, Vas                 | PETERS, Alec   | J-WALKEN, TOVOIIII  | WALKER, Tevonn  | 2-1 LINIVANDEZ, Vas   |
| GREEN BAY               | 01/16/16             | 85-70 | 21-PETERS, Alec                      | 13-PETERS, Alec                                      | 4-CARTER, Keith   | 1-WALKER, Tevonn<br>CARTER, Keith<br>PETERS, Alec<br>WALKER, Darien<br>SKARA, David<br>HAMMINK, Shane | 5-FERNANDEZ, Vas  |
| at Youngstown State     | 01/18/16             | 96-65 | 18-WALKER, Darien PETERS, Alec       | 12-FERNANDEZ, Vas                                    | 3-SKARA, David<br>WALKER, Tevonn  | 3-WALKER, Tevonn  | 3-FERNANDEZ, Vas  |
| at Wright State         | 1/22/16              | 62-73 | 17-WALKER, Darien                    | 11-PETERS, Alec                                      | 2-WALKER, Tevonn<br>FERNANDEZ, Vashi<br>HAMMINK, Shane<br>CARTER, Keith | 3-FERNANDEZ, Vas  | 1-FERNANDEZ, Vas  |
| at Northern Kentucky    | 01/24/16             | 71-46 | 16-CARTER, Keith                     | 11-FERNANDEZ, Vas                                    | 3-SKARA, David<br>WALKER, Tevonn  | 2-WALKER, Tevonn  | 2-ADEKOYA, Jubril   |
| CLEVELAND STATE         | 01/28/16             | 77-52 | 18-PETERS, Alec                      | 8-FERNANDEZ, Vas                                     | 7-CARTER, Keith   | 1-NICKERSON, E. Vi  | 5-FERNANDEZ, Vas  |

## 2015-2016 Valparaiso Men's Basketball Valparaiso Game-by-Game Highs (as of Feb 15, 2016) All games

| Opponent                    | Date                 | Score          | Points                              | Rebounds                           | Assists                              | Steals  | Blocked shots                        |
|-----------------------------|----------------------|----------------|-------------------------------------|------------------------------------|--------------------------------------|---|--------------------------------------|
|                             |                      |                |                                     |                                    |                                      | CARTER, Keith<br>ADEKOYA, Jubril<br>PETERS, Alec<br>JOSEPH, Max                         |                                      |
| YOUNGSTOWN STATE            | 01/30/16             | 97-68          | 18-PETERS, Alec                     | 13-FERNANDEZ, Vas                  | 5-NICKERSON, E. Vi                   | HAMMINK, Shane<br>1-WALKER, Tevonn<br>NICKERSON, E. Vic<br>SKARA, David<br>PETERS, Alec | 2-FERNANDEZ, Vas                     |
| at UIC<br>NORTHERN KENTUCKY | 02/06/16<br>02/11/16 | 73-55<br>64-52 | 15-PETERS, Alec<br>16-CARTER, Keith | 9-FERNANDEZ, Vas<br>9-PETERS, Alec | 8-CARTER, Keith<br>5-ADEKOYA, Jubril | JOSEPH, Max<br>5-CARTER, Keith<br>4-ADEKOYA, Jubril                                     | 6-FERNANDEZ, Vas<br>6-FERNANDEZ, Vas |
| WRIGHT STATE                | 02/13/16             | 59-61          | 14-PETERS, Alec                     | 6-PETERS, Alec                     | HAMMINK, Shane<br>6-CARTER, Keith    | 3-ADEKOYA, Jubril<br>CARTER, Keith  | 3-FERNANDEZ, Vas                     |

## **Individual Career History**

|  | ADEKOYA, Jubril  |  |  |   |  |   |   |  |  |   |   |   |  |  |  |   |   |  |   |
|--|--|--|--|---|--|---|---|--|--|---|---|---|--|--|--|---|---|--|---|
|  |  |  | Total  |   | 3-Point  |   | F-Throw   | s  |  | Rebo  | unds  |   |  |  |  |   |   |  | Scoring   |
| Season   | gp-gs  | min/avg  | fg-fga   | pct   | fg-fga   | pct   | ft-fta  | pct  | off  | def   | tot   | avg   | pf   | fo   | ast  | to  | blk   | stl  | pts avg   |
| 2013-14  | 34-24  | 650/19.1   | 73-136   | .537  | 5-29   | .172  | 45-73   | .616   | 24   | 93  | 117   | 3.4   | 73   | 2  | 43   | 43  | 2   | 15   | 196 5.8   |
| 2014-15<br>2015-16   | 32-4<br>26-1   | 633/19.8<br>486/18.7   | 56-117<br>57-111   | .479<br>.514  | 1-3<br>11-16   | .333  | 38-68<br>38-50  | .559<br>.760   | 50<br>32   | 84<br>78  | 134<br>110  | 4.2<br>4.2  | 73<br>54   | 0<br>1   | 21<br>22   | 29<br>32  | 8<br>6  | 17<br>21   | 151 4.7<br>163 6.3  |
| TOTAL  | 92-29  | 1769/19.2  | 186-364  | .514  | 17-48  | .354  | 121-191   | .634   | 106  | 255   | 361   | 3.9   | 200  | 3  | 86   | 104   | 16  | 53   | 510 5.5   |
|  |  |  |  |   |  |   | CARTER,   |  |  |   |   |   |  |  |  |   |   |  |   |
|  |  | 1  |  | ı   |  |   |   | 1  |  |   |   | 1   |  |  |  |   |   |  |   |
|  |  |  | Total  |   | 3-Point  |   | F-Throw   |  |  | Rebo  |   |   |  |  |  |   |   |  | Scoring   |
| Season   | gp-gs  | min/avg  | fg-fga   | pct   | fg-fga   | pct   | ft-fta  | pct  | off  | def   | tot   | avg   | pf   | fo_  | <u>ast</u>   | to  | blk   | stl  | pts avg   |
| 2012-13*<br>2013-14  | 3-0<br>22-4  | 39/13.0<br>407/18.5  | 3-4<br>43-101  | .750<br>.426  | 2-2<br>18-45   | 1.000   | 1-3<br>22-33  | .333<br>.667   | 0  | 3<br>36   | 3<br>39   | 1.0<br>1.8  | 3<br>47  | 0<br>1   | 3<br>51  | 1<br>37   | 0<br>3  | 1<br>23  | 9 3.0<br>126 5.7  |
| 2013-14  | 24-17  | 662/27.6   | 74-161   | .460  | 32-86  | .372  | 21-31   | .677   | 12   | 72  | 84  | 3.5   | 48   | 2  | 89   | 43  | 6   | 30   | 201 8.4   |
| 2015-16  | 25-25  | 681/27.2   | 79-190   | .416  | 40-106   | .377  | 38-61   | .623   | 11   | 69  | 80  | 3.2   | 51   | 2  | 101  | 39  | 5   | 38   | 236 9.4   |
| TOTAL  |  | 1750/24.6  | 196-452  | .434  | 90-237   | .380  | 81-125  | .648   | 26   | 177   | 203   | 2.9   | 146  | 5  | 241  | 119   | 14  | 91   | 563 7.9   |
| All*   | 74-46  | 1789/24.2  | 199-456  | .436  | 92-239   | .385  | 82-128  | .641   | 26   | 180   | 206   | 2.8   | 149  | 5  | 244  | 120   | 14  | 92   | 572 7.7   |
| * Statistics f   | rom prior  | team/school  |  |   |  |   |   |  |  |   |   |   |  |  |  |   |   |  |   |
|  |  |  |  |   |  |   | DAVIDSOI  | V, Nic   | Κ  |   |   |   |  |  |  |   |   |  |   |
|  |  | 1  | Total  |   | 3-Point  | 1   | F-Throw   | ,  |  | Reboi   | unds  | 1   |  |  |  |   |   | 1  | Scoring   |
| Season   | gp-gs  | min/avg  | fg-fga   | pct   | fg-fga   | pct   | ft-fta  | pct  | off  | def   | tot   | avg   | pf   | fo   | ast  | to  | blk   | stl  | pts avg   |
| 2013-14  | 14-0   | 67/4.8   | 7-15   | .467  | 2-5  | .400  |   | 1.000  | 2  | 6   | 8   | 0.6   | <del></del> 1  | 0  | 10   | 3   | 0   | 3  | 22 1.6  |
| 2014-15  | 15-1   | 94/6.3   | 8-22   | .364  | 6-14   | .429  |   | 1.000  | 3  | 5   | 8   | 0.5   | 3  | 0  | 6  | 6   | 0   | 3  | 28 1.9  |
| 2015-16  | 11-0   | 74/6.7   | 7-18   | .389  | 2-8  | .250  | 13-14   | .929   | 1  | 4   | 5   | 0.5   | 6  | 0  | 6  | 1   | 0   | 3  | 29 2.6  |
| TOTAL  | 40-1   | 235/5.9  | 22-55  | .400  | 10-27  | .370  | 25-26   | .962   | 6  | 15  | 21  | 0.5   | 10   | 0  | 22   | 10  | 0   | 9  | 79 2.0  |
|  |  |  |  |   |  | FI  | ERNANDE   | Z, Vas   | hil  |   |   |   |  |  |  |   |   |  |   |
|  |  |  | Total  |   | 3-Point  | - 1   | F-Throw   | s  |  | Rebo  | unds  |   |  |  |  |   |   |  | Scoring   |
| Season   | gp-gs  | min/avg  | fg-fga   | pct   | fg-fga   | pct   | ft-fta  | pct  | off  | def   | tot   | avg   | pf   | fo   | ast  | to  | blk   | stl  | pts avg   |
| 2012-13  | 27-0   | 197/7.3  | 13-22  | .591  | 0-0  | .000  | 4-14  | .286   | 10   | 28  | 38  | 1.4   | 29   | 0  | 4  | 18  | 14  | 2  | 30 1.1  |
| 2012 14  |  |  |  | .578  | 0-0  | .000  | 44 07   | .477   | 53   | 120   | 173   | E 4   | 101  |  |  |   |   |  |   |
| 2013-14  | 34-17  | 655/19.3   | 52-90  |   |  |   | 41-86   |  |  |   |   | 5.1   | 101  | 7  | 6  | 36  | 58  | 13   | 145 4.3   |
| 2014-15  | 34-32  | 841/24.7   | 93-165   | .564  | 0-0  | .000  | 48-94   | .511   | 78   | 123   | 201   | 5.9   | 94   | 2  | 11   | 32  | 98  | 13<br>15   | 234 6.9   |
| 2014-15<br>2015-16   | 34-32<br>25-25   | 841/24.7<br>626/25.0   | 93-165<br>62-122   | .564<br>.508  | 0-0<br>0-0   | .000  | 48-94<br>21-49  | .511<br>.429   | 78<br>76   | 123<br>122  | 201<br>198  | 5.9<br>7.9  | 94<br>76   | 2  | 11<br>11   | 32<br>34  | 98<br>72  | 13<br>15<br>14   | 234 6.9<br>145 5.8  |
| 2014-15  | 34-32  | 841/24.7   | 93-165   | .564  | 0-0  | .000<br>.000<br>.000  | 48-94<br>21-49<br>114-243   | .511<br>.429<br>.469   | 78<br>76<br>217  | 123   | 201   | 5.9   | 94   | 2  | 11   | 32  | 98  | 13<br>15   | 234 6.9   |
| 2014-15<br>2015-16   | 34-32<br>25-25   | 841/24.7<br>626/25.0   | 93-165<br>62-122<br>220-399  | .564<br>.508  | 0-0<br>0-0<br>0-0  | .000<br>.000<br>.000  | 48-94<br>21-49<br>114-243<br>HAMMINK,   | .511<br>.429<br>.469<br>Shan   | 78<br>76<br>217  | 123<br>122<br>393   | 201<br>198<br>610   | 5.9<br>7.9  | 94<br>76   | 2  | 11<br>11   | 32<br>34  | 98<br>72  | 13<br>15<br>14   | 234 6.9<br>145 5.8<br>554 4.6   |
| 2014-15<br>2015-16<br>TOTAL  | 34-32<br>25-25<br>120-74   | 841/24.7<br>626/25.0<br>2319/19.3  | 93-165<br>62-122<br>220-399<br>Total   | .564<br>.508<br>.551  | 0-0<br>0-0<br>0-0<br>3-Point   | .000  | 48-94<br>21-49<br>114-243<br>HAMMINK,   | .511<br>.429<br>.469<br>.Shan  | 78<br>76<br>217<br>e   | 123<br>122<br>393<br>Reboo                                | 201<br>198<br>610<br>unds                                       | 5.9<br>7.9<br>5.1   | 94<br>76<br>300                                      | 2<br>3<br>12                                       | 11<br>11<br>32                                     | 32<br>34<br>120                                     | 98<br>72<br>242                                 | 13<br>15<br>14<br>44   | 234 6.9<br>145 5.8<br>554 4.6<br>Scoring  |
| 2014-15<br>2015-16<br>TOTAL  | 34-32<br>25-25<br>120-74<br>gp-gs  | 841/24.7<br>626/25.0<br>2319/19.3<br>min/avg   | 93-165<br>62-122<br>220-399<br>Total<br>fg-fga   | .564<br>.508<br>.551  | 0-0<br>0-0<br>0-0<br>3-Point<br>fg-fga   | .000<br>.000<br>.000  | 48-94<br>21-49<br>114-243<br>HAMMINK,<br>F-Throw<br>ft-fta  | .511<br>.429<br>.469<br>. <b>Shan</b>  | 78<br>76<br>217<br>e   | 123<br>122<br>393<br>Reboo                                | 201<br>198<br>610<br>unds<br>tot                                | 5.9<br>7.9<br>5.1<br>avg                                    | 94<br>76<br>300                                      | 2<br>3<br>12                                       | 11<br>11<br>32<br>ast                              | 32<br>34<br>120<br>to                               | 98<br>72<br>242<br>blk                          | 13<br>15<br>14<br>44<br>stl                                    | 234 6.9<br>145 5.8<br>554 4.6<br>Scoring<br>pts avg   |
| 2014-15<br>2015-16<br>TOTAL<br>Season<br>2012-13*  | 34-32<br>25-25<br>120-74<br>gp-gs<br>26-2  | 841/24.7<br>626/25.0<br>2319/19.3<br>min/avg<br>281/10.8   | 93-165<br>62-122<br>220-399<br>Total<br>fg-fga<br>19-55  | .564<br>.508<br>.551<br>pct                                 | 0-0<br>0-0<br>0-0<br>3-Point<br>fg-fga<br>5-22                                   | .000<br>.000<br>.000  | 48-94<br>21-49<br>114-243<br>HAMMINK,<br>F-Throw<br>ft-fta<br>11-19   | .511<br>.429<br>.469<br>. <b>Shan</b><br>s pct   | 78<br>76<br>217<br>e<br>off<br>24                              | 123<br>122<br>393<br>Rebordef<br>19                       | 201<br>198<br>610<br>unds<br>tot<br>43                          | 5.9<br>7.9<br>5.1<br>avg<br>1.7                             | 94<br>76<br>300<br><b>pf</b><br>29                   | 2<br>3<br>12<br><b>fo</b><br>0                     | 11<br>11<br>32<br>ast<br>20                        | 32<br>34<br>120<br>to                               | 98<br>72<br>242<br>blk<br>3                     | 13<br>15<br>14<br>44<br>stl                                    | 234 6.9<br>145 5.8<br>554 4.6<br>Scoring<br>pts avg<br>54 2.1                                   |
| 2014-15<br>2015-16<br>TOTAL<br>Season<br>2012-13*<br>2013-14*  | 34-32<br>25-25<br>120-74<br>gp-gs<br>26-2<br>21-0                                | 841/24.7<br>626/25.0<br>2319/19.3<br>min/avg<br>281/10.8<br>121/5.8  | 93-165<br>62-122<br>220-399<br>Total<br>fg-fga<br>19-55<br>9-16                                | .564<br>.508<br>.551<br>pct<br>.345<br>.563                 | 0-0<br>0-0<br>0-0<br>3-Point<br>fg-fga<br>5-22<br>0-3                            | .000<br>.000<br>.000<br>pct   | 48-94<br>21-49<br>114-243<br>HAMMINK,<br>F-Throw<br>ft-fta<br>11-19<br>2-7  | .511<br>.429<br>.469<br>. <b>Shan</b><br>s pct<br>.579<br>.286                         | 78<br>76<br>217<br>e<br>off<br>24<br>10                        | 123<br>122<br>393<br>Reboo<br>def<br>19<br>11             | 201<br>198<br>610<br>unds<br>tot<br>43<br>21                    | 5.9<br>7.9<br>5.1<br>avg<br>1.7<br>1.0                      | 94<br>76<br>300<br><b>pf</b><br>29<br>15             | 2<br>3<br>12<br><b>fo</b><br>0<br>0                | 11<br>11<br>32<br>ast<br>20<br>4                   | 32<br>34<br>120<br>to<br>20<br>10                   | 98<br>72<br>242<br>blk<br>3<br>1                | 13<br>15<br>14<br>44<br>stl                                    | 234 6.9 145 5.8 554 4.6  Scoring pts avg 54 2.1 20 1.0  |
| 2014-15<br>2015-16<br>TOTAL<br>Season<br>2012-13*  | 34-32<br>25-25<br>120-74<br>gp-gs<br>26-2  | 841/24.7<br>626/25.0<br>2319/19.3<br>min/avg<br>281/10.8<br>121/5.8<br>457/19.0  | 93-165<br>62-122<br>220-399<br>Total<br>fg-fga<br>19-55  | .564<br>.508<br>.551<br>pct                                 | 0-0<br>0-0<br>0-0<br>3-Point<br>fg-fga<br>5-22                                   | .000<br>.000<br>.000  | 48-94<br>21-49<br>114-243<br>HAMMINK,<br>F-Throw<br>ft-fta<br>11-19   | .511<br>.429<br>.469<br>. <b>Shan</b><br>s pct   | 78<br>76<br>217<br>e<br>off<br>24                              | 123<br>122<br>393<br>Rebordef<br>19                       | 201<br>198<br>610<br>unds<br>tot<br>43                          | 5.9<br>7.9<br>5.1<br>avg<br>1.7                             | 94<br>76<br>300<br><b>pf</b><br>29                   | 2<br>3<br>12<br><b>fo</b><br>0                     | 11<br>11<br>32<br>ast<br>20                        | 32<br>34<br>120<br>to                               | 98<br>72<br>242<br>blk<br>3<br>1<br>3           | 13<br>15<br>14<br>44<br>stl                                    | 234 6.9<br>145 5.8<br>554 4.6<br>Scoring<br>pts avg<br>54 2.1                                   |
| 2014-15<br>2015-16<br>TOTAL<br>Season<br>2012-13*<br>2013-14*<br>2015-16                                   | 34-32<br>25-25<br>120-74<br>gp-gs<br>26-2<br>21-0<br>24-0                        | 841/24.7<br>626/25.0<br>2319/19.3<br>min/avg<br>281/10.8<br>121/5.8  | 93-165<br>62-122<br>220-399<br>Total<br>fg-fga<br>19-55<br>9-16<br>74-133                      | .564<br>.508<br>.551<br>.551<br>.545<br>.563                | 0-0<br>0-0<br>0-0<br>3-Point<br>fg-fga<br>5-22<br>0-3<br>12-41                   | .000<br>.000<br>.000<br>.000<br>pct<br>.227<br>.000<br>.293                 | 48-94<br>21-49<br>114-243<br><b>HAMMINK,</b><br><b>F-Throw</b><br><b>ft-fta</b><br>11-19<br>2-7<br>43-55  | .511<br>.429<br>.469<br>.Shan<br>s pct<br>.579<br>.286<br>.782                         | 78<br>76<br>217<br>e<br>off<br>24<br>10<br>13                  | 123<br>122<br>393<br>Reboo<br>def<br>19<br>11<br>53       | 201<br>198<br>610<br>unds<br>tot<br>43<br>21<br>66              | 5.9<br>7.9<br>5.1<br>avg<br>1.7<br>1.0<br>2.8               | 94<br>76<br>300<br><b>pf</b><br>29<br>15<br>44       | 2<br>3<br>12<br><b>fo</b><br>0<br>0                | 11<br>11<br>32<br>ast<br>20<br>4<br>35             | 32<br>34<br>120<br>to<br>20<br>10<br>47             | 98<br>72<br>242<br>blk<br>3<br>1                | 13<br>15<br>14<br>44<br>stl<br>4<br>2<br>17                    | 234 6.9 145 5.8 554 4.6  Scoring pts avg 54 2.1 20 1.0 203 8.5                                  |
| 2014-15<br>2015-16<br>TOTAL<br>Season<br>2012-13*<br>2013-14*<br>2015-16<br>TOTAL<br>All*                  | 34-32<br>25-25<br>120-74<br>gp-gs<br>26-2<br>21-0<br>24-0<br>24-0<br>71-2        | 841/24.7<br>626/25.0<br>2319/19.3<br>min/avg<br>281/10.8<br>121/5.8<br>457/19.0<br>457/19.0                            | 93-165<br>62-122<br>220-399<br>Total<br>fg-fga<br>19-55<br>9-16<br>74-133<br>74-133<br>102-204 | .564<br>.508<br>.551<br>pct<br>.345<br>.563<br>.556         | 0-0<br>0-0<br>0-0<br>3-Point<br>fg-fga<br>5-22<br>0-3<br>12-41<br>12-41          | .000<br>.000<br>.000<br>.000<br>pct<br>.227<br>.000<br>.293<br>.293         | 48-94<br>21-49<br>114-243<br><b>HAMMINK,</b><br><b>F-Throw</b><br><b>ft-fta</b><br>11-19<br>2-7<br>43-55<br>43-55   | .511<br>.429<br>.469<br>. Shan<br>s pct<br>.579<br>.286<br>.782<br>.782                | 78<br>76<br>217<br>e<br>off<br>24<br>10<br>13<br>13            | 123<br>122<br>393<br>Reboo<br>def<br>19<br>11<br>53<br>53 | 201<br>198<br>610<br>unds<br>tot<br>43<br>21<br>66<br>66        | 5.9<br>7.9<br>5.1<br>avg<br>1.7<br>1.0<br>2.8<br>2.8        | 94<br>76<br>300<br><b>pf</b><br>29<br>15<br>44<br>44 | 2<br>3<br>12<br><b>fo</b><br>0<br>0<br>1<br>1      | 11<br>11<br>32<br>ast<br>20<br>4<br>35<br>35       | 32<br>34<br>120<br>to<br>20<br>10<br>47<br>47       | 98<br>72<br>242<br>blk<br>3<br>1<br>3<br>3      | 13<br>15<br>14<br>44<br>stl<br>4<br>2<br>17<br>17              | 234 6.9<br>145 5.8<br>554 4.6<br>Scoring<br>pts avg<br>54 2.1<br>20 1.0<br>203 8.5<br>203 8.5   |
| 2014-15<br>2015-16<br>TOTAL<br>Season<br>2012-13*<br>2013-14*<br>2015-16<br>TOTAL<br>All*                  | 34-32<br>25-25<br>120-74<br>gp-gs<br>26-2<br>21-0<br>24-0<br>24-0<br>71-2        | 841/24.7<br>626/25.0<br>2319/19.3<br>min/avg<br>281/10.8<br>121/5.8<br>457/19.0<br>457/19.0<br>859/12.1                | 93-165<br>62-122<br>220-399<br>Total<br>fg-fga<br>19-55<br>9-16<br>74-133<br>74-133<br>102-204 | .564<br>.508<br>.551<br>pct<br>.345<br>.563<br>.556         | 0-0<br>0-0<br>0-0<br>3-Point<br>fg-fga<br>5-22<br>0-3<br>12-41<br>12-41          | .000<br>.000<br>.000<br>.000<br>pct<br>.227<br>.000<br>.293<br>.293         | 48-94<br>21-49<br>114-243<br><b>HAMMINK,</b><br><b>F-Throw</b><br><b>ft-fta</b><br>11-19<br>2-7<br>43-55<br>43-55   | .511<br>.429<br>.469<br>.469<br>.5han<br>s pct<br>.579<br>.286<br>.782<br>.782<br>.691 | 78<br>76<br>217<br>e<br>off<br>24<br>10<br>13<br>13            | 123<br>122<br>393<br>Reboo<br>def<br>19<br>11<br>53<br>53 | 201<br>198<br>610<br>unds<br>tot<br>43<br>21<br>66<br>66        | 5.9<br>7.9<br>5.1<br>avg<br>1.7<br>1.0<br>2.8<br>2.8        | 94<br>76<br>300<br><b>pf</b><br>29<br>15<br>44<br>44 | 2<br>3<br>12<br><b>fo</b><br>0<br>0<br>1<br>1      | 11<br>11<br>32<br>ast<br>20<br>4<br>35<br>35       | 32<br>34<br>120<br>to<br>20<br>10<br>47<br>47       | 98<br>72<br>242<br>blk<br>3<br>1<br>3<br>3      | 13<br>15<br>14<br>44<br>stl<br>4<br>2<br>17<br>17              | 234 6.9 145 5.8 554 4.6  Scoring pts avg 54 2.1 20 1.0 203 8.5 203 8.5                          |
| 2014-15<br>2015-16<br>TOTAL<br>Season<br>2012-13*<br>2013-14*<br>2015-16<br>TOTAL<br>All*                  | 34-32<br>25-25<br>120-74<br>gp-gs<br>26-2<br>21-0<br>24-0<br>24-0<br>71-2        | 841/24.7<br>626/25.0<br>2319/19.3<br>min/avg<br>281/10.8<br>121/5.8<br>457/19.0<br>457/19.0<br>859/12.1                | 93-165<br>62-122<br>220-399<br>Total<br>fg-fga<br>19-55<br>9-16<br>74-133<br>74-133<br>102-204 | .564<br>.508<br>.551<br>pct<br>.345<br>.563<br>.556         | 0-0<br>0-0<br>0-0<br>3-Point<br>fg-fga<br>5-22<br>0-3<br>12-41<br>12-41<br>17-66 | .000<br>.000<br>.000<br>.000<br>pct<br>.227<br>.000<br>.293<br>.293         | 48-94<br>21-49<br>114-243<br><b>HAMMINK,</b><br><b>F-Throw</b><br><b>ft-fta</b><br>11-19<br>2-7<br>43-55<br>43-55<br>56-81  | .511<br>.429<br>.469<br>Shan<br>s pct<br>.579<br>.286<br>.782<br>.691                  | 78<br>76<br>217<br>e<br>off<br>24<br>10<br>13<br>13            | Rebot<br>def<br>19<br>11<br>53<br>53<br>83                | 201<br>198<br>610<br>unds<br>tot<br>43<br>21<br>66<br>66<br>130 | 5.9<br>7.9<br>5.1<br>avg<br>1.7<br>1.0<br>2.8<br>2.8        | 94<br>76<br>300<br><b>pf</b><br>29<br>15<br>44<br>44 | 2<br>3<br>12<br><b>fo</b><br>0<br>0<br>1<br>1      | 11<br>11<br>32<br>ast<br>20<br>4<br>35<br>35       | 32<br>34<br>120<br>to<br>20<br>10<br>47<br>47       | 98<br>72<br>242<br>blk<br>3<br>1<br>3<br>3      | 13<br>15<br>14<br>44<br>stl<br>4<br>2<br>17<br>17              | 234 6.9 145 5.8 554 4.6  Scoring pts avg 54 2.1 20 1.0 203 8.5 203 8.5 277 3.9                  |
| 2014-15<br>2015-16<br>TOTAL  Season 2012-13*<br>2013-14*<br>2015-16<br>TOTAL All*  * Statistics to         | 34-32<br>25-25<br>120-74<br><b>gp-gs</b><br>26-2<br>21-0<br>24-0<br>24-0<br>71-2 | 841/24.7<br>626/25.0<br>2319/19.3<br>min/avg<br>281/10.8<br>121/5.8<br>457/19.0<br>457/19.0<br>859/12.1                | 93-165<br>62-122<br>220-399<br>Total<br>fg-fga<br>19-55<br>9-16<br>74-133<br>74-133<br>102-204 | .564<br>.508<br>.551<br>pct<br>.345<br>.563<br>.556<br>.556 | 0-0<br>0-0<br>0-0<br>3-Point<br>fg-fga<br>5-22<br>0-3<br>12-41<br>12-41<br>17-66 | .000<br>.000<br>.000<br>.000<br>pct<br>.227<br>.000<br>.293<br>.293<br>.258 | 48-94<br>21-49<br>114-243<br><b>HAMMINK</b> ,<br><b>F-Throw</b><br><b>ft-fta</b><br>11-19<br>2-7<br>43-55<br>43-55<br>56-81<br><b>JOSEPH</b>                                    | .511<br>.429<br>.469<br>.5han<br>s pct<br>.579<br>.286<br>.782<br>.782<br>.691         | 78<br>76<br>217<br>e<br>e<br>off<br>24<br>10<br>13<br>13<br>47 | Rebot def 19 11 53 53 83                                  | 201<br>198<br>610<br>unds<br>tot<br>43<br>21<br>66<br>66<br>130 | 5.9<br>7.9<br>5.1<br>avg<br>1.7<br>1.0<br>2.8<br>2.8<br>1.8 | 94<br>76<br>300<br>pf<br>29<br>15<br>44<br>44<br>88  | 2<br>3<br>12<br><b>fo</b><br>0<br>0<br>1<br>1<br>1 | 11<br>11<br>32<br>ast<br>20<br>4<br>35<br>35<br>59 | 32<br>34<br>120<br>to<br>20<br>10<br>47<br>47<br>77 | 98<br>72<br>242<br>blk<br>3<br>1<br>3<br>3<br>7 | 13<br>15<br>14<br>44<br>44<br>stll<br>4<br>2<br>17<br>17<br>23 | 234 6.9 145 5.8 554 4.6  Scoring  pts avg 54 2.1 20 1.0 203 8.5 203 8.5 277 3.9  Scoring        |
| 2014-15<br>2015-16<br>TOTAL  Season  2012-13*<br>2013-14*<br>2015-16<br>TOTAL All*  * Statistics to season | 34-32<br>25-25<br>120-74<br>gp-gs<br>26-2<br>21-0<br>24-0<br>71-2<br>from prior  | 841/24.7<br>626/25.0<br>2319/19.3<br>min/avg<br>281/10.8<br>121/5.8<br>457/19.0<br>457/19.0<br>859/12.1<br>team/school | 93-165<br>62-122<br>220-399<br>Total<br>fg-fga<br>19-55<br>9-16<br>74-133<br>74-133<br>102-204 | .564<br>.508<br>.551<br>pct<br>.345<br>.563<br>.556<br>.556 | 0-0<br>0-0<br>0-0<br>3-Point<br>fg-fga<br>5-22<br>0-3<br>12-41<br>12-41<br>17-66 | .000<br>.000<br>.000<br>.000<br>pct<br>.227<br>.000<br>.293<br>.293<br>.258 | 48-94<br>21-49<br>114-243<br><b>HAMMINK</b> ,<br><b>F-Throw</b><br><b>ft-fta</b><br>11-19<br>2-7<br>43-55<br>43-55<br>56-81<br><b>JOSEPH</b><br><b>F-Throw</b><br><b>ft-fta</b> | .511<br>.429<br>.469<br>.469<br>.5han<br>s pct<br>.579<br>.286<br>.782<br>.782<br>.691 | 78<br>76<br>217<br>e<br>e<br>off<br>24<br>10<br>13<br>13<br>47 | Rebook def 19 11 53 53 83  Rebook def                     | 201<br>198<br>610<br>unds<br>tot<br>43<br>21<br>66<br>66<br>130 | 5.9<br>7.9<br>5.1<br>avg<br>1.7<br>1.0<br>2.8<br>2.8<br>1.8 | 94<br>76<br>300<br>pf<br>29<br>15<br>44<br>44<br>88  | 2<br>3<br>12<br><b>fo</b><br>0<br>0<br>1<br>1<br>1 | 11<br>11<br>32<br>ast<br>20<br>4<br>35<br>35<br>59 | 32<br>34<br>120<br>to<br>20<br>10<br>47<br>47<br>77 | 98<br>72<br>242<br>blk<br>3<br>1<br>3<br>3<br>7 | 13<br>15<br>14<br>44<br>8<br>stl<br>4<br>2<br>17<br>17<br>23   | 234 6.9 145 5.8 554 4.6  Scoring pts avg 54 2.1 20 1.0 203 8.5 203 8.5 277 3.9  Scoring pts avg |
| 2014-15<br>2015-16<br>TOTAL  Season 2012-13*<br>2013-14*<br>2015-16<br>TOTAL All*  * Statistics to         | 34-32<br>25-25<br>120-74<br><b>gp-gs</b><br>26-2<br>21-0<br>24-0<br>24-0<br>71-2 | 841/24.7<br>626/25.0<br>2319/19.3<br>min/avg<br>281/10.8<br>121/5.8<br>457/19.0<br>457/19.0<br>859/12.1                | 93-165<br>62-122<br>220-399<br>Total<br>fg-fga<br>19-55<br>9-16<br>74-133<br>74-133<br>102-204 | .564<br>.508<br>.551<br>pct<br>.345<br>.563<br>.556<br>.556 | 0-0<br>0-0<br>0-0<br>3-Point<br>fg-fga<br>5-22<br>0-3<br>12-41<br>12-41<br>17-66 | .000<br>.000<br>.000<br>.000<br>pct<br>.227<br>.000<br>.293<br>.293<br>.258 | 48-94<br>21-49<br>114-243<br><b>HAMMINK</b> ,<br><b>F-Throw</b><br><b>ft-fta</b><br>11-19<br>2-7<br>43-55<br>43-55<br>56-81<br><b>JOSEPH</b>                                    | .511<br>.429<br>.469<br>.5han<br>s pct<br>.579<br>.286<br>.782<br>.782<br>.691         | 78<br>76<br>217<br>e<br>e<br>off<br>24<br>10<br>13<br>13<br>47 | Rebot def 19 11 53 53 83                                  | 201<br>198<br>610<br>unds<br>tot<br>43<br>21<br>66<br>66<br>130 | 5.9<br>7.9<br>5.1<br>avg<br>1.7<br>1.0<br>2.8<br>2.8<br>1.8 | 94<br>76<br>300<br>pf<br>29<br>15<br>44<br>44<br>88  | 2<br>3<br>12<br><b>fo</b><br>0<br>0<br>1<br>1<br>1 | 11<br>11<br>32<br>ast<br>20<br>4<br>35<br>35<br>59 | 32<br>34<br>120<br>to<br>20<br>10<br>47<br>47<br>77 | 98<br>72<br>242<br>blk<br>3<br>1<br>3<br>3<br>7 | 13<br>15<br>14<br>44<br>44<br>stll<br>4<br>2<br>17<br>17<br>23 | 234 6.9 145 5.8 554 4.6  Scoring  pts avg 54 2.1 20 1.0 203 8.5 203 8.5 277 3.9  Scoring        |

## **Individual Career History**

|                    | LEVINGSTON SIMON, C. |                       |                   |              |                         |       |                 |              |           |                   |                   |            |                 |                |                  |                 |                 |            |                            |
|--------------------|----------------------|-----------------------|-------------------|--------------|-------------------------|-------|-----------------|--------------|-----------|-------------------|-------------------|------------|-----------------|----------------|------------------|-----------------|-----------------|------------|----------------------------|
|                    |                      |                       | Total             |              | 3-Point                 |       | F-Throws        | s            |           | Rebou             | unds              |            |                 |                |                  |                 |                 |            | Scoring                    |
| Season             | gp-gs                | min/avg               | fg-fga            | pct          | fg-fga                  | pct   | ft-fta          | pct          | off       | def               | tot               | avg        | pf              | fo             | ast              | to              | blk             | stl        | pts avg                    |
| 2013-14*           | 8-0                  | 18/2.3                | 0-2               | .000         | 0-0                     | .000  | 0-0             | .000         | 0         | 3                 | 3                 | 0.4        | 5               | 0              | 1                | 0               | 0               | 2          | 0.0                        |
| 2015-16<br>TOTAL   | 9-0<br>9-0           | 39/4.3<br>39/4.3      | 4-6<br>4-6        | .667<br>.667 | 0-0<br>0-0              | .000  | 0-0<br>0-0      | .000         | 5<br>5    | 7<br>7            | 12<br>12          | 1.3        | 11<br>11        | 1<br>1         | 2                | 1<br>1          | 0               | 0          | 8 0.9<br>8 0.9             |
| All*               | 17-0                 | 57/3.4                | 4-0<br>4-8        | .500         | 0-0                     | .000  | 0-0             | .000         | 5         | 10                | 15                | 0.9        | 16              | 1              | 3                | 1               | 0               | 2          | 8 0.5                      |
| 7.11               | 17 0                 | 0770. IJ              | 10                | .000         | 0 0                     | .0001 | 0 0             | .0001        | 0         | 10                | 10                | 0.7        | 10              | '              | 0                |                 | O               | <b>4</b> 1 | 0 0.0                      |
| * Statistics f     | rom prior            | team/schoo            | l                 |              |                         |       |                 |              |           |                   |                   |            |                 |                |                  |                 |                 |            |                            |
|                    |                      |                       |                   |              |                         | NIC   | CKERSON,        | E. Vi        | ctor      |                   |                   |            |                 |                |                  |                 |                 |            |                            |
|                    |                      |                       | Total             |              | 3-Point                 |       | F-Throws        | s            |           | Rebou             | unds              |            |                 |                |                  |                 |                 |            | Scoring                    |
| Season             | gp-gs                | min/avg               | fg-fga            | pct          | fg-fga                  | pct   | ft-fta          | pct          | off       | def               | tot               | avg        | pf              | fo             | ast              | to              | blk             | stl        | pts avg                    |
| 2011-12*           | 30-4                 | 506/16.9              | 30-93             | .323         | 3-19                    | .158  | 29-53           | .547         | 25        | 37                | 62                | 2.1        | 52              | 1              | 24               | 32              | 6               | 23         | 92 3.1                     |
| 2012-13*           | 30-15                | 674/22.5              | 54-151<br>70 170  | .358         | 11-47                   | .234  | 54-80           | .675         | 22        | 57                | 79<br>71          | 2.6        | 60<br>60        | 1              | 34               | 50<br>40        | 4               | 20<br>23   | 173 5.8                    |
| 2014-15<br>2015-16 | 33-17<br>22-5        | 628/19.0<br>334/15.2  | 70-170<br>27-91   | .412<br>.297 | 13-43<br>5-29           | .302  | 53-75<br>39-52  | .707<br>.750 | 18<br>10  | 53<br>41          | 71<br>51          | 2.2        | 60<br>42        | 1<br>0         | 64<br>28         | 68<br>38        | 5<br>2          | 12         | 206 6.2<br>98 4.5          |
| TOTAL              | 55-22                | 962/17.5              | 97-261            | .372         | 18-72                   | .250  | 92-127          | .724         | 28        | 94                | 122               | 2.2        | 102             | 1              | 92               | 106             | 7               | 35         | 304 5.5                    |
| All*               | 115-41               | 2142/18.6             | 181-505           | .358         | 32-138                  | .232  | 175-260         | .673         | 75        | 188               | 263               | 2.3        | 214             | 3              | 150              | 188             | 17              | 78         | 569 4.9                    |
| * Statistics f     | rom prior            | team/schoo            | l                 |              |                         |       |                 |              |           |                   |                   |            |                 |                |                  |                 |                 |            |                            |
|                    |                      |                       |                   |              |                         |       | PETERS,         | Alec         |           |                   |                   |            |                 |                |                  |                 |                 |            |                            |
|                    |                      | 1                     |                   | 1            |                         | 1     |                 | 1            |           |                   |                   | 1          |                 |                |                  |                 |                 | 1          |                            |
| C                  |                      |                       | Total             |              | 3-Point                 |       | F-Throws        |              | - 66      | Rebou             |                   |            | 6               | ٠.             |                  |                 | 6.00            |            | Scoring                    |
| Season<br>2013-14  | gp-gs                | min/avg<br>1006/29.6  | fg-fga<br>154-314 | .490         | <u>fg-fga</u><br>57-149 | .383  | ft-fta<br>68-88 | .773         | off<br>33 | <u>def</u><br>131 | <u>tot</u><br>164 | 4.8        | <b>pf</b><br>75 | <b>fo</b><br>0 | <u>ast</u><br>49 | <u>to</u><br>65 | <b>blk</b><br>5 | 29         | <u>pts avg</u><br>433 12.7 |
| 2013-14            |                      | 1000/29.0             | 195-399           | .490         | 83-178                  | .365  | 97-117          | .829         | 55<br>64  | 163               | 227               | 6.7        | 67              | 0              | 49               | 49              | 11              | 24         | 570 16.8                   |
| 2015-16            | 26-26                | 784/30.2              | 143-293           | .488         | 61-138                  | .442  | 85-100          | .850         | 60        | 142               | 202               | 7.8        | 57              | 0              | 28               | 40              | 7               | 21         | 432 16.6                   |
| TOTAL              | 94-94                | 2829/30.1             | 492-1006          | .489         | 201-465                 | .432  | 250-305         | .820         | 157       | 436               | 593               | 6.3        | 199             | 0              | 119              | 154             | 23              | 74         | 1435 15.3                  |
|                    |                      |                       |                   |              |                         |       | SKARA, I        | David        |           |                   |                   |            |                 |                |                  |                 |                 |            |                            |
|                    |                      | 1                     | Total             |              | 3-Point                 |       | F-Throws        | s            |           | Rebou             | unds              |            |                 |                |                  |                 |                 |            | Scoring                    |
| Season             | gp-gs                | min/avg               | fg-fga            | pct          | fg-fga                  | pct   | ft-fta          | pct          | off       | def               | tot               | avg        | pf              | fo             | ast              | to              | blk             | stl        | pts avg                    |
| 2014-15            | 34-1                 | 673/19.8              | 66-140            | .471         | 14-48                   | .292  | 38-47           | .809         | 28        | 80                | 108               | 3.2        | 64              | 4              | 60               | 46              | 10              | 20         | 184 5.4                    |
| 2015-16            | 21-13                | 446/21.2              | 51-117            | .436         | 13-48                   | .271  | 29-40           | .725         | 24        | 44                | 68<br>174         | 3.2        | 44              | 2<br>6         | 34<br>94         | 28              | 8               | 9          | 144 6.9                    |
| TOTAL              | 55-14                | 1119/20.3             | 117-257           | .455         | 27-96                   | .281  | 67-87           | .770         | 52        | 124               | 176               | 3.2        | 108             | 0              | 94               | 74              | 18              | 29         | 328 6.0                    |
|                    |                      |                       |                   |              |                         |       | WALKER,         | Darie        | า         |                   |                   |            |                 |                |                  |                 |                 |            |                            |
|                    |                      | [                     | Total             |              | 3-Point                 |       | F-Throws        | s            |           | Rebou             | unds              |            |                 |                |                  |                 |                 |            | Scoring                    |
| Season             | gp-gs                | min/avg               | fg-fga            | pct          | fg-fga                  | pct   | ft-fta          | pct          | off       | def               | tot               | avg        | pf              | fo             | ast              | to              | blk             | stl        | pts avg                    |
| 2014-15            | 34-29                | 924/27.2              | 129-333           | .387         | 53-147                  | .361  | 53-83           | .639         | 31        | 124               | 155               | 4.6        | 52              | 0              | 60               | 56              | 10              | 26         | 364 10.7                   |
| 2015-16<br>TOTAL   | 25-12<br>59-41       | 507/20.3<br>1431/24.3 | 74-187<br>203-520 | .396<br>.390 | 32-88<br>85-235         | .364  | 27-33<br>80-116 | .818<br>.690 | 17<br>48  | 80<br>204         | 97<br>252         | 3.9<br>4.3 | 38<br>90        | 0              | 26<br>86         | 26<br>82        | 3<br>13         | 17<br>43   | 207 8.3<br>571 9.7         |
| TOTAL              | J7 <del>-4</del> 1   | 1431/24.3             | 203-320           | .370         | 03-233                  | .302  | 00-110          | .070         | 40        | 204               | 232               | 4.0        | 70              | U              | 00               | 02              | 13              | 47         | J/1 7./                    |
|                    |                      |                       |                   |              |                         | l     | VALKER,         | Tevon        | n         |                   |                   |            |                 |                |                  |                 |                 |            |                            |
|                    |                      |                       | Total             |              | 3-Point                 |       | F-Throws        | s            |           | Rebou             | unds              |            |                 |                |                  |                 |                 |            | Scoring                    |
| Season             | gp-gs                | min/avg               | fg-fga            | pct          | fg-fga                  | pct   | ft-fta          | pct          | off       | def               | tot               | avg        | pf              | fo             | ast              | to              | blk             | stl        | pts avg                    |
| 2014-15            | 34-33                | 920/27.1              | 119-268           | .444         | 27-79                   | .342  | 84-117          | .718         | 37        | 78                | 115               | 3.4        | 62              | 0              | 57               | 52              | 3               | 37         | 349 10.3                   |
| 2015-16            | 22-22                | 509/23.1              | 78-186            | .419         | 23-70                   | .329  | 44-64           | .688         | 21        | 58                | 79<br>104         | 3.6        | 56              | 2              | 41               | 27              | 3               | 21         | 223 10.1                   |
| TOTAL              | 20-55                | 1429/25.5             | 197-454           | .434         | 50-149                  | .336  | 128-181         | .707         | 58        | 136               | 194               | 3.5        | 118             | 2              | 98               | 79              | 6               | 58         | 572 10.2                   |
|                    |                      |                       |                   |              |                         | l     | WILLIAMS,       | Lexu         | S         |                   |                   |            |                 |                |                  |                 |                 |            |                            |
|                    |                      | 1                     | Total             | - 1          | 3-Point                 |       | F-Throws        | s            |           | Rebou             | unds              |            |                 |                |                  |                 |                 |            | Scoring                    |
| Season             | gp-gs                | min/avg               | fg-fga            | pct          | fg-fga                  | pct   | ft-fta          | pct          | off       | def               | tot               | avg        | pf              | fo             | ast              | to              | blk             | stl        | pts avg                    |
| 2012 14            | 2/1 22               | 706/22 4              | 71 107            | 200          | 20 02                   | 227   | 52.66           | 700          | 12        | 50                | 70                | 2 1        | 70              | 2              | 01               | 50              | 2               | 25         | 222 6.5                    |

2.1 0.8 1.8

12 3

15

58

6

64

70

9

79

.788

.600 .775 70 7 77

2

0 2

81

6 87 59 3 62 35 6 41

3 0 3 6.5 2.2 5.5

222 24 246

.380 .321 .372

28-83

3-17

31-100

.337

.176 .310 52-66

3-5 55-71

71-187

80-215

9-28

796/23.4

884/19.6

88/8.0

34-23

11-0

45-23

2013-14 2015-16

TOTAL