

Contact: AARON LEAVITT Aaron.Leavitt@valpo.edu **Office:** 219.464.6953 **Cell:** 219.476.6680 www.valpoathletics.com Valpo Sports Media Relations Athletics-Recreation Center 1009 Union Street Valparaiso IN 46383

2015-16 Schedule and Results

Date	Opponent	Time/Result
Nov. 3	Indianapolis (exhibition)	W 75-67
Nov. 13	IPFW	W 78-64
Nov. 15	Iona !	W 83-58
Nov. 17	at Rhode Island	W 58-55
Nov. 18	IU Kokomo !	W 78-40
Nov. 19	Trinity Christian !	W 89-42
Nov. 22	at #25/rv Oregon	L 73-67
Nov. 24	at Oregon State !	W 63-57
Nov. 28	at Ball State	L 69-66
Dec. 3	Belmont	W 61-57
Dec. 9	at Indiana State	W 69-63
Dec. 11	at Chicago State	W 71-53
Dec. 19	Missouri State	W 74-45
Dec. 28	at Belmont	L 85-81
Jan. 2	UIC *	W 75-47
Jan. 8	at Oakland *	W 84-67
Jan. 10	at Detroit *	W 92-74
Jan. 14	Milwaukee *	W 68-56
Jan. 16	Green Bay *	W 85-70
Jan. 18	at Youngstown State *	W 96-65
Jan. 22	at Wright State *	L 73-62
Jan. 24	at Northern Kentucky *	W 71-46
Jan. 28	Cleveland State *	W 77-52
Jan. 30	Youngstown State *	7 p.m.
Feb. 6	at UIC *	3 p.m.
Feb. 11	Northern Kentucky *	7 p.m.
Feb. 13	Wright State *	7 p.m.
Feb. 16	at Cleveland State *	6 p.m.
Feb. 19	Oakland *	7 p.m.
Feb. 21	Detroit *	1:30 p.m.
Feb. 26	at Milwaukee *	6 p.m./8 p.m.
Feb. 28	at Green Bay *	1 p.m.
Mar. 5-8	at Horizon League Champi	onship
	(Detroit, Mich.)	

All times Central. Home games in bold and played at Athletics-Recreation Center. ! – Beaver Showcase (Campus sites) * - indicates Horizon League game

#rv/rv Valparaiso (18-4, 8-1 Horizon) Game #23 - Saturday, January 30 - 7 p.m. Youngstown State (9-13, 4-5 Horizon) Athletics-Recreation Center (5,000) - Valparaiso, Ind.

Next Up in Crusader Basketball: Among the winningest teams in the nation, the Valparaiso University men's basketball team looks to add another victory to that side of the ledger on Saturday night as the Crusaders host Youngstown State. The game against the Penguins kicks off the second half of Horizon League action.

Last Time Out: The recipe was the same as it's been all season long for Valpo: defense and rebounding, joined Thursday night by a splash of outside shooting as the Crusaders took care of business at the ARC, defeating Cleveland State by a 77-52 final. The Crusaders out-rebounded CSU by 19 boards, 41-22, and held the Vikings to 40.9% shooting. Alec Peters paced Valpo with 18 points and six rebounds.

Following the Crusaders: *Audio* – WVUR (95.1 FM, Valparaiso) - Todd Ickow (PxP), David Huseman (Color), Tommy Mantice (Sidelines) *Video* - ESPN3.com.

Links for the video, audio and live stats will be available at ValpoAthletics.com.

Head Coach Bryce Drew: Bryce Drew (112-46) is in his fifth season at the helm of the Crusader men's basketball program in 2015-16. In his first four years, Drew has led Valpo to three Horizon League regular season titles, two Horizon League tournament championships and four postseason berths, including a pair of NCAA Tournament appearances. The 2012 and 2015 HL Coach of the Year, Drew ascended to the head coaching position on May 17, 2011 after spending six seasons as an assistant and associate head coach with the Crusaders.

Series Notes: A rivalry dating back to when both teams were in the Mid-Continent Conference, Valpo has owned a distinct advantage in the all-time series over YSU, leading it 31-9, including a dominating 20-1 edge at the ARC. Since joining the Horizon League, the Crusaders are 16-2 against the Penguins and have won their last six meetings. Just early last week, Valpo won the first meeting of the year in Youngstown, 96-65, as Alec Peters and Darien Walker combined for seven first-half 3-pointers to stake the Crusaders to a 24-point halftime lead.



@ValpoBasketball
#ValpoGameday
#GoValpo



Valpo Men's Basketball



Contact: AARON LEAVITT Aaron.Leavitt@valpo.edu Office: 219.464.6953 Cell: 219.476.6680 www.valpoathletics.com Valpo Sports Media Relations Athletics-Recreation Center 1009 Union Street Valparaiso IN 46383

@ValpoBasketball...

...and the @HorizonLeague

- Valpo has been picked to win the Horizon League in preseason polling, earning 36 of the 43 first-place votes.

- The Crusaders have not finished worse than their preseason projection in the last five years.

- Junior Alec Peters was named to the preseason First Team All-League for a second straight season.

- Seniors Vashil Fernandez and Darien Walker and sophomore Tevonn Walker all earned spots on the preseason Second Team.

...looking back at last year

- Valpo won a program-record 28 games en route to the Horizon League regular season and tournament titles.

- The Crusaders advanced to the NCAA Tournament for the ninth time since 1996 and the 14th time overall.

- Valpo has won two of the last three Horizon League Championships and three of the last four HL regular season titles.

- The Crusaders are one of just four programs in league history to capture at least three regular season titles in a four-year span.

- Bryce Drew was named Horizon League Coach of the Year for the second time, as well as NABC District Coach of the Year.

- Alec Peters was a First Team All-League selection and an NABC First Team All-District choice.

- Vashil Fernandez was named HL Defensive Player of the Year and a member of the All-Defensive Team.

- Jubril Adekoya claimed Sixth Man of the Year honors, while Tevonn Walker earned a spot on the All-Freshman Team.

...notes from Cleveland State

- Valpo went 11-of-24 from 3-point range in the win - seven different Crusaders hit 3-pointers as Valpo connected on its third-highest number of triples this year.

- No Crusader played more than 29 minutes, as all 13 active players saw action and 12 different players scored.

- Alec Peters paced Valpo with 18 points and added six rebounds, while David Skara and Shane Hammink chipped in 10 points apiece.

- Keith Carter finished with seven points, seven assists and five rebounds, while Vashil Fernandez posted eight points, eight rebounds and five blocked shots.

- The Crusaders out-rebounded Cleveland State, 41-22, as no Vikings player had more than three rebounds.

- Valpo tallied a season-high 19 assists on its 29 made baskets.

...looking ahead

- The Crusaders head out on the road next Saturday for their lone road game in a five-game stretch, playing at UIC next Saturday afternoon.

- Valpo then returns home the next weekend to host Northern Kentucky (Feb. 11) and Wright State (Feb. 13).

... at the ARC

- Valpo has 15 regular season home games scheduled for the Athletics-Recreation Center in 2015-16 and is already 10-0 at home this year.

- The Crusaders have won 23 consecutive home games dating back to December of 2014.

- The Crusaders posted a 15-1 record at the ARC last season, the second-most home wins in a single season since the building opened.

- Valpo's .938 home winning percentage last year was also the second-best since the ARC opened.

- Over the last 21 years, the Crusaders own a 260-57 (.820) winning percentage on their home court.

There's No Place Like Home

- Every win at the ARC adds further to the Crusaders' record home-court winning streak.

- Valpo enters Saturday's game against Cleveland State with 23 consecutive home wins, breaking the previous record of 20 earlier this month.

- The Crusaders have not lost at home since falling to New Mexico on Dec. 6, 2014 - Valpo went 15-0 at the ARC in the 2015 calendar year.

- The previous 20-game home win streak at the ARC started Nov. 24, 2001 with a win over Milwaukee and came to a close Feb. 1, 2003 with an overtime loss to UMKC.

- Valpo's 23-game home winning streak currently ranks seventh nationally.

@YSUMensHoops

- Youngstown State enters Saturday's game at 9-13 overall this year, including a 4-5 mark in Horizon League play.

- YSU has won consecutive road games over Cleveland State (70-55) and UIC (82-78) since Valpo downed the Penguins on Jan. 18.

- Cameron Morse continues to rank among the league's leading scorers, averaging 18.9 ppg.

- Matt Donlan adds 13.3 ppg on 49.2% shooting from 3-point range as well as the Penguins average 74.8 ppg as a team.

No Doubt In League Play

- Outside of last Friday's loss, the Crusaders have had little drama in the stretch run of Horizon League games, as each of their first eight league wins have come by at least 12 points - including four by at least 25 points.

- Valpo started the HL campaign with six straight wins, all by at least 12 points. - Going back to the 1940's, this is the first time Valpo has won even five league games in a row, all by double figures.

- The Crusaders already own four league road wins by 17 or more points after winning just five such games total over the last four years combined.

Glance at the Rankings

- For the third straight week, Valpo received votes this week in both the AP (9) and the coaches (6) top-25 polls.

- The Crusaders are in their sixth week this year receiving votes in the AP poll, and picked up 30 points last week - their highest total of points ever in the AP poll.

- The Crusaders earned 16 points in the coaches poll last week as well, their highest regular-season tally in poll history (Valpo finished ranked #23 in the postseason poll in 1998).

- As of Thursday's results, Valpo ranked 29th in the nation in RPI.

- Valpo enters this week ranked second in the College Insider Mid-Major Top 25 and fourth in the Mid-Major Madness Power 15.

- Following the win over Detroit and subsequent results, the Crusaders moved up to #18 in Ken Pomeroy's rankings - their high-water mark this season.

- As of Thursday's results, Valpo ranks #24 in the KenPom ratings.

- Valpo closed last season at #61 in the KenPom ratings - its highest year-end ranking was back in 2001-02 (#51).

Getting It Done With Defense

- One of the best defensive teams in the nation last season, the Crusaders have been even stronger defensively this season.

- As of Thursday's results, Valpo ranked second in the nation in Ken Pomeroy's adjusted defensive efficiency, behind only West Virginia.

- Valpo's scoring defense (59.6 ppg) ranks third nationally, while its field goal percentage defense (37.2%) is good for fourth in the nation.

- Valpo has held 10 of its 20 Division I opponents to their worst or second-worst offensive efficiency of the season.

- Valpo has given up 47 or fewer points five times already this year - the first time the program has done that in one season since the 1946-47 campaign.

Crashing the Glass

- Combined with their stellar defense has been a tremendous effort on the glass this season for the Crusaders, as Valpo currently ranks ninth nationally with a ± 10.2 rebound margin.

- Valpo's +31 advantage at Youngstown State was its best against a Division I opponent in at least two decades.

- The Crusaders have been at least +8 on the boards in all eight Horizon League games, including most recently +19 in the win over Cleveland State - their seventh double-figure advantage in nine league games.



Contact: AARON LEAVITT Aaron.Leavitt@valpo.edu Office: 219.464.6953 Cell: 219.476.6680 www.valpoathletics.com Valpo Sports Media Relations Athletics-Recreation Center 1009 Union Street Valparaiso IN 46383

Horizon League Standings						
(throu	gh gam	es of Ja	n. 28)			
E	Horizon Overall					
Team	Team W-L Pct. W-L Pct.					
Valparaiso	8-1	.889	18-4	.818		
Wright State	7-1	.875	13-8	.619		
Milwaukee	5-3	.625	14-7	.667		
Green Bay	5-3	.625	13-8	.619		
Oakland	5-3	.625	13-8	.619		
Youngstown State	4-5	.444	9-13	.409		
Detroit	3-5	.375	9-10	.474		
Northern Kentucky	3-5	.375	7-12	.368		
Cleveland State	2-7	.222	7-15	.318		
UIC	0-9	.000	2-18	.100		

Around the Horizon League

Friday, January 29

*Wright State at Oakland, 6 p.m. *Northern Kentucky at Detroit, 6 p.m. *Green Bay at Milwaukee, 7 p.m.

Saturday, January 30

*Cleveland State at UIC, 3 p.m. *Youngstown State at Valparaiso, 7 p.m.

Sunday, January 31

*Wright State at Detroit, noon

Monday, February 1

*Oakland at Northern Kentucky, 6 p.m.

Thursday, February 4

*Milwaukee at Wright State, 6 p.m.
*Green Bay at Northern Kentucky, 6 p.m.
*Detroit at Cleveland State, 6:30 p.m.
*Oakland at Youngstown State, 6:45 p.m.

Saturday, February 6

*Oakland at Cleveland State, 2 p.m.
*Valparaiso at UIC, 3 p.m.
*Milwaukee at Northern Kentucky, 6 p.m.
*Detroit at Youngstown State, 6 p.m.
*Green Bay at Wright State, 6 p.m.

- In league play to date, Valpo owns an average edge on the boards of +17.1, while Vashil Fernandez (10.1 rpg) and Alec Peters (9.0 rpg) rank 1-2 in the league in rebounding in league-only action.

- With 413 rebounds halfway through league-only play, Valpo is on pace to shatter the previous record for league-only rebounds of 689 - the Crusaders are also on track to shatter the record for league-only rebounding margin of +11.1.

Continued Success Within the League

- Valpo has been strong within Horizon League play since joining the league prior to the 2007-08 season.

- The Crusaders own a league record of 93-54 (.633) over the last eight-plus years and have had just one sub-.500 season in league play.

- Valpo has captured three of the last four Horizon League regular season titles. - In Bryce Drew's fifth season at the helm, the Crusaders are 57-18 (.760) within Horizon League play.

Look at the Record Book

- Both senior Vashil Fernandez and junior Alec Peters are moving up the Crusader career record books in a number of categories.

- Most notably, Fernandez owns 225 career blocked shots - just three from tying and four from passing Raitis Grafs' Valpo career record of 228.

- Fernandez also ranks 15th in Crusader history with 577 career rebounds.

- Meanwhile, Peters moved into 14th place in Valpo history in scoring against CSU with 1,379 career points - 16 shy of 13th place and 91 away from cracking the top-10.

- Peters also ranks second in 3-point % (43.7%), fourth in 3-pointers made (195), eighth in free throw % (82%) and 17th in rebounding (564).

What's Back This Season

- If you said "everything", you'd be close – the Crusaders return nearly all their players from last year's record-setting squad.

- 10 of last year's 11 letterwinners are back for Valpo in 2015-16, comprising 98.8% of its scoring and rebounding and 98.3% of its minutes played from last year's squad.

- Valpo is the only D-I team in at least the last three years to return all five starters from a team which won at least 28 games.

- Forward David Chadwick, who averaged 2.3 points and 1.3 rebounds per game in 12 appearances last year, is the only loss from last season.

What's New

- With so much returning from last year, the Crusaders have still found room for some new faces on this year's squad.

- Lexus Williams is back for the Crusaders after missing the entirety of last season with a knee injury.

- LSU transfer Shane Hammink and UMKC transfer Chandler Levingston Simon are both eligible this season after sitting out last year.

- Derrik Smits is the lone freshman on this year's team – the 7'1" center was an Indiana All-Star at Zionsville H.S.

High Praise Entering the Year

- With the glut of returnees from last year's team, the Crusaders were on the receiving end of high praise from a myriad of national outlets entering the season.

- ESPN.com, SI.com, NBCSports.com, NCAA.com and CBSSports.com all listed Valpo at or near the top of their respective top mid-major teams during the preseason.

- The Crusaders were #35 in Ken Pomeroy's preseason ratings and were ranked #41 entering the year by CBSSports.com.

Media Relations Information

Requests to cover home men's basketball games should be made through Aaron Leavitt, Assistant Director of Athletics for Media Relations, by contacting 219.464.6953 or Aaron.Leavitt@valpo.edu . Press row seating is available at the ARC for working media only. Updated statistics and notes from both schools will be available in the media room.

During the week, all player and coach interview requests should be directed to Aaron Leavitt. Media planning to attend practice should call ahead to confirm practice time. Game-day interviews prior to the contest are not permitted. Coach Drew and requested players will be available following the game in the media room.



Contact: AARON LEAVITT Aaron.Leavitt@valpo.edu Office: 219.464.6953 Cell: 219.476.6680 www.valpoathletics.com Valpo Sports Media Relations Athletics-Recreation Center 1009 Union Street Valparaiso IN 46383

- Valpo picked up five points in the preseason AP Top 25 poll.

- Individually, head coach Bryce Drew was tabbed one of 10 Coaches on the Rise by CBSSports.com's Jon Rothstein.

- Vashil Fernandez was listed among the nation's top-seven rim protectors by NCAA.com.

- Alec Peters is one of 20 players on the watch list for the Karl Malone Award, presented to the nation's top power forward, and is also on the watch list for the Lou Henson Award.

Oh Canada!

- Valpo went on an international tour this past August to Canada, spending time in Montreal and Ottawa.

- It marks the second time in program history that the Crusaders have taken advantage of the chance to take an international trip.

- Valpo went 4-1 on the trip, with wins over the Montreal All-Stars, Brookwood Elite, McGill and Ottawa, and a loss to five-time defending national champion Carleton.

- Shane Hammink scored in double figures in all five games of the trip to lead the Crusaders.

The International Flavor

- This year's squad continues the international pipeline that Valpo has cultivated over the past two decades.

- The Crusaders boast five international players on this year's roster from four different countries.

- Represented are Canada (Joseph, T. Walker), Croatia (Skara), Jamaica (Fernandez) and Netherlands (Hammink).

- Over the past two decades, Valpo has welcomed 31 international players from 18 different countries.

NBA Lineage

- Three members of this year's Crusader roster boast fathers who played at the highest level of pro basketball - in the NBA.

- Most notably, Derrik Smits' father, Rik, played 12 seasons with the Indiana Pacers and was an All-Star.

- Chandler Levingston Simon's father, Cliff Levingston, was an 11-year NBA vet who won two titles with the Chicago Bulls.

- Shane Hammink's father, Geert, was a 1993 first-round draft pick who played parts of three seasons in the NBA.

Bryce Drew

- Bryce Drew is in his fifth season as head coach of @ValpoBasketball and is in his 11th season overall on the coaching staff.

- Drew was named HL Coach of the Year in 2014-15, leading Valpo to a

school-record 28 victories and the league regular season and tournament titles. - In 2013-14, Drew led the Crusaders to 18 wins and their fourth straight postseason berth.

- In 2012-13, Drew guided Valpo to its second straight regular season title, its first tournament title and a then-school record 26 wins.

- Drew was named Horizon League Coach of the Year in 2011-12 in his first season as head coach, winning 22 games and the league regular season title.

- Drew was the first Crusader men's basketball Coach of the Year since 2001-02, when dad Homer won the honor in the Mid-Con.

Drew ranks second among head coaches in program history in career wins.
 Prior to coaching, Drew spent seven seasons playing professionally, including six seasons in the NBA.

- Drew was a two-time Mid-Con MVP in his playing days with Valparaiso, helping the team to three NCAA tournament appearances.

- Drew hit "The Shot", a buzzer-beating 3-pointer in the first round of the 1998 NCAA tournament, to lift the Crusaders over Ole Miss.

- "The Shot" was named one of the top-35 All-Time Madness Moments by the NCAA as part of the celebration of 75 Years of March Madness.

#DrewFamilyDynasty

- Bryce is the third member of the Drew family to serve as head coach of the Valpo program.

- Father Homer was head coach from 1988-2002, and then returned to lead Valpo from 2003-11.

- Brother Scott (current head coach of Baylor) led the Crusaders during the 2002-03 season after nine seasons as an assistant under Homer.

- A Drew has been at the helm of the Crusaders for the last 27 years.

- The Drew family has combined to lead Valpo to 503 victories and 14 postseason appearances.

- Overall, the trio of Drews owns 1,016 collegiate victories over a combined 47 seasons of head coaching.

#CoachesWhoCanPlay

- Valpo boasts one of the nation's highest-scoring staffs, as a trio of coaches combined for 4,211 points during their D-I careers.

- Head coach Bryce Drew scored 2,142 points during his four-year career with the Crusaders.

- Assistant coach Roger Powell Jr. tallied 1,178 points during his four-year career with Illinois.

- Assistant coach Matt Lottich poured in 891 points over his four-year career at Stanford.

- Assistant coach Luke Gore also played collegiately at NAIA Bethel [Tenn.] College.

Alec Peters

Peters has scored in double figures in 21 of 22 games this season, including most recently a game-high 18 points in the win over Cleveland State last time out.
Peters has tallied eight double-doubles this year.

- Peters tied for team-high honors with 18 points in just 14 minutes, going 4-for-4 from 3-point range, in the win at Youngstown State.

- Peters posted 21 points and 13 rebounds in the win over Green Bay.
- Peters recorded new career highs with 39 points and 14 rebounds in the win
- at Detroit, earning league and mid-major Player of the Week honors.
- Peters posted 19 points and 10 rebounds in the win over Missouri State.

 Peters matched a Valpo program record by going 6-of-6 from 3-point range in the win over Chicago State in a 26-point effort.

- Peters posted a game-high 17 points in the home win over Belmont, 14 of which came in the second half.

- Peters led all players with 28 points at Ball State, hitting five 3-pointers and matching a career high with 10 field goals made.

- Peters opened the season with game highs of 24 points and seven rebounds in the win over IPFW.

- Peters was named to the preseason First Team All-Horizon League this year after earning First Team All-League honors last season.

- Peters was one of 20 players on the preseason watch list for the Karl Malone Award, given to the nation's top power forward.

- Peters was also on the watch list for the Lou Henson Award, awarded to the nation's top mid-major player.

- Peters was a First Team NABC All-District 12 honoree last year as a sophomore.

- Peters became the first player in Crusader history to reach the 1,000-point milestone by the end of his sophomore year.

- Peters led the Crusaders in 2014-15, averaging 16.8 points and 6.7 rebounds per game, both of which ranked among the top-six in the league.

- Peters finished ninth in the nation in Ken Pomeroy's Offensive Rating metric among players using at least 20% of their team's possessions.

- Peters also ranked third in the league in 3-pointers/game (2.4) and 3-point percentage (46.6%) and fourth in free throw percentage (82.9%).

- Peters was the Horizon League Championship tournament MVP last year and was an All-Freshman Team honoree in 2013-14.

Vashil Fernandez

- Fernandez posted eight points, eight rebounds and five blocked shots last time out in the win over Cleveland State.

- Fernandez tallied his second consecutive double-double with 10 points and 12 rebounds in the win at Youngstown State.

- Fernandez was named #HLMBB Player of the Week following his performances in the wins over Milwaukee and Green Bay.



Contact: AARON LEAVITT Aaron.Leavitt@valpo.edu Office: 219.464.6953 Cell: 219.476.6680 www.valpoathletics.com Valpo Sports Media Relations Athletics-Recreation Center 1009 Union Street Valparaiso IN 46383

- Fernandez posted his second double-double of the year, finishing with 13 points (6-7 FG), 11 rebounds and five blocks in the win over Green Bay.

- Fernandez paced the Crusaders with a season-high 14 points and nine rebounds, hitting his first six field goals, in the Milwaukee win.

- Fernandez narrowly missed a double-double in Valpo's win at Oakland with nine points and a game-best 12 rebounds.

- Fernandez set a season best with 13 rebounds and blocked six shots in the Crusaders' home win over UIC.

- Despite playing just 21 minutes due to foul trouble, Fernandez led Valpo with seven rebounds and four blocks at #25/rv Oregon.

- Fernandez scored in double figures against Rhode Island (12) and Trinity Christian (11).

- Fernandez finished just one block shy of his own single-game record versus Iona, registering seven blocks.

- Fernandez was named a Second Team All-Horizon League preseason honoree entering this season.

- Fernandez was granted a fourth season of athletic eligibility by the NCAA over the summer.

- Fernandez was the Horizon League Defensive Player of the Year in 2014-15, blocking a school-record 98 shots.

- Fernandez ranked 11th in the nation in blocks/game and ranked sixth nationally in block percentage.

- Fernandez currently sits just three blocks shy of the Valpo career record of 228.

Darien Walker

- Walker hit five first-half 3-pointers en route to a team-best 17 points at Wright State.

- Walker went 4-for-5 from the 3-point line in tying for team-high honors with 18 points in the win at Youngstown State.

- Walker narrowly missed a double-double in the victory over Green Bay, coming off the bench with 10 points and nine rebounds.

- Walker scored 11 points off the bench in the home win over UIC.

- Walker scored 12 points in back-to-back Crusader wins over Indiana State and Chicago State.

- Walker hit three 3-pointers in an 11-point, three-steal effort at #25/rv Oregon.

- Walker led the Crusaders with 20 points versus Trinity Christian and also pulled down 10 rebounds.

- Walker was a preseason Second Team All-League choice entering this season.

- Walker was a finalist for the Riley Wallace Award last year, presented to the

nation's top first-year transfer player. - Walker averaged 10.7 points and 4.6 rebounds per game in his first year as a Crusader in 2014-15.

- Walker finished second on the team in scoring and third in rebounding, ranking among the league's top-20 in both categories.

Tevonn Walker

- Walker finished with 10 points in just 17 minutes of action in the win at Northern Kentucky.

- Walker grabbed nine rebounds and handed out three assists in the win at Youngstown State.

- Walker scored 21 points in the win at Detroit, going 8-of-10 from the foul line.

- Walker set a new career high with 24 points in the win at Oakland, going 6-of-8 from 3-point range.

- Walker scored all 13 of his points in the second half at Belmont.

- After missing four games, Walker returned to the lineup in the Missouri State win with 18 points and six rebounds.

- Walker tied for team-high honors with 15 points in the win at Oregon State and led the Crusaders with 14 points at #25/rv Oregon.

- Walker led the Crusaders against Iona with 17 points in just 20 minutes of action.

- Walker was a preseason Second Team All-League choice entering this season.

- Walker earned a spot on the Horizon League All-Freshman Team last year, averaging 10.3 points and 3.4 rebounds per game.

- Walker ranked third on the team in scoring and paced Valpo with 37 steals.

- A two-time league Freshman of the Week, Walker scored in double figures 19 times.

Keith Carter

- Carter finished with seven points, seven assists and five rebounds last time out in Valpo's win over Cleveland State.

- Carter led the Crusaders and matched his season high with 16 points (4-5 3PT) in the win at NKU, adding six rebounds as well.

- Carter handed out assists on each of Valpo's first five baskets and finished with seven assists in the win at Detroit.

- Carter paced the Crusaders with 15 points in their home win over UIC.
- Carter set a season best at Belmont with 16 points while also dishing out five assists. - Carter narrowly missed a double-double in the win over Chicago State, scoring
- nine points and handing out a career-best nine assists. - Carter scored 12 of his 14 points in the first half in the home win over Belmont.
- Carter scored 12 of his 14 points in the first nan in the home will over - Carter went for eight points and seven rebounds at #25/rv Oregon.

- Carter scored in double figures in each of Valpo's first three D-I games this

year, including 12 at Rhode Island. - Carter appeared in 24 games as a junior in 2014-15, missing 10 games in the

Horizon League season due to injury.

- Carter averaged 8.4 points, 3.5 rebounds and a team-high 3.7 assists/game.

- Carter paced the Crusaders in assists 15 times and scored in double figures on eight occasions.

E. Victor Nickerson

Nickerson posted eight points and four rebounds in the win at Youngstown State.
Nickerson scored all 15 points in the final 20 minutes of the win over Indiana State, while adding seven rebounds as well.

- Nickerson scored all of his 16 points in the second half at Ball State, matching a career high.

- Nickerson returned from offseason wrist surgery in the win over Iona, posting 10 points in 12 minutes off the bench.

- Nickerson appeared in 33 games in his first season as a Crusader in 2014-15, starting the last 17 games.

- Nickerson averaged 6.2 points per game and ranked second on the team with 64 total assists.

- Nickerson earned a spot on the Horizon League All-Tournament Team.

Jubril Adekoya

- For the third time in his career, Adekoya scored in double figures at YSU, finishing with 12 points (4-5 FG, 4-4 FT).

- Adekoya posted eight points and six rebounds in the win over Milwaukee.

- Adekoya hit all four of his field goal attempts to finish with nine points at #25/rv Oregon.

- Adekoya scored a career-high 20 points on 8-of-10 shooting in the win over IU Kokomo.

- Adekoya posted eight points and a game-high seven rebounds off the bench versus IPFW.

- Adekoya was the Horizon League Sixth Man of the Year last season.

- Adekoya averaged 4.7 points and 4.2 rebounds per game as a sophomore, and shot 59.3% from the field during league-only play.

Shane Hammink

- Hammink scored in double figures for a second straight game with 10 points last time out in the win over Cleveland State.

- Hammink contributed 14 points off the bench in the win at NKU.

- Hammink finished 4-of-5 from the floor and 4-of-5 from the foul line for 12 points in the win over Green Bay.

- Hammink came up with 13 points off the bench in the win over UIC.

- Hammink set a new season best and led Valpo with 19 points at Belmont, hitting 7-of-11 from the field.

- Hammink tied for team-high honors with 15 points in the win at Oregon State, including three monster dunks.

- Hammink scored in double figures in four of his first five games as a Crusader, including 16 points in the win over Iona.

- Hammink is eligible to play this season after sitting out last year post-transfer from LSU and has two seasons of eligibility remaining.

- Hammink scored in double figures in each of the Crusaders' five games on their summer trip to Canada.



Men's Basketball Game Notes

Contact: AARON LEAVITT Aaron.Leavitt@valpo.edu **Office:** 219.464.6953 **Cell:** 219.476.6680 www.valpoathletics.com Valpo Sports Media Relations Athletics-Recreation Center 1009 Union Street Valparaiso IN 46383

David Skara

- Skara tallied 10 points, including a pair of dunks, last time out in the home win over Cleveland State.
- Skara posted 10 points and five rebounds in the win at Detroit.
- Skara set a new career best with six assists and scored nine points in the win at Oakland.
- Skara hit 5-of-6 from the floor for 13 points while adding five rebounds at Belmont.
- Skara scored 12 points in 27 minutes of action in the win at Indiana State.
- Skara finished the season opener versus IPFW with 14 points and seven rebounds off the bench.
- Skara averaged 5.4 points and 3.2 rebounds per game in 2014-15 as a freshman.

- Skara was a member of the Horizon League All-Tournament Team after pacing Valpo with 12 points in the title game win over Green Bay.

Max Joseph

- Joseph earned his first career start versus IU Kokomo, posting six points, seven rebounds and five assists.
- Joseph averaged 10.9 minutes per game over 28 appearances as a rookie in 2014-15.

- Joseph stepped into the backup point guard role in 10 games Keith Carter missed due to injury, playing

16.4 minutes/game and posting an assist/turnover ratio of better than 2-to-1.

Nick Davidson

- Davidson scored a career-best 13 points in 32 minutes off the bench in the win over IU Kokomo, while also handing out four assists without a turnover.

- Davidson appeared in 15 games for the Crusaders as a sophomore in 2014-15.

- Davidson scored a season-high eight points at James Madison.

Chandler Levingston Simon

- Levingston Simon debuted for Valpo against IU Kokomo with four points and four rebounds.
- Levingston Simon sat out last season after transferring to Valpo from UMKC.
- Levingston Simon, a walk-on, has three seasons of eligibility remaining.

Derrik Smits

- Smits will redshirt the 2015-16 season as he undergoes surgery to repair two torn ligaments in his ankle.
- Smits, the lone true freshman on this year's team, was an Indiana All-Star last season at Zionsville H.S.
- Smits' father, Rik Smits, played 12 seasons in the NBA for the Indiana Pacers.

Superlatives

Double-Digit Scoring:

Valpo - 72.
(Peters - 21; T. Walker - 11; Hammink - 9; D. Walker - 8; Carter - 7; Fernandez - 5; Skara - 5; Nickerson - 3; Adekoya - 2; Davidson - 1)
Opponents - 53.

Double-Digit Rebounding:

Valpo - 15. (Peters - 8; Fernandez - 6; D. Walker - 1) Opponents - 8.

Double Doubles:

Valpo - 12. (Peters - 8; Fernandez - 3; D. Walker - 1) Opponents - 6.

Dunks:

Valpo - 50. (Fernandez - 17; Hammink - 14; Nickerson - 8; D. Walker - 5; Skara - 4; Peters - 2) Opponents - 13.

Valpo When...

2015-16Playing at home10-0Playing on the road8-4	Under Bryce Drew 67-12 39-31	Outrebounding opponents Outrebounded by opponents	2015-16 18-2 0-2	Under Bryce Drew 92-17 16-26
Playing at a neutral site0-0Playing at night (5 p.m. or later local)12-2Playing during the day (noon-4:59 p.m.)5-2	6-3 77-34 32-12	Outscoring opponents Outscored by opponents	18-0 0-4	112-0 0-46
Playing during the morning (before noon) 1-0	3-0	Better FG% than opponents Worse FG% than opponents	17-0 1-4	99-13 13-33
Leading at halftime17-2Tied at halftime0-0Trailing at halftime1-2	89-12 0-0 23-34	Better FT% than opponents Worse FT% than opponents	15-2 3-2	68-20 42-25
Trailing at halftime1-2Playing overtime0-0	3-2	Fewer turnovers than opponents More turnovers than opponents	12-2 5-2	46-12 54-33
Playing in November6-2Playing in December4-1Playing in January8-1Playing in February0-0	28-10 22-12 32-10 24-7	Scoring 80 or more points Scoring 70-79 points Scoring 60-69 points Scoring less than 60 points	6-1 7-0 4-3 1-0	33-5 43-5 27-12 9-24
Playing in March0-0Playing on Sunday3-1Playing on Monday1-1Playing on Transday2.0	6-7 14-7 4-3	Opponents score 80 or more points Opponents score 70-79 points Opponents score 60-69 points Opponents score less than 60 points	0-1 2-2 4-1 12-0	4-11 20-12 30-17 58-6
Playing on Tuesday2-0Playing on Wednesday2-0Playing on Thursday4-0Playing on Friday3-1Playing on Saturday3-1	15-3 12-7 12-5 18-11 37-10	Game decided by 5 points or less Game decided by 6-10 points Game decided by 11-15 points Game decided by more than 15 points	2-2 2-1 3-1 11-0	26-14 24-10 19-12 43-10



Contact: AARON LEAVITT Aaron.Leavitt@valpo.edu **Office:** 219.464.6953 **Cell:** 219.476.6680 www.valpoathletics.com

> Hometown/High School [Prev. School] Maywood, Ill./Proviso East [Saint Louis] Atlanta, Ga./Norcross [Charlotte] Montreal, Quebec/Vanier College Montreal, Quebec/Vanier College

Zadar, Croatia/Ekonomska Skola Zadar

Vernon Hills, Ill./Stevenson [UMKC]

Chicago, Ill./Marist Zionsville, Ind./Zionsville Munster, Ind./Andrean Tinley Park, Ill./Andrew Washington, Ill./Washington Valpo Sports Media Relations Athletics-Recreation Center 1009 Union Street Valparaiso IN 46383

2015-16 Valparaiso Men's Basketball Roster

#	Name	Pos.	Ht.	Wt.	Yr.
0	Keith Carter	G	6-1	180	Sr.
1	E. Victor Nickerson	G/F	6-8	185	R-Sr.
2	Tevonn Walker	G	6-2	200	So.
3	Max Joseph	G	6-1	210	So.
5	Darien Walker	G	6-3	220	Sr.
10	David Skara	F	6-8	205	So.
11	Shane Hammink	G	6-7	210	R-Jr.
14	Vashil Fernandez	F	6-10	260	R-Sr.
15	Lexus Williams	G	6-0	160	R-So.
21	Derrik Smits	С	7-1	235	Fr.
22	Nick Davidson	G	6-4	195	Jr.
23	Jubril Adekoya	F	6-7	230	Jr.
25	Alec Peters	F	6-9	230	Jr.
30	Chandler Levingston Simon	ı F	6-7	230	R-So.

Coaching Staff

Head Coach: **Bryce Drew** (Valparaiso, 1998) – 5th season Assistant Coaches: **Roger Powell Jr.** – 5th season; **Luke Gore** – 14th season; **Matt Lottich** – 3rd season Director of Basketball Operations: **Luke Simons** – 1st season Strength and Conditioning Coach: **Derek Bol** - 4th season

Valpo Vei	rsus Youngst	town	State
Date	Site	W/L	Score
Jan. 17, 2008	Youngstown, Ohio	W	67-61
Feb. 16, 2008	Valparaiso, Ind.	W	77-58
Dec. 4, 2008	Youngstown, Ohio	W	68-57
Feb. 28, 2009	Valparaiso, Ind.	W	67-59
Jan. 14, 2010	Valparaiso, Ind.	W	70-66
Feb. 13, 2010	Youngstown, Ohio	W	77-75
Jan. 7, 2011	Valparaiso, Ind.	W	79-55
Feb. 5, 2011	Youngstown, Ohio	W(ot)	86-78
Mar. 1, 2011	Valparaiso, Ind.	W	80-71
Jan. 13, 2012	Valparaiso, Ind.	W	76-62
Feb. 11, 2012	Youngstown, Ohio	L	71-53
Jan. 30, 2013	Youngstown, Ohio	L	80-68
Feb. 26, 2013	Valparaiso, Ind.	W	73-64
Jan. 23, 2014	Youngstown, Ohio	W	74-71
Feb. 22, 2014	Valparaiso, Ind.	W	68-66
Jan. 4, 2015	Valparaiso, Ind.	W	79-64
Jan. 19, 2015	Youngstown, Ohio	W	77-62
Jan. 18, 2016	Youngstown, Ohio	W	96-65
0-1		7	1. 1. 1

Only games since Valpo joined Horizon League listed All-time series: Valpo leads 32-9 At Valpo: Valpo leads 20-1 At Youngstown State: Valpo leads 11-8 At neutral site: Valpo leads 1-0

Pronunciation Guide

Chicago, Ill./Simeon [John A. Logan/Arizona Western]

Kingston, Jamaica/Princeton Day [Md.] Academy

Millingen aan de Rijn, Netherlands/Oakley College [LSU]

Jubril Adekoya: juh-BRILL add-uh-KOY-uh Vashil Fernandez: va-SHEEL Shane Hammink: HAM-ink David Skara: SKAR-uh Tevonn Walker: tuh-VONN (first syllable sounds like the Le in LeBron)

Among the Horizon League Leaders

Individua	al Leaders (within	top 5)	
Keith Carter	Assist/TO Ratio	2nd	2.5
Keith Carter	Assists	5th	4.0
Vashil Fernandez	Blocked Shots	1st	2.6
Vashil Fernandez	Rebounding	4th	7.9
Shane Hammink	Field Goal Pct.	4th	.539
Alec Peters	Free Throw Pct.	3rd	.856
Alec Peters	3-Point Pct.	4th	.462
Alec Peters	3-Pointers Made	4th	2.5
Alec Peters	Scoring	5th	17.1
Alec Peters	Rebounding	5th	7.8
Toom	Leaders (within to	m 3)	
Scoring Defense	Leauers (within to	1st	59.6
Scoring Margin		1st	+15.3
Field Goal Pct. Defer	250	1st	.373
Rebounding Offense		1st	42.0
Rebounding Margin		1st	+10.2
3-Point Pct. Defense		2nd	.315
Free Throw Pct.			
Steals		3rd 2rd	.728 7.4
Stears		3rd	7.4



Contact: AARON LEAVITT Aaron.Leavitt@valpo.edu Office: 219.464.6953 Cell: 219.476.6680 www.valpoathletics.com Valpo Sports Media Relations Athletics-Recreation Center 1009 Union Street Valparaiso IN 46383



Bryce Drew Head Coach 5th Season 112-46 overall and at Valpo Valparaiso, 1998

A two-time Horizon League Coach of the Year, Bryce Drew was named head coach of the Valparaiso men's basketball program in May of 2011 and is in his fifth season at the helm of the program in 2015-2016.

Drew navigated perhaps his toughest coaching job during the 2014-2015 season, leading the Crusaders to the top of the league despite returning less than half his scoring from the previous year and losing his incumbent starting point guard to injury over the summer. The 2014-2015 campaign saw the Crusaders set a new program single-season record with 28 wins. Along

the way, Valpo earned its third Horizon League regular season title and second league tournament crown in Drew's four seasons, earning Drew Coach of the Year honors for the second time, and returned to the NCAA Tournament for the second time in the last three years. He guided Alec Peters to a First Team All-League campaign, while also coaching the league's Defensive Player of the Year (Vashil Fernandez) and Sixth Man of the Year (Jubril Adekoya), as well as an All-Freshman selection (Tevonn Walker).

Drew reloaded the Valpo program entering the 2013-2014 campaign, as despite returning less than 25% of the scoring from the previous year's squad, the Crusaders won 18 games and earned their fourth consecutive postseason berth. Drew coached a First Team All-League and an All-District selection in Lavonte Dority, while a pair of members of the Crusaders' talented freshman class earned Horizon League All-Freshman Team accolades.

Drew guided the Crusaders to their second straight Horizon League regular season title during the 2012-2013 season and also led Valpo to its first Horizon League Championship crown, returning the Crusaders to the NCAA Tournament for the first time since 2004. Along the way, Valpo won a school-record 26 games, including a record 16 victories at the ARC and a Division I-best 10 true road victories. Drew guided four players who earned postseason honors from the Horizon League, including a pair of All-District honorees in Ryan Broekhoff and Kevin Van Wijk.

Drew led Valpo to 22 victories in his rookie season at the helm of the program, including a 14-4 mark in Horizon League play to capture the league regular season title by two games. He also guided the Crusaders to the Postseason NIT. Drew was honored as the Horizon League Coach of the Year for his efforts on the bench, while he coached two First Team All-League selections in Van Wijk and Broekhoff, the latter of whom was named the league Player of the Year and an Honorable Mention All-American.

Drew, the most decorated player in Crusader men's basketball history, spent the six seasons prior to his hiring as head coach as a member of the Valparaiso coaching staff, including the previous five years as associate head coach. Drew, who helped guide Valpo through their transition into a top-ten league in the Horizon League, became just the fourth new head coach of the Crusader men's basketball program in the last 31 years.

As a student-athlete, Drew cemented himself as the best player in Valparaiso men's basketball history. Drew, who arrived at Valpo after earning Indiana Mr. Basketball honors and being named Indiana Gatorade Player of the Year in 1994, began his career by garnering Mid-Continent Conference Newcomer of the Year and Mid-Con Tournament MVP honors as a freshman. Drew, a four time All-Conference honoree, shined during the conference tournaments, earning All-Tournament Team honors each of his four seasons and picking up three Mid-Continent Conference Tournament MVP awards. He was also twice decorated as Mid-Con Most Valuable Player, one of only four players to be so honored twice in their career. Drew's career culminated as a senior by being named a Third Team All-American by the Basketball Times.

Drew led the Crusaders to four Mid-Continent Conference regular season championships, four tournament titles and three trips to the NCAA Tournament. Drew, the career leader in points (2,142), three-point field goals (364) and assists (626) at Valpo, etched his name into the American consciousness in 1998 when he hit "The Shot" in the first round of the NCAA Tournament to beat Ole Miss. The play, in which Drew caught a tip pass from teammate Bill Jenkins off a full-court feed from Jamie Sykes, won Drew an ESPY award and gave Valpo its first NCAA Tournament win in school history, propelling the Crusaders to the Sweet Sixteen.

Drew also excelled internationally during his time on the court with the Crusaders, playing for the gold-medal winning Team USA at the World University Games in 1997. Following his collegiate career, Drew again made school history when the Houston Rockets drafted him with the 16th pick in the 1998 NBA Draft, the first time a Crusader had been chosen in the first round. Drew's NBA career lasted six seasons with the Rockets, Chicago Bulls, and Charlotte and New Orleans Hornets, with his best season coming in 2000-2001 when he started 41 games for the Bulls, averaging 6.3 points and 3.9 assists per game. A prolific shooter, Drew set a Hornet record when he connected on nine consecutive three-point attempts. He competed in the postseason twice as a pro, with Houston in 1999 and with Charlotte in 2002.

Over the course of his NBA career, Drew scored over 1,000 points and made 37% of his three-point attempts. In 1999, he was honored by the NBA with the Henry P. Iba Citizen Athlete Award for sportsmanship. Drew played alongside 12 NBA All-Stars during his time in the NBA, including three players who were named among the Top 50 NBA Players of All Time. He also played under a quintet of head coaches who have combined for five NBA Championship rings. Following his six seasons in the NBA, Drew played professionally overseas for a season, playing for Reggio Calabria (Italian Serie A) and Pamesa Valencia (Spanish Liga ACB) before returning to the States to join the Crusader coaching staff.

Drew is twice a member of the Valparaiso University Hall of Fame, as he was inducted as an individual in 2003 and as part of the 1997-1998 Sweet Sixteen team in 2009. He also has been honored as one of the 150 most influential people in Valparaiso University's 150 years.

Drew graduated from Valparaiso in 1998 with a bachelor's degree in sports management and a minor in business. He and his wife Tara reside in Valparaiso with their son, Bryson.



Contact: AARON LEAVITT Aaron.Leavitt@valpo.edu **Office:** 219.464.6953 **Cell:** 219.476.6680 www.valpoathletics.com Valpo Sports Media Relations Athletics-Recreation Center 1009 Union Street Valparaiso IN 46383

#0 Keith Carter Guard * 6'1" * 180 lbs. * Senior Maywood, III. * Proviso East [Saint Louis]



2015-16: Opened season with 10 points, four assists and three steals in Nov. 13 win over IPFW, pacing Crusaders in latter two categories ... scored 11 points (3-5 FG) and tied for team-high honors with five assists against just one turnover in win over Iona Nov. 15 ... scored all 12 of his points at Rhode Island Nov. 17 in the second half, going 4-for-4 from the field in the final 20 minutes ... dressed, but DNP-CD Nov. 18 versus IU Kokomo ... scored five points and grabbed five rebounds in Nov. 19

win over Trinity Christian ... scored eight points and grabbed seven rebounds Nov. 22 at #25/v Oregon ... finished with five points, five rebounds and game-high four assists in win at Oregon State Nov. 24 ... posted seven points, five rebounds and four assists at Ball State Nov. 28 ... scored 12 of his 14 points in the first half, helping Valpo to four-point halftime lead in win over Belmont Dec. 3 ... knocked down a pair of 3-pointers in scoring seven points at Indiana State Dec. 9 ... narrowly missed a double-double in win at Chicago State Dec. 11, finishing with nine points and nine assists ... set new career high for assists against the Cougars and also matched career best with four steals ...scored eight points and dished out seven assists in Dec. 19 win over Missouri State ... scored 16 points and handed out five assists Dec. 28 at Belmont ... paced the Crusaders with 15 points (5-8 FG; 3-5 3PT) and added four assists and three steals in Jan. 2 win over UIC ... tied for game-high honors with six assists and added nine points Jan. 8 in win at Oakland ... assisted on Valpo's first five baskets and finished with seven assists and seven points in win at Detroit Jan. 10 ... tallied eight points and four assists in Jan. 16 win over Green Bay ... matched season high with 16 points, hitting 4-of-5 3-pointers, in Jan. 24 win at Northern Kentucky ... finished with seven points, five rebounds and seven assists in win over Cleveland State Jan. 28.

2014-15: Appeared in 24 games as a junior, starting on 17 occasions ... averaged 8.4 points, 3.5 rebounds and a team-high 3.7 assists per game ... also added 30 steals, second best on the team ... scored in double figures on eight occasions ... led Valpo in assists 15 times ... posted 10 points on 4-of-5 shooting versus IU South Bend Nov. 19 ... set career high with seven assists in win over Arkansas-Pine Bluff on Nov. 21 ... matched career best with seven assists in win over Murray State the next night, a mark he would match against New Mexico (Dec. 6) and at IPFW (Dec. 20) ... scored 12 points and grabbed seven rebounds Dec. 10 versus Trinity International ... pulled down eight boards and dished out five assists in victory over Ball State Dec. 13 ... scored in double figures five straight games Dec. 20-Jan. 4, including season-best 18-point efforts at IPFW (Dec. 20) and Oakland (Jan. 2) ... went 7-of-11 from the field against the Mastodons, including a perfect 4-of-4 performance from 3-point range ... also connected on four triples against the Golden Grizzlies ... ended string of consecutive double-figure games with 15-point, 10-rebound double-double in win over Youngstown State Jan. 4, his first career double-double and a career-high rebounding effort ... also handed out four assists without a turnover against the Penguins ... missed 10 games due to injury suffered late in win over YSU, returning Feb. 15 at Milwaukee ... scored eight points, including career-best five free throws (5-6), grabbed seven rebounds and dished out six assists in win over YSU. To in Horizon League title game ... recorded five assists against just one turnover in NCAA Tournament game against Maryland Mar. 20.

2013-14: Sat out first semester due to NCAA transfer regulations ... debuted for the Crusaders Dec. 21 against Southeastern, scoring eight points and handing out five assists ... appeared in each of the season's final 22 games, averaging 5.7 points and 2.3 assists per game ... connected at a 40% rate from 3-point range on the season ... scored career-high and team-best 19 points Jan. 2 in come-from-behind win over UIC, going 7-of-8 from the field ... scored in double figures three times on the year, also posting 10 points apiece at Oakland (Jan. 4) and against Milwaukee (Jan. 18) ... also grabbed season-best five rebounds at Oakland ... tallied at least four assists on six occasions, including a season-high six helpers versus Youngstown State (Feb. 22) ... registered seven points and five assists without committing a turnover in CIT game against Columbia Mar. 18.

2012-13 (Saint Louis): Appeared in three games for the Billikens as a freshman while dealing with an injury ... scored six points in 21 minutes against Eastern Illinois and three points in 14 minutes versus USC Upstate ... also saw action against Santa Clara ... transferred to Valpo prior to the start of the spring semester.

Prep: A four-year letterwinner for the Pirates ... runner-up for Illinois Mr. Basketball 2012 ... a first-team All-State honoree from both the Associated Press and Chicago Tribune as a senior ... helped lead Proviso East to a runner-up finish in the 4A state championship and a 32-1 record during his final season ... averaged more than 20 points and five assists per game as a senior ... earned All-Conference honors his junior and sophomore seasons ... named MVP of the

CAREER HIGHS (at Valpo)		Proviso West Tournament his senior year after	201	5-16 SEASON HIGHS
Points	19, UIC (1/2/14)	averaging more than 17 ppg during the four- game tourney played AAU basketball for	Points	16, twice (M.R. 1/24/16)
Rebounds	10, Youngstown St. (1/4/15)	Next Level Performance.	Rebounds	7, at Oregon (11/22/15)
Assists	9, at Chicago State (12/11/15)		Assists	9, at Chicago State (12/11/15)
Steals	4, four times (M.R. 12/11/15)	Personal: Keith is the son of Keith Carter	Steals	4, at Chicago State (12/11/15)
Blocks	1, 13 times (M.R. 1/16/16)	Sr. and Rosalyn Martin major is sports	Blocks	1, five times (M.R. 1/16/16)
FG Made	7, three times (M.R. 1/2/15)	management.	FG Made	6, Belmont (12/3/15)
3PT Made	4, three times (M.R. 1/24/16)		3PT Made	4, at Northern Kentucky (1/24/16)
FT Made	5, twice (M.R. 11/14/15)		FT Made	5, IPFW (11/13/15)



Contact: AARON LEAVITT Aaron.Leavitt@valpo.edu **Office:** 219.464.6953 **Cell:** 219.476.6680 www.valpoathletics.com Valpo Sports Media Relations Athletics-Recreation Center 1009 Union Street Valparaiso IN 46383

#1 E. Victor Nickerson G/F * 6'8" * 185 lbs. * R-Senior Atlanta, Ga. * Norcross [Charlotte]



2015-16: Did not dress in season opener versus IPFW Nov. 13 ... returned sooner than expected from offseason wrist surgery Nov. 15 in win over Iona, scoring 10 points (3-6 FG, 4-4 FT) in 12 minutes of action off the bench ... grabbed four rebounds in Nov. 17 victory at Rhode Island ... played career-high 35 minutes

Nov. 18 against IU Kokomo, pulling down career-best nine rebounds to go with four points ... finished with five points and three rebounds in Nov. 19 win over Trinity Christian ... scored seven points in 18 minutes off the bench in Nov. 24 win at Oregon State ... started for the first time this season Nov. 28 at Ball State, tying his career best with 16 points - all of which came in the second half ... also tallied five rebounds and four assists against the Cardinals ... scored nine points and grabbed six rebounds in Dec. 3 win over Belmont ... tied for team-high honors with 15 points in win at Indiana State Dec. 9, scoring all 15 points in the second half ... set a new career high with eight made free throws against the Sycamores while also grabbing seven rebounds ... missed three games Dec. 19-Jan. 2 due to injury ... returned to action Jan. 8 at Oakland ... played team-high 23 minutes in Jan. 18 win at Youngstown State, posting eight points and four rebounds ... handed out three assists in Jan. 28 win over Cleveland State.

2014-15: Appeared in 33 games in his first season in a Crusader uniform ... started each of the season's final 17 games ... averaged 6.2 points per game ... second on the team with 64 assists ... scored in double figures five times ... led Valpo in scoring three times and in assists on eight occasions ... posted strong effort in second game for the Crusaders at Missouri on Nov. 16, playing 17 minutes off the bench and scoring a team-high 12 points (4-5 FG; 3-3 FT) ... handed out four assists in win over Maine Nov. 23, a season-high mark he would match against Goshen (Dec. 21) and in the Horizon League Championship semifinal win versus Cleveland State (Mar. 7) ... hit 4-of-5 field goal attempts for eight points in just 11 minutes in win over Portland Nov. 30 ... grabbed a season-best six rebounds in back-to-back games Dec. 20 at IPFW and Dec. 21 against Goshen ... scored 10 points and grabbed five boards in nationally-televised league showdown at Green Bay Jan. 23 scored 10 points again Jan. 31 at UIC ... set a season best with 16 points in title game win over Green Bay Mar. 10 ... locked down on defense in the tournament as well, helping to limit Trey Lewis and Keifer Sykes to a combined 24 points on 29 field goal attempts ... scored eight points in NCAA Tournament game against Maryland Mar. 20 ... member of Horizon League Academic Honor Roll.

2013-14: Sat out season due to NCAA transfer regulations ... retained two seasons of eligibility.

Charlotte: Appeared in 30 games for the 49ers as a sophomore in 2012-13 ... made 15 starts ... averaged 5.8 points and 2.6 rebounds per game ... scored a career-high 18 points and grabbed a career-best nine rebounds at St. Bonaventure, one of five double-figure scoring efforts on the season ... played in 30 games as a freshman in 2011-12, averaging nearly 17 minutes per game.

Prep: A four-year letterwinner for the Blue Devils ... led Norcross to Georgia 5A state title as a senior ... an Honorable Mention All-State selection, as well as First Team All-Metro and First Team All-County honors ... led team with 15 points in state title game victory ... also helped squad to state championship as a freshman in 2008, as well as quarterfinal appearances as a sophomore and as a junior ... appeared

helped squad to state enamploising as a resinnan in 2006, as wen as quarternina appearances as a sophoniore and as a junior appeared				
CAREER HIGHS (at Valpo)		in ESPN's Top 100 ranking of players in	2015-	16 SEASON HIGHS
Points Rebounds	16, twice (M.R. 11/28/15) 9, IU Kokomo (11/18/15)	his class; was ranked as 17th-best small forward in the nation.	Points Rebounds	16, at Ball State (11/28/15) 9, IU Kokomo (11/18/15)
Assists	4, four times (M.R. 11/28/15)	Personal: E. Victor is the son of Steph-	Assists	4, at Ball State (11/28/15)
Steals	2, 10 times (M.R. 12/9/15)	anie Nickerson earned bachelor's	Steals	2, four times (M.R. 12/9/15)
Blocks	2, Youngstown St. (1/4/15)	degree in digital media in May of 2015.	Blocks	1, twice (M.R. 1/28/16)
FG Made	7, Oakland (2/8/15)	degree in digital media in May 01 2015.	FG Made	4, twice (M.R. 12/4/15)
3PT Made	2, vs. Maryland (3/20/15)		3PT Made	1, five times (M.R. 1/18/16)
FT Made	8, at Indiana State (12/9/15)		FT Made	8, at Indiana State (12/9/15)



Contact: AARON LEAVITT Aaron.Leavitt@valpo.edu **Office:** 219.464.6953 **Cell:** 219.476.6680 www.valpoathletics.com Valpo Sports Media Relations Athletics-Recreation Center 1009 Union Street Valparaiso IN 46383

#2 Tevonn Walker Guard * 6'2" * 200 lbs. * Sophomore Montreal, Quebec, Canada Vanier College



2015-16: Opened season with eight points in Nov. 13 win over IPFW ... paced Valpo with 17 points (5-8 FG, 6-6 FT) in just 20 minutes of action and handed out three assists in win over Iona Nov. 15 ... finished with 12 points on 6-of-11 shooting and five rebounds in Nov. 17 win at Rhode Island ... played just eight minutes in Nov. 18 victory over IU

Kokomo, scoring five points ... scored 10 points on 3-of-4 shooting in just 15 minutes of action Nov. 19 against Trinity Christian ... scored team-high 14 points at #25/rv Oregon Nov. 22 ... tied for team-high honors in Nov. 24 win at Oregon State, scoring 15 points while adding four rebounds and two steals ... missed four games Nov. 28-Dec. 11 due to injury ... returned to action in Dec. 19 win over Missouri State, setting season bests with 18 points and six rebounds ... matched career high with three 3-pointers made against the Bears ... scored 13 points, all in the second half, Dec. 28 at Belmont ... posted new career best with five assists and tied season high with six rebounds in Jan. 2 win over UIC ... set new career high with 24 points Jan. 8 in win at Oakland, going 6-of-8 from 3-point range to double previous career best for 3-pointers made ... also pulled down season-best seven rebounds in the win over the Golden Grizzlies ... scored 21 points in Jan. 10 win at Detroit, going 6-of-14 from the floor and 8-of-10 from the foul line ... matched career best for free throws made against the Titans ... became first Valpo player on the season to score 20+ points in back-to-back games ... scored 11 points and grabbed six rebounds in Jan. 14 win over Milwaukee ... tallied season highs with nine rebounds and three steals in Jan. 18 win at Youngstown State ... scored 10 points and grabbed four rebounds in Jan. 24 win at Northern Kentucky.

2014-15: Appeared in all 34 games in his freshman season at Valpo, making 33 starts ... named to the Horizon League All-Freshman Team ... averaged 10.3 points and 3.4 rebounds per game ... ranked third on the team in scoring and led the Crusaders with 37 steals ... finished the season 14th in the league in steals, 15th in free throw percentage and 20th in scoring ... scored in double figures 19 times ... led Valpo in scoring three times and in assists on seven occasions ... opened career with 16-point effort in win over East Tennessee State Nov. 14, going 8-of-8 from the free throw line ... posted season-high four steals Nov. 21 against Arkansas-Pine Bluff, a mark he matched Feb. 15 at Milwaukee ... scored 16 points in just 17 minutes of action in win over Maine Nov. 23 ... recorded season-best four assists in back-to-back games Dec. 20 at IPFW and Dec. 21 versus Goshen ... poured in season-high 22 points at Oakland in Horizon League opener Jan. 2, going 8-of-13 from the field ... named Horizon League Freshman of the Week Jan. 5 ... pulled down a Valpo season-best 13 rebounds at Green Bay Jan. 23 ... scored in double figures in six consecutive games Jan. 26-Feb. 15 ... scored 19 points in league win over Detroit Feb. 4 ... led Valpo with 20 points in home win over Green Bay Feb. 13 ... capped streak of six straight games in double figures Feb. 15 at Milwaukee with 12 points and six rebounds ... two of his points against the Panthers came on a fast-break dunk over Milwaukee's 6'10" JJ Panoske, a play which ranked #9 on SportsCenter's Top 10 Plays of the Day ... named league Freshman of the Week for a second time Feb. 16, as well as the Lou Henson Award National Player of the Week ... closed the regular season by scoring 11 points, hitting all four of his field goal attempts in regular season title-clinching win at Cleveland State Feb. 27 ... matched season high with three 3-pointers in the NCAA Tournament against Maryland Mar. 20, finishing with 14 points.

Prep: Most recently played for Vanier College ... one of just ten players named to the CCAA All-Canadian Team in 2013-14 ... ranked eighth in his class by Hoopstars Canada and tenth by North Pole Hoops ... named RSEQ Player of the Year last year and repeated as a member of the RSEQ First Team All-Star squad ... teamed up with fellow Crusader Max Joseph to lead 2013-14 Cheetahs to a 16-2 record in the regular season and the RSEQ league championship ... Vanier went on to win Provincial Championship as well and advanced to bronze medal match at CCAA National Championship ... led the league and ranked 14th nationally, averaging 20.8 points per game ... finished fourth in the league with 2.6 steals/game as well ... averaged 16.4 points/game, fourth-best in the league, in 2012-13 ... helped Vanier to seventh-place finish nationally in 2011-12 ... named team MVP each of his final two seasons ... previously played at Lauren Hill Academy, where he was team MVP and helped to three straight championships ... also played football, where he was an All-League running back ... played AAU for Brookwood Elite (2012-2013) and Red Rush (2009-2011).

CAREER HIG	HS
------------	----

Points	24, at Oakland (1/8/16)
Rebounds	13, at Green Bay (1/23/15)
Assists	4, twice (M.R. 12/21/14)
Steals	4, twice (M.R. 2/15/15)
Blocks	1, five times (M.R. 11/18/15)
FG Made	8, at Oakland (1/2/15)
3PT Made	6, at Oakland (1/8/16)
FT Made	8, twice (M.R. 1/10/16)

Personal: Tevonn is the son of Alicea Walker ... major is marketing with a computer science minor.

2015-16 SEASON HIGHS

24, at Oakland (1/8/16)
9, at Youngstown St. (1/18/16)
5, UIC (1/2/16)
3, at Youngstown St. (1/18/16)
1, twice (M.R. 11/18/15)
7, twice (M.R. 1/8/16)
6, at Oakland (1/8/16)
8, at Detroit (1/10/16)



Contact: AARON LEAVITT Aaron.Leavitt@valpo.edu **Office:** 219.464.6953 **Cell:** 219.476.6680 www.valpoathletics.com

Valpo Sports Media Relations Athletics-Recreation Center 1009 Union Street Valparaiso IN 46383

#3 Max Joseph Guard * 6'1" * 210 lbs. * Sophomore Montreal, Quebec, Canada Vanier College



2015-16: Grabbed two rebounds and handed out two assists in Nov. 13 season-opening win over IPFW ... pulled down five rebounds and set career best with five assists while committing just one turnover in victory over Iona Nov. 15 ... earned first career start Nov. 18 against IU Kokomo, playing 35 minutes ... scored six

points, matched career high with five assists and set new career high with seven rebounds against the Cougars ... matched career best with nine points Nov. 19 in win over Trinity Christian, including a 4-for-4 effort from the foul line ... posted two points, two assists, one rebound and one steal Jan. 18 in victory at Youngstown State.

2014-15: Appeared in 28 games in his first season as a Crusader ... averaged 10.9 minutes per game off the bench ... debuted Nov. 14 against East Tennessee State with three points in 14 minutes ... played 22 minutes against IU South Bend Nov. 19, grabbing four rebounds and handing out three assists ... scored seven points, grabbed four rebounds and tallied four steals - the latter two season highs - in win over Trinity International Dec. 10 ... stepped up as the backup point guard following Keith Carter's injury, averaging 16.4 minutes per game in the 10 games Carter missed, nine of which were Valpo wins ... had assist-to-turnover ratio of better than 2-to-1, committing just nine turnovers in 164 minutes, during that stretch ... had season-best nine points in season-high 26 minutes of playing time in win over UIC Jan. 8, going a perfect 3-of-3 from the field, including two 3-pointers ... also grabbed three rebounds and dished out three assists against the Flames ... also had three assists Jan. 10 versus Cleveland State, Jan. 20 at Youngstown State and Jan. 31 at UIC ... went on Athletes in Action trip to Poland during summer of 2015.

Prep: Joined forces with fellow Crusader Tevonn Walker at Vanier College last year ... helped Cheetahs to a 16-2 record in the regular season and the RSEQ league championship ... Vanier went on to win Provincial Championship as well and advanced to bronze medal match at CCAA National Championship ... earned First Team All-Star honors at the national tournament ... a RSEQ Second Team All-Star ... averaged 10 points, 5.9 rebounds and 3.4 assists per game, the latter mark ranking fifth in the league ... led league in assist/turnover ratio and ranked second in free throw percentage (76.4%) ... won Provincial title as well in 2012 while at Ahuntsic and helped squad to fifth-place finish nationally ... previously played for the Parc Ex Knights ... ranked 22nd in his class nationally by North Pole Hoops ... played AAU basketball for Brookwood Elite.

Personal: Max is the son of Nadege Joseph ... undecided on major.

CAREER HIGHS Points 9, twice (M.R. 11/19/15) Rebounds 7, IU Kokomo (11/18/15) Assists 5, twice (M.R. 11/18/15) Steals 4, Trinity International (12/10/14) Blocks 1, three times (M.R. 1/31/15)

 Assists
 5, twice (M.R. 11/18/15)

 Steals
 4, Trinity International (12/10/14)

 Blocks
 1, three times (M.R. 1/31/15)

 FG Made
 3, twice (M.R. 1/8/15)

 3PT Made
 2, UIC (1/8/15)

 FT Made
 4, Trinity Christian (11/19/15)

2015-16 SEASON HIGHS

Points	9, Trinity Christian (11/19/15)
Rebounds	7, IU Kokomo (11/18/15)
Assists	5, twice (M.R. 11/18/15)
Steals	3, Iona (11/15/15)
Blocks	
FG Made	2, twice (M.R. 11/19/15)
3PT Made	1, twice (M.R. 11/19/15)
FT Made	4, Trinity Christian (11/19/15)



Contact: AARON LEAVITT Aaron.Leavitt@valpo.edu Office: 219.464.6953 Cell: 219.476.6680 www.valpoathletics.com Valpo Sports Media Relations Athletics-Recreation Center 1009 Union Street Valparaiso IN 46383

#5 Darien Walker Guard * 6'3" * 220 lbs. * Senior Chicago, III. * Simeon [John A. Logan/Arizona Western]



2015-16: Grabbed a pair of rebounds in season opener against IPFW Nov. 13 ... scored four points in win over Iona Nov. 15 ... led the Crusaders with nine rebounds in win at Rhode Island Nov. 17 ... did not dress Nov. 18 against IU Kokomo (ankle) ... returned to starting lineup Nov. 19 in win over Trinity Christian, finishing one point off his career

high with 20 points and also grabbing 10 rebounds for a double-double ... hit nine shots from the field against the Trolls, setting a new career best ... posted 11 points, hitting three 3-pointers, and tallied a career-best three steals Nov. 22 at #25/rv Oregon ... paced Crusaders with eight rebounds Nov. 28 at Ball State ... scored 12 points and grabbed three rebounds Dec. 9 in win at Indiana State ... knocked down four 3-pointers for 12 points in win Dec. 11 at Chicago State ... also handed out four assists against the Cougars ... hit a pair of triples in six-point, four-rebound effort in Dec. 19 victory over Missouri State ... scored 11 points off the bench Jan. 2 in league-opening win over UIC ... chipped in eight points and seven rebounds Jan. 8 in win at Oakland ... scored seven second-half points in Jan. 10 win at Detroit ... knocked down a pair of first-half 3-pointers in Jan. 14 win over Milwaukee ... narrowly missed a double-double in win over Green Bay Jan. 16, finishing with 10 points and nine rebounds off the bench ... drained four first-half 3-pointers, going 4-of-5 from downtown in sharing for team-high honors with 18 points in win at Youngstown State Jan. 18 ... connected on five first-half 3-pointers, scoring 15 of Valpo's 25 first-half points, and finished with team-high 17 points at Wright State Jan. 22.

2014-15: Appeared in all 34 games in his first season as a Crusader, starting on 29 occasions ... national finalist for the Riley Wallace Award, presented annually to the nation's top first-year transfer player ... averaged 10.7 points and 4.6 rebounds per game ... ranked second on the team in scoring and third in rebounding, and was among the top-20 in the Horizon League in both categories ... finished year 11th in the league in 3-point percentage (36.1%) ... scored in double figures 21 times ... led Valpo in scoring four times, in rebounding in six games and in assists on seven occasions ... opened career at Valpo with a bang, scoring 20 points and grabbing eight rebounds in a win over East Tennessee State on Nov. 14 ... went 5-of-7 from downtown in the season-opening win, a season-high for made triples ... scored in double figures in all three of Valpo's wins at the Challenge in Music City Nov. 28-30, earning All-Tournament Team honors ... averaged 16.7 points per game in the three victories, shooting better than 54% from the floor and hitting eight 3-pointers ... led Valpo with 19 points in the tournament-opening win over Drake Nov. 28 ... hit 4-of-5 3-point attempts the next night en route to 18 points in a rout of Murray State ... grabbed nine rebounds in win over Goshen Dec. 21 ... handed out season-best seven assists Dec. 29 at James Madison in winning effort ... went 7-of-8 from the foul line down the stretch in Horizon League win over Youngstown State Jan. 4, finishing with 12 points and eight rebounds ... scored in double figures six straight games Jan. 2-20 ... posted first double-double as a Crusader Jan. 31 at UIC, going for 11 points and 12 rebounds ... scored the net for season-high 21 points versus Detroit Feb. 4, a mark he would match at Detroit on Feb. 25 ... over last seven games of regular season, averaged 15 points per game on 48.5% shooting from the 3-point line ... posted 18 points on 6-of-9 shooting in win at Milwaukee Feb. 15 ... closed out regular season with 13 points and eight reb

2013-14 (John A. Logan): A First Team All-Region 24 and First Team All-Conference selection ... ranked among team leaders, averaging 13.4 points and 5.5 rebounds per game ... shot at a 50% clip from the floor and 77.4% from the foul line ... helped team to 20-win season.

2012-13 (Arizona Western): Averaged 11.1 points and 4.4 rebounds per game ... helped AWC to 25 victories and a spot in the nation's top-25.

Prep: A two-year letterwinner for the Wolverines ... helped the Chicago Public League powerhouse to back-to-back Illinois class 4A state titles ... played AAU basketball for Meanstreets (2009-2010), Warriors (2008) and Chicago Hawks (2007).

CAREER HIGHS (at Valpo)		2015-16 SEASON HIGHS		-16 SEASON HIGHS
Points	21, twice (M.R. 2/25/15)	Personal: Darien is the son of Felton and	Points	20, Trinity Christian (11/19/15)
Rebounds	12, at UIC (1/31/15)	Ruby Walker major is communication.	Rebounds	10, Trinity Christian (11/19/15)
Assists	7, at James Madison (12/29/14)		Assists	4, at Chicago St. (12/11/15)
Steals	3, at Oregon (11/22/15)		Steals	3, at Oregon (11/22/15)
Blocks	2, Youngstown St. (1/4/15)		Blocks	1, three times (M.R. 1/8/16)
FG Made	9, Trinity Christian (11/19/15)		FG Made	9, Trinity Christian (11/19/15)
3PT Made	5, twice (M.R. 1/22/16)		3PT Made	5, at Wright St. (1/22/16)
FT Made	7, Youngstown St. (1/4/15)		FT Made	5, Green Bay (1/16/16)



Contact: AARON LEAVITT Aaron.Leavitt@valpo.edu **Office:** 219.464.6953 **Cell:** 219.476.6680 www.valpoathletics.com

Valpo Sports Media Relations Athletics-Recreation Center 1009 Union Street Valparaiso IN 46383

#10 David Skara Forward * 6'8" * 205 lbs. * Sophomore Zadar, Croatia Ekonomska Skola Zadar



2015-16: Played 27 minutes off the bench in season-opening win over IPFW, scoring 14 points and tying for game-high honors with seven rebounds ... did not travel with Valpo to Rhode Island Nov. 17 due to injury (ankle) ... did not dress for Nov. 18 or Nov. 19 games ... dressed for #25/rv Oregon game Nov. 22 and Oregon

State game Nov. 24, but did not play in either contest ... returned to action Nov. 28 at Ball State, but played just three minutes, handing out an assist ... saw 26 minutes off the bench in Dec. 3 win over Belmont, scoring seven points and grabbed five rebounds ... pulled down pair of offensive rebounds on single possession with under two minutes to play against the Bruins, going back up and converting a 3-point play following the second board ... scored 12 points on 4-of-6 shooting off the bench in Dec. 9 win at Indiana State ... went 5-of-6 from the floor for 13 points and added five rebounds Dec. 28 at Belmont ... made first start of season Jan. 2 in win over UIC, scoring nine points ... matched career high and tied for game-high honors with six assists to go with nine points in Jan. 8 win at Oakland ... finished with 10 points (4-6 FG) and five rebounds in Jan. 10 victory at Detroit ... went 4-for-6 from the field for eight points Jan. 14 in home win over Milwaukee ... tallied eight points as well in the Jan. 16 win over Green Bay ... contributed four points, six rebounds and three assists in Jan. 18 win at Youngstown State ... tallied 10 points and grabbed three offensive boards in Jan. 28 win over Cleveland State.

2014-15: Appeared in all 34 games for the Crusaders as a freshman, making the majority of his appearances off the bench ... earned one start, making first career starting appearance Dec. 10 against Trinity International ... averaged 5.4 points and 3.2 rebounds per game as a rookie ... tied for third on the team in both assists (60) and blocked shots, and ranked second with an .809 free throw percentage ... scored in double figures on eight occasions ... led Valpo in scoring twice, rebounding three times and assists in five games ... earned All-Tournament Team honors at the Horizon League Championship as he led Valpo with 12 points in its 54-44 title game win over Green Bay ... went 5-for-8 from the floor in the win over the Phoenix and hit a pair of 3-pointers ... debuted Nov. 14 against East Tennessee State with 11 points and five rebounds in 15 minutes off the bench ... scored season-best 17 points and also handed out a season-high six assists without committing a turnover in Nov. 19 win over IU South Bend ... grabbed a season-high nine rebounds in win at Eastern Kentucky Dec. 3 ... scored 11 points in his start against Trinity International ... filled up stat sheet in win over Goshen Dec. 21, posting nine points, seven rebounds and four assists ... grabbed seven rebounds in Horizon League win at Wright State Jan. 17 ... scored 14 points on 4-of-5 shooting from the field and a perfect 5-of-5 effort from the foul line Jan. 26 in win over Milwaukee ... played a season-high 29 minutes in win over Oakland Feb. 8, scoring 14 points to match his season high within league play ... handed out four assists without committing a turnover in NCAA Tournament game against Maryland Mar. 20.

Prep: Attended Ekonomska Skola Zadar in Croatia ... represented Croatia at the 2012 FIBA U17 World Championship, helping team capture bronze medal ... appeared in four games at the U17 World Championship, scoring ten points and grabbing five rebounds in a win over South Korea ... played final prep season for Don Bosco Prep (formerly MEPBA) in Indiana, averaging 16 points and eight rebounds per game.

Personal: David is the son of Mladen and Slavica Skara ... major is international business.

CAREER HIGHS		2015-16 SEASON HIGHS
Points	17, IU South Bend (11/19/14)	Points 14, IPFW (11/13/15)
Rebounds	9, at Eastern Kentucky (12/3/14)	Rebounds 7, IPFW (11/13/15)
Assists	6, twice (M.R. 1/8/16)	Assists 6, at Oakland (1/8/16)
Steals	3, Detroit (2/4/15)	Steals 1, seven times (M.R. 1/18/16)
Blocks	2, four times (M.R. 11/13/15)	Blocks 2, IPFW (11/13/15)
FG Made	6, IU South Bend (11/19/14)	FG Made 5, twice (M.R. 12/28/15)
3PT Made	2, six times (M.R. 12/9/15)	3PT Made 2, twice (M.R. 12/9/15)
FT Made	5, Milwaukee (1/26/15)	FT Made 4, twice (M.R. 1/8/16)



Contact: AARON LEAVITT Aaron.Leavitt@valpo.edu **Office:** 219.464.6953 **Cell:** 219.476.6680 www.valpoathletics.com

Valpo Sports Media Relations Athletics-Recreation Center 1009 Union Street Valparaiso IN 46383

#11 Shane Hammink Guard * 6'7" * 210 lbs. * R-Junior Millingen aan de Rijn, Netherlands Oakley College [LSU]



2015-16: Debuted Nov. 13 against IPFW, scoring 10 points, including a 6-of-8 effort from the foul line ... exploded for 16 points in just 18 minutes off the bench in win over Iona Nov. 15 ... went 4-of-6 from the floor, including two 3-pointers, and 6-of-8 from the foul line for the second straight game ... also tied for

team-high honors with seven rebounds ... did not dress for Nov. 18 or Nov. 19 games (suspension) ... scored 10 points and handed out a team-high four assists Nov. 22 at #25/rv Oregon ... shot 6-of-9 from the field in tying for team-high honors with 15 points Nov. 24 in win at Oregon State ... also grabbed six rebounds against the Beavers ... threw down a trio of monster dunks in first half to spark Valpo to nine-point halftime lead at OSU ... tallied four points, three rebounds and two assists in win at Indiana State Dec. 9 ... posted seven points and four rebounds and tied season-high with three steals Dec. 11 in win at Chicago State ... went 7-of-11 from the field for teamhigh 19 points off the bench Dec. 28 at Belmont ... scored 13 points in 22 minutes in league-opening win over UIC Jan. 2 ... posted nine points and four rebounds in win over Milwaukee Jan. 14 ... went 4-for-5 from the floor and from the foul line for 12 points in Jan. 16 victory against Green Bay ... scored 14 points in 21 minutes off the bench Jan. 26 in win at Northern Kentucky ... knocked down a pair of 3-pointers in 10-point, three-assist effort Jan. 28 in victory against Cleveland State.

2014-15: Sat out season as a redshirt ... maintained two seasons of eligibility.

Summer of 2014: Key component of the Netherlands' team at Division B of the FIBA U20 European Championship ... averaged 10.9 points and a team-best 6.0 rebounds per game as the Dutch went 5-1 in group play at the tournament ... later received his first call-up to the Dutch senior squad as the team prepared for European Championship qualifiers ... made his senior international debut in a friendly against the Czech Republic in early August, chipping in six points and six rebounds.

International: Has worked his way up through the Netherlands' youth teams over the years ... played for the Oranje at the U16 European Championship in 2009 (10.9 ppg, 6.3 rpg) and 2010 (17.8 ppg, 8.9 rpg) ... moved up to the U18 European Championship squad in 2011 (12.7 ppg, 7.3 rpg) and 2012 (11.5 ppg, 7.4 rpg) ... made his mark playing for the Canarias Basketball Academy, as he was named Tournament MVP at the 2012 U23 Tournament in Tourcoing, France, averaging 14 points per game ... also was tabbed Best Defensive Player at the 2012 Nike Europeane International Junior Classification Tournament in Kaunas, Lithuania.

LSU: Appeared in 47 games over his two seasons with the Tigers, scoring 74 points and grabbing 64 rebounds ... scored in double figures twice.

Personal: Shane is the son of Geert and Rhonda Hammink ... father was drafted in the first round (26th overall) by the Orlando Magic in the 1993 NBA Draft ... father played 11 years of professional basketball, including stints with the Magic and Golden State Warriors.

2015-16 SEASON HIGHS

Points	19, at Belmont (12/28/15)
Rebounds	7, Iona (11/15/15)
Assists	4, at Oregon (11/22/15)
Steals	3, twice (M.R. 12/11/15)
Blocks	1, three times (M.R. 1/24/16)
FG Made	7, at Belmont (12/28/15)
3PT Made	2, twice (M.R. 1/28/16)
FT Made	6, twice (M.R. 11/15/15)



Contact: AARON LEAVITT Aaron.Leavitt@valpo.edu

Office: 219.464.6953 Cell: 219.476.6680 www.valpoathletics.com

Valpo Sports Media Relations Athletics-Recreation Center 1009 Union Street Valparaiso IN 46383

#14 Vashil Fernandez Center * 6'10" * 260 lbs. * R-Senior **Kingston**, Jamaica Princeton Day [Md.] Academy



2015-16: Scored four points and grabbed three rebounds in 19 foul-plagued minutes in season-opening win over IPFW Nov. 13 ... rejected seven shots in Nov. 15 win over IPFW, one off his own single-game program record, and tied for team-high honors with seven rebounds ... matched career best

with six field goals made, scoring 12 points in Valpo's win at Rhode Island Nov. 17 ... dressed for Nov. 18 game versus IU Kokomo, but DNP-CD ... returned to starting lineup Nov. 19 in win over Trinity Christian, posting double-double with 11 points (5-6 FG) and 10 rebounds ... led Crusaders with seven rebounds and four blocked shots at #25/rv Oregon Nov. 22 ... scored seven points at Ball State Nov. 28 ... paced all players with eight rebounds in Dec. 3 win over Belmont ... grabbed eight rebounds Dec. 28 at Belmont ... set season high with 13 rebounds and blocked six shots in Horizon League opener against UIC Jan. 2 ... led all players with 12 rebounds and added nine points and three blocked shots in win at Oakland Jan. 8 ... finished with seven rebounds and three blocks in 19 foul-plagued minutes in Jan. 10 win at Detroit ... hit his first six shots from the hoor, leading the Crusaders in scoring a season-best 14 points Jan. 14 in win over Milwaukee ... also tied for team-high honors with nine rebounds against the Panthers ... went 6-for-7 from the field for the second straight game, posting a double-double with 13 points and 11 rebounds in Jan. 16 win over Green Bay ... also blocked five shots against the Phoenix ... named Horizon League Player of the Week for his efforts against Milwaukee and Green Bay ... recorded second consecutive double-double Jan. 18 in victory at Youngstown State with 10 points and 12 rebounds ... pulled down 11 rebounds in win at Northern Kentucky Jan. 24 ... posted eight points, eight rebounds and five blocked shots in Jan. 28 win over Cleveland State.

2014-15: Appeared in all 34 of Valpo's games, starting 32 times ... named Horizon League Defensive Player of the Year ... blocked a program single-season record 98 shots ... averaged 2.9 blocked shots/game, good for 11th in the nation ... posted a block percentage of 12.97%, ranking sixth nationally ... also set Valpo's single-game blocked shots record, breaking a mark which he had shared, by rejecting eight shots against Goshen on Dec. 21 ... ranks second in Valpo history through three seasons in career blocks, having tallied 170 career rejections - 58 shy of the record ... averaged 6.9 points and 5.9 rebounds per game as well ... ranked seventh in the Horizon League in rebounding and tied for third in offensive rebounding (2.3/game) ... connected at a 56.4% clip from the field ... scored in double figures on seven occasions ... paced Valpo in scoring twice and in rebounding nine times ... blocked multiple shots in 28 of his 34 games, including four or more 11 times ... posted a double-double in win over IU South Bend Nov. 19, registering 13 points and 10 rebounds ... scored 11 points and blocked five shots in victory Nov. 21 over Arkansas Pine Bluff ... closed out the Central Michigan Tournament two days later with six points, six rebounds, six blocks and four steals in win against Maine ... named to All-Tournament Team at CMU for his efforts against UAPB and Maine ... grabbed 10 rebounds to close Challenge in Music City against Portland Nov. 30 ... went a perfect 6-for-6 from the floor for 12 points in win at Eastern Kentucky Dec. 3 ... tallied six blocked shots Dec. 20 in win at IPFW, less than 24 hours before his record-setting performance against Goshen ... pulled down a season-best 13 rebounds in Horizon League win over Youngstown State Jan. 4 ... scored a season-high 15 points on a perfect 6-of-6 effort from the field the next time out, Jan. 8 in win over UIC ... approached double-double against the Flames with eight rebounds while also blocking four shots ... approached double-double again in victory at Wright State Jan. 17, hitting 6-of-8 from the floor for 14 points and nine rebounds ... blocked four shots in league win at UIC Jan. 31, the third of which broke Valpo's previous single-season record of 71 blocked shots ... hit all five of his field goal attempts for 11 points in win over Oakland Feb. 8 ... tallied nine points and eight rebounds in regular season title-clinching win at Cleveland State Feb. 27 ... rejected five shots in Horizon League Championship title game against Green Bay Mar. 10 ... finished tournament with eight blocks over two games, just one shy of the tournament record ... named to the Horizon League Academic All-League Team ... member of Horizon League Academic Honor Roll.

2013-14: Appeared in all 34 games for the Crusaders, starting 17 times ... started 15 of Valpo's 16 Horizon League games ... averaged 4.3 points and 5.1 rebounds per game ... led Valpo in rebounding nine times ... tallied 58 blocked shots, fourth-most in a single season in Crusader history ... ranked third in the league with 1.7 blocks/game ... averaged 2.4 blocks/game within league play, second-most among Horizon League players ... shot 57.8% from the floor on the season ... registered at least three blocks on nine occasions, including a program record-tying seven rejections Jan. 25 at UIC ... opened season with career-high 14-point effort in win over Murray State (Nov. 8) ... pulled down eight rebounds Nov. 10 versus North Park ... registered first career double-double Nov. 30 versus Cincinnati Christian, tallying 11 points and 12 rebounds ... registered double-double at East Tennessee State Dec. 29, playing a career-high 31 minutes and finishing with 10 points and a career-best 14 rebounds ... eight of his 14 rebounds at ETSU came on the offensive glass ... blocked five shots and grabbed seven rebounds Jan. 10 against Wright State ... tallied eight rebounds in win over Youngstown State Feb. 22 ... shot perfect 4-for-4 from the floor for 10 points at Wright State Feb. 25 ... tallied nine points and seven rebounds, including six offensive, Mar. 18 in CIT game versus Columbia ... member of Horizon League Academic Honor Roll.

2012-13: Made 27 appearances off the bench in his first year playing for the Crusaders ... scored 30 points and grabbed 38 rebounds on the season ... averaged one blocked shot per 11 minutes of playing time ... opened Crusader career with five points, including a pair of dunks, and three rebounds in win over Georgia Southern Nov. 9 ... blocked season-high four shots in front of a national TV audience against Northern Illinois Nov. 13 ... blocked two shots in win at Kent State Nov. 18 ... grabbed five rebounds at Saint Louis Dec. 2 ... set season high with six rebounds in victory over Purdue Calumet Dec. 22, a mark he would match in just 10 minutes in BracketBusters win over Eastern Kentucky Feb. 23 ... combined to go 5-of-7 from the floor, including three dunks, in wins over Milwaukee Jan. 12 and Feb. 1 ... blocked two shots apiece in back-to-back league games against Milwaukee and UIC in early February ... named to the NABC Honors Court ... member of Horizon League Academic Honor Roll.

2011-12: Sat out his first season at Valparaiso.

International: Made senior international debut for Jamaica at 2012 FIBA Central American and Caribbean Basketball Championship (Centrobasket) ... helped Jamaica to bronze medal, the country's top-ever finish at the tournament ... also played for Jamaica at 2013 FIBA Americas Championship (the country's first-ever trip to the tournament) and 2014 Centrobasket ... has traveled with Athletes in Action squads to New Zealand and China.

Prep: Concluded high school career at Princeton Day Academy in Maryland ... came on strong later in the season, posting a double-double over the second half of the year while also registering nearly five 2015-16 SEASON HIGHS

	CAREER HIGHS
Points	15, UIC (1/8/15)
Rebounds	14, at East Tennessee St. (12/29/13)
Assists	2, five times (M.R. 1/22/16)
Steals	4, vs. Maine (11/23/14)
Blocks	8, Goshen (12/21/14)
FG Made	6, five times (M.R. 1/14/16)
3PT Made	
FT Made	5, three times (M.R. 11/21/14)

blocks per game ... helped Princeton Day to National Christian Schools Athletics Association (NCSAA) regional title ... previously played at Calabar H.S. in Jamaica ... averaged nearly a triple-double in points, rebounds and blocked shots ... led conference during 2009-10 season in both rebounds and blocked shots ... one of the founding players of the Jamaica Basketball Academy ... academically, ranked first in class in both 2008-09 and 2009-10.

Poin

Rebo

Assis Steal

Bloc

FG N

3PT

FT N

Personal: Vashil is the son of Sophia Green ... graduated with bachelor's degree in international business in May of 2014 ... earned master's degree in international commerce & policy in May of 2015 ... currently pursuing second master's degree in international economics & finance.

2013-10	SEASON HIGHS
its	14, Milwaukee (1/14/16)
ounds	13, UIC (1/2/16)
sts	2, twice (M.R. 1/22/16)
ls	3, at Wright St. (1/22/16)
ks	7, Iona (11/15/15)
Made	6, three times (M.R. 1/16/16)
Made	
Made	3, Iona (11/15/15)



Contact: AARON LEAVITT Aaron.Leavitt@valpo.edu **Office:** 219.464.6953 **Cell:** 219.476.6680 www.valpoathletics.com

Valpo Sports Media Relations Athletics-Recreation Center 1009 Union Street Valparaiso IN 46383

#15 Lexus Williams Guard * 6'0" * 160 lbs. * R-Sophomore Chicago, III. Marist H.S.



2015-16: Returned to the court in final seconds of season-opening win over IPFW Nov. 13 ... grabbed a rebound while playing four minutes in win over Iona Nov. 15 ... played 34 minutes in Nov. 18 win over IU Kokomo, finishing with eight points, four assists, and matching his career best with four steals ... scored

nine points and handed out a pair of assists Nov. 19 in victory against Trinity Christian ... grabbed three rebounds and scored two points Jan. 18 in win at Youngstown State.

2014-15: Missed entire season due to injury ... retained three seasons of eligibility.

2013-14: Earned spot on the Horizon League All-Freshman Team for his rookie season ... appeared in all 34 games for the Crusaders, making 23 starts ... averaged 6.5 points and 2.4 assists per game, the latter ranking second on the team ... paced Valpo with 35 steals on the year ... scored in double figures eight times ... debuted with eight points in win over Murray State Nov. 8 ... earned first career start Nov. 23 versus James Madison and scored in double digits for the first time, hitting 5-of-7 from the floor for 12 points to go with season-high four steals ... played 51 minutes in triple-overtime contest against Mercer Nov. 29, scoring 15 points ... earned Horizon League Freshman of the Week honor Dec. 2 for performances against UCF (Nov. 26 - 10 points, four assists), Mercer and Cincinnati Christian (Nov. 30 - 11 points, career-high eight rebounds) ... scored 11 points in back-to-back games to kick off league play Jan. 2 against UIC and Jan. 4 at Oakland ... paced the Crusaders with a season-best 22 points in win at Detroit Jan. 15 ... hit 5-of-7 from the floor and 10-of-12 from the free throw line against the Titans ... followed with 12 points the next game versus Milwaukee Jan. 18 ... earned HL Freshman of the Week accolades for the second time Jan. 20 ... dished out season-high eight assists in win over Green Bay Jan. 29.

Prep: A four-year letterwinner for the Redhawks ... earned All-Conference honors as a senior ... led Marist to regional final during his final season after helping program capture the regional championship as a junior ... set program record for assists as a senior ... named SouthtownStar Boys Basketball Player of the Week in November of 2012 after averaging better than 26 points per game in leading Marist to the District 218 tournament title ... played AAU basketball for the D-Rose All-Stars for two years after previously playing with Ferrari.

Personal: Lexus is the son of Reggie and Annetta Williams ... major is accounting.

CAREER HIGHS		
Points	22, at Detroit (1/15/14)	
Rebounds	8, Cincinnati Christian (11/30/13)	
Assists	8, Green Bay (1/29/14)	
Steals	4, three times (M.R. 11/18/15)	
Blocks	1, three times (M.R. 2/1/14)	
FG Made	6, Mercer (11/29/13)	
3PT Made	3, twice (M.R. 1/4/14)	
FT Made	10, at Detroit (1/15/14)	

2015-16 SEASON HIGHS

Points	9, Trinity Christian (11/19/15)
Rebounds	3, at Youngstown St. (1/18/16)
Assists	4, IU Kokomo (11/18/15)
Steals	4, IU Kokomo (11/18/15)
Blocks	
FG Made	3, twice (M.R. 11/19/15)
3PT Made	2, IU Kokomo (11/18/15)
FT Made	2, Trinity Christian (11/19/15)



Contact: AARON LEAVITT Aaron.Leavitt@valpo.edu **Office:** 219.464.6953 **Cell:** 219.476.6680 www.valpoathletics.com Valpo Sports Media Relations Athletics-Recreation Center 1009 Union Street Valparaiso IN 46383

#21 Derrik Smits Center * 7'1" * 235 lbs. * Freshman Zionsville, Ind. Zionsville H.S.

2015-16: Announced Nov. 18 that he would be having surgery to repair two torn ligaments in his ankle ... will redshirt and maintain four seasons of eligibility.

Prep: Named an Indiana All-Star following his senior year at Zionsville H.S. ... had eight points, five rebounds and three blocks in Indiana's win over Kentucky to clinch two-game series sweep ... averaged 14.9 points, 5.8 rebounds and 2.6 blocks per game as a senior, helping lead Zionsville to 19 wins ... scored 10.6 points per game as a junior ... a two-time All-Conference honoree ... played AAU for Spiece Indy Heat.

Personal: Son of Rik and Candice Smits ... father played 12 seasons in the NBA for the Indiana Pacers and was an NBA All-Star in 1998.

2015-16 SEASON HIGHS Points Rebounds Assists Steals Blocks FG Made 3PT Made FT Made



Contact: AARON LEAVITT Aaron.Leavitt@valpo.edu Office: 219.464.6953 Cell: 219.476.6680 www.valpoathletics.com Valpo Sports Media Relations Athletics-Recreation Center 1009 Union Street Valparaiso IN 46383

#22 Nick Davidson Guard * 6'4" * 195 lbs. * Junior Munster, Ind. Andrean H.S.



2015-16: Appeared in final seconds of Nov. 13 win over IPFW to open season ... saw four minutes of action in Nov. 15 win over Iona ... set new career high with 13 points in 32 minutes of playing time in Nov. 18 win over IU Kokomo ... hit four field goals and went 5-of-6 from the foul line against the Cougars ... also handed

out four assists without committing a turnover ... played 12 minutes in win Nov. 19 over Trinity Christian, finishing with two points and two steals ... scored five points in eight minutes of action, including a 3-pointer, in Jan. 18 win at Youngstown State.

2014-15: Made 15 appearances for the Crusaders as a sophomore ... earned first career start Dec. 10 against Trinity International ... tallied three points and two steals in win over IU South Bend Nov. 19 ... connected on a pair of 3-pointers against Maine Nov. 23 ... scored four points, handed out two assists and grabbed a pair of rebounds Dec. 10 against Trinity International ... scored career-high eight points in just seven minutes of action in Dec. 29 win at James Madison ... hit both of his 3-point attempts against the Dukes and also was 2-of-2 at the foul line ... scored four points in 11 minutes of action in Horizon League win over UIC Jan. 8 ... member of Horizon League Academic Honor Roll.

2013-14: Appeared in 14 games off the bench during his freshman season ... debuted Nov. 10 against North Park with five points and three rebounds ... scored season-best seven points versus Cincinnati Christian Nov. 30, including a perfect 4-of-4 effort from the foul line ... also tallied five assists against CCU ... knocked down 3-pointer at UCF Dec. 22 ... scored four points at Cleveland State Jan. 25.

Prep: A four-year letterwinner for the 59ers ... named Player of the Year by both the NWI Times and the Post-Tribune as a senior ... helped squad capture regional title in 2013 ... First Team All-Area in each of his final two seasons ... named an Indiana Junior All-Star following his junior season ... a four-time First Team All-Conference honoree ... helped Andrean earn sectional championships in each of his four seasons ... played AAU basketball for Meanstreets Basketball, along with teammate Jubril Adekoya ... Meanstreets won a number of tournaments, including adidas Invitational and Nike Best of the Midwest Tournament.

Personal: Nick is the son of Greg Davidson and Kathy Korwek ... major is nursing.

	CAREER HIGHS		
Points	13, IU Kokomo (11/18/15)		
Rebounds	3, North Park (11/10/13)		
Assists	5, Cincinnati Christian (11/30/13)		
Steals	2, three times (M.R. 11/19/15)		
Blocks			
FG Made	4, IU Kokomo (11/18/15)		
3PT Made	2, twice (M.R. 12/29/14)		
FT Made	5, IU Kokomo (11/18/15)		

2015-16 SEASON HIGHS

Points	13, IU Kokomo (11/18/15)
Rebounds	2, IU Kokomo (11/18/15)
Assists	4, IU Kokomo (11/18/15)
Steals	2, Trinity Christian (11/19/15)
Blocks	
FG Made	4, IU Kokomo (11/18/15)
3PT Made	1, at Youngstown St. (1/18/16)
FT Made	5, IU Kokomo (11/18/15)



Contact: AARON LEAVITT Aaron.Leavitt@valpo.edu **Office:** 219.464.6953 **Cell:** 219.476.6680 www.valpoathletics.com

Valpo Sports Media Relations Athletics-Recreation Center 1009 Union Street Valparaiso IN 46383

#23 Jubril Adekoya Forward * 6'7" * 230 lbs. * Junior Tinley Park, III. Andrew H.S.



2015-16: Scored eight points and tied for game-high honors with seven rebounds off the bench in season-opening win over IPFW Nov. 13 ... posted four points and four rebounds in Nov. 15 win against Iona ... set new career best with 20 points in win over IU Kokomo Nov. 18, going 8-of-10 from the field and 3-of-4 from the foul line

... also grabbed eight rebounds while playing 33 minutes in the starting assignment against the Cougars ... scored six points and pulled down three rebounds in Nov. 19 victory over Trinity Christian ... connected on all four of his field goal attempts, including a 3-pointer, for nine points Nov. 22 at #25/rv Oregon ... went a perfect 4-for-4 from the foul line in a six-point, four-rebound effort in Nov. 24 win at Oregon State ... posted six points and six rebounds Dec. 11 in win at Chicago State ... tallied five rebounds and three steals in Jan. 2 win to start Horizon League play against UIC ... matched season high with eight rebounds in win at Detroit Jan. 10 ... posted eight points and six rebounds in win over Milwaukee Jan. 14 ... finished with six points and five rebounds in Jan. 16 victory against Green Bay ... went 4-for-5 from the field and 4-for-4 from the foul line in 12-point effort in Jan. 18 win at Youngstown State ... recorded seven points and five rebounds Jan. 28 in win over Cleveland State.

2014-15: Appeared in 32 games for Valpo during his sophomore season, starting on four occasions ... named Horizon League Sixth Man of the Year ... averaged 4.7 points and 4.2 rebounds per game ... scored in double figures twice ... led the Crusaders in rebounding three times ... opened season with eight points and six rebounds in Nov. 14 win over East Tennessee State ... grabbed eight rebounds at Missouri Nov. 16 ... went 4-of-5 from the floor in eight-point, six-rebound effort Nov. 19 versus IU South Bend ... scored seven points, pulled down nine boards and handed out four assists without committing a turnover in Horizon League opener Jan. 2 at Oakland ... narrowly missed double-double in Jan. 8 win over UIC, going 4-of-5 from the field and finishing with 10 points and nine rebounds ... set a new career high Jan. 20 at Youngstown State, scoring 14 points on 7-of-8 shooting in just 19 minutes of action ... finished Horizon League play shooting 59.3% from the field ... member of Horizon League Academic Honor Roll ... went on Athletes in Action trip to Poland during summer of 2015.

2013-14: Saw action in all 34 games for the Crusaders as a freshman, starting 24 times ... averaged 5.8 points and 3.4 rebounds per game ... shot 53.7% from the floor on the season ... led Valpo in rebounding on four occasions ... went a perfect 4-for-4 from the floor for 11 points in second career game, Nov. 10 versus North Park - first of seven double-figure efforts on the year ... played 14 second-half minutes in comeback effort Nov. 20 at Evansville, recording four points, three rebounds and season-high six assists ... tallied seven points and eight rebounds in win over Cincinnati Christian Nov. 30 ... followed with 12-point, eight-rebound effort in Dec. 4 win at Ball State, going 5-of-6 from the floor ... narrowly missed double-double at Detroit Jan. 15, recording 11 points and nine rebounds ... scored season-best 13 points Jan. 23 at Youngstown State ... followed two games later with 5-of-6 effort from the field for 12 points in Jan. 29 win over Green Bay ... scored 11 points in return showdown with the Phoenix in Green Bay Feb. 20.

Prep: A four-year letterwinner for the Thunderbolts ... a Third Team All-State honoree as a senior ... two-time All-Area and three-time All-Conference honoree ... finished career as school's all-time leading scorer and rebounder ... also set program records for single-game and single-season rebound totals, as well as mark for most free throws in a game and most field goals in a career ... three-time First Team All-Tournament honoree at Kankakee Holiday Tournament, earning MVP honors in 2012 ... also earned two letters in track and field, setting freshman and sophomore distance records in the discus and shot put ... played AAU basketball for Meanstreets Basketball, along with teammate Nick Davidson ... Meanstreets

Points	20, IU Kokomo (11/18/15)
Rebounds	9, three times (M.R. 1/8/15)
Assists	6, at Evansville (11/20/13)
Steals	4, at Oakland (1/4/14)
Blocks	2, twice (M.R. 1/24/16)
FG Made	8, IU Kokomo (11/18/15)
3PT Made	1, 11 times (M.R. 1/28/16)
FT Made	5, twice (M.R. 1/23/14)

won a number of tournaments, including adidas Invitational and Nike Best of the Midwest Tournament.

Personal: Jubril is the son of Ade and Sade Adekoya ... major is sports management with a business minor.

2015-16 SEASON HIGHS

Points	20, IU Kokomo (11/18/15)
Rebounds	8, twice (M.R. 1/10/16)
Assists	2, three times (M.R. 1/16/16)
Steals	3, UIC (1/2/16)
Blocks	2, at Northern Kentucky (1/24/16)
FG Made	8, IU Kokomo (11/18/15)
3PT Made	1, six times (M.R. 1/28/16)
FT Made	4, twice (M.R. 1/18/16)



Contact: AARON LEAVITT Aaron.Leavitt@valpo.edu

Office: 219.464.6953 Cell: 219.476.6680 www.valpoathletics.com Valpo Sports Media Relations Athletics-Recreation Center 1009 Union Street Valparaiso IN 46383

#25 Alec Peters Forward * 6'9" * 230 lbs. * Junior Washington, III. Washington H.S.



2015-16: Opened season with game-high 24 points and seven rebounds in win over IPFW Nov. 13 ... hit 7-of-12 from the floor and tied career high with nine free throws made ... needed just four field goal attempts for 12 points in Nov. 15 win over IPFW, hitting a pair of 3-pointers and going 4-of-4 from the foul line ... tied for team-high honors for second straight game with seven rebounds ... scored 14 points, including 10 in the second half, to lead Crusaders in Nov. 17 win at Rhode Island ... scored Valpo's final five points of the win ... needed just 12 minutes to score 18 points (6-8 FG; 2-3 3PT; 4-5 FT) and tally four rebounds in Nov. 18 win over IU Kokomo ... scored 10 points (5-8 FG), grabbed six rebounds and handed out three assists in 18 minutes in victory over Trinity Christian Nov. 19 ... scored 13 points, including three 3-pointers, at #25/rv Oregon Nov. 22 ... claimed first double-double of the year in Nov. 24 win at Oregon State, finishing with 11 points and 12 rebounds ... led all players with 28 points Nov. 28 at Ball State, matching career high with 10 field goals made (10-18) and going 5-of-9 from 3-point range ... led all players with 15 points and 11 rebounds ... matched Valpo program record, going 6-of-6 from 3-point range in Dec. 11 win over Chicago State ... finished with 26 points and seven rebounds in the win over the Cougars ... picked up third double-double of the year Dec. 19 in win over Missouri State with 19 points and 10 rebounds ... scored 14 points (6-4 FG) and nine rebounds in Jan. 2 league-opening win over UIC ... posted double-double Jan. 8 in win a Cokland, going 6-of-6 his points and 20 points and 10 rebounds ... scored 14 points 4-6 FG) and nine rebounds in Jan. 2 league-opening win over UIC ... posted double-double Jan. 8 in win at Oakland, going 6-of-6 his points and 12 rebounds ... 39 points matched the most by a Valpo player in at least the last 30 seasons ... went 21-of-20 from the floor, including four -spointers and #25 points and 14 rebounds 39 points matched

2014-15: Started all 34 games for Valpo as a sophomore ... a First Team All-Horizon League honoree and NABC First Team All-District 12 ... named Horizon League Championship tournament MVP ... became first Crusader in program history to score 1,000 points by the end of their sophomore season, cracking the milestone in the NCAA Tournament against Maryland ... led the Crusaders, averaging 16.8 points and 6.7 rebounds per game ... ranked fourth in the league in scoring and sixth in rebounding, the only Horizon League player to rank in the top-six in both categories ... also ranked third in the league in 3-pointers/game (2.4) and 3-point percentage (46.6%), fourth in free throw percentage (82.9%) and inith in field goal percentage (46.6%). ... closed sophomore year among top-100 in the country in scoring, field goal percentage (46.6%), fourth in free throw percentage (82.9%) and inith in field goal percentage (46.6%). ... closed sophomore year among top-100 in the country in scoring, field goal percentage (46.6%), fourth in free throw percentage (82.9%) and inith in field goal percentage (46.6%). ... soon open row, 14 against East Tennessee State ... scored 50 points over valpo's two wins at the Central Miching an Durnament, arming All-Tournament, arming All-Tournament tead valpo to win in season opener Nov. 14 against East Tennessee State ... scored 50 points over Valpo's two wins at the Challenge in Music City, averaging 18.7 ppg and 5.7 rg over three Valpo wins and hitting 58.8% of fins 3-point and eight rebounds in rou of Murray State Nov. 29 ... scored 20 points the next day in win over Portland ... knocked down career-high seven 3-pointers (7-of-8) in Dec. 3 win at Eastern Kentucky ... posted first double-double of year (23 points, including a 5-of-7 effort from 3-point range, in win Jan. 10 against Cleveland State Nov. 29 ... scored 20 points and eight rebounds in voin over Ball State Dec. 13 ... scored 20 points in second half for come-from-behind win at IPFW Dec. 20 ... scored 29 points in grand 5.7 rg ov

2013-14: Appeared in all 34 of the Crusaders' games as a freshman ... named to Horizon League All-Freshman Team ... four-time league Freshman of the Week ... averaged 12.7 points and 4.8 rebounds per game on the season ... highest-scoring Valpo freshman since Lubos Barton in 1998-99 ... posted most rebounds by a Crusader freshman since Raitis Grafs in 1999-2000 ... led Crusaders in scoring 12 times and in rebounding on nine occasions ... finished season 10th in the league in field goal percentage (.490), 3-point percentage (.383) and 3-pointers/game (1.7) ... also ranked among league's top-15 in scoring and free throw percentage (.773) ... debuted with 12 points and eight rebounds in win over Murray State Nov. 8 ... earned first league Freshman of the Week award Nov. 11 ... registered a double-double at Ohio Nov. 17 with 16 points and a season-high 13 rebounds ... followed by scoring 30 points at Evansville Nov. 20 ... hit 10-of-15 from the floor, including seven 3-pointers, against the Purple Aces ... 30 points matched the most by a Valpo freshman since Grafs in 12 points and a-of-9 from the foul line ... became just the fifth Crusader in the past two decades to score 30+ points at least twice in a career ... awarded league Player of the Week honor Nov. 25 ... narrowly missed double-double with 416 Freshman of the Week accolade Dec. 16 ... closed season Strong, scoring in double figures in eight of the Crusaders' last ten games and leading Valpo in scoring eight times ... opened stretch with 16-point effort against Detroit Feb. 7 ... poured in 22 points, including five 3-pointers, in win over Youngstown State Feb. 22 ... received final HL Freshman of the Week accolade Feb. 24 ... stood out in opening round of Horizon League Championship in the Crusaders' win over Youngstown State Feb. 22 ... also gainst the Flames with eight rebounds ... followed with 18 points in second-round action against Milwawkee Mar. 7 ... went a perfect 13-of-13 from inside the 3-point line in the Crusaders' two HL Championship games .. 2015-16 SEASON HIGHS

CAREER HIGHS
39, at Detroit (1/10/16)
14, at Detroit (1/10/16)
5, Mercer (11/29/13)
4, Ball St. (12/13/14)
2, twice (M.R. 3/7/15)
12, at Detroit (1/10/16)
7, twice (M.R. 12/3/14)
11, at Detroit (1/10/16)

Prep: A four-year letterwinner for the Panthers ... finished fifth in Illinois Mr. Basketball voting as a senior ... led Washington to 28 wins and a spot in the regional finals in his final season ... a First Team All-State selection in each of his final two seasons ... also twice earned First Team All-Conference honors team led squad to title at State Farm Tournament of Champions as a senior, earning tournament MVP honors ... played AAU basketball for Peoria Irish ... also earned two letters in football.

Personal: Alec is the son of Jeff and Carrie Peters ... major is sports management

Points	39, at Detroit (1/10/16)
Rebounds	14, at Detroit (1/10/16)
Assists	3, twice (M.R. 12/3/15)
Steals	3, Iona (11/15/15)
Blocks	1, six times (M.R. 1/24/16)
FG Made	12, at Detroit (1/10/16)
3PT Made	6, at Chicago State (12/11/15)
FT Made	11, at Detroit (1/10/16)



Contact: AARON LEAVITT Aaron.Leavitt@valpo.edu Office: 219.464.6953 Cell: 219.476.6680 www.valpoathletics.com Valpo Sports Media Relations Athletics-Recreation Center 1009 Union Street Valparaiso IN 46383

#30 Chandler Levingston Simon Forward * 6'7" * 230 lbs. * R-Sophomore Vernon Hills, III. * Stevenson [UMKC]



2015-16: Made his debut in a Valpo uniform Nov. 18 against IU Kokomo, scoring four points and grabbing four rebounds in 11 minutes ... played 12 minutes in Nov. 19 win over Trinity Christian, finishing with two points and four rebounds ... grabbed a rebound in four minutes of playing time in Jan. 18 win at Youngstown State ... knocked down only field goal attempt in victory over Cleveland State Jan. 28.

2014-15: Joined Crusader program as a walk-on ... sat out season due to NCAA transfer regulations ... retained three seasons of eligibility.

2013-14 (UMKC): Appeared in eight games in his freshman season with the Kangaroos.

Prep: Spent one season prior to his collegiate career at St. John's [Wis.] Military Academy, serving as team captain ... a two-year letterwinner for the Patriots ... helped Stevenson to a regional title in 2010 ... played AAU for First Class (2011), helping team to Sweet 16 at nationals, and Indiana Dawgs (2012).

Personal: Chandler is the son of Cliff Levingston and Denice Simon ... Cliff played 11 seasons in the NBA and won a pair of NBA championships in the early 1990's with the Chicago Bulls ... older siblings David and Kelsey both played Division I basketball as well ... major is business.

2015-16 SEASON HIGHS

Points
Rebounds
Assists
Steals
Blocks
FG Made
3PT Made
FT Made

4, IU Kokomo (11/18/15) 4, twice (M.R. 11/19/15) 1, Trinity Christian (11/19/15)

2, IU Kokomo (11/18/15)



Men's Basketball Game Notes

Contact: AARON LEAVITT Aaron.Leavitt@valpo.edu Office: 219.464.6953 Cell: 219.476.6680 www.valpoathletics.com

Valpo Sports Media Relations Athletics-Recreation Center 1009 Union Street Valparaiso IN 46383

Exhibition Game Tuesday, Nov. 3, 2015 Valpo 75, Ulndy 67

Ind	lianapolis 67														
			Total	3-Ptr			oun								
44	Player				FT-FTA			Tot	PF	TP			Blk	Stl	Mit
10	RAMBO, Tyler	f	5-17	0-3	4-4	4	3	7	3	14	1	4	0	0	25
32	SLAVIK, Andrej	с	0-3	0-0	0-0	0	5	5	3	0	0	1	2	2	11
03	LOYD, Jordan	9	4-13	0-6	6-8	2	9	11	4	14	3	2	0	2	3
11	BARKER, Lucas	9	3-11	1-4	4-6	0	5	5	1	11	7	2	0	2	3
30	DAVIDSON, Eric	g	4-8	3-5	2-2	0	2	2	2	13	1	1	0	1	31
22	BOND-FLOURNOY, J.		0-0	0-0	1-2	0	0	0	0	1	0	1	0	1	
24	RETIC, Joe		1-6	0-3	0-0	0	0	0	2	2	1	1	0	1	1.
44	KEMPSON, Jesse		3-5	2-4	2-3	2	2	4	5	10	0	0	0	0	2
45	CROCKER, Jamel		1-4	0-0	0-0	2	1	3	3	2	0	0	0	0	
	Team					3	2	5							
	Totals		21-67	6-25	19-25	13	29	42	23	67	13	12	2	9	20
Val	paraiso 75		Total	3-Ptr		Rol	oun	de							
	Di l				er er l				0.5	TO				~	L
	Player		FG-FGA	FG-FGA		Off	Def	Tot	PF	TP		то	Blk	Stl	
25	PETERS, Alec	f	FG-FGA 10-17	FG-FGA 2-4	12-15	Off 2	Def 4	Tot 6	0	34	1	1	1	0	2
25 14	PETERS, Alec FERNANDEZ, Vashil	с	FG-FGA 10-17 1-2	FG-FGA 2-4 0-0	12-15 5-10	Off 2 2	Def 4 4	Tot 6 6	0	34 7	1 0	1 3	1	0	2
25 14 00	PETERS, Alec FERNANDEZ, Vashil CARTER, Keith	c g	FG-FGA 10-17 1-2 3-6	FG-FGA 2-4 0-0 2-3	12-15 5-10 0-0	0ff 2 2 0	Def 4 4 3	Tot 6 6 3	0 2 3	34 7 8	1 0 2	1 3 3	1 4 1	000000000000000000000000000000000000000	2
25 14 00 02	PETERS, Alec FERNANDEZ, Vashil CARTER, Keith WALKER, Tevonn	c 9 9	FG-FGA 10-17 1-2 3-6 1-5	FG-FGA 2-4 0-0 2-3 0-2	12-15 5-10 0-0 1-2	Off 2 2 0 0	Def 4 3 2	Tot 6 3 2	0 2 3 4	34 7 8 3	1 0 2 1	1 3 3 1	1 4 1 0	0 0 0 2	2 2 2 2
25 14 00 02 05	PETERS, Alec FERNANDEZ, Vashil CARTER, Keith WALKER, Tevonn WALKER, Darien	c g	FG-FGA 10-17 1-2 3-6 1-5 3-9	FG-FGA 2-4 0-0 2-3 0-2 0-2	12-15 5-10 0-0 1-2 3-3	Off 2 2 0 0 0	Def 4 4 3 2 8	Tot 6 3 2 8	0 2 3 4 2	34 7 8 3 9	1 0 2 1 3	1 3 3 1	1 4 1 0	0 0 2 1	2 2 2 2 2 2
25 14 00 02 05 03	PETERS, Alec FERNANDEZ, Vashil CARTER, Keith WALKER, Tevonn WALKER, Darien JOSEPH, Max	c 9 9	FG-FGA 10-17 1-2 3-6 1-5 3-9 1-3	FG-FGA 2-4 0-0 2-3 0-2 0-2 0-2 0-0	12-15 5-10 0-0 1-2 3-3 0-0	Off 2 2 0 0 0 1	Def 4 3 2 8 2	Tot 6 3 2 8 3	0 2 3 4 2 2	34 7 8 3 9 2	1 0 2 1 3 4	1 3 3 1 1 2	1 4 1 0 1 0	0 0 2 1	2 2 2 2 2 2 1
25 14 00 02 05 03 10	PETERS, Alec FERNANDEZ, Vashil CARTER, Keith WALKER, Tevonn WALKER, Darien JOSEPH, Max SKARA, David	c 9 9	FG-FGA 10-17 1-2 3-6 1-5 3-9 1-3 1-5	FG-FGA 2-4 0-0 2-3 0-2 0-2 0-2 0-0 0-2	12-15 5-10 0-0 1-2 3-3 0-0 0-0	Off 2 2 0 0 0 1 1	Def 4 3 2 8 2 2	Tot 6 3 2 8 3 3	0 2 3 4 2 2 1	34 7 8 3 9 2 2	1 0 2 1 3 4	1 3 1 1 2 0	1 4 1 0 1 0 0	0 0 2 1 1 0	2 2 2 2 2 1 1
25 14 00 02 05 03 10 11	PETERS, Alec FERNANDEZ, Vashil CARTER, Keith WALKER, Tevonn WALKER, Darien JOSEPH, Max SKARA, David HAMMINK, Shane	c 9 9	FG-FGA 10-17 1-2 3-6 1-5 3-9 1-3 1-5 1-5 1-4	FG-FGA 2-4 0-0 2-3 0-2 0-2 0-2 0-0 0-2 0-0	12-15 5-10 0-0 1-2 3-3 0-0 0-0 0-0 0-0	Off 2 2 0 0 1 1 1 0	Def 4 3 2 8 2 2 3	Tot 6 3 2 8 3 3 3	0 2 3 4 2 2 1 0	34 7 8 3 9 2 2 2	1 0 2 1 3 4 1 1	1 3 1 1 2 0 1	1 4 1 0 1 0 0 1	0 0 2 1 1 0	2 2 2 2 2 1 1 1 1 1
25 14 00 02 05 03 10 11 15	PETERS, Alec FERNANDEZ, Vashil CARTER, Keith WALKER, Tevonn WALKER, Darien JOSEPH, Max SKARA, David HAMMINK, Shane WILLIAMS, Lexus	c 9 9	FG-FGA 10-17 1-2 3-6 1-5 3-9 1-3 1-5 1-4 0-0	FG-FGA 2-4 0-0 2-3 0-2 0-2 0-2 0-0 0-2 0-0 0-2 0-0 0-0	12-15 5-10 0-0 1-2 3-3 0-0 0-0 0-0 0-0 0-0	Off 2 0 0 0 1 1 1 0 0	Def 4 3 2 8 2 2 3 0	Tot 6 3 2 8 3 3 3 0	0 2 3 4 2 2 1 0 0	34 7 8 3 9 2 2 2 2 0	1 2 1 3 4 1 1 0	1 3 1 1 2 0 1 0	1 4 1 0 1 0 0 1 0	0 0 2 1 1 0 1 0	2 2 2 2 1 1 1 1 1 0
25 14 00 02 05 03 10 11 15 21	PETERS, Alec FERNANDEZ, Vashil CARTER, Keith WALKER, Tevonn WALKER, Darien JOSEPH, Max SKARA, David HAMMINK, Shane WILLIAMS, Lexus SMITS, Derrik	c 9 9	FG-FGA 10-17 1-2 3-6 1-5 3-9 1-3 1-5 1-4 0-0 2-6	FG-FGA 2-4 0-0 2-3 0-2 0-2 0-0 0-2 0-0 0-2 0-0 0-0 0-0 0-0	12-15 5-10 0-0 1-2 3-3 0-0 0-0 0-0 0-0 0-0 0-0 0-0 0-0	Off 2 2 0 0 1 1 1 0 0 1	Def 4 3 2 8 2 2 3 0 2	Tot 6 3 2 8 3 3 3 3 0 3	0 2 3 4 2 2 1 0 0 1	34 7 8 3 9 2 2 2 2 0 4	1 0 2 1 3 4 1 1 0 1	1 3 1 1 2 0 1 0 0	1 4 1 0 1 0 0 1 0 1 0	0 0 2 1 1 0 1 0 0	2 2 2 2 1 1 1 1 1 1 1 1 1 1 1 1 1 1
25 14 00 02 05 03 10 11 15 21 22	PETERS, Alec FERNANDEZ, Vashil CARTER, Keith WALKER, Tevonn WALKER, Tevonn JOSEPH, Max SKARA, David HAMMINK, Shane WILLIAMS, Lexus SMITS, Derrik DAVIDSON, Nick	c 9 9	FG-FGA 10-17 1-2 3-6 1-5 3-9 1-3 1-5 1-4 0-0 2-6 0-0	FG-FGA 2-4 0-0 2-3 0-2 0-2 0-2 0-0 0-2 0-0 0-0 0-0 0-0 0-0	12-15 5-10 0-0 1-2 3-3 0-0 0-0 0-0 0-0 0-0 0-0 0-0 0-0	Off 2 0 0 1 1 0 0 1 0 0 1 0 0	Def 4 3 2 8 2 2 3 0 2 0 2 0	Tot 6 3 2 8 3 3 3 0 3 0 3 0	0 2 3 4 2 2 1 0 0 0 1 0	34 7 8 3 9 2 2 2 2 0 4 0	1 2 1 3 4 1 1 0 1 0	1 3 1 1 2 0 1 0 0 0 0 0	1 4 1 0 1 0 1 0 1 0 1 0	002110000000000000000000000000000000000	Mi 2 2 2 2 2 2 2 1 1 1 1 1 1 1 1 1 1 1 1
25 14 00 02 05 03 10 11 15 21 22	PÉTERS, Alec FERNANDEZ, Vashil CARTER, Keth WALKER, Darien JOSEPH, Max SKARA, David HAMMIINK, Shane WILLIAMS, Lexus SMITS, Derrik DAVIDSON, Nick ADEKOYA, Jubril	c 9 9	FG-FGA 10-17 1-2 3-6 1-5 3-9 1-3 1-5 1-4 0-0 2-6	FG-FGA 2-4 0-0 2-3 0-2 0-2 0-0 0-2 0-0 0-2 0-0 0-0 0-0 0-0	12-15 5-10 0-0 1-2 3-3 0-0 0-0 0-0 0-0 0-0 0-0 0-0 0-0	Off 2 0 0 1 1 0 0 1 0 0 1 0 3	Def 4 4 3 2 8 2 2 3 0 2 3 0 2 0 3 3	Tot 6 3 2 8 3 3 3 3 3 0 3 0 3 0 0 5 0 6	0 2 3 4 2 2 1 0 0 1	34 7 8 3 9 2 2 2 2 0 4	1 0 2 1 3 4 1 1 0 1	1 3 1 1 2 0 1 0 0	1 4 1 0 1 0 0 1 0 1 0	0 0 2 1 1 0 1 0 0	2 2 2 2 1 1 1 1 1 1 1 1 1 1 1 1 1 1
25 14 00 02 05 03 10 11 15 21 22	PETERS, Alec FERNANDEZ, Vashil CARTER, Keith WALKER, Tevonn JOSEPH, Max SKARA, David HAMMINK, Shane WILLIAMS, Lexus SMITS, Derrik DAVIDSON, Nick ADEKOYA, Jubril Team	c 9 9	FG-FGA 10-17 1-2 3-6 1-5 3-9 1-3 1-5 1-4 0-0 2-6 0-0 2-5	FG-FGA 2-4 0-0 2-3 0-2 0-2 0-2 0-0 0-2 0-0 0-0 0-0 0-0 0-0	12-15 5-10 0-0 1-2 3-3 0-0 0-0 0-0 0-0 0-0 0-0 0-0 0-0	Off 2 2 0 0 1 1 1 0 0 1 0 1 0 3 2	Def 4 3 2 8 2 2 3 0 2 3 0 2 0 3 3 3 3	Tot 6 3 2 8 3 3 3 3 3 0 3 0 3 0 5	0 2 3 4 2 2 1 0 0 1 0 4	34 7 8 3 9 2 2 2 2 0 4 0 4 0 4	1 2 1 3 4 1 1 0 1 0 0 0	1 3 1 1 2 0 1 0 0 0 0 1	1 4 1 0 1 0 1 0 1 0 1 0	0 0 2 1 1 1 0 0 0 0 0 0	2 2 2 2 2 2 2 2 2 2 2 1 1 1 1 1 1 1 1 1
25 14 00 02 05 03 10 11 15 21 22 23	PÉTERS, Alec FERNANDEZ, Vashil CARTER, Keith WALKER, Tevonn WALKER, Darien JOSEPH, Max SKARA, David HAMMINK, Shane WILLIAMS, Lexus SMITS, Derrik ADXIDSON, Nick ADEKOYA, Jubril Team Totals	с 9 9 9	FG-FGA 10-17 1-2 3-6 1-5 3-9 1-3 1-5 1-4 0-0 2-6 0-0 2-5 25-62	FG-FGA 2-4 0-0 2-3 0-2 0-2 0-0 0-2 0-0 0-0 0-0 0-0 0-0 0-0	12-15 5-10 0-0 1-2 3-3 0-0 0-0 0-0 0-0 0-0 0-0 0-0 0-0 0-0	Off 2 2 0 0 0 1 1 1 0 0 1 0 1 0 3 2 12	Def 4 4 2 8 2 2 3 0 2 3 0 2 0 3 3 3 6	Tot 6 3 2 8 3 3 3 3 0 3 0 3 0 5 48	0 2 3 4 2 2 1 0 0 1 0 4	34 7 8 3 9 2 2 2 2 0 4 0	1 2 1 3 4 1 1 0 1 0	1 3 1 1 2 0 1 0 0 0 0 0	1 4 1 0 1 0 0 1 0 1 0 0 0	0 0 2 1 1 0 0 0 0 0 5	2 2 2 2 1 1 1 1 1 1 1 1 1 1 1 1 1 1 20
25 14 00 02 05 03 10 11 15 21 22 23	PETERS, Alec FERNANDEZ, Vashil CARTER, Keith WALKER, Tevonn VALKER, Davien JOSEPH, Max SKARA, David HAMMINK, Shane WILLIAMS, Lexus SMITS, Demik DAVIDSON, Nick ADEKOYA, Jubril Team Totals F6% tst Hait: 15:37 40.5%	c 9 9 9 9 9 9 2	FG-FGA 10-17 1-2 3-6 1-5 3-9 1-3 1-5 1-4 0-0 2-6 0-0 2-5 25-62 d hall: 10	FG-FGA 2-4 0-0 2-3 0-2 0-2 0-0 0-2 0-0 0-0 0-0 0-0 0-0 0-1 4-14 -25 40.0	12-15 5-10 0-0 1-2 3-3 0-0 0-0 0-0 0-0 0-0 0-0 0-0	Off 2 2 0 0 0 1 1 1 0 0 1 1 0 0 3 2 12 12	Def 4 4 3 2 8 2 2 3 0 2 3 0 2 0 3 3 3 6 15-62	Tot 6 3 2 8 3 3 3 3 0 3 0 3 0 6 5 48 48	0 2 3 4 2 2 1 0 0 1 0 4 19	34 7 8 3 9 2 2 2 2 0 4 0 4 0 4	1 2 1 3 4 1 1 0 1 0 0 0	1 3 1 1 2 0 1 0 0 0 0 1	1 4 1 0 1 0 0 1 0 1 0 0 0	0 0 2 1 1 0 1 0 0 0 0 5	2 2 2 2 1 1 1 1 1 1 1 1 1 1 1 1 1 1 1 1
25 14 00 02 05 03 10 11 15 21 22 23	PÉTERS, Alec FERNANDEZ, Vashil CARTER, Keith WALKER, Tevonn WALKER, Darien JOSEPH, Max SKARA, David HAMMINK, Shane WILLIAMS, Lexus SMITS, Derrik ADXIDSON, Nick ADEKOYA, Jubril Team Totals	с 9 9 9	FG-FGA 10-17 1-2 3-6 1-5 3-9 1-3 1-5 1-4 0-0 2-6 0-0 2-5 25-62	FG-FGA 2-4 0-0 2-3 0-2 0-2 0-0 0-2 0-0 0-0 0-0 0-0 0-0 0-0	12-15 5-10 0-0 1-2 3-3 0-0 0-0 0-0 0-0 0-0 0-0 0-0 0-0 0-0	Off 2 2 0 0 0 1 1 1 0 0 1 0 1 0 3 2 12	Def 4 4 2 8 2 2 3 0 2 3 0 2 0 3 3 3 6	Tot 6 3 2 8 3 3 3 3 0 3 0 3 0 5 48	0 2 3 4 2 2 1 0 0 1 0 4	34 7 8 3 9 2 2 2 2 0 4 0 4 0 4	1 2 1 3 4 1 1 0 1 0 0 0	1 3 1 1 2 0 1 0 0 0 0 1	1 4 1 0 1 0 0 1 0 1 0 0 0	0 0 2 1 1 0 0 0 0 0 5	2
25 14 00 02 03 10 11 15 21 22 23 0 0 flic Tech Amer	PÉTERS, Alec FERNANDEZ, Vashil CARTER, Keith WALKER, Tevonn WALKER, Darien JOSEPH, Max SKARA, David HAMMINK, Shane WILLIAMS, Lexus SMITS, Derrik ADXIDSON, Nick ADEKOYA, Jubril Team Totals	c 9 9 9 9 9 9 9 9 9 9 9 9 9 9 9 9	FG-FGA 10-17 1-2 3-6 1-5 3-9 1-3 1-5 1-4 0-0 2-6 0-0 2-5 25-62 d hall: 10 d hall: 10 d hall: 10 d hall: 10 d hall: 10	FG-FGA 2-4 0-0 2-3 0-2 0-2 0-0 0-2 0-0 0-0 0-0 0-0 0-0 0-0	12-15 5-10 0-0 1-2 3-3 0-0 0-0 0-0 0-0 0-0 0-0 0-0	Off 2 2 0 0 0 1 1 1 0 0 1 0 1 0 3 2 12	Def 4 4 3 2 8 2 2 3 0 2 0 3 3 3 6 15-62 4-14	Tot 6 6 3 2 8 3 3 3 3 3 0 3 0 6 5 48 48 41 2	0 2 3 4 2 2 1 0 0 1 0 4	34 7 8 3 9 2 2 2 2 0 4 0 4 0 4	1 2 1 3 4 1 1 0 1 0 0 0	1 3 1 1 2 0 1 0 0 0 0 1	1 4 1 0 1 0 0 1 0 1 0 0 0	0 0 2 1 1 0 1 0 0 0 0 5	2 2 2 2 1 1 1 1 0 1 0 1 0 1 0 20 20 20
25 14 00 02 03 10 11 15 21 22 23 21 31 0 Dffic Tech Exhi	PETERS. Alec FERNANDEZ. Vashil CARTER, Kath WALKER, Revon WALKER, Darien JOSEPH, Max SKRAR, David HAMMING, Skran SKRAR, SKRAR, SKRAR SKRAR, SKRAR, SKRAR SKRAR, SKRAR SKRAR, SKRAR SKRAR, SKRAR SKRAR, SKRAR SKRAR SKRAR SKRAR SKRAR SKRAR SKRAR SKRAR SKRAR SKRAR SKRAR SKRAR SKRAR SKRAR SKRAR SKRAR SKRAR SKRAR SKRAR SKRAR SKRAR SKRAR SKRAR SKRAR SKRAR SKRAR SKRAR SKRAR SKRAR SKRAR SKRAR SKRAR SKRAR SKRAR SKRAR SKRAR SKRAR SKRAR SKRAR SKRAR SKRAR SKRAR SKRAR SKRAR SKRAR SKRAR SKRAR SKRAR SKRAR SKRAR SKRAR SKRAR SKRAR SKRAR SKRAR SKRAR SKRAR SKRAR SKRAR SKRAR SKRAR SKRAR SKRAR SKRAR SKRAR SKRAR SKRAR SKRAR SKRAR SKRAR SKRAR SKRAR SKRAR SKRAR SKRAR SKRAR SKRAR SKRAR SKRAR SKRAR SKRAR SKRAR SKRAR SKRAR SKRAR SKRAR SKRAR SKRAR SKRAR SKRAR SKRAR SKRAR SKRAR SKRAR SKRAR SKRAR SKRAR SKRAR SKRAR SKRAR SKRAR SKRAR SKRAR SKRAR SKRAR SKRAR SKRAR SKRAR SKRAR SKRAR SKRAR SKRAR SKRAR SKRAR SKRAR SKRAR SKRAR SKRAR SKRAR SKRAR SKRAR SKRAR SKRAR SKRAR SKRAR SKRAR SKRAR SKRAR SKRAR SKRAR SKRAR SKRAR SKRAR SKRAR SKRAR SKRAR SKRAR SKRAR SKRAR SKRAR SKRAR SKRAR SKRAR SKRAR SKRAR SKRAR SKRAR SKRAR SKRAR SKRAR SKRAR SKRAR SKRAR SKRAR SKRAR SKRAR SKRAR SKRAR SKRAR SKRAR SKRAR SKRAR SKRAR SKRAR SKRAR SKRAR SKRAR SKRAR SKRAR SKRAR SKRAR SKRAR SKRAR SKRAR SKRAR SKRAR SKRAR SKRAR SKRAR SKRAR SKRAR SKRAR SKRAR SKRAR SKRAR SKRAR SKRAR SKRAR SKRAR SKRAR SKRAR SKRAR SKRAR SKRAR SKRAR SKRAR SKRAR SKRAR SKRAR SKRAR SKRAR SKRAR SKRAR SKRAR SKRAR SKRAR SKRAR SKRAR SKRAR SKRAR SKRAR SKRAR SKRAR SKRAR SKRAR SKRAR SKRAR SKRAR SKRAR SKRAR SKRAR SKRAR SKRAR SKRAR SKRAR SK	c g g q a q a q a q a q a q a q a q a q a	FG-FGA 10-17 1-2 3-6 1-5 3-9 1-3 1-5 1-4 0-0 2-6 0-0 2-5 25-62 d hall: 10 d hall: 10 d hall: 10 d hall: 10 d hall: 10 d hall: 10	FG-FGA 2-4 0-0 2-3 0-2 0-2 0-0 0-2 0-0 0-0 0-0 0-0 0-0 0-0	12-15 5-10 0-0 1-2 3-3 0-0 0-0 0-0 0-0 0-0 0-0 0-0	Off 2 2 0 0 0 0 1 1 1 0 0 1 1 0 3 2 12 ne: 2 12	Def 4 4 3 2 8 2 2 3 0 2 0 3 3 3 6 15-62 4-14	Tot 6 6 3 2 8 3 3 3 3 3 0 3 0 6 5 48 48 41 2	0 2 3 4 2 2 1 0 0 0 1 0 4 19 0.3%	34 7 8 3 9 2 2 2 2 2 0 4 0 4 75	1 2 1 3 4 1 1 0 0 0 1 1 4	1 3 1 1 2 0 1 0 0 1 1 13	1 4 1 0 1 0 1 0 1 0 0 9	0 0 2 1 1 0 0 0 0 5	2 2 2 2 2 2 2 2 2 2 1 1 1 1 1 1 1 1 1 1
25 14 00 02 05 03 10 11 15 21 22 23 31 21 22 23 31 0 Diffic Tech Atter Exhil	PETERS, Alec FERNANDEZ, Vashil CARTER, Keith WALKER, Reinon WALKER, Darien JOSEPH, Max SKARA, David HAMMINK, Levus SKARA, David HAMMINKS, Levus SKARA, David HAMMINKS, Levus SKARA, David HAMMINKS, Levus SKARA, David HAMMINKS, Levus SKARA, John Team DAVIDSON, Nick ADEKOYA, Juhni Team Totals FG % Inteller 140 400 FT % FT %	c 9 9 9 9 9 9 9 9 9 9 9 9 9 9 9 9	FG-FGA 10-17 1-2 3-6 1-5 3-9 1-3 1-5 1-4 0-0 2-5 1-4 0-0 2-5 25-62 d hall: 10 d hall: 10	FG-FGA 2-4 0-0 2-3 0-2 0-2 0-0 0-2 0-0 0-0 0-0 0-0 0-0 0-0	12-15 5-10 0-0 1-2 3-3 0-0 0-0 0-0 0-0 0-0 0-0 0-0	Off 2 2 0 0 0 1 1 0 0 1 1 0 0 1 1 0 0 1 1 0 0 3 2 12 ne: 2 2 0 0 0 0 1 1 1 0 0 0 1 1 1 0 0 0 0 1 1 1 0 0 0 0 0 0 0 0 0 0 0 0 0 0 0 0 0 0 0 0	Def 4 4 3 2 8 2 2 3 0 2 0 3 3 3 6 15-62 4-14	Tot 6 6 3 2 8 3 3 2 8 3 3 0 3 0 3 0 3 0 5 48 41 21 71	0 2 3 4 2 2 1 0 0 1 0 4 19 3.8%	34 7 8 3 9 2 2 2 2 0 4 0 4 0 4	1 0 2 1 3 4 1 1 0 0 0 14	1 3 1 1 2 0 1 0 0 0 0 1	1 4 1 0 1 0 1 0 1 0 9 9	0 0 2 1 1 0 0 0 0 5 F	2 2 2 2 2 2 2 2 2 2 1 1 1 1 1 1 1 1 1 1

Game #3 Tuesday, Nov. 17, 2015 Valpo 58, Rhode Island 55

Official Basketball Box Score – Game Totals – Final Statistics Valparaiso vs Rhode Island 11/17/15 10:00 AM at Kingston, R.I. (Thomas M. Ryan Center) Valparaiso 58 • 3-0
 Rebounds

 2
 2
 4
 4
 12
 0
 4
 2

 0
 5
 5
 3
 14
 1
 2
 3
 0

 0
 5
 5
 2
 12
 2
 3
 0

 1
 4
 5
 3
 12
 2
 1
 1

 1
 4
 5
 3
 12
 2
 1
 1

 0
 0
 4
 1
 0
 0
 1
 0
 1
 0
 1
 0
 1
 0
 1
 0
 1
 0
 1
 0
 1
 0
 1
 0
 1
 0
 1
 0
 1
 0
 1
 0
 1
 0
 1
 0
 1
 0
 1
 0
 1
 0
 1
 0
 1
 0
 1
 0
 1
 0
 1
 0
 0
 0
 0
 0
 1
 0
 < Player FERNANDEZ, Vashil Min 29 37 34 31 24 10 FG-FG/ 6-12 4-12 4-7 6-11 0-4 0-3 0-1 1-3 1-1 0-1 5-5 2-2 0-1 2-2 0-0 0-0 0-0 0-0 2-2 FERNANDEZ, Vashil PETERS, Alec CARTER, Keith WALKER, Tevonn WALKER, Darien NICKERSON, E. Victor JOSEPH, Max HAMMINK, Shane ADEKOYA, Jubril Team 15 14 3 1 4 9 32 41 Team Totals 22-54 3-11 11-13 3 200
 FG % 1st Hall:
 8-30
 26.7%
 2nd hall:
 14-24
 58.3%
 Game:
 22-54
 40.7%

 3FG % 1st Hall:
 0-7
 0.0%
 2nd hall:
 3-4
 75.0%
 Game:
 3-11
 27.3%

 FT % 1st Hall:
 2-3
 65.7%
 2nd hall:
 3-4
 75.0%
 Game:
 11-11
 27.3%

 FT % 1st Hall:
 2-3
 65.7%
 2nd hall:
 9-0
 90.0%
 Game:
 11-11
 28.6%
 Deadball Rebounds Rhode Island 55 • 1-1 Player
 MARTIN, Hassan
 IVERSON, Kuran
 GARRETT, Jarvis
 McGLYNN, Four
 TERRELL, Jared
 THOMPSON, Christion
 W047SON, Earl Min 38 21 37 35 36 10 21 2 WATSON, Earl AKELE, Nicola 8 200
 FG % 1st Hall:
 6-25
 24.0%
 2nd hall:
 12-26
 46.2%
 Game:
 18-51
 35.3%

 3FG % 1st Hall:
 3-7
 42.9%
 2nd hall:
 3-7
 42.9%
 Game:
 6-14
 42.9%

 FT % 1st Hall:
 5-12
 41.7%
 2nd hall:
 8-12
 68.7%
 Game:
 13-24
 54.2%
 Deadball Rebounds 4 Is: Tony Chiazza, Tony Crisp, Nathan Farrell iical fouls: Valparaiso-None. Rhode Island-None. fance: 481
 1st
 2nd
 Total

 18
 40
 58

 20
 35
 55
 In Off 2nd Fast Points Paint T/O Chance Break Bench VALPO 32 9 4 5 6 URI 22 16 7 3 4 de Island Last FG - VALPO 2nd-01:17, URI 2nd-00:34. Largest lead - VALPO by 9 2nd-04:33, URI by 3 1st-02:06. VALPO led for 29:03. URI led for 07:26. Game was led for 03:31 Score tied - 4 times. Lead changed - 7 times

Game #1 Friday, Nov. 13, 2015 Valpo 78, IPFW 64

Official Basketball Box Score – Game Totals – Final Statistics IPFW vs Valparaiso 11/13/15 7:30 p.m. at Valparaiso, Ind. (ARC) IPFW 64 • 0-1





Score by periods fst Ind Total IPFW 29 35 64 Valgarsiso 34 44 78 Lase FG - IPFW 2nd 01-18, VALPO 2nd 00-14. Larged Lasd - IPFW by 15:1757, VALPO by 14:04-00-24. IPFW bit FK:04-00-24. IPFW bit FK:05 NALPO 02:06, Game was to for 03:01. IPFW bit FK:05 IPK Valpo 02:00-24.

Game #4 Wednesday, Nov. 18, 2015 Valpo 78, IU Kokomo 40

Score tied - 4 times. Lead changed - 8 times.

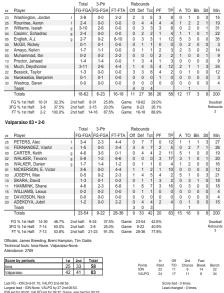
Official Basketball Box Score – Game Totals – Final Statistics IU Kokomo vs Valparaiso 11/18/157:00 p.m. at Valparaiso, Ind. (ARC) IU Kokomo 40 • 0-4 Total 3-Pir Rebounds # Player FG-FGA/FG-FAT Ctd Del Tot| F TO A. TO. Bik. SS Min. # Player FG-FGA/FG-FAT Ctd Del Tot| F TO A. TO. Bik. SS Min.

42	Micah Pier	c	3-4	0-0	2-3	1	0	1	3	8	0	0	0	0	18
11	Devon Burton	9	0-2	0-1	0-0	1	0	1	1	0	1	0	0	0	11
20	Trent Elliot	9	3-14	1-6	0-0	1	2	3	2	7	1	4	0	0	30
24	Jerome Campbell	9	2-6	0-0	0-0	0	4	4	2	4	4	5	0	1	27
33	Christian Smith		2-8	1-5	2-2	0	1	1	1	7	0	1	0	1	24
04	Jonathan Hurt		0-2	0-2	2-2	0	2	2	1	2	1	0	0	0	13
21	Bryan Powell		0-4	0-4	0-0	1	9	10	1	0	0	2	0	0	30
22	David Kelly		2-5	1-3	3-4	0	3	3	4	8	0	1	1	0	18
41	Toby Vanliew		1-3	0-2	2-3	1	0	1	0	4	0	0	1	0	14
50	Stephen Calhoun		0-1	0-0	0-1	0	0	0	3	0	0	1	0	0	15
	Team					1	2	3							
	Totals		13-49	3-23	11-15	6	23	29	18	40	7	14	2	2	200
	FG % 1st Half: 6-27 22.2%	20	d half: 7	-22 31.	8% Ga	me:	13.40	2	6.5%						Deadball
	FG % 1st Half: 2-12 16.7%						3-23		3.0%						ebounds
	FT % 1st Half: 4-4 100.0%	21	d half: 7	-11 63.	6% Ga	me:	11-15	7	3.3%						1
Val	Iparaiso 78 • 4-0														
			Total	3-Ptr	i.		boun								
44	Player				FT-FTA		Def			TP	A	TO	Blk	Sti	Min
01	NICKERSON, E. Victor	f	1-4	0-2	2-4	0	9	9	0	4	1	4	0	2	35
23	ADEKOYA, Jubril	f	8-10	1-1	3-4	1	7	8	4	20	1	1	0	0	33
25	PETERS, Alec	f	6-8	2-3	4-5	0	4	- 4	1	18	2	0	0	1	12
02	WALKER, Tevonn	9	2-3	1-2	0-1	0	0	0	1	5	0	0	1	0	8
03	JOSEPH, Max	g	2-6	1-3	1-3	3	4	7	1	6	5	0	0	2	35
15	WILLIAMS, Lexus		3-9	2-6	0-0	1	1	2	0	8	- 4	1	0	4	34
22	DAVIDSON, Nick		4-12	0-4	5-6	0	2	2	3	13	- 4	0	0	1	32
30	LEVINGSTON SIMON, C		2-3	0-0	0-0	2	2	4	5	4	0	1	0	0	11
_	Team					2	3	5							
	Totals		28-55	7-21	15-23	9	32	41	15	78	17	7	1	10	200
	FG % 1st Half: 18-29 62 1%	20	d balf 10	1-26 38	5% Ga	mer	28.55	5	0.9%						hadhall
	FG % 1st Half: 5-12 41.7%			2-9 22.			7-21		3.3%						ebounds
	FT % 1st Half: 12-19 63.2%	21	d half: 3	8-4 75.	0% Ga	me:	15-23	6	5.2%						3,1
			-												
	cials: Jeffrey Smith, Tyler Kumpf, hnical fouls: IU Kokomo-None. V														
	ndance: 1340	upuru	30 100110.												
	are by periods	1st		otal			Point		In Paint	Of		2nd hance	Fa		Bench
	Kokomo	18		40			Point	5	Paint 14	10		2 2	Bre		Bench 14
Valp	paraiso	53	25	78			VALF	0	32	15		5	ŝ		25
	FG - IUK 2nd-01:44. VALPO 2nd-03:									ore tie					
	est lead - IUK None, VALPO by 41 2r		6.							one tie ad cha			05.		
	led for 00:00. VALPO led for 38:26. G			01:00.											

Game #2 Sunday, Nov. 15, 2015 Valpo 83, Iona 58

Official Basketball Box Score -- Game Totals -- Final Statistics Iona vs Valparaiso 11/15/15 1:30 p.m. at Valparaiso, Ind. (ARC)

11/15/15 1:30 p.m. at Valparaiso, Ind. (ARC) Iona 58 • 0-1 Total 3-Ptr



Game #5 Thursday, Nov. 19, 2015 Valpo 89, Trinity Christian 42

Official Basketball Box Score -- Game Totals -- Final Statistics

Tri	inity Christian 42														
			Total	3-Ptr			oun								
u.	Player			FG-FGA				Tot	PF	TP	Α	TO	Blk	Stl	Min
24	Perry, Jordan	f	7-21	1-5	2-5	2	2	- 4	3	17	1	2	1	0	33
50	Garrett, Nari	с	1-7	0-0	0-0	2	2	- 4	2	2	1	1	1	0	22
21	Cantu, Christian	g	0-1	0-0	0-0	1	2	3	3	0	1	0	0	0	13
22	Jonkman, Caleb	g	3-9	3-7	1-2	0	2	2	3	10	2	- 4	0	1	29
23	Birgans, Myles	g	1-6	1-4	0-2	0	0	0	0	3	0	2	0	0	21
10	Tubbs, Ryan		1-1	0-0	0-1	2	2	- 4	1	2	6	3	0	1	23
20	Veldheer, Matt		0-1	0-1	0-0	0	0	0	0	0	0	0	0	0	2
30	Johnson, Aaron		0-3	0-3	0-0	0	0	0	2	0	0	0	0	2	8
32	Buffham, David		0-0	0-0	0-0	0	2	2	2	0	1	0	0	0	10
35	Austell, Zack		2-7	2-5	0-0	1	2	3	2	6	1	3	1	1	19
40	Zylstra, Tyler		0-1	0-0	0-0	1	0	1	0	0	0	0	0	0	2
45	Haan, Aaron		0-0	0-0	0-0	0	1	1	0	0	0	0	0	0	2
51	Brinks, Ben		1-1	0-0	0-2	1	2	3	4	2	0	0	0	0	16
	Team		16-58	7-25	3-12	2	2	4	22	42	13	15	3	5	200
	8FG % 1st Hall: 4-10 40.0%			-15 20.			7-25		8.0%						
/a	FT % 1st Hall: 3-7 42.9%						3-12		8.0% 5.0%					•	3
/a	FT % 1st Hall: 3-7 42.9%		id half: (Total	0-5 0. 3-Ptr	0% Ga	ne: Rel	3-12 boun	25 ds	6.0%						
Va	FT % 1st Hall: 3-7 42.9%		id half: (Total	0-5 0.	0% Ga	ne: Rel	3-12 boun	25 ds		TP	A	то	Bik	Sti	3 Min
u	FT % 1st Hall: 3-7 42.9% Iparaiso 89 • 5-0		id half: (Total	0-5 0. 3-Ptr	0% Ga	ne: Rel	3-12 boun	25 ds	6.0%	TP 10	A 3	<u>T0</u>	Bik 0		3 Mir
15	FT % 1st Hall: 3-7 42.9% Iparaiso 89 • 5-0 Player	2r	Total	3-Ptr	0% Ga	ne: Rel Off	3-12 boun Def 3 7	25 ds Tot	.0% PF	10 11	3 2			Stl	3 Mir 18
	FT % 1st Half: 3-7 42.9% Iparaiso 89 • 5-0 Player PETERS, Alec FERNANDEZ, Vashil CARTER, Keith	2r f	Total FG-FGA 5-8 5-6 2-4	3-Ptr FG-FGA 0-1 0-0 0-2	0% Ga FT-FTA 0-0 1-3 1-2	Rel Off 3 3 0	3-12 boun Def 3 7 5	25 ds Tot 6 10 5	PF 1 0	10 11 5	3 2 3	1 0 2	0 1 1	Stl 0 2 0	3 Mir 18 21
5 4 0	FT% 1st Half: 3-7 42.9% Iparaiso 89 • 5-0 Player PETERS, Alec FERNANDEZ, Vashil CARTER, Keith WALKER, Tevonn	2r f c	Total FG-FGA 5-8 5-6 2-4 3-4	3-Ptr FG-FGA 0-1 0-0 0-2 1-2	0% Ga FT-FTA 0-0 1-3 1-2 3-4	Rel Off 3 3 0 0	3-12 boun Def 3 7 5 3	25 ds Tot 6 10 5 3	PF 1 0 1 3	10 11 5 10	3 2 3 2	1 0 2 1	0 1 1 0	Sti 0 2 0	3 Mir 18 21 15 15
14 14 12 15	FT% 1st Half: 3-7 42.9% Iparaiso 89 • 5-0 Player PETERS, Alec FERNANDEZ, Vashil CARTER, Keith WALKER, Tervonn WALKER, Darien	2r f c g	Total FG-FGA 5-8 5-6 2-4 3-4 9-17	3-Ptr FG-FGA 0-1 0-0 0-2 1-2 1-7	FT-FTA 0-0 1-3 1-2 3-4 1-1	Rel Off 3 3 0 0	3-12 boun Def 3 7 5 3 9	25 ds Tot 6 10 5 3 10	PF 1 0 1 3 1	10 11 5 10 20	3 2 3 2 1	1 0 2 1	0 1 1 0 0	Stl 0 2 0 1	3 Mir 18 21 15 15 31
14 14 12 15	FT % 1st Half: 3-7 42.9% Iparaiso 89 • 5-0 PETERS, Alec FERNANDEZ, Vashil CARTER, Keith WALKER, Tevonn WALKER, Darien NICKERSON, E. Victor	2r c g g	Total FG-FGA 5-8 5-6 2-4 3-4 9-17 1-5	3-Ptr FG-FGA 0-1 0-0 0-2 1-2 1-7 0-2	0% Ga FT-FTA 0-0 1-3 1-2 3-4 1-1 3-4	Rel Off 3 3 0 0 1 2	3-12 boun Def 3 7 5 3 9 1	25 Tot 6 10 5 3 10 3	PF 1 0 1 3 1 3	10 11 5 10 20 5	3 2 3 2 1 2	1 0 2 1 1 3	0 1 1 0 0 0	Stl 0 2 0 1 1 0	3 Mir 18 21 15 15 31 21
5 4 2 5	PT % tat Hait: 3-7 42.9% Iparaiso 89 • 5-0 Piayer PETERS, Alec FERNANDEZ, Vashil CARTER, Keith WALKER, Tervonn WALKER, Darien NICKERSON, E. Victor JOSEPH, Max	2r c g g	Total FG-FGA 5-8 5-6 2-4 3-4 9-17 1-5 2-6	3-Ptr FG-FGA 0-1 0-0 0-2 1-2 1-7 0-2 1-4	FT-FTA 0-0 1-3 1-2 3-4 1-1 3-4 4-4	Rel Off 3 3 0 0 1 2 0	3-12 boun Def 3 7 5 3 9 1	25 Tot 6 10 5 3 10 3 10 3	PF 1 0 1 3 1 3 2	10 11 5 10 20 5 9	3 2 3 2 1 2 0	1 0 2 1 1 3 0	0 1 1 0 0 0 0	Sti 0 2 0 1 1 0	3 Mir 18 21 15 31 21 29
14 14 10 12 15 15	FT % 1st Hait: 3-7 42.9% Iparaiso 89 • 5-0 Player PETERS, Alec FERNANDEZ, Vashil CARTER, Keith WALKER, Tevonn NICKERSON, E. Victor JOSEPH, Max WILLIAMS, Lexus	2r c g g	Total FG-FGA 5-8 5-6 2-4 3-4 9-17 1-5 2-6 3-5	3-Ptr FG-FGA 0-1 0-0 0-2 1-2 1-7 0-2 1-4 1-3	63 FT-FTA 0-0 1-3 1-2 3-4 1-1 3-4 4-4 2-3	Rel Off 3 3 0 0 1 2 0 1 2	3-12 boun Def 3 7 5 3 9 1 1 1	25 Tot 6 10 5 3 10 3 10 3 12	PF 1 0 1 3 1 3 2 1	10 11 5 10 20 5 9 9	3 2 3 2 1 2 0 2	1 0 2 1 1 3 0 0	0 1 1 0 0 0 0 0	Sti 0 2 0 1 1 0 1	3 Mir 18 21 15 31 21 29 13
14 14 10 12 15 15 12	TT % 1st Hait 3-7 42.9% Iparaiso 89 • 5-0 Player PETERS, Alec FERNANDEZ, Vashil CARTER, Keith WALKER, Tavonn WALKER, Darien NICKERSON, E. Victor JOSEPH, Max WILLIAMS, Lavus DAVIDSON, Nick	2r c g g	Total FG-FGA 5-8 5-6 2-4 3-4 9-17 1-5 2-6 3-5 1-2	3-Ptr FG-FGA 0-1 0-0 0-2 1-2 1-7 0-2 1-4 1-3 0-0	63 FT-FTA 0-0 1-3 1-2 3-4 1-1 3-4 4-4 2-3 0-0	Rel Off 3 3 0 0 1 2 0 1 2 0 1 0	3-12 Doun Def 3 7 5 3 9 1 1 1 1	25 Tot 6 10 5 3 10 3 10 3 1 2 1	PF 1 0 1 3 1 3 2 1 1 1	10 11 5 10 20 5 9 9 2	3 2 3 2 1 2 0 2 1	1 0 2 1 1 3 0 0 0 0	0 1 1 0 0 0 0 0 0 0	Stl 0 2 0 1 1 1 1 2	3 Mir 18 21 15 31 21 29 13 12
14 14 10 12 15 15 15 12 13	FT % tst Hait 3-7 42.9% paraise 89 • 5-0 Player PETERS, Also: FERNANDEZ, Vashil CARTER, Keith WALKER, Darion MICKERSON, E. Victor JOSEPH, Max WILLIAMS, Lexus DAVIDSON, Nick ADEKOYA, Judnil	2r c g g	Total FG-FGA 5-8 5-6 2-4 3-4 9-17 1-5 2-6 3-5 1-2 2-3	3-Ptr FG-FGA 0-1 0-0 0-2 1-2 1-7 0-2 1-4 1-3 0-0 0-0	FT-FTA 0-0 1-3 1-2 3-4 1-1 3-4 4-4 2-3 0-0 2-2	Rel Off 3 3 0 0 1 2 0 1 0 2	3-12 coun Def 3 7 5 3 9 1 1 1 1 1 1	25 ds Tot 6 10 5 3 10 3 10 3 1 2 1 3	PF 1 0 1 3 1 3 2 1 1 1 1	10 11 5 10 20 5 9 9 2 6	3 2 3 2 1 2 0 2 1 1	1 0 2 1 1 3 0 0 0 0	0 1 1 0 0 0 0 0 0 0 0 0 0	Sti 0 2 0 1 1 1 0 1 1 2 1	3 Mir 18 21 15 15 15 31 21 29 13 12 13
5 4 2 5 1 3 5 2	TT % tat Hair 3-7 42.9% paratise 88 • 5-0 Player PETERS, Alec FERNANDEZ, Vashil CARTER, Keith WALKER, Tevorn WALKER, Tevorn NICKERSON, E. Victor JOSEPH, Max WILLIAMS, Levus DAVIDSON, Nick ADEKOYA, Jubril LEVINGSTON SIMON, C.	2r c g g	Total FG-FGA 5-8 5-6 2-4 3-4 9-17 1-5 2-6 3-5 1-2	3-Ptr FG-FGA 0-1 0-0 0-2 1-2 1-7 0-2 1-4 1-3 0-0	63 FT-FTA 0-0 1-3 1-2 3-4 1-1 3-4 4-4 2-3 0-0	Rel Off 3 3 0 0 1 2 0 1 2 0 1 0 2 1	3-12 Def 3 7 5 3 9 1 1 1 1 3	25 ds Tot 6 10 5 3 10 3 10 3 1 1 2 1 3 4	PF 1 0 1 3 1 3 2 1 1 1	10 11 5 10 20 5 9 9 2	3 2 3 2 1 2 0 2 1	1 0 2 1 1 3 0 0 0 0	0 1 1 0 0 0 0 0 0 0	Stl 0 2 0 1 1 1 1 2	3 Mir 18 21 15 31 21 29 13 12
5 4 0 2 5 1 3 5 2 3	FT % 1st Hait 3-7 42.9% paraise 89 • 5-0 Player PETERS, Aloc FERNANDEZ, Vashil WALKER, Tevron WALKER, Darlon MICKERSON, E. Victor JOSEPH, Max WILLIAMS, Lewus DAVIDSON, Nick ADEKOYA, Judvil N.	2r c g g	Total FG-FGA 5-8 5-6 2-4 3-4 9-17 1-5 2-6 3-5 1-2 2-3 1-2	3-Ptr FG-FGA 0-1 0-0 0-2 1-2 1-7 0-2 1-4 1-3 0-0 0-0 0-0	FT-FTA 0-0 1-3 1-2 3-4 1-1 3-4 4-4 2-3 0-0 2-2 0-0	Rel Off 3 3 0 0 1 2 0 1 2 0 1 0 2 1 1	3-12 Def 3 7 5 3 9 1 1 1 1 1 3 1 1 1 1 1 1 1 1 1 1	25 Tot 6 10 5 3 10 3 10 3 1 2 1 3 4 2	PF 1 0 1 3 1 3 2 1 1 1 1 2	10 11 5 10 20 5 9 9 9 2 6 2	3 2 3 2 1 2 0 2 1 1 1	1 0 2 1 1 3 0 0 0 0 1 0	0 1 1 0 0 0 0 0 0 0 0 0	Sti 0 2 0 1 1 1 1 2 1 0	3 Mir 18 21 15 31 22 13 12 13 12
5 4 2 5 1 3 5 2 3 0	TT % tat Hair 3-7 42.9% paratise 88 • 5-0 Player PETERS, Alec FERNANDEZ, Vashil CARTER, Keith WALKER, Tevorn WALKER, Tevorn NICKERSON, E. Victor JOSEPH, Max WILLIAMS, Levus DAVIDSON, Nick ADEKOYA, Jubril LEVINGSTON SIMON, C.	2r f g g g g 2r 2r	Total FG-FGA 5-8 5-6 2-4 3-4 9-17 1-5 2-6 3-5 1-2 2-3 1-2 2-3 1-2 34-62 34-62 d hall: 19 dd hall: 19	3-Ptr FG-FGA 0-1 0-0 0-2 1-2 1-7 0-2 1-4 1-3 0-0 0-0	FT-FTA 0-0 1-3 1-2 3-4 1-1 3-4 2-3 4-4 2-3 0-0 2-2 0-0 2-2 0-0 2-2 0-0 2-2 0-0 2-2 0-0 2-3 17-23 6% 5% Ga 5% Ga	Rel Off 3 3 3 0 0 1 2 0 1 2 0 1 0 2 1 1 4 1 4 me:	3-12 Def 3 7 5 3 9 1 1 1 1 1 1 3 6 14-62 4-21	25 ds Tot 6 10 5 3 10 3 10 3 10 3 1 2 1 3 4 2 50 5 5 5 5 5 5 5 5 5 5 5 5 5 5 5 5 5	PF 1 0 1 3 1 3 2 1 1 1 1	10 11 5 10 20 5 9 9 2 6	3 2 3 2 1 2 0 2 1 1	1 0 2 1 1 3 0 0 0 0	0 1 1 0 0 0 0 0 0 0 0 0 0	Stl 0 2 0 1 1 0 1 1 2 1 0 9	3 Mir 18 21 15 15 15 15 15 15 15 15 15 15 15 15 15
5 4 2 5 2 3 0 3 6 1 3 5 2 3 0 3 6 1 3 6 1 3 6 1 3 5 2 3 0 1 3 6 1 3 1 3 1 3 1 3 1 3 1 3 1 3 1 3 1	TT % trike: 3-7 42.9% Iparaiso 89 - 50 Pistger PETERS, Alac- PETERS, Alac- PETERS, Alac- PETERS, Alac- PETERS, Alac- PETERN, Keith WALKER, Tevonn WALKER, Tevonn WALKER, Tevonn WALKER, Darlen NICKERSON, B., Vickor JOSEPH, Max WALKER, Crewonn WALKER, Darlen MUCKERSON, B., Vickor JOSEPH, Max MULKER, Son, Nick ADEKOYA, Juhril LEVINGSTON SIMON, C. Team Totals PG % triket: 1-934 55.9% PT % triket: 1-934 65.9% PT % % % % % % % % % % % % % % % % % % %	2r f c g g g g g g g g g g g g z r 2r 2r 2r 2r 2r 2r 2r	Total FG-FGA 5-8 5-6 2-4 3-4 9-17 1-5 2-6 3-5 1-2 2-3 1-2 2-3 1-2 34-62 34-62 3-62 3-63 3-62 3-63 3-62 3-63 3-62 3-63 3-62 3-63 3-63	3-Ptr FG-FGA 0-1 0-0 0-2 1-2 1-2 1-7 0-2 1-4 1-3 0-0 0-0 0-0 0-0 0-0 0-0 0-0 1-2 1-4 1-3 0-0 0-0 0-0 1-2 1-4 1-3 0-0 0-0 0-0 0-1 0-2 1-2 1-2 1-4 1-3 0-0 0-0 0-0 0-2 1-2 1-4 1-3 0-0 0-0 0-0 0-2 1-2 1-4 1-3 0-0 0-0 0-0 0-2 1-4 1-3 0-0 0-0 0-0 0-2 1-4 1-3 0-0 0-0 0-0 0-0 0-0 0-2 1-4 1-3 0-0 0-0 0-0 0-0 0-0 0-0 0-0 0	FT-FTA 0-0 1-3 1-2 3-4 1-1 3-4 2-3 4-4 2-3 0-0 2-2 0-0 2-2 0-0 2-2 0-0 2-2 0-0 2-2 0-0 2-3 17-23 6% 5% Ga 5% Ga	Rel Off 3 3 3 0 0 1 2 0 1 2 0 1 2 1 1 1 4 1 4	3-12 Def 3 7 5 3 9 1 1 1 1 1 1 3 6 14-62 4-21	25 ds Tot 6 10 5 3 10 3 10 3 10 3 1 2 1 3 4 2 50 5 5 5 5 5 5 5 5 5 5 5 5 5 5 5 5 5	PF 1 0 1 3 1 1 3 2 1 1 1 2 16 18% 10% 8.9%	10 11 5 10 20 5 9 9 9 2 6 2 89	3 2 3 2 1 2 0 2 1 1 1 1 1 18	1 0 2 1 1 3 0 0 0 1 0 9	0 1 1 0 0 0 0 0 0 0 2	Stil 0 2 0 1 1 1 1 2 1 0 9	3 Min 18 21 15 15 15 15 15 15 15 15 15 15 15 15 15
5 4 5 5 5 3 5 2 3 0 3 6 6 1 3 5 2 3 0 3 6 6 1 3 5 2 3 0 3 6 1 3 5 2 3 0 3 6 1 3 5 2 3 0 1 3 5 5 1 3 5 5 1 3 1 5 5 1 3 5 1 5 1 5	PTTS tarthes: 3-7 42.9% Iparaiso 89 - 50 Player PETERS, Alac PETERS,	2r f c g g g g g g g g g g g g g g g s t les, l i	Total FG-FGA FG-FGA 5-8 5-8 5-6 2-4 3-4 9-17 1-5 2-6 3-4 1-5 2-6 3-4-62 2-3 1-2 2-3 34-62 3-462 3-4-62 3-462 2-4 1-8 3-4-62 3-462 2-3 1-2 3-4-62 3-462 2-4 1-4 2-7 3-462 2-8 3-462 2-9 3-462 2-9 3-462 2-9 3-462 2-9 3-462 2-10 2-10 3-462 3-462 2-10 3-462 2-10 3-462 2-10 3-462 2-10 3-462 2-10 3-462 2-10 3-462 2-10 3-462 2-10 3-462 <t< td=""><td>3-Ptr FG-FGA 0-1 0-0 0-2 1-7 0-2 1-7 0-2 1-7 0-2 1-7 0-2 1-7 0-2 1-7 0-2 1-7 0-2 1-7 0-2 1-7 0-0 0-0 0-0 0-2 1-7 0-2 1-7 0-2 1-7 0-2 1-7 0-2 1-7 0-2 1-7 0-2 1-7 0-2 1-7 0-2 1-7 0-0 0-0 0-0 0-2 1-7 0-2 1-7 0-0 0-0 0-2 1-7 0-2 1-7 0-2 1-7 0-2 1-7 0-2 1-7 0-2 1-7 0-2 1-7 0-0 0-0 0-2 1-7 0-0 0-0 0-2 1-7 0-2 1-7 0-2 1-7 0-0 0-0 0-0 0-0 0-2 1-7 0-2 1-7 0-2 1-7 0-0 0-0 0-0 0-0 0-0 0-0 0-0 0</td><td>FT-FTA 0-0 1-3 1-2 3-4 1-1 3-4 2-3 4-4 2-3 0-0 2-2 0-0 2-2 0-0 2-2 0-0 2-2 0-0 2-2 0-0 2-3 17-23 6% 5% Ga 5% Ga</td><td>Rel Off 3 3 3 0 0 1 2 0 1 2 0 1 2 1 1 1 4 1 4</td><td>3-12 Def 3 7 5 3 9 1 1 1 1 1 1 3 6 14-62 4-21</td><td>25 ds Tot 6 10 5 3 10 3 10 3 11 2 1 3 4 2 50 56 19 73</td><td>PF 1 0 1 3 3 1 1 1 1 1 2 1 1 1 1 2 1 1 1 1 1 2 1 1 1 1 1 2 1 1 1 1 2 1 1 1 1 1 3 2 1 1 1 1</td><td>10 11 5 10 20 5 9 9 9 2 6 2</td><td>3 2 3 2 1 2 0 2 1 1 1 1 1 1 8</td><td>1 0 2 1 1 3 0 0 0 0 1 0</td><td>0 1 1 0 0 0 0 0 0 0 0 2</td><td>Stl 0 2 0 1 1 1 2 1 0 9 9</td><td>3 Mir 18 21 15 15 31 21 29 13 12 13 12 200 Deadba Reboun 1</td></t<>	3-Ptr FG-FGA 0-1 0-0 0-2 1-7 0-2 1-7 0-2 1-7 0-2 1-7 0-2 1-7 0-2 1-7 0-2 1-7 0-2 1-7 0-2 1-7 0-0 0-0 0-0 0-2 1-7 0-2 1-7 0-2 1-7 0-2 1-7 0-2 1-7 0-2 1-7 0-2 1-7 0-2 1-7 0-2 1-7 0-0 0-0 0-0 0-2 1-7 0-2 1-7 0-0 0-0 0-2 1-7 0-2 1-7 0-2 1-7 0-2 1-7 0-2 1-7 0-2 1-7 0-2 1-7 0-0 0-0 0-2 1-7 0-0 0-0 0-2 1-7 0-2 1-7 0-2 1-7 0-0 0-0 0-0 0-0 0-2 1-7 0-2 1-7 0-2 1-7 0-0 0-0 0-0 0-0 0-0 0-0 0-0 0	FT-FTA 0-0 1-3 1-2 3-4 1-1 3-4 2-3 4-4 2-3 0-0 2-2 0-0 2-2 0-0 2-2 0-0 2-2 0-0 2-2 0-0 2-3 17-23 6% 5% Ga 5% Ga	Rel Off 3 3 3 0 0 1 2 0 1 2 0 1 2 1 1 1 4 1 4	3-12 Def 3 7 5 3 9 1 1 1 1 1 1 3 6 14-62 4-21	25 ds Tot 6 10 5 3 10 3 10 3 11 2 1 3 4 2 50 56 19 73	PF 1 0 1 3 3 1 1 1 1 1 2 1 1 1 1 2 1 1 1 1 1 2 1 1 1 1 1 2 1 1 1 1 2 1 1 1 1 1 3 2 1 1 1 1	10 11 5 10 20 5 9 9 9 2 6 2	3 2 3 2 1 2 0 2 1 1 1 1 1 1 8	1 0 2 1 1 3 0 0 0 0 1 0	0 1 1 0 0 0 0 0 0 0 0 2	Stl 0 2 0 1 1 1 2 1 0 9 9	3 Mir 18 21 15 15 31 21 29 13 12 13 12 200 Deadba Reboun 1
# 5 4 0 2 5 5 1 3 5 2 3 0 0 3 6 fin fin fin fin fin fin fin fin fin fin	TT % trainer: 3-7 42.9% lparaiso 89 - 50 Filiger PETERS, Alac. Filiger CARTER, Keith WALKER, Toreon WALKER, Tervon WALKER, Lewis DAVIDSON, Nick. Lewis DAVIDSON, Nick. Lewis DAVIDSON, Nick. Lewis DAVIDSON, Nick. Totals DOS In their: 10-34 55.0% PET Stathat: 10-34 63.3% PET Stathat: 10-34 64.3% Scar, Rizhard Chard, Mail Monaliner. 142 Scarebase, Rizhard Chard, Mail Monaliner. 142 Scarebase, Rizhard Chard, Mail Monaliner. 142	2r f c g g g g g g g g g g g g z r 2r 2r 2r 2r 2r 2r 2r	Total FG-FGA 5-8 5-6 2-4 9-17 1-5 2-6 1-7 3-5 1-2 3-3 1-2 34-62 34-62 at halt: 14 dhalt: 34-62 2-3 1-2 34-62 2-3 34-62 2-3 1-2 34-62 15 2-64 15	3-Ptr FG-FGA 0-1 0-0 0-2 1-2 1-2 1-7 0-2 1-4 1-3 0-0 0-0 0-0 0-0 0-0 0-0 0-0 1-2 1-4 1-3 0-0 0-0 0-0 1-2 1-4 1-3 0-0 0-0 0-0 0-1 0-2 1-2 1-2 1-4 1-3 0-0 0-0 0-0 0-2 1-2 1-4 1-3 0-0 0-0 0-0 0-2 1-2 1-4 1-3 0-0 0-0 0-0 0-2 1-4 1-3 0-0 0-0 0-0 0-2 1-4 1-3 0-0 0-0 0-0 0-0 0-0 0-2 1-4 1-3 0-0 0-0 0-0 0-0 0-0 0-0 0-0 0	FT-FTA 0-0 1-3 1-2 3-4 1-1 3-4 2-3 4-4 2-3 0-0 2-2 0-0 2-2 0-0 2-2 0-0 2-2 0-0 2-2 0-0 2-3 17-23 6% 5% Ga 5% Ga	Rel Off 3 3 3 0 0 1 2 0 1 2 0 1 2 1 1 1 4 1 4	3-12 Def 3 7 5 3 9 1 1 1 1 3 6 4-62 4-21 7-23	25 dls Tot 6 10 5 3 10 3 12 1 3 4 2 50 56 56 56 56 56 56 56 56 56 56 56 56 56	PF 1 0 1 3 3 1 1 3 2 1 1 1 2 1 1 1 2 1 1 1 2 1 1 1 2 1 1 1 2 1 1 1 2 1 1 1 2 1 1 1 2 1 1 1 1 2 1 1 1 1 1 1 1 1 1 1 1 1 1 1 1 1 1 1 1 1	10 11 5 10 20 5 9 9 2 6 2 89	3 2 3 2 1 2 0 2 1 1 1 1 1 18	1 0 2 1 1 3 0 0 0 0 1 0 9 9	0 1 1 0 0 0 0 0 0 0 0 2	Sti 0 2 0 1 1 1 0 1 1 2 1 0 9	3 Mir 18 21 15 15 31 21 29 13 12 200 200 Deadbic Reboun



Men's Basketball Game Notes

Contact: AARON LEAVITT Aaron.Leavitt@valpo.edu

Office: 219.464.6953 Cell: 219.476.6680 www.valpoathletics.com

Valpo Sports Media Relations Athletics-Recreation Center 1009 Union Street Valparaiso IN 46383

Game #6 Sunday, Nov. 21, 2015 #25/rv Oregon 73, Valpo 67

Baekothall Box Score -- Game Totale -- Final Statistic

Va	Iparaiso 67 • 5-1														
			Total	3-Ptr			boun								
44	Player		FG-FGA	FG-FGA	FT-FTA	Off	Def	Tot	PF	TP	Α	TO	Blk	Stl	Mir
25	PETERS, Alec	f	4-9	3-7	2-3	1	2	3	2	13	2	3	0	1	35
14	FERNANDEZ, Vashil	с	1-4	0-0	0-0	3	- 4	7	4	2	0	0	4	0	2
00	CARTER, Keith	9	3-9	1-5	1-1	3	- 4	7	4	8	2	2	1	1	3
02	WALKER, Tevonn	9	6-13	2-7	0-0	1	2	3	2	14	2	1	0	0	31
05	WALKER, Darien	g	3-9	3-7	2-2	0	- 4	- 4	2	11	1	2	0	3	2
01	NICKERSON, E. Victor		0-1	0-1	0-0	0	0	0	2	0	0	2	0	0	1
03	JOSEPH, Max		0-0	0-0	0-0	0	0	0	1	0	1	1	0	0	1
11	HAMMINK, Shane		5-11	0-4	0-0	0	3	3	1	10	4	4	0	1	2
23	ADEKOYA, Jubril		4-4	1-1	0-0	1	1	2	3	9	0	1	0	0	23
_	Team					1	1	2							
	Totals		26-60	10-32	5-6	10	21	31	21	67	12	16	5	6	20
	egon 73 • 4-0														
Or	egon 73 • 4-0		Total	3-Ptr		Rel	boun	ds							
Or	Player				FT-FTA		boun Def		PF	TP	A	то	Blk	Stl	Mi
		f			FT-FTA 7-7				PF 3	TP 13	A 3	<u>TO</u> 2	Blk 0	Stl	
	Player	f	FG-FGA	FG-FGA		Off	Def	Tot						2	3
## 23	Player Cook, Elgin		FG-FGA 3-9	FG-FGA 0-2	7-7	Off 1	Def 3	Tot 4 13 9	3 3 0	13 26 3	3	2	0 0 3	2 1 2	3
23 24	Player Cook, Elgin Brooks, Dillon	f	FG-FGA 3-9 12-24	FG-FGA 0-2 0-3	7-7 2-2	Off 1 8	Def 3 5	Tot 4 13	3	13 26	3 0	2	0	2	34
23 24 25	Player Cook, Elgin Brooks, Dillon Boucher, Chris	f c	FG-FGA 3-9 12-24 0-5	FG-FGA 0-2 0-3 0-1	7-7 2-2 3-5	Off 1 8 1	Def 3 5 8	Tot 4 13 9	3 3 0	13 26 3	3 0 1	2 3 1	0 0 3	2 1 2 0 2	34 31 32
23 24 25 02	Player Cook, Elgin Brooks, Dillon Boucher, Chris Benson, Casey	f c g	FG-FGA 3-9 12-24 0-5 2-4	FG-FGA 0-2 0-3 0-1 1-2	7-7 2-2 3-5 1-4	Off 1 8 1 0	Def 3 5 8 1	Tot 4 13 9	3 3 0 3	13 26 3 6	3 0 1 4	2 3 1 0	0 0 3 0	2 1 2 0 2 2	34 31 32 34 34
23 24 25 02 05	Player Cook, Elgin Brooks, Dillon Boucher, Chris Benson, Casey Dorsey, Tyler	f c g	FG-FGA 3-9 12-24 0-5 2-4 7-9	FG-FGA 0-2 0-3 0-1 1-2 3-4	7-7 2-2 3-5 1-4 4-5	Off 1 8 1 0	Def 3 5 8 1 4	Tot 4 13 9 1 5 1 0	3 3 0 3 1 1 0	13 26 3 6 21 0 4	3 0 1 4	2 3 1 0 4	0 3 0 0 0 0	2 1 2 0 2 2 0	Mi 34 35 34 35 35 35 35 35 35 35 35 35 35 35 35 35
23 24 25 02 05 00	Player Cook, Elgin Brooks, Dillon Boucher, Chris Benson, Casey Dorsey, Tyler Benjamin, Dwayne Small, Kendall Manuel, Trevor	f c g	FG-FGA 3-9 12-24 0-5 2-4 7-9 0-5	FG-FGA 0-2 0-3 0-1 1-2 3-4 0-3	7-7 2-2 3-5 1-4 4-5 0-0	Off 1 8 1 0 1 0 0 0 0	Def 3 5 8 1 4 1 0 1	Tot 4 13 9 1 5 1 0 1	3 3 0 3 1 1 0 0	13 26 3 6 21 0 4 0	3 0 1 4 1 0 0 0	2 3 1 0 4 0 3 0	0 3 0 0 0 0 0	2 1 2 0 2 2 0 0	3/ 3/ 3/ 3/ 3/ 1/ 1/
23 24 25 02 05 00 21	Player Cook, Elgin Brooks, Dillon Boucher, Chris Benson, Casey Dorsey, Tyler Benjamin, Dwayne Small, Kendall Manuel, Trevor Sorkin, Roman	f c g	FG-FGA 3-9 12-24 0-5 2-4 7-9 0-5 2-2	FG-FGA 0-2 0-3 0-1 1-2 3-4 0-3 0-0	7-7 2-2 3-5 1-4 4-5 0-0 0-1	Off 1 8 1 0 1 0 0 0 0 0	Def 3 5 8 1 4 1 0 1 0	Tot 4 13 9 1 5 1 0 1 0	3 3 0 3 1 1 0	13 26 3 6 21 0 4	3 0 1 4 1 0 0	2 3 1 0 4 0 3	0 3 0 0 0 0	2 1 2 0 2 2 0	34 31 34 34 35 35 35 35 35 35 35 35 35 35 35 35 35
23 24 25 02 05 00 21 35	Player Cook, Elgin Brooks, Dillon Boucher, Chris Benson, Casey Dorsey, Tyler Benjamin, Dwayne Smail, Kendali Manuel, Trevor Sorkin, Roman Team	f c g	FG-FGA 3-9 12-24 0-5 2-4 7-9 0-5 2-2 0-0 0-0 0-0	FG-FGA 0-2 0-3 0-1 1-2 3-4 0-3 0-0 0-0 0-0 0-0	7-7 2-2 3-5 1-4 4-5 0-0 0-1 0-0 0-1 0-0 0-0	Off 1 8 1 0 1 0 0 0 0 0 3	Def 3 5 8 1 4 1 0 1 0 1	Tot 4 13 9 1 5 1 0 1 0 4	3 3 0 3 1 1 0 0 0	13 26 3 6 21 0 4 0 0	3 0 1 4 1 0 0 0 0	2 3 1 0 4 0 3 0 0	0 3 0 0 0 0 0 0 0	2 1 2 2 2 0 0 0	34 38 34 34 34 31 11
23 24 25 02 05 00 21 35	Player Cook, Elgin Brooks, Dillon Boucher, Chris Benson, Casey Dorsey, Tyler Benjamin, Dwayne Small, Kendall Manuel, Trevor Sorkin, Roman	f c g	FG-FGA 3-9 12-24 0-5 2-4 7-9 0-5 2-2 0-0	FG-FGA 0-2 0-3 0-1 1-2 3-4 0-3 0-0 0-0	7-7 2-2 3-5 1-4 4-5 0-0 0-1 0-0	Off 1 8 1 0 1 0 0 0 0 0	Def 3 5 8 1 4 1 0 1 0	Tot 4 13 9 1 5 1 0 1 0	3 3 0 3 1 1 0 0 0	13 26 3 6 21 0 4 0	3 0 1 4 1 0 0 0	2 3 1 0 4 0 3 0	0 3 0 0 0 0 0	2 1 2 0 2 2 0 0	34 38 34 34 34 31 11
23 24 25 02 05 00 21 35 41	Player Cook, Elgin Brooks, Dillon Boucher, Chris Benson, Casey Dorsey, Tyler Benjamin, Dwayne Smail, Kendali Manuel, Trevor Sorkin, Roman Team	f g g	FG-FGA 3-9 12-24 0-5 2-4 7-9 0-5 2-2 0-0 0-0 0-0	FG-FGA 0-2 0-3 0-1 1-2 3-4 0-3 0-0 0-0 0-0 0-0 4-15	7-7 2-2 3-5 1-4 4-5 0-0 0-1 0-0 0-0 0-0 17-24	Off 1 8 1 0 1 0 0 0 0 0 3	Def 3 5 8 1 4 1 0 1 0 1 24	Tot 4 13 9 1 5 1 0 1 0 4 38	3 3 0 3 1 1 0 0 0	13 26 3 6 21 0 4 0 0	3 0 1 4 1 0 0 0 0	2 3 1 0 4 0 3 0 0	0 3 0 0 0 0 0 0 0	2 1 2 0 2 2 0 0 0 0 9	34 38 33 33 33 33 31 11 4 4 33 33 33 33 33 33 33 33 33 33 34 34
23 24 25 02 05 00 21 35 41	Player Cook, Elgin Brooks, Dillon Boucher, Chris Benson, Casey Dorsey, Tyler Benjarnin, Dwayne Small, Kendal Manuel, Trevor Sorkin, Roman Team Totals	f g g 2r	FG-FGA 3-9 12-24 0-5 2-4 7-9 0-5 2-2 0-0 0-0 26-58 ad half: 15	FG-FGA 0-2 0-3 0-1 1-2 3-4 0-3 0-0 0-0 0-0 0-0 4-15	7-7 2-2 3-5 1-4 4-5 0-0 0-1 0-0 0-0 0-0 17-24 0% Gar	Off 1 8 1 0 1 0 0 0 0 0 3 14 me: 2	Def 3 5 8 1 4 1 0 1 0 1 24	Tot 4 13 9 1 5 1 0 1 0 4 38 4	3 3 0 3 1 1 0 0 0 0	13 26 3 6 21 0 4 0 0	3 0 1 4 1 0 0 0 0	2 3 1 0 4 0 3 0 0	0 3 0 0 0 0 0 0 0	2 1 2 0 2 2 0 0 0 0 9	34 38 34 33 34 35 34 35 34 35 45 45 45 45 45 45 45 45 45 45 45 45 45
23 24 25 02 05 00 21 35 41	Player Cook, Elgin Brooks, Dillon Boucher, Chris Benson, Casey Dorsey, Tvler Benjamin, Dwayne Small, Kendal Manuel, Trevor Sorkin, Roman Team Totals Fo's tst Hait: 11-28 39.3%	f c g g 2r 2r 2r	FG-FGA 3-9 12-24 0-5 2-4 7-9 0-5 2-2 0-0 0-0 0-0 26-58 nd halt: 15 nd halt: 15	FG-FGA 0-2 0-3 0-1 1-2 3-4 0-3 0-0 0-0 0-0 0-0 4-15 i-30 50.0	7-7 2-2 3-5 1-4 4-5 0-0 0-1 0-0 0-0 0-0 17-24 0% Gam	Off 1 8 1 0 1 0 0 0 0 0 3 14 me: 2	Def 3 5 8 1 4 1 0 1 0 1 24 26-58 4-15	Tot 4 13 9 1 5 1 0 1 0 1 0 4 38 4 2	3 3 1 1 0 0 0 0 11	13 26 3 6 21 0 4 0 0	3 0 1 4 1 0 0 0 0	2 3 1 0 4 0 3 0 0	0 3 0 0 0 0 0 0 0	2 1 2 0 2 2 0 0 0 0 9	34 38 33 31 33 31 31 4 33 31 31 31 31 31 31 31 31 31 31 31 31
23 24 25 02 05 00 21 35 41	Player Cook, Elgin Brocks, Dillon Boucher, Chris Benson, Casey Dorsey, Tyler Benjamin, Dwayne Small, Kendal Manuel, Trevor Small, Kendal Manuel, Trevor Small, Kendal Manuel, Trevor Sofkin, Roman Team Totals	f c g q q 2r 2r 2r 2r	FG-FGA 3-9 12-24 0-5 2-4 7-9 0-5 2-2 0-0 0-0 0-0 26-58 ad hall: 15 ad hall: 3 ad hall: 7	FG-FGA 0-2 0-3 0-1 1-2 3-4 0-3 0-0 0-0 0-0 0-0 0-0 4-15 	7-7 2-2 3-5 1-4 4-5 0-0 0-1 0-0 0-0 0-0 17-24 0% Gam	Off 1 8 1 0 1 0 1 0 0 0 0 0 0 0 0 1 1 4 ne: 2 ne: 2 ne: 2 1 0 0 0 0 0 0 0 0 0 0 0 0 0	Def 3 5 8 1 4 1 0 1 0 1 24 26-58 4-15	Tot 4 13 9 1 5 1 0 1 0 1 0 4 38 4 2	3 3 1 1 0 0 0 0 11 4.8% 8.7%	13 26 3 6 21 0 4 0 0	3 0 1 4 1 0 0 0 0	2 3 1 0 4 0 3 0 0	0 3 0 0 0 0 0 0 0	2 1 2 0 2 2 0 0 0 0 9	3 3 3 3 3 3 3 3 1 1 20 Deadt
23 24 25 02 05 00 21 35 41 35 41 35	Player Cook, Elgin Brooks, Dilon Boucher, Chris Benson, Casey Dorsev, Tyler Benjamin, Dwayne Small, Kendal Manuel, Trevor Small, Kendal Manuel, Casey Manuel, Casey	f g g g g g g r 2r 2r 2r 2r 2r 2r	FG-FGA 3-9 12-24 0-5 2-4 7-9 0-5 2-2 0-0 0-0 0-0 26-58 nd halt: 15 nd halt: 3 nd halt: 7 k Batsell	FG-FGA 0-2 0-3 0-1 1-2 3-4 0-3 0-0 0-0 0-0 0-0 0-0 4-15 	7-7 2-2 3-5 1-4 4-5 0-0 0-1 0-0 0-0 0-0 17-24 0% Gam	Off 1 8 1 0 1 0 1 0 0 0 0 0 0 0 0 1 1 4 ne: 2 ne: 2 ne: 2 1 0 0 0 0 0 0 0 0 0 0 0 0 0	Def 3 5 8 1 4 1 0 1 0 1 24 26-58 4-15	Tot 4 13 9 1 5 1 0 1 0 1 0 4 38 4 2	3 3 1 1 0 0 0 0 11 4.8% 8.7%	13 26 3 6 21 0 4 0 0	3 0 1 4 1 0 0 0 0	2 3 1 0 4 0 3 0 0	0 3 0 0 0 0 0 0 0	2 1 2 0 2 2 0 0 0 0 9	34 34 35 34 35 35 35 35 35 35 35 35 35 35 35 35 35
23 24 25 02 05 00 21 35 41 35 41 35 41 35 41	Payer Cook, Elgin Brocks, Dillon Boucher, Chris Benson, Casey Dorsey, Tyler Bonall, Koal Manuel, Trevor Sorkin, Roman Team Totals FG % tri Hait: 11-28 39.5% FG % tri Hait: 10-5 68.7%	f g g g r 2r 2r 2r 2r gon-	FG-FGA 3-9 12-24 0-5 2-4 7-9 0-5 2-2 0-0 0-0 26-58 ad hall: 15 do hall: 3 ad hall: 7 k Batsell None.	FG-FGA 0-2 0-3 0-1 1-2 3-4 0-3 0-0 0-0 0-0 0-0 4-15 i-30 50,1 10 30,0 9 77,1	7-7 2-2 3-5 1-4 4-5 0-0 0-1 0-0 0-0 0-0 17-24 0% Gam	Off 1 8 1 0 1 0 1 0 0 0 0 0 0 0 0 1 1 4 ne: 2 ne: 2 ne: 2 1 0 0 0 0 0 0 0 0 0 0 0 0 0	Def 3 5 8 1 4 1 0 1 0 1 24 26-58 4-15	Tot 4 13 9 1 5 1 0 1 0 1 0 4 38 4 2	3 3 0 3 1 1 1 0 0 0 0 1 1 1 1 4.8% 8.7% 0.8%	13 26 3 6 21 0 4 0 0 73	3 0 1 4 1 0 0 0 0 9	2 3 1 0 4 0 3 0 0 0	0 0 3 0 0 0 0 0 0 0 3	2 1 2 2 0 0 0 9	34 34 35 34 35 35 35 35 35 35 35 35 35 35 35 35 35
23 24 25 02 05 00 21 35 41 35 41 35 41 30 Diffit Teck	Pager Cock, Elpin Bouchar, Chris Benson, Caley Darser, Chris Bengarim, Dwayne Small, Kandal Manuel, Treor Sorkin, Roman Tealan Totala Grös Ist et al. 1:20 Grös Ist et al. 1:20 G	f c g g g t Ric gon- Ist	FG-FGA 3-9 12-24 0-5 2-4 7-9 0-5 2-2 0-0 0-0 0-0 26-58 ad hall: 15 ad hall: 3 ad hall: 7 & Batsell None. 2nd Tr	FG-FGA 0-2 0-3 0-1 1-2 3-4 0-3 0-0 0-0 0-0 0-0 4-15 i-30 500 10 300 -9 770 500 10 300 10 300 10 9 770 10 10 10 10 10 10 10 10 10 10 10 10 10	7-7 2-2 3-5 1-4 4-5 0-0 0-1 0-0 0-0 0-0 17-24 0% Gam	Off 1 8 1 0 1 0 1 0 0 0 0 0 0 0 0 1 1 4 ne: 2 ne: 2 ne: 2 1 0 0 0 0 0 0 0 0 0 0 0 0 0	Def 3 5 8 1 4 1 0 1 0 1 24 26-58 4-15	Tot 4 13 9 1 5 1 0 1 0 4 38 4 2 7	3 3 1 1 0 0 0 0 11 4.8% 8.7%	13 26 3 6 21 0 4 0 0	3 0 1 4 1 0 0 0 0 9	2 3 1 0 4 0 3 0 0	0 0 0 0 0 0 0 3	2 1 2 2 0 0 0 9 9	34 38 39 39 39 39 39 39 39 39 39 39 39 39 39
23 24 25 02 05 00 21 35 41 35 41 35 41 35 41 30 Diffic Teck Aute Score Val	Player Cook, Elgin Boods, Dillon Boucher, Chris Banson, Casey Darsen, Yiker Benjamin, Dawyne Smail, Kothal Chris Benjamin, Dawyne Smail, Kothal Chris Sandar, Kothal Chris Chr	f g g g r 2r 2r 2r 2r gon-	FG-FGA 3-9 12-24 0-5 2-4 7-9 0-5 2-2 0-0 2-6-58 od hall: 12 12 0-0 2-6-58 od hall: 3-2 26-58	FG-FGA 0-2 0-3 0-1 1-2 3-4 0-3 0-0 0-0 0-0 0-0 4-15 i-30 50,1 10 30,0 9 77,1	7-7 2-2 3-5 1-4 4-5 0-0 0-1 0-0 0-0 0-0 17-24 0% Gam	Off 1 8 1 0 1 0 1 0 0 0 0 0 0 0 0 1 1 4 ne: 2 ne: 2 ne: 2 1 0 0 0 0 0 0 0 0 0 0 0 0 0	Def 3 5 8 1 4 1 0 1 0 1 24 28-58 4-15 17-24	Tot 4 13 9 1 5 1 0 1 0 4 38 4 2 7 5 5 5 5 5 5 5 5 7 5 5 5 5 5 5 5 5 5 5 5 5 5	3 3 0 3 1 1 1 0 0 0 0 11 11 4.8% 6.7% 5.0.8%	13 26 3 6 21 0 4 0 0 73	3 0 1 4 1 0 0 0 0 0 9	2 3 1 0 4 0 3 0 0 1 3 13	0 0 0 0 0 0 0 3	2 1 2 2 0 0 0 0 9 9	34 34 35 34 35 35 35 35 35 35 35 35 35 35 35 35 35

Game #9

Thursday, Dec. 3, 2015

Game #7 Tuesday, Nov. 23, 2015 Valpo 63, Oregon State 57

Official Basketball Box Score – Game Totals – Final Statistics Valparaiso vs Oregon State 11/24/15 6:00 PM at Corvallis, Ore. (Gill Coliseum) Valparaiso 63 • 6-1 Player FERNANDEZ, Vashil FERNANDEZ, Vashil ZPETERS, Alec CARTER, Keith WALKER, Tayonn WALKER, Tayonn WALKER, Tayonn WALKER, Tayonn WALKER, Tayonn WALKER, Tayonn MAIMINK, Shane ADEKOYA, Jubril Team FG-FGA FG-FGA FT-FTA Off Def Tot PF TP A TO Blk Stl Min Team FG % 1st Hall: 14-30 46.7% 2nd hall: 7-21 33.3% Game: 21-51 41.2% 3FG % 1st Hall: 4-9 44.4% 2nd hall: 0-7 0.0% Game: 4-16 25.0% FT % 1st Hall: 2-4 50.0% 2nd hall: 15-19 78.9% Game: 17-23 73.9% Deadball Rebounds Oregon State 57 • 4-1 Player Eubanks, Drew Schaftenaar, Olaf Paytonil, Gary Duvivier, Malcolm Morris-Walker, Langs Thompson Jr, Stephen Tinkle, Tres Bruce, Derrick Mrdiave Cheikh N'diaye, Cheikh Rakocevic, Gliforije Team 21-56 4-13 11-17 8 22 30 19 57 7 12 6 7 200 FG % 1st Hall: 9-27 33.3% 2nd hall: 12-29 41.4% Game: 21-56 37.5% 3FG % 1st Hall: 1-6 16.7% 2nd hall: 37 42.9% Game: 4-13 30.8% FT % 1st Hall: 1-6 16.7% 2nd hall: 5-7 62.0% Game: 11-17 64.7% Deadball Rebounds Officials: Randy McCall, Bob Staffen, Kevin Brill Technical fouls: Valparaiso-None. Oregon State-None. Attendance: 5235 Score by periods 1st 2nd Total Valparaiso 34 29 63 Oregon State 25 32 57 In Off 2nd Fast Points Paint T/O Chance Break Bench VALPO 32 12 4 2 28 OSU 30 12 7 6 20 Last FG - VALPO 2nd-05:05, OSU 2nd-00:09. Largest lead - VALPO by 17 2nd-12:28, OSU by 2 1st-14:22. VALPO led for 35:06, OSU led for 02:21, Game was tied for 02:15. Score tied - 0 times. Lead changed - 7 times

Game #10 Wednesday, Dec. 9, 2015 Valpo 69, Indiana State 63

Official Basketball Box Score -- Game Totals -- Final Statistics Valparaiso vs Indiana State 12/09/15 7:05 pm at Hulman Center

	paraiso 69 • 8-2		Total	3-Ptr		Ro	houn	de							
	Player		FG-EGA		FT-FTA			Tot	PF	трl	A	то	Blk	St	Mir
00	CARTER, Keith		2-9	2-6	1-2	0	0	0	3	7	2	2	0	2	25
01	NICKERSON, E. Victo	r •	3-9	1-2	8-11	0	7	7	2	15	1	1	0	2	
05	WALKER, Darien		4-8	0-3	4-6	0	3	3	2	12	0	0	0	1	28
14	FERNANDEZ, Vashil		0-1	0-0	2-3	1	5	6	5	2	0	1	2	0	
25	PETERS Alec		4-12	3-7	4-6	1	10	11	3	15	0	4	0	2	36
25 03	JOSEPH, Max		0-0	0-0	0-0	0	0	0	0	0	0	0	0	0	
10	SKARA, David		4-6	2-3	2-2	1	0	1	1	12	1	0	1	1	2
11	HAMMINK, Shane		2-3	0-0	0-0	1	2	3	3	4	2	2	0	1	1
23	ADEKOYA, Jubril		0-1	0-0	2-2	1	2	3	0	2	2	1	0	0	1
25	Team		0-1	0-0	2-2	3	2	5	0	- 4	- 2		0	0	
-	Totals		19-49	8-21	23-32	8	31	39	19	69	8	11	3	9	20
	TUIdia		10-40	0-21	20-02	0	51	29	10	091	0		5	9	20
	FG % 1st Half: 12-28 42.			-21 33.3		me:			8.8%						Dead
	FG % 1st Half: 5-10 50.			-11 27.3		me:			B.1%					F	Rebou 5
	FT % 1st Half: 2-3 66.	/% 2r	id half: 21	1-29 72.4	4% Gai	me: 3	z3-32	7	1.9%						ь
Ind	iana State 63 • 3-5														
	ana otato 33 - 3-3		Total	3-Ptr		Ro	houn	de							
	Discuss			FG-FGA	CT CTA			Tot	PF	трl		то	Dill.	Sti	
	Player										A			31	
00	Clemons, Everett		1-4	0-0	0-0	2	4	6	3	2	2	1	0		2
01	Smith, Khristian		0-5	0-1	6-10	0	4	4	4	6	3	3	0	0	3
	Brown, Devonte		1-7	0-2	2-3	2	6	8	4	- 4	3	5	0	2	3
11 30	Van Scyoc, Matt	•	6-11	5-8	3-6	1	4	5	3	20	1	0	0	1	
30 34	Van Scyoc, Matt Murphy, Brandon		6-11 1-4	0-0	2-2	3	0	3	4	4	0	2	1	1	1
30 34 04	Van Scyoc, Matt Murphy, Brandon Scott, Brenton		6-11 1-4 7-15	0-0 2-6	2-2 0-0	3 1	0	3 4	4	4 16	0	2	1	1	1:
30 34 04 12	Van Scyoc, Matt Murphy, Brandon Scott, Brenton Bunschoten, Niels		6-11 1-4 7-15 2-2	0-0 2-6 1-1	2-2 0-0 0-0	3 1 0	030	3 4 0	4 2 4	4 16 5	0300	2 1 0	1	1 0 0	1:
30 34 04 12 20	Van Scyoc, Matt Murphy, Brandon Scott, Brenton Bunschoten, Niels Prusator, Grant		6-11 1-4 7-15 2-2 0-3	0-0 2-6 1-1 0-3	2-2 0-0 0-0 0-0	3 1 0	0 3 0	3 4 0 1	4 2 4 0	4 16 5 0	030000000000000000000000000000000000000	2 1 0 0	1 1 1 0	1 0 0	1:
30 34 04 12 20	Van Scyoc, Matt Murphy, Brandon Scott, Brenton Bunschoten, Niels Prusator, Grant Burnett, Brandon		6-11 1-4 7-15 2-2 0-3 1-3	0-0 2-6 1-1 0-3 0-1	2-2 0-0 0-0 0-0 2-3	3 1 0 0	0 3 0 1	3 4 0 1	4 2 4 0 0	4 16 5 0 4	030000000000000000000000000000000000000	2 1 0 0	1 1 1 0 0	1 0 0 0	1:
30 34 04 12 20 22	Van Scyoc, Matt Murphy, Brandon Scott, Brenton Bunschoten, Niels Prusator, Grant Burnett, Brandon Paige, Laquarious		6-11 1-4 7-15 2-2 0-3	0-0 2-6 1-1 0-3	2-2 0-0 0-0 0-0 2-3 0-0	3 1 0 0 0	0301100	3 4 0 1 0 0	4 2 4 0 0 0	4 16 5 0 4 0	030000000000000000000000000000000000000	2 1 0 0 1	1 1 0 0 0	1 0 0 1	1:
30	Van Scyoc, Matt Murphy, Brandon Scott, Brenton Bunschoten, Niels Prusator, Grant Burnett, Brandon		6-11 1-4 7-15 2-2 0-3 1-3	0-0 2-6 1-1 0-3 0-1	2-2 0-0 0-0 0-0 2-3	3 1 0 0 0 0 0	0 3 0 1 0 0 0	3 4 0 1 0 0	4 2 4 0 0	4 16 5 0 4	030000000000000000000000000000000000000	2 1 0 0	1 1 1 0 0	1 0 0 0	1:
30 34 04 12 20 22 32	Van Scyoc, Matt Murphy, Brandon Scott, Brenton Bunschoten, Niels Prusator, Grant Burnett, Brandon Paige, Laquarious Rickman, Emondre Team		6-11 1-4 7-15 2-2 0-3 1-3 0-0 1-3	0-0 2-6 1-1 0-3 0-1 0-0 0-0	2-2 0-0 0-0 2-3 0-0 0-0	3 1 0 0 0 0 0 3	0 3 0 1 0 0 1 3	3 4 0 1 0 0 1 6	4 2 4 0 0 0 2	4 16 5 0 4 0 2	030000000000000000000000000000000000000	2 1 0 0 1	1 1 0 0 0	1 0 0 1 0	1:
30 34 04 12 20 22 32	Van Scyoc, Matt Murphy, Brandon Scott, Brenton Bunschoten, Niels Prusator, Grant Burnett, Brandon Paige, Laquarious Rickman, Emondre		6-11 1-4 7-15 2-2 0-3 1-3 0-0	0-0 2-6 1-1 0-3 0-1 0-0	2-2 0-0 0-0 0-0 2-3 0-0	3 1 0 0 0 0 0	0 3 0 1 0 0 0	3 4 0 1 0 0	4 2 4 0 0 0 2	4 16 5 0 4 0	030000000000000000000000000000000000000	2 1 0 0 1	1 1 0 0 0	1 0 0 1	1:
30 34 04 12 20 22 32 41	Van Scyoc, Matt Murphy, Brandon Scott, Brenton Bunschoten, Niels Prusator, Grant Burnett, Brandon Paige, Laquarious Rickman, Emondre Team Totals		6-11 1-4 7-15 2-2 0-3 1-3 0-0 1-3 20-57	0-0 2-6 1-1 0-3 0-1 0-0 0-0 8-22	2-2 0-0 0-0 2-3 0-0 0-0 15-24	3 1 0 0 0 0 3 12	0 3 0 1 0 0 1 3 26	3 4 0 1 0 0 1 6 38	4 2 4 0 0 2 2 26	4 16 5 0 4 0 2	030000000000000000000000000000000000000	2 1 0 1 0 0	1 1 0 0 0	1 0 0 1 0 0 8	1: 3: 1: 1: 20
30 34 04 12 20 22 32 41	Van Scyoc, Matt Murphy, Brandon Scott, Brenton Bunschoten, Niels Prusator, Grant Burnett, Brandon Paige, Laquarious Rickman, Emondre Team	5% 2r	6-11 1-4 7-15 2-2 0-3 1-3 0-0 1-3 20-57 d half: 15	0-0 2-6 1-1 0-3 0-1 0-0 0-0 8-22	2-2 0-0 0-0 2-3 0-0 0-0 15-24 0% Gai	3 1 0 0 0 0 0 3	0 3 0 1 0 1 3 26 20-57	3 4 0 1 0 1 6 38 38	4 2 4 0 0 0 2	4 16 5 0 4 0 2	030000000000000000000000000000000000000	2 1 0 1 0 0	1 1 0 0 0	1 0 0 1 0 0 8	1: 3: 1: 1: 20 Deadt
30 34 04 12 20 22 32 41	Van Scyoc, Matt Murphy, Brandon Scott, Brenton Bunschoten, Niels Prusator, Grant Burnett, Brandon Paige, Laquarious Rickman, Emondre Team Totals FG % 1st Hatt. 5-27 18.	5% 2r 2% 2r	6-11 1-4 7-15 2-2 0-3 1-3 0-0 1-3 20-57 d half: 15	0-0 2-6 1-1 0-3 0-1 0-0 0-0 8-22 5-30 50.1 -11 54.3	2-2 0-0 0-0 2-3 0-0 0-0 15-24 0% Gas 5% Gas	3 1 0 0 0 0 3 12 me: 3	0 3 0 1 0 1 3 26 20-57 8-22	3 4 0 1 0 1 6 38 3 3	4 2 4 0 0 2 26 5.1%	4 16 5 0 4 0 2	030000000000000000000000000000000000000	2 1 0 1 0 0	1 1 0 0 0	1 0 0 1 0 0 8	1: 3: 1: 1: 20 Deadt
30 34 04 12 20 22 32 41	Van Scyoc, Matt Murphy, Brandon Scott, Brenton Bunschoten, Niels Prusator, Grant Burnett, Brandon Paige, Laquarious Rickman, Emondre Totals FG % 1st Hait: 5-27 18. FG % 1st Hait: 5-11 18. FT % 1st Hait: 9-13 69.	- 5% 2r 2% 2r 2% 2r	6-11 1-4 7-15 2-2 0-3 1-3 0-0 1-3 20-57 cd half: 15 cd half: 6 cd half: 6	0-0 2-6 1-1 0-3 0-1 0-0 0-0 8-22 8-22 8-30 50.1 -11 54.3	2-2 0-0 0-0 2-3 0-0 0-0 15-24 0% Gas 5% Gas	3 1 0 0 0 0 3 12 me: :	0 3 0 1 0 1 3 26 20-57 8-22	3 4 0 1 0 1 6 38 3 3	4 2 4 0 0 2 26 5.1% 8.4%	4 16 5 0 4 0 2	030000000000000000000000000000000000000	2 1 0 1 0 0	1 1 0 0 0	1 0 0 1 0 0 8	1: 3: 1: 1: 20 Deadt Rebou
30 34 04 12 20 22 32 41 3 0 Diffic	Van Scyoc, Matt Murphy, Brandon Scott, Brenton Bunschoten, Niels Prusator, Grant Burnett, Brandon Paige, Laquarious Rickman, Emondre Team Totals EG % tst Hait: 5-27 18. EG % tst Hait: 5-27 18. EG % tst Hait: 5-27 18. EG % tst Hait: 5-13 69. stats: Mark Whitehead, Gerry 1	- 5% 2r 2% 2r 2% 2r Pollard, F	6-11 1-4 7-15 2-2 0-3 1-3 0-0 1-3 20-57 d half: 15 d half: 6 d half: 6	0-0 2-6 1-1 0-3 0-1 0-0 0-0 8-22 5-30 50.1 -11 54.3 -11 54.3	2-2 0-0 0-0 2-3 0-0 0-0 15-24 0% Gas 5% Gas	3 1 0 0 0 0 3 12 me: :	0 3 0 1 0 1 3 26 20-57 8-22	3 4 0 1 0 1 6 38 3 3	4 2 4 0 0 2 26 5.1% 8.4%	4 16 5 0 4 0 2	030000000000000000000000000000000000000	2 1 0 1 0 0	1 1 0 0 0	1 0 0 1 0 0 8	15 36 15 15 17 200 Deadb
30 34 04 12 20 22 32 41 3 0 Diffic Tech	Van Scyoc, Matt Murphy, Brandon Scott, Brenton Bunschoten, Niels Prusator, Grant Burneth, Brandon Rickman, Emondre Team Totals FG % ta Hait: 5-27 FG % ta Hait: 9-13 FG % ta Hait: 9-11 FG % ta Hait: 9-13 siak: Mark Whitehead, Gerry	- 5% 2r 2% 2r 2% 2r Pollard, F	6-11 1-4 7-15 2-2 0-3 1-3 0-0 1-3 20-57 d half: 15 d half: 6 d half: 6	0-0 2-6 1-1 0-3 0-1 0-0 0-0 8-22 5-30 50.1 -11 54.3 -11 54.3	2-2 0-0 0-0 2-3 0-0 0-0 15-24 0% Gas 5% Gas	3 1 0 0 0 0 3 12 me: :	0 3 0 1 0 1 3 26 20-57 8-22	3 4 0 1 0 1 6 38 3 3	4 2 4 0 0 2 26 5.1% 8.4%	4 16 5 0 4 0 2	030000000000000000000000000000000000000	2 1 0 1 0 0	1 1 0 0 0	1 0 0 1 0 0 8	1: 3: 1: 1: 20 Deadt Rebou
30 34 04 12 20 22 32 41 3 0 Diffic Tech	Van Scyoc, Matt Murphy, Brandon Scott, Brenton Bunschoten, Niels Prusator, Grant Burnett, Brandon Paige, Laquarious Rickman, Emondre Team Totals EG % tst Hait: 5-27 18. EG % tst Hait: 5-27 18. EG % tst Hait: 5-27 18. EG % tst Hait: 5-13 69. stats: Mark Whitehead, Gerry 1	- 5% 2r 2% 2r 2% 2r Pollard, F	6-11 1-4 7-15 2-2 0-3 1-3 0-0 1-3 20-57 d half: 15 d half: 6 d half: 6	0-0 2-6 1-1 0-3 0-1 0-0 0-0 8-22 5-30 50.1 -11 54.3 -11 54.3	2-2 0-0 0-0 2-3 0-0 0-0 15-24 0% Gas 5% Gas	3 1 0 0 0 0 3 12 me: :	0 3 0 1 0 1 3 26 20-57 8-22	3 4 0 1 0 1 6 38 3 3	4 2 4 0 0 2 26 5.1% 8.4%	4 16 5 0 4 0 2	030000000000000000000000000000000000000	2 1 0 1 0 0	1 1 0 0 0	1 0 0 1 0 0 8	15 36 15 15 17 200 Deadb
30 34 04 12 20 22 32 41 3 2 21 32 41 3 0 Titic Tech Atter	Van Scyoc, Matt Murphy, Brandon Scott, Brenton Bunschoten, Niels Prusator, Grant Burneth, Brandon Rickman, Emondre Team Totals FG % ta Hait: 5-27 FG % ta Hait: 9-13 FG % ta Hait: 9-11 FG % ta Hait: 9-13 siak: Mark Whitehead, Gerry	- 5% 2r 2% 2r 2% 2r Pollard, F	6-11 1-4 7-15 2-2 0-3 1-3 1-3 20-57 ad half: 16 ad half: 6 tandy Heim State-None	0-0 2-6 1-1 0-3 0-1 0-0 0-0 8-22 5-30 50.1 -11 54.3 -11 54.3	2-2 0-0 0-0 2-3 0-0 0-0 15-24 0% Gas 5% Gas	3 1 0 0 0 0 3 12 me: :	0 3 0 1 0 1 3 26 20-57 8-22	3 4 0 1 0 1 6 38 3 3	4 2 4 0 0 2 26 5.1% 8.4%	4 16 5 0 4 0 2	030000000000000000000000000000000000000	2 1 0 1 0 0	1 1 0 0 0	1 0 0 1 0 8	1: 3: 1: 1: 20 Deadt Rebou
30 34 04 12 20 22 32 41 3 0 ffic Tech Atter Sco	Van Scyoc, Mait Murph, Brandon Scott, Brenton Bunschoten, Niels Prusator, Grant Burnett, Brandon Paige, Laquarious Rickman, Emondre Totals FG % ts Hait. 5-27 18 % ts Hait. 5-27 18 % ts Hait. 5-27 18 % ts Hait. 5-31 18 % ts	5% 2r 2% 2r 2% 2r Pollard, F Indiana	6-11 1-4 7-15 2-2 0-3 1-3 0-0 1-3 20-57 ad half: 16 ad half: 6 ad half: 6 ad half: 6 ad half: 6 ad half: 6 ad half: 6 ad half: 7 20 20 20 20 20 20 20 20 20 20	0-0 2-6 1-1 0-3 0-1 0-0 0-0 8-22 5-30 50.1 -11 54.3 serman	2-2 0-0 0-0 2-3 0-0 0-0 15-24 0% Gas 5% Gas	3 1 0 0 0 0 3 12 me: :	0 3 0 1 0 0 1 3 26 20-57 8-22 15-24	3 4 0 1 0 0 1 6 38 3 6	4 2 4 0 0 0 2 26 5.1% 8.4% 2.5%	4 16 5 0 4 0 2 63	0 3 0 0 0 0 0 0 0 12	2 1 0 0 1 0 0 1 3 13	1 1 1 0 0 0 0 1 1 4	1 0 0 1 0 0 8 8 8	Deadb Rebour 3
30 34 04 12 20 22 32 41 3 0 Tech Atter Sco Valp	Van Scyoc, Matt Murphy, Brandon Soth, Brenich Bunschoten, Niels Dunschoten, Niels Pursator, Grant Burnett, Brandon Paige, Laquarious Rickman, Ermondre Team Totals RG % tst Mat. 5-27 R6 % tst Mat. 5-21 R6 % tst Mat	5% 2r 2% 2r 2% 2r Pollard, F Indiana	6-11 1-4 7-15 2-2 0-3 1-3 1-3 1-3 20-57 id half: 16 id half: 6 id half: 6 id half: 6 id half: 7 State-None	0-0 2-6 1-1 0-3 0-1 0-0 0-0 8-22 5-30 50.1 -11 54.3 -11 54.3 -11 54.3 -11 54.3	2-2 0-0 0-0 2-3 0-0 0-0 15-24 0% Gas 5% Gas	3 1 0 0 0 0 3 12 me: :	0 3 0 1 0 0 1 3 26 20-57 8-22 15-24	3 4 0 1 0 0 1 6 38 3 6	4 2 4 0 0 0 2 2 5.1% 8.4% 5.5%	4 16 5 0 4 0 2 63	0 3 0 0 0 0 0 0 0 12	2 1 0 1 0 0 1 3 2nd	1 1 1 0 0 0 1 4	1 0 0 1 0 0 8 8 8 8 8 8 8 8 8 8 8 8 8 8	1: 3: 1: 1: 20 Deadt Rebou

Last FG - VALPO 2nd-00:08, INS 2nd-00:11. Largest lead - VALPO by 12 1st-01:30, INS by 2 1st-12:52. VAI PO led for 36:33, INS led for 00:16. Game, was lied for 03:11.

Game #8 Saturday, Nov. 28, 2015 Ball State 69, Valpo 66

Official Basketball Box Score -- Game Totals -- Final Statistics Valparaiso vs Ball State 11/28/15 2 p.m. at Muncie, Ind. (Worthen Arena) Valparaiso 66 • 6-2 Player PETERS, Alec FERNANDEZ, Vashil 44 FG-FGA FG-FGA FT-FTA Off Def Tot PF Off Def Tot PF 2 3 5 2 1 3 1 4 5 2 0 5 5 4 2 6 8 2 0 1 1 1 0 0 0 0 0 1 1 2 1 2 3 2 1 0 0 0 0 1 1 2 1 2 3 2 1 2 3 2 1 0 1 1 9 23 32 22 Io-FGA FG-FGA 10-18 5-9 3-5 0-0 3-12 1-5 4-8 1-3 1-6 0-1 0-1 0-1 0-0 0-0 1-3 0-1 1-4 0-0 3-3 1-3 0-2 CARTER, Keit NICKERSON, E. Victor 0-2 7-10 2-2 0-0 0-0 0-1 0-0 NICKERSON, E. Vi WALKER, Darien JOSEPH, Max SKARA, David HAMMINK, Shane ADEKOYA, Jubril Team Totals 23-57 7-20 13-21 9 23 5 200 FG % 1st Half: 8-26 30.8% 2nd half: 15-31 48.4% Game: 23-57 40.4% 3FG % 1st Half: 3-10 30.0% 2nd half: 4-10 40.0% Game: 7-20 35.0% FT % 1st Half: 4-8 50.0% 2nd half: 9-13 68.2% Game: 13-21 61.9% Deadball Rebounds Ball State 69 • 5-2 Player CALHOUN, BO HOUSE, Franko WEBER, Ryan KIAPWAY, Francis SMITH, Naiel TYLER, Jaremie DAVIS, Jeremiah SELLERS, Sean MOSES, Trey WELLS, Nate Team 23-50 7-19 16-23 4 200 FG % 1st Hall: 11-27 40.7% 2nd hall: 12-23 52.2% Game: 23-50 46.0% 3FG % 1st Hall: 4-12 33.3% 2nd hall: 3-7 42.9% Game: 7-19 38.8% FT % 1st Hall: 3-5 60.0% 2nd hall: 13-18 7.22% Game: 16-23 68.8% Deadball Rebounds 4 Officials: Glenn Mayborg, Lewis Garrison, Todd Williams Technical fouls: Valparaiso-None. Ball State-None. Attendance: 2447 Ball State #15 Fouled Out at 6:01 & #12 Fouled out at :49.9 Valoaraiso #11 Fouled Out at 5:14 1st 2nd Total 23 43 66 29 40 69 In Off 2nd Fast Points Paint T/O Chance Break Bench VALPO 28 7 7 2 4 BSU 16 7 7 5 24 Last FG - VALPO 2nd-02:11, BSU 2nd-00:21. Largest lead - VALPO by 2 1st-19:09, BSU by 12 1st-04:53. VALPO led for 00:51. BSU led for 36:31. Game was tied for 02:38. Score tied - 3 times. Lead changed - 3 times

Game #11 Friday, Dec. 11, 2015 Valpo 71, Chicago State 53

Official Basketball Box Score -- Game Totals -- Final Statistic

Val	paraiso vs Chicago State 1/15 7:05 p.m. at Jones	9	ocation	Center -	Chicago), IL									
Val	paraiso 71 • 9-2														
			Total	3-Ptr			oun								
44	Player			FG-FGA				Tot	PF	TP	Α	TO		Stl	Min
00	CARTER, Keith		3-9	1-3	2-3	0	3	3	2	9	9	1	0	- 4	27
01	NICKERSON, E. Victor		0-1	0-1	0-0	0	0	0	1	0	1	3	0	0	12
05	WALKER, Darien		4-11	4-9	0-0	0	3	3	2	12	4	2	1	2	24
14	FERNANDEZ, Vashil		2-4	0-0	1-2	1	6	7	3	5	0	0	2	1	27
25	PETERS, Alec		8-11	6-6	4-4	2	5	7	1	26	0	0	1	- 1	32
03	JOSEPH, Max		0-0	0-0	0-0	0	0	0	0	0	1	2	0	0	10
10	SKARA, David		1-4	1-4	3-4	0	4	- 4	3	6	2	1	0	1	16
11	HAMMINK, Shane		3-6	1-2	0-0	2	2	4	0	7	1	1	0	3	23
15	WILLIAMS, Lexus		0-2	0-1	0-0	0	0	0	0	0	0	1	0	0	5
22	DAVIDSON, Nick		0-0	0-0	0-0	0	0	0	0	0	0	0	0	0	2
23	ADEKOYA, Jubril		2-8	1-1	1-2	3	3	6	3	6	0	2	0	0	21
30	LEVINGSTON SIMON, O	<i>j</i> .	0-0	0-0	0-0	0	0	0	1	0	0	0	0	0	1
_	Team					0	1	_1							
	Totals		23-56	14-27	11-15	8	27	35	16	71	18	13	4	12	200
	FG % 1st Hall: 14-34 41.29			-22 40.		me: 2			1.1%						Deadball
	FG % 1st Hall: 9-18 50.09			5-9 55.		me: 1			1.9%					F	lebounds 0
	FT % 1st Half: 2-3 66.79	6 21	nd half: 9	-12 75.	0% Ga	me: 1	1-15	73	3.3%						0
Chi	cago State 53 • 3-7														
0	ougo otato oo o i		Total	3-Ptr		Rol	oun	de							
**	Plaver			FG-FGA	FT-FTA	Off		Tot	PF	TP	А	то	Blk	Sti	Min
00	Adekoya, Jawad		1-4	1-2	2-2	1	1	2	1	5	1	2	0	0	28
03	Cole, Elliott		0-5	0-4	0-0	0	1	1	1	ō	1	1	0	1	15
15	Palmer, Travvon		3-6	0-2	2-4	4	6	10	3	8	0	1	1	-1	38
21	Batson, Joshua		3-4	0-1	0-0	0	1	1	3	6	2	4	0	Ó	24
44	Davis, Quron		0-3	0-0	2-2	0	1	-1	1	2	0	0	0	0	12
01	Woods, Kieran		5-12	1-3	3-4	0	2	2	1	14	5	4	0	Ō	28
05	Eaves, Anthony		3-5	3-4	0-0	0	4	4	0	9	0	2	0	0	12
10	Sims Jr., Fred		0-2	0-1	0-0	0	2	2	0	ō	0	1	1	0	5
14	Dixon, Delundre		0-0	0-0	0-0	0	1	- 1	1	ō	0	2	0	1	9
32	Byrd, Montana		0-0	0-0	0-0	0	1	1	0	Ó	0	0	0	0	2
33	Madrid-Andrews, J.		2-4	0-0	0-0	0	4	4	4	4	0	0	1	0	21
35	Friend, Devon		2-3	0-0	1-3	0	0	o	0	5	0	0	1	Ő	6
	Team					0	4	- 4							
_	Totals		19-48	5-17	10-15	5	28	33	15	53	9	17	4	3	200
						· .									
	G % 1st Half: 6-27 22.29 G % 1st Half: 3-12 25.09		nd half: 1 nd half:	3-21 61. 2-5 40.		me: 1 me:			9.6% 9.4%						Deadball lebounds
	FT % 1st Hall: 8-8 100.09			2-7 28.		me: 1			3.7%						3
	ials: Tom Oneill, Eric Curry, Da			~											
Atter	nical fouls: Valparaiso-None. C idance: 1733	hicago	State-Nor	с.											
Atter	nical fouls: Valparaiso-None. C idance: 1733	hicago													
Sco	idance: 1733 re by periods	1st	2nd T	otal					In	0		2nd	Fi		
Sco Valp	re by periods araiso	1st 39	2nd T 32	otal 71			Point		In Paint 18	0 T/	D C	2nd Shanci 12		sak	Bench 19
Sco Valp	idance: 1733 re by periods	1st	2nd T 32	otal				0	Paint	Τ/	D (hanci	Bre	sak 5	

_	23	3	30	53
05:4	2nd-01: 47, CHIS	πN		
	47, CHIS			

Valpo 61, Belmont 57 Official Basketball Box Score – Game Totals – Final Statistics Belmont vs Valparaiso 12/03/15 7:00 p.m. at Valparaiso, Ind. (ARC) Belmont 57 • 5-4
 Total
 3-Pir
 Rebounds

 F0-FGA
 FG-FGA
 FT-FTA
 Off Def Tot
 PF
 TP
 A
 TO
 Bik
 Sti
 Min

 r
 3-6
 2-4
 2-2
 0
 1
 1
 2
 10
 1
 4
 0
 0
 25

 r
 3-5
 0-1
 5-7
 1
 7
 8
 4
 11
 2
 3
 0
 0
 35
 32 EGEKEZE, Amanze 75 BRADDS, Evan

35	BRADDS, Evan	1	3-5	0-1	5-7	11		ö	4	11	2	- 3	0	U	34
01	LUKE, Austin	g	3-6	2-5	2-2	0	1	1	3	10	3	3	0	0	19
20	BARNETTE, Taylor	g	1-5	1-4	0-0	0	3	3	0	3	0	0	0	0	25
23	BRADSHAW, Craig	g	5-11	2-6	0-2	2	3	5	3	12	4	5	1	2	34
03	WINDLER, Dylan		2-3	0-1	1-1	0	6	6	4	5	1	2	1	- 1	24
05	LAIDIG, Jeff		0-0	0-0	0-0	0	0	0	0	0	0	0	0	0	3
21	SAMPSON, Burton		0-0	0-0	0-0	0	1	1	0	0	0	1	0	- 1	6
25	MERCER, Mack		2-6	0-2	0-0	1	3	4	2	4	0	0	1	0	14
30	McCLAIN, Kevin		1-5	0-2	0-0	0	2	2	0	2	0	1	1	0	16
	Team					1	5	6							
	Totals		20-47	7-25	10-14	5	32	37	18	57	11	19	4	4	200
31	FG % 1st Hall: 10-24 41.7% FG % 1st Hall: 2-10 20.0% FT % 1st Hall: 4-6 66.7% paraiso 61 • 7-2	2		0-23 43. i-15 33. 8-8 75.	3% Ga	me: 1 me: me: 1	7-25	28	2.6% 3.0% 1.4%						Deadball tebounds 0
			Total	3-Ptr		Rel	boun	ds							
**	Plaver		FG-FGA	FG-FGA	FT-FTA	Off	Def	Tot	PF	TP	А	то	Blk	Stl	Min
25	PETERS, Alec	f	4-13	2-8	7-8	2	3	5	3	17	3	1	0	1	32
14	FERNANDEZ, Vashil	c	1-5	0-0	0-1	2	6	8	1	2	1	1	2	0	28
00	CARTER, Keith	9	6-14	2-6	0-0	1	3	4	4	14	1	1	0	1	33
01	NICKERSON, E. Victor	a	4-15	1-5	0-0	3	3	6	4	9	2	1	0	2	30
05	WALKER, Darien	9	2-4	0-1	0-0	1	2	3	0	4	1	2	0	0	15
10	SKARA, David		3-5	0-2	1-1	2	3	5	2	7	0	1	0	1	26
11	HAMMINK, Shane		2-6	1-3	0-0	0	2	2	4	5	0	2	0	0	17
23	ADEKOYA, Jubril		1-3	0-0	1-2	1	2	3	2	3	0	1	0	1	19
	Team					0	2	2							
	Totals		23-65	6-25	9-12	12	26	38	20	61	8	10	2	6	200
3i Offic Tect	FG % 1st Half: 13-35 37.19 FG % 1st Half: 4-14 28.69 FT % 1st Half: 0-0 0.09 ials: Bo Boroski, Paul Szelc, La nical fouls: Belmont-None. Valp dance: 3379	21 21 mont \$	nd half: 9 Simpson	-11 18.	2% Ga		23-65 6-25 9-12	2	5.4% 4.0% 5.0%						Deadball Rebounds 1
	re by periods	1st		otal			Point		In Paint	Of T/		2nd Thano	Fa		Bench
Belr		26		57			BELN	ION	Paint 24	18		8			Bench 11
Valp	araiso	30	31	61			VALF	0	30	18		12	1		15
	FG - BELMONT 2nd-02:55, VALPO est lead - BELMONT by 4 2nd-07:15			0:44.						core tie sad cha			mes.		

Largest lead - BELMONT by 4 2nd-07:15, VALPO by 5 152-10:44. BELMONT led for 11:07. VALPO led for 23:44. Game was tied for 05:05



Men's Basketball Game Notes

Contact: AARON LEAVITT Aaron.Leavitt@valpo.edu

Office: 219.464.6953 Cell: 219.476.6680 www.valpoathletics.com

Valpo Sports Media Relations Athletics-Recreation Center 1009 Union Street Valparaiso IN 46383

Game #12 Saturday, Dec. 19, 2015 Valpo 74, Missouri State 45

Mi	ssouri State 45 • 4-7														
			Total	3-Ptr		Rel	boun	ds							
**	Player		FG-FG	A FG-FG	A FT-FTA	Off	Def	Tot	PF	TP	A	то	Blk	Stl	Mir
05	Obediah Church	f	3-7	0-0	0-0	1	3	4	2	6	0	3	2	0	2
30	Camvn Boone	f	3-8	0-0	2-3	1	3	4	1	8	1	1	1	1	2
04	Dequon Miller	9	4-12	0-3	4-4	0	5	5	3	12	1	2	0	1	3
23	Dorrian Williams	9	1-5	0-2	0-0	0	2	2	3	2	2	4	0	0	1
33	Chris Kendrix	9	0-1	0-0	1-2	1	0	1	2	1	1	2	0	0	1
01	Robin Thompson		1-2	0-0	0-2	0	0	0	0	2	0	0	0	0	
03	Loomis Gerring		2-6	0-1	1-2	0	0	0	1	5	0	0	0	- 1	1
11	Jarred Dixon		2-4	0-0	0-2	0	2	2	0	- 4	1	2	0	2	2
20	Ryan Kreklow		1-6	1-4	0-0	1	5	6	0	3	3	1	1	1	3
25	Jordan Martin		0-1	0-0	2-4	1	0	- 1	4	2	1	0	1	- 1	1
50	Tyler McCullough		0-1	0-0	0-0	2	4	6	0	0	0	0	2	0	1
	Team					2	0	2							
	Totals		17-53	3 1-10	10-19	9	24	33	16	45	10	15	7	7	20
Va	Iparaiso 74 • 10-2		Total	2 Dr		Rol	hour	de la							
			Total		A FT-FTA		boun		PF	тр	۵	то	Blk	Sti	ы
	Player	,	FG-FG	A FG-FG	A FT-FTA	Off	Def	Tot	PF	TP 19	A	<u>TO</u>	Bik	Sti	
## 25	Player PETERS, Alec	f	FG-FG 7-14	A FG-FG 3-6	2-2	Off 3	Def 7	Tot 10	3	19	0	1	0	0	2
## 25 14	Player PETERS, Alec FERNANDEZ, Vashil	с	FG-FG 7-14 2-4	A FG-FG 3-6 0-0	2-2 0-0	Off 3 2	Def 7 5	Tot 10 7	3 3	19 4	0	1	0	0	2
25 14 00	Player PETERS, Alec	c q	FG-FG 7-14	A FG-FG 3-6 0-0 2-4	2-2	Off 3	Def 7	Tot 10	3	19	0	1	0	0	2 2 2
25 14 00 02	Player PETERS, Alec FERNANDEZ, Vashil CARTER, Keith WALKER, Tevonn	c q g	FG-FG 7-14 2-4 3-5	A FG-FG 3-6 0-0 2-4	2-2 0-0 0-0	0ff 3 2 0	Def 7 5 1	Tot 10 7	3 3 0	19 4 8	0 0 7	1 2 2	0 1 0	0 2 2	2 2 2 2
25 14 00 02 05	Player PETERS, Alec FERNANDEZ, Vashil CARTER, Keith	c q	FG-FG 7-14 2-4 3-5 7-13	A FG-FG 3-6 0-0 2-4 3-5	2-2 0-0 0-0 1-2	Off 3 2 0 2	Def 7 5 1 4	Tot 10 7 1 6	3 3 0 1	19 4 8 18	0 0 7 2	1 2 2 1	0 1 0 0	0 2 2 2	2 2 2 2 1
25 14 00 02 05	Player PETERS, Alec FERNANDEZ, Vashil CARTER, Keith WALKER, Tevonn WALKER, Darien	c q g	FG-FG 7-14 2-4 3-5 7-13 2-7	A FG-FG 3-6 0-0 2-4 3-5 2-4	2-2 0-0 0-0 1-2 0-0	Off 3 2 0 2 2 2	Def 7 5 1 4 2	Tot 10 7 1 6 4 1 4	3 0 1 0 2 4	19 4 8 18 6	0 0 7 2 1	1 2 2 1 0	0 1 0 0	0 2 2 2 1	2 2 2 2
25 14 00 02 05 03 10	Player PETERS, Alec FERNANDEZ, Vashil CARTER, Keith WALKER, Tevonn WALKER, Darien JOSEPH, Max SKARA, David HAMMINK, Shane	c q g	FG-FG 7-14 2-4 3-5 7-13 2-7 0-2 1-6 3-9	A FG-FG 3-6 0-0 2-4 3-5 2-4 0-0 1-4 1-4	2-2 0-0 1-2 0-0 0-0 1-2 0-0 1-2 0-0	Off 3 2 0 2 2 0 1 0	Def 7 5 1 4 2 1 3 0	Tot 10 7 1 6 4 1 4 0	3 0 1 0 2 4 2	19 4 8 18 6 0 4 7	0 0 7 2 1 0 1 3	1 2 1 0 0 2 3	0 1 0 1 0 1 0	0 2 2 1 0 0	2 2 2 1 1 2 2 2 2 2 2 2
25 14 00 02 05 03 10	Player PETERS, Alec FERNANDEZ, Vashil CARTER, Keith WALKER, Tevonn WALKER, Darien JOSEPH, Max SKARA, David HAMMINK, Shane WILLIAMS, Lexus	c q g	FG-FG 7-14 2-4 3-5 7-13 2-7 0-2 1-6	A FG-FG 3-6 0-0 2-4 3-5 2-4 0-0 1-4	2-2 0-0 1-2 0-0 0-0 1-2 0-0 1-2 0-0 0-0	Off 3 2 0 2 2 0 1 0 0 1 0 0	Def 7 5 1 4 2 1 3 0 0	Tot 10 7 1 6 4 1 4 0 0	3 0 1 0 2 4 2 1	19 4 8 18 6 0 4 7 2	0 0 7 2 1 0 1 3 0	1 2 1 0 0 2 3 0	0 1 0 1 0 1 0 1 0 0	0 2 2 1 0 0 1	Mi 2 2 2 1 2 2 2 2 2 2 2 2 2 2
25 14 00 02 05 03 10 11 15	Player PETERS, Alec FERNANDEZ, Vashil CARTER, Keith WALKER, Tevonn WALKER, Davien JOSEPH, Max SKARA, David HAMMINK, Shane WILLIAMS, Lexus DAVIDSON, Nick	c q g	FG-FG 7-14 2-4 3-5 7-13 2-7 0-2 1-6 3-9 1-3 0-0	FG-FG 3-6 0-0 2-4 3-5 2-4 0-0 1-4 0-2 0-0	2-2 0-0 1-2 0-0 0-0 1-2 0-0 1-2 0-0 0-0 2-2	Off 3 2 0 2 2 0 1 0 1 0 0 1	Def 7 5 1 4 2 1 3 0 0 0 0	Tot 10 7 1 6 4 1 4 0 0 1	3 0 1 0 2 4 2 1 0	19 4 8 18 6 0 4 7 2 2	0 0 7 2 1 0 1 3 0 1	1 2 1 0 2 3 0 0	0 1 0 1 0 1 0 1 0 0 0 0	0 2 2 1 0 0 1 1 0	2 2 2 1 2 2 2 2
25 14 00 02 03 10 11 15 22 23	Player PETERS, Alec FERNANDEZ, Vashil CARTER, Keik WALKER, Tevonn WALKER, Tevonn WALKER, Tevonn WALKER, Tevonn WALKER, Tevonn SKARA, David HAMMINK, Shane WILLIAMS, Lexus DAVIDSON, Nick ADEKOYA, Jubril	с 9 9	FG-FG 7-14 2-4 3-5 7-13 2-7 0-2 1-6 3-9 1-3 0-0 1-4	A FG-FG 3-6 0-0 2-4 3-5 2-4 0-0 1-4 1-4 0-2 0-0 0-0 0-0	2-2 0-0 1-2 0-0 1-2 0-0 1-2 0-0 0-0 2-2 2-3	Off 3 2 0 2 2 0 1 0 1 0 0 1 2	Def 7 5 1 4 2 1 3 0 0 0 0 4	Tot 10 7 1 6 4 1 4 0 0 1 6	3 0 1 0 2 4 2 1 0 2	19 4 8 18 6 0 4 7 2 2 4	0 0 7 2 1 0 1 3 0 1 0 1	1 2 1 0 0 2 3 0 0 1	0 1 0 1 0 1 0 0 0 0 0 0	0 2 2 1 0 0 1 1 0 0	2 2 2 1 2 2 2 2 2 2 2 2 2 1 1 2 2 2 1 1 1 2 2 1 1 1 2 2 2 1 1 1 1 1 1 1 1 1 1 1 1 1 1 1 1 1 1 1 1
25 14 00 02 05 03 10 11 15 22 23	Player PETERS, Alec FERNANDEZ, Vashil CARTER, Keth WALKER, Tevonn WALKER, Darien JOSEPH, Max SKARA, Darien JOSEPH, Max SKARA, Darien JOSEPH, Max SKARA, Darien JAVIDSON, Nick ADEKOYA, Jubril LEVINGSTON SIMON,	с 9 9	FG-FG 7-14 2-4 3-5 7-13 2-7 0-2 1-6 3-9 1-3 0-0	FG-FG 3-6 0-0 2-4 3-5 2-4 0-0 1-4 0-2 0-0	2-2 0-0 1-2 0-0 0-0 1-2 0-0 1-2 0-0 0-0 2-2	Off 3 2 0 2 2 0 1 0 1 0 0 1 2 1 2	Def 7 5 1 4 2 1 3 0 0 0 0 0 4 0	Tot 10 7 1 6 4 1 4 0 0 1 6 1 6	3 0 1 0 2 4 2 1 0	19 4 8 18 6 0 4 7 2 2	0 0 7 2 1 0 1 3 0 1	1 2 1 0 2 3 0 0	0 1 0 1 0 1 0 1 0 0 0 0	0 2 2 1 0 0 1 1 0	2 2 2 1 1 2 2 2 2 2 2 2
25 14 00 02 03 10 11 15 22 23	Player PETERS, Alec FERNANDEZ, Vashil VALKER, Darien WALKER, Tevonn WALKER, Tevonn WALKER, Darien JOSEPH, Max SKARA, David HAMMINK, Shane WILLIANS, Lexus DAVIDSON, Nick ADEKOYA, Jubril LEVINGSTON SIMON, Team	с 9 9	FG-FG 7-14 2-4 3-5 7-13 2-7 0-2 1-6 3-9 1-3 0-0 1-4 0-0	A FG-FG 	2-2 0-0 1-2 0-0 1-2 0-0 1-2 0-0 0-0 2-2 2-3 0-0	Off 3 2 0 2 2 0 1 0 1 0 1 2 1 3	Def 7 5 1 4 2 1 3 0 0 0 0 4 0 4	Tot 10 7 1 6 4 1 4 0 0 1 1 6 1 7	3 0 1 0 2 4 2 1 0 2 0	19 4 8 18 6 0 4 7 2 2 2 4 0	0 0 7 2 1 0 1 3 0 1 0 1 0 0	1 2 1 0 0 2 3 0 0 1 0 0	0 1 0 1 0 1 0 0 0 0 0 0 0 0	0 2 2 2 1 0 0 1 1 0 0 0 0 0	2 2 2 2 11 2 2 2 2 2 11
25 14 00 02 03 10 11 15 22 23	Player PETERS, Alec FERNANDEZ, Vashil CARTER, Keth WALKER, Tevonn WALKER, Darien JOSEPH, Max SKARA, Darien JOSEPH, Max SKARA, Darien JOSEPH, Max SKARA, Darien JAVIDSON, Nick ADEKOYA, Jubril LEVINGSTON SIMON,	с 9 9	FG-FG 7-14 2-4 3-5 7-13 2-7 0-2 1-6 3-9 1-3 0-0 1-4	A FG-FG 	2-2 0-0 1-2 0-0 1-2 0-0 1-2 0-0 0-0 2-2 2-3 0-0	Off 3 2 0 2 2 0 1 0 1 0 0 1 2 1 2	Def 7 5 1 4 2 1 3 0 0 0 0 0 4 0	Tot 10 7 1 6 4 1 4 0 0 1 6 1 6	3 0 1 0 2 4 2 1 0 2 0	19 4 8 18 6 0 4 7 2 2 4	0 0 7 2 1 0 1 3 0 1 0 1 0 0	1 2 1 0 0 2 3 0 0 1	0 1 0 1 0 1 0 0 0 0 0 0	0 2 2 1 0 0 1 1 0 0	2 2 2 2 11 2 2 2 2 2 11
25 14 00 02 03 10 11 15 22 23 30	Player PETERS, Alac FERNANDEZ, Vashil CARTER, Keith WALKER, Tevon JOSEPH, Max SKARA, David HAMMINK, Shane WILLIAMS, Lexus DAVIDSON, Nick ADEKOYA, Juhriol N, MULLIAMS, Lexus DAVIDSON, Nick ADEKOYA, Juhriol N, Totals Totals	с 9 9 С.	FG-FG 7-14 2-4 3-5 7-13 2-7 0-2 1-6 3-9 1-3 0-0 1-4 0-0 27-60 xd hall:	A FG-FG 3-6 0-0 2-4 3-5 2-4 0-0 1-4 1-4 0-2 0-0 0-0 0-0 0-0 0-0 7 12-29 13-31 4	2-2 0-0 1-2 0-0 0-0 1-2 0-0 0-0 2-2 2-3 0-0 2-2 2-3 0-0 8-11 1.9% Ga	Off 3 2 0 2 2 0 1 0 1 0 1 2 1 3 17 me: 1	Def 7 5 1 4 2 1 3 0 0 0 0 0 4 0 4 31 27-67	Tot 10 7 1 6 4 1 4 0 0 1 6 1 7 48 4	3 3 0 1 0 2 4 2 1 0 2 0 18 .3%	19 4 8 18 6 0 4 7 2 2 2 4 0	0 0 7 2 1 0 1 3 0 1 0 1 0 0	1 2 1 0 0 2 3 0 0 1 0 0	0 1 0 1 0 1 0 0 0 0 0 0 0 0	0 2 2 2 1 0 0 1 1 0 0 0 1 9	2 2 2 2 1 2 2 2 2 2 1 2 2 2 2 2 2 2 2 2
25 14 00 02 05 03 10 11 15 22 23 30	Payer PETERS, Alec PETRAS, Alec CARTER, Keith WALKER, Tevorn WALKER, Tevorn WALKER, Tevorn WALKER, Tevorn MULLAWS, Loaden JOSEPH, Max SKARA, David HAMMINK, Shane DAVIDSON, Nick DAVIDSON,	c 9 9 C. % 21 % 21	FG-FG 7-14 2-4 3-5 7-13 2-7 0-2 1-6 3-9 1-3 0-0 1-4 0-0 1-4 0-0 27-67 d halt: d halt:	A FG-FG 3-6 0-0 2-4 3-5 2-4 0-0 1-4 1-4 0-2 0-0 0-0 0-0 0-0 7 12-25 13-31 4 5-13 3	2-2 0-0 1-2 0-0 1-2 0-0 1-2 0-0 0-0 2-2 2-3 0-0 8-11 1.9% Ga 8.5% Ga	Off 3 2 0 2 2 0 1 0 1 0 1 2 1 3 17 me: 	Def 7 5 1 4 2 1 3 0 0 0 4 0 4 3 1 27-67 2-29	Tot 10 7 1 6 4 1 4 0 0 1 6 1 7 48 4 4	3 3 0 1 0 2 4 2 1 0 2 0 18 .3%	19 4 8 18 6 0 4 7 2 2 2 4 0	0 0 7 2 1 0 1 3 0 1 0 1 0 0	1 2 1 0 0 2 3 0 0 1 0 0	0 1 0 1 0 1 0 0 0 0 0 0 0 0	0 2 2 2 1 0 0 1 1 0 0 0 1 9	2 2 2 2 1 1 2 2 2 1 1 2 2 1 1 1 2 0 20 Deadt Rebou
25 14 00 02 05 03 10 11 15 22 23 30	Player PETERS, Alac FERNANDEZ, Vashil CARTER, Keith WALKER, Tevon JOSEPH, Max SKARA, David HAMMINK, Shane WILLIAMS, Lexus DAVIDSON, Nick ADEKOYA, Juhriol N, MULLIAMS, Lexus DAVIDSON, Nick ADEKOYA, Juhriol N, Totals Totals	c 9 9 C. % 21 % 21	FG-FG 7-14 2-4 3-5 7-13 2-7 0-2 1-6 3-9 1-3 0-0 1-4 0-0 27-60 xd hall:	A FG-FG 3-6 0-0 2-4 3-5 2-4 0-0 1-4 1-4 0-2 0-0 0-0 0-0 0-0 7 12-25 13-31 4 5-13 3	2-2 0-0 1-2 0-0 1-2 0-0 1-2 1-2 0-0 0-0 2-2 2-3 0-0 8-11 1.9% Ga 8.5% Ga	Off 3 2 0 2 2 0 1 0 1 0 1 2 1 3 17 me: 1	Def 7 5 1 4 2 1 3 0 0 0 4 0 4 3 1 27-67 2-29	Tot 10 7 1 6 4 1 4 0 0 1 6 1 7 48 4 4	3 3 0 1 0 2 4 2 1 0 2 0 18 .3%	19 4 8 18 6 0 4 7 2 2 2 4 0	0 0 7 2 1 0 1 3 0 1 0 1 0 0	1 2 1 0 0 2 3 0 0 1 0 0	0 1 0 1 0 1 0 0 0 0 0 0 0 0	0 2 2 2 1 0 0 1 1 0 0 0 1 9	2 2 2 2 1 2 2 2 2 1 2 2 2 1 2 0 20 20 20 20 20 20 20 20 20 20 20 20
25 14 00 02 03 10 11 15 22 23 30 30 0ffit	Payer PETERS, Alec PETRAS, Alec CARTER, Keith WALKER, Tevorn WALKER, Tevorn WALKER, Tevorn WALKER, Tevorn MULLAWS, Loaden JOSEPH, Max SKARA, David HAMMINK, Shane DAVIDSON, Nick DAVIDSON,	C. % 21 % 21	FG-FG 7-14 2-4 3-5 7-13 2-7 0-2 1-6 3-9 1-3 0-0 1-4 0-0 27-67 d half: d half: d half: d half:	A FG-FG 3-6 0-0 2-4 3-5 2-4 0-0 1-4 1-4 0-2 0-0 0-0 0-0 0-0 13-31 4 5-13 8-11 7 ore	2-2 0-0 1-2 0-0 1-2 0-0 1-2 1-2 0-0 0-0 2-2 2-3 0-0 8-11 1.9% Ga 8.5% Ga	Off 3 2 0 2 2 0 1 0 1 0 1 2 1 3 17 me: 	Def 7 5 1 4 2 1 3 0 0 0 4 0 4 3 1 27-67 2-29	Tot 10 7 1 6 4 1 4 0 0 1 6 1 7 48 4 4	3 3 0 1 0 2 4 2 1 0 2 0 18 .3%	19 4 8 18 6 0 4 7 2 2 2 4 0	0 0 7 2 1 0 1 3 0 1 0 1 0 0	1 2 1 0 0 2 3 0 0 1 0 0	0 1 0 1 0 1 0 0 0 0 0 0 0 0	0 2 2 2 1 0 0 1 1 0 0 0 1 9	2 2 2 2 1 2 2 2 2 1 2 2 0 2 0 20 20 20 20 20 20 20 20 20 20
25 14 00 02 05 03 10 11 15 22 23 30 30 0ffic Tec Atte	Parger PETERS, Alec FERNANDEZ, Vashil CARTER, Keith WALKER, Teroron WALKER, Darien JOSEPH, Max SKARA, David HAMMINK, Stanze WILLIANS, Lexus DAVIDSON, Nick ADEKOTA, Jubri LEVINGSTON SMON, Team Totals FG's transf. 76 d. 31 97 % transf. 77	C. % 21 % 21	FG-FG 7-14 2-4 3-5 7-13 2-7 0-2 1-6 3-9 1-3 0-0 1-4 0-0 27-67 d half: d half: d half: d half:	A FG-FG 3-6 0-0 2-4 3-5 2-4 0-0 1-4 1-4 0-2 0-0 0-0 0-0 0-0 13-31 4 5-13 8-11 7 ore	2-2 0-0 1-2 0-0 1-2 0-0 1-2 1-2 0-0 0-0 2-2 2-3 0-0 8-11 1.9% Ga 8.5% Ga	Off 3 2 0 2 2 0 1 0 1 0 1 2 1 3 17 me: 	Def 7 5 1 4 2 1 3 0 0 0 4 0 4 3 1 27-67 2-29	Tot 10 7 1 6 4 1 4 0 0 1 6 1 7 48 4 4	3 3 0 1 0 2 4 2 1 0 2 0 18 .3%	19 4 8 8 6 0 4 7 2 2 4 0 7 4	0 0 7 2 1 0 1 3 0 1 0 1 5	1 2 1 0 0 2 3 0 0 1 0 0	0 1 0 1 0 1 0 1 0 0 0 0 0 0 3	0 2 2 2 1 0 0 1 1 0 0 0 1 9	2 2 2 2 1 1 2 2 2 1 1 2 2 1 1 1 2 0 20 Deadt Rebou
25 14 00 02 05 03 10 11 15 22 23 30 3 0 0ffit Tec Atte	Payer PETERS, Alec FERNANDEZ, Vashil CARTER, Keith WALKER, Toroom WALKER, Darien JOSEPH, Max SKARA, David HAMMINK, Shans WALKER, David HAMMINK, Shans WALKEN, Joseph WALKER, Joseph WALKER, Joseph Mark, Joseph Mark, Joseph ADEKOYA, Jackil LEVINGSTON SIMON, Team Totals For %1 that 7:6 3 35 For %1 that 7:6 4 35 For %1 that 7:6	c q g g g g C. C. % 2: % 2: % 2: % 2: % 2: % 2: % 2: % 2: % 4: % 4: % 4: % 4: % 4: % 4: % 4: % 4: % 4: % 4: % 4: % 4: % 4: % 4: % 4: % 4: % 4: % 4: % 4: % 4: % 4: % 4: % 4: % 4: % 4: % 4: % 4: % 4: % 4: % 4: % 4: % 4: % 4: % 4: % 4: % 4: % 4: % 4: % 4: % 4: % 4: % 4: % 4: % 4: % 4: % 4: % 4: % 4: % 4: % 4: % 4: % 4: % 4: % 4: % 4: % 4: % 4: % 4: % 4: % 4: % 4: % 4: % 4: % 4: % 4: % 4: % 4: % 4: % 4: % 4: % 4: % 4: % 4: % 4: % 4: % 4: % 4: % 4: % 4: % 4: % 4: % 4: % 4: % 4: % 4: % 4: % 4: % 4: % 4: % 4: % 4: % 4: % 4: % 4: % 4: % 4: % 4: % 4: % 4: % 4: % 4: % 4: % 4: % 4: % 4: % 4: % 4: % 4: % 4: % 4: % 4: % 4: % 4: % 4: % 4: % 4: % 4: % 4: % 4: % 4: % 4: % 4: % 4: % 4: % 4: % 4: % 4: % 4: % 4: % 4: % 4: % 4: % 4: % 4: % 4: % 4: % 4: % 4: % 4: % 4: % 4: % 4: % 4: % 4: % 4: % 4: % 4: % 4: % 4: % 4: % 4: % 4: % 4: % 4: % 4: % 4: % 4: % 4: % 4: % 4: % 4: % 4: % 4: % 4: % 4: % 4: % 4: % 4: % 4: % 4: % 4: % 4: % 4: % 4: % 4: % 4: % 4: % 4: % 4: % 4: % 4: % 4: % 4: % 4: % 4: % 4: % 4: % 4: % 4: % 4: % 4: % 4: % 4: % 4: % 4: % 4: % 4: % 4: % 4: % 4: % 4: % 4: % 4: % 4: % 4: % 4: % 4: % 4: % 4: % 4: % 4: % 4: % 4: % 4: % 4: % 4: % 4: % 4: % 4: % 4: % 4: % 4: % 4: % 4: % 4: % 4: % 4: % 4: % 4: % 4: % 4: % 4: % 4: % 4: % 4: % 4: % 4: % 4: % 4: % 4: % 4: % 4: % 4: % 4: % 4: % 4: % 4: % 4: % 4: % 4: % 4: % 4: % 4: * 4: * 4: * * * * * * * * * * * *	FG-FG 7-14 2-4 3-5 7-13 3-5 7-13 2-7 0-2 1-6 3-9 1-3 0-0 1-4 0-0 1-4 0-0 1-4 0-0 27-67 3 d half: d half: d half: John Mo araiso-N	A FG-FG 3-6 0-0 2-4 3-5 2-4 0-0 1-4 1-4 0-2 0-0 0-0 0-0 0-0 0-0 7 12-25 13-31 4 5-13 3 8-11 7 ore ore ore ore ore ore ore ore	2-2 0-0 1-2 0-0 1-2 0-0 1-2 1-2 0-0 0-0 2-2 2-3 0-0 8-11 1.9% Ga 8.5% Ga	Off 3 2 0 2 2 0 1 0 1 0 1 2 1 3 17 me: 	Def 7 5 1 4 2 1 3 0 0 0 4 0 4 3 1 27-67 2-29	Tot 10 7 1 6 4 1 4 0 0 1 6 1 7 48 4 4 7	3 3 0 1 0 2 4 2 1 0 2 0 18 0.3% 1.4% 2.7%	19 4 8 8 6 0 4 7 2 2 2 4 0 74	0 0 7 2 1 0 1 3 0 1 0 1 0 1 5	1 2 2 1 0 0 2 3 0 0 1 0 1 2 3 0 0 1 12	0 1 0 1 0 1 0 1 0 0 0 0 0 0 0 0 0 0 0 0	0 2 2 2 2 1 0 0 0 1 1 0 0 0 9	2 2 2 2 1 1 2 2 2 1 1 2 2 1 1 1 2 0 20 Deadt Rebou

Last FG - MSU 2nd-00:59, VALPO 2nd-01:08. Largest lead - MSU by 3 1st-17:36, VALPO by 31 2nd-07:06. MSU led for 00:59. VAI PO led for 36:55. Game was tied for 01:37.

Game #15 Friday, Jan. 8, 2016 Valpo 84, Oakland 67

Official Basketball Box Score – Game Totals – Final Statistics Valparaiso vs Oakland 01/08/16 7:00 p.m. at Rochester, Mich.(Blacktop at the O'rena)

				0.0											
	-		Total	3-Ptr			bound								
84	Player			FG-FGA			Def		PF	TP	A	TO	Blk	Stl	Min
10	SKARA, David	f	2-4	1-2	4-6	1	1	2	3	9	6	1	0	0	22
25	PETERS, Alec	f	6-10	0-2	3-4	4	7	11	0	15	1	1	0	1	32
14	FERNANDEZ, Vashil	c	4-9	0-0	1-2	5	7	12	4	9	1	2	3	0	33
00	CARTER, Keith	g	3-6	1-3	2-2	0	2	2	3	9	6	3	0	1	33
02	WALKER, Tevonn	g	7-13	6-8	4-4	1	6	7	2	24	2	1	0	0	28
01	NICKERSON, E. Victor		1-2	0-1	0-0	0	0	0	0	2	0	2	1	0	6
03	JOSEPH, Max		0-0	0-0	0-0	0	0	0	0	0	0	0	0	0	1
05	WALKER, Darien		3-5	1-2	1-2	1	6	7	1	8	2	1	1	0	19
11	HAMMINK, Shane		1-3	0-1	2-2	1	2	3	1	- 4	0	3	0	0	12
23	ADEKOYA, Jubril		1-5	0-1	2-2	1	3	4	4	- 4	0	2	1	- 1	14
	Team					0	1	1				1			
	Totals		28-57	9-20	19-24	14	35	49	18	84	18	17	6	3	200
	FG % 1st Half: 14-31 45.25		vihalf: 14	1-26 53.1	w c.	me: 2	10 57		9.1%						Deadba
	FG % 1st Half: 5-13 38.55			1-7 57			9-20		5.0%						Reboun
	FT % 1st Half: 4-8 50.05		nd half: 15			me: 1			9.2%						2
0a	kland 67 • 9-7, 1-2														
			Total	3-Ptr			bound	is .							
14	Player		FG-FGA	FG-FGA	FT-FTA	Off	Def	Tot	PF	TP	Α	TO	Blk	Stl	Min
04	HAYES, Jalen	f	5-12	0-0	3-6	3	3	6	4	13	2	1	3	3	35
24	GIBSON, Percy	с	1-4	0-0	0-0	1	2	3	3	2	1	1	0	1	18
20	FELDER, Kay	g	8-28	2-10	2-4	0	2	2	3	20	6	2	0	1	39
30	DORSEY-WALKER, S.	9	4-7	2-3	1-2	1	3	4	2	11	2	1	0	0	31
35	WALKER, Martez	9	1-3	0-1	1-2	4	2	6	2	3	0	2	0	0	22
02	DANIELS, Nick		1-8	0-4	4-4	0	2	2	3	6	1	1	0	2	25
10	HOOPER, Max		4-7	4-7	0-0	0	4	4	2	12	0	0	0	1	23
13	BRECHTING, Brad		0-0	0-0	0-0	0	0	0	0	0	0	0	0	0	2
14	HILL-MAIS, Xavier		0-1	0-0	0-0	0	0	0	2	0	0	0	0	0	5
	Team					4	0	4		Ŭ				Ŭ	Ŭ
-	Totals		24-70	8-25	11-18	13	18	31	21	67	12	8	3	8	200
										0.1					
	FG % 1st Half: 12-37 32.45			2-33 36.		me: 1			1.3%						Deadba
	FG % 1st Half: 5-17 29.45 FT % 1st Half: 5-8 62.55			3-8 37. -10 60		me: me: 1			2.0%					F	Reboun 5
	PT 76 15t Ptall: 0-6 02.07	6 21	id nair: 6	-10 603	J% G8	me:	11-18	01	1.176						
Offic	ials: Chris Beaver, John Hampt	on, Per	er Juzenas	5											
	nnical fouls: Valparaiso-None. C	akland	-None.												
	ndance: 4110														
Larg	est crowd in O'rena history														
Sco	re by periods	1et	2nd T	otal					In	0	÷	2nd	E	et i	
	paraiso	37		84			Points		Paint	T/	5 c	hanc	e Bri	ak	Bench
	land	34		67			VALP	0	32 18	12		14	1	2	18 18
Jar	adriu.	34	35 1	0/			OAK		18	10	0	9		0	18
.ast	FG - VALPO 2nd-02:50. OAK 2nd-0	0:34.								core tie					
Larg	FG - VALPO 2nd-02:50, OAK 2nd-0 sst lead - VALPO by 20 2nd-00:45, PO led for 27:07, OAK led for 05:53	OAK by								ad cha			nes.		

Game #13 Monday, Dec. 28, 2015 Belmont 85, Valpo 81

Official Basketball Box Score – Game Totals – Final Statistics Valparaiso vs Belmont 12/28/15 7:00pm at Nashville, Tenn. (Curb Event Center) Valparaiso 81 • 10-3 Player 14 FERNANDEZ, V 25 PETERS, Alec 00 CARTER, Keith WALKER, Tevonn WALKER, Tevonn KARA, David HAMMINK, Shane ADEKOYA, Jubril Team 27-60 9-22 18-27 9 27 36 25 81 9 12 4 8 200 FG % 1st Hall: 11-30 36.7% 2nd hall: 16-30 53.3% Game: 27-60 45.0% 3FG % 1st Hall: 3-10 30.0% 2nd hall: 6-12 50.0% Game: 9-22 40.9% FT % 1st Hall: 8-13 61.5% 2nd hall: 10-14 71.4% Game: 18-27 68.7% Deadball Rebounds Belmont 85 • 8-6 PF TP A TO I 5 7 2 3 0 26 2 1 1 1 5 6 4 1 1 1 5 5 6 4 1 1 1 5 2 1 2 1 2 1 1 2 1 1 2 1 1 2 1 1 2 1 1 2 1 1 2 1 1 2 1 1 2 1 1 2 1 1 2 1 1 2 1 1 2 1 1 2 1 1 2 1 1 2 1 1 2 1 1 2 1 1 2 1 1 2 1 1 2 1 1 2 1 1 1 1 1 1 1 1 1</td Player 22 EGFKEZE, Amanze 35 BRADDS, Evan 1 LUKE, Austin 20 BRADSHW, Craig 21 BRADSHW, Craig 23 WINDLER, Dylan 65 JADIG, Jeff 25 MCCCLAIN, Kevin 41 HADDEN, Tyler Team Team Sti 0 1 Min 19 34 30 34 35 4 17 3 11 6 7 Team 3 34 20 29-58 8-24 200 19-25 FG % 1st Hall: 13-30 43.3% 2nd hall: 16-28 57.1% Game: 29-58 50.0% 3FG % 1st Hall: 6-15 40.0% 2nd hall: 2-9 22.2% Game: 8-24 33.3% FT % 1st Hall: 2-4 50.0% 2nd hall: 17-21 81.0% Game: 19-25 78.0% Officials: Tim Gattis, Bret Smith, Jeb Hartness Technical fouls: Valparaiso-None. Belmont-None. Score by periods 1st 2nd Total 33 48 81 34 51 85 In Off 2nd Fast Points Paint T/O Chance Break Bench VALPO 32 10 11 4 35 BEL 42 11 8 2 10

Last FG - VALPO 2nd-00:01, BEL 2nd-02:21. Largest lead - VALPO by 5 1st-02:35, BEL by 12 2nd-08:46. VALPO led for 05:58, BFL led for 2P01. Game. was lied for 04:0.

Game #16 Sunday, Jan. 10, 2016 Valpo 92, Detroit 74

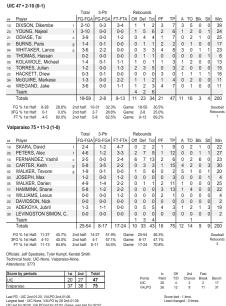
Official Basketball Box Score – Game Totals – Final Statistics Valparaiso vs Detroit 01/10/16 1:05 PM at Calihan Hall - Detroit, Mich.

Last FG - VALPO 2nd 02:28, DETROIT 2nd-00:32. Largest lead - VALPO by 27 1st-02:44, DETROIT by 1 1st-16:23. VALPO led for 38:32. DETROIT led for 00:12. Game was tied for 00:16.

Val	paraiso 92 • 13-3 (3-0 HL)														
			Total	3-Ptr		Re	boun	ds							
	Player		FG-FGA	FG-FGA	FT-FTA	Off	Def	Tot	PF	TP	Α	то	Blk	Stl	Min
10	SKARA, David	f	4-6	0-2	2-2	2	3	5	3	10	1	2	0	0	28
25	PETERS, Alec	t	12-20	4-10	11-11	5	9	14	3	39	2	0	1	0	37
14	FERNANDEZ, Vashil	c	0-0	0-0	0-0	4	3	7	5	0	0	1	3	0	19
00	CARTER, Keith	g	1-11	1-8	4-4	0	1	1	1	7	7	0	1	2	33
02	WALKER, Tevonn		6-14	1-4	8-10	1	2	3	3	21	2	0	0	0	28
01	NICKERSON, E. Victor		0-1	0-1	2-2	0	0	0	1	2	0	1	0	1	5
03	JOSEPH, Max		0-0	0-0	0-0	0	0	0	0	0	0	0	0	0	1
05	WALKER, Darien		3-8	1-2	0-0	0	0	0	4	7	0	2	0	1	12
11	HAMMINK, Shane		1-3	0-1	0-0	1	- 4	5	2	2	2	2	0	0	13
23	ADEKOYA, Jubril		1-2	0-0	2-4	1	7	8	1	4	0	1	0	0	24
	Team					1	1	2				1			
	Totals		28-65	7-28	29-33	15	30	45	23	92	14	10	5	4	200
	FG % 1st Half: 18-39 46.2%	20	dhalf: 10)-26 38.	EV Co	me: 2	20.00		3.1%						Deadba
	G % 1st Half: 18-39 46.2%			-12 38.		me: . me:			3.1% 5.0%						Leboury
	FT % 1st Half: 10-11 90.9%		d half: 19			me: :			7.9%						1
21 25	Player HOGAN, Jaleel BLACKSHEAR, Gerald	t t	3-6	FG-FGA 0-0 0-0	0-3 0-0	2	Def 2 4	4	PF 4 2	TP 6 4	A 0 0	TO 2 0	0	Stl 0	Min 21 23
		-	2-2	0-0 4-5	9-9	2	4	6	2		0	0	2	0	23
01	WILSON, Anton BRUNDIDGE, Carlton	9	3-8	4-5	2-2	2	3	5	4	23 8	0	0	0	0	26
04 23	MCFOLLEY, Josh	9	3-8 0-5	0-0	2-2	2	3	0 0	4	2	1	0	0	0	20
23	JENKINS, Chris	9	4-10	3-5	2-2	1	4	5	5	13	4	1	0	0	28
05	GRANT, Matthew		0-2	0-0	0-0	1	1	2	0	0	0	0	0	1	7
11	WILLIAMS, Jarod		1-1	0-0	0-0	0	0	0	0	2	0	2	0	0	6
15	FOSTER-SMITH, Aaron		0-0	0-0	0-0	0	0	0	0	0	0	0	0	0	6
35	BASS, Paris		5-18	0-1	6-12	2	8	10	4	16	3	4	1	0	35
	Team		0.10	0.	012	1	1	2			0			0	00
	Totals		23-59	7-13	21-30	12	25	37	28	74	8	12	5	1	200
3I Offic	FG % 1st Hall: 10-31 32.3% G % 1st Hall: 3-7 42.9% FT % 1st Hall: 6-12 50.0% ials: Tim Gattis (R), Kevin Mathis (I nical fouls: Valparaiso-None. Detro	2n 2n J), L	d half: 15 arry Marti	I-6 66. 5-18 83. n (U)	7% Ga	me: me: me:	7-13	5	9.0% 3.8% 0.0%						Deadba Ieboun 3
	idance: 1513	2	2nd T	otal					In	0	t	2nd	Fi	ust.	
	araiso 5			92			Poin		Paint	T/	D (Chano	e Bri	zak	Bench
Detr		9	45	74			VAL		42	14		19 13			15 31
	FG - VALPO 2nd-02:28, DETROIT 2nd- st lead - VALPO by 27 1st-02-44, DETI			1-22					Sc	, core tie sad cha	d - 0	times.		-	-1

Game #14 Saturday, Jan. 2, 2016 Valpo 75, UIC 47

Official Basketball Box Score – Game Totals – Final Statistic: UIC vs Valparaiso 01/02/16 1:00 p.m. at Valparaiso, Ind. (ARC)



Game #17 Thursday, Jan. 14, 2016 Valpo 68, Milwaukee 56

Official Basketball Box Score -- Game Totals -- Final Statistic: Milwaukee vs Valparaiso 01/14/16 7:00 p.m. at Valparaiso, Ind. (ARC) Milwaukee 56 • 12-6 (3-2) Rebounds A FT-FTA Off Def Tof PF 0-0 0 1 1 4 4 2 2 9 11 2 0 0 1 4 4 0 1 0 3 4 0 1 0 3 4 0 1 0 0 0 1 1 0 1 1 0 1 1 0 1 1 0 1 1 0 1 1 0 1 1 0 1 1 0 1 1 0 1 1 0 1 1 0 1 1 1 1 1 1 1 1 1 1 1 1 1 1 1 1 1 1 1 1 1 1 1 1 1 1 1 1 1 1 1 1 Player PANOSKE, J.J. TIBY, Matt ARIANS, Austin JOHNSON, Jordan SPRINGS, Akeem STULL, Brock WICHMANN, Cody McCLOUD, JayQuan I YI F. J. B FG-FGA 3-7 5-13 1-3 7-13 5-9 0-0 0-1 0-4 0-1 0-0 FG-FGA 1-3 3-5 0-2 2-7 3-5 0-0 0-1 0-2 0-1 0-2 0-1 0-0 LYLE, J.R. PRAHL, Brett Team Totals 21-51 9-26 5-9 4 0 1 18 22 18 56 FG % 1st Hall: 11-27 40.7% 2nd hall: 10-24 41.7% Game: 21-51 41.2% 3FG % 1st Hall: 6-18 33.3% 2nd hall: 3-8 37.5% Game: 9-26 34.6% FT % 1st Hall: 6-2 100 0% 2nd hall: 3-7 42.9% Game: 5-4 55.4%

Val	paraiso 68 • 14-3 (4-0)														
			Total	3-Ptr		Re	boun	ds							
**	Player		FG-FGA	FG-FGA	FT-FTA	Off	Def	Tot	PF	TP	А	TO	Blk	Stl	Min
10	SKARA, David	f	4-6	0-0	0-0	2	1	3	0	8	1	1	1	0	26
25	PETERS, Alec	f	3-10	1-4	0-2	1	8	9	3	7	2	3	0	1	34
14	FERNANDEZ, Vashil	c	6-7	0-0	2-3	4	5	9	3	14	0	1	2	0	26
00	CARTER, Keith	g	1-6	1-4	2-8	1	2	3	2	5	1	1	1	0	28
02	WALKER, Tevonn	g	5-10	1-3	0-0	1	5	6	3	11	3	3	0	2	33
01	NICKERSON, E. Victor		0-0	0-0	0-0	0	0	0	1	0	0	1	0	0	2
05	WALKER, Darien		2-4	2-3	0-0	1	2	3	0	6	1	0	0	2	14
11	HAMMINK, Shane		4-6	0-1	1-2	2	2	4	3	9	0	3	0	1	17
23	ADEKOYA, Jubril		3-7	0-1	2-2	4	2	6	1	8	1	1	0	0	20
	Team					2	2	- 4							
	Totals		28-56	5-16	7-17	18	29	47	16	68	9	14	4	6	200
3	FG % 1st Hall: 15-28 53.69 FG % 1st Hall: 3-8 37.59 FT % 1st Hall: 5-10 50.09	6 21	nd half: 2	1-28 46. 1-8 25. 1-7 28.	0% Ga	me:	28-56 5-16 7-17	3	0.0% 1.3% 1.2%						Deadball lebounds 2
Tech	ials: Terry Wymer, Peter Juzen inical fouls: Milwaukee-None. V idance: 2619														
Sco	re by periods	1st		otal					In	Off		2nd	Fa		
Mite	raukee	30		56			Point		Paint 16	T/O 11		hance	Bre		Bench
Valp	araiso	38	30 0	68			VAL		40	10		20	9		23
	FG - UWM 2nd-01:23, VALPO 2nd- sst lead - UWM by 5 1st-18:45, VAL		17 2nd-03:15							core tied			ies.		

2 200

Deadball Rebounds

Last FG - UWM 2nd-01:23, VALPO 2nd-00:19. Largest lead - UWM by 5 1st-18:45, VALPO by 17 2nd-03:15. UWM led for 11:47. VALPO led for 26:04. Game was ted for 01:59

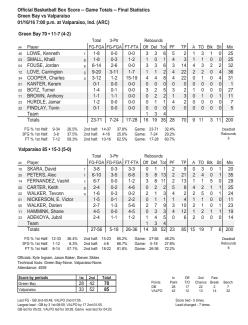


Men's Basketball Game Notes

Contact: AARON LEAVITT Aaron.Leavitt@valpo.edu Office: 219.464.6953 Cell: 219.476.6680 www.valpoathletics.com

Valpo Sports Media Relations Athletics-Recreation Center 1009 Union Street Valparaiso IN 46383

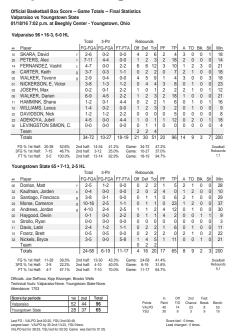
Game #18 Saturday, Jan. 16, 2016 Valpo 85, Green Bay 70



Game #21 Sunday, Jan. 24, 2016 Valpo 71, Northern Kentucky 46

Val	paraiso 71 • 17-4, 7-1 HL														
• •			Total	3-Ptr		Ret	oun	ds							
	Plaver	1	FG-FGA	FG-FGA	FT-FTA	Off	Def	Tot	PF	TP	A	то	Blk	Sti	Min
10		f	1-5	1-2	0-0	2	2	4	0	3	3	0	0	0	25
14	FERNANDEZ, Vashil	f	1-3	0-0	2-2	6	5	11	3	4	0	1	1	1	24
25		f	4-10	2-6	2-2	2	3	5	4	12	1	1	1	1	26
10	CARTER, Keith	g	5-8	4-5	2-4	0	6	6	0	16	2	4	0	0	23
12		a	3-9	0-3	4-4	1	3	4	2	10	3	2	0	2	17
11	NICKERSON, E. Victor	1	0-1	0-0	4-6	1	2	3	2	4	1	0	0	1	13
33	JOSEPH, Max		0-0	0-0	0-0	0	0	0	0	0	0	0	0	0	2
05	WALKER, Darien		2-9	0-4	0-0	0	2	2	2	4	2	1	0	1	18
11	HAMMINK, Shane		5-8	0-2	4-5	2	0	2	0	14	1	0	1	0	21
5	WILLIAMS, Lexus		0-0	0-0	0-0	0	1	1	0	0	0	0	0	0	2
12	DAVIDSON, Nick		0-0	0-0	0-0	0	0	0	0	0	0	0	0	0	2
3	ADEKOYA, Jubril		2-4	0-0	0-0	0	1	1	3	4	1	3	2	1	25
10	LEVINGSTON SIMON, C.		0-0	0-0	0-0	0	0	0	1	0	0	0	0	0	2
	Team					1	3	4							
-	Totals		23-57	7-22	18-23	15	28	43	17	71	14	12	5	7	200
		2n	d half: 6 HL	-9 66.		ne: 1	8-23	7	1.8% 8.3%					•	5,1
No	FT % 1st Half: 12-14 85.7%	2n -5	d half: 6 HL Total		7% Ga	ne: 1 Ret	8-23	7		ТР	A	то	Blk	Sti	
	FT % 1st Half: 12-14 85.7% rthern Kentucky 46 • 7-12, 3 Player	2n -5	d half: 6 HL Total	-9 66. 3-Ptr	7% Ga	ne: 1 Ret	8-23	7 ds	8.3%	TP 3	A	<u>то</u>	Blk 0		5,1
No	FT % 1st Half: 12-14 85.7% thern Kentucky 46 • 7-12, 3 Player GARNETT, Jordan	2n -5	d half: 6 HL Total FG-FGA	-9 66. 3-Ptr FG-FGA	7% Ga	Ret	8-23 bouni Def	7 ds Tot	8.3% PF				-	Sti	5,1 Min
No 11 21	FT % 1st Half: 12-14 85.7% thern Kentucky 46 • 7-12, 3 Player GARNETT, Jordan BILLUPS, Jalen	2n -5	d half: 6 HL Total FG-FGA 0-4	-9 66. 3-Ptr FG-FGA 0-0	7% Ga FT-FTA 3-4	Ret Off	8-23 bouni Def 3	7 ds Tot 3	8.3% PF 2	3	0	1	0	Stl	5,1 Min 19
NO 11	FT % 1st Half: 12-14 85.7% thern Kentucky 46 • 7-12, 3 Player GARNETT, Jordan BILLUPS, Jalen WHITE, Tyler	2n -5 t	d half: 6 HL Total FG-FGA 0-4 7-15	-9 66. 3-Ptr FG-FGA 0-0 0-0	7% Ga FT-FTA 3-4 3-3	Ret Off 0 4	8-23 bouni Def 3 4	7 ds Tot 3 8	PF 2 1	3	0	1 4	0	Sti 1	5,1 Min 19 25 31
No 11	FT % 1st Half: 12-14 85.7% thern Kentucky 46 • 7-12, 3 Player GARNETT, Jordan BILLUPS, Jalen WHITE, Tyler HOLLAND II, Lavone	2n -5 f f g	d half: 6 HL Total FG-FGA 0-4 7-15 1-8	-9 66: 3-Ptr FG-FGA 0-0 0-0 1-7	7% Ga FT-FTA 3-4 3-3 1-2	Ret Off 0 4 0	8-23 bouni Def 3 4 2	7 ds Tot 3 2 0 4	PF 2 1	3 17 4 10 0	0 1 2	1 4 2	0 1 0	Sti 1 1	5,1 Min 19 25
No 11 21 13	FT % 1st Haif: 12-14 85.7% thern Kentucky 46 • 7-12, 3 Player GARNETT, Jordan BILLUPS, Jalen WHITE, Tyler HOLLAND II, Lavone MURRAY, Cole GILLIS, Brennan	2n -5 f g g	d half: 6 HL Total FG-FGA 0-4 7-15 1-8 4-9 0-1 0-1 0-1	3-Ptr FG-FGA 0-0 0-0 1-7 2-3 0-1 0-1	7% Ga FT-FTA 3-4 3-3 1-2 0-1 0-0 2-2	Ret Off 0 4 0 0 0	8-23 Def 3 4 2 0 4 0	7 ds Tot 3 8 2 0 4	PF 2 1 3 2 1	3 17 4 10 0 2	0 1 2 2 1 1	1 4 2 2 0	0 1 0 0 1 0	Stl 1 1 0 1 0	5,1 Min 19 25 31 26 22 9
No 10 10 11 11 12 13	FT % 1st Haif: 12-14 85.7% them Kentucky 46 • 7-12, 3 Player GARNETT, Jordan BILLUPS, Jalen WHITE, Tyler HOLLAND II, Lavone MURRAY, Cole GILLIS, Brennan GIESLER, Jake	2n -5 f g g	d hall: 6 HL Total FG-FGA 0-4 7-15 1-8 4-9 0-1 0-1 0-1 0-1	-9 68: FG-FGA 0-0 0-0 1-7 2-3 0-1 0-1 0-0	7% Ga FT-FTA 3-4 3-3 1-2 0-1 0-0 2-2 0-0	Ret Off 0 4 0 0 1 1	8-23 Def 3 4 2 0 4 0 1	7 tot 3 8 2 0 4 1 2	PF 2 1 1 3 2 1 2	3 17 4 10 0 2 0	0 1 2 2 1 1 0	1 4 2 2 0 1	0 1 0 1 1 0 0	Sti 1 1 0 1 0 0 0	5,1 Min 19 25 31 26 22 9 10
No 10 11 11 12 13 13 20	FT % tst Hait: 12-14 85.7% thtern Kentucky 46 • 7-12, 3 Player GARNETT, Jordan BILLUPS, Jalen WHITE, Tyler HOLLAND II, Lavone MURRAY, Cole GILLIS, Brennan GIESLER, Jake ROSENWINKEL, Matt	2n -5 f g g	d hall: 6 HL Total <u>FG-FGA</u> 0-4 7-15 1-8 4-9 0-1 0-1 0-1 0-1 0-1	3-Ptr FG-FGA 0-0 0-0 1-7 2-3 0-1 0-1 0-0 0-1	7% Ga FT-FTA 3-4 3-3 1-2 0-1 0-0 2-2 0-0 0-0 0-0	Ret Off 0 4 0 0 0 1 1 1 0	8-23 00un Def 3 4 2 0 4 0 4 0 1 0	7 ts Tot 3 8 2 0 4 1 2 0	PF 2 1 1 3 2 1 2 1 2	3 17 4 10 0 2 0 0	0 1 2 2 1 1 0 0	1 4 2 2 0 1 0 0	0 1 0 1 0 0 0 0 0	Sti 1 1 0 1 0 0 0 0	5,1 19 25 31 26 22 9 10 12
No 11 21 13 20 22	FT % tat Hait 12-14 85.7% ththern Kentucky 46 • 7-12, 3 Player GARNETT, Jordan BILLUPS, Jalen WHITE, Tyler HOLLAND II, Lawone MURRAY, Cole GILLS, Brennan GIESLER, Jake ROSENWINKEL, Matt JOHNSON, Todd	2n -5 f g g	d hall: 6 HL Total FG-FGA 0-4 7-15 1-8 4-9 0-1 0-1 0-1 0-1 0-1 0-1 0-0	3-Ptr FG-FGA 0-0 0-0 1-7 2-3 0-1 0-1 0-0 0-1 0-0 0-1 0-0	7% Ga FT-FTA 3-4 3-3 1-2 0-1 0-0 2-2 0-0 0-0 0-0 0-0	Ret Off 0 4 0 0 1 1 0 0 0	8-23 Douni Def 3 4 2 0 4 2 0 4 0 1 0 0 1 0 0	7 ds Tot 3 8 2 0 4 1 2 0 0 0 0	PF 2 1 1 3 2 1 2 1 2 1 1 2	3 17 4 10 0 2 0 0 0	0 1 2 1 1 0 0 0	1 4 2 0 1 0 1 0 1	0 1 0 1 0 0 0 0 0 0	Stl 1 1 0 1 0 0 0 0	5,1 Min 19 25 31 26 22 9 10 12 9
No 11 21 13 20 22 23 34	FT % tas Hait: 12-14 85.7% them: Kentucky 46 • 7-12, 3 Player GARNETT Jordan BILLUPS, Jalen WHITE, Tyler HOLLAND II, Lavone MURRAY, Cole GILLIS, Brennan GIEJLER, Jake GILLIS, Rennan GIEJLER, Jake NOSENWINKEL, Matt JOHNSON, Todd MCDONALD, Drew	2n -5 f g g	d half: 6 HL Total FG-FGA 0-4 7-15 1-8 4-9 0-1 0-1 0-1 0-1 0-1 0-1 0-1 0-1 0-1 0-2-9	3-Ptr FG-FGA 0-0 0-0 1-7 2-3 0-1 0-1 0-0 0-1 0-0 0-0 0-0	FT-FTA 3-4 3-3 1-2 0-1 0-0 2-2 0-0 0-0 0-0 0-0 3-4	ne: 1 Reb Off 0 4 0 0 1 1 0 0 3	8-23 Def 3 4 2 0 4 0 1 0 0 3 3	7 Tot 3 8 2 0 4 1 2 0 0 6	PF 2 1 1 3 2 1 2 1 2 1 1 2 1 1 1	3 17 4 10 0 2 0 0 0 7	0 1 2 1 1 0 0 0 2	1 4 2 0 1 0 1 0 1 3	0 1 0 1 0 0 0 0 0 0 0 0	Sti 1 0 0 0 0 1 0	5,1 Min 19 25 31 26 22 9 10 12 9 26
No 11 13 13 13 13 13 13 14	FT % tas half: 12-14 85.7% them Kentucky 46 • 7-12, 3 Player GARNETT, Jordan BILLUPS, Jalen WHITE, Tyler HOLLAND II, Lavone MURRAY, Cole GILLIS, Brennan GIESLER, Jake ROSENWINKEL, Matt JOHNSON, Dean	2n -5 f g g	d hall: 6 HL Total FG-FGA 0-4 7-15 1-8 4-9 0-1 0-1 0-1 0-1 0-1 0-1 0-0	3-Ptr FG-FGA 0-0 0-0 1-7 2-3 0-1 0-1 0-0 0-1 0-0 0-1 0-0	7% Ga FT-FTA 3-4 3-3 1-2 0-1 0-0 2-2 0-0 0-0 0-0 0-0	Reb Off 0 4 0 0 0 1 1 1 0 0 3 0 0	8-23 Def 3 4 2 0 4 0 1 0 0 1 0 0 3 1	7 ds Tot 3 8 2 0 4 1 2 0 0 4 1 2 0 0 1	PF 2 1 1 3 2 1 2 1 2 1 1 2	3 17 4 10 0 2 0 0 0	0 1 2 1 1 0 0 0	1 4 2 0 1 0 1 0 1 3 0	0 1 0 1 0 0 0 0 0 0	Stl 1 1 0 1 0 0 0 0	5,1 Min 19 25 31 26 22 9 10 12 9
No 11 13 13 13 13 13 13 14	FT % Ist Halt 12-14 85.7% them Kentucky 46 • 7-12, 3 Player GARNETT, Jordan BLLUPS, Jalan WHTE, Tyler WURRAY, Cole GILUS, Brennan GIESLER, Jake ROSENWINKEL, Matt JOHNSON, Todd MCDONALD, Drew DANOS, Dean Team	2n -5 f g g	d half: 6 HL Total FG-FGA 0-4 7-15 1-8 4-9 0-1 0-1 0-1 0-1 0-1 0-1 0-1 0-1	3-Ptr FG-FGA 0-0 0-0 1-7 2-3 0-1 0-1 0-0 0-1 0-0 0-1 0-0 0-1 0-0 0-1 0-0 0-1 0-0 0-1 0-0 0-1 0-1	FT-FTA 3-4 3-3 1-2 0-1 0-0 2-2 0-0 0-0 0-0 3-4 0-0	ne: 1 Reb Off 0 4 0 0 0 1 1 0 0 3 0 0 0 0 0 0 0 0 0 0 0 0 0	8-23 Douni Def 3 4 2 0 4 0 4 0 1 0 0 3 1 0 0 3 1 0	7 ts Tot 3 8 2 0 4 1 2 0 6 1 0	PF 2 1 1 3 2 1 1 2 1 1 1 2 1 1 2	3 17 4 10 0 2 0 0 0 7 3	0 1 2 2 1 1 0 0 0 2 0	1 4 2 0 1 0 0 1 3 0 1 3 0	0 1 0 1 0 0 0 0 0 0 0 0	Stl 1 1 0 0 0 0 0 0 0 0 0	5.1 Min 19 25 31 26 22 9 10 12 9 26 11
No 11 13 13 13 13 13 13 14	FT % tas half: 12-14 85.7% them Kentucky 46 • 7-12, 3 Player GARNETT, Jordan BILLUPS, Jalen WHITE, Tyler HOLLAND II, Lavone MURRAY, Cole GILLIS, Brennan GIESLER, Jake ROSENWINKEL, Matt JOHNSON, Dean	2n -5 f g g	d half: 6 HL Total FG-FGA 0-4 7-15 1-8 4-9 0-1 0-1 0-1 0-1 0-1 0-1 0-1 0-1 0-1 0-2-9	3-Ptr FG-FGA 0-0 0-0 1-7 2-3 0-1 0-1 0-0 0-1 0-0 0-0 0-0	FT-FTA 3-4 3-3 1-2 0-1 0-0 2-2 0-0 0-0 0-0 0-0 3-4	Reb Off 0 4 0 0 0 1 1 1 0 0 3 0 0	8-23 Def 3 4 2 0 4 0 1 0 0 1 0 0 3 1	7 ds Tot 3 8 2 0 4 1 2 0 0 4 1 2 0 0 1	PF 2 1 1 3 2 1 2 1 2 1 1 2 1 1 1	3 17 4 10 0 2 0 0 0 7	0 1 2 1 1 0 0 0 2	1 4 2 0 1 0 1 0 1 3 0	0 1 0 1 0 0 0 0 0 0 0 0	Sti 1 0 0 0 0 1 0	5.1 Min 19 25 31 26 22 9 10 12 9 26 11
No 11 13 13 13 14 14 14 13 13 14 14 14 13 13 14 14 14 14 14 14 14 14 14 14	FT % trained: 12-14 85.7% (tham Kantucky 46 - 7.12, 3 Pager GARNETT, Jordan BULUPS, Jakan WHTE, Tyler HOLLAND II, Lawone MURRAY, Cole GILLIS, Brennan GIESLER, Jake OLLNS, Diewe MURRAY, Cole GILLIS, Brennan GIESLER, Jake OLNS, Dobe MURRAY, Cole GILLIS, Brennan GIESLER, Jake OLNS, Dobe Taaan Taaan Toala C0 % trainet 93.1 22.9%	2n f f g g g 2n 2n 2n	d half: 6 HL Total FG-FGA 0-4 7-15 1-8 4-9 0-1 0-1 0-1 0-1 0-1 0-1 0-1 0-1	3-Ptr FG-FGA 0-0 0-0 1-7 2-3 0-1 0-1 0-1 0-0 0-1 0-0 0-1 4-15 -20 30. -4 25 30. -4 25 30. -4 25 30. -2 -2 -2 -2 -2 -2 -2 -2 -2 -2	FT-FTA 3-4 3-3 1-2 0-1 0-0 2-2 0-0 3-4 0-0 3-4 0-0 3-4 0-0 3-4 0-0 3-4 0-0 3-4 0-0 3-4 0-0 3-4 0-0 3-4 0-0 3-4 0-0 3-4 0-0 3-4 0-0 3-4 0-0 3-4 0-0 3-6 3-76	Ret Off 0 4 0 0 1 1 1 0 0 3 0 0 9 9 me: 1	8-23 Def 3 4 2 0 4 0 4 0 1 0 3 1 0 3 1 0 1 0 3 1 0 1 0 1 0 3 1 0 1 0 1 0 1 0 1 0 1 0 1 0 1 0 1 0 1 0 0 0 1 0 0 0 0 0 0 0 0 0 0 0 0 0	7 ds Tot 3 8 2 0 4 1 2 0 6 1 0 27 2 2 2	PF 2 1 1 3 2 1 1 2 1 1 1 2 1 1 2	3 17 4 10 0 2 0 0 0 7 3	0 1 2 2 1 1 0 0 0 0 0 2 0	1 4 2 0 1 0 0 1 3 0 1 3 0	0 1 0 1 0 0 0 0 0 0 0 0	Sti 1 1 0 0 0 0 0 1 0 4	5,1 Mir 19 25 31 26 22 9 10 12 9 20 11 200 Deadb
No 10 11 13 13 13 20 22 23 34 44 3 0ffic ect	FT % Is the 12-14 85.7% (3) them Kentucky 46 - 7.12, 3 Player GARNETT, Jordan BILLUFS, Jalan WHITE, Tyler HOLLAND II, Lawone MURRAY, Cole GILLS, Brennan GESLER, Jalae GILLS, Brennan GESLER, Jalae GESLER, Jalae OHNOS, Dean Team Totals Totals Totals Totals Totals Totals Totals Totals Totals Totals Totals Totals Totals Totals Totals Totals Totals Totals Totals Totals Totals Totals Totals Totals Totals Totals Totals Totals Totals Totals Totals Totals Totals Totals Totals Totals Totals Totals Totals Totals Totals Totals Totals Totals Totals Totals Totals Totals Totals Totals Totals Totals Totals Totals Totals Totals Totals Totals Totals Totals Totals Totals Totals Totals Totals Totals Totals Totals Totals Totals Totals Totals Totals Totals Totals Totals Totals Totals Totals Totals Totals Totals Totals Totals Totals Totals Totals Totals Totals Totals Totals Totals Totals Totals Totals Totals Totals Totals Totals Totals Totals Totals Totals Totals Totals Totals Totals Totals Totals Totals Totals Totals Totals Totals Totals Totals Totals Totals Totals Totals Totals Totals Totals Totals Totals Totals Totals Totals Totals Totals Totals Totals Totals Totals Totals Totals Totals Totals Totals Totals Totals Totals Totals Totals Totals Totals Totals Totals Totals Totals Totals Totals Totals Totals Totals Totals Totals Totals Totals Totals Totals Totals Totals Totals Totals Totals Totals Totals Totals Totals Totals Totals Totals Totals Totals Totals Totals Totals Totals Totals Totals Totals Totals Totals Totals Totals Totals Totals Totals Totals Totals Totals Totals Totals Totals Totals Totals Totals Totals Totals Totals Totals Totals Totals Totals Totals Totals Totals Totals Totals Totals Totals Totals Totals Totals Totals Totals Totals Totals Totals Totals Totals Total Totals Totals Total	2n -5 f g g g 2n 2n 2n 2n	d half: 6 HL Total FG-FGA 0-4 7-15 1-8 4-9 0-1 0-1 0-1 0-1 0-1 0-1 0-1 0-1	3-Ptr FG-FGA 0-0 0-0 1-7 2-3 0-1 0-1 0-1 0-1 0-1 0-0 0-0 1-2 4-15 -20 30.0 -4 255 -13 84.0 haley None.	FT-FTA 3-4 3-3 1-2 0-1 0-0 2-2 0-0 3-4 0-0 3-4 0-0 3-4 0-0 3-4 0-0 3-4 0-0 3-4 0-0 3-4 0-0 3-4 0-0 3-4 0-0 3-4 0-0 3-4 0-0 3-4 0-0 3-4 0-0 3-4 0-0 3-6 3-76	Ret Off 0 4 0 0 0 0 1 1 1 0 0 0 0 0 9 9 me: 1	8-23 Def 3 4 2 0 4 0 4 0 1 0 3 1 0 3 1 0 1 0 3 1 0 1 0 1 0 3 1 0 1 0 1 0 1 0 1 0 1 0 1 0 1 0 1 0 1 0 0 0 1 0 0 0 0 0 0 0 0 0 0 0 0 0	7 ds Tot 3 8 2 0 4 1 2 0 6 1 0 27 2 2 2	B.3% PF 2 1 1 3 2 1 1 2 1 1 2 1 1 1 2 1 1 1 2 1 1 1 2 1 1 1 2 1 1 1 2 1 1 1 2 1 1 1 2 1 1 1 2 1 1 1 1 2 1 1 1 1 1 2 1 1 1 1 1 1 1 1 1 1 1 1 1 1 1 1 1 1 1 1	3 17 4 10 0 2 0 0 0 0 7 3 46	0 1 2 2 1 1 1 0 0 0 2 0 9	1 4 2 0 1 0 0 1 3 0 1 3 0	0 1 0 0 1 0 0 0 0 0 0 0 2	Sti 1 0 0 0 0 0 1 0 0 4	5.1 Min 19 25 31 26 22 9 10 12 9 26 11 200 Deadba
No 10 11 13 13 13 13 13 20 22 23 34 44 3 0ffic rech the Sco	FT % 1st half 12-14 85.7% them Kentucky 46 - 7-12, 3 Player GARNETT, Jordan BILLUPS, Jalan WHTE, Tyler HOLLAND II, furvine HOLLAND II, furvine MOLLUS, Brean GIESLER, Jake ROSENWINKEL, Matt JOHNSON, Todd MCDONALD, Drew DANOS, Dean Team Totals C5 1st half - 31 22.9% C5 1st half - 31 22.9% c5 1st half - 31 23.9% ata: JaSpectoka, Glem Maylogo ata: JaSpectoka, Glem Maylogo ata: JaSpectoka, Glem Maylogo ata: JaSpectoka, Glem Maylogo Start JaSpectoka,	2n -5 f f g g g 2n 2n 2n 2n 2n 2n	HL Total FG-FGA 0-4 7-15 1-8 0-1 0-1 0-1 0-1 0-1 0-1 0-1 0-1 0-1 0-1 0-1 0-1 0-1 0-1 0-1 0-1 0-1 0-1 0-1 0-1 0-1 0-1 0-1 0-1 0-1 0-1 0-1 0-1 0-1 0-1 0-1 0-1 0-1 0-1 0-1 0-1 0-1 0-1 0-1 0-1 0-1 0-1 0-1 0-1 0-1	3-Ptr FG-FGA 0-0 0-0 1-7 2-3 0-1 0-1 0-0 0-1 0-0 0-1 0-0 0-1 1-2 4-15 -20 30.0 -4 25. -13 84.J haley	FT-FTA 3-4 3-3 1-2 0-1 0-0 2-2 0-0 3-4 0-0 3-4 0-0 3-4 0-0 3-4 0-0 3-4 0-0 3-4 0-0 3-4 0-0 3-4 0-0 3-4 0-0 3-4 0-0 3-4 0-0 3-4 0-0 3-4 0-0 3-4 0-0 3-6 3-76	Ret Off 0 4 0 0 0 0 1 1 1 0 0 0 0 0 9 9 me: 1	8-23 Def 3 4 2 0 4 0 4 0 1 0 3 1 0 3 1 0 1 0 3 1 0 1 0 1 0 3 1 0 1 0 1 0 1 0 1 0 1 0 1 0 1 0 1 0 1 0 0 0 1 0 0 0 0 0 0 0 0 0 0 0 0 0	7 ds Tot 3 8 2 0 4 1 2 0 6 1 0 27 7	B.3% PF 2 1 1 3 2 1 1 2 1 1 2 1 1 1 2 1 1 1 2 1 1 1 2 1 1 1 2 1 1 1 2 1 1 1 2 1 1 1 2 1 1 1 2 1 1 1 1 2 1 1 1 1 1 2 1 1 1 1 1 1 1 1 1 1 1 1 1 1 1 1 1 1 1 1	3 17 4 10 0 2 0 0 0 7 3	0 1 2 2 1 1 0 0 0 2 0 9	1 4 2 0 1 0 0 1 3 0 1 3 0	0 1 0 0 1 0 0 0 0 0 0 0 0 2	Sti 1 1 0 0 0 0 1 0 0 0 4 F	Min 19 25 31 26 22 9 10 12 9 26 11 200 Deadba

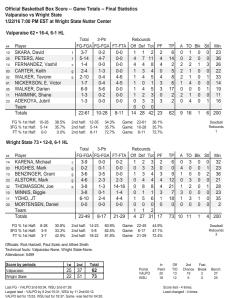
Game #19 Monday, Jan. 18, 2016 Valpo 96, Youngstown State 65



Game #22 Thursday, Jan. 28, 2016 Valpo 77, Cleveland State 52

Official Basketball Box Score – Game Totals – Final Statistics Cleveland State vs Valparaiso 01/28/16 7:00 p.m. at Valparaiso, Ind. (ARC) Cleveland State 52 • 7-15 (2-7) TP A TO BIK ## Player 05 BLOUNT, Jikri 05 BLOUNT, Jikri 05 BLOUNT, Jikri 05 EDVIARDS, Rob 06 CARPENTER, Kenny 11 HALES, Tarrell 05 SLOAN, Derek 13 JANSSEN, Jonathan 14 HASBARGEN, Tim 14 MAXWELL, Netson 25 SCALES, Asron 20LO, Vinny Taem 17 24 34 32 17 13 3 17 14 6 8 15 Team Totals 200 FG % 1st Half: 8-22 36.4% 2nd half: 10-22 45.5% Game: 18-44 40.9% 3FG % 1st Half: 1-4 25.0% 2nd half: 2-6 33.3% Game: 3-10 30.0% FT % 1st Half: 6-9 66.7% 2nd half: 7-14 50.0% Game: 13-25.5% Deadball Rebounds Valparaiso 77 • 18-4 (8-1) Total 3-Pr Rebounds FG-FGA/FG-FGA FT-FTA Off Deff Tag 3 1 FA7 14.4 1.2 3 0.3 1 FA7 14.4 0.2 2 4.6 1 FA8 0.2 2 4.6 5 0 FA8 0.1 0.2 2 4.6 5 0 FA8 0.2 0.0 0.2 2 6 1.0 1 2 FA8 0.1 0.4 0.0 0.0 0.0 0 0 0 0 0 0 0 0 0 0 0 0 0 0 0 0 0 0 0 0 0 0 0 0 Player SKARA, David PETERS, Alec PETERS, Alec CARTER, Keith WALKER, Tevonn NICKERSON, E. Victor JOSEPH, Max WALF TP 10 18 8 7 Min 20 29 26 24 16 14 5 2 5 0 0 1 3 0 1 0 0 5 0 7 1 0 1 1 1 3 3 0 0 1 0 3 1 0 0 3 0 1 7 10 2 7 2 7 2 0 1 1 0 1 0 WILKERSON, E. Vic JOSEPH, Max WALKER, Darien HAMMINK, Shane WILLIAMS, Lexus DAVIDSON, Nick ADEKOYA, Jubril LEVINGSTON SIMC Team Team 200 FG % 1st Half: 14-30 46.7% 2nd half: 15-28 53.6% 3FG % 1st Half: 6-13 46.2% 2nd half: 5-11 45.5% FT % 1st Half: 2-6 33.3% 2nd half: 6-8 75.0% Game: 29-58 50.0% Game: 11-24 45.8% Game: 8-14 57.1% ials: Joe DeRosa, William Jacobson, Larry Martin mical fouls: Cleveland State-None. Valparaiso-None. rdance: 2313 1st 2nd Total 23 29 52 36 41 77 Score by periods In Off 2nd Fast Points Paint T/O Chance Break Bench CSU 22 6 3 2 16 VALPO 36 12 20 6 31 Last FG - CSU 2nd-06:40, VALPO 2nd-01:42. Largest lead - CSU by 2 1st-19:24, VALPO by 27 2nd-01:21. CSU led for 00:53. VALPO led for 37:34. Game was tied for 01:31. Score tied - 1 time. Lead changed - 1 time

Game #20 Friday, Jan. 22, 2016 Wright State 73, Valpo 62



2015-2016 Valparaiso Men's Basketball Valparaiso Combined Team Statistics (as of Jan 29, 2016) All games

	RECOF	RD:			ov	'ERAI	_L	н	OME		А	WAY			NEU	TRA	L	_				
	ALL GA	AMES				18-4			10-0			8-4			0	-0						
	CONFE	-				8-1			4-0			4-1			-	-0						
	NON-C	ONFE	RENC	E		10-3			6-0			4-3			0	-0						
					Total		3-Poii	nt	F-Thro	w		Rebou	inds									
##	Player	qp-qs	min	avq	fq-fqa	fg%	3fg-fga	3fg%	ft-fta	ft%	off	def	tot	avg	pf	dq	а	to	blk	stl	pts	avg
25	PETERS, Alec	22-22	665		122-247	.494	<u> </u>	.462	77-90	.856	51	122	173	7.9	48	0	25	34			376	17.1
02	WALKER, Tevonn	18-18			69-164	.421	21-59	.356	38-51	.745	17	50	67	3.7	47	2	36	24		19	197	10.9
00	CARTER, Keith	21-21			63-159	.396	30-88	.341	35-58	.603	10	61	71	3.4	40	1	83	33	5	29	191	9.1
11	HAMMINK, Shane	20-0			62-114	.544	9-34	.265	36-48	.750	13	46	59	3.0	42	1	24	40		17	169	8.5
05	WALKER, Darien	21-12			58-153	.379	27-75	.360	22-27	.815	14	68	82	3.9	32	0	21	21	3	16	165	7.9
10	SKARA, David	17-9				.495	11-37	.297	25-35	.714	21	34	55	3.2	33	0	25	24	8	7	126	7.4
14	FERNANDEZ, Vashil	21-21			54-103	.524	0-0	.000	18-38	.474	65	100	165	7.9	65	3	11	26		13	126	6.0
23	ADEKOYA, Jubril	22-1			43-90	.478	6-9	.667	35-47	.745	25	66	91	4.1	42	0	13	28		13	127	5.8
23 01	NICKERSON, E. Victor			16.2		.300	5-27	.185	39-52	.750	8	37	45	2.5	35	0	18	33		11	92	5.1
22	DAVIDSON, Nick	10-0	70	7.0	6-16	.300	1-6	.167	11-12	.917	1	37	43	0.4	4	0	6	0	0	3	24	2.4
15	WILLIAMS, Lexus	10-0	83	8.3	9-27	.373	3-17	.176	3-5	.600	3	6	9	0.4	7	0	6	3	0	6	24	2.4
03	JOSEPH, Max	16-1	159	9.9	5-26	.192	2-12	.167	11-18	.611	7	15	22	1.4	16	0	16	8	0	10	23	1.4
30	LEVINGSTON SIMON,		36	4.5	3-20 4-6	.667	0-0	.000	0-0	.000	4	6	10	1.4	10	1	10	1	0	0	23	1.4
30	Team	0-0	50	4.5	4-0	.007	0-0	.000	0-0	.000	33	39	72	1.5	10		1	5	0	0	0	1.0
	Total	22	4400		564-1276	112	170-483	252	350-481	.728	272	653		42.0	421	8	285	280	01	162	1648	74.9
	Opponents	22	4400		451-1211		129-409		280-428	.654	189	510	699		443	0	205	300				59.6
	Opponents	22	4400		401-1211	.372	129-409	.515	200-420	.004	107	510	099	31.0	443	-	221	300	02	120	1311	39.0
TE	AM STATISTICS		VAL	PO	OP	P			Date	0	ppone	ent							Scor	e		Att.
	ORING		1	648	131				11/13/15		FW						W		78-6			117
	oints per game			4.9	59	.6			11/15/15	IC	NA						W		83-5	8	2	769
	coring margin			5.3		-			11/17/15	at	Rhod	e Islar	nd				W		58-5			881
	LD GOALS-ATT		564-12		451-121				11/18/15		KOK						W		78-4			340
	eld goal pct POINT FG-ATT		ہ. 170-	442 402	.37 129-40				11/19/15		RINIT		RISTIA	N			W		89-4			422
	point FG pct			483 352	.31				11-22-15		Oreg		+ a				L		67-7			752
	pt FG made per game			7.7		.9			11/24/15 11/28/15		Orego Ball S		ite				w		63-5 66-6			235 447
	EE THROWS-ATT		350-4		280-42				12/03/15		ELMO						L		61-5			447 379
	ree throw pct			728	.65				12/09/15		India		te				Ŵ		69-6			621
	Throws made per game		1	5. 9	12	.7			12/11/15		Chica						w		71-5			733
RE	BOUNDS		(925	69	99			12/19/15		ISSOI						W		74-4			458
	ebounds per game			2.0	31	.8			12/28/15		Belm						L		81-8			024
	ebounding margin			0.3		-		*	01/02/16	U	IC						W		75-4	7		773
	SISTS			285	22			*	01/08/16	at	Oakla	nd					W		84-6	7	4	110

Score by Periods	1st	2nd	Totals
Valparaiso	797	851	1648
Opponents	569	742	1311

13.0

280

12.7

+0.9

1.0

162

7.4

91

4.1

-

30129

10-3013

10.3

300

13.6

-

0.8

120

5.5

82

3.7

0-0

41597

12-3466

Assists per game

Turnover margin

Steals per game

Blocks per game

Home games-Avg/Game

Neutral site-Avg/Game

ATTENDANČE

Turnovers per game

Assist/turnover ratio

TURNOVERŠ

STEALS

BLOCKS

* - Conference game

* 01/16/16

* 01/18/16

* 1/22/16

* 01/24/16

* 01/28/16

01/10/16

01/14/16

*

*

MILWAUKEE

GREEN BAY

at Wright State

at Youngstown State

at Northern Kentucky

CLEVELAND STATE

at Detroit

92-74

68-56

85-70

96-65

62-73

71-46

77-52

W

W

W

W

L

W

W

1513

2619

4939

1703

5499

2079

2313

2015-2016 Valparaiso Men's Basketball Valparaiso Combined Team Statistics (as of Jan 29, 2016) Conference games

	RECOF	RD:			٥V	/ERAL	L.	Н	OME		Α	WAY			NEU	TRA	L	_				
	ALL GA	MES				8-1			4-0			4-1			0	-0						
	CONFE	-				8-1			4-0			4-1			-	-0						
	NON-C	ONFE	RENC	E		0-0			0-0			0-0			0	-0						
					Total		3-Poi	nt	F-Thro	w		Rebou	nds									
##	Player	gp-gs	min	avg	fg-fga	fg%	3fg-fga	3fg%	ft-fta	ft%	off	def	tot	avg	pf	dq	а	to	blk	stl	pts	avg
25	PETERS, Alec	9-9	270	30.0	54-103	.524	23-48	.479	25-30	.833	26	55	81	9.0	20	0	11	14	3	6	156	17.3
05	WALKER, Darien	9-0	170	18.9	31-67	.463	16-32	.500	10-12	.833	7	27	34	3.8	18	0	10	5	1	6	88	9.8
02	WALKER, Tevonn	9-9	217	24.1	28-86	.326	9-32	.281	20-26	.769	13	31	44	4.9	24	1	23	14	0	10	85	9.4
00	CARTER, Keith	9-9	236	26.2	24-59	.407	12-36	.333	19-29	.655	2	26	28	3.1	12	1	35	15	3	8	79	8.8
11	HAMMINK, Shane	9-0	151	16.8	26-44	.591	3-12	.250	17-20	.850	7	17	24	2.7	15	0	10	17	2	4	72	8.0
10	SKARA, David	9-9	204	22.7	25-53	.472	4-19	.211	14-20	.700	15	13	28	3.1	14	0	16	15	2	2	68	7.6
14	FERNANDEZ, Vashil	9-9	227	25.2	28-48	.583	0-0	.000	10-17	.588	41	50	91	10.1	29	1	5	12	29	4	66	7.3
23	ADEKOYA, Jubril	9-0	168	18.7	17-38	.447	3-5	.600	13-18	.722	10	28	38	4.2	18	0	6	15	4	8	50	5.6
01	NICKERSON, E. Victor	8-0	88	11.0	6-25	.240	1-10	.100	13-17	.765	2	7	9	1.1	15	0	6	13	2	3	26	3.3
22	DAVIDSON, Nick	4-0	15	3.8	1-2	.500	1-2	.500	4-4	1.000	0	0	0	0.0	0	0	0	0	0	0	7	1.8
15	WILLIAMS, Lexus	4-0	19	4.8	2-6	.333	0-3	.000	1-2	.500	1	3	4	1.0	5	0	0	1	0	0	5	1.3
03	JOSEPH, Max	6-0	25	4.2	1-4	.250	0-1	.000	4-6	.667	2	1	3	0.5	3	0	2	1	0	3	6	1.0
30	LEVINGSTON SIMON,	4-0	10	2.5	1-1	1.000	0-0	.000	0-0	.000	0	1	1	0.3	2	0	0	0	0	0	2	0.5
	Team										11	17	28					3				
	Total	9	1800		244-536	.455	72-200	.360	150-201	.746	137	276	413	45.9	175	3	124	125	46	54	710	78.9
	Opponents	9	1800		188-512	.367	54-157	.344	120-183	.656	78	181	259	28.8	189	-	84	109	24	43	550	61.1

TEAM STATISTICS			VALPO	OPP
SCORING			710	550
Points per game			78.9	61.1
Scoring margin			+17.8	-
FIELD GOALS-ATT			244-536	188-512
Field goal pct			.455	.367
3 POINT FG-ATT			72-200	54-157
3-point FG pct			.360	.344
3-pt FG made per game			8.0	6.0
FREE THROWS-ATT			150-201	120-183
Free throw pct			.746	.656
F-Throws made per game	9		16.7	13.3
REBOUNDS			413	259
Rebounds per game			45.9	28.8
Rebounding margin			+17.1	-
ASSISTS			124	84
Assists per game			13.8	9.3
TURNOVERS			125	109
Turnovers per game			13.9	12.1
Turnover margin			-1.8	-
Assist/turnover ratio			1.0	0.8
STEALS			54	43
Steals per game			6.0	4.8
BLOCKS			46	24
Blocks per game			5.1	2.7
ATTENDANČE			13644	14904
Home games-Avg/Game			4-3411	5-2981
Neutral site-Avg/Game			-	0-0
	1st	2nd	Totals	
	342	368	710	
Opponents 2	236	314	550	

_	Date	Opponent		Score	Att.
*	01/02/16	UIC	W	75-47	3773
*	01/08/16	at Oakland	W	84-67	4110
*	01/10/16	at Detroit	W	92-74	1513
*	01/14/16	MILWAUKEE	W	68-56	2619
*	01/16/16	GREEN BAY	W	85-70	4939
*	01/18/16	at Youngstown State	W	96-65	1703
*	1/22/16	at Wright State	L	62-73	5499
*	01/24/16	at Northern Kentucky	W	71-46	2079
*	01/28/16	CLEVELAND STATE	W	77-52	2313

* - Conference game

2015-2016 Valparaiso Men's Basketball Valparaiso Team Game-by-Game (as of Jan 29, 2016) All games

TEAM STATISTICS

				ı																
				Total		3-Point	ers	Free thre	ows		Rebou	nds								
Opponent	Date	Score		fg-fga	pct	3fg-fga	pct	ft-fta	pct	off	def	tot	avg	pf	а	t/o	blk	stl	pts	avg
IPFW	11/13/15	78-64	W	24-50	.480	5-16	.313	25-38	.658	11	28	39	39.0	15	13	12	4	10	78	78.0
IONA	11/15/15	83-58	W	23-54	.426	9-22	.409	28-36	.778	9	33	42	40.5	20	15	16	9	8	83	80.5
at Rhode Island	11/17/15	58-55	W	22-54	.407	3-11	.273	11-13	.846	9	32	41	40.7	19	6	17	4	8	58	73.0
IU KOKOMO	11/18/15	78-40	W	28-55	.509	7-21	.333	15-23	.652	9	32	41	40.8	15	17	7	1	10	78	74.2
TRINITY CHRISTIAN	11/19/15	89-42	W	34-62	.548	4-21	.190	17-23	.739	14	36	50	42.6	16	18	9	2	9	89	77.2
at Oregon	11-22-15	67-73	L	26-60	.433	10-32	.313	5-6	.833	10	21	31	40.7	21	12	16	5	6	67	75.5
at Oregon State	11/24/15	63-57	W	21-51	.412	4-16	.250	17-23	.739	10	30	40	40.6	20	8	13	3	8	63	73.7
at Ball State	11/28/15	66-69	L	23-57	.404	7-20	.350	13-21	.619	9	23	32	39.5	22	14	7	1	5	66	72.8
BELMONT	12/03/15	61-57	W	23-65	.354	6-25	.240	9-12	.750	12	26	38	39.3	20	8	10	2	6	61	71.4
at Indiana State	12/09/15	69-63	W	19-49	.388	8-21	.381	23-32	.719	8	31	39	39.3	19	8	11	3	9	69	71.2
at Chicago State	12/11/15	71-53	W	23-56	.411	14-27	.519	11-15	.733	8	27	35	38.9	16	18	13	4	12	71	71.2
MISSOURI STATE	12/19/15	74-45	W	27-67	.403	12-29	.414	8-11	.727	17	31	48	39.7	18	15	12	3	9	74	71.4
at Belmont	12/28/15	81-85	L	27-60	.450	9-22	.409	18-27	.667	9	27	36	39.4	25	9	12	4	8	81	72.2
UIC	01/02/16	75-47	W	25-54	.463	8-17	.471	17-24	.708	10	33	43	39.6	16	12	14	9	9	75	72.4
at Oakland	01/08/16	84-67	W	28-57	.491	9-20	.450	19-24	.792	14	35	49	40.3	18	18	17	6	3	84	73.1
at Detroit	01/10/16	92-74	W	28-65	.431	7-28	.250	29-33	.879	15	30	45	40.6	23	14	10	5	4	92	74.3
MILWAUKEE	01/14/16	68-56	W	28-56	.500	5-16	.313	7-17	.412	18	29	47	40.9	16	9	14	4	6	68	73.9
GREEN BAY	01/16/16	85-70	W	27-56	.482	5-18	.278	26-36	.722	14	38	52	41.6	23	15	19	7	6	85	74.6
at Youngstown State	01/18/16	96-65	W	34-72	.472	10-27	.370	18-19	.947	21	30	51	42.1	20	14	9	3	7	96	75.7
at Wright State	1/22/16	62-73	L	22-61	.361	10-28	.357	8-11	.727	14	28	42	42.0	23	9	16	1	6	62	75.0
at Northern Kentucky	01/24/16	71-46	W	23-57	.404	7-22	.318	18-23	.783	15	28	43	42.1	17	14	12	5	7	71	74.8
CLEVELAND STATE	01/28/16	77-52	W	29-58	.500	11-24	.458	8-14	.571	16	25	41	42.0	19	19	14	6	6	77	74.9
Valparaiso		1648		564-1276	.442	170-483	.352	350-481	.728	272	653	925	42.0	421	285	280	91	162	1648	74.9
Opponents		1311		451-1211	.372	129-409	.315	280-428	.654	189	510	699	31.8	443	227	300	82	120	1311	59.6

Games played: 22 Points/game: 74.9 FG Pct: 44.2 3FG Pct: 35.2 FT Pct: 72.8 Rebounds/game: 42.0 Assists/game: 13.0 Turnovers/game: 12.7 Assist/turnover ratio: 1.0 Steals/game: 7.4 Blocks/game: 4.1

2015-2016 Valparaiso Men's Basketball Valparaiso Points-Rebounds-Assists (as of Jan 29, 2016) All games

				00	01	02	03	05	10	11
Opponent	Date	Score		CARTER,KEI	NICKERSON,	WALKER, TEV	JOSEPH,MAX	WALKER,DAR	SKARA,DAVI	HAMMINK,SH
IPFW	11/13/15	78-64	W	10-1-4	DNP	8-1-1	0-2-2	0-2-1	14-7-3	10-3-0
IONA	11/15/15	83-58	W	11-4-5	10-2-0	17-0-3	2-5-5	4-1-1	2-1-0	16-7-0
at Rhode Island	11/17/15	58-55	W	12-5-2	0-4-0	12-5-2	0-2-0	2-9-0	DNP	2-3-1
Ι ΚΟΚΟΜΟ	11/18/15	78-40	W	DNP	4-9-1	5-0-0	6-7-5	DNP	DNP	DNP
TRINITY CHRISTIAN	11/19/15	89-42	W	5-5-3	5-3-2	10-3-2	9-1-0	20-10-1	DNP	DNP
at Oregon	11-22-15	67-73	L	8-7-2	0-0-0	14-3-2	0-0-1	11-4-1	DNP	10-3-4
at Oregon State	11/24/15	63-57	W	5-5-4	7-0-1	15-4-1	DNP	0-0-0	DNP	15-6-0
at Ball State	11/28/15	66-69	L	7-5-4	16-5-4	DNP	0-1-0	4-8-1	0-0-1	2-1-1
BELMONT	12/03/15	61-57	W	14-4-1	9-6-2	DNP	DNP	4-3-1	7-5-0	5-2-0
at Indiana State	12/09/15	69-63	W	7-0-2	15-7-1	DNP	0-0-0	12-3-0	12-1-1	4-3-2
at Chicago State	12/11/15	71-53	W	9-3-9	0-0-1	DNP	0-0-1	12-3-4	6-4-2	7-4-1
MISSOURI STATE	12/19/15	74-45	W	8-1-7	DNP	18-6-2	0-1-0	6-4-1	4-4-1	7-0-3
at Belmont	12/28/15	81-85	L	16-3-5	DNP	13-1-0	DNP	2-1-0	13-5-1	19-3-2
UIC	01/02/16	75-47	W	15-3-4	DNP	2-6-5	3-0-0	11-1-1	9-2-0	13-0-1
at Oakland	01/08/16	84-67	W	9-2-6	2-0-0	24-7-2	0-0-0	8-7-2	9-2-6	4-3-0
at Detroit	01/10/16	92-74	W	7-1-7	2-0-0	21-3-2	0-0-0	7-0-0	10-5-1	2-5-2
MILWAUKEE	01/14/16	68-56	W	5-3-1	0-0-0	11-6-3	DNP	6-3-1	8-3-1	9-4-0
GREEN BAY	01/16/16	85-70	W	8-2-4	4-1-1	2-3-2	DNP	10-9-2	9-1-0	12-3-1
at Youngstown State	01/18/16	96-65	W	7-2-2	8-4-0	4-9-3	2-1-2	18-3-1	4-6-3	6-2-0
at Wright State	1/22/16	62-73	L	5-4-2	6-1-1	8-5-2	DNP	17-5-0	6-2-0	2-3-2
at Northern Kentucky	01/24/16	71-46	W	16-6-2	4-3-1	10-4-3	0-0-0	4-2-2	3-4-3	14-2-1
CLEVELAND STATE	01/28/16	77-52	W	7-5-7	0-0-3	3-1-1	1-2-0	7-4-1	10-3-2	10-2-3

				14	15	22	23	25	30
Opponent	Date	Score		FERNANDEZ,	WILLIAMS,L	DAVIDSON,N	ADEKOYA,JU	PETERS,ALE	LEVINGSTON
IPFW	11/13/15	78-64	W	4-3-1	0-0-0	0-0-0	8-7-1	24-7-0	DNP
IONA	11/15/15	83-58	W	5-7-0	0-1-0	0-0-0	4-4-0	12-7-1	DNP
at Rhode Island	11/17/15	58-55	W	12-4-0	DNP	DNP	4-0-0	14-5-1	DNP
Ι ΚΟΚΟΜΟ	11/18/15	78-40	W	DNP	8-2-4	13-2-4	20-8-1	18-4-2	4-4-0
TRINITY CHRISTIAN	11/19/15	89-42	W	11-10-2	9-2-2	2-1-1	6-3-1	10-6-3	2-4-1
at Oregon	11-22-15	67-73	L	2-7-0	DNP	DNP	9-2-0	13-3-2	DNP
at Oregon State	11/24/15	63-57	W	4-4-1	DNP	DNP	6-4-0	11-12-1	DNP
at Ball State	11/28/15	66-69	L	7-3-0	DNP	DNP	2-3-2	28-5-1	DNP
BELMONT	12/03/15	61-57	W	2-8-1	DNP	DNP	3-3-0	17-5-3	DNP
at Indiana State	12/09/15	69-63	W	2-6-0	DNP	DNP	2-3-2	15-11-0	DNP
at Chicago State	12/11/15	71-53	W	5-7-0	0-0-0	0-0-0	6-6-0	26-7-0	0-0-0
MISSOURI STATE	12/19/15	74-45	W	4-7-0	2-0-0	2-1-1	4-6-0	19-10-0	0-1-0
at Belmont	12/28/15	81-85	L	2-8-1	DNP	DNP	3-4-0	13-10-0	DNP
UIC	01/02/16	75-47	W	6-13-0	1-0-0	0-0-0	3-5-1	12-9-0	0-0-0
at Oakland	01/08/16	84-67	W	9-12-1	DNP	DNP	4-4-0	15-11-1	DNP
at Detroit	01/10/16	92-74	W	0-7-0	DNP	DNP	4-8-0	39-14-2	DNP
MILWAUKEE	01/14/16	68-56	W	14-9-0	DNP	DNP	8-6-1	7-9-2	DNP
GREEN BAY	01/16/16	85-70	W	13-11-1	DNP	DNP	6-5-2	21-13-2	DNP
at Youngstown State	01/18/16	96-65	W	10-12-1	2-3-0	5-0-0	12-1-0	18-3-2	0-1-0
at Wright State	1/22/16	62-73	L	2-8-2	DNP	DNP	2-3-0	14-11-0	DNP
at Northern Kentucky	01/24/16	71-46	W	4-11-0	0-1-0	0-0-0	4-1-1	12-5-1	0-0-0
CLEVELAND STATE	01/28/16	77-52	W	8-8-0	2-0-0	2-0-0	7-5-1	18-6-1	2-0-0

2015-2016 Valparaiso Men's Basketball Valparaiso Game-by-Game Highs (as of Jan 29, 2016) All games

Opponent	Date	Score	Points	Rebounds	Assists	Steals	Blocked shots
IPFW	11/13/15	78-64	24-PETERS, Alec	7-ADEKOYA, Jubril PETERS, Alec SKARA, David	4-CARTER, Keith	3-CARTER, Keith	2-SKARA, David
IONA	11/15/15	83-58	17-WALKER, Tevonn	7-PETERS, Alec FERNANDEZ, Vashi HAMMINK, Shane	5-CARTER, Keith JOSEPH, Max	3-JOSEPH, Max PETERS, Alec	7-FERNANDEZ, Vas
at Rhode Island	11/17/15	58-55	14-PETERS, Alec	9-WALKER, Darien	2-WALKER, Tevonn CARTER, Keith	3-CARTER, Keith	2-FERNANDEZ, Vas
IU KOKOMO	11/18/15	78-40	20-ADEKOYA, Jubril	9-NICKERSON, E. Vi	5-JOSEPH, Max	4-WILLIAMS, Lexus	1-WALKER, Tevonn
TRINITY CHRISTIAN	11/19/15	89-42	20-WALKER, Darien	10-WALKER, Darien	3-CARTER, Keith	2-FERNANDEZ, Vas	1-CARTER, Keith
				FERNANDEZ, Vashi		DAVIDSON, Nick	FERNANDEZ, Vashi
at Oregon	11-22-15	67-73	14-WALKER, Tevonn	7-FERNANDEZ, Vas CARTER, Keith	4-HAMMINK, Shane	3-WALKER, Darien	4-FERNANDEZ, Vas
at Oregon State	11/24/15	63-57	15-HAMMINK, Shane WALKER, Tevonn	12-PETERS, Alec	4-CARTER, Keith	3-HAMMINK, Shane	2-FERNANDEZ, Vas
at Ball State	11/28/15	66-69	28-PETERS, Alec	8-WALKER, Darien	4-CARTER, Keith NICKERSON, E. Vic	2-NICKERSON, E. Vi CARTER, Keith	1-FERNANDEZ, Vas
BELMONT	12/03/15		17-PETERS, Alec	8-FERNANDEZ, Vas	3-PETERS, Alec		2-FERNANDEZ, Vas
at Indiana State	12/09/15	69-63	15-NICKERSON, E. V PETERS, Alec	11-PETERS, Alec	2-HAMMINK, Shane CARTER, Keith ADEKOYA, Jubril	2-CARTER, Keith NICKERSON, E. Vic PETERS, Alec	2-FERNANDEZ, Vas
at Chicago State	12/11/15	71-53	26-PETERS, Alec	7-FERNANDEZ, Vas PETERS, Alec	9-CARTER, Keith	4-CARTER, Keith	2-FERNANDEZ, Vas
MISSOURI STATE	12/19/15	74-45	19-PETERS, Alec	10-PETERS, Alec	7-CARTER, Keith	2-CARTER, Keith FERNANDEZ, Vashi WALKER, Tevonn	1-SKARA, David FERNANDEZ, Vashi WALKER, Darien
at Belmont	12/28/15	81-85	19-HAMMINK, Shane	10-PETERS, Alec	5-CARTER, Keith	3-CARTER, Keith	1-FERNANDEZ, Vas SKARA, David ADEKOYA, Jubril PETERS, Alec
UIC	01/02/16	75-47	15-CARTER, Keith	13-FERNANDEZ, Vas	5-WALKER, Tevonn	3-CARTER, Keith ADEKOYA, Jubril	6-FERNANDEZ, Vas
at Oakland	01/08/16			12-FERNANDEZ, Vas	6-CARTER, Keith SKARA, David	1-CARTER, Keith PETERS, Alec ADEKOYA, Jubril	3-FERNANDEZ, Vas
at Detroit	01/10/16		39-PETERS, Alec	14-PETERS, Alec	7-CARTER, Keith	2-CARTER, Keith	3-FERNANDEZ, Vas
MILWAUKEE	01/14/16	68-56	14-FERNANDEZ, Vas	9-FERNANDEZ, Vas PETERS, Alec	3-WALKER, Tevonn	2-WALKER, Darien WALKER, Tevonn	2-FERNANDEZ, Vas
GREEN BAY	01/16/16	85-70	21-PETERS, Alec	13-PETERS, Alec	4-CARTER, Keith	1-WALKER, Tevonn CARTER, Keith PETERS, Alec WALKER, Darien SKARA, David HAMMINK, Shane	5-FERNANDEZ, Vas
at Youngstown State	01/18/16	96-65	18-WALKER, Darien PETERS, Alec	12-FERNANDEZ, Vas	3-SKARA, David WALKER, Tevonn	3-WALKER, Tevonn	3-FERNANDEZ, Vas
at Wright State	1/22/16	62-73	17-WALKER, Darien	11-PETERS, Alec	2-WALKER, Tevonn FERNANDEZ, Vashi HAMMINK, Shane CARTER, Keith	3-FERNANDEZ, Vas	1-FERNANDEZ, Vas
at Northern Kentucky	01/24/16	71-46	16-CARTER, Keith	11-FERNANDEZ, Vas	3-SKARA, David WALKER, Tevonn	2-WALKER, Tevonn	2-ADEKOYA, Jubril
CLEVELAND STATE	01/28/16	77-52	18-PETERS, Alec	8-FERNANDEZ, Vas		1-NICKERSON, E. VI	5-FERNANDEZ, Vas

2015-2016 Valparaiso Men's Basketball Valparaiso Game-by-Game Highs (as of Jan 29, 2016) All games

Opponent	Date	Score Points	Rebounds	Assists	Steals	Blocked shots
					CARTER, Kei	th
					ADEKOYA, Ju	ıbril
					PETERS, Alec	2
					JOSEPH, Max	(
					HAMMINK, Sł	nane

Individual Career History

ADEKOYA, Jubril

			Total		3-Point		F-Throw	s		Rebo	ounds								Scori	ng
Season	gp-gs	min/avg	fg-fga	pct	fg-fga	pct	ft-fta	pct	off	def	tot	avg	pf	fo	ast	to	blk	stl	pts	avg
2013-14	34-24	650/19.1	73-136	.537	5-29	.172	45-73	.616	24	93	117	3.4	73	2	43	43	2	15	196	5.8
2014-15	32-4	633/19.8	56-117	.479	1-3	.333	38-68	.559	50	84	134	4.2	73	0	21	29	8	17	151	4.7
2015-16	22-1	407/18.5	43-90	.478	6-9	.667	35-47	.745	25	66	91	4.1	42	0	13	28	6	13	127	5.8
TOTAL	88-29	1690/19.2	172-343	.501	12-41	.293	118-188	.628	99	243	342	3.9	188	2	77	100	16	45	474	5.4

CARTER, Keith

			Total		3-Poin	t	F-Throw	s		Rebo	ounds								Scori	ng
Season	gp-gs	min/avg	fg-fga	pct	fg-fga	pct	ft-fta	pct	off	def	tot	avg	pf	fo	ast	to	blk	stl	pts	avg
2012-13*	3-0	39/13.0	3-4	.750	2-2	1.000	1-3	.333	0	3	3	1.0	3	0	3	1	0	1	9	3.0
2013-14	22-4	407/18.5	43-101	.426	18-45	.400	22-33	.667	3	36	39	1.8	47	1	51	37	3	23	126	5.7
2014-15	24-17	662/27.6	74-161	.460	32-86	.372	21-31	.677	12	72	84	3.5	48	2	89	43	6	30	201	8.4
2015-16	21-21	578/27.5	63-159	.396	30-88	.341	35-58	.603	10	61	71	3.4	40	1	83	33	5	29	191	9.1
TOTAL	67-42	1647/24.6	180-421	.428	80-219	.365	78-122	.639	25	169	194	2.9	135	4	223	113	14	82	518	7.7
All*	70-42	1686/24.1	183-425	.431	82-221	.371	79-125	.632	25	172	197	2.8	138	4	226	114	14	83	527	7.5

* Statistics from prior team/school

							DAVIDSO	N, Nicl	K											
			Total		3-Point F-Throws fg-fga pct ft-fta pct off						unds								Scorii	ng
Season	gp-gs	min/avg	fg-fga	pct	fg-fga	pct	ft-fta	pct	off	def	tot	avg	pf	fo	ast	to	blk	stl	pts	avg
2013-14	14-0	67/4.8	7-15	.467	2-5	.400	6-6	1.000	2	6	8	0.6	1	0	10	3	0	3	22	1.6
2014-15	15-1	94/6.3	8-22	.364	6-14	.429	6-6	1.000	3	5	8	0.5	3	0	6	6	0	3	28	1.9
2015-16	10-0	70/7.0	6-16	.375	1-6	.167	11-12	.917	1	3	4	0.4	4	0	6	0	0	3	24	2.4
TOTAL	39-1	231/5.9	21-53	.396	9-25	.360	23-24	.958	6	14	20	0.5	8	0	22	9	0	9	74	1.9

FERNANDEZ, Vashil

			Total		3-Point	:	F-Throw	s		Rebo	ounds								Scori	ng
Season	gp-gs	min/avg	fg-fga	pct	fg-fga	pct	ft-fta	pct	off	def	tot	avg	pf	fo	ast	to	blk	stl	pts	avg
2012-13	27-0	197/7.3	13-22	.591	0-0	.000	4-14	.286	10	28	38	1.4	29	0	4	18	14	2	30	1.1
2013-14	34-17	655/19.3	52-90	.578	0-0	.000	41-86	.477	53	120	173	5.1	101	7	6	36	58	13	145	4.3
2014-15	34-32	841/24.7	93-165	.564	0-0	.000	48-94	.511	78	123	201	5.9	94	2	11	32	98	15	234	6.9
2015-16	21-21	524/25.0	54-103	.524	0-0	.000	18-38	.474	65	100	165	7.9	65	3	11	26	55	13	126	6.0
TOTAL	116-70	2217/19.1	212-380	.558	0-0	.000	111-232	.478	206	371	577	5.0	289	12	32	112	225	43	535	4.6

							Hammink	, Shan	е											
			Total	ĺ	3-Point		F-Throw	s		Rebo	unds								Scori	ng
Season	gp-gs	min/avg	fg-fga	pct	fg-fga	pct	ft-fta	pct	off	def	tot	avg	pf	fo	ast	to	blk	stl	pts	avg
2012-13*	26-2	281/10.8	19-55	.345	5-22	.227	11-19	.579	24	19	43	1.7	29	0	20	20	3	4	54	2.1
2013-14*	21-0	121/5.8	9-16	.563	0-3	.000	2-7	.286	10	11	21	1.0	15	0	4	10	1	2	20	1.0
2015-16	20-0	378/18.9	62-114	.544	9-34	.265	36-48	.750	13	46	59	3.0	42	1	24	40	3	17	169	8.5
TOTAL	20-0	378/18.9	62-114	.544	9-34	.265	36-48	.750	13	46	59	3.0	42	1	24	40	3	17	169	8.5
All*	67-2	780/11.6	90-185	.486	14-59	.237	49-74	.662	47	76	123	1.8	86	1	48	70	7	23	243	3.6

* Statistics from prior team/school

							JOSEPH	, Max												
			Total		3-Point		F-Throw	s		Rebo	unds								Scorii	ng
Season	gp-gs	min/avg	fg-fga	pct	fg-fga	pct	ft-fta	pct	off	def	tot	avg	pf	fo	ast	to	blk	stl	pts	avg
2014-15	28-0	306/10.9	16-37	.432	4-12	.333	15-28	.536	9	19	28	1.0	31	1	31	27	3	8	51	1.8
2015-16	16-1	159/9.9	5-26	.192	2-12	.167	11-18	.611	7	15	22	1.4	16	0	16	8	0	10	23	1.4
TOTAL	44-1	465/10.6	21-63	.333	6-24	.250	26-46	.565	16	34	50	1.1	47	1	47	35	3	18	74	1.7

Individual Career History

LEVINGSTON SIMON, C.

			Total		3-Point		F-Throw	s		Rebo	unds								Scori	ng
Season	gp-gs	min/avg	fg-fga	pct	fg-fga	pct	ft-fta	pct	off	def	tot	avg	pf	fo	ast	to	blk	stl	pts	avg
2013-14*	8-0	18/2.3	0-2	.000	0-0	.000	0-0	.000	0	3	3	0.4	5	0	1	0	0	2	0	0.0
2015-16	8-0	36/4.5	4-6	.667	0-0	.000	0-0	.000	4	6	10	1.3	10	1	1	1	0	0	8	1.0
TOTAL	8-0	36/4.5	4-6	.667	0-0	.000	0-0	.000	4	6	10	1.3	10	1	1	1	0	0	8	1.0
All*	16-0	54/3.4	4-8	.500	0-0	.000	0-0	.000	4	9	13	0.8	15	1	2	1	0	2	8	0.5

* Statistics from prior team/school

						NIC	CKERSON	, E. Vi	ctor											
			Total		3-Point		F-Throw	s		Rebo	ounds								Scorii	ng
Season	gp-gs	min/avg	fg-fga	pct	fg-fga	pct	ft-fta	pct	off	def	tot	avg	pf	fo	ast	to	blk	stl	pts	avg
2011-12*	30-4	506/16.9	30-93	.323	3-19	.158	29-53	.547	25	37	62	2.1	52	1	24	32	6	23	92	3.1
2012-13*	30-15	674/22.5	54-151	.358	11-47	.234	54-80	.675	22	57	79	2.6	60	1	34	50	4	20	173	5.8
2014-15	33-17	628/19.0	70-170	.412	13-43	.302	53-75	.707	18	53	71	2.2	60	1	64	68	5	23	206	6.2
2015-16	18-5	292/16.2	24-80	.300	5-27	.185	39-52	.750	8	37	45	2.5	35	0	18	33	2	11	92	5.1
TOTAL	51-22	920/18.0	94-250	.376	18-70	.257	92-127	.724	26	90	116	2.3	95	1	82	101	7	34	298	5.8
All*	111-41	2100/18.9	178-494	.360	32-136	.235	175-260	.673	73	184	257	2.3	207	3	140	183	17	77	563	5.1

* Statistics from prior team/school

							PETERS	, Alec												
			Total		3-Point		F-Throw	s		Rebo	ounds								Scori	ing
Season	gp-gs	min/avg	fg-fga	pct	fg-fga	pct	ft-fta	pct	off	def	tot	avg	pf	fo	ast	to	blk	stl	pts	avg
2013-14	34-34	1006/29.6	154-314	.490	57-149	.383	68-88	.773	33	131	164	4.8	75	0	49	65	5	29	433	12.7
2014-15	34-34	1039/30.6	195-399	.489	83-178	.466	97-117	.829	64	163	227	6.7	67	0	42	49	11	24	570	16.8
2015-16	22-22	665/30.2	122-247	.494	55-119	.462	77-90	.856	51	122	173	7.9	48	0	25	34	7	18	376	17.1
TOTAL	90-90	2710/30.1	471-960	.491	195-446	.437	242-295	.820	148	416	564	6.3	190	0	116	148	23	71	1379	15.3

							SKARA,	David												
			Total		3-Point		F-Throw	s		Rebo	ounds								Scori	ng
Season	gp-gs	min/avg	fg-fga	pct	fg-fga	pct	ft-fta	pct	off	def	tot	avg	pf	fo	ast	to	blk	stl	pts	avg
2014-15	34-1	673/19.8	66-140	.471	14-48	.292	38-47	.809	28	80	108	3.2	64	4	60	46	10	20	184	5.4
2015-16	17-9	365/21.5	45-91	.495	11-37	.297	25-35	.714	21	34	55	3.2	33	0	25	24	8	7	126	7.4
TOTAL	51-10	1038/20.4	111-231	.481	25-85	.294	63-82	.768	49	114	163	3.2	97	4	85	70	18	27	310	6.1

					WALKER, Darien															
		1	Total		3-Point		F-Throws		Rebounds		unds								Scori	ing
Season	gp-gs	min/avg	fg-fga	pct	fg-fga	pct	ft-fta	pct	off	def	tot	avg	pf	fo	ast	to	blk	stl	pts	avg
2014-15	34-29	924/27.2	129-333	.387	53-147	.361	53-83	.639	31	124	155	4.6	52	0	60	56	10	26	364	10.7
2015-16	21-12	425/20.2	58-153	.379	27-75	.360	22-27	.815	14	68	82	3.9	32	0	21	21	3	16	165	7.9
TOTAL	55-41	1349/24.5	187-486	.385	80-222	.360	75-110	.682	45	192	237	4.3	84	0	81	77	13	42	529	9.6

					WALKER, Tevonn															
			Total		3-Point		F-Throws		Rebounds		unds								Scorin	ng
Season	gp-gs	min/avg	fg-fga	pct	fg-fga	pct	ft-fta	pct	off	def	tot	avg	pf	fo	ast	to	blk	stl	pts	avg
2014-15	34-33	920/27.1	119-268	.444	27-79	.342	84-117	.718	37	78	115	3.4	62	0	57	52	3	37	349	10.3
2015-16	18-18	418/23.2	69-164	.421	21-59	.356	38-51	.745	17	50	67	3.7	47	2	36	24	2	19	197	10.9
TOTAL	52-51	1338/25.7	188-432	.435	48-138	.348	122-168	.726	54	128	182	3.5	109	2	93	76	5	56	546	10.5

					WILLIAMS, Lexus															
			Total		3-Point		F-Throws		Rebounds		unds								Scorii	ng
Season	gp-gs	min/avg	fg-fga	pct	fg-fga	pct	ft-fta	pct	off	def	tot	avg	pf	fo	ast	to	blk	stl	pts	avg
2013-14	34-23	796/23.4	71-187	.380	28-83	.337	52-66	.788	12	58	70	2.1	70	2	81	59	3	35	222	6.5
2015-16	10-0	83/8.3	9-27	.333	3-17	.176	3-5	.600	3	6	9	0.9	7	0	6	3	0	6	24	2.4
TOTAL	44-23	879/20.0	80-214	.374	31-100	.310	55-71	.775	15	64	79	1.8	77	2	87	62	3	41	246	5.6