

# Men's Basketball Game Notes

Contact: AARON LEAVITT Aaron.Leavitt@valpo.edu Office: 219.464.6953 Cell: 219.476.6680 www.valpoathletics.com

Valpo Sports Media Relations Athletics-Recreation Center 1009 Union Street Valparaiso IN 46383

# 2015-16 Schedule and Results

Date	Opponent	Time/Result
Nov. 3	Indianapolis (exhibition)	W 75-67
Nov. 13	IPFW	W 78-64
Nov. 15	Iona!	W 83-58
Nov. 17	at Rhode Island	W 58-55
Nov. 17	IU Kokomo!	W 78-40
Nov. 19	Trinity Christian!	W 89-42
Nov. 22	at #25/rv Oregon	L 73-67
Nov. 24	<u>e</u>	W 63-57
Nov. 24 Nov. 28	at Oregon State! at Ball State	L 69-66
Dec. 3	Belmont	W 61-57
Dec. 9	at Indiana State	W 69-63
Dec. 9		
	at Chicago State  Missouri State	W 71-53 W 74-45
Dec. 19 Dec. 28	at Belmont	
Jan. 2	UIC *	L 85-81 <b>W 75-47</b>
Jan. 8		
	at Oakland *	W 84-67
Jan. 10	at Detroit *	W 92-74
Jan. 14	Milwaukee *	W 68-56
Jan. 16	Green Bay *	W 85-70
Jan. 18	at Youngstown State *	W 96-65
Jan. 22	at Wright State *	6 p.m.
Jan. 24	at Northern Kentucky *	noon
Jan. 28	Cleveland State *	7 p.m.
Jan. 30	Youngstown State *	7 p.m.
Feb. 6	at UIC *	3 p.m.
Feb. 11	Northern Kentucky *	7 p.m.
Feb. 13	Wright State *	7 p.m.
Feb. 16	at Cleveland State *	6 p.m.
Feb. 19	Oakland *	7 p.m.
Feb. 21	Detroit *	1:30 p.m.
Feb. 26	at Milwaukee *	6 p.m./8 p.m.
Feb. 28	at Green Bay *	1 p.m.
Mar. 5-8	at Horizon League Champi	onship
	(Detroit, Mich.)	

## All times Central.

Home games in bold and played at Athletics-Recreation Center.

- ! Beaver Showcase (Campus sites)
- \* indicates Horizon League game

# #rv/rv Valparaiso (16-3, 6-0 Horizon) Game #20 - Friday, January 22 - 6 p.m. CT at Wright State (11-8, 5-1 Horizon) Nutter Center (10,449) - Dayton, Ohio

**Next Up in Crusader Basketball:** The Valparaiso University men's basketball team continues its current three-game road swing with another matchup against a team near the top of the league standings, as the Crusaders head to Wright State for a Friday night showdown. Valpo enters the game on a six-game winning streak and is receiving numerous votes in both top-25 polls.

**Last Time Out:** The Crusaders used seven combined first-half 3-pointers from junior Alec Peters and senior Darien Walker to jump out to a quick lead Monday in Youngstown, Ohio, and then used a tremendous advantage on the boards to control the rest of the game as Valpo defeated Youngstown State, 96-65. Peters and Walker combined to go 8-of-9 from deep for the game and scored 18 points apiece, while the Crusaders ended the night with a 51-20 edge on the glass.

**Following the Crusaders:** *Audio* – WVUR (95.1 FM, Valparaiso) - Todd Ickow (PxP) and Aaron Leavitt (Color)

Video - ESPN3.com

Links for the video, audio and live stats will be available at ValpoAthletics.com.

**Head Coach Bryce Drew:** Bryce Drew (110-45) is in his fifth season at the helm of the Crusader men's basketball program in 2015-16. In his first four years, Drew has led Valpo to three Horizon League regular season titles, two Horizon League tournament championships and four postseason berths, including a pair of NCAA Tournament appearances. The 2012 and 2015 HL Coach of the Year, Drew ascended to the head coaching position on May 17, 2011 after spending six seasons as an assistant and associate head coach with the Crusaders.

**Series Notes:** Wright State and Valpo are even at 13-13 in the all-time series, but it's the Crusaders who own an 11-8 advantage since joining the Horizon League. Last season, Valpo earned a pair of victories over the Raiders, downing WSU 66-56 in Dayton and 55-48 at the ARC. Alec Peters paced the Crusaders with 14 ppg and 8.5 rpg, while Valpo out-rebounded WSU 83-50 combined over the two games.



@ValpoBasketball
#ValpoGameday
#GoValpo



Valpo Men's Basketball



# Men's Basketball Game Notes

Contact: AARON LEAVITT Aaron.Leavitt@valpo.edu Office: 219.464.6953 Cell: 219.476.6680 www.valpoathletics.com Valpo Sports Media Relations Athletics-Recreation Center 1009 Union Street Valparaiso IN 46383

#### @ValpoBasketball...

- ...and the @HorizonLeague
- Valpo has been picked to win the Horizon League in preseason polling, earning 36 of the 43 first-place votes.
- The Crusaders have not finished worse than their preseason projection in the last five years.
- Junior Alec Peters was named to the preseason First Team All-League for a second straight season.
- Seniors Vashil Fernandez and Darien Walker and sophomore Tevonn Walker all earned spots on the preseason Second Team.

## ...looking back at last year

- Valpo won a program-record 28 games en route to the Horizon League regular season and tournament titles.
- The Crusaders advanced to the NCAA Tournament for the ninth time since 1996 and the 14th time overall.
- Valpo has won two of the last three Horizon League Championships and three of the last four HL regular season titles.
- The Crusaders are one of just four programs in league history to capture at least three regular season titles in a four-year span.
- Bryce Drew was named Horizon League Coach of the Year for the second time, as well as NABC District Coach of the Year.
- Alec Peters was a First Team All-League selection and an NABC First Team All-District choice.
- Vashil Fernandez was named HL Defensive Player of the Year and a member of the All-Defensive Team.
- Jubril Adekoya claimed Sixth Man of the Year honors, while Tevonn Walker earned a spot on the All-Freshman Team.

#### ...notes from Youngstown State

- The 31-point win was the largest in program history at the Beeghly Center.
- The 96 points scored was the most by a Valpo team in a Horizon League game, while the 31-point margin of victory matched the Crusaders' best in a Horizon League game.
- Alec Peters and Darien Walker combined for seven first-half 3-pointers as Valpo totaled 52 first-half points.
- Peters and Walker tied for team-high honors with 18 points, Peters doing so despite playing just 14 minutes.
- Vashil Fernandez tallied his second straight double-double, posting 10 points and 12 rebounds.
- Valpo out-rebounded YSU 51-20 and grabbed 21 offensive rebounds versus the Penguins' 16 defensive boards.
- The +31 edge on the glass was the largest by the Crusaders against a D-I team in at least two decades, and was the largest in any game since Valpo was +38 against Purdue North Central on Nov. 18, 2010.

### ...looking ahead

- Valpo will wrap up the stretch of three straight road games with a Sunday afternoon game at Horizon League newcomer Northern Kentucky.
- The Crusaders then return home next weekend, taking on Cleveland State on Thursday and Youngstown State on Saturday.

### ...on the road

- The game against WSU is the fourth road test for the Crusaders within Horizon League play, as Valpo swept the Oakland/Detroit road trip and also won at YSU.
- Valpo ended the non-league slate 4-3 in true road games.
- The Crusaders' seven true road wins and 10 true road games are more than any team in last week's AP top-25 poll four true road wins and five true road games were the highest by a top-25 team.
- Last season, Valpo went 8-4 in true road games, including a 5-3 mark in Horizon League road contests, and 13-5 overall in games away from home.

# @WSURaiderHoops

- Wright State enters Friday night's game in second place in the league standings,

holding an 11-8 overall record and a 5-1 mark in league play.

- The Raiders most recently edged Detroit on Monday night, 77-76, giving them four straight wins and eight victories in their last nine games.
- Mark Alstork paces WSU, averaging 12.4 points per game and 4.6 rebounds per game.
- The Raiders shoot 36.2% from the 3-point line as a team and surrender just 63.8 points per game.

## **Starting Horizon League Play Strong**

- The Crusaders have had little drama in the stretch run of Horizon League games so far, winning all six league games by at least 12 points.
- Last season saw Valpo win six consecutive games by double figures in the non-league portion of the season.
- Going back to the 1940's, this is the first time Valpo has won even five league games in a row, all by double figures.
- It's been over a decade since the Crusaders even won four straight conference contests by double figures, as you have to go back to wins over Centenary, Oakland, Oral Roberts and Western Illinois Dec. 2005-Jan. 2006.
- Valpo's 6-0 start to Horizon League play is the program's best since the 2002-03 squad began Mid-Con action 6-0 under Scott Drew the 1996-97 team began Mid-Con play 7-0 under Homer Drew.

#### 16-3

- This season marks the fifth time in Crusader history and only the second time in the last half-century that Valpo has been 16-3 or better through 19 games.
- Last season's squad also owned a 16-3 record through 19 games en route to a record-setting 28-win campaign.
- Prior to last year, the Crusaders last started 16-3 during the FDR administration, as the "World's Tallest Team" in 1944-45 was 16-3 en route to a 21-3 final record.
- The Crusaders won their first 19 games in 1923-24 en route to a 24-4 record, while the 1930-31 squad finished at 16-2.

## Glance at the Rankings

- For the second straight week, Valpo received votes in both the AP and the coaches top-25 polls.
- In their fifth week this year receiving votes in the AP poll, the Crusaders picked up 30 points this week their highest total of points ever in the AP poll.
   Valpo's 30 points placed it fourth in the others receiving votes section of the poll.
- The Crusaders earned 16 points in the coaches poll, their highest regular-season tally in poll history (Valpo finished ranked #23 in the postseason poll in 1998).
- As of Wednesday's results, Valpo ranked 27th in the nation in RPI.
- Valpo enters this week atop both the Mid-Major Madness Power 15 and the College Insider Mid-Major Top 25.
- Following the win over Detroit and subsequent results, the Crusaders moved up to #18 in Ken Pomeroy's rankings their high-water mark this season.
- As of Wednedsay's results, Valpo ranks #21 in the KenPom ratings.
- Valpo closed last season at #61 in the KenPom ratings its highest year-end ranking was back in 2001-02 (#51).

## **Getting It Done With Defense**

- One of the best defensive teams in the nation last season, the Crusaders have been even stronger defensively this season.
- As of Wednesday's results, Valpo ranked third in the nation in Ken Pomeroy's adjusted defensive efficiency, just slightly behind Louisville and West Virginia.
- Valpo's scoring defense (60.0 ppg) ranks fourth nationally, while its field goal percentage defense (37.1%) is good for sixth in the nation.
- The Crusaders have limited Iona, Rhode Island, Belmont and Milwaukee all under 60 points this season none of the four teams have been held to fewer than 62 points in any other game.
- Valpo has held nine of its 17 Division I opponents to their worst or second-worst offensive efficiency of the season.
- Valpo has given up 47 or fewer points four times already this year the first time the program has done that in one season since the 1948-49 campaign.



# Men's Basketball Game Notes

Contact: AARON LEAVITT Aaron.Leavitt@valpo.edu Office: 219.464.6953 Cell: 219.476.6680 www.valpoathletics.com Valpo Sports Media Relations Athletics-Recreation Center 1009 Union Street Valparaiso IN 46383

# **Horizon League Standings**

(through games of Jan. 20)

	Horizon		Overall	
<b>Team</b>	W-L	Pct.	W-L	Pct.
Valparaiso	6-0	1.000	16-3	.842
Wright State	5-1	.833	11-8	.579
Milwaukee	4-2	.667	13-6	.684
Green Bay	4-2	.667	12-7	.632
Oakland	3-3	.500	11-8	.579
Detroit	3-3	.500	9-8	.529
Northern Kentuck	xy 2-4	.333	6-11	.353
Cleveland State	2-5	.286	7-13	.350
Youngstown State	2-5	.286	7-13	.350
UIC	0-6	.000	2-15	.118
ı				

# **Around the Horizon League**

### Friday, January 22

- \*Valparaiso at Wright State, 6 p.m.
- \*UIC at Northern Kentucky, 6 p.m.

## Saturday, January 23

- \*Oakland at Green Bay, 1 p.m.
- \*Detroit at Milwaukee, 3 p.m.

# Sunday, January 24

- \*Valparaiso at Northern Kentucky, noon
- \*Youngstown State at Cleveland State, noon
- \*UIC at Wright State, 1 p.m.

## Monday, January 25

- \*Detroit at Green Bay, 7 p.m.
- \*Oakland at Milwaukee, 8 p.m.

## Thursday, January 28

- \*Youngstown State at UIC, 7 p.m.
- \*Cleveland State at Valparaiso, 7 p.m.

# Friday, January 29

- \*Wright State at Oakland, 6 p.m.
- \*Northern Kentucky at Detroit, 6 p.m.
- \*Green Bay at Milwaukee, 7 p.m.

### **Crashing the Glass**

- Combined with their stellar defense has been a tremendous effort on the glass this season for the Crusaders, as Valpo currently ranks 15th nationally with a +9.5 rebound margin.
- Valpo's +31 advantage at Youngstown State was its best against a Division I opponent in at least two decades.
- The Crusaders have been at least +8 on the boards in all six Horizon League games, including a double-figure advantage four times.
- In league play to date, Valpo owns an average edge on the boards of +18, while Vashil Fernandez (10.7 rpg) and Alec Peters (9.8 rpg) rank 1-2 in the league in rebounding in league-only action.

#### **Continued Success Within the League**

- Valpo has been strong within Horizon League play since joining the league prior to the 2007-08 season.
- The Crusaders own a league record of 91-53 (.632) over the last eight-plus years and have had just one sub-.500 season in league play.
- Valpo has captured three of the last four Horizon League regular season titles.
- In Bryce Drew's fifth season at the helm, the Crusaders are 55-17 (.764) within Horizon League play.

## 1,000 Wins for the Drews

- The Drew family dynasty reached a milestone in the Missouri State victory Dec. 19, as Valpo's win gave Homer, Scott and Bryce Drew a combined 1,000 collegiate head coaching victories.
- The family now owns 1,013 combined wins, as Homer Drew won 640 career games, while Scott Drew owns 263 career wins and Bryce Drew enters Friday with 110 wins.
- The Drew family ranks third in collegiate history (most of their careers at the D-I level) for combined wins, ranking behind only the Ibas and the Suttons.
- The Drews hit another milestone as well last Saturday, as the win over Green Bay marked the 500th combined victory for the Drew family at the helm of the Valpo program.

# What's Back This Season

- If you said "everything", you'd be close the Crusaders return nearly all their players from last year's record-setting squad.
- 10 of last year's 11 letterwinners are back for Valpo in 2015-16, comprising 98.8% of its scoring and rebounding and 98.3% of its minutes played from last year's squad.
- Valpo is the only D-I team in at least the last three years to return all five starters from a team which won at least 28 games.
- Forward David Chadwick, who averaged 2.3 points and 1.3 rebounds per game in 12 appearances last year, is the only loss from last season.

#### What's New

- With so much returning from last year, the Crusaders have still found room for some new faces on this year's squad.
- Lexus Williams is back for the Crusaders after missing the entirety of last season with a knee injury.
- LSU transfer Shane Hammink and UMKC transfer Chandler Levingston Simon are both eligible this season after sitting out last year.
- Derrik Smits is the lone freshman on this year's team the 7'1" center was an Indiana All-Star at Zionsville H.S.

# **Media Relations Information**

Requests to cover home men's basketball games should be made through Aaron Leavitt, Assistant Director of Athletics for Media Relations, by contacting 219.464.6953 or Aaron.Leavitt@valpo.edu . Press row seating is available at the ARC for working media only. Updated statistics and notes from both schools will be available in the media room.

During the week, all player and coach interview requests should be directed to Aaron Leavitt. Media planning to attend practice should call ahead to confirm practice time. Game-day interviews prior to the contest are not permitted. Coach Drew and requested players will be available following the game in the media room.



# Men's Basketball Game Notes

**Contact: AARON LEAVITT** Aaron.Leavitt@valpo.edu

Office: 219.464.6953 Cell: 219.476.6680 www.valpoathletics.com Valpo Sports Media Relations Athletics-Recreation Center 1009 Union Street Valparaiso IN 46383

#### **High Praise Entering the Year**

- With the glut of returnees from last year's team, the Crusaders were on the receiving end of high praise from a myriad of national outlets entering the season.
- ESPN.com, SI.com, NBCSports.com, NCAA.com and CBSSports.com all listed Valpo at or near the top of their respective top mid-major teams during the preseason.
- The Crusaders were #35 in Ken Pomeroy's preseason ratings and were ranked #41 entering the year by CBSSports.com.
- Valpo picked up five points in the preseason AP Top 25 poll.
- Individually, head coach Bryce Drew was tabbed one of 10 Coaches on the Rise by CBSSports.com's Jon Rothstein.
- Vashil Fernandez was listed among the nation's top-seven rim protectors by NCAA.com.
- Alec Peters is one of 20 players on the watch list for the Karl Malone Award, presented to the nation's top power forward, and is also on the watch list for the Lou Henson Award.

#### Oh Canada!

- Valpo went on an international tour this past August to Canada, spending time in Montreal and Ottawa.
- It marks the second time in program history that the Crusaders have taken advantage of the chance to take an international trip.
- Valpo went 4-1 on the trip, with wins over the Montreal All-Stars, Brookwood Elite, McGill and Ottawa, and a loss to five-time defending national champion Carleton.
- Shane Hammink scored in double figures in all five games of the trip to lead the Crusaders.

# The International Flavor

- This year's squad continues the international pipeline that Valpo has cultivated over the past two decades.
- The Crusaders boast five international players on this year's roster from four different countries.
- Represented are Canada (Joseph, T. Walker), Croatia (Skara), Jamaica (Fernandez) and Netherlands (Hammink).
- Over the past two decades, Valpo has welcomed 31 international players from 18 different countries.

### **NBA Lineage**

- Three members of this year's Crusader roster boast fathers who played at the highest level of pro basketball - in the NBA.
- Most notably, Derrik Smits' father, Rik, played 12 seasons with the Indiana Pacers and was an All-Star.
- Chandler Levingston Simon's father, Cliff Levingston, was an 11-year NBA vet who won two titles with the Chicago Bulls.
- Shane Hammink's father, Geert, was a 1993 first-round draft pick who played parts of three seasons in the NBA.

#### **Brvce Drew**

- Bryce Drew is in his fifth season as head coach of @ValpoBasketball and is in his 11th season overall on the coaching staff.
- Drew was named HL Coach of the Year in 2014-15, leading Valpo to a school-record 28 victories and the league regular season and tournament titles.
- In 2013-14, Drew led the Crusaders to 18 wins and their fourth straight postseason berth.
- In 2012-13, Drew guided Valpo to its second straight regular season title, its first tournament title and a then-school record 26 wins.
- Drew was named Horizon League Coach of the Year in 2011-12 in his first season as head coach, winning 22 games and the league regular season title.

  - Drew was the first Crusader men's basketball Coach of the Year since 2001-02,
- when dad Homer won the honor in the Mid-Con.
- Drew ranks second among head coaches in program history in career wins.
- Prior to coaching, Drew spent seven seasons playing professionally, including six seasons in the NBA.
- Drew was a two-time Mid-Con MVP in his playing days with Valparaiso, helping the team to three NCAA tournament appearances.

- Drew hit "The Shot", a buzzer-beating 3-pointer in the first round of the 1998 NCAA tournament, to lift the Crusaders over Ole Miss.
- "The Shot" was named one of the top-35 All-Time Madness Moments by the NCAA as part of the celebration of 75 Years of March Madness.

#### #DrewFamilyDynasty

- Bryce is the third member of the Drew family to serve as head coach of the Valpo program.
- Father Homer was head coach from 1988-2002, and then returned to lead Valpo from 2003-11.
- Brother Scott (current head coach of Baylor) led the Crusaders during the 2002-03 season after nine seasons as an assistant under Homer.
- A Drew has been at the helm of the Crusaders for the last 27 years.
- The Drew family has combined to lead Valpo to 501 victories and 14 postseason appearances.
- Overall, the trio of Drews owns 1,013 collegiate victories over a combined 47 seasons of head coaching.

#### #CoachesWhoCanPlay

- Valpo boasts one of the nation's highest-scoring staffs, as a trio of coaches combined for 4,211 points during their D-I careers.
- Head coach Bryce Drew scored 2,142 points during his four-year career with the Crusaders.
- Assistant coach Roger Powell Jr. tallied 1,178 points during his four-year career with Illinois.
- Assistant coach Matt Lottich poured in 891 points over his four-year career at Stanford.
- Assistant coach Luke Gore also played collegiately at NAIA Bethel [Tenn.] College.

# **Alec Peters**

- Peters has scored in double figures in 18 of 19 games this season.
- Peters tied for team-high honors with 18 points in just 14 minutes, going 4-for-4 from 3-point range, last time out in the win at Youngstown State.
- Peters has tallied seven double-doubles this year, most recently a 21-point,13-rebound effort in the win over Green Bay
- Peters recorded new career highs with 39 points and 14 rebounds in the win at Detroit, earning league and mid-major Player of the Week honors.
- Peters posted 19 points and 10 rebounds in the win over Missouri State.
- Peters matched a Valpo program record by going 6-of-6 from 3-point range in the win over Chicago State in a 26-point effort.
- Peters posted a game-high 17 points in the home win over Belmont, 14 of which came in the second half.
- Peters led all players with 28 points at Ball State, hitting five 3-pointers and matching a career high with 10 field goals made. - Peters opened the season with game highs of 24 points and seven rebounds
- in the win over IPFW. - Peters was named to the preseason First Team All-Horizon League this year
- after earning First Team All-League honors last season. - Peters was one of 20 players on the preseason watch list for the Karl Malone
- Award, given to the nation's top power forward. - Peters was also on the watch list for the Lou Henson Award, awarded to the
- nation's top mid-major player.
- Peters was a First Team NABC All-District 12 honoree last year as a sophomore.
- Peters became the first player in Crusader history to reach the 1,000-point milestone by the end of his sophomore year.
- Peters led the Crusaders in 2014-15, averaging 16.8 points and 6.7 rebounds per game, both of which ranked among the top-six in the league.
- Peters finished ninth in the nation in Ken Pomeroy's Offensive Rating metric among players using at least 20% of their team's possessions.
- Peters also ranked third in the league in 3-pointers/game (2.4) and 3-point percentage (46.6%) and fourth in free throw percentage (82.9%).
- Peters was the Horizon League Championship tournament MVP last year and was an All-Freshman Team honoree in 2013-14.



# Men's Basketball Game Notes

Contact: AARON LEAVITT Aaron.Leavitt@valpo.edu Office: 219.464.6953 Cell: 219.476.6680 www.valpoathletics.com Valpo Sports Media Relations Athletics-Recreation Center 1009 Union Street Valparaiso IN 46383

#### **Vashil Fernandez**

- Fernandez tallied his second straight double-double with 10 points and 12 rebounds in the win at Youngstown State last time out.
- Fernandez was named #HLMBB Player of the Week following his performances in the wins over Milwaukee and Green Bay.
- Fernandez posted his second double-double of the year, finishing with 13 points (6-7 FG), 11 rebounds and five blocks in the win over Green Bay.
- Fernandez paced the Crusaders with a season-high 14 points and nine rebounds, hitting his first six field goals, in the Milwaukee win.
- Fernandez narrowly missed a double-double in Valpo's win at Oakland with nine points and a game-best 12 rebounds.
- Fernandez set a season best with 13 rebounds and blocked six shots in the Crusaders' home win over UIC.
- Despite playing just 21 minutes due to foul trouble, Fernandez led Valpo with seven rebounds and four blocks at #25/rv Oregon.
- Fernandez scored in double figures against Rhode Island (12) and Trinity Christian (11).
- Fernandez finished just one block shy of his own single-game record versus Iona, registering seven blocks.
- Fernandez was named a Second Team All-Horizon League preseason honoree entering this season.
- Fernandez was granted a fourth season of athletic eligibility by the NCAA over the summer.
- Fernandez was the Horizon League Defensive Player of the Year in 2014-15, blocking a school-record 98 shots.
- Fernandez ranked 11th in the nation in blocks/game and ranked sixth nationally in block percentage.
- Fernandez currently sits just 13 blocks shy of the Valpo career record of 228.

# Darien Walker

- Walker went 4-for-5 from the 3-point line in tying for team-high honors with 18 points last time out in the win at Youngstown State.
- Walker narrowly missed a double-double in the victory over Green Bay, coming off the bench with 10 points and nine rebounds.
- Walker scored 11 points off the bench in the home win over UIC.
- Walker scored 12 points in back-to-back Crusader wins over Indiana State and Chicago State.
- Walker hit three 3-pointers in an 11-point, three-steal effort at #25/rv Oregon.
- Walker led the Crusaders with 20 points versus Trinity Christian and also pulled down 10 rebounds.
- Walker was a preseason Second Team All-League choice entering this season.
- Walker was a finalist for the Riley Wallace Award last year, presented to the nation's top first-year transfer player.
- Walker averaged 10.7 points and 4.6 rebounds per game in his first year as a Crusader in 2014-15.
- Walker finished second on the team in scoring and third in rebounding, ranking among the league's top-20 in both categories.

## **Tevonn Walker**

- Walker grabbed nine rebounds and handed out three assists last time out in the win at Youngstown State.
- Walker scored 21 points in the win at Detroit, going 8-of-10 from the foul line.

  Walker set a new career high with 24 points in the win at Oakland, going
- Walker set a new career high with 24 points in the win at Oakland, going 6-of-8 from 3-point range.
- Walker scored all 13 of his points in the second half at Belmont.
- After missing four games, Walker returned to the lineup in the Missouri State win with 18 points and six rebounds.
- Walker tied for team-high honors with 15 points in the win at Oregon State and led the Crusaders with 14 points at #25/rv Oregon.
- Walker led the Crusaders against Iona with 17 points in just 20 minutes of action.
- Walker was a preseason Second Team All-League choice entering this season.
- Walker earned a spot on the Horizon League All-Freshman Team last year, averaging 10.3 points and 3.4 rebounds per game.
- Walker ranked third on the team in scoring and paced Valpo with 37 steals.
- A two-time league Freshman of the Week, Walker scored in double figures 19 times.

#### **Keith Carter**

- Carter handed out assists on each of Valpo's first five baskets and finished with seven assists in the win at Detroit.
- Carter paced the Crusaders with 15 points in their home win over UIC.
- Carter set a season best at Belmont with 16 points while also dishing out five assists.
- Carter narrowly missed a double-double in the win over Chicago State, scoring nine points and handing out a career-best nine assists.
- Carter scored 12 of his 14 points in the first half in the home win over Belmont.
- Carter went for eight points and seven rebounds at #25/rv Oregon.
- Carter scored in double figures in each of Valpo's first three D-I games this year, including 12 at Rhode Island.
- Carter appeared in 24 games as a junior in 2014-15, missing 10 games in the Horizon League season due to injury.
- Carter averaged 8.4 points, 3.5 rebounds and a team-high 3.7 assists/game.
- Carter paced the Crusaders in assists 15 times and scored in double figures on eight occasions.

#### E. Victor Nickerson

- Nickerson posted eight points and four rebounds last time out in the win at Youngstown State.
- Nickerson scored all 15 points in the final 20 minutes of the win over Indiana State, while adding seven rebounds as well.
- Nickerson scored all of his 16 points in the second half at Ball State, matching a career high.
- Nickerson returned from offseason wrist surgery in the win over Iona, posting 10 points in 12 minutes off the bench.
- Nickerson appeared in 33 games in his first season as a Crusader in 2014-15, starting the last 17 games.
- Nickerson averaged 6.2 points per game and ranked second on the team with 64 total assists.
- Nickerson earned a spot on the Horizon League All-Tournament Team.

## Jubril Adekoya

- For the third time in his career, Adekoya scored in double figures at YSU, finishing with 12 points (4-5 FG, 4-4 FT).
- Adekoya posted eight points and six rebounds in the win over Milwaukee.
- Adekoya hit all four of his field goal attempts to finish with nine points at #25/rv Oregon.
- Adekoya scored a career-high 20 points on 8-of-10 shooting in the win over IU Kokomo.
- Adekoya posted eight points and a game-high seven rebounds off the bench versus IPFW.
- Adekoya was the Horizon League Sixth Man of the Year last season.
- Adekoya averaged 4.7 points and 4.2 rebounds per game as a sophomore, and shot 59.3% from the field during league-only play.

#### **Shane Hammink**

- Hammink finished 4-of-5 from the floor and 4-of-5 from the foul line for 12 points in the win over Green Bay.
- Hammink came up with 13 points off the bench in the win over UIC.
- Hammink set a new season best and led Valpo with 19 points at Belmont, hitting 7-of-11 from the field.
- Hammink tied for team-high honors with 15 points in the win at Oregon State, including three monster dunks.
- Hammink scored in double figures in four of his first five games as a Crusader, including 16 points in the win over Iona.
- Hammink is eligible to play this season after sitting out last year post-transfer from LSU and has two seasons of eligibility remaining.
- Hammink scored in double figures in each of the Crusaders' five games on their summer trip to Canada.

# David Skara

- Skara posted 10 points and five rebounds in the win at Detroit.
- Skara set a new career best with six assists and scored nine points in the win at Oakland.
- Skara hit 5-of-6 from the floor for 13 points while adding five rebounds at



# Men's Basketball Game Notes

Contact: AARON LEAVITT Aaron.Leavitt@valpo.edu Office: 219.464.6953 Cell: 219.476.6680 www.valpoathletics.com Valpo Sports Media Relations Athletics-Recreation Center 1009 Union Street Valparaiso IN 46383

#### Belmont

- Skara scored 12 points in 27 minutes of action in the win at Indiana State.
- Skara finished the season opener versus IPFW with 14 points and seven rebounds off the bench.
- Skara averaged 5.4 points and 3.2 rebounds per game in 2014-15 as a freshman.
- Skara was a member of the Horizon League All-Tournament Team after pacing Valpo with 12 points in the title game win over Green Bay.

#### Max Joseph

- Joseph earned his first career start versus IU Kokomo, posting six points, seven rebounds and five assists.
- Joseph averaged 10.9 minutes per game over 28 appearances as a rookie in 2014-15.
- Joseph stepped into the backup point guard role in 10 games Keith Carter missed due to injury, playing 16.4 minutes/game and posting an assist/turnover ratio of better than 2-to-1.

#### **Nick Davidson**

- Davidson scored a career-best 13 points in 32 minutes off the bench in the win over IU Kokomo, while also handing out four assists without a turnover.
- Davidson appeared in 15 games for the Crusaders as a sophomore in 2014-15.
- Davidson scored a season-high eight points at James Madison.

#### **Chandler Levingston Simon**

- Levingston Simon debuted for Valpo against IU Kokomo with four points and four rebounds.
- Levingston Simon sat out last season after transferring to Valpo from UMKC.
- Levingston Simon, a walk-on, has three seasons of eligibility remaining.

#### **Derrik Smits**

- Smits will redshirt the 2015-16 season as he undergoes surgery to repair two torn ligaments in his ankle.
- Smits, the lone true freshman on this year's team, was an Indiana All-Star last season at Zionsville H.S.
- Smits' father, Rik Smits, played 12 seasons in the NBA for the Indiana Pacers.

# **Superlatives**

# **Double-Digit Scoring:**

Valpo - 63. (Peters - 18; T. Walker - 10; Hammink - 7; D. Walker - 7; Carter - 6; Fernandez - 5; Skara - 4; Nickerson - 3; Adekoya - 2; Davidson - 1) Opponents - 45.

# **Double-Digit Rebounding:**

Valpo - 13. (Peters - 7; Fernandez - 5; D. Walker - 1) Opponents - 8.

#### **Double Doubles:**

Valpo - 11. (Peters - 7; Fernandez - 3; D. Walker - 1) Opponents - 6.

#### **Dunks:**

Valpo - 43. (Fernandez - 15; Hammink - 13; Nickerson - 7; D. Walker - 4; Peters - 2; Skara - 2) Opponents - 11.

Valpo When					
	2015-16	<b>Under Bryce Drew</b>		2015-16	<b>Under Bryce Drew</b>
Playing at home	9-0	66-12	Outrebounding opponents	16-1	90-16
Playing on the road	7-3	38-30	Outrebounded by opponents	0-2	16-26
Playing at a neutral site	0-0	6-3			440.0
, ,			Outscoring opponents	16-0	110-0
Playing at night (5 p.m. or later loc	al) 11-1	77-33	Outscored by opponents	0-3	0-45
Playing during the day (noon-4:59		31-12	Better FG% than opponents	15-0	97-13
Playing during the morning (before	e noon) 1-0	3-0	Worse FG% than opponents	1-3	13-32
			11		
Leading at halftime	15-1	87-11	Better FT% than opponents	13-1	66-19
Tied at halftime	0-0	0-0	Worse FT% than opponents	3-2	42-25
Trailing at halftime	1-2	23-34	E	10-2	44-12
Playing overtime	0-0	3-2	Fewer turnovers than opponents More turnovers than opponents	5-1	54-32
			More turnovers than opponents	3-1	J4-J2
Playing in November	6-2	28-10	Scoring 80 or more points	6-1	33-5
Playing in December	4-1	22-12	Scoring 70-79 points	5-0	41-5
Playing in January	6-0	30-9	Scoring 60-69 points	4-2	27-11
Playing in February	0-0	24-7	Scoring less than 60 points	1-0	9-24
Playing in March	0-0	6-7	0	0.1	4 11
			Opponents score 80 or more points Opponents score 70-79 points	0-1 2-1	4-11 20-11
Playing on Sunday	2-1	13-7	Opponents score 60-69 points	4-1	30-17
Playing on Monday	1-1	4-3	Opponents score less than 60 points	10-0	56-6
Playing on Tuesday	2-0	15-3	opponents secre ress than 60 points	10 0	
Playing on Wednesday	2-0	12-7	Game decided by 5 points or less	2-2	26-14
Playing on Thursday	3-0	11-5	Game decided by 6-10 points	2-1	24-10
Playing on Friday	3-0	18-10	Game decided by 11-15 points	3-0	19-11
Playing on Saturday	3-1	37-10	Game decided by more than 15 points	9-0	41-10



# Men's Basketball Game Notes

Contact: AARON LEAVITT Aaron.Leavitt@valpo.edu **Office:** 219.464.6953 **Cell:** 219.476.6680 www.valpoathletics.com

Valpo Sports Media Relations Athletics-Recreation Center 1009 Union Street Valparaiso IN 46383

# 2015-16 Valparaiso Men's Basketball Roster

#	Name	Pos.	Ht.	Wt.	Yr.	Hometown/High School [Prev. School]
0	Keith Carter	G	6-1	180	Sr.	Maywood, Ill./Proviso East [Saint Louis]
1	E. Victor Nickerson	G/F	6-8	185	R-Sr.	Atlanta, Ga./Norcross [Charlotte]
2	Tevonn Walker	G	6-2	200	So.	Montreal, Quebec/Vanier College
3	Max Joseph	G	6-1	210	So.	Montreal, Quebec/Vanier College
5	Darien Walker	G	6-3	220	Sr.	Chicago, Ill./Simeon [John A. Logan/Arizona Western]
10	David Skara	F	6-8	205	So.	Zadar, Croatia/Ekonomska Skola Zadar
11	Shane Hammink	G	6-7	210	R-Jr.	Millingen aan de Rijn, Netherlands/Oakley College [LSU]
14	Vashil Fernandez	F	6-10	260	R-Sr.	Kingston, Jamaica/Princeton Day [Md.] Academy
15	Lexus Williams	G	6-0	160	R-So.	Chicago, Ill./Marist
21	Derrik Smits	C	7-1	235	Fr.	Zionsville, Ind./Zionsville
22	Nick Davidson	G	6-4	195	Jr.	Munster, Ind./Andrean
23	Jubril Adekoya	F	6-7	230	Jr.	Tinley Park, Ill./Andrew
25	Alec Peters	F	6-9	230	Jr.	Washington, Ill./Washington
30	Chandler Levingston Simo	on F	6-7	230	R-So.	Vernon Hills, Ill./Stevenson [UMKC]

# **Coaching Staff**

Head Coach: **Bryce Drew** (Valparaiso, 1998) – 5<sup>th</sup> season Assistant Coaches: **Roger Powell Jr.** – 5<sup>th</sup> season; **Luke Gore** – 14<sup>th</sup> season; **Matt Lottich** – 3<sup>rd</sup> season Director of Basketball Operations: **Luke Simons** – 1<sup>st</sup> season Strength and Conditioning Coach: **Derek Bol** - 4<sup>th</sup> season

# **Pronunciation Guide**

Jubril Adekoya: juh-BRILL add-uh-KOY-uh Vashil Fernandez: va-SHEEL Shane Hammink: HAM-ink David Skara: SKAR-uh

**Tevonn Walker**: tuh-VONN (first syllable sounds like the Le in LeBron)

# Valpo Versus Wright State

Date	Site	W/L	Score
Dec. 6, 2007	Dayton, Ohio	W	71-66
Mar. 1, 2008	Valparaiso, Ind.	W(ot)	75-73
Mar. 7, 2008	Indianapolis, Ind.	W	72-67
Jan. 10, 2009	Valparaiso, Ind.	L	64-48
Feb. 5, 2009	Dayton, Ohio	L	68-58
Mar. 3, 2009	Dayton, Ohio	L	68-56
Jan. 10, 2010	Dayton, Ohio	L	59-57
Feb. 4, 2010	Valparaiso, Ind.	L	75-71
Jan. 14, 2011	Dayton, Ohio	W	71-60
Feb. 12, 2011	Valparaiso, Ind.	W	58-56
Jan. 8, 2012	Dayton, Ohio	L	73-55
Feb. 4, 2012	Valparaiso, Ind.	W	63-54
Jan. 19, 2013	Valparaiso, Ind.	W	69-63
Feb. 12, 2013	Dayton, Ohio	W	68-61
Mar. 12, 2013	Valparaiso, Ind.	W	62-54
Jan. 10, 2014	Valparaiso, Ind.	L	62-45
Feb. 25, 2014	Dayton, Ohio	L	67-58
Jan. 17, 2015	Dayton, Ohio	W	66-56
Feb. 21, 2015	Valparaiso, Ind.	W	55-48

# Only games since Valpo joined Horizon League listed

All-time series: Tied 13-13 At Valpo: Valpo leads 7-5 At Wright State: Wright State leads 8-5 At neutral site: Valpo leads 1-0

# Among the Horizon League Leaders

Individua	al Leaders (within	top 5)	
Keith Carter	Assist/TO Ratio	2nd	2.7
Keith Carter	Steals	5th	1.6
Vashil Fernandez	Blocked Shots	1st	2.7
Vashil Fernandez	Rebounding	5th	7.7
Shane Hammink	Field Goal Pct.	4th	.536
Alec Peters	Free Throw Pct.		.852
Alec Peters	Scoring	4th	17.5
Alec Peters	Rebounding	4th	7.9
Alec Peters	3-Point Pct.	5th	.459
Alec Peters	3-Pointers Made	t-5th	2.4
Team I	Leaders (within to	p 3)	
Scoring Defense		1st	60.0
Scoring Margin		1st	15.7
Field Goal Pct. Defer	ise	1st	.371
Rebounding Offense		1st	42.1
Rebounding Margin	1st	+9.5	
3-Point Pct. Defense	2nd	.311	
Free Throw Pct.	3rd	.730	
Steals		3rd	7.5
Turnover Margin		3rd	+1.1





Contact: AARON LEAVITT Aaron.Leavitt@valpo.edu Office: 219.464.6953 Cell: 219.476.6680 www.valpoathletics.com Valpo Sports Media Relations Athletics-Recreation Center 1009 Union Street Valparaiso IN 46383



# **Bryce Drew**

Head Coach
5th Season
110-45 overall and at Valpo
Valparaiso, 1998

A two-time Horizon League Coach of the Year, Bryce Drew was named head coach of the Valparaiso men's basketball program in May of 2011 and is in his fifth season at the helm of the program in 2015-2016.

Drew navigated perhaps his toughest coaching job during the 2014-2015 season, leading the Crusaders to the top of the league despite returning less than half his scoring from the previous year and losing his incumbent starting point guard to injury over the summer. The 2014-2015 campaign saw the Crusaders set a new program single-season record with 28 wins. Along

over the summer. The 2014-2015 campaign saw the Crusaders set a new program single-season record with 28 wins. Along the way, Valpo earned its third Horizon League regular season title and second league tournament crown in Drew's four seasons, earning Drew Coach of the Year honors for the second time, and returned to the NCAA Tournament for the second time in the last three years. He guided Alec Peters to a First Team All-League campaign, while also coaching the league's Defensive Player of the Year (Vashil Fernandez) and Sixth Man of the Year (Jubril Adekoya), as well as an All-Freshman selection (Tevonn Walker).

Drew reloaded the Valpo program entering the 2013-2014 campaign, as despite returning less than 25% of the scoring from the previous year's squad, the Crusaders won 18 games and earned their fourth consecutive postseason berth. Drew coached a First Team All-League and an All-District selection in Lavonte Dority, while a pair of members of the Crusaders' talented freshman class earned Horizon League All-Freshman Team accolades.

Drew guided the Crusaders to their second straight Horizon League regular season title during the 2012-2013 season and also led Valpo to its first Horizon League Championship crown, returning the Crusaders to the NCAA Tournament for the first time since 2004. Along the way, Valpo won a school-record 26 games, including a record 16 victories at the ARC and a Division I-best 10 true road victories. Drew guided four players who earned postseason honors from the Horizon League, including a pair of All-District honorees in Ryan Broekhoff and Kevin Van Wijk.

Drew led Valpo to 22 victories in his rookie season at the helm of the program, including a 14-4 mark in Horizon League play to capture the league regular season title by two games. He also guided the Crusaders to the Postseason NIT. Drew was honored as the Horizon League Coach of the Year for his efforts on the bench, while he coached two First Team All-League selections in Van Wijk and Broekhoff, the latter of whom was named the league Player of the Year and an Honorable Mention All-American.

Drew, the most decorated player in Crusader men's basketball history, spent the six seasons prior to his hiring as head coach as a member of the Valparaiso coaching staff, including the previous five years as associate head coach. Drew, who helped guide Valpo through their transition into a top-ten league in the Horizon League, became just the fourth new head coach of the Crusader men's basketball program in the last 31 years.

As a student-athlete, Drew cemented himself as the best player in Valparaiso men's basketball history. Drew, who arrived at Valpo after earning Indiana Mr. Basketball honors and being named Indiana Gatorade Player of the Year in 1994, began his career by garnering Mid-Continent Conference Newcomer of the Year and Mid-Con Tournament MVP honors as a freshman. Drew, a four time All-Conference honoree, shined during the conference tournaments, earning All-Tournament Team honors each of his four seasons and picking up three Mid-Continent Conference Tournament MVP awards. He was also twice decorated as Mid-Con Most Valuable Player, one of only four players to be so honored twice in their career. Drew's career culminated as a senior by being named a Third Team All-American by the Basketball Times.

Drew led the Crusaders to four Mid-Continent Conference regular season championships, four tournament titles and three trips to the NCAA Tournament. Drew, the career leader in points (2,142), three-point field goals (364) and assists (626) at Valpo, etched his name into the American consciousness in 1998 when he hit "The Shot" in the first round of the NCAA Tournament to beat Ole Miss. The play, in which Drew caught a tip pass from teammate Bill Jenkins off a full-court feed from Jamie Sykes, won Drew an ESPY award and gave Valpo its first NCAA Tournament win in school history, propelling the Crusaders to the Sweet Sixteen.

Drew also excelled internationally during his time on the court with the Crusaders, playing for the gold-medal winning Team USA at the World University Games in 1997. Following his collegiate career, Drew again made school history when the Houston Rockets drafted him with the 16th pick in the 1998 NBA Draft, the first time a Crusader had been chosen in the first round. Drew's NBA career lasted six seasons with the Rockets, Chicago Bulls, and Charlotte and New Orleans Hornets, with his best season coming in 2000-2001 when he started 41 games for the Bulls, averaging 6.3 points and 3.9 assists per game. A prolific shooter, Drew set a Hornet record when he connected on nine consecutive three-point attempts. He competed in the postseason twice as a pro, with Houston in 1999 and with Charlotte in 2002.

Over the course of his NBA career, Drew scored over 1,000 points and made 37% of his three-point attempts. In 1999, he was honored by the NBA with the Henry P. Iba Citizen Athlete Award for sportsmanship. Drew played alongside 12 NBA All-Stars during his time in the NBA, including three players who were named among the Top 50 NBA Players of All Time. He also played under a quintet of head coaches who have combined for five NBA Championship rings. Following his six seasons in the NBA, Drew played professionally overseas for a season, playing for Reggio Calabria (Italian Serie A) and Pamesa Valencia (Spanish Liga ACB) before returning to the States to join the Crusader coaching staff.

Drew is twice a member of the Valparaiso University Hall of Fame, as he was inducted as an individual in 2003 and as part of the 1997-1998 Sweet Sixteen team in 2009. He also has been honored as one of the 150 most influential people in Valparaiso University's 150 years.

Drew graduated from Valparaiso in 1998 with a bachelor's degree in sports management and a minor in business. He and his wife Tara reside in Valparaiso with their son, Bryson.



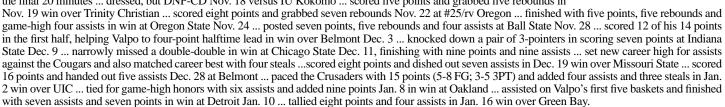
# Men's Basketball Game Notes

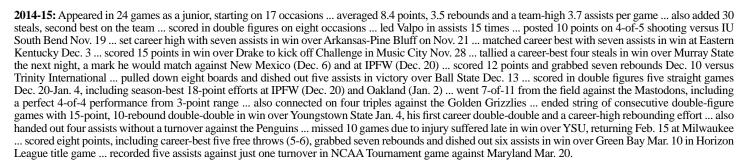
Contact: AARON LEAVITT Aaron.Leavitt@valpo.edu Office: 219.464.6953 Cell: 219.476.6680 www.valpoathletics.com Valpo Sports Media Relations Athletics-Recreation Center 1009 Union Street Valparaiso IN 46383

# **#0 Keith Carter**

# Guard \* 6'1" \* 180 lbs. \* Senior Maywood, III. \* Proviso East [Saint Louis]

**2015-16:** Opened season with 10 points, four assists and three steals in Nov. 13 win over IPFW, pacing Crusaders in latter two categories ... scored 11 points (3-5 FG) and tied for team-high honors with five assists against just one turnover in win over Iona Nov. 15 ... scored all 12 of his points at Rhode Island Nov. 17 in the second half, going 4-for-4 from the field in the final 20 minutes ... dressed, but DNP-CD Nov. 18 versus IU Kokomo ... scored five points and grabbed five rebounds in





2013-14: Sat out first semester due to NCAA transfer regulations ... debuted for the Crusaders Dec. 21 against Southeastern, scoring eight points and handing out five assists ... appeared in each of the season's final 22 games, averaging 5.7 points and 2.3 assists per game ... connected at a 40% rate from 3-point range on the season ... scored career-high and team-best 19 points Jan. 2 in come-from-behind win over UIC, going 7-of-8 from the field ... scored in double figures three times on the year, also posting 10 points apiece at Oakland (Jan. 4) and against Milwaukee (Jan. 18) ... also grabbed season-best five rebounds at Oakland ... tallied at least four assists on six occasions, including a season-high six helpers versus Youngstown State (Feb. 22) ... registered seven points and five assists without committing a turnover in CIT game against Columbia Mar. 18.

2012-13 (Saint Louis): Appeared in three games for the Billikens as a freshman while dealing with an injury ... scored six points in 21 minutes against Eastern Illinois and three points in 14 minutes versus USC Upstate ... also saw action against Santa Clara ... transferred to Valpo prior to the start of the spring semester.

**Prep:** A four-year letterwinner for the Pirates ... runner-up for Illinois Mr. Basketball 2012 ... a first-team All-State honoree from both the Associated Press and Chicago Tribune as a senior ... helped lead Proviso East to a runner-up finish in the 4A state championship and a 32-1 record during his final season ... averaged more than 20 points and five assists per game as a senior ... earned All-Conference honors his junior and sophomore seasons ... named MVP of the Proviso West Tournament his senior year after averaging more than 17 ppg during the four-game tourney ... played AAU basketball for Next Level Performance.

CAREER HIGHS (at Valpo)		
Points	19, UIC (1/2/14)	
Rebounds	10, Youngstown St. (1/4/15)	
Assists	9, at Chicago State (12/11/15)	
Steals	4, four times (M.R. 12/11/15)	
Blocks	1, 13 times (M.R. 1/16/16)	
FG Made	7, three times (M.R. 1/2/15)	
<b>3PT Made</b>	4, twice (M.R. 1/2/15)	
FT Made	5, twice (M.R. 11/14/15)	

**Personal:** Keith is the son of Keith Carter Sr. and Rosalyn Martin ... major is sports management.

2015-16 SEASON HIGHS		
Points	16, at Belmont (12/28/15)	
Rebounds	7, at Oregon (11/22/15)	
Assists	9, at Chicago State (12/11/15)	
Steals	4, at Chicago State (12/11/15)	
Blocks	1, five times (M.R. 1/16/16)	
FG Made	6, Belmont (12/3/15)	
3PT Made	3, three times (M.R. 1/2/16)	
FT Made	5, IPFW (11/13/15)	



# Men's Basketball Game Notes


Contact: AARON LEAVITT Aaron.Leavitt@valpo.edu **Office:** 219.464.6953 **Cell:** 219.476.6680 www.valpoathletics.com

Valpo Sports Media Relations Athletics-Recreation Center 1009 Union Street Valparaiso IN 46383

# **#1 E. Victor Nickerson**

G/F \* 6'8" \* 185 lbs. \* R-Senior Atlanta, Ga. \* Norcross [Charlotte]

**2015-16:** Did not dress in season opener versus IPFW Nov. 13 ... returned sooner than expected from offseason wrist surgery Nov. 15 in win over Iona, scoring 10 points (3-6 FG, 4-4 FT) in 12 minutes of action off the bench ... grabbed four rebounds in Nov. 17 victory at Rhode Island ... played career-high 35 minutes Nov.



18 against IU Kokomo, pulling down career-best nine rebounds to go with four points ... finished with five points and three rebounds in Nov. 19 win over Trinity Christian ... scored seven points in 18 minutes off the bench in Nov. 24 win at Oregon State ... started for the first time this season Nov. 28 at Ball State, tying his career best with 16 points - all of which came in the second half ... also tallied five rebounds and four assists against the Cardinals ... scored nine points and grabbed six rebounds in Dec. 3 win over Belmont ... tied for team-high honors with 15 points in win at Indiana State Dec. 9, scoring all 15 points in the second half ... set a new career high with eight made free throws against the Sycamores while also grabbing seven rebounds ... missed three games Dec. 19-Jan. 2 due to injury ... returned to action Jan. 8 at Oakland ... played team-high 23 minutes in Jan. 18 win at Youngstown State, posting eight points and four rebounds.

2014-15: Appeared in 33 games in his first season in a Crusader uniform ... started each of the season's final 17 games ... averaged 6.2 points per game ... second on the team with 64 assists ... scored in double figures five times ... led Valpo in scoring three times and in assists on eight occasions ... posted strong effort in second game for the Crusaders at Missouri on Nov. 16, playing 17 minutes off the bench and scoring a team-high 12 points (4-5 FG; 3-3 FT) ... handed out four assists in win over Maine Nov. 23, a season-high mark he would match against Goshen (Dec. 21) and in the Horizon League Championship semifinal win versus Cleveland State (Mar. 7) ... hit 4-of-5 field goal attempts for eight points in just 11 minutes in win over Portland Nov. 30 ... grabbed a season-best six rebounds in back-to-back games Dec. 20 at IPFW and Dec. 21 against Goshen ... scored 10 points and grabbed five boards in nationally-televised league showdown at Green Bay Jan. 23 ... scored 10 points again Jan. 31 at UIC ... set a season best with 16 points in home win over Oakland Feb. 8, going 7-of-11 from the floor ... named to the Horizon League All-Tournament Team after scoring 11 points in title game win over Green Bay Mar. 10 ... locked down on defense in the tournament as well, helping to limit Trey Lewis and Keifer Sykes to a combined 24 points on 29 field goal attempts ... scored eight points in NCAA Tournament game against Maryland Mar. 20 ... member of Horizon League Academic Honor Roll.

2013-14: Sat out season due to NCAA transfer regulations ... retained two seasons of eligibility.

**Charlotte:** Appeared in 30 games for the 49ers as a sophomore in 2012-13 ... made 15 starts ... averaged 5.8 points and 2.6 rebounds per game ... scored a career-high 18 points and grabbed a career-best nine rebounds at St. Bonaventure, one of five double-figure scoring efforts on the season ... played in 30 games as a freshman in 2011-12, averaging nearly 17 minutes per game.

**Prep:** A four-year letterwinner for the Blue Devils ... led Norcross to Georgia 5A state title as a senior ... an Honorable Mention All-State selection, as well as First Team All-Metro and First Team All-County honors ... led team with 15 points in state title game victory ... also helped squad to state championship as a freshman in 2008, as well as quarterfinal appearances as a sophomore and as a junior ... appeared in ESPN's Top 100 ranking of players in his class; was ranked as 17th-best small forward in the nation.

CANLLIN HIGHS (at valpo)		
Points	16, twice (M.R. 11/28/15)	
Rebounds	9, IU Kokomo (11/18/15)	
Assists	4, four times (M.R. 11/28/15)	
Steals	2, 10 times (M.R. 12/9/15)	
Blocks	2, Youngstown St. (1/4/15)	
FG Made	7, Oakland (2/8/15)	
3PT Made	2, vs. Maryland (3/20/15)	
FT Made	8, at Indiana State (12/9/15)	

CAREER HIGHS (at Valno)

**Personal:** E. Victor is the son of Stephanie Nickerson ... earned bachelor's degree in digital media in May of 2015.

2015-16 SEASON HIGHS		
Points	16, at Ball State (11/28/15)	
Rebounds	9, IU Kokomo (11/18/15)	
Assists	4, at Ball State (11/28/15)	
Steals	2, four times (M.R. 12/9/15)	
Blocks	1, at Oakland (1/8/16)	
FG Made	4, twice (M.R. 12/4/15)	
3PT Made	1, five times (M.R. 1/18/16)	
FT Made	8, at Indiana State (12/9/15)	

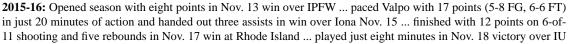


# Men's Basketball Game Notes

Contact: AARON LEAVITT Aaron.Leavitt@valpo.edu Office: 219.464.6953 Cell: 219.476.6680 www.valpoathletics.com Valpo Sports Media Relations Athletics-Recreation Center 1009 Union Street Valparaiso IN 46383

# #2 Tevonn Walker

# Guard \* 6'2" \* 200 lbs. \* Sophomore Montreal, Quebec, Canada Vanier College





Kokomo, scoring five points ... scored 10 points on 3-of-4 shooting in just 15 minutes of action Nov. 19 against Trinity Christian ... scored team-high 14 points at #25/rv Oregon Nov. 22 ... tied for team-high honors in Nov. 24 win at Oregon State, scoring 15 points while adding four rebounds and two steals ... missed four games Nov. 28-Dec. 11 due to injury ... returned to action in Dec. 19 win over Missouri State, setting season bests with 18 points and six rebounds ... matched career high with three 3-pointers made against the Bears ... scored 13 points, all in the second half, Dec. 28 at Belmont ... posted new career best with five assists and tied season high with six rebounds in Jan. 2 win over UIC ... set new career high with 24 points Jan. 8 in win at Oakland, going 6-of-8 from 3-point range to double previous career best for 3-pointers made ... also pulled down season-best seven rebounds in the win over the Golden Grizzlies ... scored 21 points in Jan. 10 win at Detroit, going 6-of-14 from the floor and 8-of-10 from the foul line ... matched career best for free throws made against the Titans ... became first Valpo player on the season to score 20+ points in back-to-back games ... scored 11 points and grabbed six rebounds in Jan. 14 win over Milwaukee ... tallied season highs with nine rebounds and three steals in Jan. 18 win at Youngstown State.

2014-15: Appeared in all 34 games in his freshman season at Valpo, making 33 starts ... named to the Horizon League All-Freshman Team ... averaged 10.3 points and 3.4 rebounds per game ... ranked third on the team in scoring and led the Crusaders with 37 steals ... finished the season 14th in the league in steals, 15th in free throw percentage and 20th in scoring ... scored in double figures 19 times ... led Valpo in scoring three times and in assists on seven occasions ... opened career with 16-point effort in win over East Tennessee State Nov. 14, going 8-of-8 from the free throw line ... posted season-high four steals Nov. 21 against Arkansas-Pine Bluff, a mark he matched Feb. 15 at Milwaukee ... scored 16 points in just 17 minutes of action in win over Maine Nov. 23 ... recorded season-best four assists in back-to-back games Dec. 20 at IPFW and Dec. 21 versus Goshen ... poured in season-high 22 points at Oakland in Horizon League opener Jan. 2, going 8-of-13 from the field ... named Horizon League Freshman of the Week Jan. 5 ... pulled down a Valpo season-best 13 rebounds at Green Bay Jan. 23 ... scored in double figures in six consecutive games Jan. 26-Feb. 15 ... scored 19 points in league win over Detroit Feb. 4 ... led Valpo with 20 points in home win over Green Bay Feb. 13 ... capped streak of six straight games in double figures Feb. 15 at Milwaukee with 12 points and six rebounds ... two of his points against the Panthers came on a fast-break dunk over Milwaukee's 6'10" JJ Panoske, a play which ranked #9 on SportsCenter's Top 10 Plays of the Day ... named league Freshman of the Week for a second time Feb. 16, as well as the Lou Henson Award National Player of the Week ... closed the regular season by scoring 11 points, hitting all four of his field goal attempts in regular season title-clinching win at Cleveland State Feb. 27 ... matched season high with three 3-pointers in the NCAA Tournament against Maryland Mar. 20, finishing with 14 points.

**Prep:** Most recently played for Vanier College ... one of just ten players named to the CCAA All-Canadian Team in 2013-14 ... ranked eighth in his class by Hoopstars Canada and tenth by North Pole Hoops ... named RSEQ Player of the Year last year and repeated as a member of the RSEQ First Team All-Star squad ... teamed up with fellow Crusader Max Joseph to lead 2013-14 Cheetahs to a 16-2 record in the regular season and the RSEQ league championship ... Vanier went on to win Provincial Championship as well and advanced to bronze medal match at CCAA National Championship ... led the league and ranked 14th nationally, averaging 20.8 points per game ... finished fourth in the league with 2.6 steals/game as well ... averaged 16.4 points/game, fourth-best in the league, in 2012-13 ... helped Vanier to seventh-place finish nationally in 2011-12 ... named team MVP each of his final two seasons ... previously played at Lauren Hill Academy, where he was team MVP and helped to three straight championships ... also played football, where he was

	CAREER HIGHS
Points	24, at Oakland (1/8/16)
Rebounds	13, at Green Bay (1/23/15)
Assists	4, twice (M.R. 12/21/14)
Steals	4, twice (M.R. 2/15/15)
Blocks	1, five times (M.R. 11/18/15)
FG Made	8, at Oakland (1/2/15)
<b>3PT Made</b>	6, at Oakland (1/8/16)
FT Made	8, twice (M.R. 1/10/16)

an All-League running back ... played AAU for Brookwood Elite (2012-2013) and Red Rush (2009-2011).

**Personal:** Tevonn is the son of Alicea Walker ... major is marketing with a computer science minor.

2015-16 SEASON HIGHS		
Points	24, at Oakland (1/8/16)	
Rebounds	9, at Youngstown St. (1/18/16)	
Assists	5, UIC (1/2/16)	
Steals	3, at Youngstown St. (1/18/16)	
Blocks	1, twice (M.R. 11/18/15)	
FG Made	7, twice (M.R. 1/8/16)	
3PT Made	6, at Oakland (1/8/16)	
FT Made	8, at Detroit (1/10/16)	



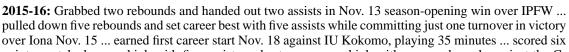


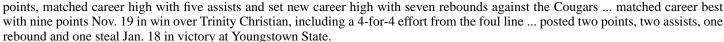
Contact: AARON LEAVITT Aaron.Leavitt@valpo.edu Office: 219.464.6953 Cell: 219.476.6680 www.valpoathletics.com

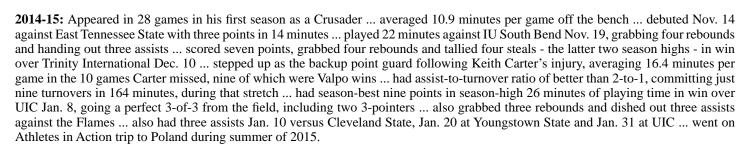
Valpo Sports Media Relations Athletics-Recreation Center 1009 Union Street Valparaiso IN 46383

# #3 Max Joseph

# Guard \* 6'1" \* 210 lbs. \* Sophomore Montreal, Quebec, Canada Vanier College







**Prep:** Joined forces with fellow Crusader Tevonn Walker at Vanier College last year ... helped Cheetahs to a 16-2 record in the regular season and the RSEQ league championship ... Vanier went on to win Provincial Championship as well and advanced to bronze medal match at CCAA National Championship ... earned First Team All-Star honors at the national tournament ... a RSEQ Second Team All-Star ... averaged 10 points, 5.9 rebounds and 3.4 assists per game, the latter mark ranking fifth in the league ... led league in assist/turnover ratio and ranked second in free throw percentage (76.4%) ... won Provincial title as well in 2012 while at Ahuntsic and helped squad to fifth-place finish nationally ... previously played for the Parc Ex Knights ... ranked 22nd in his class nationally by North Pole Hoops ... played AAU basketball for Brookwood Elite.

Personal: Max is the son of Nadege Joseph ... undecided on major.

CAREER HIGHS	
Points	9, twice (M.R. 11/19/15)
Rebounds	7, IU Kokomo (11/18/15)
Assists	5, twice (M.R. 11/18/15)
Steals	4, Trinity International (12/10/14)
Blocks	1, three times (M.R. 1/31/15)
FG Made	3, twice (M.R. 1/8/15)
<b>3PT Made</b>	2, UIC (1/8/15)
FT Made	4, Trinity Christian (11/19/15)

2015-16 SEASON HIGHS		
Points	9, Trinity Christian (11/19/15)	
Rebounds	7, IU Kokomo (11/18/15)	
Assists	5, twice (M.R. 11/18/15)	
Steals	3, Iona (11/15/15)	
Blocks		
FG Made	2, twice (M.R. 11/19/15)	
3PT Made	1, twice (M.R. 11/19/15)	
FT Made	4, Trinity Christian (11/19/15)	



# Men's Basketball Game Notes

Contact: AARON LEAVITT Aaron.Leavitt@valpo.edu Office: 219.464.6953 Cell: 219.476.6680 www.valpoathletics.com

Valpo Sports Media Relations Athletics-Recreation Center 1009 Union Street Valparaiso IN 46383

# **#5 Darien Walker**

# Guard \* 6'3" \* 220 lbs. \* Senior Chicago, III. \* Simeon [John A. Logan/Arizona Western]

**2015-16:** Grabbed a pair of rebounds in season opener against IPFW Nov. 13 ... scored four points in win over Iona Nov. 15 ... led the Crusaders with nine rebounds in win at Rhode Island Nov. 17 ... did not dress Nov. 18 against IU Kokomo (ankle) ... returned to starting lineup Nov. 19 in win over Trinity Christian, finishing one point off his career



high with 20 points and also grabbing 10 rebounds for a double-double ... hit nine shots from the field against the Trolls, setting a new career best ... posted 11 points, hitting three 3-pointers, and tallied a career-best three steals Nov. 22 at #25/rv Oregon ... paced Crusaders with eight rebounds Nov. 28 at Ball State ... scored 12 points and grabbed three rebounds Dec. 9 in win at Indiana State ... knocked down four 3-pointers for 12 points in win Dec. 11 at Chicago State ... also handed out four assists against the Cougars ... hit a pair of triples in six-point, four-rebound effort in Dec. 19 victory over Missouri State ... scored 11 points off the bench Jan. 2 in league-opening win over UIC ... chipped in eight points and seven rebounds Jan. 8 in win at Oakland ... scored seven second-half points in Jan. 10 win at Detroit ... knocked down a pair of first-half 3-pointers in Jan. 14 win over Milwaukee ... narrowly missed a double-double in win over Green Bay Jan. 16, finishing with 10 points and nine rebounds off the bench ... drained four first-half 3-pointers, going 4-of-5 from downtown in sharing for team-high honors with 18 points in win at Youngstown State Jan. 18.

2014-15: Appeared in all 34 games in his first season as a Crusader, starting on 29 occasions ... national finalist for the Riley Wallace Award, presented annually to the nation's top first-year transfer player ... averaged 10.7 points and 4.6 rebounds per game ... ranked second on the team in scoring and third in rebounding, and was among the top-20 in the Horizon League in both categories ... finished year 11th in the league in 3-point percentage (36.1%) ... scored in double figures 21 times ... led Valpo in scoring four times, in rebounding in six games and in assists on seven occasions ... opened career at Valpo with a bang, scoring 20 points and grabbing eight rebounds in a win over East Tennessee State on Nov. 14 ... went 5-of-7 from downtown in the season-opening win, a season-high for made triples ... scored in double figures in all three of Valpo's wins at the Challenge in Music City Nov. 28-30, earning All-Tournament Team honors ... averaged 16.7 points per game in the three victories, shooting better than 54% from the floor and hitting eight 3-pointers ... led Valpo with 19 points in the tournament-opening win over Drake Nov. 28 ... hit 4-of-5 3-point attempts the next night en route to 18 points in a rout of Murray State ... grabbed nine rebounds in win over Goshen Dec. 21 ... handed out season-best seven assists Dec. 29 at James Madison in winning effort ... went 7-of-8 from the foul line down the stretch in Horizon League win over Youngstown State Jan. 4, finishing with 12 points and eight rebounds ... scored in double figures six straight games Jan. 2-20 ... posted first double-double as a Crusader Jan. 31 at UIC, going for 11 points and 12 rebounds ... scored the net for season-high 21 points versus Detroit Feb. 4, a mark he would match at Detroit on Feb. 25 ... over last seven games of regular season, averaged 15 points per game on 48.5% shooting from the 3-point line ... posted 18 points on 6-of-9 shooting in win at Milwaukee Feb. 15 ... closed out regular season with 13 points and eight rebou

**2013-14 (John A. Logan):** A First Team All-Region 24 and First Team All-Conference selection ... ranked among team leaders, averaging 13.4 points and 5.5 rebounds per game ... shot at a 50% clip from the floor and 77.4% from the foul line ... helped team to 20-win season.

2012-13 (Arizona Western): Averaged 11.1 points and 4.4 rebounds per game ... helped AWC to 25 victories and a spot in the nation's top-25.

**Prep:** A two-year letterwinner for the Wolverines ... helped the Chicago Public League powerhouse to back-to-back Illinois class 4A state titles ... played AAU basketball for Meanstreets (2009-2010), Warriors (2008) and Chicago Hawks (2007).

CAREER HIGHS (at valpo)	
Points	21, twice (M.R. 2/25/15)
Rebounds	12, at UIC (1/31/15)
Assists	7, at James Madison (12/29/14)
Steals	3, at Oregon (11/22/15)
Blocks	2, Youngstown St. (1/4/15)
FG Made	9, Trinity Christian (11/19/15)
<b>3PT Made</b>	5, East Tennessee St. (11/14/14)
FT Made	7, Youngstown St. (1/4/15)

CAREED HIGHE (-4 Value)

**Personal:** Darien is the son of Felton and Ruby Walker ... major is communication.

2015-16 SEASON HIGHS		
Points	20, Trinity Christian (11/19/15)	
Rebounds	10, Trinity Christian (11/19/15)	
Assists	4, at Chicago State (12/11/15)	
Steals	3, at Oregon (11/22/15)	
Blocks	1, three times (M.R. 1/8/16)	
FG Made	9, Trinity Christian (11/19/15)	
3PT Made	4, twice (M.R. 1/18/16)	
FT Made	5, Green Bay (1/16/16)	



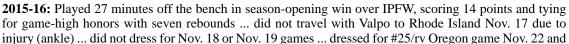
# Men's Basketball Game Notes

Contact: AARON LEAVITT Aaron.Leavitt@valpo.edu **Office:** 219.464.6953 **Cell:** 219.476.6680 www.valpoathletics.com

Valpo Sports Media Relations Athletics-Recreation Center 1009 Union Street Valparaiso IN 46383

# #10 David Skara

# Forward \* 6'8" \* 205 lbs. \* Sophomore Zadar, Croatia Ekonomska Skola Zadar





Oregon State game Nov. 24, but did not play in either contest ... returned to action Nov. 28 at Ball State, but played just three minutes, handing out an assist ... saw 26 minutes off the bench in Dec. 3 win over Belmont, scoring seven points and grabbed five rebounds ... pulled down pair of offensive rebounds on single possession with under two minutes to play against the Bruins, going back up and converting a 3-point play following the second board ... scored 12 points on 4-of-6 shooting off the bench in Dec. 9 win at Indiana State ... went 5-of-6 from the floor for 13 points and added five rebounds Dec. 28 at Belmont ... made first start of season Jan. 2 in win over UIC, scoring nine points ... matched career high and tied for game-high honors with six assists to go with nine points in Jan. 8 win at Oakland ... finished with 10 points (4-6 FG) and five rebounds in Jan. 10 victory at Detroit ... went 4-for-6 from the field for eight points Jan. 14 in home win over Milwaukee ... tallied eight points as well in the Jan. 16 win over Green Bay ... contributed four points, six rebounds and three assists in Jan. 18 win at Youngstown State.

2014-15: Appeared in all 34 games for the Crusaders as a freshman, making the majority of his appearances off the bench ... earned one start, making first career starting appearance Dec. 10 against Trinity International ... averaged 5.4 points and 3.2 rebounds per game as a rookie ... tied for third on the team in both assists (60) and blocked shots, and ranked second with an .809 free throw percentage ... scored in double figures on eight occasions ... led Valpo in scoring twice, rebounding three times and assists in five games ... earned All-Tournament Team honors at the Horizon League Championship as he led Valpo with 12 points in its 54-44 title game win over Green Bay ... went 5-for-8 from the floor in the win over the Phoenix and hit a pair of 3-pointers ... debuted Nov. 14 against East Tennessee State with 11 points and five rebounds in 15 minutes off the bench ... scored season-best 17 points and also handed out a season-high six assists without committing a turnover in Nov. 19 win over IU South Bend ... grabbed a season-high nine rebounds in win at Eastern Kentucky Dec. 3 ... scored 11 points in his start against Trinity International ... filled up stat sheet in win over Goshen Dec. 21, posting nine points, seven rebounds and four assists ... grabbed seven rebounds in Horizon League win at Wright State Jan. 17 ... scored 14 points on 4-of-5 shooting from the field and a perfect 5-of-5 effort from the foul line Jan. 26 in win over Milwaukee ... played a season-high 29 minutes in win over Oakland Feb. 8, scoring 14 points to match his season high within league play ... handed out four assists without committing a turnover in NCAA Tournament game against Maryland Mar. 20.

**Prep:** Attended Ekonomska Skola Zadar in Croatia ... represented Croatia at the 2012 FIBA U17 World Championship, helping team capture bronze medal ... appeared in four games at the U17 World Championship, scoring ten points and grabbing five rebounds in a win over South Korea ... played final prep season for Don Bosco Prep (formerly MEPBA) in Indiana, averaging 16 points and eight rebounds per game.

**Personal:** David is the son of Mladen and Slavica Skara ... major is international business.

	CAREER HIGHS
Points	17, IU South Bend (11/19/14)
Rebounds	9, at Eastern Kentucky (12/3/14)
Assists	6, twice (M.R. 1/8/16)
Steals	3, Detroit (2/4/15)
Blocks	2, four times (M.R. 11/13/15)
FG Made	6, IU South Bend (11/19/14)
<b>3PT Made</b>	2, six times (M.R. 12/9/15)
FT Made	5, Milwaukee (1/26/15)

2015-16 SEASON HIGHS		
Points	14, IPFW (11/13/15)	
Rebounds	7, IPFW (11/13/15)	
Assists	6, at Oakland (1/8/16)	
Steals	1, seven times (M.R. 1/18/16)	
Blocks	2, IPFW (11/13/15)	
FG Made	5, twice (M.R. 12/28/15)	
3PT Made	2, twice (M.R. 12/9/15)	
FT Made	4, twice (M.R. 1/8/16)	

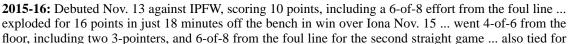




Contact: AARON LEAVITT Aaron.Leavitt@valpo.edu Office: 219.464.6953 Cell: 219.476.6680 www.valpoathletics.com Valpo Sports Media Relations Athletics-Recreation Center 1009 Union Street Valparaiso IN 46383

# #11 Shane Hammink

# Guard \* 6'7" \* 210 lbs. \* R-Junior Millingen aan de Rijn, Netherlands Oakley College [LSU]





team-high honors with seven rebounds ... did not dress for Nov. 18 or Nov. 19 games (suspension) ... scored 10 points and handed out a team-high four assists Nov. 22 at #25/rv Oregon ... shot 6-of-9 from the field in tying for team-high honors with 15 points Nov. 24 in win at Oregon State ... also grabbed six rebounds against the Beavers ... threw down a trio of monster dunks in first half to spark Valpo to nine-point halftime lead at OSU ... tallied four points, three rebounds and two assists in win at Indiana State Dec. 9 ... posted seven points and four rebounds and tied season-high with three steals Dec. 11 in win at Chicago State ... went 7-of-11 from the field for team-high 19 points off the bench Dec. 28 at Belmont ... scored 13 points in 22 minutes in league-opening win over UIC Jan. 2 ... posted nine points and four rebounds in win over Milwaukee Jan. 14 ... went 4-for-5 from the floor and from the foul line for 12 points in Jan. 16 victory against Green Bay.

2014-15: Sat out season as a redshirt ... maintained two seasons of eligibility.

**Summer of 2014:** Key component of the Netherlands' team at Division B of the FIBA U20 European Championship ... averaged 10.9 points and a team-best 6.0 rebounds per game as the Dutch went 5-1 in group play at the tournament ... later received his first call-up to the Dutch senior squad as the team prepared for European Championship qualifiers ... made his senior international debut in a friendly against the Czech Republic in early August, chipping in six points and six rebounds.

**International:** Has worked his way up through the Netherlands' youth teams over the years ... played for the Oranje at the U16 European Championship in 2009 (10.9 ppg, 6.3 rpg) and 2010 (17.8 ppg, 8.9 rpg) ... moved up to the U18 European Championship squad in 2011 (12.7 ppg, 7.3 rpg) and 2012 (11.5 ppg, 7.4 rpg) ... made his mark playing for the Canarias Basketball Academy, as he was named Tournament MVP at the 2012 U23 Tournament in Tourcoing, France, averaging 14 points per game ... also was tabbed Best Defensive Player at the 2012 Nike Euroleague International Junior Classification Tournament in Kaunas, Lithuania.

**LSU:** Appeared in 47 games over his two seasons with the Tigers, scoring 74 points and grabbing 64 rebounds ... scored in double figures twice.

**Personal:** Shane is the son of Geert and Rhonda Hammink ... father was drafted in the first round (26th overall) by the Orlando Magic in the 1993 NBA Draft ... father played 11 years of professional basketball, including stints with the Magic and Golden State Warriors.

2015-16 SEASON HIGHS	
Points	19, at Belmont (12/28/15)
Rebounds	7, Iona (11/15/15)
Assists	4, at Oregon (11/22/15)
Steals	3, twice (M.R. 12/11/15)
Blocks	1, twice (M.R. 1/16/16)
FG Made	7, at Belmont (12/28/15)
3PT Made	2, Iona (11/15/15)
FT Made	6, twice (M.R. 11/15/15)



# Men's Basketball Game Notes

**Contact: AARON LEAVITT** Aaron.Leavitt@valpo.edu

Office: 219.464.6953 Cell: 219.476.6680 www.valpoathletics.com Valpo Sports Media Relations Athletics-Recreation Center 1009 Union Street Valparaiso IN 46383

# #14 Vashil Fernandez

# Center \* 6'10" \* 260 lbs. \* R-Senior Kingston, Jamaica Princeton Day [Md.] Academy

2015-16: Scored four points and grabbed three rebounds in 19 foul-plagued minutes in season-opening win over IPFW Nov. 13 ... rejected seven shots in Nov. 15 win over IPFW, one off his own single-game program record, and tied for team-high honors with seven rebounds ... matched career best



with six field goals made, scoring 12 points in Valpo's win at Rhode Island Nov. 17 ... dressed for Nov. 18 game versus IU Kokomo, but DNP-CD ... returned to starting lineup Nov. 19 in win over Trinity Christian, posting double-double with 11 points (5-6 FG) and 10 rebounds ... led Crusaders with seven rebounds and four blocked shots at #25/rv Oregon Nov. 22 ... scored seven points at Ball State Nov. 28 ... paced all players with eight rebounds in Dec. 3 win over Belmont ... grabbed eight rebounds Dec. 28 at Belmont ... set season high with 13 rebounds and blocked six shots in Horizon League opener against UIC Jan. 2 ... led all players with 12 rebounds and added nine points and three blocked shots in win at Oakland Jan. 8 ... finished with seven rebounds and three blocks in 19 foul-plagued minutes in Jan. 10 win at Detroit ... hit his first six shots from the Crusaders in scoring a season best 14 points [and 14 in win over Milwaykee] also tied for team-ing high ponors with pine rebounds against the Parthers went 6 for 7 from floor, leading the Crusaders in scoring a season-best 14 points Jan. 14 in win over Milwaukee ... also tied for team-high honors with nine rebounds against the Panthers ... went 6-for-7 from the field for the second straight game, posting a double-double with 13 points and 11 rebounds in Jan. 16 win over Green Bay ... also blocked five shots against the Phoenix ... named Horizon League Player of the Week for his efforts against Milwaukee and Green Bay ... recorded second consecutive double-double Jan. 18 in victory at Youngstown State with 10 points and 12 rebounds.

2014-15: Appeared in all 34 of Valpo's games, starting 32 times ... named Horizon League Defensive Player of the Year ... blocked a program single-season record 98 shots ... averaged 2.9 blocked shots/game, good for 11th in the nation ... posted a block percentage of 12.97%, ranking sixth nationally ... also set Valpo's single-game blocked shots record, breaking a mark which he had shared, by rejecting eight shots against Goshen on Dec. 21 ... ranks second in Valpo history through three seasons in career blocks, having tallied 170 career rejections - 58 shy of the record ... averaged 6.9 points and 5.9 rebounds per game as well ... ranked seventh in the Horizon League in rebounding and tied for third in offensive rebounding (2.3/game) ... connected at a 56.4% clip from the field ... scored in double figures on seven occasions ... paced Valpo in scoring twice and in rebounding nine times ... blocked multiple shots in 28 of his 34 games, including four or more 11 times ... posted a double-double in win over IU South Bend Nov. 19, registering 13 points and 10 rebounds ... scored 11 points and blocked five shots in victory Nov. 21 over Arkansas Pine Bluff ... closed out the Central Michigan Tournament two days later with six points, six rebounds, six blocks and four steals in win against Maine ... named to All-Tournament Team at CMU for his efforts against UAPB and Maine ... grabbed 10 rebounds to close Challenge in Music City against Portland Nov. 30 ... went a perfect 6-for-6 from the floor for 12 points in win at Eastern Kentucky Dec. 3 ... tallied six blocked shots Dec. 20 in win at IPFW, less than 24 hours before his record-setting performance against Goshen ... pulled down a season-best 13 rebounds in Horizon League win over Youngstown State Jan. 4 ... scored a season-high 15 points on a perfect 6-of-6 effort from the field the next time out, Jan. 8 in win over UIC ... approached double-double against the Flames with eight rebounds while also blocking four shots ... approached double-double again in victory at Wright State Jan. 17, hitting 6-of-8 from the floor for 14 points and nine rebounds ... blocked four shots in league win at UIC Jan. 31, the third of which broke Valpo's previous single-season record of 71 blocked shots ... hit all five of his field goal attempts for 11 points in win over Oakland Feb. 8 ... tallied nine points and eight rebounds in regular season title-clinching win at Cleveland State Feb. 27 ... rejected five shots in Horizon League Championship title game against Green Bay Mar. 10 ... finished tournament with eight blocks over two games, just one shy of the tournament record ... named to the Horizon League Academic All-League Team ... member of Horizon League Academic Honor Roll.

2013-14: Appeared in all 34 games for the Crusaders, starting 17 times ... started 15 of Valpo's 16 Horizon League games ... averaged 4.3 points and 5.1 rebounds per game ... led Valpo in 2013-14: Appeared in all 34 games for the Crusaders, starting 17 times ... started 15 of Vaipo s 16 Horizon League games ... averaged 4.5 points and 5.1 rebounds per game ... led Vaipo in rebounding nine times ... tallied 58 blocked shots, fourth-most in a single season in Crusader history ... ranked third in the league with 1.7 blocks/game ... averaged 2.4 blocks/game within league play, second-most among Horizon League players ... shot 57.8% from the floor on the season ... registered at least three blocks on nine occasions, including a program record-tying seven rejections Jan. 25 at UIC ... opened season with career-high 14-point effort in win over Murray State (Nov. 8) ... pulled down eight rebounds Nov. 10 versus North Park ... registered first career double-double Nov. 30 versus Cincinnati Christian, tallying 11 points and 12 rebounds ... registered double-double at East Tennessee State Dec. 29, playing a career-high 31 minutes and finishing with 10 points and a career-best 14 rebounds ... eight of his 14 rebounds at ETSU came on the offensive glass ... blocked five shots and grabbed seven rebounds Jan. 10 against Wright State ... tallied eight rebounds in win over Youngstown State Feb. 22 ... shot perfect 4-for-4 from the floor for 10 points at Wright State Feb. 25 ... tallied nine points and seven rebounds, problems of Horizon League Poll. including six offensive, Mar. 18 in CIT game versus Columbia ... member of Horizon League Academic Honor Roll.

2012-13: Made 27 appearances off the bench in his first year playing for the Crusaders ... scored 30 points and grabbed 38 rebounds on the season ... averaged one blocked shot per 11 minutes of playing ime ... opened Crusader career with five points, including a pair of dunks, and three rebounds in win over Georgia Southern Nov. 9 ... blocked season-high four shots in front of a national TV audience against Northern Illinois Nov. 13 ... blocked two shots in win at Kent State Nov. 18 ... grabbed five rebounds at Saint Louis Dec. 2 ... set season high with six rebounds in victory over Purdue Calumet Dec. 22, a mark he would match in just 10 minutes in BracketBusters win over Eastern Kentucky Feb. 23 ... combined to go 5-of-7 from the floor, including three dunks, in wins over Milwaukee Jan. 12 and Feb. 1 ... blocked two shots apiece in back-to-back league games against Milwaukee and UIC in early February ... named to the NABC Honors Court ... member of Horizon League Academic Honor Roll.

2011-12: Sat out his first season at Valparaiso.

International: Made senior international debut for Jamaica at 2012 FIBA Central American and Caribbean Basketball Championship (Centrobasket) ... helped Jamaica to bronze medal, the country's top-ever finish at the tournament ... also played for Jamaica at 2013 FIBA Americas Championship (the country's first-ever trip to the tournament) and 2014 Centrobasket ... has traveled with Athletes in Action squads to New Zealand and China.

Prep: Concluded high school career at Princeton Day Academy in Maryland ... came on strong later in the season, posting a double-double over the second half of the year while also registering nearly five

	CAREER HIGHS
Points	15, UIC (1/8/15)
Rebounds	14, at East Tennessee St. (12/29/13)
Assists	2, four times (M.R. 11/19/15)
Steals	4, vs. Maine (11/23/14)
Blocks	8, Goshen (12/21/14)
FG Made	6, five times (M.R. 1/14/16)
<b>3PT Made</b>	
FT Made	5, three times (M.R. 11/21/14)

blocks per game ... helped Princeton Day to National Christian Schools Athletics Association (NCSAA) regional title ... previously played at Calabar H.S. in Jamaica ... averaged nearly a triple-double in points, rebounds and blocked shots ... led conference during 2009-10 season in both rebounds and blocked shots ... one of the founding players of the Jamaica Basketball Academy ... academically, ranked first in class in both 2008-09 and 2009-10.

Personal: Vashil is the son of Sophia Green ... graduated with bachelor's degree in international business in May of 2014 ... earned master's degree in international commerce & policy in May of 2015 ... currently pursuing second master's degree in international economics & finance.

2015-16 SEASON HIGHS	
Points	14, Milwaukee (1/14/16)
Rebounds	13, UIC (1/2/16)
Assists	2, Trinity Christian (11/19/15)
Steals	2, twice (M.R. 12/16/15)
Blocks	7, Iona (11/15/15)
FG Made	6, three times (M.R. 1/16/16)
3PT Made	
FT Made	3, Iona (11/15/15)



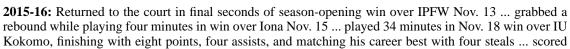


Contact: AARON LEAVITT Aaron.Leavitt@valpo.edu Office: 219.464.6953 Cell: 219.476.6680 www.valpoathletics.com

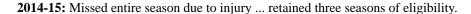
Valpo Sports Media Relations Athletics-Recreation Center 1009 Union Street Valparaiso IN 46383

# **#15 Lexus Williams**

# Guard \* 6'0" \* 160 lbs. \* R-Sophomore Chicago, III. Marist H.S.



nine points and handed out a pair of assists Nov. 19 in victory against Trinity Christian ... grabbed three rebounds and scored two points Jan. 18 in win at Youngstown State.



**2013-14:** Earned spot on the Horizon League All-Freshman Team for his rookie season ... appeared in all 34 games for the Crusaders, making 23 starts ... averaged 6.5 points and 2.4 assists per game, the latter ranking second on the team ... paced Valpo with 35 steals on the year ... scored in double figures eight times ... debuted with eight points in win over Murray State Nov. 8 ... earned first career start Nov. 23 versus James Madison and scored in double digits for the first time, hitting 5-of-7 from the floor for 12 points to go with season-high four steals ... played 51 minutes in triple-overtime contest against Mercer Nov. 29, scoring 15 points ... earned Horizon League Freshman of the Week honor Dec. 2 for performances against UCF (Nov. 26 - 10 points, four assists), Mercer and Cincinnati Christian (Nov. 30 - 11 points, career-high eight rebounds) ... scored 11 points in back-to-back games to kick off league play Jan. 2 against UIC and Jan. 4 at Oakland ... paced the Crusaders with a season-best 22 points in win at Detroit Jan. 15 ... hit 5-of-7 from the floor and 10-of-12 from the free throw line against the Titans ... followed with 12 points the next game versus Milwaukee Jan. 18 ... earned HL Freshman of the Week accolades for the second time Jan. 20 ... dished out season-high eight assists in win over Green Bay Jan. 29.

**Prep:** A four-year letterwinner for the Redhawks ... earned All-Conference honors as a senior ... led Marist to regional final during his final season after helping program capture the regional championship as a junior ... set program record for assists as a senior ... named SouthtownStar Boys Basketball Player of the Week in November of 2012 after averaging better than 26 points per game in leading Marist to the District 218 tournament title ... played AAU basketball for the D-Rose All-Stars for two years after previously playing with Ferrari.

**Personal:** Lexus is the son of Reggie and Annetta Williams ... major is accounting.

CAREER HIGHS	
Points	22, at Detroit (1/15/14)
Rebounds	8, Cincinnati Christian (11/30/13)
Assists	8, Green Bay (1/29/14)
Steals	4, three times (M.R. 11/18/15)
Blocks	1, three times (M.R. 2/1/14)
FG Made	6, Mercer (11/29/13)
<b>3PT Made</b>	3, twice (M.R. 1/4/14)
FT Made	10, at Detroit (1/15/14)

2015-16 SEASON HIGHS		
Points	9, Trinity Christian (11/19/15)	
Rebounds	3, at Youngstown St. (1/18/16)	
Assists	4, IU Kokomo (11/18/15)	
Steals	4, IU Kokomo (11/18/15)	
Blocks		
FG Made	3, twice (M.R. 11/19/15)	
3PT Made	2, IU Kokomo (11/18/15)	
FT Made	2, Trinity Christian (11/19/15)	

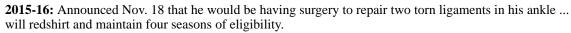


Contact: AARON LEAVITT Aaron.Leavitt@valpo.edu **Office:** 219.464.6953 **Cell:** 219.476.6680 www.valpoathletics.com

Valpo Sports Media Relations Athletics-Recreation Center 1009 Union Street Valparaiso IN 46383

# **#21 Derrik Smits**

Center \* 7'1" \* 235 lbs. \* Freshman Zionsville, Ind. Zionsville H.S.





**Prep:** Named an Indiana All-Star following his senior year at Zionsville H.S. ... had eight points, five rebounds and three blocks in Indiana's win over Kentucky to clinch two-game series sweep ... averaged 14.9 points, 5.8 rebounds and 2.6 blocks per game as a senior, helping lead Zionsville to 19 wins ... scored 10.6 points per game as a junior ... a two-time All-Conference honoree ... played AAU for Spiece Indy Heat.

Personal: Son of Rik and Candice Smits ... father played 12 seasons in the NBA for the Indiana Pacers and was an NBA All-Star in 1998.

# **2015-16 SEASON HIGHS**

Points

Rebounds

Assists Steals

**Blocks** 

FG Made

3PT Made

FT Made



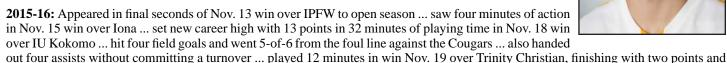


**Contact: AARON LEAVITT** Aaron.Leavitt@valpo.edu

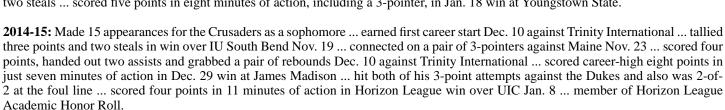
Office: 219.464.6953 Cell: 219.476.6680 www.valpoathletics.com Valpo Sports Media Relations Athletics-Recreation Center 1009 Union Street Valparaiso IN 46383

# #22 Nick Davidson

Guard \* 6'4" \* 195 lbs. \* Junior Munster, Ind. Andrean H.S.



two steals ... scored five points in eight minutes of action, including a 3-pointer, in Jan. 18 win at Youngstown State.



2013-14: Appeared in 14 games off the bench during his freshman season ... debuted Nov. 10 against North Park with five points and three rebounds ... scored season-best seven points versus Cincinnati Christian Nov. 30, including a perfect 4-of-4 effort from the foul line ... also tallied five assists against CCU ... knocked down 3-pointer at UCF Dec. 22 ... scored four points at Cleveland State Jan. 25.

Prep: A four-year letterwinner for the 59ers ... named Player of the Year by both the NWI Times and the Post-Tribune as a senior ... helped squad capture regional title in 2013 ... First Team All-Area in each of his final two seasons ... named an Indiana Junior All-Star following his junior season ... a four-time First Team All-Conference honoree ... helped Andrean earn sectional championships in each of his four seasons ... played AAU basketball for Meanstreets Basketball, along with teammate Jubril Adekoya ... Meanstreets won a number of tournaments, including adidas Invitational and Nike Best of the Midwest Tournament.

Personal: Nick is the son of Greg Davidson and Kathy Korwek ... major is nursing.

	CAREER HIGHS
Points	13, IU Kokomo (11/18/15)
Rebounds	3, North Park (11/10/13)
Assists	5, Cincinnati Christian (11/30/13)
Steals	2, three times (M.R. 11/19/15)
Blocks	
FG Made	4, IU Kokomo (11/18/15)
3PT Made	2, twice (M.R. 12/29/14)
FT Made	5, IU Kokomo (11/18/15)

2015-1	6 SEASON HIGHS
Points	13, IU Kokomo (11/18/15)
Rebounds	2, IU Kokomo (11/18/15)
Assists	4, IU Kokomo (11/18/15)
Steals	2, Trinity Christian (11/19/15)
Blocks	
FG Made	4, IU Kokomo (11/18/15)
3PT Made	1, at Youngstown St. (1/18/16)
FT Made	5, IU Kokomo (11/18/15)



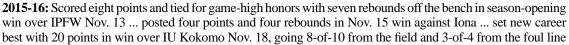
# Men's Basketball Game Notes

Contact: AARON LEAVITT Aaron.Leavitt@valpo.edu Office: 219.464.6953 Cell: 219.476.6680 www.valpoathletics.com

Valpo Sports Media Relations Athletics-Recreation Center 1009 Union Street Valparaiso IN 46383

# #23 Jubril Adekoya

# Forward \* 6'7" \* 230 lbs. \* Junior Tinley Park, III. Andrew H.S.





... also grabbed eight rebounds while playing 33 minutes in the starting assignment against the Cougars ... scored six points and pulled down three rebounds in Nov. 19 victory over Trinity Christian ... connected on all four of his field goal attempts, including a 3-pointer, for nine points Nov. 22 at #25/rv Oregon ... went a perfect 4-for-4 from the foul line in a six-point, four-rebound effort in Nov. 24 win at Oregon State ... posted six points and six rebounds Dec. 11 in win at Chicago State ... tallied five rebounds and three steals in Jan. 2 win to start Horizon League play against UIC ... matched season high with eight rebounds in win at Detroit Jan. 10 ... posted eight points and six rebounds in win over Milwaukee Jan. 14 ... finished with six points and five rebounds in Jan. 16 victory against Green Bay ... went 4-for-5 from the field and 4-for-4 from the foul line in 12-point effort in Jan. 18 win at Youngstown State.

**2014-15:** Appeared in 32 games for Valpo during his sophomore season, starting on four occasions ... named Horizon League Sixth Man of the Year ... averaged 4.7 points and 4.2 rebounds per game ... scored in double figures twice ... led the Crusaders in rebounding three times ... opened season with eight points and six rebounds in Nov. 14 win over East Tennessee State ... grabbed eight rebounds at Missouri Nov. 16 ... went 4-of-5 from the floor in eight-point, six-rebound effort Nov. 19 versus IU South Bend ... scored seven points, pulled down nine boards and handed out four assists without committing a turnover in Horizon League opener Jan. 2 at Oakland ... narrowly missed double-double in Jan. 8 win over UIC, going 4-of-5 from the field and finishing with 10 points and nine rebounds ... set a new career high Jan. 20 at Youngstown State, scoring 14 points on 7-of-8 shooting in just 19 minutes of action ... finished Horizon League play shooting 59.3% from the field ... member of Horizon League Academic Honor Roll ... went on Athletes in Action trip to Poland during summer of 2015.

2013-14: Saw action in all 34 games for the Crusaders as a freshman, starting 24 times ... averaged 5.8 points and 3.4 rebounds per game ... shot 53.7% from the floor on the season ... led Valpo in rebounding on four occasions ... went a perfect 4-for-4 from the floor for 11 points in second career game, Nov. 10 versus North Park - first of seven double-figure efforts on the year ... played 14 second-half minutes in comeback effort Nov. 20 at Evansville, recording four points, three rebounds and season-high six assists ... tallied seven points and eight rebounds in win over Cincinnati Christian Nov. 30 ... followed with 12-point, eight-rebound effort in Dec. 4 win at Ball State, going 5-of-6 from the floor ... narrowly missed double-double at Detroit Jan. 15, recording 11 points and nine rebounds ... scored season-best 13 points Jan. 23 at Youngstown State ... followed two games later with 5-of-6 effort from the field for 12 points in Jan. 29 win over Green Bay ... scored 11 points in return showdown with the Phoenix in Green Bay Feb. 20.

**Prep:** A four-year letterwinner for the Thunderbolts ... a Third Team All-State honoree as a senior ... two-time All-Area and three-time All-Conference honoree ... finished career as school's all-time leading scorer and rebounder ... also set program records for single-game and single-season rebound totals, as well as mark for most free throws in a game and most field goals in a career ... three-time First Team All-Tournament honoree at Kankakee Holiday Tournament, earning MVP honors in 2012 ... also earned two letters in track and field, setting freshman and sophomore distance records in the discus and shot put ... played AAU basketball for Meanstreets Basketball, along with teammate Nick Davidson ... Meanstreets

	CAREER HIGHS
Points	20, IU Kokomo (11/18/15)
Rebounds	9, three times (M.R. 1/8/15)
Assists	6, at Evansville (11/20/13)
Steals	4, at Oakland (1/4/14)
Blocks	2, IU South Bend (11/19/14)
FG Made	8, IU Kokomo (11/18/15)
<b>3PT Made</b>	1, 10 times (M.R. 1/16/16)
FT Made	5, twice (M.R. 1/23/14)

won a number of tournaments, including adidas Invitational and Nike Best of the Midwest Tournament.

**Personal:** Jubril is the son of Ade and Sade Adekoya ... major is sports management with a business minor.

2015-1	6 SEASON HIGHS
Points	20, IU Kokomo (11/18/15)
Rebounds	8, twice (M.R. 1/10/16)
Assists	2, three times (M.R. 1/16/16)
Steals	3, UIC (1/2/16)
Blocks	1, four times (M.R. 1/8/16)
FG Made	8, IU Kokomo (11/18/15)
3PT Made	1, five times (M.R. 1/16/16)
FT Made	4, twice (M.R. 1/18/16)



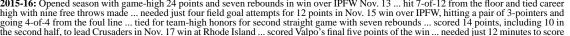


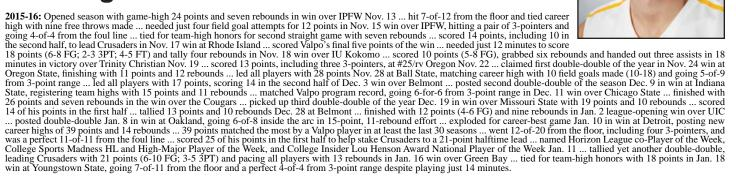
**Contact: AARON LEAVITT** Aaron.Leavitt@valpo.edu

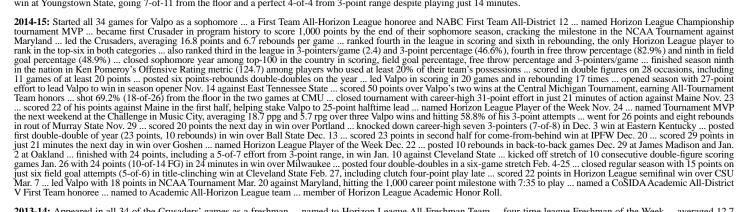
Office: 219.464.6953 Cell: 219.476.6680 www.valpoathletics.com Valpo Sports Media Relations Athletics-Recreation Center 1009 Union Street Valparaiso IN 46383

# #25 Alec Peters

# Forward \* 6'9" \* 230 lbs. \* Junior Washington, III. Washington H.S.







2013-14: Appeared in all 34 of the Crusaders' games as a freshman ... named to Horizon League All-Freshman Team ... four-time league Freshman of the Week ... averaged 12.7 points and 4.8 rebounds per game on the season ... highest-scoring Valpo freshman since Lubos Barton in 1998-99 ... posted most rebounds by a Crusader freshman since Raitis Grafs in 1999-2000 ... led Crusaders in scoring 12 times and in rebounding on nine occasions ... finished season 10th in the league in field goal percentage (.490), 3-point percentage (.383) and 3-pointers/game (1.7) ... also ranked among league's top-15 in scoring and free throw percentage (.773) ... debuted with 12 points and eight rebounds in win over Murray State Nov. 8 ... earned first league Freshman of the Week award Nov. 11 ... registered a double-double at Ohio Nov. 17 with 16 points and a season-high 13 rebounds ... followed by scoring 30 points at Evansville Nov. 20 ... hit 10-of-15 from the floor, including seven 3-pointers, against the Purple Aces ... 30 points matched the most by a Valpo freshman since Grafs in January of 2000 ... followed with a 15-point effort versus James Madison next time out ... picked up HL Freshman of the Week honors Nov. 25 ... narrowly missed double-double with 22 points and nine rebounds in triple-OT outing against Mercer Nov. 29 ... tallied second 30-point effort of the season Dec. 14 in win over Loyola Marymount, going 9-16 from the field (4-7 3PT) and 8-of-9 from the foul line ... became just the fifth Crusader in the past two decades to score 30+ points at least twice in a career ... awarded league Player of the Week honor from College Sports Madness and earned third HL Freshman of the Week accolade Dec. 16 ... closed season strong, scoring in double figures in eight of the Crusaders' last ten games and leading Valpo in scoring eight times ... opened stretch with 16-point effort against Detroit Feb. 7 ... poured in 22 points, including five 3-pointers, in win over Youngstown State Feb. 22 ... received final HL Freshman of the We

-	0		110
( : Δ	REE	Z HIC	iHS.

39, at Detroit (1/10/16) **Points** Rebounds 14, at Detroit (1/10/16) **Assists** 5, Mercer (11/29/13) **Steals** 4, Ball St. (12/13/14) **Blocks** 2, twice (M.R. 3/7/15) **FG Made** 12, at Detroit (1/10/16) **3PT Made** 7, twice (M.R. 12/3/14) 11, at Detroit (1/10/16) FT Made

Prep: A four-year letterwinner for the Panthers ... finished fifth in Illinois Mr. Basketball voting as a senior ... led Washington to 28 wins and a spot in the regional finals in his final season ... a First Team All-State selection in each of his final two seasons ... also twice earned First Team All-Conference honors team led squad to title at State Farm Tournament of Champions as a senior, earning tournament MVP honors ... played AAU basketball for Peoria Irish ... also earned two letters in football.

Personal: Alec is the son of Jeff and Carrie Peters ... major is sports management.

2015-1	16 SEASON HIGHS
Points	39, at Detroit (1/10/16)
Rebounds	14, at Detroit (1/10/16)
Assists	3, twice (M.R. 12/3/15)
Steals	3, Iona (11/15/15)
Blocks	1, five times (M.R. 1/10/16)
FG Made	12, at Detroit (1/10/16)
<b>3PT Made</b>	6, at Chicago State (12/11/15)
FT Made	11 at Detroit (1/10/16)

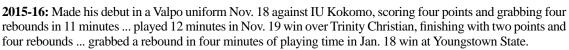




Contact: AARON LEAVITT Aaron.Leavitt@valpo.edu Office: 219.464.6953 Cell: 219.476.6680 www.valpoathletics.com Valpo Sports Media Relations Athletics-Recreation Center 1009 Union Street Valparaiso IN 46383

# #30 Chandler Levingston Simon

# Forward \* 6'7" \* 230 lbs. \* R-Sophomore Vernon Hills, III. \* Stevenson [UMKC]





2014-15: Joined Crusader program as a walk-on ... sat out season due to NCAA transfer regulations ... retained three seasons of eligibility.

2013-14 (UMKC): Appeared in eight games in his freshman season with the Kangaroos.

**Prep:** Spent one season prior to his collegiate career at St. John's [Wis.] Military Academy, serving as team captain ... a two-year letterwinner for the Patriots ... helped Stevenson to a regional title in 2010 ... played AAU for First Class (2011), helping team to Sweet 16 at nationals, and Indiana Dawgs (2012).

**Personal:** Chandler is the son of Cliff Levingston and Denice Simon ... Cliff played 11 seasons in the NBA and won a pair of NBA championships in the early 1990's with the Chicago Bulls ... older siblings David and Kelsey both played Division I basketball as well ... major is business.

# 2015-16 SEASON HIGHS

 Points
 4, IU Kokomo (11/18/15)

 Rebounds
 4, twice (M.R. 11/19/15)

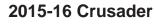
 Assists
 1, Trinity Christian (11/19/15)

Steals

Blocks FC Mo

**FG Made** 2, IU Kokomo (11/18/15)

3PT Made FT Made





**Contact: AARON LEAVITT** Aaron.Leavitt@valpo.edu

Office: 219.464.6953 Cell: 219.476.6680 www.valpoathletics.com Valpo Sports Media Relations Athletics-Recreation Center 1009 Union Street Valparaiso IN 46383

# **Exhibition Game Tuesday, Nov. 3, 2015** Valpo 75, Ulndy 67

Official Basketball Box Score -- Game Totals -- Final Statistics Indianapolis vs Valparaiso 11/03/15 7:00 p.m. at Valparaiso, Ind. (ARC)

IIIu	iai iapolio 01														
			Total	3-Ptr		Re	boun	ds							
**	Player		FG-FGA	FG-FGA	FT-FTA	Off	Def	Tot	PF	TP	Α	TO	Blk	Stl	Min
10	RAMBO, Tyler	f	5-17	0-3	4-4	4	3	7	3	14	1	4	0	0	29
32	SLAVIK, Andrej	С	0-3	0-0	0-0	0	5	5	3	0	0	- 1	2	2	18
03	LOYD, Jordan	9	4-13	0-6	6-8	2	9	11	4	14	3	2	0	2	36
11	BARKER, Lucas	9	3-11	1-4	4-6	0	5	5	1	11	7	2	0	2	36
30	DAVIDSON, Eric	g	4-8	3-5	2-2	0	2	2	2	13	- 1	- 1	0	-1	30
22	BOND-FLOURNOY, J.		0-0	0-0	1-2	0	0	0	0	- 1	0	- 1	0	- 1	6
24	RETIC, Joe		1-6	0-3	0-0	0	0	0	2	2	1	1	0	- 1	14
44	KEMPSON, Jesse		3-5	2-4	2-3	2	2	4	5	10	0	0	0	0	22
45	CROCKER, Jamel		1-4	0-0	0-0	2	- 1	3	3	2	0	0	0	0	9
	Team					3	2	5							
	Totals		21-67	6-25	19-25	13	29	42	23	67	13	12	2	9	200

FG % 1st Half:	6-31	19.4%	2nd half:	15-36	41.7%	Game:	21-67	31.3%	De
3FG % 1st Half:	4-10	40.0%	2nd half:	2-15	13.3%	Game:	6-25	24.0%	Reb
FT % 1st Half:	12-15	80.0%	2nd half:	7-10	70.0%	Game:	19-25	76.0%	

Valparaiso 75	5

88	Player		FG-FGA	FG-FGA	FT-FTA	Off	Def	Tot	PF	TP	Α	TO	Blk	Stl	Min
25	PETERS, Alec	f	10-17	2-4	12-15	2	4	6	0	34	1	1	1	0	28
14	FERNANDEZ, Vashil	О	1-2	0-0	5-10	2	4	6	2	7	0	3	4	0	24
00	CARTER, Keith	9	3-6	2-3	0-0	0	3	3	3	8	2	3	1	0	24
02	WALKER, Tevonn	9	1-5	0-2	1-2	0	2	2	4	3	1	- 1	0	2	28
05	WALKER, Darien	g	3-9	0-2	3-3	0	8	8	2	9	3	- 1	1	1	24
03	JOSEPH, Max		1-3	0-0	0-0	1	2	3	2	2	4	2	0	-1	16
10	SKARA, David		1-5	0-2	0-0	1	2	3	1	2	1	0	0	0	18
11	HAMMINK, Shane		1-4	0-0	0-0	0	3	3	0	2	1	- 1	1	- 1	12
15	WILLIAMS, Lexus		0-0	0-0	0-0	0	0	0	0	0	0	0	0	0	0+
21	SMITS, Derrik		2-6	0-0	0-0	1	2	3	1	4	1	0	1	0	12
22	DAVIDSON, Nick		0-0	0-0	0-0	0	0	0	0	0	0	0	0	0	0+
23	ADEKOYA, Jubril		2-5	0-1	0-0	3	3	6	4	4	0	1	0	0	14
	Team					2	3	5							
	Totals		25-62	4-14	21-30	12	36	48	19	75	14	13	9	5	200
38	FG % 1st Half: 15-37 40.5% FG % 1st Half: 4-10 40.0% FT % 1st Half: 5-6 83.3%	2r	nd half: 0	1-25 40.0 1-4 0.0 1-24 66.1	0% Ga	me:	25-62 4-14 21-30	2	0.3% 8.6% 0.0%						Deadball Rebounds 5

Score by periods	1st	2nd	Total
Indianapolis	28	39	67
Valparaiso	39	36	75

Last FG - UINDY 2nd-00:34, VALPO 2nd-03:59. Largest lead - UINDY None, VALPO by 14 1st-05:41. I IINDY led for 00:00. VALPO led for 38:25. Game was tied for 01:35

Points	In Paint	Off T/O	2nd Chance	Fast Break	Bench
UINDY	24	10	9	8	15
VALPO	36	8	14	11	14

# Game #3 Tuesday, Nov. 17, 2015 Valpo 58, Rhode Island 55

Official Basketball Box Score -- Game Totals -- Final Statistic Valparaiso vs Rhode Island 11/17/15 10:00 AM at Kingston, R.I. (Thomas M. Ryan Center)

# Valparaiso 58 • 3-0

V di	paraiso 30 * 3-0														
			Total	3-Ptr		Re	boun	ds							
**	Player		FG-FGA	FG-FGA	FT-FTA	Off	Def	Tot	PF	TP	Α	TO	Blk	Stl	Min
14	FERNANDEZ, Vashil	f	6-12	0-0	0-1	2	2	4	4	12	0	4	2	1	29
25	PETERS, Alec	f	4-12	1-5	5-5	0	5	5	3	14	1	3	0	0	37
00	CARTER, Keith	g	4-7	2-4	2-2	0	5	5	2	12	2	3	0	3	34
02	WALKER, Tevonn	g	6-11	0-1	0-1	1	4	5	3	12	2	- 1	- 1	2	31
05	WALKER, Darien	g	0-4	0-1	2-2	- 1	8	9	1	2	0	1	0	- 1	24
01	NICKERSON, E. Victor		0-3	0-0	0-0	0	4	4	1	0	0	2	0	0	10
03	JOSEPH, Max		0-1	0-0	0-0	1	- 1	2	1	0	0	1	0	0	6
11	HAMMINK, Shane		1-3	0-0	0-0	-1	2	3	2	2	1	- 1	1	- 1	15
23	ADEKOYA, Jubril		1-1	0-0	2-2	0	0	0	2	4	0	0	0	0	14
	Team					3	- 1	4				- 1			
	Totals		22-54	3-11	11-13	9	32	41	19	58	6	17	4	8	200
3	FG % 1st Half: 8-30 26.7% FG % 1st Half: 0-7 0.0%	21	d half:	I-24 58:	0% Ga		22-54 3-11	2	0.7%						Deadball Rebounds

#### Rhode Island 55 • 1-1

**	Player		FG-FGA	FG-FGA	FT-FTA	Off	Def	Tot	PF	TP	Α	TO	Blk	Stl	Min
12	MARTIN, Hassan	f	4-11	0-0	2-6	4	6	10	2	10	0	5	6	- 1	38
23	IVERSON, Kuran	f	2-6	0-0	2-2	-1	- 1	2	4	6	- 1	3	- 1	- 1	21
01	GARRETT, Jarvis	g	3-7	1-2	4-7	0	2	2	1	11	3	2	0	- 1	37
04	McGLYNN, Four	g	4-11	3-7	2-3	0	2	2	1	13	2	0	0	3	35
32	TERRELL, Jared	д	4-14	2-5	1-2	0	6	6	3	11	- 1	2	- 1	- 1	36
25	THOMPSON, Christion		0-0	0-0	0-0	0	0	0	0	0	0	0	0	0	10
33	WATSON, Earl		1-2	0-0	2-4	0	5	5	1	4	0	2	- 1	1	21
45	AKELE, Nicola		0-0	0-0	0-0	0	0	0	1	0	0	0	0	0	2
	Team					3	3	6							
	Totals		18-51	6-14	13-24	8	25	33	13	55	7	14	9	8	200
	FG % 1st Half: 6-25 24.0% 3FG % 1st Half: 3-7 42.9% FT % 1st Half: 5-12 41.7%	21	d half: 3	1-26 46. 1-7 42. 1-12 66.	9% Ga	me:	18-51 6-14 13-24	- 4	5.3% 2.9% 4.2%						Deadba teboun: 4

		_					
e by periods	1st	2nd	Total		In	Off	2nd
alparaiso	18	40	58	Points VALPO	Paint 32	T/O	Chance
node Island	20	35	55	URI	22	16	7

# Game #1 Friday, Nov. 13, 2015 Valpo 78, IPFW 64

Official Basketball Box Score -- Game Totals -- Final Statistics IPFW vs Valparaiso 11/13/15 7:30 p.m. at Valparaiso, Ind. (ARC)

#### IPFW 64 • 0-1

	Player		FG-FGA	FG-FGA	FT-FTA	Off	Def	Tot	PF	TP	Α	TO	Blk	Stl	Min
44	Joe Reed	f	3-7	1-3	0-1	1	1	2	4	7	2	2	0	0	26
45	Brent Calhoun	0	0-1	0-0	0-0	0	3	3	5	0	- 1	0	0	0	19
00	Mo Evans	g	6-10	2-4	3-4	0	- 1	- 1	3	17	3	5	0	0	28
04	John Konchar	9	4-6	0-1	3-6	0	3	3	4	11	- 1	- 1	0	2	28
10	Max Landis	9	5-9	3-6	1-2	0	4	4	3	14	4	4	0	3	39
02	DeAngelo Stewart		0-0	0-0	0-0	0	2	2	-1	0	0	0	- 1	0	11
05	Charles Ruise Jr.		2-7	2-3	2-2	0	2	2	3	8	- 1	0	0	1	16
12	Michael Calder		3-5	1-2	0-0	0	0	0	2	7	- 1	2	0	0	13
34	Racine Talla		0-6	0-3	0-0	1	3	4	2	0	0	4	- 1	0	18
50	Andrew Poulter		0-1	0-0	0-0	0	0	0	0	0	0	0	0	0	2
_	Team					5	3	8							
	Totals		23-52	9-22	9-15	7	22	29	27	64	13	18	2	6	200
	FG % 1st Half: 11-26 FG % 1st Half: 5-10			2-26 46. -12 33.		me: me:	23-52 9-22		4.2% 0.9%						Deadball lebounds

#### Valparaiso 78 • 1-0

	Player		FG-FGA	FG-FGA	FT-FTA	Off	Def	Tot	PF	TP	Α	TO	Blk	Stl	Min
25	PETERS, Alec	- 1	7-12	1-4	9-10	3	4	7	1	24	0	1	0	1	32
14	FERNANDEZ, Vashil	c	2-2	0-0	0-2	1	2	3	4	4	- 1	3	- 1	1	19
00	CARTER, Keith	g	2-5	1-2	5-7	1	0	- 1	3	10	4	1	0	3	30
02	WALKER, Tevonn	g	3-8	1-2	1-3	0	- 1	- 1	-1	8	- 1	1	0	1	24
05	WALKER, Darien	9	0-4	0-2	0-0	0	2	2	1	0	- 1	1	0	1	19
03	JOSEPH, Max		0-1	0-1	0-2	0	2	2	1	0	2	2	0	1	11
10	SKARA, David		5-8	2-3	2-2	2	5	7	3	14	3	0	2	1	27
11	HAMMINK, Shane		2-3	0-1	6-8	0	3	3	1	10	0	2	0	1	16
15	WILLIAMS, Lexus		0-0	0-0	0-0	0	0	0	0	0	0	0	0	0	0+
22	DAVIDSON, Nick		0-0	0-0	0-0	0	0	0	0	0	0	0	0	0	0+
23	ADEKOYA, Jubril		3-7	0-1	2-4	2	5	7	0	8	- 1	1	- 1	0	22
	Team					2	4	6							
	Totals		24-50	5-16	25-38	11	28	39	15	78	13	12	4	10	200
3	FG % 1st Half: 1-8 12	.5% 2n	d half: 4	-24 54.: -8 50.	0% Ga	me:	24-50 5-16	3	8.0% 1.3%						Deadball lebounds
									5.8%						6

Officials: Bryan Anslinger, Larry Martin, Michael Brya Technical fouls: IPFW-None. Valparaiso-None. Attendance: 4117

Score by periods	1st	2nd	Total
IPFW	29	35	64
Valparaiso	34	44	78

Last FG - IPPW 2nd-01:18, VALPO 2nd-00:44. Largest lead - IPPW by 2 1st-17:57, VALPO by 14 2nd-00:24. IRPW led for 00:19, VALPO led for 20:09, Camp, was find for 02:01

Points	In Paint	Off T/O	2nd Chance	Fast Rmak	Rench
IPFW	24	9	6	5	15
VALPO	30	21	11	12	32
			4 times.		

# Game #4 Wednesday, Nov. 18, 2015 Valpo 78, IU Kokomo 40

# IU Kokomo 40 • 0-4

			Total	3-Ptr		Re	boun	ds							
**	Player		FG-FGA	FG-FGA	FT-FTA	Off	Def	Tot	PF	TP	Α	TO	Blk	Stl	Min
42	Micah Pier	С	3-4	0-0	2-3	1	0	1	3	8	0	0	0	0	18
11	Devon Burton	9	0-2	0-1	0-0	- 1	0	- 1	-1	0	- 1	0	0	0	11
20	Trent Elliot	9	3-14	1-6	0-0	- 1	2	3	2	7	- 1	4	0	0	30
24	Jerome Campbell	9	2-6	0-0	0-0	0	4	4	2	4	4	5	0	- 1	27
33	Christian Smith	9	2-8	1-5	2-2	0	1	- 1	-1	7	0	- 1	0	1	24
04	Jonathan Hurt		0-2	0-2	2-2	0	2	2	1	2	1	0	0	0	13
21	Bryan Powell		0-4	0-4	0-0	- 1	9	10	-1	0	0	2	0	0	30
22	David Kelly		2-5	1-3	3-4	0	3	3	4	8	0	1	- 1	0	18
41	Toby Vanliew		1-3	0-2	2-3	- 1	0	- 1	0	4	0	0	- 1	0	14
50	Stephen Calhoun		0-1	0-0	0-1	0	0	0	3	0	0	1	0	0	15
	Team					- 1	2	3							
	Totals		13-49	3-23	11-15	6	23	29	18	40	7	14	2	2	200
3	FG % 1st Half: 2-12	16.7% 2	nd half: 1	-22 31. -11 9.	1% Gar	me:	13-49 3-23	- 1	6.5% 3.0%						Deadball lebounds

			Total	3-Ptr		Re	boun	ds							
	Player		FG-FGA	FG-FGA	FT-FTA	Off	Def	Tot	PF	TP	Α	TO	Blk	Stl	Min
01	NICKERSON, E. Victor	f	1-4	0-2	2-4	0	9	9	0	4	- 1	4	0	2	35
23	ADEKOYA, Jubril	f	8-10	1-1	3-4	1	7	8	4	20	- 1	1	0	0	33
25	PETERS, Alec	f	6-8	2-3	4-5	0	4	4	-1	18	2	0	0	1	12
02	WALKER, Tevonn	g	2-3	1-2	0-1	0	0	0	1	5	0	0	- 1	0	8
03	JOSEPH, Max	9	2-6	1-3	1-3	3	4	7	-1	6	5	0	0	2	35
15	WILLIAMS, Lexus		3-9	2-6	0-0	1	-1	2	0	8	4	1	0	4	34
22	DAVIDSON, Nick		4-12	0-4	5-6	0	2	2	3	13	4	0	0	1	32
30	LEVINGSTON SIMON, C.		2-3	0-0	0-0	2	2	4	5	4	0	- 1	0	0	-11
	Team					2	3	5							
	Totals		28-55	7-21	15-23	9	32	41	15	78	17	7	- 1	10	200
3	FG % 1st Half: 18-29 62.1% FG % 1st Half: 5-12 41.7% FT % 1st Half: 12-19 63.2%	21	nd half: 2	0-26 38.5 2-9 22.5 3-4 75.6	2% Gar	me:	28-55 7-21 15-23	3	0.9% 3.3% 5.2%						Deadball lebounds 3,1

Score by periods	1st	2nd	Total
IU Kokomo	18	22	40
Valparaiso	53	25	78



# Game #2 Sunday, Nov. 15, 2015 Valpo 83, Iona 58

Official Basketball Box Score — Game Totals — Final Statistics lona vs Valparaiso 11/15/15 1:30 p.m. at Valparaiso, Ind. (ARC)

#### Iona 58 • 0-1

			Total	3-Ptr		Re	boun	ds							
**	Player		FG-FGA	FG-FGA	FT-FTA	Off	Def	Tot	PF	TP	A	TO	Blk	Sti	Min
23	Washington, Jordan	f	3-8	0-0	2-2	2	3	5	3	8	0	- 1	0	0	15
25	Rountree, Aaron	f	2-4	0-0	0-0	0	4	4	4	4	1	2	2	- 1	19
01	Williams, Isaiah	9	3-10	2-6	0-0	0	3	3	3	8	0	2	0	- 1	31
04	Casimir, Schadrac	9	2-4	0-0	0-0	0	2	2	1	4	- 1	- 1	0	- 1	22
05	English, A.J.	9	2-7	0-2	8-10	0	3	3	1	12	5	3	0	0	35
00	McGill, Rickey		0-1	0-1	0-0	0	- 1	- 1	0	0	0	2	0	0	3
02	Amayo, Kelvin		1-7	1-1	0-0	0	- 1	- 1	2	3	2	3	0	2	14
03	Muhammad, Ibn		0-2	0-2	2-2	0	0	0	2	2	1	0	0	- 1	9
13	Proctor, Jahaad		1-4	1-4	0-0	- 1	3	4	- 1	3	0	0	0	0	9
15	Much, Deyshonne		3-11	2-6	4-4	1	4	5	4	12	2	- 1	- 1	3	24
22	Bessick, Taylor		1-3	0-0	0-0	3	3	6	4	2	0	- 1	0	0	12
24	Nwokeabia, Benjamin		0-1	0-1	0-0	0	0	0	1	0	0	0	0	0	3
33	Westrop, Saren		0-0	0-0	0-0	0	0	0	0	0	0	0	0	0	- 4
	Team					4	0	4				- 1			
	Totals		18-62	6-23	16-18	11	27	38	26	58	12	17	3	9	200

FG % 1st Half: 10-31 32.3% 2nd half: 8-31 25.8% Game: 18-62 29.0% 3FG % 1st Half: 3-8 37.5% 2nd half: 3-15 20.0% Game: 6-23 26.1% FT % 1st Half: 2-2 10.00% 2nd half: 14-16 87.5% Game: 16-18 88.9%

#### Valparaiso 83 • 2-0

			Total	3-Ptr		Re	boun	ds							
88	Player		FG-FGA	FG-FGA	FT-FTA	Off	Def	Tot	PF	TP	A	TO	Blk	Stl	Min
25	PETERS, Alec	f	3-4	2-3	4-4	0	7	7	0	12	- 1	- 1	1	3	27
14	FERNANDEZ, Vashil	С	1-5	0-0	3-4	3	4	7	2	5	0	2	7	- 1	26
00	CARTER, Keith	9	4-6	3-5	0-1	0	4	4	2	11	5	- 1	0	0	19
02	WALKER, Tevonn	9	5-8	1-2	6-6	0	0	0	3	17	3	- 1	0	- 1	20
05	WALKER, Darien	9	1-7	1-4	1-2	0	- 1	- 1	0	4	- 1	2	0	0	16
01	NICKERSON, E. Victor		3-6	0-0	4-4	1	- 1	2	1	10	0	0	0	0	12
03	JOSEPH, Max		0-5	0-2	2-3	1	4	5	4	2	5	- 1	0	3	21
10	SKARA, David		1-3	0-1	0-2	0	- 1	- 1	3	2	0	3	- 1	0	18
11	HAMMINK, Shane		4-6	2-3	6-8	- 1	6	7	3	16	0	3	0	0	18
15	WILLIAMS, Lexus		0-2	0-2	0-0	0	- 1	- 1	0	0	0	0	0	0	4
22	DAVIDSON, Nick		0-0	0-0	0-0	0	0	0	0	0	0	0	0	0	4
23	ADEKOYA, Jubril		1-2	0-0	2-2	0	4	4	2	4	0	- 1	0	0	15
	Team					3	0	3				- 1			
	Totals		23-54	9-22	28-36	9	33	42	20	83	15	16	9	8	200
	FG % 1st Half: 14-30 46.7% 3FG % 1st Half: 7-14 50.0% FT % 1st Half: 7-13 53.8%	2r	d half: 2	-24 37. 1-8 25. 1-23 91.	0% Ga	me:	23-54 9-22 28-36	4	2.6% 0.9% 7.8%						Deadba Rebound 3

Officials: James Breeding, Brent Hampton, Tim Gattis Technical fouls: Iona-None. Valparaiso-None.

Score by periods	1st	2nd	Total
lona	25	33	58
Valparaiso	42	41	83

# Game #5 Thursday, Nov. 19, 2015 Valpo 89, Trinity Christian 42

Official Basketball Box Score -- Game Totals -- Final St Trinity Christian vs Valparaiso 11/19/15 7:00 p.m. at Valparaiso, Ind. (ARC)

## Trinity Christian 42

		I otal	3-Ptf		. Ke	boun	as .							
0.0	Player	FG-FGA	FG-FGA	FT-FTA	Off	Def	Tot	PF	TP	Α	TO	Blk	Stl	Min
24	Perry, Jordan f	7-21	1-5	2-5	2	2	4	3	17	1	2	- 1	0	33
50	Garrett, Nari c	1-7	0-0	0-0	2	2	4	2	2	- 1	- 1	- 1	0	22
21	Cantu, Christian g	0-1	0-0	0-0	- 1	2	3	3	0	- 1	0	0	0	13
22	Jonkman, Caleb g	3-9	3-7	1-2	0	2	2	3	10	2	4	0	-1	29
23	Birgans, Myles g	1-6	1-4	0-2	0	0	0	0	3	0	2	0	0	21
10	Tubbs, Ryan	1-1	0-0	0-1	2	2	4	1	2	6	3	0	- 1	23
20	Veldheer, Matt	0-1	0-1	0-0	0	0	0	0	0	0	0	0	0	2
30	Johnson, Aaron	0-3	0-3	0-0	0	0	0	2	0	0	0	0	2	8
32	Buffham, David	0-0	0-0	0-0	0	2	2	2	0	- 1	0	0	0	10
35	Austell, Zack	2-7	2-5	0-0	1	2	3	2	6	- 1	3	- 1	- 1	19
40	Zylstra, Tyler	0-1	0-0	0-0	- 1	0	- 1	0	0	0	0	0	0	2
45	Haan, Aaron	0-0	0-0	0-0	0	1	- 1	0	0	0	0	0	0	2
51	Brinks, Ben	1-1	0-0	0-2	1	2	3	4	2	0	0	0	0	16
	Team				2	2	4							
	Totals	16-58	7-25	3-12	12	19	31	22	42	13	15	3	5	200


FG % 1st Half: 10-28 35.7% 2nd half: 6-30 20.0% Game: 16-58 27.6% 3FG % 1st Half: 4-10 40.0% 2nd half: 3-15 20.0% Game: 7-25 28.0% FT % 1st Half: 3-7 42-9% 2nd half: 0-5 0.0% Game: 3-12 25.0%

88	Player		FG-FGA	FG-FGA	FT-FTA	Off	Def	Tot	PF	TP	Α	TO	Blk	Stl	Min
25	PETERS, Alec	f	5-8	0-1	0-0	3	3	6	1	10	3	- 1	0	0	18
14	FERNANDEZ, Vashil	c	5-6	0-0	1-3	3	7	10	0	11	2	0	1	2	21
00	CARTER, Keith	g	2-4	0-2	1-2	0	5	5	1	5	3	2	1	0	15
02	WALKER, Tevonn	g	3-4	1-2	3-4	0	3	3	3	10	2	- 1	0	- 1	15
05	WALKER, Darien	g	9-17	1-7	1-1	- 1	9	10	1	20	- 1	- 1	0	- 1	31
01	NICKERSON, E. Victor		1-5	0-2	3-4	2	1	3	3	5	2	3	0	0	21
03	JOSEPH, Max		2-6	1-4	4-4	0	- 1	- 1	2	9	0	0	0	- 1	29
15	WILLIAMS, Lexus		3-5	1-3	2-3	- 1	1	2	1	9	2	0	0	- 1	13
22	DAVIDSON, Nick		1-2	0-0	0-0	0	- 1	- 1	1	2	- 1	0	0	2	12
23	ADEKOYA, Jubril		2-3	0-0	2-2	2	1	3	1	6	- 1	- 1	0	- 1	13
30	LEVINGSTON SIMON, C.		1-2	0-0	0-0	- 1	3	4	2	2	- 1	0	0	0	12
	Team					- 1	1	2							
	Totals		34-62	4-21	17-23	14	36	50	16	89	18	9	2	9	200

Score by periods	1st	2nd	Total
Trinity Christian	27	15	42
Valparaiso	48	41	89

FG % 1st Half: 19-34 55.9% 2nd half: 15-28 53.8% Game: 34-62 54.8% SFG % 1st Half: 1-10 10.0% 2nd half: 3-11 27.3% Game: 4-21 19.0% FT % 1st Half: 9-14 64.3% 2nd half: 8-9 88.9% Game: 17-23 73.9%







**Contact: AARON LEAVITT** Aaron.Leavitt@valpo.edu

Office: 219,464,6953 Cell: 219.476.6680 www.valpoathletics.com Valpo Sports Media Relations Athletics-Recreation Center 1009 Union Street Valparaiso IN 46383

# Game #6 Sunday, Nov. 21, 2015 #25/rv Oregon 73, Valpo 67

Official Basketball Box Score -- Game Totals -- Final Statistics Valparaiso vs Oregon 11-22-15 3:02 PM at Matthew Knight Arena, Eugene, Ore.

va	Iparaiso	67 • 3	5-1	

		Total	3-1-0		Re	DOUI	us							
##	Player	FG-FGA	FG-FGA	FT-FTA	Off	Def	Tot	PF	TP	Α	TO	Blk	Stl	Min
25	PETERS, Alec f	4-9	3-7	2-3	1	2	3	2	13	2	3	0	1	35
14	FERNANDEZ, Vashil	1-4	0-0	0-0	3	4	7	4	2	0	0	4	0	21
00	CARTER, Keith 9	3-9	1-5	1-1	3	4	7	4	8	2	2	- 1	- 1	30
02	WALKER, Tevonn g	6-13	2-7	0-0	1	2	3	2	14	2	-1	0	0	30
05	WALKER, Darien	3-9	3-7	2-2	0	4	4	2	11	- 1	2	0	3	22
01	NICKERSON, E. Victor	0-1	0-1	0-0	0	0	0	2	0	0	2	0	0	5
03	JOSEPH, Max	0-0	0-0	0-0	0	0	0	1	0	1	1	0	0	11
11	HAMMINK, Shane	5-11	0-4	0-0	0	3	3	1	10	4	4	0	- 1	23
23	ADEKOYA, Jubril	4-4	1-1	0-0	- 1	- 1	2	3	9	0	- 1	0	0	23
	Team				- 1	- 1	2							
	Totals	26-60	10-32	5-6	10	21	31	21	67	12	16	5	6	200

FG % 1st Half: 15-33 45.5% 2nd half: 11-27 40.7% Game: 26-60 43.3% 3FG % 1st Half: 4-14 28.6% 2nd half: 61-18 33.3% Game: 10-32 31.3% FT % 1st Half: 1-2 50.0% 2nd half: 44 100.0% Game: 5-6 83.3%

### Oregon 73 • 4-0

**	Player		FG-FGA	FG-FGA	FT-FTA	Off	Def	Tot	PF	TP	Α	TO	Blk	Stl	Min
23	Cook, Elgin	f	3-9	0-2	7-7	1	3	4	3	13	3	2	0	2	34
24	Brooks, Dillon	f	12-24	0-3	2-2	8	5	13	3	26	0	3	0	- 1	36
25	Boucher, Chris	С	0-5	0-1	3-5	-1	8	9	0	3	- 1	- 1	3	2	35
02	Benson, Casey	9	2-4	1-2	1-4	0	- 1	- 1	3	6	4	0	0	0	34
05	Dorsey, Tyler	g	7-9	3-4	4-5	- 1	4	5	1	21	- 1	4	0	2	33
00	Benjamin, Dwayne		0-5	0-3	0-0	0	- 1	- 1	1	0	0	0	0	2	19
21	Small, Kendall		2-2	0-0	0-1	0	0	0	0	4	0	3	0	0	6
35	Manuel, Trevor		0-0	0-0	0-0	0	- 1	- 1	0	0	0	0	0	0	2
41	Sorkin, Roman		0-0	0-0	0-0	0	0	0	0	0	0	0	0	0	- 1
	Team					3	- 1	4							
	Totals		26-58	4-15	17-24	14	24	38	11	73	9	13	3	9	200
	3FG % 1st Half: 1-5 20	0.0% 2r	d half: 3	i-30 50.1 -10 30.1 '-9 77.1	0% Ga	me:	26-58 4-15 17-24	2	4.8% 6.7% 0.8%						Deadball tebounds 4,1

Officials: Dick Cartmell, Gregory Nixon, Rick Batsell Technical fouls: Valparaiso-None. Oregon-None. Attendance: 5752

Points VALPO ORE	In Paint 24 34	Off T/O 16 13	2nd Chance 9 12	Fast Break 9 6	Bench 19 4
	Sco	ore tied -	10 times.		

# Game #7 Tuesday, Nov. 23, 2015 Valpo 63, Oregon State 57

Official Basketball Box Score – Game Totals – Final Statistics Valparaiso vs Oregon State 11/24/15 6:00 PM at Corvallis, Ore. (Gill Coliseum)

#### Valparaiso 63 • 6-1

			Total	3-PU		. Re	DOUL	us .							
44	Player		FG-FGA	FG-FGA	FT-FTA	Off	Def	Tot	PF	TP	Α	TO	Blk	Stl	Min
14	FERNANDEZ, Vashil	f	2-3	0-0	0-0	2	2	4	5	4	- 1	0	2	0	26
25	PETERS, Alec	f	3-12	2-7	3-4	3	9	12	3	11	- 1	3	- 1	- 1	38
00	CARTER, Keith	9	2-8	0-4	1-5	- 1	4	5	1	5	4	- 1	0	0	32
02	WALKER, Tevonn	9	5-9	1-2	4-4	0	4	4	4	15	- 1	3	0	2	27
05	WALKER, Darien	g	0-3	0-1	0-0	0	0	0	2	0	0	- 1	0	0	10
01	NICKERSON, E. Victor		2-3	1-1	2-2	0	0	0	2	7	-1	3	0	0	18
11	HAMMINK, Shane		6-9	0-1	3-4	- 1	5	6	2	15	0	2	0	3	33
23	ADEKOYA, Jubril		1-4	0-0	4-4	0	4	4	1	6	0	0	0	2	16
	Team					3	2	5							
	Totals		21-51	4-16	17-23	10	30	40	20	63	8	13	3	8	200
	FG % 1st Half: 14-30 46.7% 3FG % 1st Half: 4-9 44.4% FT % 1st Half: 2-4 50.0%	2r	d half: 0	-21 33. i-7 0. i-19 78.	0% Gar	me:	21-51 4-16 17-23	2	1.2% 5.0% 3.9%						Deadball tebounds 4

# Oregon State 57 • 4-1

זכ	egon State 57 • 4-1														
			Total	3-Ptr		Re	boun	ds							
v	Player		FG-FGA	FG-FGA	FT-FTA	Off	Def	Tot	PF	TP	Α	TO	Blk	Sti	Min
2	Eubanks, Drew	f	0-1	0-0	0-0	1	6	7	1	0	0	2	5	- 1	30
Ю	Schaftenaar, Olaf	f	1-4	1-3	0-0	0	3	3	3	3	2	- 1	0	0	19
11	PaytonII, Gary	9	11-25	0-2	3-5	6	5	11	1	25	2	2	0	3	40-
1	Duvivier, Malcolm	9	3-5	0-1	2-2	0	- 1	- 1	2	8	0	- 1	0	0	30
3	Morris-Walker, Langs	9	0-3	0-1	1-2	0	2	2	2	- 1	2	- 1	0	0	19
12	Thompson Jr, Stephen		3-7	2-4	1-3	0	0	0	4	9	0	- 1	0	0	18
З	Tinkle, Tres		2-8	1-2	2-3	- 1	- 1	2	3	7	- 1	- 1	- 1	2	22
14	Bruce, Derrick		0-1	0-0	2-2	0	0	0	0	2	0	2	0	- 1	12
5	N'diaye, Cheikh		0-0	0-0	0-0	0	0	0	0	0	0	0	0	0	3
3	Rakocevic, Gliforije		1-2	0-0	0-0	0	- 1	- 1	3	2	0	- 1	0	0	7
	Team					0	3	3							
	Totals		21-56	4-13	11-17	8	22	30	19	57	7	12	6	7	200
	FG % 1st Half: 9-27 33.3% 3FG % 1st Half: 1-6 16.7%			1-29 41.4 1-7 42.1			21-56		7.5% 0.8%						Deadball Sebounds
	ET 97 4 as Mall. 0 7 9E 797			10 501		ne.			4 70/						3

Officials: Randy McCall, Bob Staffen, Kevin Brill Technical fouls: Valparaiso-None. Oregon State-None. Attendance: 5235

Score by periods	1st	2nd	Total
Valparaiso	34	29	63
Oregon State	25	32	57

Last FG - VALPO 2nd-05:05, OSU 2nd-00:09. Largest lead - VALPO by 17 2nd-12:28, OSU by 2 1st-14:22. VALPO led for 35:06, OSU led for 02:21. Game was tied for 02:15.



# Game #9 Thursday, Dec. 3, 2015 Valpo 61, Belmont 57

Total 3-Ptr Rebounds

Official Basketball Box Score – Game Totals – Final Statistics Belmont vs Valparaiso 12/03/15 7:00 p.m. at Valparaiso, Ind. (ARC)

84	Player		FG-FGA	FG-FGA	FT-FTA	Off	Def	Tot	PF	TP	A	TO	Blk	Stl	Min
32	EGEKEZE, Amanze	f	3-6	2-4	2-2	0	- 1	1	2	10	1	4	0	0	25
35	BRADDS, Evan	f	3-5	0-1	5-7	-1	7	8	4	-11	2	3	0	0	34
01	LUKE, Austin	g	3-6	2-5	2-2	0	- 1	- 1	3	10	3	3	0	0	19
20	BARNETTE, Taylor	g	1-5	1-4	0-0	0	3	3	0	3	0	0	0	0	25
23	BRADSHAW, Craig	я	5-11	2-6	0-2	2	3	5	3	12	4	5	1	2	34
03	WINDLER, Dylan		2-3	0-1	1-1	0	6	6	4	5	1	2	1	- 1	24
05	LAIDIG, Jeff		0-0	0-0	0-0	0	0	0	0	0	0	0	0	0	3
21	SAMPSON, Burton		0-0	0-0	0-0	0	- 1	- 1	0	0	0	- 1	0	- 1	6
25	MERCER, Mack		2-6	0-2	0-0	- 1	3	4	2	4	0	0	1	0	14
30	McCLAIN, Kevin		1-5	0-2	0-0	0	2	2	0	2	0	- 1	1	0	16
	Team					- 1	5	6							
	Totals		20-47	7-25	10-14	5	32	37	18	57	11	19	4	4	200
	FG % 1st Half: 10-24 41.7% 3FG % 1st Half: 2-10 20.0% FT % 1st Half: 4-6 66.7%	21	nd half: 5	1-23 43.1 -15 33.1 1-8 75.1	3% Ga	me:	20-47 7-25 10-14	2	2.6% 8.0% 1.4%						Deadball Rebounds 0

## Valparaiso 61 • 7-2

	•		Total	3-Ptr		Re	boun	ds							
**	Player		FG-FGA	FG-FGA	FT-FTA	Off	Def	Tot	PF	TP	Α	TO	Blk	Stl	Min
25	PETERS, Alec	f	4-13	2-8	7-8	2	3	5	3	17	3	-1	0	1	32
14	FERNANDEZ, Vashil	О	1-5	0-0	0-1	2	6	8	1	2	1	- 1	2	0	28
00	CARTER, Keith	g	6-14	2-6	0-0	- 1	3	4	4	14	1	- 1	0	1	33
01	NICKERSON, E. Victor	g	4-15	1-5	0-0	3	3	6	4	9	2	- 1	0	2	30
05	WALKER, Darien	Я	2-4	0-1	0-0	- 1	2	3	0	4	- 1	2	0	0	15
10	SKARA, David		3-5	0-2	1-1	2	3	5	2	7	0	- 1	0	- 1	26
11	HAMMINK, Shane		2-6	1-3	0-0	0	2	2	4	5	0	2	0	0	17
23	ADEKOYA, Jubril		1-3	0-0	1-2	1	2	3	2	3	0	1	0	- 1	19
_	Team					0	2	2							
	Totals		23-65	6-25	9-12	12	26	38	20	61	8	10	2	6	200
	FG % 1st Half: 13-35 37.1% IFG % 1st Half: 4-14 28.6% FT % 1st Half: 0-0 0.0%	nd half: 2	1-30 33: -11 18: -12 75:	2% Ga	me:	23-65 6-25 9-12	2	5.4% 4.0% 5.0%						Deadball Rebounds 1	

Score by periods	1st	2nd	Total
Belmont	26	31	57
Valparaiso	30	31	61

# 

# **Game #10** Wednesday, Dec. 9, 2015 Valpo 69, Indiana State 63

Official Basketball Box Score – Game Totals – Final Statistics Valparaiso vs Indiana State 12/09/15 7:05 pm at Hulman Center

	Player		FG-FGA	FG-FGA	FT-FTA	Off	Def	Tot	PF	TP	Α	то	Blk	Stl	Min
00	CARTER, Keith		2-9	2-6	1-2	0	0	0	3	7	2	2	0	2	25
01	NICKERSON, E. Victor		3-9	1-2	8-11	0	7	7	2	15	1	1	0	2	31
05	WALKER, Darien	٠	4-8	0-3	4-6	0	3	3	2	12	0	0	0	1	26
14	FERNANDEZ, Vashil		0-1	0-0	2-3	1	5	6	5	2	0	- 1	2	0	22
25	PETERS, Alec	٠	4-12	3-7	4-6	1	10	11	3	15	0	4	0	2	36
03	JOSEPH, Max		0-0	0-0	0-0	0	0	0	0	0	0	0	0	0	0+
10	SKARA, David		4-6	2-3	2-2	1	0	- 1	1	12	-1	0	- 1	1	27
11	HAMMINK, Shane		2-3	0-0	0-0	1	2	3	3	4	2	2	0	1	15
23	ADEKOYA, Jubril		0-1	0-0	2-2	1	2	3	0	2	2	- 1	0	0	18
	Team					3	2	5							
	Totals		19-49	8-21	23-32	8	31	39	19	69	8	11	3	9	200
	FG % 1st Half: 12-28 42.9%	2r	nd half: 7-	21 33.	3% Gar	me:	19-49	3	8.8%						Deadball

FG % 1st Half: 5-10 50.0% 2nd half: 3-11 27.3% Game: 8-21 38.1% FT % 1st Half: 2-3 68.7% 2nd half: 21-29 72.4% Game: 23-32 71.9%

**	Player		FG-FGA	FG-FGA	FT-FTA	Off	Def	Tot	PF	TP	Α	TO	Blk	Stl	Min
00	Clemons, Everett		1-4	0-0	0-0	2	4	6	3	2	2	- 1	0	3	25
01	Smith, Khristian		0-5	0-1	6-10	0	4	4	4	6	3	3	0	0	31
11	Brown, Devonte		1-7	0-2	2-3	2	6	8	4	4	3	5	0	2	32
30	Van Scyoc, Matt		6-11	5-8	3-6	1	4	5	3	20	- 1	0	0	1	30
34	Murphy, Brandon		1-4	0-0	2-2	3	0	3	4	4	0	2	- 1	1	15
04	Scott, Brenton		7-15	2-6	0-0	1	3	4	2	16	3	- 1	- 1	0	32
12	Bunschoten, Niels		2-2	1-1	0-0	0	0	0	4	5	0	0	- 1	0	7
20	Prusator, Grant		0-3	0-3	0-0	0	1	1	0	0	0	0	0	0	4
22	Burnett, Brandon		1-3	0-1	2-3	0	0	0	0	4	0	- 1	0	1	12
32	Paige, Laquarious		0-0	0-0	0-0	0	0	0	0	0	0	0	0	0	1
41	Rickman, Emondre		1-3	0-0	0-0	0	- 1	- 1	2	2	0	0	- 1	0	11
	Team					3	3	6							
_	Totals		20-57	8-22	15-24	12	26	38	26	63	12	13	4	8	200
	FG % 1st Half: 2-11	18.2% 21	nd half: 6-	-30 50.6 -11 54.6 -11 54.6	5% Gar	me:	20-57 8-22 15-24	3	5.1% 6.4% 2.5%						Deadball ebounds 3

Score by periods

| In Off 2nd Fast | Points | Paint | T/O | Chance | Break | Bench | VALPO | 22 | 12 | 7 | 6 | 18 | INS | 20 | 14 | 7 | 2 | 27 |

# Game #8 Saturday, Nov. 28, 2015 Ball State 69, Valpo 66

Official Basketball Box Score – Game Totals – Final Statistics Valparaiso vs Ball State 11/28/15 2 p.m. at Muncie, Ind. (Worthen Arena)

# Valparaiso 66 • 6-2 FG-FGA FG-FGA FT-FTA Off Def Tot PF 5-9 0-0 1-5 1-3 0-1 0-1 0-0 0-1 0-0 CARTER, Kei NICKERSON, E. Victor NICKERSON, E. Vi WALKER, Darien JOSEPH, Max SKARA, David HAMMINK, Shane ADEKOYA, Jubril Team Totals

FG % 1st Half: 8-26 30.8% 2nd half: 15-31 48.4% Game: 23-57 40.4% 3FG % 1st Half: 3-10 30.0% 2nd half: 4-10 40.0% Game: 7-20 35.0% FT% 1st Half: 4-8 50.0% 2nd half: 9-13 68.2% Game: 13-21 61.9%

#### Ball State 69 • 5-2

0.0	Player		FG-FGA	FG-FGA	FT-FTA	Off	Def	Tot	PF	TP	Α	TO	Blk	Stl	Min
12	CALHOUN, Bo	f	5-8	3-4	2-2	0	5	5	5	15	1	0	1	0	26
15	HOUSE, Franko	f	5-10	0-1	4-4	3	5	8	5	14	0	- 1	- 1	0	20
33	WEBER, Ryan	f	2-4	2-3	1-2	- 1	6	7	4	7	- 1	2	0	- 1	31
00	KIAPWAY, Francis	g	1-1	1-1	4-4	0	2	2	1	7	2	0	- 1	- 1	26
01	SMITH, Naiel	g	1-2	0-1	0-0	0	- 1	- 1	1	2	- 1	2	0	- 1	15
22	TYLER, Jeremie		2-5	0-2	0-1	0	1	- 1	1	4	1	- 1	0	-1	13
24	DAVIS, Jeremiah		3-8	0-3	4-6	0	5	5	1	10	6	2	- 1	0	25
34	SELLERS, Sean		1-5	1-3	0-0	0	2	2	2	3	0	0	0	0	15
41	MOSES, Trey		3-5	0-1	1-4	2	2	4	3	7	- 1	0	3	0	23
52	WELLS, Nate		0-2	0-0	0-0	0	0	0	0	0	0	0	0	0	6
	Team					- 1	- 1	2				2			
	Totals		23-50	7-19	16-23	7	30	37	23	69	13	10	7	4	200
	FG % 1st Half: 11-27 40.7%	2r	d half: 12	1-23 52.	2% Ga	me:	23-50	4	6.0%						Deadba

3FG % 1st Half: 4-12 33.3% 2nd half: 3-7 42.9% Game: 7-19 38.8% FT % 1st Half: 3-5 60.0% 2nd half: 13-18 72.2% Game: 16-23 69.6% Officials: Glenn Mayborg, Lewis Garrison, Todd Williams Technical fouls: Valparaiso-None. Ball State-None. Attendance: 2447 Ball State #15 Fouled Out at 6:01 & #12 Fouled out at :49.9 Valparaiso #11 Fouled Out at 5:14

Score tied - 3 times.

# **Game #11** Friday, Dec. 11, 2015 Valpo 71, Chicago State 53

Official Basketball Box Score -- Game Totals -- Final Statistics Valparaiso vs Chicago State 12/11/15 7:05 p.m. at Jones Convocation Center - Chicago, IL

**	Player		FG-FGA	FG-FGA	FT-FTA	Off	Def	Tot	PF	TP	Α	TO	Blk	Stl	Min
00	CARTER, Keith	٠	3-9	1-3	2-3	0	3	3	2	9	9	- 1	0	4	27
01	NICKERSON, E. Victor	٠	0-1	0-1	0-0	0	0	0	1	0	- 1	3	0	0	12
05	WALKER, Darien	٠	4-11	4-9	0-0	0	3	3	2	12	4	2	- 1	2	24
14	FERNANDEZ, Vashil		2-4	0-0	1-2	- 1	6	7	3	5	0	0	2	- 1	27
25	PETERS, Alec	٠	8-11	6-6	4-4	2	5	7	1	26	0	0	- 1	- 1	32
03	JOSEPH, Max		0-0	0-0	0-0	0	0	0	0	0	1	2	0	0	10
10	SKARA, David		1-4	1-4	3-4	0	4	4	3	6	2	- 1	0	- 1	16
11	HAMMINK, Shane		3-6	1-2	0-0	2	2	4	0	7	- 1	- 1	0	3	23
15	WILLIAMS, Lexus		0-2	0-1	0-0	0	0	0	0	0	0	- 1	0	0	5
22	DAVIDSON, Nick		0-0	0-0	0-0	0	0	0	0	0	0	0	0	0	2
23	ADEKOYA, Jubril		2-8	1-1	1-2	3	3	6	3	6	0	2	0	0	21
30	LEVINGSTON SIMON, C.		0-0	0-0	0-0	0	0	0	1	0	0	0	0	0	1
	Team					0	1	- 1							
	Totals		23-56	14-27	11-15	8	27	35	16	71	18	13	4	12	200
3	FG % 1st Half: 14-34 41.2% FG % 1st Half: 9-18 50.0% FT % 1st Half: 2-3 66.7%	2r	d half: 5	-22 40: i-9 55: -12 75:	6% Gar	ne:	23-56 14-27 11-15	5	1.1% 1.9% 3.3%						Deadball Sebounds 0

Chicago State 53 • 3-7

**	Player	FG-FGA	FG-FGA	FT-FTA	Off	Def	Tot	PF	TP	Α	TO	Blk	Sti	Min
00	Adekoya, Jawad .	1-4	1-2	2-2	1	1	2	1	5	1	2	0	0	28
03	Cole, Elliott .	0-5	0-4	0-0	0	1	- 1	1	0	1	- 1	0	1	15
15	Palmer, Trayvon .	3-6	0-2	2-4	4	6	10	3	8	0	- 1	- 1	- 1	38
21	Batson, Joshua .	3-4	0-1	0-0	0	1	- 1	3	6	2	4	0	0	24
44	Davis, Quron .	0-3	0-0	2-2	0	1	- 1	1	2	0	0	0	0	12
01	Woods, Kieran	5-12	1-3	3-4	0	2	2	1	14	5	4	0	0	28
05	Eaves, Anthony	3-5	3-4	0-0	0	4	4	0	9	0	2	0	0	12
10	Sims Jr., Fred	0-2	0-1	0-0	0	2	2	0	0	0	- 1	- 1	0	5
14	Dixon, Delundre	0-0	0-0	0-0	0	- 1	- 1	1	0	0	2	0	- 1	9
32	Byrd, Montana	0-0	0-0	0-0	0	1	- 1	0	0	0	0	0	0	2
33	Madrid-Andrews, J.	2-4	0-0	0-0	0	4	4	4	4	0	0	1	0	21
35	Friend, Devon	2-3	0-0	1-3	0	0	0	0	5	0	0	- 1	0	6
	Team				0	4	4							
	Totals	19-48	5-17	10-15	5	28	33	15	53	9	17	4	3	200

FG % 1st Half: 6-27 22.2% 2nd half: 13-21 61.9% Game: 19-48 39.6% 3FG % 1st Half: 3-12 25.0% 2nd half: 2-5 40.0% Game: 5-17 29.4% FT % 1st Half: 8.8 10.00% 2nd half: 2-7 28.8% Game: 5-17 59.4% Officials: Tom Oneill, Eric Curry, Dan Now Fechnical fouls: Valparaiso-None. Chicago State-None.

		Total
39	32	71
23	30	53
	3	3 30

| In Off 2nd Fast | Points | Paint | T/O | Chance Break | Bench | VALPO | 18 | 13 | 12 | 6 | 19 | CHIST | 26 | 8 | 11 | 2 | 32 |



# Men's Basketball Game Notes

**Contact: AARON LEAVITT** Aaron.Leavitt@valpo.edu

Office: 219,464,6953 Cell: 219.476.6680 www.valpoathletics.com Valpo Sports Media Relations Athletics-Recreation Center 1009 Union Street Valparaiso IN 46383

# **Game #12 Saturday, Dec. 19, 2015** Valpo 74, Missouri State 45

Official Basketball Box Score – Game Totals – Final Statistics Missouri State vs Valparaiso 12/19/15 1:30 p.m. at Valparaiso, Ind. (ARC)

MIS	SSOURI State 45 • 4-7														
			Total	3-Ptr		Re	boun	ds							
**	Player		FG-FGA	FG-FGA	FT-FTA	Off	Def	Tot	PF	TP	Α	TO	Blk	Stl	Min
05	Obediah Church	f	3-7	0-0	0-0	1	3	4	2	6	0	3	2	0	21
30	Camyn Boone	f	3-8	0-0	2-3	-1	3	4	1	8	1	- 1	1	- 1	20
04	Dequon Miller	9	4-12	0-3	4-4	0	5	5	3	12	- 1	2	0	- 1	33
23	Dorrian Williams	9	1-5	0-2	0-0	0	2	2	3	2	2	4	0	0	19
33	Chris Kendrix	я	0-1	0-0	1-2	- 1	0	- 1	2	- 1	- 1	2	0	0	13
01	Robin Thompson		1-2	0-0	0-2	0	0	0	0	2	0	0	0	0	4
03	Loomis Gerring		2-6	0-1	1-2	0	0	0	1	5	0	0	0	- 1	15
11	Jarred Dixon		2-4	0-0	0-2	0	2	2	0	4	1	2	0	2	25
20	Ryan Kreklow		1-6	1-4	0-0	- 1	5	6	0	3	3	- 1	- 1	- 1	31
25	Jordan Martin		0-1	0-0	2-4	-1	0	- 1	-4	2	1	0	1	- 1	9
50	Tyler McCullough		0-1	0-0	0-0	2	4	6	0	0	0	0	2	0	10
	Team					2	0	2							
	Totale		47 F2	4.40	10.10	0	24	22	40	AE	40	45	7	7	200

/ / 200	/	15	45 10	33 16	3 24	J-19   S	-10   10	3   1	17-5			lotais
Deadbal Rebound 5,1				10.0%	1-10	Game:	25.0%	1-4	2nd half: 2nd half: 2nd half:	0.0%	0-6	FG % 1st Half: 3FG % 1st Half: FT % 1st Half:

**	Player		FG-FGA	FG-FGA	FT-FTA	Off	Def	Tot	PF	TP	Α	TO	Blk	Stl	Min
25	PETERS, Alec	f	7-14	3-6	2-2	3	7	10	3	19	0	1	0	0	27
14	FERNANDEZ, Vashil	c	2-4	0-0	0-0	2	5	7	3	4	0	2	1	2	26
00	CARTER, Keith	g	3-5	2-4	0-0	0	- 1	1	0	8	7	2	0	2	27
02	WALKER, Tevonn	g	7-13	3-5	1-2	2	4	6	1	18	2	1	0	2	22
05	WALKER, Darien	9	2-7	2-4	0-0	2	2	4	0	6	1	0	1	- 1	19
03	JOSEPH, Max		0-2	0-0	0-0	0	- 1	- 1	2	0	0	0	0	0	7
10	SKARA, David		1-6	1-4	1-2	- 1	3	4	4	4	- 1	2	1	0	21
11	HAMMINK, Shane		3-9	1-4	0-0	0	0	0	2	7	3	3	0	- 1	20
15	WILLIAMS, Lexus		1-3	0-2	0-0	0	0	0	1	2	0	0	0	- 1	8
22	DAVIDSON, Nick		0-0	0-0	2-2	1	0	- 1	0	2	1	0	0	0	5
23	ADEKOYA, Jubril		1-4	0-0	2-3	2	4	6	2	4	0	- 1	0	0	16
30	LEVINGSTON SIMON, C.		0-0	0-0	0-0	1	0	1	0	0	0	0	0	0	2
	Team					3	4	7							
	Totals		27-67	12-29	8-11	17	31	48	18	74	15	12	3	9	200
3	FG % 1st Half: 14-36 38.9% FG % 1st Half: 7-16 43.8% FT % 1st Half: 0-0 0.0%	21	nd half: 5	1-31 41.1 -13 38.1 -11 72.1	5% Ga	me:	27-67 12-29 8-11	- 4	0.3% 1.4% 2.7%						Deadball Rebounds

Officials: Randy Heimerman, Larry Martin, John Moore Technical fouls: Missouri State-None. Valparaiso-None. Attendance: 345R

Score by periods	1st	2nd	Total		In	Off	2nd	Fast	
Missouri State	23	22	45	Points MSU	Paint 22	T/O	Chance	Break 10	Ben 16
Valparaiso	35	39	74	VALPO	22	7	17	10	16

# **Game #15** Friday, Jan. 8, 2016 Valpo 84, Oakland 67

Official Basketball Box Score – Game Totals – Final Statistics Valparaiso vs Oakland 01/08/16 7:00 p.m. at Rochester, Mich.(Blacktop at the O'rena)

Valparaiso 84 • 12-3, 2-0

			Total	3-Ptr		Re	boun	ds							
**	Player		FG-FGA	FG-FGA	FT-FTA	Off	Def	Tot	PF	TP	Α	TO	Blk	Stl	Min
10	SKARA, David	f	2-4	1-2	4-6	1	1	2	3	9	6	1	0	0	22
25	PETERS, Alec	f	6-10	0-2	3-4	4	7	11	0	15	- 1	- 1	0	- 1	32
14	FERNANDEZ, Vashil	С	4-9	0-0	1-2	5	7	12	4	9	- 1	2	3	0	33
00	CARTER, Keith	9	3-6	1-3	2-2	0	2	2	3	9	6	3	0	- 1	33
02	WALKER, Tevonn	я	7-13	6-8	4-4	-1	6	7	2	24	2	- 1	0	0	28
01	NICKERSON, E. Victor		1-2	0-1	0-0	0	0	0	0	2	0	2	1	0	6
03	JOSEPH, Max		0-0	0-0	0-0	0	0	0	0	0	0	0	0	0	- 1
05	WALKER, Darien		3-5	1-2	1-2	1	6	7	1	8	2	- 1	1	0	19
11	HAMMINK, Shane		1-3	0-1	2-2	- 1	2	3	1	4	0	3	0	0	12
23	ADEKOYA, Jubril		1-5	0-1	2-2	1	3	4	4	4	0	2	1	- 1	14
	Team					0	- 1	- 1				- 1			
	Totals		28-57	9-20	19-24	14	35	49	18	84	18	17	6	3	200
	EG % 1et Holf: 14-31 45.2%	2*	without 1	L26 53	8% Ga	ma:	28-57		0 1%						Daarba

#### FG % 1st Half: 5-13 38.5% 2nd half: 4-7 57.1% Game: 9-20 45.0% FT % 1st Half: 4-8 50.0% 2nd half: 15-16 93.8% Game: 19-24 79.2% Oakland 67 • 9-7, 1-2

		Total	3-Ptr		Re	boun	ds							
Player		FG-FGA	FG-FGA	FT-FTA	Off	Def	Tot	PF	TP	Α	TO	Blk	Stl	Min
HAYES, Jalen	f	5-12	0-0	3-6	3	3	6	4	13	2	-1	3	3	35
GIBSON, Percy	О	1-4	0-0	0-0	-1	2	3	3	2	1	- 1	0	-1	18
FELDER, Kay	g	8-28	2-10	2-4	0	2	2	3	20	6	2	0	1	39
DORSEY-WALKER, S.	g	4-7	2-3	1-2	1	3	4	2	11	2	-1	0	0	31
WALKER, Martez	g	1-3	0-1	1-2	4	2	6	2	3	0	2	0	0	22
DANIELS, Nick		1-8	0-4	4-4	0	2	2	3	6	1	- 1	0	2	25
HOOPER, Max		4-7	4-7	0-0	0	4	4	2	12	0	0	0	-1	23
BRECHTING, Brad		0-0	0-0	0-0	0	0	0	0	0	0	0	0	0	2
HILL-MAIS, Xavier		0-1	0-0	0-0	0	0	0	2	0	0	0	0	0	5
Team					4	0	4							
Totals		24-70	8-25	11-18	13	18	31	21	67	12	8	3	8	200
FG % 1st Half: 5-17 29.4%	2r	nd half: 3	-8 37.	5% Ga	me:	8-25	3	2.0%						Deadbal Rebound
	HAYES, Jalen GIBSON, Percy FELDER, Kay DORSEY-WALKER, S. WALKER, Martez DANIELS, Nick HOOPER, Max BRECHTING, Brad HILL-MAIS, Xavier Team Totals FG % 1st Half: 12-37 32.4%	HAYES, Jalen I GIBSON, Percy c GIBSON, Percy c FELDER, Kay 9 9 DORSEY-WALKER, S. 9 WALKER, Martez a DANIELS, Nick a DROPER, Max BRECHTING, Brad HILL-MAIS, Xavier Tearn Totals 15% 518 Hail: 12-37 32.4% 27-6% fist Hail: 12-37 23.4% 27-6% fist Hail: 17-7 23	Pipper   F.G-FGA   HAVES   Jalain   1   5-12   GIBSON   Petroy   5   2-8   GIBSON   Petroy   5   2-8   GIBSON   Petroy   5   2-8   GIBSON   Petroy   5   2-8   4-7   GIBSON   Petroy   5   2-8   4-7   GIBSON   F.G.   F.	Pluyer	Pigwer	Pluyer	Piliper	Pipper	Pluyer	Player	Pinyer	Pluyer	Player	Pinyer

1st	2nd	Total		In	Off	2nd	Fast	
37	47	84	Points	Paint	T/O	Chance	Break	Ber
34	33	67	VALPO	32 18	12	14 9	2	1
	37	37 47	37 47 84	37 47 84 Points VALPO	37 47 84 Points Paint VALPO 32	37 47 84 Points Paint T/O VALPO 32 12	37 47 84 Points Paint T/O Chance VALPO 32 12 14	37 47 84 Points Paint T/O Chance Break VALPO 32 12 14 2

Last FG - VALPO 2nd-02:50, OAK 2nd-00:34. Largest lead - VALPO by 20 2nd-00:45, OAK by 4 1st-13:51. VALPO led for 27:07. OAK led for 05:53. Game was fied for 06:45.

# **Game #13** Monday, Dec. 28, 2015 Belmont 85, Valpo 81

Official Basketball Box Score – Game Totals – Final Statistics Valparaiso vs Belmont 12/28/15 7:00pm at Nashville, Tenn. (Curb Event Center)

Va	Iparaiso 81 • 10-3														
			Total	3-Ptr			boun								
**	Player		FG-FGA	FG-FGA	FT-FTA	Off	Def	Tot	PF	TP	Α	TO	Blk	Stl	Min
14	FERNANDEZ, Vashil	f	1-4	0-0	0-2	2	6	8	2	2	- 1	1	- 1	1	24
25	PETERS, Alec	f	3-11	2-5	5-6	5	5	10	4	13	0	1	- 1	- 1	31
00	CARTER, Keith	9	5-12	3-6	3-4	1	2	3	4	16	5	- 1	0	3	34
02	WALKER, Tevonn	9	4-9	2-4	3-4	0	- 1	- 1	5	13	0	1	0	0	24
05	WALKER, Darien	я	1-6	0-3	0-0	0	- 1	- 1	-1	2	0	2	0	0	21
10	SKARA, David		5-6	1-1	2-2	0	5	5	3	13	- 1	2	- 1	- 1	23
11	HAMMINK, Shane		7-11	1-3	4-7	0	3	3	4	19	2	2	0	2	28
23	ADEKOYA, Jubril		1-1	0-0	1-2	1	3	4	2	3	0	2	- 1	0	15
_	Team					0	1	_ 1							
	Totals		27-60	9-22	18-27	9	27	36	25	81	9	12	4	8	200
3	FG % 1st Half: 11-30 36.7% FG % 1st Half: 3-10 30.0% FT % 1st Half: 8-13 61.5%	21	nd half: 6	3-30 53. -12 50. 3-14 71.	0% Gar	me:	27-60 9-22 18-27	4	5.0% 0.9% 6.7%						Deadball lebounds 6

#### Belmont 85 • 8-6

## Player         FG-FGA   FG-FGA   FT-FTA   Off Def Tot   PF   TP   A TO 8lk St   N   N   TO 8   TO 8
35 BRADDS, Evan
on LUKE, Austin g 1-3 1-2 2-2 0 4 4 1 5 6 4 1 1
20 BARNETTE, Taylor g 6-10 4-7 0-0 0 2 2 1 16 2 0 1 1
23 BRADSHAW, Craig g 5-13 2-6 9-10 1 5 6 4 21 4 2 1 3
02 SMITH, Nick 0-0 0-0 0-0 0 1 1 2 0 1 0 0 0
03 WINDLER, Dylan 1-4 0-3 1-1 1 2 3 3 3 1 0 0 0
os LAIDIG, Jeff 0-0 0-0 0-0 0 0 0 1 0 0 0
25 MERCER, Mack 2-3 0-1 1-2 0 1 1 2 5 1 2 0 0
30 MCCLAIN, Kevin 1-2 0-1 0-1 0 0 0 1 2 0 0 0 0
41 HADDEN, Tyler 0-3 0-1 0-0 1 1 2 1 0 0 2 0 0
Team 1 2 3
Totals   29-58   8-24   19-25   7 27 34 20 85 20 14 4 5 2
FG % 1st Half: 13-30 43.3% 2nd half: 16-28 57.1% Game: 29-58 50.0% Dea
3FG % 1st Half: 6-15 40.0% 2nd half: 2-9 22.2% Game: 8-24 33.3% Rebo

		In	
	Points		
1	VALPO	VALPO 32 BEL 42	VALPO 32 10 BEL 42 11

# **Game #16** Sunday, Jan. 10, 2016 Valpo 92, Detroit 74

Official Basketball Box Score — Game Totals — Final Statistics Valparaiso vs Detroit 01/10/16 1:05 PM at Calihan Hall - Detroit, Mich.

22   PETERS, Alec   1220   4-10   11-11   5   9   14   3   38   2   0   1							ds	boun	Re		3-Ptr	Total			
22 PETERS, Alec   1   1220   4-10   11-11   5   9   14   3   39   2   0   1	Sti N	Blk	TO	Α	TP	PF	Tot	Def	Off	FT-FTA	FG-FGA	FG-FGA		layer	ss Play
14 FERNANDEZ Vashil c 0.0 0.0 0.0 4 3 7 5 0 0 1 1: 0 CARTER, Kiell s 1.1 1.8 44 0 1 1 1 7 7 0 0 0 0 0 0 0 0 0 0 0 0 0 0	0 :	0	2	- 1	10	3	5	3	2	2-2	0-2	4-6	f	KARA, David	10 SK
00 CARTER, Keith         1         1.11         1.8         4.44         0         1         1         7         7         0           WALKER, Tevorn         6         1.44         1.48         8.10         1         2         3         1         2         0         1         2         1         2         1         2         0<	0 :	1	0	2	39	3	14	9	5	11-11	4-10	12-20	f	PETERS, Alec	25 PE
02 WALKER, Teyron         6-14         1-4         9-10         1         2         3         3         2         1         2         0         1         2         3         3         2         1         0         1         2         0         0         1         0 <td>0</td> <td>3</td> <td>1</td> <td>0</td> <td>0</td> <td>5</td> <td>7</td> <td>3</td> <td>4</td> <td>0-0</td> <td>0-0</td> <td>0-0</td> <td>С</td> <td>ERNANDEZ, Vashil</td> <td>14 FEF</td>	0	3	1	0	0	5	7	3	4	0-0	0-0	0-0	С	ERNANDEZ, Vashil	14 FEF
on NICKERSON, E. Victor         0-1         0-1         2-2         0         0         1         2-1         0 <t< td=""><td>2 :</td><td>1</td><td>0</td><td>7</td><td>7</td><td>-1</td><td>1</td><td>- 1</td><td>0</td><td>4-4</td><td>1-8</td><td>1-11</td><td>9</td><td>CARTER, Keith</td><td>oo CAI</td></t<>	2 :	1	0	7	7	-1	1	- 1	0	4-4	1-8	1-11	9	CARTER, Keith	oo CAI
ox         JOSEPH, Max         O.0         0.0	0 :	0	0	2	21	3	3	2	1	8-10	1-4	6-14	я	VALKER, Tevonn	02 WA
08 WALKER, Darlien         3-8         1-2         0-0         0         0         4         7         0         2           HAMAINN, Shane         1-3         0-1         0-0         1         4         5         2 <td>1</td> <td>0</td> <td>1</td> <td>0</td> <td>2</td> <td>-1</td> <td>0</td> <td>0</td> <td>0</td> <td>2-2</td> <td>0-1</td> <td>0-1</td> <td></td> <td>IICKERSON, E. Victor</td> <td>o1 NIC</td>	1	0	1	0	2	-1	0	0	0	2-2	0-1	0-1		IICKERSON, E. Victor	o1 NIC
11         HAMMINK Shane         1.3         0.1         0.0         1.4         5         2         2         2         2           28         ADEKOYA, Jubrit         1.2         0.0         2.4         1         7         8         1         4         0         1           Team         1         1         2         1         2         1<	0	0	0	0		0	0	0	0	0-0	0-0	0-0		OSEPH, Max	03 JOS
23 ADEKOYA, Jubril 1-2 0-0 2-4 1 7 8 1 4 0 1 0 Team	1 1	0	2	0	7	4	0	0	0	0-0	1-2	3-8		VALKER, Darien	os WA
Team 1 1 1 2 1 1 Totals 28-65 7-28 29-33 15 30 45 23 92 14 10 5 FG % 1st Halt: 18-39 46.2% 2nd halt: 10-26 38.5% Game: 28-65 43.1%	0	0	2	2	2	2	5	4	- 1	0-0	0-1	1-3		AMMINK, Shane	11 HAI
Totals 28-65 7-28 29-33 15 30 45 23 92 14 10 5 FG % 1st Half: 18-39 46.2% 2nd half: 10-26 38.5% Game: 28-65 43.1%	0 :	0	1	0	4	-1	8	7	1	2-4	0-0	1-2		DEKOYA, Jubril	23 ADI
FG % 1st Half: 18-39 46.2% 2nd half: 10-26 38.5% Game: 28-65 43.1%			1				2	- 1	- 1					eam	Tea
	4 2	5	10	14	92	23	45	30	15	29-33	7-28	28-65		otals	Tot
	Dea											nd half: 10	2n	% 1st Half: 18-39 46.2%	FG %
3FG % 1st Half: 4-16 25.0% 2nd half: 3-12 25.0% Game: 7-28 25.0% FT % 1st Half: 10-11 90.9% 2nd half: 19-22 86.4% Game: 29-33 87.9%	Rebo							7-28							

## Detroit 74 • 9-6 (3-1 HI )

De	11011 74 * 3-6 (3-1 FIL)														
			Total	3-Ptr			boun	ds							
**	Player		FG-FGA	FG-FGA	FT-FTA	Off	Def	Tot	PF	TP	Α	TO	Blk	Stl	Min
21	HOGAN, Jaleel	f	3-6	0-0	0-3	2	2	4	4	6	0	2	0	0	21
25	BLACKSHEAR, Gerald	f	2-2	0-0	0-0	2	4	6	2	4	0	0	2	0	23
01	WILSON, Anton	9	5-7	4-5	9-9	1	2	3	4	23	0	3	2	0	34
04	BRUNDIDGE, Carlton	g	3-8	0-0	2-2	2	3	5	4	8	0	0	0	0	26
23	MCFOLLEY, Josh	я	0-5	0-2	2-2	0	0	0	5	2	-1	0	0	0	14
00	JENKINS, Chris		4-10	3-5	2-2	1	4	5	5	13	4	1	0	0	28
05	GRANT, Matthew		0-2	0-0	0-0	1	1	2	0	0	0	0	0	1	7
11	WILLIAMS, Jarod		1-1	0-0	0-0	0	0	0	0	2	0	2	0	0	6
15	FOSTER-SMITH, Aaron		0-0	0-0	0-0	0	0	0	0	0	0	0	0	0	6
35	BASS, Paris		5-18	0-1	6-12	2	8	10	4	16	3	4	- 1	0	35
	Team					1	- 1	2							
	Totals		23-59	7-13	21-30	12	25	37	28	74	8	12	5	1	200
	FG % 1st Half: 10-31 32.3% IFG % 1st Half: 3-7 42.9% FT % 1st Half: 6-12 50.0%	21	nd half: 4	i-28 46.4 i-6 66.1 i-18 83.1	7% Gar	me:	23-59 7-13 21-30	5	9.0% 3.8% 0.0%						Deadball tebounds 3

Officials: Tim Gattis (R), Kevin Mathis (U), Larry Martin (U) Technical fouls: Valparaiso-None. Detroit-MCFOLLEY, Josh.

Score by periods	1st	2nd	Total
Valparaiso	50	42	92
Detroit	29	45	74

# **Game #14** Saturday, Jan. 2, 2016 Valpo 75, UIC 47

Official Basketball Box Score – Game Totals – Final Statistics UIC vs Valparaiso 01/02/16 1:00 p.m. at Valparaiso, Ind. (ARC)

#### UIC 47 • 2-10 (0-1)

**	Player	FG-FGA	FG-FGA	FT-FTA	Off	Def	Tot	PF	TP	Α	TO	Blk	Stl	Min
10	DIXSON, Dikembe f	2-10	0-3	3-4	1	1	2	3	7	3	5	0	0	39
23	YOUNG, Najeal f	3-10	0-0	0-0	1	5	6	2	6	-1	2	0	- 1	24
21	ODIASE, Tai c	3-9	0-0	1-2	0	4	4	1	7	0	2	- 1	0	25
01	BURNS, Paris g	1-4	0-1	0-0	0	1	- 1	2	2	0	- 1	0	0	17
04	WHITAKER, Lance g	3-6	2-2	0-0	0	3	3	4	8	3	0	- 1	- 1	23
03	THOMAS, Hassan	0-2	0-0	0-0	0	1	- 1	0	0	0	0	0	- 1	6
05	KOLAWOLE, Michael	1-4	0-1	1-1	1	0	- 1	1	3	1	2	0	0	13
15	TORRES, Julian	1-2	0-0	1-3	2	3	5	0	3	2	0	0	0	15
22	HACKETT, Drew	0-3	0-1	0-0	0	0	0	3	0	1	- 1	1	- 1	16
34	McGUIRE, Markese	1-3	0-0	2-2	- 1	1	2	1	4	0	2	0	0	11
40	WIEGAND, Jake	3-6	0-0	1-1	1	2	3	4	7	0	- 1	0	0	11
	Team				4	2	6							
	Totals	18-59	2-8	9-13	11	23	34	21	47	11	16	3	4	200

FG % 1st Half: 8-28 28.6% 2nd half: 10-31 32.3% Game: 18-59 30.5% 3/FG % 1st Half: 0-1 0.0% 2nd half: 2-7 28.6% Game: 2-8 25.0% FT % 1st Half: 4-5 80.0% 2nd half: 5-8 62.5% Game: 9-13 89.2%

#### Valparaiso 75 • 11-3 (1-0)

			Total	3-Ptr		Re	boun	ds							
0.0	Player		FG-FGA	FG-FGA	FT-FTA	Off	Def	Tot	PF	TP	Α	TO	Blk	Stl	Mir
10	SKARA, David	f	2-4	1-2	4-7	0	2	2	1	9	0	2	1	0	22
25	PETERS, Alec	f	4-6	1-2	3-3	2	7	9	1	12	0	0	- 1	- 1	27
14	FERNANDEZ, Vashil	c	2-5	0-0	2-4	6	7	13	2	6	0	2	6	0	23
00	CARTER, Keith	g	5-8	3-5	2-2	0	3	3	1	15	4	2	0	3	30
02	WALKER, Tevonn	g	1-9	0-1	0-0	1	5	6	0	2	5	- 1	0	- 1	20
03	JOSEPH, Max		1-2	0-0	1-2	0	0	0	0	3	0	0	0	- 1	- 4
05	WALKER, Darien		4-9	1-4	2-2	0	1	- 1	2	11	- 1	0	0	0	25
11	HAMMINK, Shane		5-8	1-2	2-2	0	0	0	3	13	- 1	4	0	0	22
15	WILLIAMS, Lexus		0-0	0-0	1-2	0	0	0	2	- 1	0	0	0	0	- 4
22	DAVIDSON, Nick		0-0	0-0	0-0	0	0	0	0	0	0	0	0	0	2
23	ADEKOYA, Jubril		1-3	1-1	0-0	0	5	5	4	3	- 1	2	- 1	3	19
30	LEVINGSTON SIMON, C.		0-0	0-0	0-0	0	0	0	0	0	0	0	0	0	2
	Team					1	3	4				- 1			
	Totals		25-54	8-17	17-24	10	33	43	16	75	12	14	9	9	200
2	FG % 1st Half: 11-27 40.7% FG % 1st Half: 4-10 40.0% FT % 1st Half: 11-13 84.6%	21	d half: 4	I-27 51. I-7 57. -11 54.	1% Ga	me:	25-54 8-17 17-24	4	6.3% 7.1% 0.8%						Deadbourn abourn

Officials: Jeff Spedoske, Tyler Kumpf, Kendal Smith Technical fouls: UIC-None. Valparaiso-None.

Score by periods	1st	zna	Total	Points
UIC	20	27	47	UIC
Valparaiso	37	38	75	VALPO

Score tied - 1 time. Lead changed - 0 time:

# **Game #17** Thursday, Jan. 14, 2016 Valpo 68, Milwaukee 56

Official Basketball Box Score -- Game Totals -- Final Statistics Milwaukee vs Valparaiso 01/14/16 7:00 p.m. at Valparaiso, Ind. (ARC)

**	Player		FG-FGA	FG-FGA	FT-FTA	Off	Def	Tot	PF	TP	Α	TO	Blk	Stl	Min
23	PANOSKE, J.J.	f	3-7	1-3	0-0	0	1	1	4	7	2	2	0	0	17
31	TIBY, Matt	f	5-13	3-5	2-2	2	9	11	2	15	2	- 1	0	0	35
34	ARIANS, Austin	f	1-3	0-2	0-0	0	- 1	- 1	0	2	0	- 1	0	0	28
01	JOHNSON, Jordan	9	7-13	2-7	3-4	0	2	2	4	19	6	2	0	0	39
02	SPRINGS, Akeem	g	5-9	3-5	0-1	0	3	3	4	13	- 1	3	0	0	37
03	STULL, Brock		0-0	0-0	0-0	0	0	0	0	0	0	2	0	0	- 1
05	WICHMANN, Cody		0-1	0-1	0-0	0	1	- 1	2	0	0	0	0	0	6
11	McCLOUD, JayQuan		0-4	0-2	0-0	- 1	0	- 1	1	0	0	- 1	0	- 1	20
30	LYLE, J.R.		0-1	0-1	0-2	0	0	0	0	0	0	0	0	- 1	16
50	PRAHL, Brett		0-0	0-0	0-0	0	1	- 1	1	0	0	0	0	0	- 1
	Team					- 1	0	- 1							
	Totals		21-51	9-26	5-9	4	18	22	18	56	11	12	0	2	200

FG % 1st Half: 11-27 40.7% 2nd half: 10-24 41.7% Game: 21-51 41.2% SFG % 1st Half: 6-18 33.3% 2nd half: 3-8 37.5% Game: 9-26 34.6% FT % 1st Half: 2-2 100.0% 2nd half: 3-7 42.9% Game: 5-9 55.6%

# Valparaiso 68 • 14-3 (4-0)

44	Player		FG-FGA	FG-FGA	FT-FTA	Off	Def	Tot	PF	TP	Α	TO	Blk	Stl	Min
10	SKARA, David	f	4-6	0-0	0-0	2	1	3	0	8	-1	- 1	1	0	26
25	PETERS, Alec	f	3-10	1-4	0-2	- 1	8	9	3	7	2	3	0	1	34
14	FERNANDEZ, Vashil	c	6-7	0-0	2-3	4	5	9	3	14	0	- 1	2	0	26
00	CARTER, Keith	g	1-6	1-4	2-8	- 1	2	3	2	5	1	- 1	- 1	0	28
02	WALKER, Tevonn	g	5-10	1-3	0-0	- 1	5	6	3	11	3	3	0	2	33
01	NICKERSON, E. Victor		0-0	0-0	0-0	0	0	0	1	0	0	- 1	0	0	2
05	WALKER, Darien		2-4	2-3	0-0	- 1	2	3	0	6	1	0	0	2	14
11	HAMMINK, Shane		4-6	0-1	1-2	2	2	4	3	9	0	3	0	1	17
23	ADEKOYA, Jubril		3-7	0-1	2-2	4	2	6	1	8	- 1	- 1	0	0	20
	Team					2	2	4							
	Totals		28-56	5-16	7-17	18	29	47	16	68	9	14	4	6	200
3	FG % 1st Half: 15-28 53.6% FG % 1st Half: 3-8 37.5% FT % 1st Half: 5-10 50.0%	21	d half: 2	-28 46.4 -8 25.0 -7 28.0	0% Gar	ne:	28-56 5-16 7-17	3	0.0% 1.3% 1.2%						Deadball ebounds 2

Score by periods	1st	2nd	Total
Miwaukee	30	26	56
Valparaiso	38	30	68



# Men's Basketball Game Notes

**Contact: AARON LEAVITT** Aaron.Leavitt@valpo.edu

Office: 219.464.6953 Cell: 219.476.6680 www.valpoathletics.com Valpo Sports Media Relations Athletics-Recreation Center 1009 Union Street Valparaiso IN 46383

# **Game #18** Saturday, Jan. 16, 2016 Valpo 85, Green Bay 70

Official Basketball Box Score — Game Totals — Final Statistics Green Bay vs Valparaiso 01/16/16 7:00 p.m. at Valparaiso, Ind. (ARC)

#### Green Bay 70 • 11-7 (4-2)

				Total	3-Ptr		Re	boun	ds							
**	Player			FG-FGA	FG-FGA	FT-FTA	Off	Def	Tot	PF	TP	Α	TO	Blk	Stl	Min
45	LOWE, Kenneth		f	1-8	0-0	0-0	3	3	6	5	2	1	3	1	0	25
03	SMALL, Khalil		g	1-8	0-3	1-2	1	0	- 1	4	3	- 1	- 1	0	0	25
04	FOUSE, Jordan		g	6-14	2-6	0-0	3	3	6	3	14	4	3	2	2	32
12	LOVE, Carringto	n	g	9-20	3-11	1-7	1	- 1	2	4	22	2	2	0	4	36
34	COOPER, Char	les	q	3-12	1-2	15-19	4	4	8	4	22	0	- 1	0	4	31
01	KANTER, Keren	n		0-1	0-0	0-0	0	0	0	0	0	0	0	0	0	1
02	BOTZ, Turner			1-4	0-1	0-0	3	2	5	3	2	- 1	0	0	0	27
11	BROWN, Antho			1-1	1-1	0-0	0	2	2	1	3	0	1	0	- 1	11
23	HURDLE, Jama			1-2	0-0	0-0	0	- 1	- 1	4	2	0	0	0	0	7
32	FINDLAY, Tevin			0-1	0-0	0-0	0	0	0	0	0	0	0	0	0	5
	Team						1	3	4							
	Totals			23-71	7-24	17-28	16	19	35	28	70	9	11	3	11	200
	G % 1st Half: 9-34				1-37 37.1 -16 25.1			23-71 7-24		2.4% 9.2%						Deadba
	FT % 1st Half: 7-12				0-16 62.5			17-28		0.7%						5

# Valparaiso 85 • 15-3 (5-0)

			Total	3-Ptr		Re	boun	ds							
**	Player		FG-FGA	FG-FGA	FT-FTA	Off	Def	Tot	PF	TP	Α	TO	Blk	Stl	Min
10	SKARA, David	f	3-8	0-3	3-3	0	- 1	1	2	9	0	3	0	1	20
25	PETERS, Alec	f	6-10	3-5	6-8	5	8	13	2	21	2	4	0	1	35
14	FERNANDEZ, Vashil	О	6-7	0-0	1-2	3	8	11	2	13	- 1	- 1	5	0	29
00	CARTER, Keith	g	2-4	0-2	4-6	0	2	2	5	8	4	2	- 1	1	25
02	WALKER, Tevonn	я	1-6	0-3	0-2	2	- 1	3	4	2	2	5	0	-1	24
01	NICKERSON, E. Victor		1-5	0-1	2-2	0	- 1	- 1	1	4	1	- 1	0	0	11
05	WALKER, Darien		2-7	1-3	5-6	2	7	9	3	10	2	- 1	0	1	23
11	HAMMINK, Shane		4-5	0-0	4-5	0	3	3	4	12	- 1	2	1	1	19
23	ADEKOYA, Jubril		2-4	1-1	1-2	- 1	4	5	0	6	2	0	0	0	14
	Team					-1	3	4							
	Totals		27-56	5-18	26-36	14	38	52	23	85	15	19	7	6	200
3	FG % 1st Half: 12-33 36.4% FG % 1st Half: 1-12 8.3% FT % 1st Half: 8-14 57.1%	21	nd half:	5-23 65. 1-6 66. 3-22 81.	7% Ga	me:	27-56 5-18 26-36	2	8.2% 7.8% 2.2%						Deadball Rebounds 6

Officials: Kyle Ingram, Jason Baker, Steven Skiles Technical fouls: Green Bay-None. Valparaiso-None.

Score by periods	1st	2nd	Total
Green Bay	28	42	70
Valparaiso	33	52	85

Last FG - GB 2nd-00:48, VALPO 2nd-01:05. Largest lead - GB by 3 1st-08:59, VALPO by 17 2nd-01:55. GR led for 05:02 VAI PO led for 30:38. Game was field for 04:20.

Points GB VALPO	In Paint 28 42	Off T/O 17 12	2nd Chance 22 13	Fast Break 2 14	Bench 7 32	

Score tied - 5 times. Lead changed - 7 times.

# **Game #19** Monday, Jan. 18, 2016 Valpo 96, Youngstown State 65

Official Basketball Box Score -- Game Totals -- Final Statistics Valparaiso vs Youngstown State 01/18/16 7:02 p.m. at Beeghly Center - Youngstown, Ohio

#### Valparaiso 96 • 16-3, 6-0 HL

			Total	3-Ptr		Re	boun	ds							
44	Player		FG-FGA	FG-FGA	FT-FTA	Off	Def	Tot	PF	TP	Α	TO	Blk	Stl	Min
10	SKARA, David	t	2-6	0-2	0-0	4	2	6	2	4	3	0	0	1	18
25	PETERS, Alec	f	7-11	4-4	0-0	1	2	3	2	18	2	0	0	0	14
14	FERNANDEZ, Vashil	С	4-7	0-0	2-2	6	6	12	3	10	- 1	2	3	0	21
00	CARTER, Keith	g	3-7	0-3	1-1	0	2	2	0	7	2	- 1	0	0	18
02	WALKER, Tevonn	g	2-9	0-4	0-0	4	5	9	1	4	3	0	0	3	18
01	NICKERSON, E. Victor		3-8	1-3	1-2	0	4	4	3	8	0	- 1	0	0	23
03	JOSEPH, Max		0-2	0-1	2-2	- 1	0	- 1	2	2	2	- 1	0	- 1	12
05	WALKER, Darien		6-9	4-5	2-2	- 1	2	3	2	18	- 1	0	0	0	21
11	HAMMINK, Shane		1-2	0-1	4-4	0	2	2	1	6	0	- 1	0	- 1	16
15	WILLIAMS, Lexus		1-4	0-2	0-0	1	2	3	3	2	0	- 1	0	0	9
22	DAVIDSON, Nick		1-2	1-2	2-2	0	0	0	0	5	0	0	0	0	8
23	ADEKOYA, Jubril		4-5	0-0	4-4	1	0	1	1	12	0	2	0	1	18
30	LEVINGSTON SIMON, C.		0-0	0-0	0-0	0	- 1	- 1	0	0	0	0	0	0	4
	Team					2	2	4							
	Totals		34-72	10-27	18-19	21	30	51	20	96	14	9	3	7	200
3	FG % 1st Half: 20-38 52.6% FG % 1st Half: 7-15 46.7% FT % 1st Half: 5-5 100.0%	21	nd half: 3	-34 41.: 12 25.: -14 92.	0% Ga	ne:	34-72 10-27 18-19	3	7.2% 7.0% 4.7%						Deadball Rebounds 1,1

# Youngstown State 65 • 7-13, 2-5 HL

			10191	3-PU			ooun	us							
**	Player		FG-FGA	FG-FGA	FT-FTA	Off	Def	Tot	PF	TP	Α	TO	Blk	Sti	Min
00	Donlan, Matt	f	2-5	1-2	0-0	0	2	2	1	5	2	- 1	0	0	28
32	Kaufman, Jorden	О	0-4	0-0	0-0	2	0	2	4	0	- 1	2	0	0	10
23	Santiago, Francisco	g	3-8	0-1	0-0	0	- 1	- 1	0	6	2	- 1	0	0	29
24	Morse, Cameron	g	10-16	2-5	1-1	0	- 1	- 1	0	23	- 1	2	0	0	37
25	Andrews, Jordan	g	4-10	2-4	2-5	1	- 1	2	4	12	0	- 1	0	0	30
02	Haygood, Devin		0-1	0-0	2-2	0	- 1	- 1	4	2	0	0	1	1	9
10	Strollo, Ryan		0-0	0-0	0-0	0	0	0	0	0	0	0	0	0	3
11	Davis, Latin		2-4	1-2	1-1	0	2	2	1	6	0	- 1	0	0	11
15	Frantz, Brett		0-5	0-5	0-0	0	2	2	2	0	2	- 1	0	2	22
33	Nickels, Bryce		3-5	0-0	5-8	1	4	5	1	11	0	0	1	0	21
	Team					0	2	2							
	Totals		24-58	6-19	11-17	4	16	20	17	65	8	9	2	3	200
3	FG % 1st Half: 11-28 39.3% FG % 1st Half: 2-9 22.2% FT % 1st Half: 4-7 57.1%	21	nd half: 4	-30 43. 10 40. 10 70.	0% Gar	me:	24-58 6-19 11-17	3	1.4% 1.6% 4.7%						Deadball tebounds 5,1

Officials: Joe DeRosa, Kipp Kissinger, Brooks Wells Technical fouls: Valparaiso-None. Youngstown State-None.

Score by periods	1st	2nd	Total
Valnaraiso	52	44	96



# 2015-2016 Valparaiso Men's Basketball Valparaiso Combined Team Statistics (as of Jan 21, 2016) All games

RECORD:	OVERALL	HOME	AWAY	NEUTRAL
ALL GAMES	16-3	9-0	7-3	0-0
CONFERENCE	6-0	3-0	3-0	0-0
NON-CONFERENCE	10-3	6-0	4-3	0-0

					Total		3-Poir	nt	F-Thro	W		Rebou	ınds									
##	Player	gp-gs	min	avg	fg-fga	fg%	3fg-fga	3fg%	ft-fta	ft%	off	def	tot	avg	pf	dq	a	to	blk	stl	pts	avg
25	PETERS, Alec	19-19	574	30.2	106-211	.502	45-98	.459	75-88	.852	43	108	151	7.9	39	0	23	28	6	16	332	17.5
02	WALKER, Tevonn	15-15	352	23.5	63-139	.453	20-50	.400	30-41	.732	14	43	57	3.8	36	1	30	20	2	16	176	11.7
00	CARTER, Keith	18-18	509	28.3	54-142	.380	24-77	.312	31-52	.596	9	47	56	3.1	40	1	72	27	5	28	163	9.1
11	HAMMINK, Shane	17-0	326	19.2	52-97	.536	7-28	.250	32-43	.744	10	42	52	3.1	41	1	18	38	2	16	143	8.4
10	SKARA, David	14-6	297	21.2	37-72	.514	9-29	.310	24-33	.727	15	31	46	3.3	30	0	20	18	8	7	107	7.6
05	WALKER, Darien	18-12	369	20.5	47-128	.367	21-62	.339	22-27	.815	12	59	71	3.9	26	0	18	20	3	14	137	7.6
14	FERNANDEZ, Vashil	18-18	448	24.9	48-90	.533	0-0	.000	16-34	.471	52	86	138	7.7	55	3	9	23	48	9	112	6.2
23	ADEKOYA, Jubril	19-1	348	18.3	38-78	.487	5-8	.625	33-43	.767	23	59	82	4.3	35	0	11	21	4	10	114	6.0
01	NICKERSON, E. Victor	15-5	251	16.7	23-71	.324	5-23	.217	31-41	.756	6	35	41	2.7	26	0	13	26	1	9	82	5.5
22	DAVIDSON, Nick	8-0	65	8.1	6-16	.375	1-6	.167	9-10	.900	1	3	4	0.5	4	0	6	0	0	3	22	2.8
15	WILLIAMS, Lexus	8-0	77	9.6	8-25	.320	3-16	.188	3-5	.600	3	5	8	1.0	7	0	6	3	0	6	22	2.8
03	JOSEPH, Max	14-1	152	10.9	5-26	.192	2-12	.167	10-16	.625	6	14	20	1.4	15	0	16	8	0	9	22	1.6
30	LEVINGSTON SIMON,	6-0	32	5.3	3-5	.600	0-0	.000	0-0	.000	4	6	10	1.7	8	1	1	1	0	0	6	1.0
	Team										29	34	63					5				
	Total	19	3800		490-1100	.445	142-409	.347	316-433	.730	227	572	799	42.1	362	7	243	238	79	143	1438	75.7
	Opponents	19	3800		396-1067	.371	114-367	.311	234-360	.650	171	448	619	32.6	387	-	202	259	74	106	1140	60.0

TEAM STATISTICS	VALPO	OPP
SCORING	1438	1140
Points per game	75.7	60.0
Scoring margin	+15.7	-
FIELD ĞOALS-ATT	490-1100	396-1067
Field goal pct	.445	.371
3 POINT FG-ATT	142-409	114-367
3-point FG pct	.347	.311
3-pt FG made per game	7.5	6.0
FREE THROWS-ATT	316-433	234-360
Free throw pct	.730	.650
F-Throws made per game	16.6	12.3
REBOUNDS	799	619
Rebounds per game	42.1	32.6
Rebounding margin	+9.5	-
ASSISTS	243	202
Assists per game	12.8	10.6
TURNOVERS	238	259
Turnovers per game	12.5	13.6
Turnover margin	+1.1	-
Assist/turnover ratio	1.0	0.8
STEALS	143	106
Steals per game	7.5	5.6
BLOCKS	79	74
Blocks per game	4.2	3.9
ATTENDANCE	27816	34019
Home games-Avg/Game	9-3091	10-3402
Neutral site-Avg/Game	-	0-0

Score by Periods	1st	2nd	Totals
Valparaiso	702	736	1438
Opponents	502	638	1140

Date	Opponent		Score	Att.
11/13/15	IPFW	W	78-64	4117
11/15/15	IONA	W	83-58	2769
11/17/15	at Rhode Island	W	58-55	4881
11/18/15	IU KOKOMO	W	78-40	1340
11/19/15	TRINITY CHRISTIAN	W	89-42	1422
11-22-15	at Oregon	L	67-73	5752
11/24/15	at Oregon State	W	63-57	5235
11/28/15	at Ball State	L	66-69	2447
12/03/15	BELMONT	W	61-57	3379
12/09/15	at Indiana State	W	69-63	3621
12/11/15	at Chicago State	W	71-53	1733
12/19/15	MISSOURI STATE	W	74-45	3458
12/28/15	at Belmont	L	81-85	3024
* 01/02/16	UIC	W	75-47	3773
* 01/08/16	at Oakland	W	84-67	4110
* 01/10/16	at Detroit	W	92-74	1513
* 01/14/16	MILWAUKEE	W	68-56	2619
* 01/16/16	GREEN BAY	W	85-70	4939
* 01/18/16	at Youngstown State	W	96-65	1703

<sup>\* -</sup> Conference game

# 2015-2016 Valparaiso Men's Basketball Valparaiso Combined Team Statistics (as of Jan 21, 2016) Conference games

RECORD:	OVERALL	HOME	AWAY	NEUTRAL
ALL GAMES	6-0	3-0	3-0	0-0
CONFERENCE	6-0	3-0	3-0	0-0
NON-CONFERENCE	0-0	0-0	0-0	0-0

					Total	Total 3-Point		nt	F-Throw Rebounds													
##	Player	gp-gs	min	avg	fg-fga	fg%	3fg-fga	3fg%	ft-fta	ft%	off	def	tot	avg	pf	dq	a	to	blk	stl	pts	avg
25	PETERS, Alec	6-6	179	29.8	38-67	.567	13-27	.481	23-28	.821	18	41	59	9.8	11	0	9	8	2	4	112	18.7
02	WALKER, Tevonn	6-6	151	25.2	22-61	.361	8-23	.348	12-16	.750	10	24	34	5.7	13	0	17	10	0	7	64	10.7
05	WALKER, Darien	6-0	114	19.0	20-42	.476	10-19	.526	10-12	.833	5	18	23	3.8	12	0	7	4	1	4	60	10.0
14	FERNANDEZ, Vashil	6-6	151	25.2	22-35	.629	0-0	.000	8-13	.615	28	36	64	10.7	19	1	3	9	22	0	52	8.7
00	CARTER, Keith	6-6	167	27.8	15-42	.357	6-25	.240	15-23	.652	1	12	13	2.2	12	1	24	9	3	7	51	8.5
10	SKARA, David	6-6	136	22.7	17-34	.500	2-11	.182	13-18	.722	9	10	19	3.2	11	0	11	9	2	2	49	8.2
11	HAMMINK, Shane	6-0	99	16.5	16-27	.593	1-6	.167	13-15	.867	4	13	17	2.8	14	0	4	15	1	3	46	7.7
23	ADEKOYA, Jubril	6-0	109	18.2	12-26	.462	2-4	.500	11-14	.786	8	21	29	4.8	11	0	4	8	2	5	37	6.2
01	NICKERSON, E. Victor	5-0	47	9.4	5-16	.313	1-6	.167	5-6	.833	0	5	5	1.0	6	0	1	6	1	1	16	3.2
22	DAVIDSON, Nick	2-0	10	5.0	1-2	.500	1-2	.500	2-2	1.000	0	0	0	0.0	0	0	0	0	0	0	5	2.5
15	WILLIAMS, Lexus	2-0	13	6.5	1-4	.250	0-2	.000	1-2	.500	1	2	3	1.5	5	0	0	1	0	0	3	1.5
03	JOSEPH, Max	4-0	18	4.5	1-4	.250	0-1	.000	3-4	.750	1	0	1	0.3	2	0	2	1	0	2	5	1.3
30	LEVINGSTON SIMON,	2-0	6	3.0	0-0	.000	0-0	.000	0-0	.000	0	1	1	0.5	0	0	0	0	0	0	0	0.0
	Team										7	12	19					3				
	Total	6	1200		170-360	.472	44-126	.349	116-153	.758	92	195	287	47.8	116	2	82	83	34	35	500	83.3
	Opponents	6	1200		133-368	.361	39-115	.339	74-115	.643	60	119	179	29.8	133	-	59	68	16	29	379	63.2

TEAM STATISTICS	VALPO	OPP
SCORING	500	379
Points per game	83.3	63.2
Scoring margin	+20.2	-
FIELD ĞOALŠ-ATT	170-360	133-368
Field goal pct	.472	.361
3 POINT FĠ-ATT	44-126	39-115
3-point FG pct	.349	.339
3-pt FG made per game	7.3	6.5
FREE THROWS-ATT	116-153	74-115
Free throw pct	.758	.643
F-Throws made per game	19.3	12.3
REBOUNDS	287	179
Rebounds per game	47.8	29.8
Rebounding margin	+18.0	-
ASSISTS	82	59
Assists per game	13.7	9.8
TURNOVERS	83	68
Turnovers per game	13.8	11.3
Turnover margin	-2.5	-
Assist/turnover ratio	1.0	0.9
STEALS	35	29
Steals per game	5.8	4.8
BLOCKS	34	16
Blocks per game	5.7	2.7
ATTENDANCE	11331	7326
Home games-Avg/Game	3-3777	3-2442
Neutral site-Avg/Game	-	0-0

Score by Periods	1st	2nd	Totals
Valparaiso	247	253	500
Opponents	169	210	379

	Date	Opponent		Score	Att.
*	01/02/16	UIC	W	75-47	3773
*	01/08/16	at Oakland	W	84-67	4110
*	01/10/16	at Detroit	W	92-74	1513
*	01/14/16	MILWAUKEE	W	68-56	2619
*	01/16/16	GREEN BAY	W	85-70	4939
*	01/18/16	at Youngstown State	W	96-65	1703

<sup>\* -</sup> Conference game

# 2015-2016 Valparaiso Men's Basketball Valparaiso Team Game-by-Game (as of Jan 21, 2016) All games

# TEAM STATISTICS

				Total		3-Pointe	ers	Free thre	ows		Rebou	nds								
Opponent	Date	Score		fg-fga	pct	3fg-fga	pct	ft-fta	pct	off	def	tot	avg	pf	a	t/o	blk	stl	pts	avg
IPFW	11/13/15	78-64	W	24-50	.480	5-16	.313	25-38	.658	11	28	39	39.0	15	13	12	4	10	78	78.0
IONA	11/15/15	83-58	W	23-54	.426	9-22	.409	28-36	.778	9	33	42	40.5	20	15	16	9	8	83	80.5
at Rhode Island	11/17/15	58-55	W	22-54	.407	3-11	.273	11-13	.846	9	32	41	40.7	19	6	17	4	8	58	73.0
IU KOKOMO	11/18/15	78-40	W	28-55	.509	7-21	.333	15-23	.652	9	32	41	40.8	15	17	7	1	10	78	74.2
TRINITY CHRISTIAN	11/19/15	89-42	W	34-62	.548	4-21	.190	17-23	.739	14	36	50	42.6	16	18	9	2	9	89	77.2
at Oregon	11-22-15	67-73	L	26-60	.433	10-32	.313	5-6	.833	10	21	31	40.7	21	12	16	5	6	67	75.5
at Oregon State	11/24/15	63-57	W	21-51	.412	4-16	.250	17-23	.739	10	30	40	40.6	20	8	13	3	8	63	73.7
at Ball State	11/28/15	66-69	L	23-57	.404	7-20	.350	13-21	.619	9	23	32	39.5	22	14	7	1	5	66	72.8
BELMONT	12/03/15	61-57	W	23-65	.354	6-25	.240	9-12	.750	12	26	38	39.3	20	8	10	2	6	61	71.4
at Indiana State	12/09/15	69-63	W	19-49	.388	8-21	.381	23-32	.719	8	31	39	39.3	19	8	11	3	9	69	71.2
at Chicago State	12/11/15	71-53	W	23-56	.411	14-27	.519	11-15	.733	8	27	35	38.9	16	18	13	4	12	71	71.2
MISSOURI STATE	12/19/15	74-45	W	27-67	.403	12-29	.414	8-11	.727	17	31	48	39.7	18	15	12	3	9	74	71.4
at Belmont	12/28/15	81-85	L	27-60	.450	9-22	.409	18-27	.667	9	27	36	39.4	25	9	12	4	8	81	72.2
UIC	01/02/16	75-47	W	25-54	.463	8-17	.471	17-24	.708	10	33	43	39.6	16	12	14	9	9	75	72.4
at Oakland	01/08/16	84-67	W	28-57	.491	9-20	.450	19-24	.792	14	35	49	40.3	18	18	17	6	3	84	73.1
at Detroit	01/10/16	92-74	W	28-65	.431	7-28	.250	29-33	.879	15	30	45	40.6	23	14	10	5	4	92	74.3
MILWAUKEE	01/14/16	68-56	W	28-56	.500	5-16	.313	7-17	.412	18	29	47	40.9	16	9	14	4	6	68	73.9
GREEN BAY	01/16/16	85-70	W	27-56	.482	5-18	.278	26-36	.722	14	38	52	41.6	23	15	19	7	6	85	74.6
at Youngstown State	01/18/16	96-65	W	34-72	.472	10-27	.370	18-19	.947	21	30	51	42.1	20	14	9	3	7	96	75.7
Valparaiso		1438		490-1100	.445	142-409	.347	316-433	.730	227	572	799	42.1	362	243	238	79	143	1438	75.7
Opponents		1140		396-1067	.371	114-367	.311	234-360	.650	171	448	619	32.6	387	202	259	74	106	1140	60.0

Games played: 19 Points/game: 75.7 FG Pct: 44.5 3FG Pct: 34.7 FT Pct: 73.0 Rebounds/game: 42.1 Assists/game: 12.8 Turnovers/game: 12.5 Assist/turnover ratio: 1.0 Steals/game: 7.5

Blocks/game: 4.2

# 2015-2016 Valparaiso Men's Basketball Valparaiso Points-Rebounds-Assists (as of Jan 21, 2016) All games

				00	01	02	03	05	10	11
Opponent	Date	Score		CARTER,KEI	NICKERSON,	WALKER,TEV	JOSEPH,MAX	WALKER,DAR	SKARA,DAVI	HAMMINK,SH
IPFW	11/13/15	78-64	W	10-1-4	DNP	8-1-1	0-2-2	0-2-1	14-7-3	10-3-0
IONA	11/15/15	83-58	W	11-4-5	10-2-0	17-0-3	2-5-5	4-1-1	2-1-0	16-7-0
at Rhode Island	11/17/15	58-55	W	12-5-2	0-4-0	12-5-2	0-2-0	2-9-0	DNP	2-3-1
IU KOKOMO	11/18/15	78-40	W	DNP	4-9-1	5-0-0	6-7-5	DNP	DNP	DNP
TRINITY CHRISTIAN	11/19/15	89-42	W	5-5-3	5-3-2	10-3-2	9-1-0	20-10-1	DNP	DNP
at Oregon	11-22-15	67-73	L	8-7-2	0-0-0	14-3-2	0-0-1	11-4-1	DNP	10-3-4
at Oregon State	11/24/15	63-57	W	5-5-4	7-0-1	15-4-1	DNP	0-0-0	DNP	15-6-0
at Ball State	11/28/15	66-69	L	7-5-4	16-5-4	DNP	0-1-0	4-8-1	0-0-1	2-1-1
BELMONT	12/03/15	61-57	W	14-4-1	9-6-2	DNP	DNP	4-3-1	7-5-0	5-2-0
at Indiana State	12/09/15	69-63	W	7-0-2	15-7-1	DNP	0-0-0	12-3-0	12-1-1	4-3-2
at Chicago State	12/11/15	71-53	W	9-3-9	0-0-1	DNP	0-0-1	12-3-4	6-4-2	7-4-1
MISSOURI STATE	12/19/15	74-45	W	8-1-7	DNP	18-6-2	0-1-0	6-4-1	4-4-1	7-0-3
at Belmont	12/28/15	81-85	L	16-3-5	DNP	13-1-0	DNP	2-1-0	13-5-1	19-3-2
UIC	01/02/16	75-47	W	15-3-4	DNP	2-6-5	3-0-0	11-1-1	9-2-0	13-0-1
at Oakland	01/08/16	84-67	W	9-2-6	2-0-0	24-7-2	0-0-0	8-7-2	9-2-6	4-3-0
at Detroit	01/10/16	92-74	W	7-1-7	2-0-0	21-3-2	0-0-0	7-0-0	10-5-1	2-5-2
MILWAUKEE	01/14/16	68-56	W	5-3-1	0-0-0	11-6-3	DNP	6-3-1	8-3-1	9-4-0
GREEN BAY	01/16/16	85-70	W	8-2-4	4-1-1	2-3-2	DNP	10-9-2	9-1-0	12-3-1
at Youngstown State	01/18/16	96-65	W	7-2-2	8-4-0	4-9-3	2-1-2	18-3-1	4-6-3	6-2-0
				14	15	22	23	25	30	
Opponent	Date	Score		14 FERNANDEZ.	15 WILLIAMS.L	22 DAVIDSON.N	23 ADEKOYA.JU	25 PETERS.ALE	30 LEVINGSTON	
Opponent IPFW	<b>Date</b> 11/13/15	Score 78-64	W	FERNANDEZ,	WILLIAMS,L	DAVIDSON,N	ADEKOYA,JU	PETERS,ALE	LEVINGSTON	-
IPFW	11/13/15	78-64	W	FERNANDEZ, 4-3-1	WILLIAMS,L 0-0-0	DAVIDSON,N 0-0-0	ADEKOYA,JU 8-7-1	PETERS,ALE 24-7-0	LEVINGSTON DNP	
IPFW IONA	11/13/15 11/15/15	78-64 83-58	W	<b>FERNANDEZ</b> , 4-3-1 5-7-0	0-0-0 0-1-0	0-0-0 0-0-0	8-7-1 4-4-0	PETERS,ALE 24-7-0 12-7-1	DNP DNP	-
IPFW IONA at Rhode Island	11/13/15 11/15/15 11/17/15	78-64 83-58 58-55	W	4-3-1 5-7-0 12-4-0	WILLIAMS,L 0-0-0 0-1-0 DNP	0-0-0 0-0-0 DNP	8-7-1 4-4-0 4-0-0	PETERS,ALE 24-7-0 12-7-1 14-5-1	DNP DNP DNP	
IPFW IONA at Rhode Island IU KOKOMO	11/13/15 11/15/15 11/17/15 11/18/15	78-64 83-58 58-55 78-40	W W W	4-3-1 5-7-0 12-4-0 DNP	WILLIAMS,L 0-0-0 0-1-0 DNP 8-2-4	0-0-0 0-0-0 DNP 13-2-4	8-7-1 4-4-0 4-0-0 20-8-1	24-7-0 12-7-1 14-5-1 18-4-2	DNP DNP DNP 4-4-0	
IPFW IONA at Rhode Island IU KOKOMO TRINITY CHRISTIAN	11/13/15 11/15/15 11/17/15 11/18/15 11/19/15	78-64 83-58 58-55 78-40 89-42	W W W	4-3-1 5-7-0 12-4-0 DNP 11-10-2	0-0-0 0-1-0 DNP 8-2-4 9-2-2	0-0-0 0-0-0 DNP 13-2-4 2-1-1	8-7-1 4-4-0 4-0-0 20-8-1 6-3-1	24-7-0 12-7-1 14-5-1 18-4-2 10-6-3	DNP DNP DNP 4-4-0 2-4-1	<u>.</u>
IPFW IONA at Rhode Island IU KOKOMO TRINITY CHRISTIAN at Oregon	11/13/15 11/15/15 11/17/15 11/18/15 11/19/15 11-22-15	78-64 83-58 58-55 78-40 89-42 67-73	W W W L	4-3-1 5-7-0 12-4-0 DNP 11-10-2 2-7-0	0-0-0 0-1-0 DNP 8-2-4 9-2-2 DNP	DAVIDSON,N 0-0-0 0-0-0 DNP 13-2-4 2-1-1 DNP	8-7-1 4-4-0 4-0-0 20-8-1 6-3-1 9-2-0	24-7-0 12-7-1 14-5-1 18-4-2 10-6-3 13-3-2	DNP DNP DNP 4-4-0 2-4-1 DNP	-   
IPFW IONA at Rhode Island IU KOKOMO TRINITY CHRISTIAN at Oregon at Oregon State	11/13/15 11/15/15 11/17/15 11/18/15 11/19/15 11-22-15 11/24/15	78-64 83-58 58-55 78-40 89-42 67-73 63-57	W W W L	4-3-1 5-7-0 12-4-0 DNP 11-10-2 2-7-0 4-4-1	0-0-0 0-1-0 DNP 8-2-4 9-2-2 DNP DNP	DAVIDSON,N  0-0-0  0-0-0  DNP  13-2-4  2-1-1  DNP  DNP	8-7-1 4-4-0 4-0-0 20-8-1 6-3-1 9-2-0 6-4-0	24-7-0 12-7-1 14-5-1 18-4-2 10-6-3 13-3-2 11-12-1	DNP DNP DNP 4-4-0 2-4-1 DNP DNP	
IPFW IONA at Rhode Island IU KOKOMO TRINITY CHRISTIAN at Oregon at Oregon State at Ball State	11/13/15 11/15/15 11/17/15 11/18/15 11/19/15 11-22-15 11/24/15 11/28/15	78-64 83-58 58-55 78-40 89-42 67-73 63-57 66-69	W W W L W	4-3-1 5-7-0 12-4-0 DNP 11-10-2 2-7-0 4-4-1 7-3-0	WILLIAMS,L  0-0-0  0-1-0  DNP  8-2-4  9-2-2  DNP  DNP  DNP	DAVIDSON,N  0-0-0  0-0-0  DNP  13-2-4  2-1-1  DNP  DNP  DNP	8-7-1 4-4-0 4-0-0 20-8-1 6-3-1 9-2-0 6-4-0 2-3-2	24-7-0 12-7-1 14-5-1 18-4-2 10-6-3 13-3-2 11-12-1 28-5-1	DNP DNP DNP 4-4-0 2-4-1 DNP DNP	
IPFW IONA at Rhode Island IU KOKOMO TRINITY CHRISTIAN at Oregon at Oregon State at Ball State BELMONT	11/13/15 11/15/15 11/17/15 11/18/15 11/19/15 11-22-15 11/24/15 11/28/15 12/03/15	78-64 83-58 58-55 78-40 89-42 67-73 63-57 66-69 61-57	W W W L W	4-3-1 5-7-0 12-4-0 DNP 11-10-2 2-7-0 4-4-1 7-3-0 2-8-1	0-0-0 0-1-0 DNP 8-2-4 9-2-2 DNP DNP DNP	DAVIDSON,N  0-0-0  0-0-0  DNP  13-2-4  2-1-1  DNP  DNP  DNP  DNP  DNP	8-7-1 4-4-0 4-0-0 20-8-1 6-3-1 9-2-0 6-4-0 2-3-2 3-3-0	24-7-0 12-7-1 14-5-1 18-4-2 10-6-3 13-3-2 11-12-1 28-5-1 17-5-3	DNP DNP DNP 4-4-0 2-4-1 DNP DNP DNP DNP	
IPFW IONA at Rhode Island IU KOKOMO TRINITY CHRISTIAN at Oregon at Oregon State at Ball State BELMONT at Indiana State	11/13/15 11/15/15 11/17/15 11/18/15 11/19/15 11-22-15 11/24/15 11/28/15 12/03/15 12/09/15	78-64 83-58 58-55 78-40 89-42 67-73 63-57 66-69 61-57 69-63	W W W L W L	4-3-1 5-7-0 12-4-0 DNP 11-10-2 2-7-0 4-4-1 7-3-0 2-8-1 2-6-0	0-0-0 0-1-0 DNP 8-2-4 9-2-2 DNP DNP DNP DNP DNP	DAVIDSON,N  0-0-0  0-0-0  DNP  13-2-4  2-1-1  DNP  DNP  DNP  DNP  DNP  DNP	8-7-1 4-4-0 4-0-0 20-8-1 6-3-1 9-2-0 6-4-0 2-3-2 3-3-0 2-3-2	24-7-0 12-7-1 14-5-1 18-4-2 10-6-3 13-3-2 11-12-1 28-5-1 17-5-3 15-11-0	DNP DNP 4-4-0 2-4-1 DNP DNP DNP DNP DNP DNP DNP DNP DNP	
IPFW IONA at Rhode Island IU KOKOMO TRINITY CHRISTIAN at Oregon at Oregon State at Ball State BELMONT at Indiana State at Chicago State	11/13/15 11/15/15 11/17/15 11/18/15 11/19/15 11-22-15 11/24/15 11/28/15 12/03/15 12/09/15 12/11/15	78-64 83-58 58-55 78-40 89-42 67-73 63-57 66-69 61-57 69-63 71-53	W W W L W L W	4-3-1 5-7-0 12-4-0 DNP 11-10-2 2-7-0 4-4-1 7-3-0 2-8-1 2-6-0 5-7-0	0-0-0 0-1-0 DNP 8-2-4 9-2-2 DNP DNP DNP DNP DNP DNP DNP DNP DNP	0-0-0 0-0-0 DNP 13-2-4 2-1-1 DNP	8-7-1 4-4-0 4-0-0 20-8-1 6-3-1 9-2-0 6-4-0 2-3-2 3-3-0 2-3-2 6-6-0	24-7-0 12-7-1 14-5-1 18-4-2 10-6-3 13-3-2 11-12-1 28-5-1 17-5-3 15-11-0 26-7-0	DNP DNP 4-4-0 2-4-1 DNP	
IPFW IONA at Rhode Island IU KOKOMO TRINITY CHRISTIAN at Oregon at Oregon State at Ball State BELMONT at Indiana State at Chicago State MISSOURI STATE	11/13/15 11/15/15 11/17/15 11/18/15 11/19/15 11-22-15 11/24/15 11/28/15 12/03/15 12/09/15 12/11/15	78-64 83-58 58-55 78-40 89-42 67-73 63-57 66-69 61-57 69-63 71-53 74-45	W W W U U W U W W W W W W	4-3-1 5-7-0 12-4-0 DNP 11-10-2 2-7-0 4-4-1 7-3-0 2-8-1 2-6-0 5-7-0 4-7-0	0-0-0 0-1-0 DNP 8-2-4 9-2-2 DNP	DAVIDSON,N  0-0-0  0-0-0  DNP  13-2-4  2-1-1  DNP  DNP  DNP  DNP  DNP  DNP  DNP  2-1-1	8-7-1 4-4-0 4-0-0 20-8-1 6-3-1 9-2-0 6-4-0 2-3-2 3-3-0 2-3-2 6-6-0 4-6-0	24-7-0 12-7-1 14-5-1 18-4-2 10-6-3 13-3-2 11-12-1 28-5-1 17-5-3 15-11-0 26-7-0 19-10-0	DNP DNP 4-4-0 2-4-1 DNP	
IPFW IONA at Rhode Island IU KOKOMO TRINITY CHRISTIAN at Oregon at Oregon State at Ball State BELMONT at Indiana State at Chicago State MISSOURI STATE at Belmont	11/13/15 11/15/15 11/17/15 11/18/15 11/19/15 11-22-15 11/24/15 11/28/15 12/03/15 12/03/15 12/11/15 12/19/15	78-64 83-58 58-55 78-40 89-42 67-73 63-57 66-69 61-57 69-63 71-53 74-45 81-85	W W W U W L W W U W U W W W W W W	4-3-1 5-7-0 12-4-0 DNP 11-10-2 2-7-0 4-4-1 7-3-0 2-8-1 2-6-0 5-7-0 4-7-0 2-8-1	0-0-0 0-1-0 DNP 8-2-4 9-2-2 DNP	DAVIDSON,N  0-0-0  0-0-0  DNP  13-2-4  2-1-1  DNP  DNP  DNP  DNP  DNP  DNP  DNP  DN	8-7-1 4-4-0 4-0-0 20-8-1 6-3-1 9-2-0 6-4-0 2-3-2 3-3-0 2-3-2 6-6-0 4-6-0 3-4-0	24-7-0 12-7-1 14-5-1 18-4-2 10-6-3 13-3-2 11-12-1 28-5-1 17-5-3 15-11-0 26-7-0 19-10-0 13-10-0	DNP DNP 4-4-0 2-4-1 DNP	
IPFW IONA at Rhode Island IU KOKOMO TRINITY CHRISTIAN at Oregon at Oregon State at Ball State BELMONT at Indiana State at Chicago State MISSOURI STATE at Belmont UIC	11/13/15 11/15/15 11/17/15 11/18/15 11/19/15 11-22-15 11/24/15 11/28/15 12/03/15 12/09/15 12/11/15 12/19/15 12/28/15 01/02/16	78-64 83-58 58-55 78-40 89-42 67-73 63-57 66-69 61-57 69-63 71-53 74-45 81-85 75-47	W W W U U W U W W W W W W W W W W	4-3-1 5-7-0 12-4-0 DNP 11-10-2 2-7-0 4-4-1 7-3-0 2-8-1 2-6-0 5-7-0 4-7-0 2-8-1 6-13-0	0-0-0 0-1-0 DNP 8-2-4 9-2-2 DNP	DAVIDSON,N  0-0-0  0-0-0  DNP  13-2-4  2-1-1  DNP  DNP  DNP  DNP  DNP  DNP  DNP  DN	8-7-1 4-4-0 4-0-0 20-8-1 6-3-1 9-2-0 6-4-0 2-3-2 3-3-0 2-3-2 6-6-0 4-6-0 3-4-0 3-5-1	24-7-0 12-7-1 14-5-1 18-4-2 10-6-3 13-3-2 11-12-1 28-5-1 17-5-3 15-11-0 26-7-0 19-10-0 13-10-0 12-9-0	DNP DNP 4-4-0 2-4-1 DNP	
IPFW IONA at Rhode Island IU KOKOMO TRINITY CHRISTIAN at Oregon at Oregon State at Ball State BELMONT at Indiana State at Chicago State MISSOURI STATE at Belmont UIC at Oakland	11/13/15 11/15/15 11/17/15 11/18/15 11/19/15 11-22-15 11/24/15 11/28/15 12/03/15 12/09/15 12/11/15 12/19/15 12/28/15 01/02/16 01/08/16	78-64 83-58 58-55 78-40 89-42 67-73 63-57 66-69 61-57 69-63 71-53 74-45 81-85 75-47 84-67	W W W U U W U W W W W W W W W W W W W W	4-3-1 5-7-0 12-4-0 DNP 11-10-2 2-7-0 4-4-1 7-3-0 2-8-1 2-6-0 5-7-0 4-7-0 2-8-1 6-13-0 9-12-1	0-0-0 0-1-0 DNP 8-2-4 9-2-2 DNP DNP DNP DNP DNP DNP DNP DNP 1-0-0 DNP	DAVIDSON,N  0-0-0  0-0-0  DNP  13-2-4  2-1-1  DNP  DNP  DNP  DNP  DNP  DNP  DNP  DN	8-7-1 4-4-0 4-0-0 20-8-1 6-3-1 9-2-0 6-4-0 2-3-2 3-3-0 2-3-2 6-6-0 4-6-0 3-4-0 3-5-1 4-4-0	24-7-0 12-7-1 14-5-1 18-4-2 10-6-3 13-3-2 11-12-1 28-5-1 17-5-3 15-11-0 26-7-0 19-10-0 13-10-0 12-9-0 15-11-1	DNP DNP 4-4-0 2-4-1 DNP	
IPFW IONA at Rhode Island IU KOKOMO TRINITY CHRISTIAN at Oregon at Oregon State at Ball State BELMONT at Indiana State at Chicago State MISSOURI STATE at Belmont UIC at Oakland at Detroit	11/13/15 11/15/15 11/17/15 11/18/15 11/19/15 11-22-15 11/24/15 11/28/15 12/03/15 12/09/15 12/11/15 12/19/15 12/28/15 01/02/16 01/08/16	78-64 83-58 58-55 78-40 89-42 67-73 63-57 66-69 61-57 69-63 71-53 74-45 81-85 75-47 84-67 92-74	W W W U W L W W W W W W W W W W W W W W	4-3-1 5-7-0 12-4-0 DNP 11-10-2 2-7-0 4-4-1 7-3-0 2-8-1 2-6-0 5-7-0 4-7-0 2-8-1 6-13-0 9-12-1 0-7-0	0-0-0 0-1-0 DNP 8-2-4 9-2-2 DNP DNP DNP DNP DNP DNP DNP DNP DNP O-0-0 2-0-0 DNP 1-0-0 DNP	DAVIDSON,N  0-0-0  0-0-0  DNP  13-2-4  2-1-1  DNP  DNP  DNP  DNP  DNP  DNP  O-0-0  2-1-1  DNP  0-0-0  DNP	8-7-1 4-4-0 4-0-0 20-8-1 6-3-1 9-2-0 6-4-0 2-3-2 3-3-0 2-3-2 6-6-0 4-6-0 3-4-0 3-5-1 4-4-0 4-8-0	24-7-0 12-7-1 14-5-1 18-4-2 10-6-3 13-3-2 11-12-1 28-5-1 17-5-3 15-11-0 26-7-0 19-10-0 13-10-0 12-9-0 15-11-1 39-14-2	DNP DNP 4-4-0 2-4-1 DNP	
IPFW IONA at Rhode Island IU KOKOMO TRINITY CHRISTIAN at Oregon at Oregon State at Ball State BELMONT at Indiana State at Chicago State MISSOURI STATE at Belmont UIC at Oakland	11/13/15 11/15/15 11/17/15 11/18/15 11/19/15 11-22-15 11/24/15 11/28/15 12/03/15 12/09/15 12/11/15 12/19/15 12/28/15 01/02/16 01/08/16	78-64 83-58 58-55 78-40 89-42 67-73 63-57 66-69 61-57 69-63 71-53 74-45 81-85 75-47 84-67	W W W L W W W W W W W W W W W W W W W W	4-3-1 5-7-0 12-4-0 DNP 11-10-2 2-7-0 4-4-1 7-3-0 2-8-1 2-6-0 5-7-0 4-7-0 2-8-1 6-13-0 9-12-1	0-0-0 0-1-0 DNP 8-2-4 9-2-2 DNP DNP DNP DNP DNP DNP DNP DNP 1-0-0 DNP	DAVIDSON,N  0-0-0  0-0-0  DNP  13-2-4  2-1-1  DNP  DNP  DNP  DNP  DNP  DNP  DNP  DN	8-7-1 4-4-0 4-0-0 20-8-1 6-3-1 9-2-0 6-4-0 2-3-2 3-3-0 2-3-2 6-6-0 4-6-0 3-4-0 3-5-1 4-4-0	24-7-0 12-7-1 14-5-1 18-4-2 10-6-3 13-3-2 11-12-1 28-5-1 17-5-3 15-11-0 26-7-0 19-10-0 13-10-0 12-9-0 15-11-1	DNP DNP 4-4-0 2-4-1 DNP	

# 2015-2016 Valparaiso Men's Basketball Valparaiso Game-by-Game Highs (as of Jan 21, 2016) All games

Opponent	Date	Score	Points	Rebounds	Assists	Steals	Blocked shots
IPFW	11/13/15	78-64	24-PETERS, Alec	7-ADEKOYA, Jubril PETERS, Alec SKARA, David	4-CARTER, Keith	3-CARTER, Keith	2-SKARA, David
IONA	11/15/15	83-58	17-WALKER, Tevonn	7-PETERS, Alec FERNANDEZ, Vashi HAMMINK, Shane	5-CARTER, Keith JOSEPH, Max	3-JOSEPH, Max PETERS, Alec	7-FERNANDEZ, Vas
at Rhode Island	11/17/15	58-55	14-PETERS, Alec	9-WALKER, Darien	2-WALKER, Tevonn CARTER, Keith	3-CARTER, Keith	2-FERNANDEZ, Vas
IU KOKOMO	11/18/15	78-40	20-ADEKOYA, Jubril	9-NICKERSON, E. Vi		4-WILLIAMS, Lexus	1-WALKER, Tevonn
TRINITY CHRISTIAN	11/19/15	89-42	20-WALKER, Darien	10-WALKER, Darien FERNANDEZ, Vashi	3-CARTER, Keith	2-FERNANDEZ, Vas DAVIDSON, Nick	1-CARTER, Keith FERNANDEZ, Vashi
at Oregon	11-22-15	67-73	14-WALKER, Tevonn	7-FERNANDEZ, Vas CARTER, Keith	4-HAMMINK, Shane	3-WALKER, Darien	4-FERNANDEZ, Vas
at Oregon State	11/24/15	63-57	15-HAMMINK, Shane WALKER, Tevonn	12-PETERS, Alec	4-CARTER, Keith	3-HAMMINK, Shane	2-FERNANDEZ, Vas
at Ball State	11/28/15	66-69	28-PETERS, Alec	8-WALKER, Darien	4-CARTER, Keith NICKERSON, E. Vic		1-FERNANDEZ, Vas
BELMONT	12/03/15	61-57	17-PETERS, Alec	8-FERNANDEZ, Vas	3-PETERS, Alec	2-NICKERSON, E. Vi	2-FERNANDEZ, Vas
at Indiana State	12/09/15	69-63	15-NICKERSON, E. Vi PETERS, Alec	i 11-PETERS, Alec	2-HAMMINK, Shane CARTER, Keith ADEKOYA, Jubril	2-CARTER, Keith NICKERSON, E. Vic PETERS, Alec	2-FERNANDEZ, Vas
at Chicago State	12/11/15	71-53	26-PETERS, Alec	7-FERNANDEZ, Vas PETERS, Alec	9-CARTER, Keith	4-CARTER, Keith	2-FERNANDEZ, Vas
MISSOURI STATE	12/19/15	74-45	19-PETERS, Alec	10-PETERS, Alec	7-CARTER, Keith	2-CARTER, Keith FERNANDEZ, Vashi WALKER, Tevonn	1-SKARA, David FERNANDEZ, Vashi WALKER, Darien
at Belmont	12/28/15	81-85	19-HAMMINK, Shane	10-PETERS, Alec	5-CARTER, Keith	3-CARTER, Keith	1-FERNANDEZ, Vas SKARA, David ADEKOYA, Jubril PETERS, Alec
UIC	01/02/16	75-47	15-CARTER, Keith	13-FERNANDEZ, Vas	5-WALKER, Tevonn	3-CARTER, Keith ADEKOYA, Jubril	6-FERNANDEZ, Vas
at Oakland	01/08/16	84-67	24-WALKER, Tevonn	12-FERNANDEZ, Vas	6-CARTER, Keith SKARA, David	1-CARTER, Keith PETERS, Alec ADEKOYA, Jubril	3-FERNANDEZ, Vas
at Detroit	01/10/16	92-74	39-PETERS, Alec	14-PETERS, Alec	7-CARTER, Keith	2-CARTER, Keith	3-FERNANDEZ, Vas
MILWAUKEE	01/14/16		14-FERNANDEZ, Vas		3-WALKER, Tevonn	2-WALKER, Darien WALKER, Tevonn	2-FERNANDEZ, Vas
GREEN BAY	01/16/16	85-70	21-PETERS, Alec	13-PETERS, Alec	4-CARTER, Keith	1-WALKER, Tevonn CARTER, Keith PETERS, Alec WALKER, Darien SKARA, David HAMMINK, Shane	5-FERNANDEZ, Vas
at Youngstown State	01/18/16	96-65	18-WALKER, Darien PETERS, Alec	12-FERNANDEZ, Vas	3-SKARA, David WALKER, Tevonn	3-WALKER, Tevonn	3-FERNANDEZ, Vas

# **Individual Career History**

							ADEKOYA	, Jubr	il										
		1	Total	1	3-Point	- 1	F-Throw	s		Rebo	unds	1						1	Scoring
Season	gp-gs	min/avg	fg-fga	pct	fg-fga	pct	ft-fta	pct	off	def	tot	avg	pf	fo	ast	to	blk	stl	pts avg
2013-14	34-24	650/19.1	73-136	.537	5-29	.172	45-73	.616	24	93	117	3.4	73	2	43	43	2	15	196 5.8
2014-15	32-4	633/19.8	56-117	.479	1-3	.333	38-68	.559	50	84	134	4.2	73	0	21	29	8	17	151 4.7
2015-16 TOTAL	19-1 85-29	348/18.3 1631/19.2	38-78 167-331	.487 .505	5-8 11-40	.625 .275	33-43 116-184	.767 .630	23 97	59 236	82 333	4.3 3.9	35 181	0 2	11 75	21 93	4 14	10 42	114 6.0 461 5.4
TOTAL	03 27	1031/17.2	107 331	.505	11 40	.279		•		230		5.7	101	2	75	75	17	74	401 3.4
							CARTER,	Keith											
			Total		3-Point		F-Throw	s		Rebo	unds								Scoring
Season	gp-gs	min/avg	fg-fga	pct	fg-fga	pct	ft-fta	pct	off	def	tot	avg	pf	fo	ast	to	blk	stl	pts avg
2012-13*	3-0	39/13.0	3-4	.750		1.000	1-3	.333	0	3	3	1.0	3	0	3	1	0	1	9 3.0
2013-14	22-4	407/18.5	43-101	.426	18-45	.400	22-33	.667	3	36	39	1.8	47	1	51	37	3	23	126 5.7
2014-15 2015-16	24-17 18-18	662/27.6 509/28.3	74-161 54-142	.460 .380	32-86 24-77	.372	21-31 31-52	.677 .596	12 9	72 47	84 56	3.5 3.1	48 40	2 1	89 72	43 27	6 5	30 28	201 8.4 163 9.1
TOTAL		1578/24.7	171-404	.423	74-208	.356	74-116	.638	24	155	179	2.8	135	4	212	107	14	81	490 7.7
All*		1617/24.1	174-408	.426	76-210	.362	75-119	.630	24	158	182	2.7	138	4	215	108	14	82	499 7.4
* Statistics	from prior	team/schoo																	
							DAVIDSOI	V. Nicl	Κ										
		1	<b>.</b>	1	0.0.1	1		1		ъ.		1						1	
Cassan	an ac	min/ova	Total	not	3-Point	not	F-Throw		off	Rebo		0.40	nf	fo	aat	ŧ.	hlle	c+I	Scoring
Season 2013-14	gp-gs 14-0	min/avg 67/4.8	<u>fg-fga</u> 7-15	.467	fg-fga 2-5	.400	ft-fta	pct 1.000	<u>off</u> 2	<u>def</u> 6	<u>tot</u> 8	<b>avg</b> 0.6	<u>pf</u> 1	<b>fo</b> 0	<u>ast</u> 10	<u>to</u> 3	<u>blk</u> 0	_stl_	pts avg 22 1.6
2013-14	15-1	94/6.3	8-22	.364	6-14	.429		1.000	3	5	8	0.5	3	0	6	6	0	3	28 1.9
2015-16	8-0	65/8.1	6-16	.375	1-6	.167	9-10	.900	1	3	4	0.5	4	0	6	0	0	3	22 2.8
TOTAL	37-1	226/6.1	21-53	.396	9-25	.360	21-22	.955	6	14	20	0.5	8	0	22	9	0	9	72 1.9
						FI	ERNANDE	Z, Vas	hil										
		1	Total	1	3-Point		F-Throw	s		Rebo	unds	1						1	Scorina
Season	qp-qs	min/avg	Total fg-fga	pct	3-Point fg-fga	pct	F-Throw ft-fta	s pct	off	Rebo def		avg	pf	fo	ast	to	blk	stl	Scoring pts avg
<u>Season</u> 2012-13	gp-gs 27-0	min/avg 197/7.3	Total fg-fga 13-22	pct .591	3-Point fg-fga 0-0	pct .000			<b>off</b> 10	Rebo def 28	unds tot 38	avg	<b>pf</b> 29	<b>fo</b> 0	ast 4	to 18	blk 14	stl 2	Scoring pts avg 30 1.1
2012-13 2013-14	27-0 34-17	197/7.3 655/19.3	fg-fga 13-22 52-90	.591 .578	fg-fga 0-0 0-0	.000.	ft-fta 4-14 41-86	.286 .477	10 53	28 120	38 173	1.4 5.1	29 101	0 7	4 6	18 36	14 58	2 13	pts avg 30 1.1 145 4.3
2012-13 2013-14 2014-15	27-0 34-17 34-32	197/7.3 655/19.3 841/24.7	fg-fga 13-22 52-90 93-165	.591 .578 .564	fg-fga 0-0 0-0 0-0	.000 .000 .000	ft-fta 4-14 41-86 48-94	.286 .477 .511	10 53 78	def 28 120 123	38 173 201	1.4 5.1 5.9	29 101 94	0 7 2	4 6 11	18 36 32	14 58 98	2 13 15	pts avg 30 1.1 145 4.3 234 6.9
2012-13 2013-14 2014-15 2015-16	27-0 34-17 34-32 18-18	197/7.3 655/19.3 841/24.7 448/24.9	fg-fga 13-22 52-90 93-165 48-90	.591 .578 .564 .533	fg-fga 0-0 0-0 0-0 0-0	.000 .000 .000	ft-fta 4-14 41-86 48-94 16-34	pct .286 .477 .511 .471	10 53 78 52	def 28 120 123 86	38 173 201 138	1.4 5.1 5.9 7.7	29 101 94 55	0 7 2 3	4 6 11 9	18 36 32 23	14 58 98 48	2 13 15 9	pts avg 30 1.1 145 4.3 234 6.9 112 6.2
2012-13 2013-14 2014-15	27-0 34-17 34-32	197/7.3 655/19.3 841/24.7	fg-fga 13-22 52-90 93-165	.591 .578 .564	fg-fga 0-0 0-0 0-0	.000 .000 .000 .000	ft-fta 4-14 41-86 48-94 16-34 109-228	.286 .477 .511 .471 .478	10 53 78 52 193	def 28 120 123	38 173 201	1.4 5.1 5.9	29 101 94	0 7 2	4 6 11	18 36 32	14 58 98	2 13 15	pts avg 30 1.1 145 4.3 234 6.9
2012-13 2013-14 2014-15 2015-16	27-0 34-17 34-32 18-18	197/7.3 655/19.3 841/24.7 448/24.9	fg-fga 13-22 52-90 93-165 48-90	.591 .578 .564 .533	fg-fga 0-0 0-0 0-0 0-0	.000 .000 .000 .000	ft-fta 4-14 41-86 48-94 16-34	.286 .477 .511 .471 .478	10 53 78 52 193	def 28 120 123 86	38 173 201 138	1.4 5.1 5.9 7.7	29 101 94 55	0 7 2 3	4 6 11 9	18 36 32 23	14 58 98 48	2 13 15 9	pts avg 30 1.1 145 4.3 234 6.9 112 6.2
2012-13 2013-14 2014-15 2015-16 TOTAL	27-0 34-17 34-32 18-18	197/7.3 655/19.3 841/24.7 448/24.9 2141/18.9	fg-fga 13-22 52-90 93-165 48-90 206-367	.591 .578 .564 .533 .561	fg-fga 0-0 0-0 0-0 0-0 0-0 3-Point	.000 .000 .000 .000	ft-fta 4-14 41-86 48-94 16-34 109-228 HAMMINK	pct .286 .477 .511 .471 .478	10 53 78 52 193	def 28 120 123 86 357	tot 38 173 201 138 550 unds	1.4 5.1 5.9 7.7 4.9	29 101 94 55 279	0 7 2 3 12	4 6 11 9 30	18 36 32 23 109	14 58 98 48 218	2 13 15 9 39	pts avg 30 1.1 145 4.3 234 6.9 112 6.2 521 4.6  Scoring
2012-13 2013-14 2014-15 2015-16 TOTAL	27-0 34-17 34-32 18-18 113-67	197/7.3 655/19.3 841/24.7 448/24.9 2141/18.9	fg-fga 13-22 52-90 93-165 48-90 206-367 Total fg-fga	.591 .578 .564 .533 .561	fg-fga 0-0 0-0 0-0 0-0 0-0 3-Point fg-fga	.000 .000 .000 .000 .000	ft-fta 4-14 41-86 48-94 16-34 109-228 HAMMINK, F-Throw ft-fta	pct .286 .477 .511 .471 .478 , Shan	10 53 78 52 193 e	def 28 120 123 86 357 Rebo	tot  38 173 201 138 550  unds tot	1.4 5.1 5.9 7.7 4.9	29 101 94 55 279	0 7 2 3 12	4 6 11 9 30	18 36 32 23 109	14 58 98 48 218	2 13 15 9 39	pts avg 30 1.1 145 4.3 234 6.9 112 6.2 521 4.6  Scoring pts avg
2012-13 2013-14 2014-15 2015-16 TOTAL Season 2012-13*	27-0 34-17 34-32 18-18 113-67	197/7.3 655/19.3 841/24.7 448/24.9 2141/18.9 min/avg 281/10.8	fg-fga 13-22 52-90 93-165 48-90 206-367 Total fg-fga 19-55	.591 .578 .564 .533 .561	fg-fga  0-0 0-0 0-0 0-0 0-0 3-Point fg-fga 5-22	.000 .000 .000 .000 .000	ft-fta 4-14 41-86 48-94 16-34 109-228 HAMMINK F-Throw ft-fta 11-19	pct .286 .477 .511 .471 .478 . Shan s pct .579	10 53 78 52 193 e	def 28 120 123 86 357 Rebo def	tot  38 173 201 138 550  unds tot 43	1.4 5.1 5.9 7.7 4.9	29 101 94 55 279 <b>pf</b> 29	0 7 2 3 12 <b>fo</b>	4 6 11 9 30 ast 20	18 36 32 23 109 to	14 58 98 48 218 blk	2 13 15 9 39 stl	pts         avg           30         1.1           145         4.3           234         6.9           112         6.2           521         4.6   Scoring  pts avg  54 2.1
2012-13 2013-14 2014-15 2015-16 TOTAL Season 2012-13* 2013-14*	27-0 34-17 34-32 18-18 113-67 gp-gs 26-2 21-0	197/7.3 655/19.3 841/24.7 448/24.9 2141/18.9 min/avg 281/10.8 121/5.8	fg-fga 13-22 52-90 93-165 48-90 206-367 Total fg-fga 19-55 9-16	.591 .578 .564 .533 .561 pct .345 .563	fg-fga  0-0 0-0 0-0 0-0 0-0 3-Point fg-fga  5-22 0-3	.000 .000 .000 .000 .000	ft-fta 4-14 41-86 48-94 16-34 109-228 HAMMINK F-Throw ft-fta 11-19 2-7	pct .286 .477 .511 .471 .478	10 53 78 52 193 e off 24 10	def 28 120 123 86 357 Rebo def 19	tot  38 173 201 138 550  unds tot 43 21	1.4 5.1 5.9 7.7 4.9 avg 1.7 1.0	29 101 94 55 279 <b>pf</b> 29 15	0 7 2 3 12 <b>fo</b> 0	4 6 11 9 30 ast 20 4	18 36 32 23 109 to	14 58 98 48 218 <b>blk</b> 3 1	2 13 15 9 39 stl	pts         avg           30         1.1           145         4.3           234         6.9           112         6.2           521         4.6             Scoring           pts         avg           54         2.1           20         1.0
2012-13 2013-14 2014-15 2015-16 TOTAL Season 2012-13* 2013-14* 2015-16	27-0 34-17 34-32 18-18 113-67 gp-gs 26-2 21-0 17-0	197/7.3 655/19.3 841/24.7 448/24.9 2141/18.9 min/avg 281/10.8 121/5.8 326/19.2	fg-fga 13-22 52-90 93-165 48-90 206-367 Total fg-fga 19-55 9-16 52-97	.591 .578 .564 .533 .561 pct .345 .563 .536	fg-fga  0-0 0-0 0-0 0-0 0-0 3-Point fg-fga  5-22 0-3 7-28	.000 .000 .000 .000 .000	ft-fta 4-14 41-86 48-94 16-34 109-228  HAMMINK F-Throw ft-fta 11-19 2-7 32-43	pct .286 .477 .511 .471 .478	10 53 78 52 193 e off 24 10 10	def 28 120 123 86 357 Rebo def 19 11 42	tot  38 173 201 138 550  unds tot 43 21 52	1.4 5.1 5.9 7.7 4.9 avg 1.7 1.0 3.1	29 101 94 55 279 <b>pf</b> 29 15 41	0 7 2 3 12 <b>fo</b> 0 0	4 6 11 9 30 ast 20 4 18	18 36 32 23 109 <b>to</b> 20 10 38	14 58 98 48 218 <b>blk</b> 3 1 2	2 13 15 9 39 stl 4 2 16	pts         avg           30         1.1           145         4.3           234         6.9           112         6.2           521         4.6             Scoriug           pts         avg           54         2.1           20         1.0           143         8.4
2012-13 2013-14 2014-15 2015-16 TOTAL Season 2012-13* 2013-14*	27-0 34-17 34-32 18-18 113-67 gp-gs 26-2 21-0	197/7.3 655/19.3 841/24.7 448/24.9 2141/18.9 min/avg 281/10.8 121/5.8	fg-fga 13-22 52-90 93-165 48-90 206-367 Total fg-fga 19-55 9-16	.591 .578 .564 .533 .561 pct .345 .563	fg-fga  0-0 0-0 0-0 0-0 0-0 3-Point fg-fga  5-22 0-3	.000 .000 .000 .000 .000	ft-fta 4-14 41-86 48-94 16-34 109-228 HAMMINK F-Throw ft-fta 11-19 2-7	pct .286 .477 .511 .471 .478	10 53 78 52 193 e off 24 10	def 28 120 123 86 357 Rebo def 19	tot  38 173 201 138 550  unds tot 43 21	1.4 5.1 5.9 7.7 4.9 avg 1.7 1.0	29 101 94 55 279 <b>pf</b> 29 15	0 7 2 3 12 <b>fo</b> 0	4 6 11 9 30 ast 20 4	18 36 32 23 109 to	14 58 98 48 218 <b>blk</b> 3 1	2 13 15 9 39 stl	pts     avg       30     1.1       145     4.3       234     6.9       112     6.2       521     4.6       Scoring       pts     avg       54     2.1       20     1.0
2012-13 2013-14 2014-15 2015-16 TOTAL Season 2012-13* 2013-14* 2015-16 TOTAL All*	27-0 34-17 34-32 18-18 113-67 gp-gs 26-2 21-0 17-0 17-0 64-2	197/7.3 655/19.3 841/24.7 448/24.9 2141/18.9 min/avg 281/10.8 121/5.8 326/19.2 326/19.2	fg-fga 13-22 52-90 93-165 48-90 206-367 Total fg-fga 19-55 9-16 52-97 52-97 80-168	.591 .578 .564 .533 .561 .561 .536 .536	fg-fga  0-0 0-0 0-0 0-0 0-0 3-Point fg-fga  5-22 0-3 7-28 7-28	.000 .000 .000 .000 .000 .000	ft-fta 4-14 41-86 48-94 16-34 109-228  HAMMINK  F-Throw ft-fta 11-19 2-7 32-43 32-43	pct .286 .477 .511 .471 .478	10 53 78 52 193 e off 24 10 10	28 120 123 86 357 Rebo def 19 11 42 42	tot  38 173 201 138 550  unds tot 43 21 52 52	1.4 5.1 5.9 7.7 4.9 avg 1.7 1.0 3.1 3.1	29 101 94 55 279 pf 29 15 41 41	0 7 2 3 12 <b>fo</b> 0 0 1 1	4 6 11 9 30 ast 20 4 18 18	18 36 32 23 109 to 20 10 38 38	14 58 98 48 218 blk 3 1 2 2	2 13 15 9 39 stl 4 2 16 16	pts avg 30 1.1 145 4.3 234 6.9 112 6.2 521 4.6  Scori  pts avg 54 2.1 20 1.0 143 8.4 143 8.4
2012-13 2013-14 2014-15 2015-16 TOTAL Season 2012-13* 2013-14* 2015-16 TOTAL All*	27-0 34-17 34-32 18-18 113-67 gp-gs 26-2 21-0 17-0 17-0 64-2	197/7.3 655/19.3 841/24.7 448/24.9 2141/18.9 min/avg 281/10.8 121/5.8 326/19.2 326/19.2 728/11.4	fg-fga 13-22 52-90 93-165 48-90 206-367 Total fg-fga 19-55 9-16 52-97 52-97 80-168	.591 .578 .564 .533 .561 .561 .536 .536	fg-fga  0-0 0-0 0-0 0-0 0-0 3-Point fg-fga  5-22 0-3 7-28 7-28	.000 .000 .000 .000 .000 .000	ft-fta 4-14 41-86 48-94 16-34 109-228 HAMMINK F-Throw ft-fta 11-19 2-7 32-43 32-43 45-69	pct .286 .477 .511 .471 .478 .5han s pct .579 .286 .744 .652	10 53 78 52 193 e off 24 10 10	28 120 123 86 357 Rebo def 19 11 42 42	tot  38 173 201 138 550  unds tot 43 21 52 52	1.4 5.1 5.9 7.7 4.9 avg 1.7 1.0 3.1 3.1	29 101 94 55 279 pf 29 15 41 41	0 7 2 3 12 <b>fo</b> 0 0 1 1	4 6 11 9 30 ast 20 4 18 18	18 36 32 23 109 to 20 10 38 38	14 58 98 48 218 blk 3 1 2 2	2 13 15 9 39 stl 4 2 16 16	pts avg 30 1.1 145 4.3 234 6.9 112 6.2 521 4.6  Scori  pts avg 54 2.1 20 1.0 143 8.4 143 8.4
2012-13 2013-14 2014-15 2015-16 TOTAL Season 2012-13* 2013-14* 2015-16 TOTAL All*	27-0 34-17 34-32 18-18 113-67 gp-gs 26-2 21-0 17-0 17-0 64-2	197/7.3 655/19.3 841/24.7 448/24.9 2141/18.9 min/avg 281/10.8 121/5.8 326/19.2 326/19.2 728/11.4	fg-fga 13-22 52-90 93-165 48-90 206-367 Total fg-fga 19-55 9-16 52-97 52-97 80-168	.591 .578 .564 .533 .561 .561 .536 .536	fg-fga  0-0 0-0 0-0 0-0 0-0 3-Point fg-fga  5-22 0-3 7-28 7-28	.000 .000 .000 .000 .000 .000	ft-fta 4-14 41-86 48-94 16-34 109-228  HAMMINK  F-Throw ft-fta 11-19 2-7 32-43 32-43	pct .286 .477 .511 .471 .478 .5han s pct .579 .286 .744 .652	10 53 78 52 193 e off 24 10 10	28 120 123 86 357 Rebo def 19 11 42 42	tot  38 173 201 138 550  unds tot 43 21 52 52	1.4 5.1 5.9 7.7 4.9 avg 1.7 1.0 3.1 3.1	29 101 94 55 279 pf 29 15 41 41	0 7 2 3 12 <b>fo</b> 0 0 1 1	4 6 11 9 30 ast 20 4 18 18	18 36 32 23 109 to 20 10 38 38	14 58 98 48 218 blk 3 1 2 2	2 13 15 9 39 stl 4 2 16 16	pts         avg           30         1.1           145         4.3           234         6.9           112         6.2           521         4.6             Scoring           pts         avg           54         2.1           20         1.0           143         8.4           143         8.4           143         8.4
2012-13 2013-14 2014-15 2015-16 TOTAL Season 2012-13* 2013-14* 2015-16 TOTAL All*	27-0 34-17 34-32 18-18 113-67 gp-gs 26-2 21-0 17-0 17-0 64-2	197/7.3 655/19.3 841/24.7 448/24.9 2141/18.9 min/avg 281/10.8 121/5.8 326/19.2 326/19.2 728/11.4	fg-fga 13-22 52-90 93-165 48-90 206-367 Total fg-fga 19-55 9-16 52-97 52-97 80-168	.591 .578 .564 .533 .561 .561 .536 .536	fg-fga  0-0 0-0 0-0 0-0 0-0 3-Point fg-fga  5-22 0-3 7-28 7-28	.000 .000 .000 .000 .000 .000	ft-fta 4-14 41-86 48-94 16-34 109-228 HAMMINK F-Throw ft-fta 11-19 2-7 32-43 32-43 45-69  JOSEPH F-Throw	pct .286 .477 .511 .471 .478 .55han s pct .579 .286 .744 .652 .	10 53 78 52 193 e off 24 10 10	28 120 123 86 357 Rebo def 19 11 42 42	tot  38 173 201 138 550  unds tot 43 21 52 52 116	1.4 5.1 5.9 7.7 4.9 avg 1.7 1.0 3.1 3.1	29 101 94 55 279 pf 29 15 41 41	0 7 2 3 12 <b>fo</b> 0 0 1 1	4 6 11 9 30 ast 20 4 18 18	18 36 32 23 109 to 20 10 38 38	14 58 98 48 218 blk 3 1 2 2	2 13 15 9 39 stl 4 2 16 16	pts avg 30 1.1 145 4.3 234 6.9 112 6.2 521 4.6  Scori  pts avg 54 2.1 20 1.0 143 8.4 143 8.4
2012-13 2013-14 2014-15 2015-16 TOTAL Season 2012-13* 2013-14* 2015-16 TOTAL All* * Statistics	27-0 34-17 34-32 18-18 113-67 gp-gs 26-2 21-0 17-0 17-0 64-2 from prior	197/7.3 655/19.3 841/24.7 448/24.9 2141/18.9 min/avg 281/10.8 121/5.8 326/19.2 326/19.2 728/11.4 team/schoo	fg-fga 13-22 52-90 93-165 48-90 206-367  Total fg-fga 19-55 9-16 52-97 52-97 80-168	.591 .578 .564 .533 .561 .561 .345 .563 .536 .476	fg-fga  0-0 0-0 0-0 0-0 0-0 3-Point fg-fga 5-22 0-3 7-28 7-28 12-53	.000 .000 .000 .000 .000 .000 .000 .227 .000 .250 .250 .226	ft-fta 4-14 41-86 48-94 16-34 109-228 HAMMINK F-Throw ft-fta 11-19 2-7 32-43 32-43 45-69  JOSEPH F-Throw ft-fta	pct .286 .477 .511 .471 .478 s pct .579 .286 .744 .652 , Max s pct	10 53 78 52 193 e e off 24 10 10 10 44	def 28 120 123 86 357 Rebo def 19 11 42 42 72	tot  38 173 201 138 550  unds tot 43 21 52 52 116  unds tot	1.4 5.1 5.9 7.7 4.9 avg 1.7 1.0 3.1 3.1 1.8	29 101 94 55 279 <b>pf</b> 29 15 41 41 85	0 7 2 3 12 fo 0 0 1 1 1	4 6 6 11 9 30 ast 20 4 18 18 42	18 36 32 23 109 to 20 10 38 38 68	14 58 98 48 218 <b>blk</b> 3 1 2 2 6	2   13   15   9   39   stil   4   2   16   16   22   stil	pts     avg       30     1.1       145     4.3       234     6.9       112     6.2       521     4.6       Scoring       pts     avg       54     2.1       20     1.0       143     8.4       217     3.4   Scoring  Scoring  pts avg
2012-13 2013-14 2014-15 2015-16 TOTAL Season 2012-13* 2013-14* 2015-16 TOTAL All*	27-0 34-17 34-32 18-18 113-67 gp-gs 26-2 21-0 17-0 17-0 64-2 from prior	197/7.3 655/19.3 841/24.7 448/24.9 2141/18.9 min/avg 281/10.8 121/5.8 326/19.2 326/19.2 728/11.4 team/schoo	fg-fga 13-22 52-90 93-165 48-90 206-367  Total fg-fga 19-55 9-16 52-97 52-97 80-168	.591 .578 .564 .533 .561 .561 .345 .563 .536 .536 .476	fg-fga  0-0 0-0 0-0 0-0 0-0 3-Point fg-fga 5-22 0-3 7-28 7-28 12-53	.000 .000 .000 .000 .000 .000 .000 .227 .000 .250 .250 .226	ft-fta 4-14 41-86 48-94 16-34 109-228 HAMMINK F-Throw ft-fta 11-19 2-7 32-43 32-43 45-69  JOSEPH F-Throw	pct .286 .477 .511 .471 .478 .5 <b>Shan</b> s pct .579 .286 .744 .652 .	10 53 78 52 193 e e off 24 10 10 10 44	def 28 120 123 86 357 Rebo def 19 11 42 42 72	tot  38 173 201 138 550  unds tot 43 21 52 52 116	1.4 5.1 5.9 7.7 4.9 avg 1.7 1.0 3.1 3.1 1.8	29 101 94 55 279 <b>pf</b> 29 15 41 41 85	0 7 2 3 12 <b>fo</b> 0 0 1 1 1	4 6 6 11 9 30 ast 20 4 18 18 42	18 36 32 23 109 to 20 10 38 38 68	14 58 98 48 218 <b>blk</b> 3 1 2 2 6	2   13   15   9   39   stil   4   2   16   16   22	nts avg 30 1.1 145 4.3 234 6.9 112 6.2 521 4.6  Scori  pts avg 54 2.1 20 1.0 143 8.4 143 8.4 217 3.4

# **Individual Career History**

						LEV	INGSTON	SIMO	N, C.										
			Total		3-Point	1	F-Throw:	s		Rebo	unds	1							Scoring
Season	gp-gs	min/avg	fg-fga	pct	fg-fga	pct	ft-fta	pct	off	def	tot	avg	pf	fo	ast	to	blk	stl	pts avg
2013-14*	8-0	18/2.3	0-2	.000	0-0	.000	0-0	.000	0	3	3	0.4	5	0	1	0	0	2	0.0
2015-16	6-0	32/5.3 32/5.3	3-5 3-5	.600	0-0	.000	0-0	.000	4	6	10	1.7 1.7	8	1 1	1	1	0	0	6 1.0
TOTAL All*	6-0 14-0	50/3.6	3-5 3-7	.600 .429	0-0 0-0	.000	0-0 0-0	.000	4	6 9	10 13	0.9	8 13	1	1 2	1	0	0	6 1.0 6 0.4
7.11	110	30/3.0	3 7	. 127	0 0	.0001	0 0	.000		,	10	0.7	10		_		O	-1	0 0.1
* Statistics f	rom prior	team/school																	
						NIC	CKERSON	E. Vi	ctor										
		1	Total		3-Point		F-Throws	s		Rebo	unds								Scoring
Season	gp-gs	min/avg	fg-fga	pct	fg-fga	pct	ft-fta	pct	off	def	tot	avg	pf	fo	ast	to	blk	stl	pts avg
2011-12*	30-4	506/16.9	30-93	.323	3-19	.158	29-53	.547	25	37	62	2.1	52	1	24	32	6	23	92 3.1
2012-13*	30-15	674/22.5	54-151	.358	11-47	.234	54-80	.675	22	57	79	2.6	60	1	34	50	4	20	173 5.8
2014-15 2015-16	33-17 15-5	628/19.0 251/16.7	70-170 23-71	.412 .324	13-43 5-23	.302	53-75 31-41	.707 .756	18 6	53 35	71 41	2.2 2.7	60 26	1	64 13	68 26	5 1	23	206 6.2 82 5.5
TOTAL	48-22	879/18.3	93-241	.386	18-66	.273	84-116	.724	24	88	112	2.3	86	1	77	94	6	32	288 6.0
All*	108-41	2059/19.1	177-485	.365	32-132	.242	167-249	.671	71	182	253	2.3	198	3	135	176	16	75	553 5.1
* Statistics f	rom prior	team/school																	
							PETERS,	Alec											
		1		1		1		1				1						1	
			Total		3-Point		F-Throw:			Rebo									Scoring
Season	gp-gs	min/avg	fg-fga	pct	fg-fga	pct	ft-fta	pct	off	def	tot	avg	pf	fo_	ast	to	blk	stl	pts avg
2013-14 2014-15		1006/29.6 1039/30.6	154-314 195-399	.490 .489	57-149 83-178	.383	68-88 97-117	.773 .829	33 64	131 163	164 227	4.8 6.7	75 67	0	49 42	65 49	5 11	29 24	433 12.7 570 16.8
2015-16	19-19	574/30.2	106-211	.502	45-98	.459	75-88	.852	43	103	151	7.9	39	0	23	28	6	16	332 17.5
TOTAL		2619/30.1	455-924	.492	185-425	.435	240-293	.819	140	402	542	6.2	181	0	114	142	22	69	1335 15.3
							SKARA, I	David											
		1	Total		3-Point	- 1	F-Throw:	s		Rebo	unds							- 1	Scoring
Season	gp-gs	min/avg	fg-fga	pct	fg-fga	pct	ft-fta	pct	off	def	tot	avg	pf	fo	ast	to	blk	stl	pts avg
2014-15	34-1	673/19.8	66-140	.471	14-48	.292	38-47	.809	28	80	108	3.2	64	4	60	46	10	20	184 5.4
2015-16	14-6	297/21.2	37-72	.514	9-29	.310	24-33	.727	15	31	46	3.3	30	0	20	18	8	7	107 7.6
TOTAL	48-7	970/20.2	103-212	.486	23-77	.299	62-80	.775	43	111	154	3.2	94	4	80	64	18	27	291 6.1
						,	WALKER,	Darie	n										
		1	Total		3-Point		F-Throw:	s		Rebo	unds								Scoring
Season	gp-gs	min/avg	fg-fga	pct	fg-fga	pct	ft-fta	pct	off	def	tot	avg	pf	fo	ast	to	blk	stl	pts avg
2014-15	34-29	924/27.2	129-333	.387	53-147	.361	53-83	.639	31	124	155	4.6	52	0	60	56	10	26	364 10.7
2015-16	18-12	369/20.5	47-128	.367	21-62	.339	22-27	.815	12	59	71	3.9	26	0	18	20	3	14	137 7.6
TOTAL	52-41	1293/24.9	176-461	.382	74-209	.354	75-110	.682	43	183	226	4.3	78	0	78	76	13	40	501 9.6
						- 1	NALKER,	Tevon	n										
		1	Total		3-Point		F-Throw:	s		Rebo	unds								Scoring
Season	gp-gs	min/avg	fg-fga	pct	fg-fga	pct	ft-fta	pct	off	def	tot	avg	pf	fo	ast	to	blk	stl	pts avg
2014-15	34-33	920/27.1	119-268	.444	27-79	.342	84-117	.718	37	78	115	3.4	62	0	57	52	3	37	349 10.3
2015-16	15-15	352/23.5	63-139	.453	20-50	.400	30-41	.732	14 51	43	57	3.8	36	1	30	20	2	16	176 11.7
TOTAL	49-48	1272/26.0	182-407	.447	47-129	.364	114-158	.722	51	121	172	3.5	98	1	87	72	5	53	525 10.7
						\	NILLIAMS,	, Lexu	S										
		1	Total	1	3-Point		F-Throw:	s		Rebo	unds								Scoring
Season	gp-gs	min/avg	fg-fga	pct	fg-fga	pct	ft-fta	pct	off	def	tot	avg	pf	fo	ast	to	blk	stl	pts avg
2012 14	2/1 22	706/22 4	71 107	200	20 02	227	52.66	700	12	50	70	2 1	70	2	01	50	2	25	222 65

2.1 1.0 1.9

70

8 78 70 7 77 2

0 2

81

6 87

12 3 15

.788

.600 .775 58 5

63

59 3 62 35 6 41

3 0 3 6.5 2.8 5.8

222 22 244

.380 .320 .373

28-83

3-16

31-99

.337

.188 .313 52-66

55-71

3-5

71-187

8-25 79-212

2013-14 2015-16

TOTAL

34-23

796/23.4

8-0 77/9.6 42-23 873/20.8