

Contact: AARON LEAVITT Aaron.Leavitt@valpo.edu **Office:** 219.464.6953 **Cell:** 219.476.6680 www.valpoathletics.com Valpo Sports Media Relations Athletics-Recreation Center 1009 Union Street Valparaiso IN 46383

# 2016-17 Schedule and Results

Date	Opponent	Time/Result
Nov. 5	Hillsdale (exhibition)	W 78-63
Nov. 11	Southern Utah !	W 79-65
Nov. 12	Trinity Christian	W 89-75
Nov. 14	Coppin State !	W 78-58
Nov. 17	at #4/4 Oregon	L 76-54
Nov. 21	vs. Alabama !	W 68-60
Nov. 23	vs. BYU !	W 92-89
Nov. 27	Ball State	W 79-73
Nov. 29	#21/25 Rhode Island	W 65-62
Dec. 7	at #6/7 Kentucky	L 87-63
Dec. 10	at Missouri State	W 84-81
Dec. 17	Indiana State	W 89-71
Dec. 22	Santa Clara	L 87-80 (2ot)
Dec. 28	Chicago State	W 80-61
Dec. 30	at UIC *	W 70-59
Jan. 6	Oakland *	L 78-66
Jan. 8	<b>Detroit Mercy</b> *	W 81-74
Jan. 12	at Youngstown State *	W 78-62
Jan. 14	at Cleveland State *	W 78-67
Jan. 16	Green Bay *	W 80-56
Jan. 22	UIC *	W 96-65
Jan. 27	Wright State *	W 70-55
Jan. 29	Northern Kentucky *	W 65-58
Feb. 2	at Milwaukee *	W 71-53
Feb. 4	at Green Bay *	L 86-69
Feb. 9	Cleveland State *	W 78-57
Feb. 11	Youngstown State *	W 82-72
Feb. 17	at Oakland *	L 82-71
Feb. 19	at Detroit Mercy *	W 83-63
Feb. 21	Milwaukee *	W 67-61
Feb. 24	at Wright State *	6:30 p.m.
Feb. 26	at Northern Kentucky *	noon
Mar. 3-7	at Horizon League Champ	pionship
	(Detroit, Mich.)	

All times Central. Home games in bold and played at Athletics-Recreation Center. ! – Men Who Speak Up Main Event \* - indicates Horizon League game

@ValpoBasketball
#ValpoGameday
#GoValpo



Valpo Men's Basketball

# Valparaiso (23-6, 13-3 Horizon) Game #30 - Friday, Feb. 24 - 6:30 p.m. CT at Wright State (19-10, 10-6 Horizon) Nutter Center (10,449) - Dayton, Ohio

**Next Up in Crusader Basketball:** The Valparaiso University men's basketball team begins its final road trip of the regular season on Friday evening as they travel to the state of Ohio to take on Wright State. The Crusaders can secure at least a share of the Horizon League regular season championship with a win Friday night.

**Last Time Out:** Valpo came out on the right side of a hard-fought battle at the ARC Tuesday evening, earning a 67-61 victory over Milwaukee on Senior Night. The Crusaders were up 11 in the waning seconds of the victory, which featured just 58 possessions - the fewest in a game since the shot clock moved to 30 seconds. Alec Peters led the way with 23 points in 33 minutes of action.

**Following the Crusaders:** *Video* - ESPN3, WatchESPN and the ESPN app *Radio* – Valpo Sports Network [WVUR (95.1 FM, Valparaiso); WVLP (103.1 FM, Valparaiso)] - Todd Ickow (PxP) and Aaron Leavitt (Analyst) Links for the video, audio and live stats will be available at ValpoAthletics.com.

**Head Coach Matt Lottich:** Matt Lottich is in his first season at the helm of the Valparaiso University men's basketball program in 2016-17 after being named the 22nd head coach in program history on April 7. Lottich previously served as an assistant coach for the last three seasons, helping Valpo earn 78 victories - including a school-record 30 last season - and a pair of Horizon League regular season titles.

**Series Notes:** Wright State holds a slight 15-14 edge in the all-time series and is 9-5 all-time versus Valpo at the Nutter Center. The Crusaders hold a 12-10 advantage in the series since joining the Horizon League prior to the 2007-08 campaign, however, including a 70-55 victory earlier this season at the ARC. In that win, Alec Peters dominated with 25 points and 14 rebounds, while the Crusaders limited the Raiders to just 3-of-28 shooting from the 3-point line.

MOST WINS -	LAST THR	EE SEASONS
1.	Villanova	94
2.	Gonzaga	91
3.	Kentucky	88
4.	Kansas	85
5.	Arizona	84
6.	North Carolina	83
7.	Duke	82
	Wichita State	82
	Oregon	82
10.	VALPARAISO	80



Contact: AARON LEAVITT Aaron.Leavitt@valpo.edu **Office:** 219.464.6953 **Cell:** 219.476.6680 www.valpoathletics.com

Valpo Sports Media Relations Athletics-Recreation Center 1009 Union Street Valparaiso IN 46383

### @ValpoBasketball...

...and the @HorizonLeague

- Valpo was picked to win the Horizon League in preseason polling, earning 35 of the 39 first-place votes.

- The Crusaders have not finished worse than their preseason projection in the last six years. - Senior Alec Peters was named the league's Preseason Player of the Year, Valpo's first league preseason player of the year since Lubos Barton (2001-02, Mid-Con).

- Senior Shane Hammink joined Peters as a preseason All-League choice, earning a spot on the Second Team.

### ...looking back at last year

The 2015-16 Crusader squad won a school-record 30 games, finishing the year 30-7.
Valpo claimed the Horizon League regular season title by going 16-2 in league play, winning the league by three games.

- The Crusaders were the first Horizon League team to win the league title by at least three games since 2009-10.

- The regular season title was Valpo's fourth in a five-year span, a feat accomplished only by Butler and Xavier previously within the league.

- Valpo set new Horizon League records in league-only play for scoring margin, rebounds, rebounding average and rebound margin.

- The Crusaders received an automatic bid into the NIT and were awarded a 1 seed as one of the First Four Out of the NCAA Tournament.

- Valpo defeated Texas Southern, Florida State and Saint Mary's at the ARC to advance to the semifinals at Madison Square Garden in New York City.

- The Crusaders beat BYU in a thriller at MSG before falling in the championship game of the NIT to George Washington.

- Vashil Fernandez led the nation in blocked shots, was named National Defensive Player of the Year and repeated as Horizon League Defensive Player of the Year.

- Alec Peters was an AP Honorable Mention All-American and earned a spot on the All-Horizon League First Team for a second straight year.

- Bryce Drew repeated as Horizon League Coach of the Year.

#### ...notes from Milwaukee

- Valpo improved to 24-2 in the last 26 seasons on Senior Night.

- Alec Peters led all players with 23 points, including four 3-pointers, in 33 minutes of action. He passed Dick Jones' 1966-67 season and now sits third in a single season in Crusader history with 666 points on the year.

- The Crusaders hit at a 51% (26-for-51) clip from the field for the game and handed out 15 assists on their 26 baskets.

- Valpo converted seven offensive rebounds into 11 points, while the Panthers did not score a second-chance point on five offensive boards.

- The game featured just 58 possessions - the fewest since the shot clock move to 30 seconds prior to the start of last season. This season's previous slowest-tempo game for the Crusaders was 62 possessions (at Oregon, home versus NKU).

### ...notes from Detroit Mercy

- With the win, the Crusaders improved to 17-0 in the last three seasons in games following a loss. Valpo has won 11 of those 17 games by double figures, including eight victories by at least 20 points.

-Valpo dominated the Titans in the paint, out-scoring Detroit Mercy 42-18 in that category. The 42 points in the paint was the Crusaders' second-highest output of the season in the category versus D-I opposition and was the fourth time they have scored at least 40 in league play.

-The Crusaders also forced 15 Titan turnovers and turned them into 18 points off turnovers. Meanwhile, Valpo committed just eight turnovers – including just three miscues in the game's final 30 minutes.

- Valpo got out on the break against the Detroit Mercy pressure, scoring 14 fast-break points. The Crusaders also hit the boards hard, grabbing 15 offensive rebounds for the game and scoring 18 second-chance points.

- Alec Peters paced Valpo in the scoring column, finishing with 20 points for his 22nd game of 20 or more points on the year.

- Shane Hammink went 6-of-10 from the field for 15 points and also blocked a pair of shots as the Crusaders totaled six team blocks in the win.

- Tevonn Walker bounced back from a rough outing Friday for his third double-double of the season, finishing with 11 points and 11 rebounds.

#### ...looking ahead

- Valpo concludes the regular season at Northern Kentucky on Sunday afternoon.

- The Crusaders will open play on Motor City Madness either next Saturday (if the

1 or 2 seed) or Sunday (if the 3 seed).

### ... on the road

- Valpo enters this season having posted a winning record in true road games three of the last four years, after having not done so the previous 10 seasons.

- Last year, the Crusaders posted a 12-4 record in true road games - including an 8-1 mark on the road in Horizon League play.

- This year's team had just three true road games on the slate during the non-league schedule and currently sits at 6-4 in true road action - including a 5-2 mark in league play.

#### @WSU\_MBB

- The Raiders enter Friday's game at 19-10 overall on the season, including a 10-6 record in Horizon League action.

- WSU most recently fell at Northern Kentucky on Tuesday to snap a four-game winning streak.

- Four Raiders average in double figures, led by 18.8 points per game from Mark Alstork. Justin Mitchell adds 11.3 ppg, 8.4 rpg and 3.8 apg.

### A Look at the Standings

- Valpo enters the final weekend of the regular season in first place by one game over Oakland, and with a two-game edge over Green Bay.

- The Golden Grizzlies own the tiebreaker over the Crusaders by virtue of the season sweep.

- A win on Friday night guarantees the Crusaders at least a share of the Horizon League regular season title, which would be their fifth in the last six years.

- A win on Friday, combined with a Green Bay victory over Oakland, would secure the outright title, an automatic berth in the NIT and the one seed for Motor City Madness.

### Searching For Another Crown

- Valpo enters the weekend in the driver's seat for its fifth Horizon League regular season championship in the last six seasons.

- The Crusaders enter the weekend with a 13-3 record in league play, the same record which earned them the 2014-15 and 2012-13 league titles.

- Last year's team posted the program's best record within Horizon League play at 16-2, while the 2011-12 squad captured the championship with a 14-4 record.

- Only Xavier (1989-95) and Butler (2006-11) have claimed five Horizon League regular season crowns in a six-year span, Butler doing so five straight years - but both teams shared at least one of their titles.

- If the Crusaders were to earn the regular season title, it would be their 17th regular season championship in program history - 13 of the previous 16 have come since 1995.

#### Joining the Winningest Teams

- Valpo has already earned 23 victories this season, making it one of the winningest teams in program history.

- Only seven seasons have seen the Crusaders win 24 or more games.

- Valpo won 24 games in 1923-24, 1996-97 and 2000-01, while winning 25 games in the 2001-02 season.

- The three winningest seasons in program history have come in the last five years: 26 wins (2012-13), 28 wins (2014-15) and 30 wins (2015-16).

#### Winning Big

- Valpo's win at Detroit Mercy on Sunday came by 20 points, the team's fourth win



# <sup>2016-17</sup> Valparaiso University Men's Basketball

Contact: AARON LEAVITT Aaron.Leavitt@valpo.edu **Office:** 219.464.6953 **Cell:** 219.476.6680 www.valpoathletics.com Valpo Sports Media Relations Athletics-Recreation Center 1009 Union Street Valparaiso IN 46383

by at least 20 points within Horizon League play this year.

- The Crusaders are responsible for four of the seven 20+ point decisions in Horizon League action this season.

- 10 of Valpo's 13 Horizon League wins have come by double figures.

- The 2014-15 championship team won just five league games by 10 or more points, including just two by 20+ points.

- Last year's team dominated in setting a league record for scoring margin within league-only play, winning six games by at least 20 points and seven more by 10-19 points.

### 20x20

- With the home win over Cleveland State, the Crusaders became the 20th team in program history to reach the 20-win mark.

- 15 of Valpo's previous 19 20-win seasons have come within the last 23 years.

- The win over the Vikings made this year's squad the third-earliest (based on calendar date) in program history to reach the 20-win mark - the 2014-15 team won its 20th game on Jan. 31, while last year's team earned win number 20 on Feb. 6.

### **Record-Breaking Moments**

- Alec Peters needed just 4:31 to score his seventh point at home against UIC and surpass Bryce Drew's Valpo career scoring record of 2,142 career points.

- While Peters needed 125 games to break Drew's record, which was set in 121 games, Peters played over 300 fewer minutes than Drew to surpass the mark.

- Peters is just the fourth different player to hold Valpo's career scoring record in the last 48 years (Bruce Lindner-1970; Tracy Gipson-1993; Bryce Drew-1998).

 Peters' career-high 16th rebound of the Green Bay home game moved him past Chris Ensminger atop the Valpo record book with his 911th career rebound.

- Peters broke his first Valpo career record in the win at YSU, as his first basket of that game surpassed Drew's record of 696 made field goals.

- Most recently, Peters connected on a free throw with 15 seconds to play versus NKU to break Ed Eckart's Valpo career record of 452 free throws made.

### Atop Both Lists

- By breaking the career scoring record, Peters joined an illustrious group of players who hold both scoring and rebounding records at their alma maters.

The group numbers about 50 players, and includes such all-time greats as Oscar Robertson, Danny Manning, Jerry West, Bill Bradley, Larry Bird and David Robinson.
Meanwhile, Peters is going to go down as one of the top players in Indiana college basketball history as well.

- There are currently only two players from Indiana D-I schools who finished their careers with more points and rebounds than Peters has amassed to date.

- Bird posted 2,850 points and 1,247 rebounds at Indiana State, while Luke Harangody tallied 2,476 points and 1,222 rebounds at Notre Dame.

### Single-Season Charts

- With three made free throws last time out versus Milwaukee, Peters now has made

172 free throws this season, second-most in a single season in program history.

- Peters is just five free throws away from Bruce Lindner's single-season record of 177, set during the 1969-70 season.

- Peters cracked the top-10 scoring list at Green Bay, and moved up to third place last time out against Milwaukee. With 666 points this year, he is just 13 points shy of his output from last season, which ranks second on Valpo's single-season chart.

# Media Relations Information

Requests to cover home men's basketball games should be made through Aaron Leavitt, Assistant Director of Athletics for Media Relations, by contacting 219.464.6953 or Aaron.Leavitt@valpo.edu . Press row seating is available at the ARC for working media only. Updated statistics and notes from both schools will be available in the media room.

During the week, all player and coach interview requests should be directed to Aaron Leavitt. Media planning to attend practice should call ahead to confirm practice time. Game-day interviews prior to the contest are not permitted. Coach Lottich and requested players will be available following the game in the media room.

Horizon League Standings							
(as of Feb. 23)							
Horizon Overall							
Team	W-L	Pct.	W-L	Pct.			
Valparaiso	13-3	.813	23-6	.793			
Oakland	12-4	.750	22-7	.759			
Green Bay	11-5	.688	17-11	.607			
Wright State	10-6	.625	19-10	.655			
Northern Kentucky	y 10-6	.625	19-10	.655			
UIC	7-9	.438	14-15	.483			
Detroit Mercy	5-11	.313	7-21	.250			
Youngstown State	5-12	.294	11-19	.367			
Milwaukee	4-12	.250	8-21	.276			
Cleveland State	4-13	.235	8-21	.276			

# Horizon League Schedule

### Friday, Feb. 24

\*Oakland at Green Bay, 6 p.m.
\*UIC at Northern Kentucky, 6:30 p.m.
\*Valparaiso at Wright State, 6:30 p.m.
\*Detroit Mercy at Milwaukee, 7 p.m.

### Saturday, Feb. 25

\*Youngstown State at Cleveland State, 2:30 p.m.

### Sunday, Feb. 26

\*Valparaiso at Northern Kentucky, noon
\*UIC at Wright State, 1 p.m.
\*Detroit Mercy at Green Bay, 2 p.m.
\*Oakland at Milwaukee, 2 p.m.

### END OF REGULAR SEASON



Contact: AARON LEAVITT Aaron.Leavitt@valpo.edu **Office:** 219.464.6953 **Cell:** 219.476.6680 www.valpoathletics.com

Valpo Sports Media Relations Athletics-Recreation Center 1009 Union Street Valparaiso IN 46383

### PETERS ON THE CHARTS

Scorin	on League				7.	er 3-Point Pct. Rob Cavanaugh	1990-94	42.3%
3.	Alec Peters	Valparaiso	2013-pres.	2,348	8.	Alec Peters	2013-pres.	41.6%
4.	Chad Tucker	Butler	1983-88	2,321	9.	Casey Schmidt	1992-94	41.0%
т. 5.	Rashad Phillips	Detroit	1997-2001	2,319	).	Casey Seminar	1772-74	41.070
<i>.</i>	Rashad I mmps	Denon	1777-2001	2,517	Care	er Field Goals Made		
Playe	r of the Week Awards				1.	Alec Peters	2013-pres.	790
2.	Rashad Phillips	Detroit	1997-2001	10	2.	Bryce Drew	1994-98	696
3.	Kay Felder	Oakland	2013-16	9	2.	Dryce Drew	1774-70	070
J.	Alec Peters	Valparaiso	2013-10 2013-pres.	9	Care	er Free Throws Made		
	filee I ciers	vaipai aiso	2010 pres.	,	1.	Alec Peters	2013-pres.	479
Valpa	raiso				2.	Ed Eckart	1953-57	452
	r Scoring				4.	La Lexait	1755-57	734
1.	Alec Peters		2013-pres.	2,348	Care	er Free Throw Pct.		
2.	Bryce Drew		1994-98	2,142	3.	Bruce Lindner	1967-70	85.2%
	Dijee Dien		1771.70	_,	4.	Alec Peters	2013-pres.	84.6%
Caree	r Rebounding				5.	Lavonte Dority	2012-14	83.8%
l.	Alec Peters		2013-pres.	997	5.	Eavoine Donty	2012 14	05.070
2.	Chris Ensminger		1992-96	910	Sinol	e-Season Scoring		
<b>_</b> .	Chiris Enshininger		1772 70	210	1.	Bruce Lindner	1969-70	725
Caree	r Points/Game				2.	Alec Peters	2015-16	679
8.	Casey Schmidt		1992-94	17.5	3.	Alec Peters	2016-17	666
	Alec Peters		2013-pres.	17.5		(23.0 PPG would currently ra		
10.	Brandon Wood		2009-11	17.2	4.	Dick Jones	1966-67	662
Caree	r Rebounds/Game				Singl	e-Season Rebounding		
8.	Ken Rakow		1964-67	7.7	1.	Joel Oberman	1973-74	375
9.	Alec Peters		2013-pres.	7.4	6.	Lew Keller	1959-60	299
10.	Lynn Seyfert		1970-72	7.2	7.	Alec Peters	2016-17	293
	5 5					(10.1 RPG would currently ra	ank eighth on RPG cl	nart)
Caree	r 3-Pointers Made				8.	Ryan Broekhoff	2011-12	290
1.	Bryce Drew		1994-98	364		-		
2.	Alec Peters		2013-pres.	289	Singl	e-Season Free Throws Made		
3.	Ryan Broekhoff		2009-13	252	1.	Bruce Lindner	1969-70	177
	-				2.	Alec Peters	2016-17	172
						(88.7% FT% would currently		
					3.	Dick Jones	1966-67	166

- The senior also ranks seventh in a single season in program history in rebounding with 293 rebounds - six boards out of sixth position.

- At his current rates (23.0 ppg/10.1 rpg), Peters would need three more games to break Bruce Lindner's single-season scoring record (725 points; 1969-70) and nine more games to break Joel Oberman's rebounding record (375 boards; 1973-74).

#### **Continued Success Within the League**

- Valpo has been strong within Horizon League play since joining the league prior to the 2007-08 season.

- Currently in their 10th season as a Horizon League member, the Crusaders own a league record of 114-58 (.663).

- Valpo has secured a ninth season at .500 or above through the Crusaders' first 10 seasons in the league.

- Valpo has captured four of the last five Horizon League regular season titles.

#### Peters' Impressive Season

- Peters was recently named to the midseason top-30 list for the Naismith Trophy, the midseason top-19 list for the Oscar Robertson Trophy (both national Player of the Year awards) and the top-10 finalists for the Karl Malone Award (national Power

Forward of the Year).

- Peters is currently averaging 23.0 points/game - good for eighth nationally.

- Peters is also pulling down 10.1 rebounds/game and has recorded 16 double-doubles.

- Peters has recorded at least eight rebounds in 23 of Valpo's 29 games.

- Peters ranks ninth nationally in Ken Pomeroy's offensive rating (>28% possessions used) and is second nationally with 13 Game MVPs.

- As of the end of play Wednesday, Peters was sixth nationally in free throws made, seventh in field goals made, ninth in double-doubles, and 17th in rebounding.

- Peters has been named Horizon League Player of the Week four times this season, giving him nine career weekly honors from the league.

- Peters has moved into first place in program history and is now third in Horizon League history in career scoring with 2,348 career points.

- Peters leads all active players with 2,348 career points and 134 consecutive games started.

 $\mbox{-}$  For a full list of where Peters currently ranks in Horizon League and Valpo history, see the box on page four of the notes.

#### 20 Or More Points

- Alec Peters scored 20 or more points in each of Valpo's first 12 games this season, easily the longest streak of 20+ point games in recent Crusader history.



# <sup>2016-17</sup> Valparaiso University Men's Basketball

Contact: AARON LEAVITT Aaron.Leavitt@valpo.edu **Office:** 219.464.6953 **Cell:** 219.476.6680 www.valpoathletics.com Valpo Sports Media Relations Athletics-Recreation Center 1009 Union Street Valparaiso IN 46383

- Dating back to the 1994-95 season, Peters owns the two longest streaks of 20+ point games - he scored 20 or more in seven straight outings late last year.

- The longest streak of 20+ point games by somebody other than Peters in that span is five consecutive games - Bryce Drew (1996-97) and Dan Oppland (2004-05).

- Prior to this season, the most games with 20 or more points in a single season in that span came in 2004-05, as Oppland scored at least 20 points on 18 occasions.

- Peters posted his 19th 20-point game of the year at Green Bay to break Oppland's mark and now owns 23 games with 20 or more points this season.

- Drew and Peters are the only Crusaders in that span with three separate seasons scoring 20+ points in at least 10 games.

### Non-League Success

- The Crusaders entered league play with at least 10 victories under their belt for the fourth time in the last five years following the Chicago State win.

- Valpo owns a 51-19 (.729) record in pre-league action since the Horizon League eliminated the early December league weekend prior to the 2012-13 season.

- This is the second straight year that Valpo entered league play with a 10-3 record in the pre-league campaign.

#### **Beating Ranked Teams**

- Valpo snapped a 40-game winless streak against nationally-ranked opposition on Nov. 29 with the win over Rhode Island.

- The Crusaders had not taken down a top-25 opponent since their win over Ole Miss in the first round of the 1998 NCAA Tournament.

- Prior to the win over the Rams, Valpo had not earned a home win over a top-25 team since beating Notre Dame in December of 1988.

#### Starting on a Winning Note

- Head coach Matt Lottich became the first Crusader coach in 36 years to open his head coaching tenure at Valpo with a win with the victory over SUU.

- Tom Smith was the last Valpo head coach to start his Crusader career with a win, winning three straight in six days at home to open the 1980-81 campaign.

The Drews all faced tough competition in their head coaching debuts at Valpo: Homer at Butler, Scott at eventual national champion Syracuse, and Bryce at Arizona.
Lottich was the first coach to start his Valpo career with a 7-1 record since Wilbur Allen started off the 1949-50 season by winning seven of the season's first eight games.

#### Addition to the Trophy Case

- Valpo's wins over Alabama and BYU gave the Crusaders the Heavyweight championship belt at the Men Who Speak Up Main Event.

- The title is the program's fourth in-season championship in the last seven years.

- Valpo most recently earned the championship trophy in November 2014 at the Challenge in Music City.

- The Crusaders took home top honors in November 2010 at the Las Vegas Invitational and in December 2010 at the Lou Henson Award Tournament.

### Wins Over Power Conference Foes

- Valpo's win over Alabama was its third over a power conference opponent in the last two years - the Crusaders went on the road to beat Oregon State last season and then took down Florida State at the ARC in the second round of the NIT.

- Prior to last season's win over Oregon State, Valpo had not defeated a team from the power-5 conferences since winning at Washington in the 2008 CBI.

- Nine out of Valpo's last 12 victories over opponents out of the power-5 conferences have come on neutral courts.

### A Look at the Record Book

- Lexus Williams matched the program's single-game steals record with seven against Trinity Christian.

- Williams tied a record previously shared by Milo Stovall (Dec. 12, 1999 - Texas A&M-CC) and Bryce Drew (Dec. 7, 1996 - Milwaukee).

- Meanwhile, Alec Peters attempted 29 shots versus the Trolls - the most by a Crusader in at least 22 years. Peters then tossed up 28 shots against Santa Clara.

- Valpo matched a program record as a team with a perfect performance at the foul line at Oregon, going 14-of-14 from the charity stripe.

- The Crusaders' 17 steals against Ball State as a team were third-most all-time, just two shy of the record of 19 (vs. Centenary, 12/10/88).

- Williams picked up six steals against the Cardinals, tied for fourth-most in a game by a single player.

- Peters has now played 134 career games, tied for second-most by a Crusader all time.

#### What's Back

- The Crusaders welcomed back eight letterwinners from last season's 30-win squad, including a pair of starters in Alec Peters and Tevonn Walker.

- In all, Valpo returned 50% of its minutes played, 57.1% of its scoring and 47.5% of its rebounding from last year.

#### What's New

- Five players are in their first season of eligibility for the Crusaders this year.

- 7'2" Derrik Smits has taken the court this season for the first time after redshirting last season due to injury.

- 6'11" Spaniard Jaume Sorolla, who most recently helped the Spain U20 squad win the 2016 FIBA U20 European Championship, and guard Micah Bradford, ranked among the top-20 players in the state of Illinois, join Valpo as scholarship freshmen.
- The Crusaders also welcome a pair of walk-ons in senior Jason Karys - a three-year team manager - and freshman John Kiser.

#### High Praise Entering the Year

- Despite losing nearly half their scoring from last year's squad, this year's Crusader team still received quite a bit of national love entering the year.

- Valpo was a near-unanimous choice to win the Horizon League among national media projections.

The Crusaders entered the season receiving votes in the USA Today Coaches poll.
Valpo was ranked #51 on CBS Sports' ranking of all Division I teams, and began the season #69 in the Ken Pomeroy ratings.

- Matt Norlander of CBS Sports named Valpo one of his teams to watch as a potential March sleeper.

### Peters Garners Accolades

- Coming off of a season in which he was named an Honorable Mention All-American, Alec
 Peters entered the 2016-17 season receiving a lot of notice as one of the nation's top players.
 - Peters was tabbed a Third Team preseason All-American by Blue Ribbon Magazine and NBC Sports, among others.

- Peters earned a spot on the watch list for the Naismith Trophy and the Wooden Award, both of which are awarded to the National Player of the Year.

- In rankings of the nation's top players, Peters ranked #16 on CBS Sports' list and #29 on NBC Sports' list.

Peters is on the Karl Malone Award watch list, awarded to the nation's top power forward, and also appears on College Insider's Lute Olson Award (national Player of the Year) and Lou Henson Award (national mid-major Player of the Year) watch lists.
Peters topped Mark Adams' list of best players in leagues covered by the American Sports Network, and was named the #1 most complete player in the nation by Bleacher Report.
Peters was tabbed the nation's Best Shooter by a pair of Sports Illustrated college basketball writers in their season preview materials.

#### **The International Flavor**

- This year's squad continues the international pipeline that Valpo has cultivated over the past two decades.

- The Crusaders boast four international players on this year's roster from three different countries.

- Represented are Canada (Joseph and Walker), the Netherlands (Hammink) and Spain (Sorolla).

- Over the past 20 years, the Crusaders have welcomed 32 international players from 19 different countries.



Contact: AARON LEAVITT Aaron.Leavitt@valpo.edu Office: 219.464.6953 Cell: 219.476.6680 www.valpoathletics.com Valpo Sports Media Relations Athletics-Recreation Center 1009 Union Street Valparaiso IN 46383

#### **Crusaders Sign Pair During Early Signing Period**

- Valpo has signed 6'7" forward Parker Hazen from Columbia City (Ind.) H.S. and 6'8" forward Mileek McMillan from Merrillville (Ind.) H.S. to NLIs during the early signing period.

Hazen enters his senior year ranked #7 in his class in the state of Indiana according to ESPN.
Hazen was an Indiana Junior All-Star following last season, as he averaged 15.8 points and 6.6 rebounds per game in helping the Eagles to their second straight sectional title.

- McMillan averaged nearly seven rebounds per game as a junior for a Merrillville team which went 22-2.

- McMillan stood out at the Indiana Top 80 camp in early October, as he was named the camp's Mr. Defender.

#### NBA Lineage

- Three members of this year's Crusader roster boast fathers who played at the highest level of pro basketball - in the NBA.

- Most notably, Derrik Smits' father, Rik, played 12 seasons with the Indiana Pacers and was an All-Star.

- Chandler Levingston Simon's father, Cliff Levingston, was an 11-year NBA vet who won two titles with the Chicago Bulls.

- Shane Hammink's father, Geert, was a 1993 first-round draft pick who played parts of three seasons in the NBA.

#### Alec Peters

- Peters tallied 23 points last time out in the Senior Night win over Milwaukee.

- Peters finished with 22 points and seven rebounds in the win over YSU, and followed with 22 points at Oakland and 20 points at Detroit Mercy.

- Peters recorded his 16th double-double of the season, finishing with 12 points and a game-high 14 rebounds in the home win over CSU.

- Peters went 4-for-5 from 3-point range and 8-for-8 from the foul line in a 22-point, seven-rebound effort in the win at Milwaukee.

- Peters finished with 25 points and 14 rebounds in the win over WSU.

- Peters earned his fourth HL Player of the Week award of the season for his performances against Green Bay and UIC.

- Peters set Valpo's career scoring record in a 30-point, 10-rebound effort in the home win over UIC.

- Peters set Valpo's career rebounding record, also setting a career best with 16 rebounds while also scoring 20 points versus Green Bay.

- Peters hit the 30-point mark for the ninth time in his career with a 30-point effort to go with nine rebounds in the win at CSU.

- Peters picked up his sixth straight double-double with 20 points (10-11 FT) and 11 rebounds versus Oakland.

- Peters scored 35 points - including 24 in the second half alone - and grabbed 13 rebounds versus Santa Clara.

- Peters posted a first-half double-double en route to 29 points and a career-high tying 15 rebounds in the win over Indiana State, earning his third HL Player of the Week award of the year.

- Peters hit three game-clinching free throws with 5.6 seconds to play to cap a 27-point, 11-rebound effort in the win at Missouri State.

- Peters earned his second straight HL Player of the Week honor following 27 points, nine rebounds and the game-sealing blocked shot versus #21/25 Rhode Island.

- Peters was named MVP of the Men Who Speak Up Main Event following a 26-point, 12-rebound performance in the title game win over BYU.

- Peters enjoyed an efficient 24-point, 10-rebound performance in the win over Alabama, going 7-of-12 from the floor and 7-of-7 from the foul line.

- Peters led Valpo with 24 points and moved into second place in program history in career scoring at #4/4 Oregon.

- Peters scored 30+ points for the seventh time in his career with 36 points and matched his career high with 15 rebounds versus Trinity Christian.

- Peters is the Horizon League's preseason Player of the Year after earning Honorable Mention All-American honors from the AP last year.

- Peters was on the midseason top-25 list for the Wooden Award (nation's top collegiate player).

Peters was on the preseason watch lists for the Naismith Award and the Wooden Award (nation's top collegiate player), as well as the Karl Malone Award (nation's best power forward).
Peters earned preseason All-America notice from a number of publications, includ-

ing Blue Ribbon Magazine and NBC Sports.

- Peters declared for the 2016 NBA Draft on Apr. 7 and went through the draft process before withdrawing in late May.

- Peters attended the Nike Skills Academy July 25-27 and was praised by the national media as one of the camp's top performers.

- Peters was a First Team All-League and All-District selection as a junior, averaging 18.4 points and 8.5 rebounds per game.

- Peters ranked second in a single season in scoring (679 points) and fifth in rebounding (313 rebounds) in program history.

- Peters became only the second D-I player in the last 20 years to average at least 18 points and eight rebounds per game while hitting at least 80 3-pointers (Kevin Durant).

Peters ranked fourth in the nation in Ken Pomeroy's Offensive Rating metric.Peters was a First Team All-League performer and a First Team All-District se-

lection as a sophomore.Peters was the first player in program history to reach the 1,000-point career milestone by the end of his sophomore year.

- Peters was the Horizon League Championship MVP as a sophomore and an All-Freshman Team selection in 2013-14.

#### Shane Hammink

- Hammink scored 15 points, including three 3-pointers, and grabbed five rebounds at Oakland, and followed with 15 points on 6-of-10 shooting at Detroit Mercy.

- Hammink led the Crusaders for the second straight game, finishing with 23 points and seven rebounds in the win over YSU.

- Hammink paced Valpo with 15 points, tying for game-high honors, and also handed out four assists in the win over CSU.

- Hammink again knocked down three 3-pointers and finished with a game-high 21 points in the win over NKU.

Hammink set a new career high, scoring 24 points (7-13 FG; 9-9 FT) in the win over UIC.
Hammink set a new career best with 14 made free throws (14-15) in matching his

career high with 23 points in the win over Detroit Mercy. - Hammink led the Crusaders with 22 points on 8-of-11 shooting and handed out

five assists in the win over Chicago State.

- Hammink matched his career best for the third time this year, finishing with 23 points on 8-of-12 shooting against Santa Clara.

- Hammink tallied 16 points and four assists in the win over Indiana State.

- Hammink finished with 15 points on 6-of-11 shooting in the win at Missouri State. - Hammink scored 16 points and set a new career best with four steals in the win over Ball State.

- Hammink matched his career high with 23 points (8-13 FG; 7-9 FT) in the victory over BYU.

- Hammink led all players with a career-best 23 points (8-of-11 FG; 6-of-7 FT) in the win over Coppin State while also grabbing seven rebounds.

- Hammink picked up his first career double-double with 18 points and a career-high 10 rebounds in the win over Trinity Christian.

- Hammink opened the year with 15 points, six rebounds and five assists versus SUU.

- Hammink enters his final year at Valpo as a preseason Second Team All-Horizon League selection.

- Hammink appeared in 35 games in his first year of eligibility for the Crusaders, averaging 8.9 points and 3.1 rebounds per game.

- Hammink shot 50% from the field, ranked third on the team in scoring and was second on the team with 61 assists.

- Hammink scored in double figures 17 times as a junior.

- Hammink played his first two seasons at LSU before transferring to Valpo.

#### **Tevonn Walker**

- Walker recorded his third double-double of the year \with 11 points and 11 rebounds in the win at Detroit Mercy.

- Walker finished with 14 points and six rebounds in the win over YSU.

- Walker registered 16 points and seven rebounds at Green Bay.

Walker scored nine of his 12 points in a 90-second span late in the win over WSU.
Walker posted his second double-double in the last four games, as he tallied 13

points (6-10 FG) and 10 rebounds in the win over Green Bay.

- Walker went a perfect 10-for-10 from the foul line, finishing with 14 points and nine rebounds in the win at CSU.

- Walker posted a career-high 12 made free throws (12-14) and set a new career best with five steals while finishing with 21 points and 10 rebounds in the win over Detroit Mercy.



**Contact: AARON LEAVITT** Aaron.Leavitt@valpo.edu

Office: 219.464.6953 Cell: 219.476.6680 www.valpoathletics.com Valpo Sports Media Relations Athletics-Recreation Center 1009 Union Street Valparaiso IN 46383

- Walker set a new season high with 23 points, going 8-of-9 from the floor and 5-of-5 from the foul line, in the win at UIC.

- Walker scored all 12 of his points in the second half and grabbed six rebounds in the win over Chicago State.

- Walker recorded 15 points in the win over Indiana State.

- Walker scored a season-best 21 points, including four 3-pointers, and pulled down six boards in the win at Missouri State.

- Walker went 5-of-6 from the floor, finishing with 10 points and seven rebounds in the victory over Rhode Island.

- Walker tallied 13 points - including a trio of 3-pointers - and five rebounds in the victory over BYU.

Walker returned to the starting lineup at #4/4 Oregon, finishing with 12 points and six rebounds.

- Walker started in 26 of his 31 appearances for Valpo as a sophomore, averaging 8.8 points and 3.4 rebounds per game.

- Walker ranked third on the team with 50 assists and scored in double figures 13 times. - Walker was a Horizon League All-Freshman Team selection as a rookie in 2014-15, averaging 10.3 points per game.

### Lexus Williams

- Williams scored in double figures for the first time since Missouri State, hitting 4-of-6 from the field for 11 points in the victory over YSU.

- Williams went 4-for-5 from the floor for nine points in the win over CSU.

- Williams tallied six points, a season-high six rebounds and six assists in the victory over Detroit Mercy.

- Williams matched his season high with seven assists in the win over Chicago State. - Williams finished with 12 points, five rebounds and five assists - including eight straight points in a key second-half stretch - in the win at Missouri State.

- Williams came up one steal shy of his career best, recording six thefts, and also scored 14 points in the win over Ball State.

- Williams scored 12 points in the Crusaders' victory over BYU.

- Williams matched a Valpo single-game record with seven steals against Trinity Christian, also recording six points and seven assists.

- Williams returned from injury last season to appear in 16 games off the bench, averaging 5.8 minutes per contest.

- Williams missed the entire 2014-15 season due to injury and received a medical redshirt.

- Williams was a Horizon League All-Freshman Team selection as a rookie in 2013-14, averaging 6.5 points per game and leading the team in steals.

### Max Joseph

- Joseph scored nine points and tied for team-high honors with six rebounds last time out in the win over Milwaukee.

- Joseph went 3-for-4 from the floor for nine points at Green Bay.

- Joseph knocked down all three of his field goal attempts, including two 3-pointers, in a 10-point effort in the win over UIC.

- Joseph matched his career best with five assists and did not commit a turnover, also scoring six points and grabbing three rebounds in the win over Green Bay.

- Joseph totaled eight points, four assists and three steals without a turnover in the win at CSU.

- Joseph tallied nine points, three rebounds and three assists in the win at UIC.

- Joseph finished with six points, a career-high eight rebounds and matched his career high with five assists in the win over BYU.

- Joseph missed just one shot from the field, going 6-of-7 to set a new career best with 15 points in the win over Coppin State.

- Joseph set a then-new career high with 13 points off the bench in the season opener against Southern Utah.

- Joseph saw action in 24 games for the Crusaders as a sophomore last season, averaging 7.4 minutes/game.

- Joseph appeared in 28 games as a rookie for Valpo in 2014-15.

### **Micah Bradford**

- Bradford handed out a career-high four assists \in the win at UDM.

- Bradford scored a career-best 14 points (5-8 FG; 3-4 3PT) and matched his season best with five rebounds in the win at Milwaukee.

- Bradford scored nine points on a career-high three 3-pointers in the win over NKU.

- Bradford came up one point shy of his career best with 11 points on four made

baskets in the win over Green Bay.

- Bradford earned his first career start in the win at Youngstown State.
- Bradford scored eight points in the first half in the victory over Chicago State.
- Bradford knocked down a pair of 3-pointers and finished with eight points in the win over Indiana State.

- Bradford scored in double figures for the first time in his career, finishing with 12 points and five rebounds versus Coppin State.

- Bradford debuted with seven points in 14 minutes off the bench against Southern Utah. - Bradford was an All-Area choice at Bradley-Bourbonnais (Ill.) H.S. as a senior,

averaging 19.2 points, 5.2 rebounds, 3.9 assists and three steals per game. - Bradford was ranked among the top-20 players in his class in the state of Illinois.

- Bradford finished his career as Bradley-Bourbonnais' all-time leading scorer.

#### **Derrik Smits**

- Smits hit 4-of-5 from the floor for eight points in the win at UDM.

- Smits went 5-of-7 from the field for 10 points and led the Crusaders with a season-high five assists in the home win over CSU.

- Smits scored all nine of his points in the second half in the win at CSU.
- Smits matched his season high with six rebounds in the win at YSU, a mark he would tie again against Green Bay.

- Smits knocked down all three of his shots from the field in an eight-point effort in the win over Detroit Mercy.

- Smits enjoyed his top game in a Crusader uniform in the win at UIC, tallying 11 points and six rebounds in his second straight start.

Smits made his first career start in the win over Chicago State and finished with seven points and three rebounds.

- Smits tallied nine points and three rebounds in 13 minutes of action in the victory over Ball State.

Smits has taken the court for the first time this season after sitting out last year due to injury.

- Smits was an Indiana All-Star at Zionsville H.S., averaging nearly 15 points per game as a senior.

Smits' father, Rik, played 12 seasons in the NBA for the Indiana Pacers.

#### **Jaume Sorolla**

- Sorolla set a new career best with 14 points (5-6 FG; 4-4 FT) while also grabbing nine rebounds and blocking two shots at Oakland.

- Sorolla registered eight points (3-4 FG), four rebounds and tied a season high with three blocked shots in the win over YSU.

- Sorolla scored 12 points (5-7 FG) while also recording eight rebounds and three assists in the win over CSU.

- Sorolla was a perfect 3-for-3 from the floor and finished with nine points in the win at Milwaukee.

- Sorolla connected on all four of his field goal attempts - all in the first half - for eight points in the win over NKU.

Sorolla matched his career high with 12 points and grabbed six rebounds in the win over UIC

- Sorolla chipped in eight points and four rebounds off the bench in the win over Green Bay.

- Sorolla set a new career best with 12 points and also grabbed six rebounds in the win at YSU.

- Sorolla picked up his first career double-double versus Oakland, finishing with 11 points, 10 rebounds and three blocked shots

- Sorolla approached a double-double in the win over Indiana State, posting eight points and a career-best 12 rebounds.

- Sorolla earned his first career start in the win at Missouri State, finishing with six points.

Sorolla scored a career-high eight points and tallied nine rebounds - seven of which came on the offensive end - at #6/7 Kentucky.

- Sorolla has represented his native Spain in a number of FIBA international competitions.

Sorolla most recently won a gold medal for Spain at the FIBA U20 European Championships, averaging 4.7 points and 2.1 rebounds per game.

- Sorolla spent last season in the United States playing at Sunrise Christian Academy in Wichita, Kan.



**Contact: AARON LEAVITT** Aaron.Leavitt@valpo.edu

Office: 219.464.6953 Cell: 219.476.6680 www.valpoathletics.com Valpo Sports Media Relations Athletics-Recreation Center 1009 Union Street Valparaiso IN 46383

### Nick Davidson

- Davidson earned the Senior Night start last time out against Milwaukee, playing 10 minutes and scoring four points. - Davidson registered two assists in the win over YSU.
- Davidson scored five points in 10 minutes of action in the win over UIC.
- Davidson knocked down a 3-pointer and grabbed two boards in 14 minutes in the win at YSU.
- Davidson finished with four points, three rebounds and two assists in the win over Indiana State.
- Davidson played 21 minutes in the win at Missouri State, setting a new career best with six assists while not committing a turnover to go with three rebounds.
- Davidson connected on a 3-pointer and matched his career high with three rebounds at #6/7 Kentucky.
- Davidson knocked down a field goal in each of his first two appearances of the year.
- Davidson saw action in 15 games off the bench for the Crusaders as a junior last year, averaging 5.1 minutes/game.
- Davidson appeared in 44 games over his first three seasons at Valpo, tallying 82 points.

### **Chandler Levingston Simon**

- Levingston Simon made his first basket of the season in the win at YSU, and then grabbed an offensive rebound and scored a basket in the win over Green Bay.

- Levingston Simon made his season debut versus Coppin State.
- Levingston Simon saw action in 12 games in his first season as a walk-on for Valpo last year, scoring eight points.
- Levingston Simon played as a freshman at UMKC before transferring to Valpo.

#### John Kiser

- Kiser recorded two points and three rebounds in the win over CSU, and pulled down four boards in the win at UDM.

- Kiser tallied three points, five rebounds and two steals at Green Bay.
- Kiser grabbed three rebounds and dished out two assists in 17 minutes in the win over UIC.
- Kiser finished with four points, five rebounds and two assists in 15 minutes of action in the win at YSU. - Kiser played 14 minutes in the win over Chicago State, finishing 4-for-4 from the floor for eight points while also grabbing three rebounds.
- Kiser joined the Crusader program as a walk-on this year.
- Kiser, who was an Indiana Junior All-Star at Noblesville [Ind.] H.S., averaged 21.2 points per game as a senior.

#### Jason Karys

- Karys connected on a free throw last time out on Senior Night in the win over Milwaukee.
- Karys hit a 3-pointer late in the win over CSU.
- Karys knocked down a pair of free throw attempts in the win over UIC.
- Karys scored his first regular season basket versus Chicago State, connecting on a late 3-pointer.
- Karys was a three-year team manager who was awarded a walk-on roster spot by Matt Lottich as a senior.

# Superlatives

### **Double-Digit Scoring:**

Valpo - 91. (Peters-29; Hammink-25; Walker-16; Sorolla-5; Adekoya-4; Williams-4; Bradford-3; Joseph-3; Smits-2) Opponents - 82.

#### **Double-Digit Rebounding:**

Valpo - 23. (Peters-16; Walker-4; Sorolla-2; Hammink-1) Opponents - 7.

### **Double Doubles:**

Valpo - 21. (Peters-16; Walker-3; Hammink-1; Sorolla-1) Opponents - 5.

### **Dunks:**

Valpo - 56. (Hammink-32; Peters-9; Sorolla-6; Smits-4; Walker-2; Adekoya-1; Bradford-1; Kiser-1) Opponents - 39.

### Valpo When...

	2016-17		2016-17
Playing at home	15-2	Outrebounding opponents	22-1
Playing on the road	6-4	Outrebounded by opponents	1-4
Playing at a neutral site	2-0		
		Outscoring opponents	23-0
Playing at night (5 p.m. or later local)	16-5	Outscored by opponents	0-6
Playing during the day (noon-4:59 p.m.)	7-1	Better FG% than opponents	20-3
Playing during the morning (before noon)	0-0	Worse FG% than opponents	3-3
		worse i G/o than opponents	5-5
Leading at halftime	18-0	Better FT% than opponents	17-3
Tied at halftime	0-0	Worse FT% than opponents	6-3
Trailing at halftime	4-6		
Playing overtime	0-0	Fewer turnovers than opponents	10-2
		More turnovers than opponents	13-4
Playing in November	7-1	Scoring 80 or more points	10-1
Playing in December	4-2	Scoring 70-79 points	9-1
Playing in January	7-1	Scoring 60-69 points	4-3
Playing in February	5-2	Scoring less than 60 points	0-1
Playing in March	0-0		
		Opponents score 80 or more points	2-4
Playing on Sunday	5-0	Opponents score 70-79 points	5-2
Playing on Monday	3-0	Opponents score 60-69 points	9-0
Playing on Tuesday	2-0	Opponents score less than 60 points	7-0
Playing on Wednesday	2-1	Game decided by 5 points or less	3-0
Playing on Thursday	3-2	Game decided by 6-10 points	6-1
Playing on Friday	3-2	Game decided by 11-15 points	5-2
Playing on Saturday	5-1	Game decided by more than 15 points	9-3
		• •	



# <sup>2016-17</sup> Valparaiso University Men's Basketball

Contact: AARON LEAVITT Aaron.Leavitt@valpo.edu **Office:** 219.464.6953 **Cell:** 219.476.6680 www.valpoathletics.com Valpo Sports Media Relations Athletics-Recreation Center 1009 Union Street Valparaiso IN 46383

# 2016-17 Valparaiso Men's Basketball Roster

#	Name	Pos.	Ht.	Wt.	Yr.	Hometown/High School [Prev. School]
1	Micah Bradford	G	6-2	150	Fr.	Bradley, Ill./Bradley-Bourbonnais
2	Tevonn Walker	G	6-2	200	Jr.	Montreal, Quebec/Vanier College
3	Max Joseph	G	6-1	210	Jr.	Montreal, Quebec/Vanier College
4	Bakari Evelyn	G	6-2	180	So.*	Detroit, Mich./Hillcrest [Ariz.] Academy/Southfield Christian [Nebraska]
5	Jason Karys	G	6-1	175	Sr.	Newton, Mass./Newton South
10	Joe Burton	G/F	6-6	210	Jr.*	Porter, Texas/Humble Atascocita [Oklahoma State]
11	Shane Hammink	G	6-7	210	R-Sr.	Millingen aan de Rijn, Netherlands/Oakley College [LSU]
14	Jaume Sorolla	С	6-11	240	Fr.	Tortosa, Spain/Sunrise Christian [Kan.] Academy
15	Lexus Williams	G	6-0	165	R-Jr.	Chicago, Ill./Marist
21	Derrik Smits	С	7-2	240	R-Fr.	Zionsville, Ind./Zionsville
22	Nick Davidson	G	6-4	195	Sr.	Munster, Ind./Andrean
	Jubril Adekoya	F	6-7	230	Sr.	Tinley Park, Ill./Andrew
23	Alec Peters	F	6-9	235	Sr.	Washington, Ill./Washington
30	Chandler Levingston Simon	F	6-7	220	R-Jr.	Vernon Hills, Ill./Stevenson [UMKC]
33	John Kiser	G/F	6-5	205	Fr.	Noblesville, Ind./Noblesville

\* - indicates player must sit out the 2016-2017 season due to NCAA transfer regulations

# **Coaching Staff**

Head Coach: Matt Lottich (Stanford, 2004) – 1<sup>st</sup> season Associate Head Coach: Luke Gore – 15<sup>th</sup> season Assistant Coaches: David Ragland – 1<sup>st</sup> season; Jackie Manuel – 1<sup>st</sup> season Special Assistant to the Head Coach: Chad Warner – 1<sup>st</sup> season Director of Basketball Operations: Joel Zimba – 1<sup>st</sup> season Strength and Conditioning Coach: Derek Bol - 5<sup>th</sup> season

# Among the Horizon League Leaders

### Individual Leaders (among top 5)

matthauar Leaders (among top c)							
Alec Peters	Scoring	1st	23.0				
Alec Peters	Rebounding	1st	10.1				
Alec Peters	Free Throw Pct.	1st	.887				
Lexus Williams	Steals	5th	1.3				
Tea	am Leaders (amo	ong top 3)					
Scoring Defense		1st	68.7				
Free Throw Pct.		1st	.784				
Scoring Margin	2nd	+7.3					
Field Goal Pct. I	2nd	.406					
Rebounding Mar	2nd	+5.1					
Field Goal Pct.		3rd	.448				
3-Point Pct. Defe	3-Point Pct. Defense						

**Pronunciation Guide** 

Jubril Adekoya: juh-BRILL add-uh-KOY-uh Shane Hammink: HAM-ink Jason Karys: CARE-iss Matt Lottich: lot-ICK

Jaume Sorolla: HAO-may (or goes by Jay) suh-ROY-uh Tevonn Walker: tuh-VONN (first syllable sounds like the Le in LeBron)

### Valpo Versus Wright State

Date Site W/L Score All-time series: Wright State leads 15-14 At Valpo: Valpo leads 8-6 At Wright State: Wright State leads 9-5 At neutral site: Valpo leads 1-0 Current streak: Valpo W1 Current streak at WSU: WSU W1 Since joining HL (2007-08): Valpo leads 12-10 Last 10: Valpo leads 6-4 Jan. 27, 2017 Valparaiso, Ind. W 70-55 Feb. 13, 2016 Valparaiso, Ind. L 61-59 Jan. 22, 2016 Dayton, Ohio L 73-62 Feb. 21, 2015 Valparaiso, Ind. W 55-48 Jan. 17, 2015 Dayton, Ohio W 66-56 Feb. 25, 2014 Dayton, Ohio L 67-58 Jan. 10, 2014 Valparaiso, Ind. 62-45 L Mar. 12, 2013 62-54 Valparaiso, Ind. W Feb. 12, 2013 68-61 Dayton, Ohio W Jan. 19, 2013 Valparaiso, Ind. W 69-63



# <sup>2016-17</sup> Valparaiso University Men's Basketball

Contact: AARON LEAVITT Aaron.Leavitt@valpo.edu **Office:** 219.464.6953 **Cell:** 219.476.6680 www.valpoathletics.com Valpo Sports Media Relations Athletics-Recreation Center 1009 Union Street Valparaiso IN 46383



# Matt Lottich Head Coach 1st Season Stanford, 2004

Valparaiso University President Mark A. Heckler, Ph.D., and Director of Athletics Mark LaBarbera announced Thursday, April 7, 2016 that Matt Lottich has been hired as the 22nd head coach in the history of the Valpo men's basketball program. Lottich, who has been a member of the Crusader coaching staff for the last three years, is just the program's fifth head coach in the last 36 years.

Lottich arrived at Valparaiso University in summer 2013 and has spent the last three seasons as an assistant coach on the Valpo men's basketball coaching staff, helping guide the Crusaders to 78 victories during that span. Valpo has won two Horizon League regular season championships and one league tournament title in Lottich's tenure.

The Crusaders have recorded the top two victory totals in program history in the last two seasons with Lottich on the bench. Valpo broke the previous school record for wins in a season during the 2014-2015 campaign, winning 28 games and earning a berth in the NCAA Tournament. This past season, Valpo won a program-record 30 games and advanced to the NIT championship game at Madison Square Garden.

Lottich brings nearly a decade of professional playing experience to the head coaching position at Valparaiso University. Lottich spent eight years playing professionally in Japan for the Oita Heat Devils and the Osaka Evessa, earning All-Star recognition four times. He also played one season in Germany in the Bundesliga for the Dusseldorf Giants, played one season in New Zealand in the NBL for the Harbor Heat and was a member of the New Jersey Nets' summer league team in 2004.

Lottich played collegiately at Stanford University from 2000 through 2004. As a senior in 2003-2004, he helped lead the Cardinal to the Pac-10 title while earning NABC All-Star plaudits, awarded to the top-15 seniors in college basketball. He was also a member of the Wooden Award midseason watch list and was an Honorable Mention All Pac-10 selection as a senior. Lottich was also a member of the program's conference championship squad as a freshman in 2000-2001 and still ranks among Stanford's single-season and career leaders in 3-pointers made.

Off the court, Lottich came to Valpo from the National Collegiate Scouting Association, where he started in January 2013. Lottich ascended to the position of head scout during his time with the NCSA, which helps high school athletes navigate the world of college recruiting. Lottich also co-founded the TEAM Life Skills basketball camp in 2004 and spent nine years managing and developing the camp.

Lottich played his prep basketball at New Trier [III.] H.S., where he was named the Chicago Tribune Athlete of the Year in 2000 and holds the distinction of being the program's all-time leading scorer. Lottich graduated from Stanford University in 2004 and currently resides in Valparaiso with his wife, Kylan, and their four children: Grace, Matthan, Christian and Landon.



Contact: AARON LEAVITT Aaron.Leavitt@valpo.edu **Office:** 219.464.6953 **Cell:** 219.476.6680 www.valpoathletics.com Valpo Sports Media Relations Athletics-Recreation Center 1009 Union Street Valparaiso IN 46383

# **#1 Micah Bradford** Guard \* 6'2" \* 150 lbs. \* Freshman Bradley, III. Bradley-Bourbonnais H.S.



**2016-17:** Debuted for the Crusaders with seven points off the bench Nov. 11 against Southern Utah ... scored in double figures for the first time in Nov. 14 win over Coppin State, finishing with 12 points and five rebounds ... knocked down 3-pointer at #4/4 Oregon Nov. 17 ... scored four points in 15 minutes of action

Dec. 7 at #6/7 Kentucky ... knocked down a pair of 3-pointers in 8-point, 2-rebound effort in win over Indiana State Dec. 17 ... finished with eight points and two assists in Dec. 28 win over Chicago State ... earned first career start Jan. 12 at Youngstown State ... knocked down four shots from the floor, including a pair of 3-pointers, in finishing with 11 points in Jan. 16 win over Green Bay ... scored seven points in Jan. 27 victory against Wright State ... connected on three 3-pointers for nine points in win over Northern Kentucky Jan. 29 ... set new career best with 14 points in Crusaders' win at Milwaukee Feb. 2, going 5-of-8 from the field - including 3-for-4 from 3-point range ... also pulled down five rebounds against the Panthers ... set new career bests with four assists and two steals Feb. 19 at Detroit Mercy, as well as recording first career dunk ... came up with highlight reel play against the Titans as well, hitting a 65-footer that didn't count at halftime buzzer as it ricocheted off of the shot clock before falling through the basket.

**Prep:** A four-year letterwinner for the Boilermakers ... All-Area choice as a senior, averaged 19.2 points, 5.2 rebounds, 3.9 assists and 3 steals per game ... two-time All-Conference selection ... averaged 21 points per game as a junior ... ranked among the top-20 prospects in the Illinois Class of 2016 ... finished career as Bradley-Bourbonnais' all-time leading scorer.

Personal: Son of Barry and Aisha Bradford ... undecided upon major.

Points	14, at Milwaukee (2/2/17)
Rebounds	5, twice (M.R. 2/2/17)
Assists	4, at Detroit Mercy (2/19/17)
Steals	2, at Detroit Mercy (2/19/17)
Blocks	
FG Made	5, at Milwaukee (2/2/17)
<b>3PT Made</b>	3, twice (M.R. 2/2/17)
FT Made	4, Coppin St. (11/14/16)

# Valparaiso University Men's Basketball

**Contact: AARON LEAVITT** Aaron.Leavitt@valpo.edu

Office: 219.464.6953 Cell: 219.476.6680 www.valpoathletics.com Valpo Sports Media Relations Athletics-Recreation Center 1009 Union Street Valparaiso IN 46383

# **#2 Tevonn Walker** Guard \* 6'2" \* 200 lbs. \* Junior Montreal, Quebec, Canada Vanier College



2016-17: Opened season with five points and five rebounds Nov. 11 versus Southern Utah before leaving game due to injury in second half ... missed Nov. 12 and 14 games due to injury ... returned to starting lineup Nov. 17 at #4/4 Oregon, finishing with 12 points and six rebounds ... tallied seven points, four rebounds and two steals in Nov. 21 win over Alabama in Las Vegas ... helped Valpo to Men Who Speak Up Main Event Heavyweight championship with 13 points - including a trio of 3-pointers - and five rebounds Nov. 23

versus BYU ... tallied 11 points, five rebounds and three assists in Nov. 27 win over Ball State ... scored 10 points on 5-of-6 shooting in Nov. 29 victory against #21/25 Rhode Island while also grabbing seven rebounds ... tallied eight points and five rebounds Dec. 7 at #6/7 Kentucky ... scored a season-high 21 points on just 10 field goal attempts in Dec. 10 win at Missouri State ... went 6-of-10 from the field, including 4-of-8 from 3-point range, and 5-of-6 from the foul line in the win over the Bears ... also grabbed six rebounds ... finished with 15 points and four rebounds in Dec. 17 victory over Indiana State ... scored all 12 of his points in the second half and also grabbed six rebounds in Dec. 28 win over Chicago State ... matched career high with eight field goals made (8-9 FG; 2-2 3PT; 5-5 FT) and came up one point shy of career best in team-high 23-point effort in Dec. 30 win at UIC ... scored nine points and grabbed three rebounds Jan. 6 versus Oakland ... set a new career high with 12 free throw makes (12-14) and posted his first double-double of the season with 21 points and 10 rebounds in the Jan. 8 win over Detroit Mercy ... also registered a new career best with five steals against the Titans ... posted 12 points in Jan. 12 win at Youngstown State ... went a perfect 10-for-10 from the foul line, finishing with 14 points and nine rebounds in Jan. 14 win at Cleveland State ... went 6-of-10 from the field in 13-point, 10-rebound double-double while also handing out three assists without a turnover Jan. 16 in win over Green Bay ... scored nine of his 12 points in 90-second stretch late in win over Wright State on Jan. 27 ... grabbed 11 rebounds in win over NKU on Jan. 29 ... registered 16 points and seven rebounds Feb. 4 at Green Bay ... posted 14 points and six rebounds in Feb. 11 win over Youngstown State ... recorded double-double in Feb. 19 win at Detroit Mercy, finishing with 11 points and 11 rebounds ... scored all nine of his points in the second half in win over Milwaukee Feb. 21.

2015-16: Played in 31 games during his sophomore campaign, starting on 26 occasions ... averaged 8.8 points and 3.4 rebounds per game ... tallied 50 assists on the season, third-most on the team ... scored in double figures on 13 occasions ... led Valpo in scoring four times ... paced Crusaders with 17 points in rout of Iona Nov. 15, going 5-of-8 from the field and a perfect 6-of-6 from the foul line ... knocked down 6-of-11 from the floor in 12-point, five-rebound effort in nationally-televised win at Rhode Island Nov. 17 ... led Valpo with 14 points at #25 Oregon Nov. 22 ... tied for team-high honors two nights later in win at Oregon State, finishing with 15 points ... after missing nearly a month due to injury, returned to lineup Dec. 19 in win over Missouri State with 18 points on 7 of 13 shooting and six rebounds... set new career best with five assists and allow nisk rebounds in Horizon League opener Jan. 2 versus UIC ... poured in a career-high 24 points to lead the Crusaders to win at Oakland Jan. 8 ... knocked down career-best six 3-pointers (6-of-8) against the Golden Grizzlies and also grabbed seven rebounds ... followed two days later with 21-point effort at Detroit, including an 8-of-10 mark from the foul line ... grabbed season-high nine rebounds in just 18 minutes of play in Jan. 18 win at Youngstown State ... scored 13 points at Quicken Loans Arena in win over Cleveland State Feb. 16 ... missed Horizon League Championship semifinal and opening round of NIT due to injury suffered in regular season finale ... returned to lineup in second-round NIT matchup with Florida State.

2014-15: Appeared in all 34 games in his freshman season at Valpo, making 33 starts ... named to the Horizon League All-Freshman Team ... averaged 10.3 points and 3.4 rebounds per game ... ranked third on the team in scoring and led the Crusaders with 37 steals ... finished the season 14th in the league in steals, 15th in free throw percentage and 20th in scoring ... scored in double figures 19 times ... led Valpo in scoring three times and in assists on seven occasions ... opened career with 16-point effort in win over East Tennessee State Nov. 14, going 8-of-8 from the free throw line ... posted season-high four steals Nov. 21 against Arkansas-Pine Bluff, a mark he matched Feb. 15 at Milwaukee ... scored 16 points in just 17 minutes of action in win over Maine Nov. 23 ... recorded season-best four assists in back-to-back games Dec. 20 at IPFW and Dec. 21 versus Goshen ... poured in season-high 22 points at Oakland in Horizon League opener Jan. 2, going 8-of-13 from the field ... named Horizon League Freshman of the Week Jan. 5 ... pulled down a Valpo season-best 13 rebounds at Green Bay Jan. 23 ... scored in double figures in six consecutive games Jan. 26-Feb. 15 ... scored 19 points in league win over Detroit Feb. 4 ... led Valpo with 20 points in home win over Green Bay Feb. 13 ... capped streak of six straight games in double figures Feb. 15 at Milwaukee with 12 points and six rebounds ... two of his points against the Panthers came on a fast-break dunk over Milwaukee's 6'10" JJ Panoske, a play which ranked #9 on SportsCenter's Top 10 Plays of the Day ... named league Freshman of the Week for a second time Feb. 16, as well as the Lou Henson Award National Player of the Week ... closed the regular season by scoring 11 points, hitting all four of his field goal attempts in regular season title-clinching win at Cleveland State Feb. 27 ... matched season high with three 3-pointers in the NCAA Tournament against Maryland Mar. 20, finishing with 14 points.

Prep: Most recently played for Vanier College ... one of just ten players named to the CCAAAll-Canadian Team in 2013-14 ... ranked eighth in his class by Hoopstars Canada and tenth by North Pole Hoops ... named RSEQ Player of the Year last year and repeated as a member of the RSEQ First Team All-Star squad ... teamed up with fellow Crusader Max Joseph to lead 2013-14 Cheetahs to a 16-2 record in the regular season and the RSEQ league championship ... Vanier went on to win Provincial Championship as well and advanced to bronze medal match at CCAA National Championship ... led the league and ranked 14th nationally, averaging 20.8 points per game ... finished fourth in the league with 2.6 steals/game as well ... averaged 16.4 points/game, fourth-best in the league, in 2012-13 ... helped Vanier to seventh-place finish nationally

### CAREER HIGHS

Points	24, at Oakland (1/8/16)
Rebounds	13, at Green Bay (1/23/15)
Assists	4, twice (M.R. 12/21/14)
Steals	5, Detroit Mercy (1/8/17)
Blocks	1, seven times (M.R. 1/27/17)
FG Made	8, twice (M.R. 12/30/16)
3PT Made	6, at Oakland (1/8/16)
FT Made	12, Detroit Mercy (1/8/17)

in 2011-12 ... named team MVP each of his final two seasons ... previously played at Lauren Hill Academy, where he was team MVP and helped to three straight championships ... also played football, where he was an All-League running back ... played AAU for Brookwood Elite (2012-2013) and Red Rush (2009-2011).

Personal: Tevonn is the son of Alicea Walker ... major is marketing with a computer science minor.

Points	23, at UIC (12/30/16)
Rebounds	11, twice (M.R. 2/19/17)
Assists	3, three times (M.R. 1/16/17)
Steals	5, Detroit Mercy (1/8/17)
Blocks	1, Wright St. (1/27/17)
FG Made	8, at UIC (12/30/16)
3PT Made	4, at Missouri St. (12/10/16)
FT Made	12, Detroit Mercy (1/8/17)

# Valparaiso University Men's Basketball

Contact: AARON LEAVITT Aaron.Leavitt@valpo.edu **Office:** 219.464.6953 **Cell:** 219.476.6680 www.valpoathletics.com Valpo Sports Media Relations Athletics-Recreation Center 1009 Union Street Valparaiso IN 46383

# **#3 Max Joseph** Guard \* 6'1" \* 210 lbs. \* Junior Montreal, Quebec, Canada Vanier College



**2016-17:** Opened season with then-career high 13 points in win over Southern Utah Nov. 11, including a 6-for-6 effort from the foul line ... also pulled down six rebounds versus SUU ... finished with seven points, six rebounds and four assists in starting assignment against Trinity Christian Nov. 12 ... went 6-of-7 from the floor for a new career high of

15 points Nov. 14 in victory over Coppin State ... posted four points, two rebounds and two assists in win over Alabama Nov. 21 ... set career best with eight rebounds and matched career high with five assists in Nov. 23 win over BYU ... also scored six points in win over the Cougars ... tallied nine points, three rebounds and three assists in Dec. 30 win to open league play at UIC ... tallied five points and three assists Jan. 6 versus Oakland ... played strong 25 minutes off the bench in Jan. 14 win at Cleveland State, tallying eight points (2-3 FG; 4-4 FT), four assists, three steals and two rebounds without committing a turnover ... knocked down pair of 3-pointers and tied career high with five assists without committing a turnover in Jan. 16 win over Green Bay ... hit all three of his field goal attempts, including two 3-pointers, and drained a pair of free throws for 10 points in Jan. 22 victory versus UIC ... scored nine points (3-4 FG) off the bench Feb. 4 at Green Bay ... chipped in eight points at Oakland Feb. 17 ... scored nine points (3-4 FG) and tied for team-high honors with six rebounds in Feb. 21 win over Milwaukee.

**2015-16:** Saw action in 24 games in his sophomore year at Valpo, averaging 7.4 minutes/game ... made first career start Nov. 18 against IU Kokomo ... set new career bests with five rebounds and five assists while also recording three steals in Nov. 15 rout of Iona ... surpassed career high for rebounds with seven versus IU Kokomo, while matching career best with five assists and scoring six points ... tied career high by scoring nine points in Nov. 19 win over Trinity Christian ... hit all four of his free throw attempts in the victory over the Trolls to set new career best ... scored two points and handed out two assists in Jan. 18 victory at Youngstown State ... grabbed two rebounds Jan. 28 against Cleveland State ... matched career high with four free throws in six-point effort against Youngstown State Jan. 30.

**2014-15:** Appeared in 28 games in his first season as a Crusader ... averaged 10.9 minutes per game off the bench ... debuted Nov. 14 against East Tennessee State with three points in 14 minutes ... played 22 minutes against IU South Bend Nov. 19, grabbing four rebounds and handing out three assists ... scored seven points, grabbed four rebounds and tallied four steals - the latter two season highs - in win over Trinity International Dec. 10 ... stepped up as the backup point guard following Keith Carter's injury, averaging 16.4 minutes per game in the 10 games Carter missed, nine of which were Valpo wins ... had assist-to-turnover ratio of better than 2-to-1, committing just nine turnovers in 164 minutes, during that stretch ... had season-best nine points in season-high 26 minutes of playing time in win over UIC Jan. 8, going a perfect 3-of-3 from the field, including two 3-pointers ... also grabbed three rebounds and dished out three assists against the Flames ... also had three assists Jan. 10 versus Cleveland State, Jan. 20 at Youngstown State and Jan. 31 at UIC ... went on Athletes in Action trip to Poland during summer of 2015.

**Prep:** Joined forces with fellow Crusader Tevonn Walker at Vanier College last year ... helped Cheetahs to a 16-2 record in the regular season and the RSEQ league championship ... Vanier went on to win Provincial Championship as well and advanced to bronze medal match at CCAA National Championship ... earned First Team All-Star honors at the national tournament ... a RSEQ Second Team All-Star ... averaged 10 points, 5.9 rebounds and 3.4 assists per game, the latter mark ranking fifth in the league ... led league in assist/turnover ratio and ranked second in free throw percentage (76.4%) ... won Provincial title as well in 2012 while at Ahuntsic and helped squad to fifth-place finish nationally ... previously played for the Parc Ex Knights ... ranked 22nd in his class nationally by North Pole Hoops ... played AAU basketball for Brookwood Elite.

	CAREER HIGHS	Personal: Max is the son of Nadege Joseph	2016-1	7 SEASON HIGHS
Points	15, Coppin St. (11/14/16)	major is international business.	Points	15, Coppin St. (11/14/16)
Rebounds	8, vs. BYU (11/23/16)		Rebounds	8, vs. BYU (11/23/16)
Assists	5, four times (M.R. 1/16/17)		Assists	5, twice (M.R. 1/16/17)
Steals	4, Trinity International (12/10/14)		Steals	3, twice (M.R. 1/27/17)
Blocks	2, twice (M.R. 12/28/16)		Blocks	2, twice (M.R. 12/28/16)
FG Made	6, Coppin St. (11/14/16)		FG Made	6, Coppin St. (11/14/16)
<b>3PT Made</b>	2, three times (M.R. 1/22/17)		3PT Made	2, twice (M.R. 1/22/17)
FT Made	6, Southern Utah (11/11/16)		FT Made	6, Southern Utah (11/11/16)

# Valparaiso University Men's Basketball

Contact: AARON LEAVITT Aaron.Leavitt@valpo.edu **Office:** 219.464.6953 **Cell:** 219.476.6680 www.valpoathletics.com

Valpo Sports Media Relations Athletics-Recreation Center 1009 Union Street Valparaiso IN 46383

# **#11 Shane Hammink** Guard \* 6'7" \* 210 lbs. \* R-Senior Millingen aan de Rijn, Netherlands Oakley College [LSU]



**2016-17:** Opened season with 15 points, six rebounds and five assists in Nov. 11 win over Southern Utah ... posted first career double-double in Nov. 12 victory against Trinity Christian, finishing with 18 points and a career-best 10 rebounds ... set a new career best with 23 points in the Nov. 14 victory over Coppin State, going 8-of-11 from the floor and 6-of-7 from the charity stripe ... also grabbed seven rebounds against the Eagles ... finished with 10 points and six rebounds in Nov. 21 win over Alabama ... matched career best with 23 points as Crusaders captured Men Who

Speak Up Main Event Heavyweight Championship Nov, 23 against BYU ... matched career high with eight made baskets and set new career high with seven made free throws (8-13 FG; 7-9 FT) ... tallied 16 points in Nov. 27 victory over Ball State ... also set career high with four steals and totaled four rebounds and three assists against the Cardinals ... hit all six of his free throw attempts, finishing with 10 points in Nov. 29 win over #21/25 Rhode Island ... tallied eight points, three rebounds and three assists at #6/7 Kentucky Dec. 7 ... posted 15 points, including three dunks, in Dec. 10 win at Missouri State ... knocked down a pair of 3-pointers and was a perfect 4-for-4 at foul line in 16-point performance in win over Indiana State Dec. 17 ... also paced the Crusaders with four assists against the Sycamores ... again matched career high with 23 points as he played a career-most 50 minutes in double-overtime game against Santa Clara Dec. 22 ... hit 8-of-12 from the field against the Broncos ... led Crusaders for second time this season with 22 points on 8-of-11 shooting in Dec. 28 win over Chicago State ... also matched career high with five assists against the Cougars ... tied career best for second straight game with five assists and also pulled down five rebounds Dec. 30 in victory at UIC ... posted 10 points and three rebounds Jan. 6 against Oakland ... doubled previous career high by making 14 free throws (14-15) and matched career high for the fourth time this year with 23 points in Jan. 8 victory over Detroit Mercy ... needed just 20 minutes of action to score 15 points (5-9 FG; 4-4 FT) while also grabbing four rebounds and handing out three assists in Jan. 12 win at Youngstown State ... went 4-of-5 from the floor and 3-of-4 from the foul line, finishing with 11 points in Jan. 14 win at Cleveland State ... tallied 12 points and five rebounds in Jan. 16 win over Green Bay ... set new career best with 24 points in Jan. 22 rout of UIC, going 7-of-13 from the field and a perfect 9-of-9 from the foul line ... also matched career high with five assists in the win over the Flames ... matched career high with three triples in 15-point effort in win over Wright State Jan. 27 ... again knocked down three 3-pointers and finished with team-high 21 points (7-13 FG; 4-4 FT) in Jan. 29 win over Northern Kentucky ... finished with 12 points, six rebounds and three assists in Feb. 2 win at Milwaukee ... tallied 12 points and four rebounds Feb. 4 at Green Bay ... paced Valpo with 15 points and handed out four assists against just one turnover in Feb. 9 win over Cleveland State ... finished one point shy of career high, scoring 23 points on 8-of-14 shooting while also grabbing seven rebounds in Feb. 11 win over Youngstown State ... posted 15 points, including three 3-pointers, and five rebounds at Oakland Feb. 17 ... finished with 15 points on 6-of-10 shooting and four rebounds in Feb. 19 win at Detroit Mercy ... tallied eight points, three rebounds and three assists without a turnover in Feb. 21 win over Milwaukee.

**2015-16:** Appeared in 35 games in his first season of action with the Crusaders ... came off the bench as a sixth man for the majority of the season before starting 10 of the year's final 11 games ... averaged 8.9 points and 3.1 rebounds per game, shooting 50% from the floor and 78.6% from the foul line ... ranked third on the team in scoring and finished second with 61 assists ... tallied 25 dunks on the year, second-most on the team ... raised shooting averages within Horizon League-only play to 55.3% from the floor, 37.5% from the 3-point line and 90.9% from the charity stripe ... scored in double figures 17 times ... opened Valpo career by scoring 10 points in 16 minutes, including 6-of-8 from the foul line, in Nov. 13 win over IPFW ... scored 16 points (4-6 FG; 2-3 SPT) two days later in rout of Iona while also grabbing steam-high seven rebounds ... tallied 10 points and four assists at #25 Oregon Nov. 22 ... tied for team-high honors with 15 points in Nov. 24 win at Oregon State, going 6-of-9 from the field, grabbing six rebounds and tallying three steals ... paced Crusaders with 19 points on 7-of-11 shooting Dec. 28 at Belmont ... opened Horizon League play Jan. 2 with 13 points on 5-of-8 shooting in win over UIC ... scored 14 points in Jan. 24 win at Northern Kentucky ... recorded 12 points and season-high five assists, hitting five of his six field goal attempts Feb. 11 versus Northern Kentucky ... scored in double figures in five consecutive games Feb. 19-Mar. 7 ... went 5-of-7 from the floor, including hitting all three of his 3-point attempts, for 14 points in Feb. 21 victory over Detroit ... hit three 3-pointers at Green Bay Feb. 28, including game-winning triple with 2.2 seconds to play, to cap 11-point flor ... went a perfect 5-of-5 from the foul line and grabbed seven rebounds in Horizon League Championship semifinal Mar. 7 versus Green Bay ... handed out five assists to saish the wint there in NIT play: in opening-round win over Texas Southern (Mar. 15) and semifinal win versus BYU (Mar. 29) .

2014-15: Sat out season as a redshirt ... maintained two seasons of eligibility.

Summer of 2014: Key component of the Netherlands' team at Division B of the FIBA U20 European Championship ... averaged 10.9 points and a team-best 6.0 rebounds per game as the Dutch went 5-1 in group play at the tournament ... later received his first call-up to the Dutch senior squad as the team prepared for European Championship qualifiers ... made his senior international debut in a friendly against the Czech Republic in early August, chipping in six points and six rebounds.

International: Has worked his way up through the Netherlands' youth teams over the years ... played for the Oranje at the U16 European Championship in 2009 (10.9 ppg, 6.3 rpg) and 2010 (17.8 ppg, 8.9 rpg) ... moved up to the U18 European Championship squad in 2011 (12.7 ppg, 7.3 rpg) and 2012 (11.5 ppg, 7.4 rpg) ... made his mark playing for the Canarias Basketball Academy, as he was named Tournament MVP at the 2012 U23 Tournament in Tourcoing, France, averaging 14 points per game ... also was tabbed Best Defensive Player at the 2012 Nike European Championship Junior Classification Tournament in Kaunas, Lithuania.

CAREER HIGHS (at Valpo)			2016	-17 SEASON HIGHS
Points	24, UIC (1/22/17)	LSU: Appeared in 47 games over his two seasons with	Points	24, UIC (1/22/17)
Rebounds	10, Trinity Christian (11/12/16)	the Tigers, scoring 74 points and grabbing 64 rebounds scored in double figures twice.	Rebounds	10, Trinity Christian (11/12/16)
Assists	5, seven times (M.R. 1/22/17)	seored in double ingules twice.	Assists	5, four times (M.R. 1/22/17)
Steals	4, Ball St. (11/27/16)		Steals	4, Ball St. (11/27/16)
Blocks	5, vs. BYU (3/29/16)	Hammink father was drafted in the first round (26th	Blocks	2, at Detroit Mercy (2/19/17)
FG Made	8, six times (M.R. 2/11/17)	overall) by the Orlando Magic in the 1993 NBA Draft father played 11 years of professional basketball,	FG Made	8, six times (M.R. 2/11/17)
3PT Made	3, six times (M.R. 2/17/17)	including stints with the Magic and Golden State	3PT Made	3, four times (M.R. 2/17/17)
FT Made	14, Detroit Mercy (1/8/17)	Warriors major is communication.	FT Made	14, Detroit Mercy (1/8/17)



Contact: AARON LEAVITT Aaron.Leavitt@valpo.edu **Office:** 219.464.6953 **Cell:** 219.476.6680 www.valpoathletics.com Valpo Sports Media Relations Athletics-Recreation Center 1009 Union Street Valparaiso IN 46383

# **#14 Jaume Sorolla** Center \* 6'11" \* 240 lbs. \* Freshman Tortosa, Spain Sunrise Christian [Kan.] Academy



**2016-17:** Made his Valpo debut in season-opening win over Southern Utah Nov. 11, scoring two points and grabbing three rebounds ... finished with three points in Nov. 12 win over Trinity Christian ... scored two points in win over Coppin State Nov. 14 ... played a season-high 17 minutes at #4/4 Oregon Nov. 17,

grabbing two rebounds ... knocked down a pair of mid-range jumpers in four-point, three-rebound effort in Nov. 21 win over Alabama ... blocked a shot in each of the first five games of his career ... enjoyed best game of his young career at #6/7 Kentucky Dec. 7, tallying then-season bests of eight points and nine rebounds in 14 minutes off the bench ... seven of his nine rebounds came on the offensive end ... earned first career start Dec. 10 at Missouri State, finishing with six points and three rebounds ... played all 20 minutes in the second half of the win over the Bears ... set new season high with 12 rebounds - five of which came on the offensive end - and matched season best with eight points in win over Indiana State Dec. 17 ... pulled down six rebounds in 33 minutes of action Dec. 22 versus Santa Clara ... missed Dec. 28 game versus Chicago State while traveling back from Spain ... returned to action Dec. 30 at UIC, tallying four points, five rebounds and two blocked shots off the bench ... scored in double figures for the first time in his career and posted his first career double-double Jan. 6 against Oakland ... finished with 11 points (5-11 FG) and 10 rebounds, while also setting a new career best with three blocked shots ... tallied four points and four rebounds Jan. 8 in victory over Detroit Mercy ... broke career high with 12 points in win at Youngstown State Jan. 12, going 6-of-11 from the floor ... also pulled down six boards against the Penguins ... recorded four points and eight rebounds in Jan. 14 win at Cleveland State ... tallied eight points, four rebounds and two assists in Jan. 16 win over Green Bay ... matched career high with 12 points (5-8 FG; 2-2 FT) and grabbed six rebounds in Jan. 22 win over UIC ... went a perfect 4-for-4 from the floor, all in the first half, for eight points in Jan. 29 victory over Northern Kentucky ... hit all three of his field goal attempts, finishing with nine points and three rebounds in Feb. 2 win at Milwaukee ... went 5-of-7 from the floor in 12-point, eight-rebound, three-assist effort in win over Cleveland State Feb. 9 ... totaled eight points, four rebounds and three blocked shots in win over Youngstown State Feb. 11 ... set new career best with 14 points, hitting 5-of-6 from the floor and 4-of-4 from the foul line, Feb. 17 at Oakland ... also grabbed nine rebounds and blocked a pair of shots against the Golden Grizzlies ... tallied seven points and six rebounds in Feb. 19 win at Detroit Mercy.

**Prep:** Spent last year in the United States, playing at Sunrise Christian Academy in Wichita, Kansas ... has represented his native Spain in a number of FIBA competitions, including U16 and U18 European Championships ... most recently, was a member of Spain's gold-medal winning U20 European Championship gold medalist squad in July of 2016, averaging 4.7 points and 2.1 rebounds per game ... was a member of Spain's team at the 2014 U17 World Championships, averaging 7.3 points and 4.6 rebounds per game as the team came in fourth place ... started playing basketball for CB Cantaires ... spent six years playing in the FC Barcelona program.

Personal: Son of Paco Sorolla and Ada Menasanch ... major is international business.

Points	14, at Oakland (2/17/17)
Rebounds	12, Indiana St. (12/17/16)
Assists	3, Cleveland St. (2/9/17)
Steals	2, Youngstown St. (2/11/17)
Blocks	3, three times (M.R. 2/11/17)
FG Made	6, at Youngstown St. (1/12/17)
3PT Made	
FT Made	4, at Oakland (2/17/17)



Contact: AARON LEAVITT Aaron.Leavitt@valpo.edu **Office:** 219.464.6953 **Cell:** 219.476.6680 www.valpoathletics.com Valpo Sports Media Relations Athletics-Recreation Center 1009 Union Street Valparaiso IN 46383

# **#15 Lexus Williams** Guard \* 6'0" \* 165 lbs. \* R-Junior Chicago, III. Marist H.S.



**2016-17:** Made first start since freshman season in season opener versus Southern Utah Nov. 11, scoring eight points ... matched program single-game record in Nov. 12 victory over Trinity Christian with career-high seven steals ... became third player in Valpo history to tally seven steals in a single game ... also scored six points and handed out seven

assists - one off his career best - versus the Trolls ... scored five points Nov. 17 at #4/4 Oregon ... tallied highest scoring output since January of 2014 with 12 points in Crusaders' win over BYU Nov. 23, including a pair of 3-pointers ... also added three rebounds and three assists in the victory over the Cougars ... finished with 14 points, five rebounds and four assists in Nov. 27 win over Ball State ... went 5-for-7 from the floor in the win over the Cardinals ... also tallied six steals in the win over Ball State, just one off his career best ... connected on all four of his field goal attempts from inside the arc, finishing with 12 points, five rebounds and five assists in Dec. 10 win at Missouri State ... played all 20 minutes in the second half against the Bears ... recorded eight points, including a pair of 3-pointers, and two steals in Dec. 17 victory over Indiana State ... went 4-for-5 from the floor for nine points and matched season best with five rebounds Dec. 22 versus Santa Clara ... matched season best with seven assists while committing just one turnover and also tallied three steals in Dec. 28 win over Chicago State ... hit all three of his field goal attempts, finishing with seven points Jan. 6 versus Oakland ... tallied six points, a season-high six rebounds and six assists in Jan. 8 win over Detroit Mercy ... scored six points and three rebounds Jan. 22 in victory over UIC ... went 4-for-5 from the floor for nine points in win over Cleveland State Feb. 9 ... scored 11 points (4-6 FG; 2-3 3PT) in 17 minutes off the bench in win over Youngstown State Feb. 11 ... returned to starting lineup Feb. 19 at Detroit Mercy and scored seven points (3-4 FG) and handed out two assists while not committing a turnover ... dished out three assists without committing a turnover in Feb. 21 win over Milwaukee.

**2015-16:** Returned from injury to play in 16 games during sophomore season of eligibility ... averaged 5.8 minutes/game ... played season-high 34 minutes in win over IU Kokomo Nov. 18, tallying eight points, four assists and four steals ... knocked down pair of 3-pointers versus the Cougars ... scored season-best nine points in 13 minutes versus Trinity Christian Nov. 19, going 3-for-5 from the field while also handing out two assists ... grabbed three rebounds and scored two points at Youngstown State Jan. 18 ... grabbed pair of rebounds in Feb. 16 win at Cleveland State.

2014-15: Missed entire season due to injury ... retains three seasons of eligibility.

**2013-14:** Earned spot on the Horizon League All-Freshman Team for his rookie season ... appeared in all 34 games for the Crusaders, making 23 starts ... averaged 6.5 points and 2.4 assists per game, the latter ranking second on the team ... paced Valpo with 35 steals on the year ... scored in double figures eight times ... debuted with eight points in win over Murray State Nov. 8 ... earned first career start Nov. 23 versus James Madison and scored in double digits for the first time, hitting 5-of-7 from the floor for 12 points to go with season-high four steals ... played 51 minutes in triple-overtime contest against Mercer Nov. 29, scoring 15 points ... earned Horizon League Freshman of the Week honor Dec. 2 for performances against UCF (Nov. 26 - 10 points, four assists), Mercer and Cincinnati Christian (Nov. 30 - 11 points, career-high eight rebounds) ... scored 11 points in back-to-back games to kick off league play Jan. 2 against UIC and Jan. 4 at Oakland ... paced the Crusaders with a season-best 22 points in win at Detroit Jan. 15 ... hit 5-of-7 from the floor and 10-of-12 from the free throw line against the Titans ... followed with 12 points the next game versus Milwaukee Jan. 18 ... earned HL Freshman of the Week accolades for the second time Jan. 20 ... dished out season-high eight assists in win over Green Bay Jan. 29.

**Prep:** A four-year letterwinner for the Redhawks ... earned All-Conference honors as a senior ... led Marist to regional final during his final season after helping program capture the regional championship as a junior ... set program record for assists as a senior ... named SouthtownStar Boys Basketball

CAREER HIGHS
22, at Detroit (1/15/14)
8, Cincinnati Christian (11/30/13)
8, Green Bay (1/29/14)
7, Trinity Christian (11/12/16)
1, seven times (M.R. 2/4/17)
6, Mercer (11/29/13)
3, twice (M.R. 1/4/14)
10, at Detroit (1/15/14)

Player of the Week in November of 2012 after averaging better than 26 points per game in leading Marist to the District 218 tournament title ... played AAU basketball for the D-Rose All-Stars for two years after previously playing with Ferrari.

**Personal:** Lexus is the son of Reggie and Annetta Williams ... major is accounting.

Points	14, Ball St. (11/27/16)
Rebounds	6, Detroit Mercy (1/8/17)
Assists	7, twice (M.R. 12/28/16)
Steals	7, Trinity Christian (11/12/16)
Blocks	1, four times (M.R. 2/4/17)
FG Made	5, twice (M.R. 12/10/16)
<b>BPT Made</b>	2, five times (M.R. 2/11/17)
FT Made	4, vs. BYU (11/23/16)



Contact: AARON LEAVITT Aaron.Leavitt@valpo.edu **Office:** 219.464.6953 **Cell:** 219.476.6680 www.valpoathletics.com Valpo Sports Media Relations Athletics-Recreation Center 1009 Union Street Valparaiso IN 46383

# **#21 Derrik Smits** Center \* 7'2" \* 240 lbs. \* R-Freshman Zionsville, Ind. Zionsville H.S.



**2016-17:** Made his Crusader debut in Nov. 11 win over Southern Utah, playing four minutes and tallying a rebound and a blocked shot ... pulled down two rebounds in 12 minutes of action Nov. 14 in victory over Coppin State ... grabbed two rebounds and blocked a shot Nov. 17 at #4/4 Oregon ... scored nine points in

Nov. 27 victory over Ball State, going 4-of-8 from the floor ... also grabbed three rebounds in 13 minutes of action against the Cardinals ... scored two points in nine minutes in Dec. 10 win at Missouri State ... pulled down three rebounds in nine minutes Dec. 17 in win over Indiana State ... made first career start Dec. 28 against Chicago State, finishing with seven points and three rebounds ... enjoyed best game to date in Crusader uniform in Dec. 30 win at UIC, finishing with 11 points (5-8 FG), six rebounds and a pair of assists ... helped stake Valpo to seven-point halftime lead against the Flames with nine first-half points ... knocked down a pair of baskets Jan. 6 versus Oakland ... hit all three of his field goal attempts in finishing with eight points in Jan. 8 win over Detroit Mercy ... matched career high with six rebounds in Jan. 12 win at Youngstown State ... scored all nine of his points in the second half of win at Cleveland State Jan. 14 while also grabbing five rebounds ... finished with six points, six rebounds and two blocked shots in Jan. 16 win over Green Bay ... went 5-for-7 from the floor for 10 points and set new career best with five assists in Feb. 9 win over Cleveland State ... tied season high with six rebounds in Feb. 11 win over Youngstown State ... went 4-for-5 from the floor for eight points in win at Detroit Mercy Feb. 19.

2015-16: Sat out season due to injury ... awarded medical redshirt and maintained four seasons of eligibility.

**Prep:** Named an Indiana All-Star following his senior year at Zionsville H.S. ... had eight points, five rebounds and three blocks in Indiana's win over Kentucky to clinch two-game series sweep ... averaged 14.9 points, 5.8 rebounds and 2.6 blocks per game as a senior, helping lead Zionsville to 19 wins ... scored 10.6 points per game as a junior ... a two-time All-Conference honoree ... played AAU for Spiece Indy Heat.

**Personal:** Son of Rik and Candice Smits ... father played 12 seasons in the NBA for the Indiana Pacers and was an NBA All-Star in 1998 ... major is communication.

Points	11, at UIC (12/30/16)
Rebounds	6, four times (M.R. 2/11/17)
Assists	5, Cleveland St. (2/9/17)
Steals	1, four times (M.R. 2/9/17)
Blocks	3, UIC (1/22/17)
FG Made	5, twice (M.R. 2/9/17)
3PT Made	
FT Made	3, twice (M.R. 1/14/17)

# Valparaiso University Men's Basketball

Contact: AARON LEAVITT Aaron.Leavitt@valpo.edu **Office:** 219.464.6953 **Cell:** 219.476.6680 www.valpoathletics.com Valpo Sports Media Relations Athletics-Recreation Center 1009 Union Street Valparaiso IN 46383

# **#22 Nick Davidson** Guard \* 6'4" \* 195 lbs. \* Senior Munster, Ind. Andrean H.S.



**2016-17:** Made season debut Nov. 12 in win over Trinity Christian, knocking down a 3-pointer and grabbing a rebound ... saw 11 minutes of action Nov. 14 against Coppin State, scoring two points ... played 16 minutes Dec. 7 at #6/7 Kentucky, knocking down a 3-pointer and tying his career high with three rebounds ... set new career best with six assists

without committing a turnover in 21 minutes of action in Dec. 10 win at Missouri State ... also matched career best with three rebounds in the win over the Bears ... tallied four points, three rebounds and two assists Dec. 17 in victory over Indiana State ... recorded two rebounds and three assists Dec. 22 against Santa Clara ... saw 14 minutes of action in Jan. 13 win at Youngstown State, knocking down a 3-pointer and grabbing two rebounds ... scored season-high five points, including a 3-pointer, in Jan. 22 rout of UIC ... handed out a pair of assists in win over Youngstown State Feb. 11 ... tallied two rebounds and an assist in win at Detroit Mercy Feb. 19 ... earned start on senior night Feb. 21 in win over Milwaukee, playing 10 minutes and scoring four points, grabbing a rebound and dishing out an assist.

**2015-16:** Saw action in 15 games off the bench as a junior for Valpo, averaging 5.1 minutes per game ... played career-high 32 minutes and scored career-best 13 points in win over IU Kokomo Nov. 18 ... went 5-for-6 from the foul line against the Cougars and also handed out four assists ... tallied pair of steals in Nov. 19 victory against Trinity Christian ... scored five points, including a 3-pointer, in eight minutes of action Jan. 18 at Youngstown State ... knocked down 3-pointer in another five-point effort against the Penguins, this time in home win Jan. 30 ... connected on 3-pointer at Madison Square Garden in NIT title game versus George Washington Mar. 31 ... member of fall Horizon League Academic Honor Roll.

**2014-15:** Made 15 appearances for the Crusaders as a sophomore ... earned first career start Dec. 10 against Trinity International ... tallied three points and two steals in win over IU South Bend Nov. 19 ... connected on a pair of 3-pointers against Maine Nov. 23 ... scored four points, handed out two assists and grabbed a pair of rebounds Dec. 10 against Trinity International ... scored career-high eight points in just seven minutes of action in Dec. 29 win at James Madison ... hit both of his 3-point attempts against the Dukes and also was 2-of-2 at the foul line ... scored four points in 11 minutes of action in Horizon League win over UIC Jan. 8 ... member of Horizon League Academic Honor Roll.

**2013-14:** Appeared in 14 games off the bench during his freshman season ... debuted Nov. 10 against North Park with five points and three rebounds ... scored season-best seven points versus Cincinnati Christian Nov. 30, including a perfect 4-of-4 effort from the foul line ... also tallied five assists against CCU ... knocked down 3-pointer at UCF Dec. 22 ... scored four points at Cleveland State Jan. 25.

**Prep:** A four-year letterwinner for the 59ers ... named Player of the Year by both the NWI Times and the Post-Tribune as a senior ... helped squad capture regional title in 2013 ... First Team All-Area in each of his final two seasons ... named an Indiana Junior All-Star following his junior season ... a four-time First Team All-Conference honoree ... helped Andrean earn sectional championships in each of his four seasons ... played AAU basketball for Meanstreets Basketball, along with teammate Jubril Adekoya ... Meanstreets won a number of tournaments, including adidas Invitational and Nike Best of the Midwest Tournament.

Personal: Nick is the son of Greg Davidson and Kathy Korwek ... major is nursing

### CAREER HIGHS

Points	13, IU Kokomo (11/18/15)
Rebounds	3, four times (M.R. 12/17/16)
Assists	6, at Missouri St. (12/10/16)
Steals	2, three times (M.R. 11/19/15)
Blocks	1, at Missouri St. (12/10/16)
FG Made	4, IU Kokomo (11/18/15)
3PT Made	2, twice (M.R. 12/29/14)
FT Made	5, IU Kokomo (11/18/15)

# 2016-17 SEASON HIGHS Points 5, UIC (1/22/17) Rebounds 3, three times (M.R. 12/17/16) Assists 6, at Missouri St. (12/10/16) Steals 1, at Missouri St. (12/10/16) FG Made 2, twice (M.R. 2/21/17)

**3PT Made** 

FT Made

2, twice (M.R. 2/21/17) 1, four times (M.R. 1/22/17) 2, twice (M.R. 1/22/17)

# Valparaiso University Men's Basketball

**Contact: AARON LEAVITT** Aaron.Leavitt@valpo.edu

Office: 219.464.6953 Cell: 219.476.6680 www.valpoathletics.com Valpo Sports Media Relations Athletics-Recreation Center 1009 Union Street Valparaiso IN 46383

# Jubril Adekoya Forward \* 6'7" \* 230 lbs. \* Senior **Tinley Park, III.** Andrew H.S.



2016-17: Matched career high with nine rebounds and also scored six points in season-opening win over Southern Utah Nov. 11 ... scored 13 points and grabbed six rebounds Nov. 12 against Trinity Christian ... finished with four points and four rebounds in Nov. 14 victory over Coppin State ... matched career high against a D-I opponent with 16 points in Nov. 21 win over Alabama ... went 6-of-11 from the field, including 3-of-4 from behind the 3-point line ... followed the next time out with 12 points and eight rebounds Nov. 23

to win Men Who Speak Up Main Event title over BYU ... hit two more 3-pointers against the Cougars ... matched career best with four steals in win over Ball State Nov. 27 ... scored Valpo's first seven points of the game en route to a 13-point, four-rebound effort in win over #21/25 Rhode Island Nov. 29 ... finished with seven points, six rebounds and three steals Dec. 7 at #6/7 Kentucky ... sidelined for remainder of season per NCAA ruling.

2015-16: One of two Crusaders to appear in all 37 games, setting a new program single-season record for games played ... primarily came off the bench to average 18.5 minutes/ game, starting on one occasion ... averaged 6.1 points and 4.1 rebounds per game ... ranked third on the team in rebounding and second in steals (30) ... scored in double figures six times on the season ... recorded eight points and tied for team-high honors with seven rebounds in season-opening win over IPFW Nov. 13 ... started Nov. 18 versus IU Kokomo and scored career-best 20 points to lead the Crusaders, hitting 8-of-10 from the floor while also pulling down eight rebounds ... also grabbed eight rebounds Jan. 10 at Detroit and Feb. 11 against Northern Kentucky ... connected on all four of his field goal attempts in nine-point effort at #25 Oregon Nov. 22 ... went 4-of-5 from the floor and 4-of-4 from the foul line for 12 points in Jan. 18 win at Youngstown State ... in return matchup with the Penguins, poured in 16 points on 6-of-8 shooting Jan. 30 ... hit three of his four 3-point attempts in the home win over YSU, going 3-for-4 from 3-point range for a new career high from behind the arc ... followed with 11-point, six-rebound effort in 19 minutes of action in Feb. 6 win at UIC ... handed out five assists and tallied career-best four steals to go with eight boards in Feb. 11 win over Northern Kentucky ... scored 12 points, including a pair of 3-pointers, and grabbed six boards in Feb. 19 win against Oakland ... posted 11 points, five rebounds and five assists in second-round NIT win over Florida State on Mar. 17 ... member of the Horizon League Academic Honor Roll ... attended the NCAA Student-Athlete Leadership Forum.

2014-15: Appeared in 32 games for Valpo during his sophomore season, starting on four occasions ... named Horizon League Sixth Man of the Year ... averaged 4.7 points and 4.2 rebounds per game ... scored in double figures twice ... led the Crusaders in rebounding three times ... opened season with eight points and six rebounds in Nov. 14 win over East Tennessee State ... grabbed eight rebounds at Missouri Nov. 16 ... went 4-of-5 from the floor in eight-point, six-rebound effort Nov. 19 versus IU South Bend ... scored seven points, pulled down nine boards and handed out four assists without committing a turnover in Horizon League opener Jan. 2 at Oakland ... narrowly missed double-double in Jan. 8 win over UIC, going 4-of-5 from the field and finishing with 10 points and nine rebounds ... set a new career high Jan. 20 at Youngstown State, scoring 14 points on 7-of-8 shooting in just 19 minutes of action ... finished Horizon League play shooting 59.3% from the field ... member of Horizon League Academic Honor Roll ... went on Athletes in Action trip to Poland during summer of 2015.

2013-14: Saw action in all 34 games for the Crusaders as a freshman, starting 24 times ... averaged 5.8 points and 3.4 rebounds per game ... shot 53.7% from the floor on the season ... led Valpo in rebounding on four occasions ... went a perfect 4-for-4 from the floor for 11 points in second career game, Nov. 10 versus North Park - first of seven double-figure efforts on the year ... played 14 second-half minutes in comeback effort Nov. 20 at Evansville, recording four points, three rebounds and season-high six assists ... tallied seven points and eight rebounds in win over Cincinnati Christian Nov. 30 ... followed with 12-point, eight-rebound effort in Dec. 4 win at Ball State, going 5-of-6 from the floor ... narrowly missed double-double at Detroit Jan. 15, recording 11 points and nine rebounds ... scored season-best 13 points Jan. 23 at Youngstown State ... followed two games later with 5-of-6 effort from the field for 12 points in Jan. 29 win over Green Bay ... scored 11 points in return showdown with the Phoenix in Green Bay Feb. 20.

Prep: A four-year letterwinner for the Thunderbolts ... a Third Team All-State honoree as a senior ... two-time All-Area and three-time All-Conference honoree ... finished career as school's all-time leading scorer and rebounder ... also set program records for single-game and single-season rebound totals, as well as mark for most free throws in a game and most field goals in a career ... three-time First Team All-Tournament honoree at Kankakee Holiday Tournament, earning MVP honors in 2012 ... also earned two letters in track and field, setting freshman and sophomore distance records in the discus and shot put ... played AAU basketball for Meanstreets Basketball, along with team-

CAREER	HIGHS
20	III Kokomo

Points	20, IU Kokomo (11/18/15)
Rebounds	9, four times (M.R. 11/11/16)
Assists	6, at Evansville (11/20/13)
Steals	4, three times (M.R. 11/27/16)
Blocks	2, five times (M.R. 11/29/16)
FG Made	8, IU Kokomo (11/18/15)
<b>3PT Made</b>	3, twice (M.R. 11/21/16)
FT Made	5. three times (M.R. 11/12/16)

mate Nick Davidson ... Meanstreets won a number of tournaments, including adidas Invitational and Nike Best of the Midwest Tournament.

Personal: Jubril is the son of Ade and Sade Adekoya ... graduated following his junior season with a bachelor's degree in sports management ... currently working towards a master's degree in sports media.

2010-17	SEASON MICHS
Points	16, vs. Alabama (11/21/16)
Rebounds	9, Southern Utah (11/11/16)
Assists	2, Coppin St. (11/14/16)
Steals	4 Ball St (11/27/16)

2016-17 SEASON HIGHS

Assists	2, Coppin St. (11/14/16)
Steals	4, Ball St. (11/27/16)
Blocks	2, twice (M.R. 11/29/16)
FG Made	6, vs. Alabama (11/21/16)
3PT Made	3, vs. Alabama (11/21/16)
FT Made	5, Trinity Christian (11/12/160

# Valparaiso University Men's Basketball

**Contact: AARON LEAVITT** Aaron.Leavitt@valpo.edu

Office: 219.464.6953 Cell: 219.476.6680 www.valpoathletics.com Valpo Sports Media Relations Athletics-Recreation Center 1009 Union Street Valparaiso IN 46383

# **#23 Alec Peters** Forward \* 6'9" \* 235 lbs. \* Senior Washington, III. Washington H.S.



- Member of Naismith Trophy, Oscar Robertson Trophy and Karl Malone Award mid-season lists

- Third Team Preseason All-American by Blue Ribbon Magazine and NBC Sports

- AP Honorable Mention All-American last season

- Horizon League Preseason Player of the Year

- Declared for 2016 NBA Draft in April and went through draft process before withdrawing in late May

- Attended Nike Skills Academy in Los Angeles July 25-27 and was praised by national media as one of the camp's top performers

2016-17: Opened season with 23 points and eight rebounds in Nov. 11 win over Southern Utah, matching career high for free throws made (13-14) ... scored 30 or more points for the seventh time in his career in Nov. 12 victory over Trinity Christian, finishing with 36 points while also tying career best with 15 rebounds ... recorded 20 points and eight rebounds in win versus Coppin State Nov. 14 ... led Crusaders with 24 points, including a perfect 6-of-6 from the foul line, Nov. 17 at #4/4 Oregon ... moved into solo second place in program history in career scoring in Nov. 21 win over Alabama ... finished victory over Crimson Tide with game-high 24 points (7-12 FG; 3-6 3PT; 7-7 FT) and team-high 10 rebounds ... despite being ill all day leading up to the game, led all players with 26 points and 12 rebounds in win over BYU Nov. 23 ... finished over a pair of BYU players at the basket inside of final 15 seconds to help put away the game ... named MVP of Men Who Speak Up Main Event Heavyweight Division for his efforts against Alabama and BYU ... tallied 23 points and eight rebounds in Nov. 27 win over Ball State ... went 11-of-12 from the foul line against both BYU and Ball State ... led Valpo with 27 points and nine rebounds in Nov. 29 win over #21/25 Rhode Island, going 8-of-17 from the field and 10-of-10 from the foul line ... scored 16 of his points in the second half, including six straight Valpo points on three consecutive possessions following the final media timeout ... led all players with 23 points (9-20 FG; 4-4 FT) at #6/7 Kentucky Dec. 7 while also grabbing eight rebounds ... posted another double-double in Dec. 10 win at Missouri State, finshing with 27 points (9 201 G; 4 4 17) at #07 Reinderly Dec. 7 while das gratobing eight rebounds ... posted atotic double double double in Dec. 10 while at Missouri black, missing with 27 points (10-17 FG; 3-6 3PT; 4-4 FT) and 11 rebounds ... drew foul while shooting 3-pointer with 5.6 seconds remaining against the Bears and hit all three free throws for the winning margin ... scored 12 of his 27 points in the game's final 5:20 ... led all players with 29 points (9-18 FG; 3-6 3PT; 8-9 FT) and 15 rebounds in Dec. 17 win over Indiana State ... matched career high for rebounds against the Sycamores ... posted a double-double in the first half alone (23 points; 10 rebounds) ... recorded 35 points and 13 rebounds Dec. 22, playing all 50 minutes of double-overtime contest against Santa Clara ... scored 24 of his points in the second half to help rally the Crusaders from a nine-point deficit early in the period ... knocked down a season-best six 3-pointers versus the Broncos ... tallied 15 points and a game-high 14 rebounds in Dec. 28 win over Chicago State while also recording a season-best four assists ... cracked 2,000-point career milestone with first basket against the Cougars ... recorded another double-double in Horizon League opening win at UIC Dec. 30, finishing with 18 points and 11 rebounds ... made it six straight double-doubles with 20 points (10-11 FT) and 11 rebounds Jan. 6 versus Oakland ... picked up seventh straight double-double with 17 points and 11 rebounds while also matching season high with four assists in Jan. 8 win over Detroit Mercy ... went 7-of-9 from the floor in the win against the Titans ... assumed sole possession of Valpo's career field goals made record with first made basket Jan. 12 at Youngstown State ... ended win over the Penguins with 17 points and a career-high tying 15 rebounds ... tallied 30 points (9-17 FG; 2-4 3PT; 10-13 FT) and nine rebounds in Jan. 14 win at Cleveland State ... set new career high with 16 rebounds in Jan. 16 win over Green Bay, setting a new Valpo career record with his final rebound ... also scored 20 points and tied season highs with four assists and two steals against the Phoenix ... became Valpo's all-time career scoring leader with his seventh point in Jan. 22 win over UIC, surpassing Bryce Drew ... finished romp of the Flames with 30 points (12-20 FG) and 10 rebounds ... led all players with 25 points, including a 10-of-11 effort at the foul line, and pulled down 14 rebounds in Jan. 27 win over Wright State ... tallied 16 points and 12 rebounds, as well as a season-high three steals, in Jan. 29 win over Northern Kentucky ... connected on a free throw with 15 seconds left in the win over the Norse to become Valpo's career free throws made record holder ... tallied 22 points and seven rebounds in Feb. 2 win at Milwaukee ... went 4-for-5 from the 3-point line and 8-of-8 from the foul line in victory over the Panthers ... finished with 20 points (7-12 FG; 3-6 3PT) and eight rebounds at Green Bay Feb. 4 ... registered 16th double-double of the year with 12 points and 14 rebounds while matching season high with four assists in Feb. 9 win over Cleveland State ... scored 22 points and grabbed seven rebounds in Feb. 11 win over Youngstown State ... finished with 22 points Feb. 17 at Oakland ... moved up to third in Horizon League history in career scoring with 20 points, five rebounds and three assists Feb. 19 in win at Detroit Mercy ... scored 23 points, including four 3-pointers, in Senior Night win over Milwaukee on Feb. 21.

2015-16: Enjoyed one of the most successful seasons by a Crusader in program history ... named an Honorable Mention All-American by the Associated Press, one of 55 honorees nationwide ... just the fifth Valpo player to earn All-American accolades in the last 48 years ... earned NABC First Team All-District 12 and USBWA All-District V accolades, as well as repeating as a First Team All-Horizon League recipient ... averaged team highs of 18.4 points and 8.5 rebounds per game, shooting 50.5% from the floor, 44% from 3-point range and 85% from the foul line ... ranks second in a single season in program history in points scored (679), fifth in rebounds (313), fourth in free throws made (142), fifth in 3-pointers made (91) and seventh in field goals made (223) ... is only the second player in Division I over the last two decades to average at least 18 pointers and eight rebounds per game while hitting at least 80 3-pointers, joining Kevin Durant ... started all 37 games to set a new program record for games played in a single season ... has now started all 105 of Valpo's games through his first three seasons ... one of the nation's most efficient players, ranked fourth in Ken Pomeroy's Offensive Rating metric among 2016-17 SEASON HIGHS

### **CAREER HIGHS**

Points	39, at Detroit (1/10/16)
Rebounds	16, Green Bay (1/16/17)
Assists	5, twice (M.R. 3/22/16)
Steals	4, Ball St. (12/13/14)
Blocks	2, six times (M.R. 1/8/17)
FG Made	14, Trinity Christian (11/12/16)
3PT Made	7, twice (M.R. 12/3/14)
FT Made	13, three times (M.R. 11/11/16)

players who used at least 20% of their team's possessions - his second straight season ranking among the top-10 nationally ... earned 17 Game MVP honors from KenPom.com, tied for seventh-most nationally ... ranked second in the Horizon League in rebounding and free throw percentage, fifth in scoring, 3-point percentage and 3-pointers/game, and seventh in field goal percentage ... scored in double figures 35 times, including 12 efforts with at least 20 points and three games scoring 30 or more points ... led Crusaders in scoring on 25 occasions ... reached double digits in rebounds

Points	36, Trinity Christian (11/12/16)
Rebounds	16, Green Bay (1/16/17)
Assists	4, six times (M.R. 2/9/17)
Steals	3, Northern Kentucky (1/29/17)
Blocks	2, three times (M.R. 1/8/17)
FG Made	14, Trinity Christian (11/12/16)
3PT Made	6, Santa Clara (12/22/16)
FT Made	13, Southern Utah (11/11/16)



**Contact: AARON LEAVITT** Aaron.Leavitt@valpo.edu

Office: 219.464.6953 Cell: 219.476.6680 www.valpoathletics.com Valpo Sports Media Relations Athletics-Recreation Center 1009 Union Street Valparaiso IN 46383

# **#23 Alec Peters**<sup>14 times, posting double-doubles in all 14 games – good for 34th nationally ... paced Valpo on the boards in 22 contests ... opened season with 24-point effort, including 9-of-10 mark from foul line, in Nov. 13 win over IPFW ... reached double figures in</sup>

14 times, posting double-doubles in all 14 games - good for 34th nationally ... paced rebounding for the first time on the season in Nov. 24 win at Oregon State, grabbing 12 boards ... poured in 28 points on 10-of-18 shooting, including five 3-pointers, Nov. 28

at Ball State ... tied program record for most 3-pointers in a game without a miss Dec. 11 in win at Chicago State, going 6-for-6 from behind the 3-point line ... finished win over the Cougars with 26 points, hitting 8-of-11 total from the field ... set new career high with 39 points in Jan. 10 victory at Detroit, tying the seventh-highest single-game scoring output in Valpo history ... earned national acclaim with his performance against the Titans as he went 12-of-20 from the field and 11-of-11 from the foul line - the best free throw shooting performance by a Crusader since 1998 ... also grabbed 14 rebounds in the win, setting a then-career high ... named Horizon League Player of the Week and CollegeInsider.com Lou Henson Award National Player of the Week on Jan. 11 for his efforts against Detroit and two days earlier at Oakland (15 points [6-10 FG], 11 rebounds in nationally-televised victory) ... scored 21 points and grabbed 13 rebounds in league win over Green Bay Jan. 16 ... needed just 14 minutes to score 18 points at Youngstown State Jan. 18, hitting all four of his 3-point attempts ... went 7-of-10 from the floor for 18 points in home win over YSU Jan. 30 ... closed season with perhaps strongest stretch of his career, averaging 23.2 points and 10.1 rebounds per game over Valpo's final 10 games of the year ... shot 6-of-7 from the field for 16 points and also grabbed 14 rebounds in Feb. 19 win over Oakland ... followed with 32 points [7-12 FG; 5-8 3PT; 13-15 FT] and 11 rebounds Feb. 21 in victory over Detroit ... set new career high for free throws made in the win over the Titans ... named National Player of the Week by CBSSports.com Feb. 22 for his performances against Oakland, Detroit and earlier in the week at Cleveland State (15 points, 10 rebounds) as he averaged 21 points and 11.7 rebounds per game on 65.5% shooting in the three wins ... also earned second Horizon League Player of the Week accolate of the year ... continued stellar play the next weekend, posting 23 points – including 5 3-pointers – in overtime win at Milwaukee Feb. 26 ... followed with 25 points and a new career-best 15 rebounds in regular season finale victory at Green Bay Feb. 28 ... earned third league weekly award of the year and was also tabbed American Sports Network National Player of the Week Feb. 29 for his efforts in the previous two wins ... went off for 32 points and 12 rebounds Mar. 7 in semifinal of the Horizon League Championship versus Green Bay ... went 13-of-14 from the foul line against the Phoenix to tie career high for free throws made ... was on receiving end of 80-foot baseball pass late in regulation, laying it in with 0.5 seconds to play to tie game – a play which made SportsCenter's Top 10 Plays on ESPN ... was named to Horizon League All-Tournament Team for second straight year ... opened NIT Mar. 15 against Texas Southern with 28-point performance, and followed it up two days later with 26 points on 9-of-14 shooting in win over Florida State ... dropped 20 points on Saint Mary's Mar. 22 in quarterfinal victory while also handing out career-best five assists ... scored 15 points in both the NIT semifinal win over BYU and title-game loss to George Washington at Madison Square Garden ... grabbed nine rebounds in the semifinal victory and 10 in the title game as well en route to earning All-Tournament Team honors ... also strong in the classroom, named a CoSIDA First Team Academic All-District V honoree for a second straight season ... an Academic All-League selection and member of Horizon League Academic Honor Roll.

2014-15: Started all 34 games for Valpo as a sophomore ... a First Team All-Horizon League honoree and NABC First Team All-District 12 ... named Horizon League Championship tournament MVP ... became first Crusader in program history to score 1,000 points by the end of their sophomore season, cracking the milestone in the NCAA Tournament against Maryland ... led the Crusaders, averaging 16.8 points and 6.7 rebounds per game ... ranked fourth in the league in scoring and sixth in rebounding, the only Horizon League player to rank in the top-six in both categories ... also ranked third in the league in 3-pointers/game (2.4) and 3-point percentage (46.6%), fourth in free throw percentage (82.9%) and ninth in field goal percentage (48.9%) ... closed sophomore year among top-100 in the country in scoring, field goal percentage, free throw percentage and 3-pointers/game ... finished season ninth in the nation in Ken Pomeroy's Offensive Rating metric (124.7) among players who used at least 20% of their team's possessions ... scored in double figures on 28 occasions, including 11 games of at least 20 points ... posted six points-rebounds double-doubles on the year ... led Valpo in scoring in 20 games and in rebounding 17 times ... opened season with 27-point effort to lead Valpo to win in season opener Nov. 14 against East Tennessee State ... scored 50 points over Valpo's two wins at the Central Michigan Tournament, earning All-Tournament Team honors ... shot 69.2% (18-of-26) from the floor in the two games at CMU ... closed tournament with career-high 31-point effort in just 21 minutes of action against Maine Nov. 23 ... scored 22 of his points against Maine in the first half, helping stake Valpo to 25-point halftime lead ... named Horizon League Player of the Week Nov. 24 ... named Tournament MVP the next weekend at the Challenge in Music City, averaging 18.7 ppg and 5.7 rpg over three Valpo wins and hitting 58.8% of his 3-point attempts ... went for 26 points and eight rebounds in rout of Murray State Nov. 29 ... scored 20 points the next day in win over Portland ... knocked down career-high seven 3-pointers (7-of-8) in Dec. 3 win at Eastern Kentucky ... posted first double-double of year (23 points, 10 rebounds) in win over Ball State Dec. 13 ... scored 23 points in second half for come-from-behind win at IPFW Dec. 20 ... scored 29 points in just 21 minutes the next day in win over Goshen ... named Horizon League Player of the Week Dec. 22 ... posted 10 rebounds in back-to-back games Dec. 29 at James Madison and Jan. 2 at Oakland ... finished with 24 points, including a 5-of-7 effort from 3-point range, in win Jan. 10 against Cleveland State ... kicked off stretch of 10 consecutive double-figure scoring games Jan. 26 with 24 points (10-of-14 FG) in 24 minutes in win over Milwaukee ... posted four double-doubles in a six-game stretch Feb. 4-25 ... closed regular season with 15 points on just six field goal attempts (5-of-6) in title-clinching win at Cleveland State Feb. 27, including clutch four-point play late ... scored 22 points in Horizon League semifinal win over CSU Mar. 7 ... led Valpo with 18 points in NCAA Tournament Mar. 20 against Maryland, hitting the 1,000 career point milestone with 7:35 to play ... named a CoSIDA Academic All-District V First Team honoree ... named to Academic All-Horizon League team ... member of Horizon League Academic Honor Roll.

2013-14: Appeared in all 34 of the Crusaders' games as a freshman ... named to Horizon League All-Freshman Team ... four-time league Freshman of the Week ... averaged 12.7 points and 4.8 rebounds per game on the season ... highest-scoring Valpo freshman since Lubos Barton in 1998-99 ... posted most rebounds by a Crusader freshman since Raitis Grafs in 1999-2000 ... led Crusaders in scoring 12 times and in rebounding on nine occasions ... finished season 10th in the league in field goal percentage (.490), 3-point percentage (.383) and 3-pointers/game (1.7) ... also ranked among league's top-15 in scoring and free throw percentage (.773) ... debuted with 12 points and eight rebounds in win over Murray State Nov. 8 ... earned first league Freshman of the Week award Nov. 11 ... registered a double-double at Ohio Nov. 17 with 16 points and a season-high 13 rebounds ... followed by scoring 30 points at Evansville Nov. 20 ... hit 10-of-15 from the floor, including seven 3-pointers, against the Purple Aces ... 30 points matched the most by a Valpo freshman since Grafs in January of 2000 ... followed with a 15-point effort versus James Madison next time out ... picked up HL Freshman of the Week honors Nov. 25 ... narrowly missed double-double with 22 points and nine rebounds in triple-OT outing against Mercer Nov. 29 ... tallied second 30-point effort of the season Dec. 14 in win over Loyola Marymount, going 9-16 from the field (4-7 3PT) and 8-of-9 from the foul line ... became just the fifth Crusader in the past two decades to score 30+ points at least twice in a career ... awarded league Player of the Week honor from College Sports Madness and earned third HL Freshman of the Week accolade Dec. 16 ... closed season strong, scoring in double figures in eight of the Crusaders' last ten games and leading Valpo in scoring eight times ... opened stretch with 16-point effort against Detroit Feb. 7 ... poured in 22 points, including five 3-pointers, in win over Youngstown State Feb. 22 ... received final HL Freshman of the Week accolade Feb. 24 ... stood out in opening round of Horizon League Championship in the Crusaders' win over UIC Mar. 4 ... missed just one shot from the floor, going 10-of-11, while also going 7-of-10 from the foul line for 29 points, just one shy of his season high ... set new HL Championship record for field goal percentage in a game (.909) ... also paced the Crusaders versus the Flames with eight rebounds ... followed with 18 points in second-round action against Milwaukee Mar. 7 ... went a perfect 13-of-13 from inside the 3-point line in the Crusaders' two HL Championship games ... led the Crusaders in their CIT game against Columbia Mar. 18 with 14 points.

Prep: A four-year letterwinner for the Panthers ... finished fifth in Illinois Mr. Basketball voting as a senior ... led Washington to 28 wins and a spot in the regional finals in his final season ... a First Team All-State selection in each of his final two seasons ... also twice earned First Team All-Conference honors ... team led squad to title at State Farm Tournament of Champions as a senior, earning tournament MVP honors ... played AAU basketball for Peoria Irish ... also earned two letters in football.

Personal: Alec is the son of Jeff and Carrie Peters ... earned bachelor's degree in sports management in 2016 ... currently working towards master's degree in sports administration.

# Valparaiso University Men's Basketball

Contact: AARON LEAVITT Aaron.Leavitt@valpo.edu **Office:** 219.464.6953 **Cell:** 219.476.6680 www.valpoathletics.com Valpo Sports Media Relations Athletics-Recreation Center 1009 Union Street Valparaiso IN 46383

# **#30 Chandler Levingston Simon** Forward \* 6'7" \* 230 lbs. \* R-Junior Vernon Hills, III. \* Stevenson [UMKC]

**2016-17:** Made season debut in Nov. 14 win over Coppin State ... scored first basket of season in final minute of Jan. 12 win at Youngstown State ... scored two points and grabbed a rebound in Jan. 16 win over Green Bay ... credited with steal Feb. 2 at Milwaukee ... recorded a rebound Feb. 19 in win at Detroit Mercy.

**2015-16:** Saw action in 12 games in his first season of competition with the Crusaders ... debuted Nov. 18 versus IU Kokomo, playing 11 minutes and finishing with four points and four rebounds ... played 12 minutes the next night against Trinity Christian, posting two points, four rebounds and an assist ... grabbed a rebound Dec. 19 versus Missouri State and Jan. 18 at Youngstown State ... knocked down lone field goal attempt in Jan. 28 win over Cleveland State ... tallied two rebounds and an assist Jan. 30 against Youngstown State.

2014-15: Sat out season due to NCAA transfer regulations ... retained three seasons of eligibility.

2013-14 (UMKC): Appeared in eight games in his freshman season with the Kangaroos.

Prep: Spent one season prior to his collegiate career at St. John's [Wis.] Military Academy, serving as team captain ... a two-year letterwinner for the Patriots ... helped Stevenson to a regional title in 2010 ... played AAU for First Class (2011), helping team to Sweet 16 at nationals, and Indiana Dawgs (2012).

Personal: Chandler is the son of Cliff Levingston and Denice Simon ... Cliff played 11 seasons in the NBA and won a pair of NBA championships in the early 1990's with the Chicago Bulls ... older siblings David and Kelsey both played Division I basketball as well ... major is business.

# **#33 John Kiser** Guard/Forward \* 6'5" \* 205 lbs. \* Freshman Noblesville, Ind. \* Noblesville

**2016-17:** Made Valpo debut in Nov. 12 win over Trinity Christian ... grabbed two rebounds Nov. 14 in victory over Coppin State ... tallied a rebound and an assist Dec. 10 in win at Missouri State ... played 14 minutes against Chicago State Dec. 28, going 4-for-4 from the field for eight points and three rebounds ... saw career-high 15 minutes of action in Jan. 12 win at Youngstown State, setting new career best with five rebounds while scoring four points and handing out two assists ... tallied an assist in four minutes of play in Jan. 14 win at Cleveland State ... recorded dunk in Jan. 16 win over Green Bay ... tallied three rebounds, two assists, a steal and one point scored in Jan. 22 win over UIC ... posted two rebounds and two assists in Jan. 27 win over Wright State ... recorded two points, two rebounds, an assist and a blocked shot in Jan. 29 win versus Northern Kentucky ... finished with three points, five rebounds and two steals Feb. 4 at Green Bay ... registered two points and three rebounds in Feb. 9 win over Cleveland State ... grabbed four rebounds and scored two points Feb. 19 at Detroit Mercy ... knocked down first career 3-pointer Feb. 21 in win over Milwaukee.

Prep: Averaged 21.2 points per game as a senior for the Millers, helping lead the team to a 14-9 record ... also averaged 6.9 rebounds and 3.3 assists per game ... played in the Hoosier Reunion Classic All-Star Game ... named an Indiana Junior All-Star following his junior season.

Personal: Son of Brian and Christina Kiser ... major is mechanical engineering.

# **#5 Jason Karys** Guard \* 6'1" \* 175 lbs. \* Senior Newton, Mass. \* Newton South

2016-17: Made regular season debut in Nov. 14 win over Coppin State, handing out an assist ... pulled down a rebound Dec. 17 in win over Indiana State ... connected on first career regular season basket with a triple in waning seconds of Dec. 28 victory over Chicago State ... connected on pair of free throws Jan. 22 in win over UIC ... registered a steal in Feb. 19 win at Detroit Mercy ... hit free throw in senior night victory over Milwaukee Feb. 21.

Valpo: Team manager for his first three seasons at Valpo ... awarded a roster spot for his senior year by head coach Matt Lottich.

Prep: A two-year letterwinner for the Lions ... team captain senior year ... recipient of Reggie Stewart Award for character.

Personal: Son of Peter and Mimi Karys ... major is sports management.











# 2016-17 Crusader

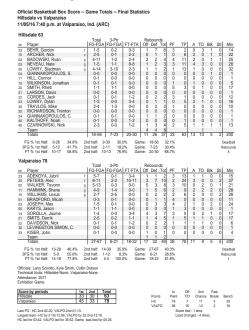
# **Men's Basketball Game Notes**

Contact: AARON LEAVITT Aaron.Leavitt@valpo.edu

Office: 219.464.6953 Cell: 219.476.6680 www.valpoathletics.com

Valpo Sports Media Relations Athletics-Recreation Center 1009 Union Street Valparaiso IN 46383

### **Exhibition Game** Saturday, Nov. 5, 2016 Valpo 78, Hillsdale 63



### Game #3 Monday, Nov. 14, 2016 Valpo 78, Coppin State 58

Official Basketball Box Score – Game Totals -- Final Statistics Coppin State vs Valparaiso 11/14/16 7:02 p.m. at Valparaiso, Ind. (ARC)

Coppin State 58 • 0-2 
 A
 TO
 Bik
 Sil
 Min

 1
 1
 0
 0
 14

 0
 0
 0
 0
 29

 0
 2
 0
 0
 29

 2
 5
 0
 0
 27

 4
 3
 0
 0
 26

 1
 1
 0
 1
 14

 0
 1
 0
 0
 14

 #\*\*
 Player

 15
 SIMPSON,Blake

 25
 HARRS,Terry

 05
 TREADWELL,Josh

 25
 SHIVERS,Keith

 25
 GRIPPER,Joseph

 02
 DAVENPORT,Juwan

 04
 THOMAS.Trc'
 FG-FGA FT-FTA Off Def Tot PF TP FG-FG 0-3 6-16 3-9 0-4 1-7 1-1 0-1 0-1 2-7 0-0 0-2 2-5 0-3 0-1 0-0 0-0 0-0 0-0 0-4 1-3 0-2 0-0 3-3 3-3 1-2 8-10 2-4 1 2 3 THOMAS,Tre' HICKS,Izais CLAYTON,Deju 4 14 24 12 7 0-0 0-0 2-2 1 1 4-6 0-2 BROWNLEE,Lucian MURINDA,Mufaro 0-0 0 0 0 2 200 3.20 
 FG % 1st Half
 7-26
 26.9%
 2nd half
 10-31
 32.3%
 Game:
 17.57
 29.8%

 SFG % 1st Half
 1-10
 10.0%
 2nd half
 2-10
 20.0%
 Game:
 3-2.31
 15.0%

 FT % 1st Half
 1-10
 10.0%
 2nd half
 2-10
 20.0%
 Game:
 3-2.31
 15.0%


 FT % 1st Half
 1-10
 10.0%
 2nd half
 8-17
 27.9%
 Game:
 21-26
 80.8%
 Deadball Rebounds Valparaiso 78 • 3-0 Player ADEKOYA, Jubril PETERS, Alec JOSEPH, Max HAMMINK, Shane Min 27 32 35 34 18 18 2-4 7-20 6-7 8-11 0-2 3-9 0-0 1-2 0-1 1-4 0-1 0-1 2 4 3 20 2 15 4 23 2 0 0-1 1-6 1-2 1-3 0-1 2-7 0-0 0-0 0-1 0-2 0-0 0-1 0-1 5-5 2-2 6-7 0-0 4-4 0-0 0-0 0-0 0-2 0-0 0-0 0-0 0-0 0-0 2 0 2 2 3 WILLIAMS, Lexus BRADFORD, Micah 0 2 2 0 5 5 0 0 0 1 0 1 KARYS, Jason SOROLLA, Jaume SMITS, Derrik DAVIDSON, Niek 8 12 11 0 0 0 0 0 0 1 1 2 KISER, John 200 28-62 5-24 
 FG % 1sr Half
 15-28
 53.6%
 2nd half
 13-34
 38.2%
 Game:
 28-62
 45.2%


 3FG % 1sr Half
 4-14
 28.8%
 2nd half
 1-10
 10.0%
 Game:
 5-24
 20.8%

 FT % 1sr Half
 8-12
 66.7%
 2nd half
 9-9
 100.0%
 Game:
 17-21
 81.0%
 In Off 2nd Fast Points Paint T/O Chance Break Bench COPPIN 18 5 6 10 21 VALPO 34 11 10 6 16 28 30 58 42 36 78 G - COPPIN 2nd-00:00, VALPO 2nd-00:58. et lead - COPPIN None, VALPO by 26 2nd-00:58. 7IN led for 00:00. VALPO led for 39:36. Game was Score tied - 0 times. Lead characel - 0 times

### Game #1 Friday, Nov. 11, 2016 Valpo 79, Southern Utah 65

# Official Basketball Box Score -- Game Totals -- Final Statistics Southern Utah vs Valparaiso 11/11/16 7:02 p.m. at Valparaiso, Ind. (ARC)





 
 Ist
 2nd
 Total

 28
 37
 65

 40
 39
 79
 outhern Utah Last FG - SUU 2nd-00:57, VALPO 2nd-01:10. Largest lead - SUU by 7 1st-1528, VALPO by 17 2nd-01:10. SUU led for 05:03. VALPO led for 31:18. Game was tied for 0

# Game #4 Thursday, Nov. 17, 2016 #4/4 Oregon 76, Valpo 54

In Off 2nd Fast Paint T/O Chance Break Bench 16 6 8 3 0 34 13 15 4 22

Score tied - 4 times. Lead charged - 3 times.

Score tied - 2 times. Lead changed - 6 time

Points SUU VALPO

Official Basketball Box Score -- Game Totals -- Final Statistics Valparaiso vs Oregon 11-17-16 6:02 PM at Matthhew Knight Arena, Eugene, Ore araieo 54 **:** 3.1

Oregon 76 • 2-1

Last FG - VALPO 2nd-00.21, ORE 2nd-01.02. Largest lead - VALPO by 4 1st-13:43, ORE by 25 2nd-01.02.

			Total	3-Ptr		Ro	boun	±s							
au	Player		FG-FGA	FG-FGA	FT-FTA	Off	Def	Tot	PF	TP	Α	TO	$B\mathbb{R}$	Stl	Min
23	ADEKOYA, Jubril	f	0-1	0-0	2-2	2	1	3	5	2	1	2	0	1	22
25	PETERS, Alec	f	8-18	2-8	6-6	1	2	3	2	24	1	2	0	1	37
02	WALKER, Tevonn	g	4-13	0-3	4-4	4	2	6	3	12	1	2	0	- 0	- 34
11	HAMMINK, Shane	g	3-14	0-4	2-2	2	2	- 4	3	8	0	1	0	2	32
15	WILLIAMS, Lexus	g	2-6	1-4	0-0	1	1	2	3	5	1	1	0	1	24
10	BRADFORD, Micah		1-1	1-1	0-0	0	0	- 0	0	3	0	0	0	0	6
13	JOSEPH, Max		0-2	0-1	0-0	- 0	3	3	2	0	1	1	1	1	23
4	SOROLLA, Jaume		0-0	0-0	0-0	0	2	2	2	0	0	1	1	0	17
21	SMITS, Derrik		0-1	0-0	0-0	- 0	2	2	2	0	0	1	1	- 0	- 4
22	DAVIDSON, Nick		0-0	0-0	0-0	0	0	- 0	0	0	0	0	0	0	1
	Team					2	- 0	2							
	Totals		18-56	4-21	14-14	12	15	27	22	54	5	11	3	6	200
	FG % 1st Half: 11-26	42.3% 2	nd half: 7	-30 23	3% G:	me:	18-56	1	2.1%					1	Deadba
	3FG % 1st Half: 2-8					inc:	4-21		9.0%					В	tebound 1.2
				-13 15. 3-8 100.			4-21 14-14		9.0%						в

FT % Ite Half. 8-10 \$10.0% 2nd half. 7-0 77.2% Game: 15-19 78.9% <sup>1</sup> Offeide Geogrey None, Tomery Nane, Daryl Gelins Technic fields Viguaries-None: Organs None.																
$ \begin{array}{c c c c c c c c c c c c c c c c c c c $				Total	3-Ptr		Rc	bound	s .							
$ \begin{array}{c c c c c c c c c c c c c c c c c c c $	aυ	Player		FG-FGA	FG-FGA	FT-FTA	Off	Def	Tot	PF	TP	Α	TO	Bk	Stl	Min
$ a \; \underset{\begin{tabular}{ c c c c c c c c c c c c c c c c c c c$	01	Bell, Jordan	f	7-13	1-3	0-0	4	3	7	4	15	1	2	3	0	22
	25	Boucher, Chris	f	9-12	3-5	4-4	4	5	9	3	25	1	2	3	1	31
11         Entire Alphan         2         2.5         1.4         0.0         0         4         3         5         2         0         0         23           10         Pradicule Approximation         0.0         0.0         0	(12	Benson, Casey	g	1-4	0-2	3-4	1	0	1	0	5	1	2	0	0	27
$\begin{tabular}{ c c c c c c c c c c c c c c c c c c c$	(6	Dorsey, Tyler	g	2-9	1-4	3-5	0	3	3	0	8	3	0	0	- 1	27
IN Norbek/Charlie         0.0         0.0         0.0         0.0         1         3         1         0 <td>31</td> <td>Ennis, Dylan</td> <td>g</td> <td>2-5</td> <td>1-4</td> <td>0-0</td> <td>- 0</td> <td>4</td> <td>- 4</td> <td>3</td> <td>5</td> <td>2</td> <td>0</td> <td>0</td> <td>- 0</td> <td>23</td>	31	Ennis, Dylan	g	2-5	1-4	0-0	- 0	4	- 4	3	5	2	0	0	- 0	23
$ \begin{array}{ c c c c c c c c c c c c c c c c c c c$	03	Pritchard, Payton		2-5	1-3	4-4	- 0	2	2	1	9	5	2	0	0	28
$\begin{tabular}{ c c c c c c c c c c c c c c c c c c c$	10	Noebel, Charlie		0-0	0-0	0-0	- 0	0	- 0	0	- 0	0	0	0	0	1
Softing Remain         0.1         0.0         0.0         0         1         0	11	Smith, Keith		2-2	0-0	0-0	0	2	2	2	4	3	1	0	0	15
Team         4         3         7         6         16         12         2         200           Totals         27.56         7.21         15.19         15         25         40         15         76         16         12         2         20           RC5 In Hild:         5.29         4.30         15         25         4.60         15         76         16         12         2         20           RC5 In Hild:         5.23         4.70         2.228         Gene:         7.21         33.35         Relowal         <	35	Bigby-Williams, Kave		2-5	0-0	1-2	2	3	5	1	5	0	3	0	0	24
Totals         27.56         7.21         15.19         15         25         40         15         76         16         12         6         200           RG is triff if 22.29         44.49         2ahlikë         15.27         55.66         Game: 25.56         82%         Deadual           RG is triff if 22.24         24.75         2ahlikë         29         22%         Game: 7.21         33%         Behadual           FV's ter Half         84.70         80.95         2ahlikë         79         7.8%         Game: 7.21         33%         Behadual           FV's ter Half         84.70         80.95         2ahlikë         79         7.8%         Game: 15.19         78.9%         1           Diffack Group Nixon, Tomm, Nixon, Domp, Game, Store,         54.97         78.9%         1         1	41	Sorkin, Roman		0-1	0-0	0-0	0	0	- 0	1	0	0	0	0	0	2
FG <sup>+</sup> S tot Half         12.29         41.4%         2nd Jall         15.57         55.6%         Gene:         27.56         48.2%         Doubhal           NG <sup>+</sup> S tot Half         51.21         41.7%         2nd Jall         2.9         22.8%         Gene:         7.21         31.3%         Rebound           P <sup>+</sup> S <sup>+</sup> S tot Half         80.0%         2nd Jall         7.9         7.8%         6         6         6         7.7%         1           Officie Corpory Naux, Tomy Naux, Dong Organization         And Deficient         7.7%         6         6         5         7.7%         1		Team					4	3	7							
HCG: Nr tol Half         5.12         41.7%         Zod half         2.9         2.22%         Game:         7.21         33.3%         Rebond           FT% for Half         8.410         80.0%         Zod half         7.9         77.8%         Game:         15.19         76.9%         1           Officials Gauge Viprose, None, Orego None.         2.0         Game:         7.1.9%         76.9%         1		Totals		27-56	7-21	15-19	15	25	40	15	76	16	12	6	2	200
PT % tot Half. 8-10 800% 2ad half. 7-9 77.8% Game: 15-19 78.9% <sup>1</sup> Dificials Grogery None, Tommy Nanez, Dard Gelman Finizhia Glavi Vapuns-None: Oregones None.																
Officials Gregory Naxon, Tommy Namez, Daryl Gelinas Technical Boals: Vaparaiso-None. Orogon-None.																Rebounds
Technical fouls: Valparaiso-None. Oregon-None.		FT % 1st Half: 8-10 80	0% 1	and half:	7-9 77.	8% Ga	inc:	15-19	- 0	8.9%						
		FG % 1st Half: 12-29 41 3FG % 1st Half: 5-12 41 FT % 1st Half: 8-10 80	7% 1 0% 1	2nd half: 1 2nd half: 2 2nd half: Gelinas	5-27 55. 2-9 22	6% Ga 2% Ga	me: me:	27-56 7-21	4 3	8.2% (3.3%	/6	16	12		0	
	Tech															
	Tech Atter	nical fouls: Valparaiso-None. Ore adance: 7509	zon-None		otal											
Score by periods         1st         2nd         Total           Valparaiso         30         24         54         Points         Paint         T/O         Clarget         Brack         Brack           Valparaiso         30         24         54         Valparaiso         Valparaiso         10         2         3	Tech Atter Scot	nical fouls: Valparaiso-None. Ore idance: 7509 re by periods	zon-None	2nd T						Paint	Т/(		hance	Bro	sk	

# **Game #2** Saturday, Nov. 12, 2016 Valpo 89, Trinity Christian 75



### Game #5 Monday, Nov. 21, 2016 Valpo 68, Alabama 60

Official Basketball Box Score -- Game Totals -- Final Statistics Valparaiso vs Alabama 11-21-16 9:00 PM at MGM Grand Garden Arena (Las Vegas, NV)

Valparaiso 68 • 4-1

*	paratiso oo 4-1			Total	3-Ptr			boun								
	11				5-Ptr FG-FGA			Doun		PF	TP	Δ	то	Bk	Stl	Min
	Player		-								7					
2	WALKER, Tevonn		٠	2.6	0-2	3-3	0	4	4	2		1	2	0	2	34
11	HAMMINK, Shane		٠	4-11	0-3	2-4	2	- 4	6		10			0	0	38
15	WILLIAMS, Lexus		٠	1-3	1-3	0-0	- 0	0	0	2	3	2	0	0	1	27
23	ADEKOYA, Jubril		٠	6-11	3-4	1-2	1	2	3	5	16	1	2	- 0	1	32
25	PETERS, Alec		٠	7-12	3-6	7-7	1	9	10	3	24	1	1	0	0	33
н.	BRADFORD, Micah			0-2	0-0	0-0	- 0	- 0	0	0	0	- 0	1	- 0	1	3
18	JOSEPH, Max			1-1	0-0	2-3	- 0	2	2	0	- 4	2	1	- 0	- 0	18
14	SOROLLA, Jaume			2-3	0-0	0-2	1	2	3	3	- 4	- 0	2	1	0	13
21	SMITS, Derrik			0-0	0-0	0-0	- 0	0	0	2	0	0	3	- 0	0	2
33	KISER, John			0-0	0-0	0-0	- 0	- 0	0	0	0	- 0	- 0	- 0	0	0+
	Team						- 3	1	- 4				2			
	Totals			23-49	7-18	15-21	- 8	24	32	19	68	8	17	1	5	200
	FG % 1st Half: 12-25	48.0%	2	nd half: 1	1-24 45.	8% G:	ime:	23-49		6.9%						Deadball
		40.0%					ume:	7-18		\$8.9%					1	Rebounds
	FT % 1st Half: 6-10	60.0%	2	nd half: 5	-11 81.	8% G:	ume:	15-21		1.4%						2
	bama 60 • 2-2															
-114	Dania 00 - 2-2			Total	3-Ptr		p.	boun								
	Player		-		FG-FGA			Def			TP	A	TO	Blk	Stl	Min
11	Norris, Riley		٠	3-6	2-4	2-2	3	2	5	3	10	1	1	0	0	28
13	Collins, Corban		٠	3-8	2-4	2-2	1	1	2	1	10	- 4	1	0	1	28
50	Taylor, Jimmie		٠	3-6	0-0	0-2	2	0	2	2	6	0	0	2	0	14
2	Ingram, Dazon		٠	3-4	0-0	2-2	1	2	3	2	8	5	3	- 0	0	23
21	Olaniyan, Bola		٠	0-0	0-0	0-0	- 0	0	0	2	0	0	2	0	1	6
0	King, Nick			3-6	1-4	0-0	1	- 4	5	2	7	- 0	2	- 0	0	13
15	Johnson Jr, Avery			1-3	0-1	0-1	- 0	0	0	2	2	1	- 0	0	- 0	15
11	Hale, Shannon			0-2	0-2	0-0	- 0	1	1	2	0	- 0	2	- 0	0	13
22	Davis, Ar'Mond			0-8	0-5	0-0	- 0	1	1	0	- 0	0	- 0	0	1	14
25	Key, Braxton			3-6	1-1	1-2	- 0	2	2	1	8	2	- 0	1	- 0	23
35	Hall, Donta			4-7	0-0	1-2	- 3	9	12	3	9	0	2	2	1	23
	Team						2	- 0	2	1			1			
	Totals			23-56	6-21	8-13	13	22	35	21	60	13	14	5	- 4	200
	FG % 1st Half: 14-28	50.0%		ad half - S	128 32	1% G	ime:	22.56		111%						Deadball
		20.0%					ume:	6-21		28.6%					1	Rebounds
	FT% 1st Half: 1-3	33.3%	2	nd half: 7	-10 70.	0% Gi	ime:	8-13		51.5%						1
×.	ials: Rick Crawford, Zelton Ste	d Bernel														
	nical fouls: Valoaraiso-None, A															
Atter	idance: 2107															
Men	Who Speak Up Main Event - I	leavyweigł	u S	emifinal 2												
Sec	e by periods	Ist	1	2nd T	otal					In	O	er.	2nd	Б		
	araiso	34			68			Point	*	Paint	T/		Chance	Be	rak	Bench
Alah		31	+		60			VAL	PO	20	24		7			8
		51	-	~/				UA		34	17		7			26
	G - VALPO 2nd-00:01, UA 2nd-0									Se	ore tied	- 5 tin	105.			
	st lead - VALPO by 10 2nd-02:51,									L	ad char	iged - 6	5 times			
VAL	O led for 34:14. UA led for 02:59.	Game was	tio	d for 02:47.												



Official Backethall Box Score -- Game Totale -- Final Statistic

# 2016-17 Crusader

# **Men's Basketball Game Notes**

Contact: AARON LEAVITT Aaron.Leavitt@valpo.edu

Office: 219.464.6953 Cell: 219.476.6680 www.valpoathletics.com

Valpo Sports Media Relations Athletics-Recreation Center 1009 Union Street Valparaiso IN 46383

# Game #6 Wednesday, Nov. 23, 2016 Valpo 92, BYU 89

Val	paraiso 92 • 5-1															
				Total	3-Ptr			bound								
44	Player			FG-FGA	FG-FGA	FT-FTA	Off	Def	Tot	PF	TP	A	TO	Blk	Stl	Μ
02	WALKER, Tevonn			4-9	3-6	2-2	1	- 4	5	4	13	1	3	- 0	1	- 3
11	HAMMINK, Shane			8-13	0-2	7.9	0	2	2	2	23	3	3	0	1	1
15	WILLIAMS, Lexus		٠	3-7	2-5	4-5	1	2	3	2	12	3	- 0	0	- 0	1
23	ADEKOYA, Jubril			5-9	2-4	0-0	0	8	8	4	12	1	2	0	0	1
25	PETERS, Alec			7-19	1-4	11-12	3	9	12	4	26	1	- 4	0	3	1
01	BRADFORD, Micah			0-0	0-0	0-0	0	0	0	0	0	0	0	0	0	
03	JOSEPH, Max			1-6	1-2	3-6	5	3	8	4	6	5	2	2	0	- 3
14	SOROLLA, Jaume			0-0	0-0	0-0	0	0	- 0	3	0	0	1	0	0	
21	SMITS, Derrik			0-1	0-0	0-0	0	0	0	0	0	0	0	0	0	
	Team						3	1	-4							
	Totals			28-64	9-23	27-34	13	29	42	23	92	14	15	2	5	2
	DO 10 10 10 10 10 10 10															
	FG % 1st Half: 15-33 3FG % 1st Half: 4-11	45.5%					ime:	28-64 9.23		3.8%						Dead Rebox
	FT% 1st Half: 10-12	83.3%					ime:			9.4%						4
)4 )5	Player EMERY, Nick ROSE, L.J. MIKA, Eric		•	FG-FGA 5-16 0-6 3-7	4-8 0-2 0-1	4-5 2-2 7-8	1 0 1	Def 3 7 2	4 7 3	PF 4 3 4	TP 18 2 13	A 3 6 1	TO 2 1 2	Blk 0 1	Stl 3 0	
04 05 12 21 30 03	EMERY, Nick ROSE, I.J. MIKA, Eric DAVIS, Kyle HAWS, TJ BRYANT, Elijah		•	5-16 0-6	4-8 0-2	4-5 2-2	1	3 7	4	4	18	3	2	1	3 0	
04 05 12 21 30 03 15	EMERY, Nick ROSE, L.J. MIKA, Eric DAVIS, Kyle HAWS, TJ			5-16 0-6 3-7 3-5 6-10 1-4	4-8 0-2 0-1 0-0 3-5 0-3	4-5 2-2 7-8 3-3 0-0 5-6	1 0 1 0 0 0	3 7 2 3 2 1	4 7 3 3 2 1	4 3 4 3 3 3	18 2 13 9 15 7	3 6 1 2 0 1	2 1 2 4 1 3	1 0 1 1 0 0	3 0 0 0 0 1	
04 05 12 21 30 03 15 23	EMERY, Nick ROSE, I.J. MIKA, Eric DAVIS, Kyle HAWS, TJ BRYANT, Elijah DASTRUP, Payton			5-16 0-6 3-7 3-5 6-10 1-4 2-4	4-8 0-2 0-1 0-0 3-5 0-3 0-0	4-5 2-2 7-8 3-3 0-0 5-6 0-0	1 0 1 0 0 0 2	3 7 2 3 2 1 1	4 7 3 2 1 3	4 3 4 3 3 3 1	18 2 13 9 15 7 4	3 6 1 2 0 1 0	2 1 2 4 1 3 0	1 0 1 0 0 0 0	3 0 0 0 0 1 0	
04 05 12 21 30 03 15 23 24	EMERY, Nick ROSE, L.J. MIKA, Erie DAVIS, Kyle HAWS, TJ BRYANT, Elijah DASTRUP, Payton CHILDS, Yoeli			5-16 0-6 3-7 3-5 6-10 1-4 2-4 1-2	4-8 0-2 0-1 0-0 3-5 0-3 0-0 0-0	4-5 2-2 7-8 3-3 0-0 5-6 0-0 1-2	1 0 1 0 0 0 2 0	3 7 2 3 2 1 1 2	4 7 3 2 1 3 2	4 3 4 3 3 3 1 3	18 2 13 9 15 7 4 3	3 6 1 2 0 1 0 1	2 1 2 4 1 3 0 0	1 0 1 0 0 0 2	3 0 0 0 0 1 0 0	
04 05 12 21 30 03 15 23 24 31	EMERY, Nick ROSE, LJ. MIKA, Eric DAVIS, Kyle HAWS, TJ BRYANT, Elijah DASTRUP, Payton CHILDS, Yoeli GUINN, Davin SHAW, Braiden			5-16 0-6 3-7 3-5 6-10 1-4 2-4 1-2 4-4	4-8 0-2 0-1 0-0 3-5 0-3 0-0 0-0 3-3	4-5 2-2 7-8 3-3 0-0 5-6 0-0 1-2 0-0	1 0 1 0 0 2 0 1	3 7 2 3 2 1 1 2 1 2 1	4 7 3 2 1 3 2 2 2	4 3 4 3 3 1 3 1 3	18 2 13 9 15 7 4 3 11	3 6 1 2 0 1 0 1 0 1	2 1 2 4 1 3 0 0 0 0	1 0 1 0 0 0 0 2 0	3 0 0 0 1 0 0 0 0 0 0	
04 05 12 21 30 03 15 23 24 31	EMERY, Nick ROSE, L.J. MIKA, Erie DAVIS, Kyle HAWS, TJ BRYANT, Elijah DASTRUP, Payton CHILDS, Yoeli GUINN, Davin			5-16 0-6 3-7 3-5 6-10 1-4 2-4 1-2 4-4 0-0	4-8 0-2 0-1 0-0 3-5 0-3 0-0 0-0 0-0 3-3 0-0	4-5 2-2 7-8 3-3 0-0 5-6 0-0 1-2 0-0 2-2	1 0 1 0 0 0 2 0 1 1	3 7 2 3 2 1 1 2 1 2 1 1 2 1	4 7 3 2 1 3 2 2 2 2	4 3 4 3 3 1 3 1 0	18 2 13 9 15 7 4 3 11 2	3 6 1 2 0 1 0 1 1 0 1	2 1 2 4 1 3 0 0 0 0 0	1 0 1 0 0 0 2 0 0 0	3 0 0 0 1 0 0 0 0 1	
04 05 12 21 30 03 15 23 24 31	EMERY, Nick ROSE, L.J. MIKA, Erie DAVIS, Kyle HAWS, TJ BRYANT, Elijah DASTRUP, Payton CHILDS, Yoeli GUINN, Davin SHAW, Braiden AYTES, Jamal			5-16 0-6 3-7 3-5 6-10 1-4 2-4 1-2 4-4 0-0	4-8 0-2 0-1 0-0 3-5 0-3 0-0 0-0 0-0 3-3 0-0	4-5 2-2 7-8 3-3 0-0 5-6 0-0 1-2 0-0 2-2	1 0 1 0 0 2 0 1 1 1	3 7 2 3 2 1 1 2 1 1 2 1 1 0	4 7 3 2 1 3 2 1 3 2 2 2 1	4 3 4 3 3 1 3 1 0	18 2 13 9 15 7 4 3 11 2	3 6 1 2 0 1 0 1 1 0 0 0	2 1 2 4 1 3 0 0 0 0 0	1 0 1 0 0 0 2 0 0 0	3 0 0 0 1 0 0 0 0 1	
04 05 12 21 30 03 15 23 24 31 40	EMERY, Nick ROSE, LJ. MIKA, Eric DAVIS, Kyle HAWS, TJ BRYANT, Elijah DASTRUP, Payton CHILDS, Yoeli GUINN, Davin SHAW, Braiden AYTES, Jamal Team	42.9% 38.5% 84.6%	* * 2 2	5-16 0-6 3-7 3-5 6-10 1-4 2-4 1-2 4-4 0-0 1-2 26-60 ad half 1 ad half 1	4-8 0-2 0-1 0-0 3-5 0-3 0-0 0-0 0-0 0-0 10-22 1-25 44, 5-9 55	4-5 2-2 7-8 3-3 0-0 5-6 0-0 1-2 0-0 2-2 3-4 27-32 0% 6% 6% 6%	1 0 1 0 0 0 2 0 0 1 1 1 1 0 7 7	3 7 2 3 2 1 1 2 1 1 2 1 1 0 3	4 7 3 2 1 3 2 2 2 2 2 2 1 3 3 3 3 4 4 4	4 3 3 3 1 3 1 0 0	18 2 13 9 15 7 4 3 11 2 5	3 6 1 2 0 1 0 1 1 0 0 0	2 1 2 4 1 3 0 0 0 0 0 0 0 0	1 0 1 0 0 0 2 0 0 0 0 0	3 0 0 0 0 1 0 0 0 1 0 0 1 0 0 5	2 Dead tabo
Offi Tech Atter Men Sco	EMERY, Nick ROSE, LJ. MIKA, Eric DAVIS, Kyle HAWS, TJ BRYANT, Elipih DASTRUP, Pytoli GUINN, Davin SHAW, Buiden AYTES, Jamal Totals Totals Totals Totals 176% Ist Half - 513 SIG% Ist Half - 513 SIG - 514 SIG - 514 SIG - 514 SIG - 514 SIG - 514 SIG - 514 SIG - 514 SIG - 514 SIG - 514 SIG - 514 SIG - 514 SIG - 514 SIG - 514 SIG - 514 SIG - 514 SIG - 514 SIG - 514 SIG	38.5% 84.6% BYU-HA Heavywei	* * 2 2 2 2 2 5 WS, '	5-16 0-6 3-7 3-5 6-10 1-4 2-4 1-2 4-4 0-0 1-2 26-60 nd half: 1 adhalf: 1 adhalf: 1 audding []. 2 angli angli	4-8 0-2 0-1 0-0 3-5 0-3 0-0 0-0 0-0 0-0 10-22 1-25 44, 5-9 5-5 6-19 84,	4-5 2-2 7-8 3-3 0-0 5-6 0-0 1-2 0-0 2-2 3-4 27-32 0% Ga 6% Ga	1 0 1 0 0 0 2 0 0 1 1 1 1 0 7 7	3 7 2 3 2 1 1 1 2 1 1 2 1 1 1 2 6 26-60 10-22	4 7 3 3 2 2 2 2 2 2 1 3 3 2 2 2 2 2 2 1 3 3 3 3	4 3 4 3 3 1 3 1 0 0 0 25 3.3% 5.5%	18 2 13 9 15 7 4 3 11 2 5	3 6 1 2 0 1 1 0 1 1 1 0 0 1 1 5	2 1 2 4 1 3 0 0 0 0 0 0 0 0	1 0 1 0 0 0 2 0 0 0 0 0	3 0 0 0 0 0 0 0 0 0 0 0 0 0 0 0 0 0 0 0	M 3 3 1 1 1 1 1 1 1 1 1 1 1 1 1 1 1 1 1

### Game #9 Wednesday, Dec. 7, 2016 #6/7 Kentucky 87, Valpo 63

Official Basketball Box Score – Game Totals -- Final Statistic Valparaiso vs KENTUCKY 12-7-16 8:00 pm at Rupp Arena - Lexington, KY

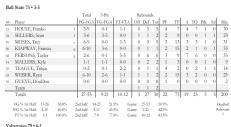
Valparaiso 63 • 7-2 Player
 ADEKOYA, Jub
 PETERS, Alec FG-FG. 2-4 9-20 Off Def Tot 1-2 1-2 4 7 0 5 0 3 1 23 0 1 0 0 2-3 4-4 0 6 6 4 4 8 28 33 31 29 15 15 12 14 WALKER, Tevonn HAMMINK, Shane WILLIAMS, Lexus BRADFORD, Micah 2-4 3-4 3-7 2-9 1-5 2-10 0-3 3-6 0-1 1-2 0-0 0-1 1-3 0-0 0-0 0-2 2-2 0-1 0-4 0-0 0-0 0-0 1-2 0-0 JOSEPH, Max SOROLLA, Jaume SMITS, Derrik DAVIDSON, Nick KISER, John 0-0 0-0 0-0 5 16 2 Team Totals 23-6 8 200 FG % 1st Halé 8-29 3FG % 1st Halé 2-7 FT % 1st Halé 6-12 2nd half: 15-38 39.5% Game: 23-67 2nd half: 2-8 25.0% Game: 4-15 2nd half: 7-7 100.0% Game: 13-19 34.3% 26.7% Deadball Rebounds 5.1 27.6% 28.6% 50.0% KENTUCKY 87 • 8-1 Off Def 1 A TO BIK Player
 Player
 Adebayo, Edrice
 Gabriel, Wenyen
 Fox, De'Aaron
 Fox, De'Aaron
 Monk, Malik
 Briscoe, Isaiah
 Killeya-Jones, Sael
 Mulder, Mychal
 Humphries, Isaae 5-9 1-3 0-0 6-8 1-1 3-10 6-13 4-7 1-2 4-10 1-2 1-2 2-5 5-9 0-1 1-5 0-1 0-0 1-5 0-0 1-2 2-3 2-5 3-7 2-2 2-3 0-2 0-0 0-0 0-0 0-0 0-0 0-0 0-0 Humphries, Is Calipari, Brad Hawkins, Don Willis, Derek 33-72 200 7.23 14-23 
 FG % 1st Half
 18-39
 46.2%
 2nd half
 15-33
 45.5%
 Game:
 33-72
 45.8%

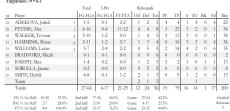
 3FG % 1st Half
 2-10
 200%
 2nd half
 5-13
 38.8%
 Game:
 7-23
 30.4%

 FT % 1st Half
 7-9
 77.8%
 2nd half
 7-14
 50.0%
 Game:
 14-23
 60.9%
 Deadball Rebounds s: Pat Adams, Karl Hess, KB Burdett al fouls: Valparaiso-None. KENTUCKY-None In Off 2nd Fast Points Paint T/O Chance Beeak Bench VALPO 32 11 19 2 15 UK 46 19 20 18 34 Score tied - 2 times. Lead charged - 0 time VALPO 2nd-01:06, UK 2nd-02:01.
 lead - VALPO None, UK by 34 2nd-10:14.
 Ied for 00:00. UK led for 38:50. Game was ted for 01:10

# Game #7 Sunday, Nov. 27, 2016 Valpo 79, Ball State 73

# Official Basketball Box Score – Game Totals – Final Statistics Ball State vs Valparaiso 11/27/16 1:30 p.m. at Valparaiso, Ind. (ARC)





Officials: Lamont Simpson, John Floyd, Paul Szele Technical fouls: Ball State-None. Valparaiso-None. Score by period:

 
 33
 40
 73

 30
 49
 79
 Last FG - BSU 2nd-0006, VALPO 2nd-0026. Largest lead - BSU by 7 1st-0253, VALPO by 11 2nd-01:40. BSU led for 2000, VALPO led for 16:59, Game was ted for

### Game #10 Saturday, Dec. 10, 2016 Valpo 84, Missouri State 81

 Off
 2nd
 Fast

 T/O
 Chance
 Break
 Bench

 10
 3
 5
 20

 21
 9
 10
 11

Paint 28 36

Score tied - 4 times. Lead changed - 4 times

Score tied - 6 times.

Points BSU VALPO

Official Basketball Box Score -- Game Totals -- Final Statistics Valparaiso vs Missouri State 12/10/16 7:02 p.m. at JQH Arena, Springfield, Mo.

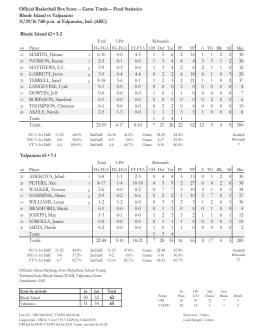
Missouri State 81 • 5-3

Last FG - VALPO 2nd-01:14, MSU 2nd-0055. Largestlead - VALPO by 9 1st-0846, MSU by 8 1st-01:16. VALPO led for 2745. MSU led for 1748. Gener, was ind for 02:24.

			Total	3-Ptr		Rc	boun	łs –							
12	Player		FG-FGA	FG-FGA	FT-FTA	Off	Def	Tot	PF	TP	A	TO	Bk	Stl	Min
25	PETERS, Alec	f	10-17	3-6	4-4	5	6	11	2	27	3	5	0	1	- 34
4	SOROLLA, Jaume	с	2-2	0-0	2-3	3	- 0	3	- 4	6	0	0	1	- 0	28
12	WALKER, Tevonn	g	6-10	4-8	5-6	1	5	6	- 4	21	0	2	0	2	32
11	HAMMINK, Shane	g	6-11	1-3	2-2	- 0	-4	- 4	5	15	2	6	0	- 0	29
15	WILLIAMS, Lexus	g	5-9	1-5	1-2	1	4	5	1	12	5	1	1	- 0	37
10	BRADFORD, Micah		0-1	0-1	0-0	0	1	1	2	0	0	1	0	1	8
21	SMITS, Derrik		1-3	0-1	0-0	- 0	- 0	- 0	2	2	0	- 0	0	- 0	9
22	DAVIDSON, Nick		0-3	0-1	1-2	1	2	3	2	1	6	0	1	- 0	21
33	KISER, John		0-0	0-0	0-0	- 0	1	1	0	0	1	0	0	- 0	2
	Team					0	1	1							
	Totals		30-56	9-25	15-19	11	24	35	22	84	17	15	3	- 4	200
	FG % 1st Half: 13-24 54.2						30-56		53.6%						Deadbal
	3FG % 1st Half: 5-12 41.7 FT % 1st Half: 7-11 63.0			-13 30. L8 100			9-25 15,19		36.0% 78.9%					1	Rebound 2

			Total	3-Ptr		Rc	bound	ls							
80	Player		FG-FGA	FG-FGA	FT-FTA	Off	Def	Tot	PF	TP	Α	TO	Blk	Stl	Min
00	Jordan Martin	f	0-0	0-0	0-0	- 0	1	1	3	0	0	0	0	0	9
10	Jarrid Rhodes	f	0-2	0-0	0-0	0	0	- 0	1	0	1	1	0	- 0	12
24	Alize Johnson	f	9-16	1-2	2-7	4	7	11	2	21	3	1	0	1	36
04	Dequon Miller	g	4-9	1-4	4-5	- 0	3	3	2	13	2	2	0	1	35
14	Ronnie Rousseau III	g	8-12	3-4	2-2	- 0	3	3	1	21	3	2	0	3	36
(6	Obediah Church		3-3	0-0	2-3	0	1	1	2	8	2	1	2	- 0	22
11	Jarred Dixon		5-10	0-1	3-4	2	2	- 4	1	13	1	1	0	1	23
15	Austin Ruder		1-6	0-4	0-0	0	0	- 0	0	2	0	0	0	- 0	8
20	Ryan Kreklow		1-2	1-1	0-0	1	0	1	1	3	0	0	0	- 0	8
33	Chris Kendrix		0-0	0-0	0-0	- 0	0	- 0	0	- 0	0	2	0	- 0	3
50	Tyler McCullough		0-1	0-0	0-0	1	0	1	3	- 0	0	1	0	- 0	8
	Team					2	0	2							
	Totals		31-61	6-16	13-21	10	17	27	16	81	12	11	2	6	200
	FG % 1st Half: 16-33 48.5%	2	nd half: 15	5-28 53.	.6% Ga	me:	31-61	3	50.8%						Deadball
	3FG % 1st Half: 5-10 50.0%						6-16		37.5%					F	Rebounds
	FT % 1st Half: 6-11 54.5%	2	nd half: 7	-10 70.	.0% Ga	ante:	13-21	-	51.9%						4
066	ials: Pat Boch, Ervin Wilson, Nathan	Romic													
Tech	nical fouls: Valparaiso-HAMMINK, S adance: 6147		Missouri Stat	e-None.											
Ham	mink (Valpo) fouls out at 6:53 of 2nd	half.													
Scot	re by periods	1st	2nd T	otal					In	Of		2nd	Fa		
Valp	uraiso	38	46	84			Points VALP		Paint 30	T/0 18		hance 15	Brc		Bench 3
16	ouei State	43	38	81											

### Game #8 Tuesday, Nov. 29, 2016 Valpo 65, #21/25 Rhode Island 62



### Game #11 Saturday, Dec. 17, 2016 Valpo 89, Indiana State 71

Official Basketball Box Score -- Game Totals -- Final Statist Indiana State vs Valparaiso 12/17/16 7:00 p.m. at Valparaiso, Ind. (ARC) Indiana State 71 • 5-6 
 Total
 3-Par

 CG-FGA
 FG-FGA

 1.4
 1.3

 0.2
 0.0

 6-8
 1.1

 6-12
 2.5

 0.0
 0.2

 0.2
 0.2

 1.4
 1.3

 6.12
 2.5

 0.0
 0.2

 0.2
 0.2

 1.7
 1.5

 0.0
 0.0

 0.1
 0.0

 0.1
 0.0

 0.4
 0.3

 2.6
 1.2

 2.4
 0.0

 ##
 Player

 30
 Van Scyoc, Matt

 34
 Murphy, Brandon

 00
 Clemons, Everett

 04
 Scott, Brenton
 A FT-FTA Off Def Tot 3-6 1 0 9 30 31 Scott, Brenton Paige, Laquarious Ojinnaka, Demont Barnes, Jordan Knight III, Trey 0 1 1 10 22 4 2 1 Kessinger, Bronson Bunschoten, Niels Franklin, Donovan Rickman, Emondre 18 18 20 Team 23.58 6.21 200 
 FG % 1st Half:
 12.30
 40.0%

 3FG % 1st Half:
 3.8
 37.5%

 FT % 1st Half:
 6-12
 50.0%
 Deadball Rebounds 
 2nd half:
 11-28
 39.3%
 Game:
 23-58

 2nd half:
 3-13
 23.1%
 Game:
 6-21

 2nd half:
 13-18
 72.2%
 Game:
 19-30
 39.7% 28.6% Valparaiso 89 • 9-2 
 ##
 Player

 25
 PETERS, Alec

 14
 SOROLLA, Jaume

 02
 WALKER, Tevonn

 11
 HAMMINK, Shane
 9-18 3-9 4-7 5-9 3-7 3-5 0-5 0-1 0-2 1-2 0-0 0-0 0-0 3-6 2-2 21 21 29 25 15 21 2 2 2-3 2-3 2-4 2-3 0-1 0-1 0-1 0-0 0-1 0-0 0-0 0-0 5-6 4-4 0-0 1-4 0-0 0-0 2-2 0-0 0-0 0-0 HAMMINK, Shane WILLIAMS, Lexus BRADFORD, Micah JOSEPH, Max KARYS, Jason 1
2 3 0 4 1 SMITS, Derrik DAVIDSON, Nick LEVINGSTON SIMON, O KISER, John 28-65 11-22 22-2 200 
 FG % 1st Half:
 12-30
 40.0%
 2nd half:
 16-35
 45.7%

 3FG % 1st Half:
 4-9
 44.4%
 2nd half:
 7-13
 53.8%

 FT % 1st Half:
 13-14
 92.9%
 2nd half:
 9-13
 69.2%
 Game: 28-65 Game: 11-22 Game: 22-27 43.1% 50.0% 81.5% Deadball Rebounds 2.1 Officials: Bobby Daw, Bryan Anslinger, Chad Barlow Technical fouls: Indiana State-None. Valparaiso-None. Attendance: 2172 In Off 2nd Fast Points Paint T/O Chance Beack Bench INS 20 15 8 8 18 VALPO 30 21 18 8 13 
 ist
 2nd
 Total

 33
 38
 71

 41
 48
 89
 Score tied - 2 times. Lead changed - 7 times



# 2016-17 Crusader

# **Men's Basketball Game Notes**

Contact: AARON LEAVITT Aaron.Leavitt@valpo.edu

Office: 219.464.6953 Cell: 219.476.6680 www.valpoathletics.com

Valpo Sports Media Relations Athletics-Recreation Center 1009 Union Street Valparaiso IN 46383

# Game #12 Thursday, Dec. 22, 2016 Santa Clara 87, Valpo 80 (2ot)

Official Basketball Box Score -- Game Totals -- Final Statistics Santa Clara vs Valparaiso 12/22/16 7:00 p.m. at Valparaiso, Ind. (ARC)

San	ita Clara 87 • 6-7														
			Total	3-Ptr			boun								
##	Player		FG-FGA	FG-FGA	FT-FTA	Off	Def	Tot	PF	TP	Α	TO	Blk	Stl	Mir
43	KRATCH, Nate f	1	7-15	0-4	0-0	3	11	14	3	14	0	- 0	0	0	- 4
50	NDUMANYA, Emmanuel c	:	0-1	0-0	0-0	2	0	2	4	- 0	0	- 3	0	1	2
10	HEALY, Kai g	:	2-3	1-1	3-4	1	3	4	2	8	1	1	0	1	2
12	HAUSER, Matt g	:	7-13	1-3	2-2	- 0	- 1	- 1	0	17	6	- 1	0	3	- 4
23	BROWNRIDGE, Jared g	:	10-19	6-11	4-4	- 0	5	5	1	- 30	5	1	0	1	- 4
02	FEAGIN, KJ		2-5	1-2	0-0	- 0	2	2	0	5	4	2	0	0	2
03	JADERSTEN, Henrik		2-8	2-4	2-2	- 0	3	3	5	8	0	1	1	0	1
04	PUGH, Jarvis		2-6	1-3	0-0	1	3	4	5	5	1	2	0	1	1
	Team					- 0	2	2							
	Totals	Τ	32-70	12-28	11-12	7	30	37	20	87	17	11	1	7	25
	FG % 1st Half: 15-31 48.4%	2n	d half: 12	-26 46.	2% OT:	5-13		38.55	6	Game:	32-1	70	45.79		Deadt
				-13 302		0.3		0.03		Game:			42.95		lebou
	FT % 1st Half: 0.0 0.0%	2n	d half: 4	L4 100.	0% OT:	7-8		87.5%	6	Game:	11-1	12	91.75	6	1
Val	paraiso 80 • 9-3		Total	3-Ptr			boun								
	*	ĥ			ET ETA				DE	TD		TO	DIL	اند	м
20	Player	+	FG-FGA	FG-FGA		Off	Def	Tot	PF 2	TP		TO 2	Blk	Stl	Mi
## 25	Player PETERS, Alec f	4			FT-FTA 5-7 0-0		Def 9	Tot 13	2	35	1	2	Blk 0	Stl	5
25 14	Player PETERS, Alec f SOROLLA, Jaume c	1	FG-FGA 12-28	FG-FGA 6-15	5-7	Off 4	Def 9 5	Tot 13 6					0	2	5
Val 25 14 02	Player PETERS, Alec f SOROLLA, Jaume c WALKER, Tevonn g	1	FG-FGA 12-28 1-6	FG-FGA 6-15 0-0	5-7 0-0	Off 4 1	Def 9	Tot 13 6 3	2	35 2 7	1	2	0	2	Mi 5 3
25 14 02 11	Player PETERS, Alec f SOROLLA, Jaume c WALKER, Tevonn g HAMMINK, Shane g		FG-FGA 12-28 1-6 2-7	FG-FGA 6-15 0-0 1-3	5-7 0-0 2-2	Off 4 1	Def 9 5 2	Tot 13 6	2 2 3	35 2	1 0 2	2 3 3	0 1 0	2 0 0	5 3 3 5
25 14 02	Player PETERS, Alec f SOROLLA, Jaume c WALKER, Tevonn g HAMMINK, Shane g		FG-FGA 12-28 1-6 2-7 8-12	FG-FGA 6-15 0-0 1-3 2-5	5-7 0-0 2-2 5-8	Off 4 1 1 0	Def 9 5 2 4	Tot 13 6 3 4 5	2 2 3 1	35 2 7 23	1 0 2 3	2 3 3 5	0 1 0 1	2 0 0	5 3 3
25 14 02 11 15 01	Player PETERS, Alec ( SOROLLA, Jaume c WALKER, Tevonn g WILLIAMS, Isaae g WILLIAMS, Lexus g		FG-FGA 12-28 1-6 2-7 8-12 4-5	FG-FGA 6-15 0-0 1-3 2-5 1-1	5-7 0-0 2-2 5-8 0-0	Off 4 1 0 0	Def 9 5 2 4 5	Tot 13 6 3 4	2 2 3 1 3	35 2 7 23 9	1 0 2 3 3	2 3 3 5 1	0 1 0 1 0	2 0 0 1	5 3 3 5 3
25 14 02 11 15 01 03	Player PETERS, Alec 6 SOROLLA, Jaume 6 WALKER, Tevonn 9 HAMMINK, Shane 9 WILLIAMS, Lexus 9 BRADFORD, Micah		FG-FGA 12-28 1-6 2-7 8-12 4-5 0-0	FG-FGA 6-15 0-0 1-3 2-5 1-1 0-0	5-7 0-0 2-2 5-8 0-0 0-0	Off 4 1 0 0 0 0	Def 9 5 2 4 5 2	Tot 13 6 3 4 5 2	2 2 3 1 3 0	35 2 7 23 9 0	1 0 2 3 3 0	2 3 3 5 1 1	0 1 0 1 0 0	2 0 0 1 0 0	5 3 3 5 3 1
25 14 02 11 15 01 03 21	Player PETERS, Alec ¢ SOROLLA, Jaume ¢ WALKER, Tevonn g HAMMINK, Shane g WILLIAMS, Lexus g BRADFORD, Micah [OSEPH, Max]		FG-FGA 12-28 1-6 2-7 8-12 4-5 0-0 1-2	FG-FGA 6-15 0-0 1-3 2-5 1-1 0-0 0-1	5-7 0-0 2-2 5-8 0-0 0-0 0-0 0-0	Off 4 1 0 0 0 0 0	Def 9 5 2 4 5 2 0	Tot 13 6 3 4 5 2 0	2 2 3 1 3 0 3	35 2 7 23 9 0 2	1 0 2 3 3 0 1	2 3 3 5 1 1 0	0 1 0 1 0 0 0	2 0 1 0 0 0 0	5 3 3 5 3 1 2
25 14 02 11 15 01 03 21	Player PETERS, Alec (r SOROLLA, Jaume c WALKER, Tevonn g HAMMINK, Shane g WILLARS, Lexus g BRADFORD, Micah JOSEPH, Max SMITS, Derrik		FG-FGA 12-28 1-6 2-7 8-12 4-5 0-0 1-2 1-1	FG-FGA 6-15 0-0 1-3 2-5 1-1 0-0 0-1 0-0	5-7 0-0 2-2 5-8 0-0 0-0 0-0 0-0 0-1	Off 4 1 0 0 0 0 0 0 0	Def 9 5 2 4 5 2 0 1	Tot 13 6 3 4 5 2 0 1	2 2 3 1 3 0 3 0 0	35 2 7 23 9 0 2 2	1 0 2 3 3 0 1 0	2 3 3 5 1 1 0 0	0 1 0 1 0 0 0 0 0	2 0 1 0 0 0 0 0 0	5 3 3 5 3 1 2
25 14 02 11 15 01 03 21	Player Player Player Player Player SOROLLA, Juane C WALKER, Tevonn F HAMMINK, Shane F WILLIAMS, Lexus F BRADFORD, Meah [OSEPH, Max SMITS, Derrik DAVIDSON, Nick		FG-FGA 12-28 1-6 2-7 8-12 4-5 0-0 1-2 1-1	FG-FGA 6-15 0-0 1-3 2-5 1-1 0-0 0-1 0-0	5-7 0-0 2-2 5-8 0-0 0-0 0-0 0-0 0-1	Off 4 1 0 0 0 0 0 0 0 0 0	Def 9 5 2 4 5 2 0 1 2	Tot 13 6 3 4 5 2 0 1 2	2 2 3 1 3 0 3 0 0	35 2 7 23 9 0 2 2	1 0 2 3 3 0 1 0	2 3 3 5 1 1 0 0	0 1 0 1 0 0 0 0 0	2 0 1 0 0 0 0 0 0	5 3 5 3 1 2
25 14 02 11 15	Paper Paper Paper Paper Paper SOROLLA, Juane c SOROLLA, Juane c NULAIKB, Terone z HAMMINK, Shane z WILLIAMS, Lease z WILLIAMS, Lease z SMITS, Dernk DAVIDON, Nick Team Totals		FG-FGA 12-28 1-6 2-7 8-12 4-5 0-0 1-2 1-1 0-1 29-62	FG-FGA 6-15 0-0 1-3 2-5 1-1 0-0 0-1 0-0 0-1 0-1	5-7 0-0 2-2 5-8 0-0 0-0 0-0 0-0 0-1 0-0 12-18	Off 4 1 0 0 0 0 0 0 0 0 0 0 0	Def 9 5 2 4 5 2 0 1 2 0 1 2 1 31	Tot 13 6 3 4 5 2 0 1 2 1 2	2 2 3 1 3 0 3 0 2 16	35 2 7 23 9 0 2 2 0	1 0 2 3 0 1 0 3	2 3 5 1 1 0 0 0 15	0 1 0 1 0 0 0 0 0 0	2 0 1 0 0 0 0 0 0 0 3	5 3 3 5 3 1 2 2 5 1 2 5
111 125 114 02 111 15 01 03 21 22	Phyrer Phyrer SOROILA, Junne c SOROILA, Junne c HAMDINK, Stane c BRADFORD, Mich (USCPH, Max SMITS, Dernik DAVIDSON, Nick Team Team FO'S Intillé 1324 552%	1 : : : : : : : : : : : : : : : : : : :	FG-FGA 12-28 1-6 2-7 8-12 4-5 0-0 1-2 1-1 0-1 29-62 d half 12 d half 5	FG-FGA 6-15 0-0 1-3 2-5 1-1 0-0 0-1 0-1 0-1 10-26	5-7 0-0 2-2 5-8 0-0 0-0 0-0 0-1 0-0 0-1 0-0 12-18 0% OT: 0% OT:	Off 4 1 0 0 0 0 0 0 0 0 0 0 0 0 0 0 0 0 0 0	Def 9 5 2 4 5 2 0 1 2 1 31	Tot 13 6 3 4 5 2 0 1 2 1 37	2 2 3 1 3 0 3 0 2 16	35 2 7 23 9 0 2 2 0 80	1 0 2 3 0 1 0 3 1 3 13	2 3 3 5 1 1 0 0 0 0 15	0 1 0 1 0 0 0 0 0 2	2 0 1 0 0 0 0 0 0 0 0 0 0 0 0 0 0 0 0 0	5 3 3 5 3 1 2

re by periods	lst	2nd	от	OT2	Total		In	Off	2nd	Fast	
nta Clara	38	32	4	13	87	Points	Paint	T/O	Chance	Break	В
alparaiso	33	37	4	6	80	SCU VALPO	22 28	17 10	8	5	
ast FG - SCU OT2-01:11, VALPO OT2-00: angest lead - SCU by 10 1st-05-55, VALPO 1: CU led for 27:51. VALPO led for 10:24. Gas	y 5 2nd-		1:45.					re tied - 1 d changes	l times. - 4 times.		

### Game #15 Friday, Jan. 6, 2017 Oakland 78, Valpo 66


Official Basketball Box Score -- Game Totals -- Final Statistics

Oakland vs Valparaiso 01/06/17 8:05 p.m. at Valparaiso, Ind. (ARC)

			Total	3-Ptr		Re	bound	s							
818	Player		FG-FGA	FG-FGA	FT-FTA	Off	Def	Tot	PF	TP	Λ	ТО	Blk	Stl	Mi
04	HAYES, Jalen	ſ	4-8	1-2	3-6	2	5	7	5	12	2	3	0	0	2
10	BROCK, Isaiah	f	1-1	0-0	0-0	2	4	6	5	2	2	0	1	0	1
05	CLARK, Stevie	8	5-10	2-7	4-4	- 0	2	2	3	16	5	1	0	1	2
30	DORSEY-WALKER, S.	8	3-9	1-5	0-0	0	3	3	4	7	- 1	2	1	2	3
35	WALKER, Martez	8	8-14	4-8	5-7	2	3	5	0	25	3	2	1	3	- 3
12	DANIELS, Nick		1-3	0-1	0-1	- 0	0	- 0	0	2	0	0	0	0	- 1
11	NEELY, Brailen		1-2	0-1	1-2	- 0	1	1	1	3	2	- 0	0	1	1
13	BRECHTING, Brad		0-0	0-0	0-2	1	0	- 1	0	- 0	0	- 1	0	0	
14	HILL-MAIS, Xavier		3-8	0-0	5-6	3	4	7	1	11	0	2	0	2	2
15	PALOMBIZIO, Chris		0-0	0-0	0-0	- 0	0	- 0	2	- 0	0	0	0	0	
	Team					1	2	3				- 1			
	Totals		26-55	8-24	18-28	11	24	35	21	78	15	12	3	9	20
	FG % 1st Half: 13-31 41.9%	2	nd half: 1	3-24 54.	2% Ga	me:	26-55	4	7.3%						Deadl
	3FG % 1st Half: 3-14 21.4%	- 2	nd half: 5	-10 50.	0% Ga	me:	8-24	3	3.3%						Rebour
	FT % 1st Half: 9-13 69.2%	- 2	nd half: 9	-15 60.	0% Ga	me:	18-28	6	4.3%						4
15	PETERS, Alec	ſ	5-12	0-2	10-11	6	5	11	3	20	4	5	1	0	- 3
¥17	Player			FG-FGA		Off		Tot	PF	TP	A	TO	Blk	Stl	Mi
	SMITS, Derrik		2-5	0-2	0-1	0	1	2	3	4	4	1	1	0	1
21	WALKER, Tevonn	c g	2-13	1-5	4-4	2	1	2	4	4	1	2	0	1	3
11	HAMMINK, Shane	5	3-7	0-3	4-4	1	2	3	3	10	1	5	0	0	3
15	WILLIAMS, Lexus	5	3-3	1-1	0-1	1	2	3	2	7	1	1	0	0	2
01	BRADFORD, Micah	5	0-3	0-2	0-0	0	0	0	1	0	0	1	0	0	
03	JOSEPH, Max		1-4	1-1	2-2	1	1	2	5	5	3	0	0	2	2
14	SOROLLA, Jaume		5-11	0-0	1-1	2	8	10	0	11	2	1	3	0	2
33	KISER, John		0-0	0-0	0-0	0	0	0	1	0	0	0	0	0	~
	Team		0.0	0.0	0.0	1	4	5		- U					
	Totals	-	21-58	3-14	21-24	15	24	39	22	66	12	16	5	3	20
-			nd half: 11	. 22 34		me:	AL 50		6.2%						Death
_	DOMA A VIEW AN AVAILABLE AND AN						3.14		0.2%						Lleadt Rebou
	FG % 1st Half 10-26 38.5% 3FG % 1st Half 1.6 16.7%		od balf :	2.8 25											1
		- 2		2-8 25. -10 80.		me: me:		8	7.5%						
	3FG % 1st Half: 1-6 16.7% FT % 1st Half: 13-14 92.9%	2 2	nd half: 8					8	7.5%						
	3FG % 1st Half. 1-6 16.7% FT % 1st Half. 13-14 92.9% cials: Bo Boroski, Glenn Mayborg, Matt	2 2 Mor	nd half: 8 sles					8	7.5%						
Feel	3FG % 1st Half: 1-6 16.7% FT % 1st Half: 13-14 92.9%	2 2 Mor	nd half: 8 sles					8	7.5%						
Feel Atte	3FG % 1st Half: 1-6 16.7% FT % 1st Half: 13-14 92.9% cials: Bo Boroski, Glenn Mayborg, Matt nical fouls: Oakland-None. Valparaiso- ndance: 3872	2 2 Mor None	nd half: 8 iles	-10 80.				8		01	,	2ad	F	47	
l'ech Atte Sco	3FG % Isr Half 1.6 16.7% FT % Isr Half 13.14 92.9% cials: Bo Boroski, Glenn Mayborg, Matt mical fouls: Oakland-None: Valparaiso- ndance: 3872 re by periods	2 2 Mor	nd half: 8 iles 2nd T				21-24 Points	8	In Paint	Of T/O	)	2nd Chance		ak	
Feel Atte Sco Oal	3FG % Isr Haff: 1.6 16,7% FT% Isr Haff: 13.14 92,9% citals Bo Boroski, Glenn Mayborg, Matt mical foult: Oakland-None. Valparaiso- indance: 3872 re by periods	2 Mor None	nd hilf: 8 ikes 2nd T 40	-10 80. otal 78			Points OAK		In Paint 28	T/0 18	)	Chance 16	Bn	ak	Benel 16
'ech Ltte Sco Dal	3FG % Isr Haff: 1.6 16,7% FT% Isr Haff: 13.14 92,9% citals Bo Boroski, Glenn Mayborg, Matt mical foult: Oakland-None. Valparaiso- indance: 3872 re by periods	2 2 Mor None	nd hilf: 8 ikes 2nd T 40	-10 80.			21-24 Points		In Paint	T/0	)	Chance	Bei	ak	

# Game #13 Wednesday, Dec. 28, 2016 Valpo 80, Chicago State 61

# Official Basketball Box Score – Game Totals – Final Statistics Chicago State vs Valparaiso 12/28/16 7:00 p.m. at Valparaiso, Ind. (ARC)





ials: Rob Riley, Larry Scirotto, Steve McJunkins tical fouls: Chicago State-None. Valparaiso-None

Score by periods 
 ist
 2nd
 Total

 16
 45
 61

 37
 43
 80

Last FG - CHIST 2nd-00:16, VALPO 2nd-00:08. Largest lead - CHIST None, VALPO by 29 2nd-16:37. CHIST led for 00:00. VALPO led for 38:15. Game was

### Game #16 Sunday, Jan. 8, 2017 Valpo 81, Detroit Mercy 74

Off 2nd Fast T/O Chance Break Bench 21 11 8 9 12 9 15 24

In Paint 32 36

Score tied - 1 time. Lead characed - 0 times

In Off 2nd Fast Points Paint T/O Chance Break Bench DETMER 24 27 15 7 29 VALDO 28 10 9 12 6

Score tied - 2 times.

Points CHIST VALBO

#### Official Basketball Box Score -- Game Totals -- Final Statistics Detroit Mercy vs Valparaiso 01/08/17 12:05 p.m. at Valparaiso, Ind. (ARC)

$ \begin{array}{c c c c c c c c c c c c c c c c c c c $							łs	bound	Rc		3-Ptr	Total					
$ \begin{array}{cccccccccccccccccccccccccccccccccccc$	k Stl Mir	Bk	TO	Α	TP	PF	Tot	Def	Off	FT-FTA	FG-FGA	FG-FGA				Player	au
$ \begin{tabular}{ c c c c c c c c c c c c c c c c c c c$	1 1 27	1	3	2	8	5	8	3	5	0-2	0-0	4-12	f		eel	HOGAN, Ja	21
$ \begin{array}{ c c c c c c c c c c c c c c c c c c c$	3 0 0	0	0	0	0	2	1	0	1	0-0	0-0	0-0	f	rald	AR, Ger	BLACKSHE	25
$ \begin{array}{cccccccccccccccccccccccccccccccccccc$	0 1 35	0	6	2	18	- 3	10	7	3	2-2	4-7	6-15	g		hris	JENKINS, O	00
$ \begin{array}{c c c c c c c c c c c c c c c c c c c $	) 2 35	0	2	3	9	3	-4	2	2	2-4	1-4	3-7	g		ey	ALLEN, Cor	01
$ \begin{array}{cccccccccccccccccccccccccccccccccccc$	) 3 24	0	2	5	10	4	2	2	- 0	0-0	2-7	4-9	g		, Josh	MCFOLLEY	23
$ \begin{array}{ c c c c c c c c c c c c c c c c c c c$	) 1 7	0	0	0	0	1	0	0	- 0	0-0	0-0	0-0		c.	, Patrick	ROBINSON	02
$ \begin{array}{c c c c c c c c c c c c c c c c c c c $	) 4 30	0	1	4	14	4	- 1	1	- 0	0-0	4-6	5-12		re	shawndr	BLACK, De	04
Totological         0-4         0-1         0-0         1         0         1         0         1         0         1         0         1         0         1         0         1         0         1         0         1         0         1         0         1         0         1         1         0         1 <th1< th="">         1         1</th1<>	0 0 17	0	1	0	6	4	- 1	1	- 0	0-0	0-1	3-6			Jarod	WILLIAMS,	11
Team         2         1         1         1         1           Totals         29-71         12-27         4-9         15         18         33         51         74         17         17           FG % Is Half         13-33         39.4%         2ad half         16-38         42.1%         Game:         29-71         408%	3 0 0	0	0	- 0	9	4	2	1	- 1	0-1	1-1	4-6			falik	EICHLER, N	12
Totals         29-71         12-27         4-9         15         18         33         31         74         17         17           FG % 1st Half         13.33         39.4%         2ad half         16-38         42.1%         Game:         29-71         40.8%	0 0 5	0	1	1	0	1	1	0	1	0-0	0-1	0-4				LONG, Cole	13
FG % 1st Half: 13-33 39.4% 2nd half: 16-38 42.1% Game: 29-71 40.8%			1				3	1	2							Team	
	1 12 200	1	17	17	74	31	33	18	15	4-9	12-27	29-71				Totals	
	Deadba																
FT% 1st Half: 1-3 33.3% 2nd half: 3-6 50.0% Game: 4-9 44.4%	Reboun					4.4%								54.5%	6-11	FG % 1st Half:	

Valparaiso 81 • 12-4 (2-1)

			Total	3-Ptr		Re	bound	s.							
πu	Player		FG-FGA	FG-FGA	FT-FTA	Off	Def	Tot	PF	TP	Α	ТО	Blk	Stl	Mir
25	PETERS, Alec	ſ	7-9	1-3	2-3	6	5	11	2	17	4	5	2	1	- 35
21	SMITS, Derrik	c	3-3	0-0	2-4	0	1	- 1	3	8	- 1	2	0	- 0	18
((2	WALKER, Tevonn	g	4-10	1-2	12-14	1	9	10	4	21	2	1	0	5	- 28
11	HAMMINK, Shane	g	4-9	1-5	14-15	0	3	3	0	23	3	- 1	1	-1	- 36
15	WILLIAMS, Lexus	g	2-7	1-5	1-2	- 0	6	6	2	6	6	7	0	3	- 33
01	BRADFORD, Micah		0-0	0-0	0-0	0	0	0	1	0	0	1	0	- 0	2
03	JOSEPH, Max		1-2	0-0	0-2	- 0	2	2	1	2	1	2	0	-1	21
14	SOROLLA, Jaume		1-2	0-0	2-2	0	4	4	1	4	0	1	1	0	22
22	DAVIDSON, Nick		0-0	0-0	0-0	0	0	0	0	0	0	0	0	0	1
	Team					0	0	0							
_	Totals		22-42	4-15	33-42	7	30	37	14	81	17	20	4	11	200
	FG % 1st Half: 10-19 5.	16% 1	ad half: 12	2-23 52	2% Ga	me:	22-42		52.4%						Deadba
	3FG % 1st Half: 3-8 3'	15% 1	and half: 1	1.7 14.	3% Ga	mc:	4-15		26.7%					F	keboan
	FT % 1st Half: 16-20 8	60% 1	and half: 1	7-22 77.	3% Ga	me:	33-42		78.6%						4
OB	icials: Lamont Simoson, Donnie F	ooley Eric	Corry												

Constants annote Sumpson, Donnie Eppley, Eric Curr Technical fouls: Detroit Mercy-None. Valparaiso-Non Attendances 1777

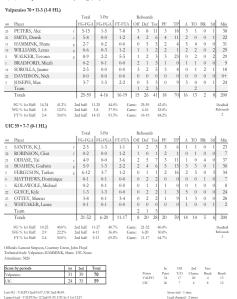
Score by periods	İst	2nd	Tota
Detroit Mercy	33	41	74
Valnaraiso	39	42	81

- DETMERCY by 4 1st-1241, VALPO 2nd-0123. - DETMERCY by 4 1st-1241, VALPO by 15 2nd-07:23. Viet for 0213, VALPO led for 36:01. Game, use field for

# Game #14 Friday, Dec. 30, 2016 Valpo 70, UIC 59

Official Basketball Box Score -- Game Totals -- Final Statistics Valparaiso vs UIC Valparaiso vs UIC 12/30/16 4:00 p.m. at UIC Pavilion (Chicago, Ill.)





### Game #17 Thursday, Jan. 12, 2017 Valpo 78, Youngstown State 62

Official Basketball Box Score -- Game Totals -- Final Statistic Valparaiso vs Youngstown State 01/12/17 7:45 p.m. at Youngstown, Ohio (Beeghly Center) Valparaiso 78 • 13-4, 3-1 HL Total PG-FGA P 5-9 6-13 1-4 1-6 4-8 1-3 0-1 6-11 2-4 1-1 1-1 
 Rebrands
 Rebrands

 a
 PTFTA
 PI

 d44
 3
 1
 4

 444
 3
 1
 4

 444
 4
 11
 15

 144
 0
 0
 1
 1

 0-0
 0
 1
 1
 2

 0-0
 1
 1
 2
 3

 0-0
 1
 1
 2
 3

 0-0
 1
 1
 2
 3

 0-0
 0
 0
 0
 0
 0

 1-12
 0
 0
 0
 0
 0
 0

 0-0
 1
 1
 2
 1
 3
 1

 0-0
 1
 1
 2
 1
 0
 0
 0

 0-0
 1
 1
 2
 1
 5
 1
 1

 12
 2
 3
 5
 1
 2
 3
 1

</tbr> ## Player 1-2 1-3 0-0 0-4 2-3 0-2 0-1 0-0 1-2 1-1 HAMMINK, S
 PETERS, Alex 0 1
0 1 20 31 18 21 23 18 2 2 PETERS, Alec SMITS, Derrik BRADFORD, Micah WALKER, Tevonn JOSEPH, Max KARYS, Jason SOROLLA, Jaume WILLIAMS, Lexus DAVIDSON, Nick LEVINGSTON SIMO 0 3 0 1 0 20 3 17 0 14 0 0 0 6 1 12 1 2 0 1 LEVINGSTON SIMON, O KISER, John 0-0 1-1 1-1 2 0 0 0 15 Team 6 200 29-62 6-18 14-18 FG % 1st Half: 17-34 50.0% 3FG % 1st Half: 2-8 25.0% FT % 1st Half: 5-6 83.3% 2nd half: 12-28 2nd half: 4-10 2nd half: 9-12 42.9% Game: 29-62 40.0% Game: 6-18 75.0% Game: 14-18 Deadball Rebounds 2 46.8% 33.3% 77.8% ngstown State 62 • 8-10, 2-3 HL ff Def Min 21 27 24 35 28 16 8 Player DONLAN, Matt KAUFMAN, Jorden FRANTZ, Brett SANTIAGO, Francisc MORSE, Cameron HARTFIELD, Braun HAXEGOOD, Davin 3-8 3-6 2-5 0-4 8-16 2-8 2-4 3-3 0-0 0-1 0-0 2-2 0 0-0 2-4 0-0 2-7 0-2 0-0 0-0 0-0 0-0 0-0 0-0 0-0 1-1 0-2 5-6 0-4 1-2 0-0 0-0 0-0 0-0 0 0 3 4 0 0 1 2 HAYGOOD, Devin FERGUSON, Jeremiah STROLLO, Ryan 0 15 DAVIS, Latin WARFORD, Tyler Team 23-55 6-20 200 
 FG % 1st Half:
 12-26
 46.2%
 2nd half:
 11-29
 37.9%
 Game:
 23-55
 41.8%

 SFG % 1st Half:
 5-10
 50.0%
 2nd half:
 1-10
 10.0%
 Game:
 6-30
 30.0%

 FT % 1st Half:
 1-5
 20.0%
 2nd half:
 9-14
 6-3.%
 Game:
 10-3
 32.0%
 Deadball Rebounds 4.2 Officials: Rob Riley, Rob Kueneman, Chad Barlow Technical fouls: Valparaiso-SOROLLA, Jaune: Ye Off 2nd Fast T/O Churce Break Bench 8 12 9 29 12 2 6 20 Score by periods ist 2nd Total In Points Paint VALPO 34 YSU 24 41 37 78 30 32 62 Valparaiso Youngstown State Score tied - 3 times. Lead changed - 2 times



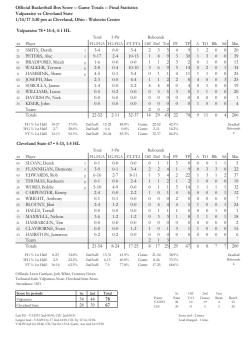
# 2016-17 Crusader

# Men's Basketball Game Notes

Contact: AARON LEAVITT Aaron.Leavitt@valpo.edu Office: 219.464.6953 Cell: 219.476.6680 www.valpoathletics.com

Valpo Sports Media Relations Athletics-Recreation Center 1009 Union Street Valparaiso IN 46383

# Game #18 Saturday, Jan. 14, 2017 Valpo 78, Cleveland State 67

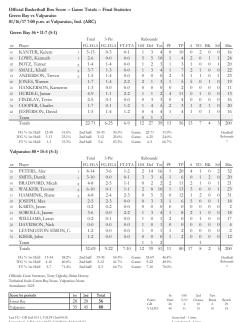


### Game #21 Friday, Jan. 27, 2017 Valpo 70, Wright State 55

Official Basketball Box Score – Game Totals – Final Statistics Wright State vs Valparaiso 01/27/17 7:00 p.m. at Valparaiso, Ind. (ARC)

$ \begin{array}{c c c c c c c c c c c c c c c c c c c $			Total	3-Ptr		Re	bound	k							
$ \begin{array}{c c c c c c c c c c c c c c c c c c c $	= Player		FG-FGA	FG-FGA	FT-FTA	Off	Def	Tot	PF	TP	Λ	то	Blk	Stl	Mir
$ \begin{array}{c c c c c c c c c c c c c c c c c c c $	DAVIS, Steven	1	5-14	1-6	2-2	1	0	1	4	13	0	2	0	0	34
$ \begin{array}{c c c c c c c c c c c c c c c c c c c $		_	5-14			3		16	2		3		0	1	34
$ \begin{array}{c c c c c c c c c c c c c c c c c c c $			1-5	0-2	0-0	0	2	2	1	2	1		0	1	2
$ \begin{array}{c c c c c c c c c c c c c c c c c c c $	BENZINGER, Grant		1-9	0-6	0-0	1	2	3	1	2	4	1	0	1	3
$ \begin{array}{c c c c c c c c c c c c c c c c c c c $	ALSTORK, Mark		5-15	1-7	3-5	0	4	4	4	14	4	2	2	1	3
$ \begin{array}{c c c c c c c c c c c c c c c c c c c $	HUGHES, Mark		1-4	1-4	0-0	1	0	1	1	3	2	1	0	1	2
$\begin{array}{c c c c c c c c c c c c c c c c c c c $	ERNSTHAUSEN, Parker		4-4	0-0	0-0	0	1	1	2	8	1	0	0	0	18
$ \begin{array}{ c c c c c c c c c c c c c c c c c c c$	CUSTER, Ryan		1-3	0-1	0-0	1	1	2	1	2	0	0	0	0	8
$ \begin{array}{c c c c c c c c c c c c c c c c c c c $	Team					4	1	5							
StrS: Initial:         01/r         000%         2alhali:         317         17.0%         Game         3.28         10.7%         Relowali	Totals		23-68	3-28	6-9	11	24	35	16	55	15	11	2	5	20
$\begin{tabular}{ c c c c c c c c c c c c c c c c c c c$	FT % 1st Half. 1-1 100.0%		id half: 5	-8 62		ime:	6-9	0						1	
$ \begin{array}{c c c c c c c c c c c c c c c c c c c $															
$ \begin{array}{c c c c c c c c c c c c c c c c c c c $			FG-FGA		FT-FTA	Off	Def	Tot	PF	TP	Λ		_		
$ \begin{array}{c c c c c c c c c c c c c c c c c c c $															
$ \begin{array}{c c c c c c c c c c c c c c c c c c c $		£													
$ \begin{array}{ c c c c c c c c c c c c c c c c c c c$	SMITS, Derrik	_	1-1	0-0	0-0	0	0	0	5	2	1	0	0	1	1
JOKEPH, Max         14         0.2         0.0         0         3         0         2         1         0         1         3         2           SORGLA, Junne         24         0.0         0.4         0         3         3         4         1         3         1         3         2         1         0         1         3         2         1         0         1         3         2         1         0         1         3         2         1         1         3         2         0         0         1         1         3         1         1         0         2         1         1         3         1         1         1         3         1         1         1         1         1         3         1         1         1         1         1         1         3         1         1         0	SMITS, Derrik BRADFORD, Micah	c g	1-1 3-5	0-0 1-3	0-0	0	0	0	5 2	2	1	0	0	1	1-
SORDLIA, Junne         24         0.0         0.0         0.3         3         4         1         1         3         1         3         1         3         1         3         1         3         1         3         1         3         1         3         1         3         1         3         1         3         1         3         1         3         1         3         1         3         1         1         1         2         1         1         1         1         2         1         1         1         1         1         1         2         1         1         1         2         1         1         0         2         1         1         0         2         1         1         1         2         2         0         0         0         0         0         0         0         0         0         0         0         0         0         0         0         0         0         1         1         1         2         2         0         0         0         0         1         1         1         2         2         1         1         1         1	SMITS, Derrik BRADFORD, Micah WALKER, Tevonn	c g	1-1 3-5 4-9	0-0 1-3 1-6	0-0 0-0 3-3	0 0 0	0 1 6	0 1 6	5 2 2	2 7 12	1 0 0	0 2 2	0 0 1	1 0 2	14 13 31
WILLIAMS, Lexus         1-3         1-3         0-0         0         4         4         0         3         2         1         1         0         2           KISER, John         0-0         0-0         0         0         2         2         0         0         0         0         2         1         1         0         2           Team         1         3         4         0         3         5         39         17         70         12         12         6         7         20           IC% Inclifit 1425         55.0%         2xablal:         9.26         20         10.0% <td< td=""><td>SMITS, Derrik BRADFORD, Micah WALKER, Tevonn HAMMINK, Shane</td><td>c g g</td><td>1-1 3-5 4-9 4-10</td><td>0-0 1-3 1-6 3-5</td><td>0-0 0-0 3-3 4-6</td><td>0 0 0 0 0</td><td>0 1 6 2</td><td>0 1 6 2</td><td>5 2 2 2</td><td>2 7 12 15</td><td>1 0 0</td><td>0 2 2 3</td><td>0 0 1 0</td><td>1 0 2 0</td><td>14 13 31</td></td<>	SMITS, Derrik BRADFORD, Micah WALKER, Tevonn HAMMINK, Shane	c g g	1-1 3-5 4-9 4-10	0-0 1-3 1-6 3-5	0-0 0-0 3-3 4-6	0 0 0 0 0	0 1 6 2	0 1 6 2	5 2 2 2	2 7 12 15	1 0 0	0 2 2 3	0 0 1 0	1 0 2 0	14 13 31
KSER, John         0.0         0.0         0.0         0.0         0.2         2         0.0         0.2         0.0         0.7           Team         23.51         7.23         17.20         3.56         39         17         70         12         12         0.7         20           IfG*Initiate 1425         560%         2ablet 6         24         0.0%         6mm         23.51         7.23         17.20         3.56         39         17         70         12         12         0         0         0.0%	SMITS, Derrik BRADFORD, Micah WALKER, Tevonn HAMMINK, Shane JOSEPH, Max	c g g	1-1 3-5 4-9 4-10 1-4	0-0 1-3 1-6 3-5 0-2	0-0 0-0 3-3 4-6 0-0	0 0 0 0 0 0 0	0 1 6 2 3	0 1 6 2 3	5 2 2 2 0	2 7 12 15 2	1 0 0 1	0 2 2 3 0	0 0 1 0 1 0 1	1 0 2 0 3	14 13 31 31 25
Team         1         3         4         2           Totals         23-51         7-23         17-20         3         36         39         17         70         12         12         6         7         20           FG% trifile         14.25         50.0%         20 dabit         9.36         34.0%         Gmc         25.51         55.0%         20.0%         56.0%         20.0%	SMITS, Derrik BRADFORD, Micah WALKER, Tevonn HAMMINK, Shane JOSEPH, Max SOROLLA, Jaume	c g g	1-1 3-5 4-9 4-10 1-4 2-4	0-0 1-3 1-6 3-5 0-2 0-0	0-0 0-0 3-3 4-6 0-0 0-0	0 0 0 0 0 0 0 0 0 0 0	0 1 6 2 3 3	0 1 6 2 3 3	5 2 2 2 0 3	2 7 12 15 2 4	1 0 1 1 1	0 2 2 3 0 1	0 0 1 0 1 3	1 0 2 0 3 1	14 13 31 31 25 20
Totals         23-51         7-23         17-20         3         36         91         17         70         12         12         6         7         20           FG % In Half         1425         560%         2nd half         926         34.6%         Game: 32-51         451%         Death           FG % In Half         142         38.5%         2nd half         210         00%         Game: 32-53         451%         Beath	SMITS, Derrik BRADFORD, Micah WALKER, Tevonn HAMMINK, Shane JOSEPH, Max SOROLLA, Jaune WILLIAMS, Lexus	c g g	1-1 3-5 4-9 4-10 1-4 2-4 1-3	0-0 1-3 1-6 3-5 0-2 0-0 1-3	0-0 0-0 3-3 4-6 0-0 0-0 0-0 0-0	0 0 0 0 0 0 0 0 0 0 0 0 0 0 0 0 0 0 0 0	0 1 6 2 3 3 4	0 1 6 2 3 3 4	5 2 2 2 0 3 0	2 7 12 15 2 4 3	1 0 1 1 1 2	0 2 2 3 0 1 1	0 0 1 0 1 3 1 1 1 1 1 1 1 1 1 1 1 1 1 1	1 0 2 0 3 1 0	14 13 31 31 25 20 20
FG % 1st Half: 14-25 56.0% 2nd half: 9-26 34.6% Game: 23-51 45.1% Death 3FG % 1st Half: 5-13 38.5% 2nd half: 2-10 20.0% Game: 7-23 30.4% Rebout	SMITS, Derrik BRADFORD, Micah WALKER, Tevonn HAMMINK, Shane JOSEPH, Max SOROLLA, Jaume WILLIAMS, Lexus KISER, John	c g g	1-1 3-5 4-9 4-10 1-4 2-4 1-3	0-0 1-3 1-6 3-5 0-2 0-0 1-3	0-0 0-0 3-3 4-6 0-0 0-0 0-0 0-0	000000000000000000000000000000000000000	0 1 6 2 3 3 4 2	0 1 6 2 3 3 4 2	5 2 2 2 0 3 0	2 7 12 15 2 4 3	1 0 1 1 1 2	0 2 2 3 0 1 1 0	0 0 1 0 1 3 1 1 1 1 1 1 1 1 1 1 1 1 1 1	1 0 2 0 3 1 0	14 13 31 31 25 20
	SMITS, Derrik BRADFORD, Micah WALKER, Tevonn HAMMINK, Shane JOSEPH, Max SOROLLA, Jaume WILLIAMS, Lexus KISER, John Team	c g g	1-1 3-5 4-9 4-10 1-4 2-4 1-3 0-0	0-0 1-3 1-6 3-5 0-2 0-0 1-3 0-0	0-0 0-0 3-3 4-6 0-0 0-0 0-0 0-0 0-0	0 0 0 0 0 0 0 0 0 0 1	0 1 6 2 3 3 4 2 3 3	0 1 6 2 3 3 4 2 4 2	5 2 2 2 0 3 0 0 0	2 7 12 15 2 4 3 0	1 0 1 1 1 2 2	0 2 2 3 0 1 1 0 2	0 0 1 0 1 3 1 0 0	1 0 2 0 3 1 0 0	1+ 13 3 22 20 20

# Game #19 Monday, Jan. 16, 2017 Valpo 80, Green Bay 56



### led for 01:42. VALPO led for 35:16. Game was tied for 03:02.

### Game #22 Sunday, Jan. 29, 2017 Valpo 65, Northern Kentucky 58

#### Official Basketball Box Score -- Game Totals -- Final Statistics Northern Kentucky vs Valparaiso 01/29/17 1:30 p.m. at Valparaiso, Ind. (ARC)

Northern Kentucky 58 • 14-9 (5-5) 2 D. 
 Player

 0
 GARNETT, Jordan

 25
 WILLIAMS, Carson

 34
 MCDONALD, Drew

 25
 MURRAY, Cole

 30
 HOLLAND II, Lavon

 36
 GARRETT, Jeff

 11
 FAULKNER, Mason
 G-FGA FT-FTA Off Def Tot FG-FGA 2-3 1-3 4-12 3-9 5-10 0-1 3-9 2-2 3-9 0-1 0-0 1-5 3-9 2-4 0-0 2-5 0-0 0-2 1-4 0-0 1-2 0-0 0-0 0-0 0-0 0-0 0-0 2 0 2 2 1 2 3 0 2 0 0 0 0 1 2 3 2 4 7 1 1 2 4 0 13 GILLIS, Bre 0-0 2-7 1 0 0 1 WALTON, Dantes Team 29 20

200

Off 2nd Fast T/O Chance Break Bench 11 10 4 20 11 12 4 15

Score tied - 3 times. Lead changed - 3 times

Points Paint NKU 24 VALDO 26

Valparaiso 65 • 1	5-4 (8-1)		Total		Ptr		lebounds			al xa
FT % 1st Half:		0.0%	2nd half:	2-4	50.0%	Game:	2-8	25.0%		3
	9-19	45.2% 47.4%	2nd half: 2nd half:	9-27 1-12	33.3% 8.3%	Game: Game:		39.7% 32.3%		Deadball Rebounds

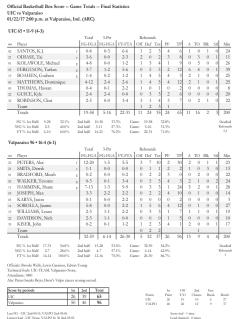
20	Player		PG-PGA	ro-roa	L1-L1V	On	Der	101	PT	112	- 71	10	DIC	- 50	AIID
25	PETERS, Alec	ſ	4-15	2-8	6-7	1	11	12	1	16	3	5	0	3	39
21	SMITS, Demik	c	0-0	0-0	1-2	- 0	- 1	1	2	1	- 0	- 1	- 1	0	12
01	BRADFORD, Micah	g	3-6	3-5	0-0	- 0	2	2	2	9	1	2	0	- 1	22
((2	WALKER, Tevonn	g	1-10	0-2	1-2	5	6	11	2	3	2	0	0	- 0	31
11	HAMMINK, Shane	g	7-13	3-7	4-4	1	3	4	1	21	2	3	0	0	- 34
03	JOSEPH, Max		1-3	0-2	0-0	1	- 1	2	3	2	3	0	1	- 0	19
14	SOROLLA, Jaume		4-4	0-0	0-0	2	1	- 3	1	8	1	0	1	- 0	22
15	WILLIAMS, Lexus		1-3	1-3	0-0	- 0	2	2	0	3	- 1	2	0	- 0	14
33	KISER, John		1-1	0-0	0-0	1	1	2	1	2	1	0	1	- 0	7
	Team					4	- 1	5				- 1			
	Totals		22-55	9-27	12-15	15	29	44	13	65	14	14	4	4	200
	FG % 1st Half: 14-29	48.3% 2	nd half: 8	-26 30	8% Ga	anc:	22-55		10.0%						Deadball
	3FG % 1st Half: 5-12						9-27		33.3%					F	teboards
	FT % 1st Half: 5-6	83.3% 2	nd half:	7-9 77	8% Ga	ume:	12-15	1	30.0%						0,1

Officials: Steve McJunkins, Tim Stewart, Earl Walton Technical fouls: Northern Kentucky-None. Valparaiso-None

Score by periods	1st	2nd	Total
Northern Kentucky	27	21	
Valparaiso	38	27	65

Last PG - NKU 2nd-00.55, VALPO 2nd-05.52. Largest lead - NKU by 6 1st-19:20, VALPO by 14 1st-04:04. NKU led for 05:28. VALPO led for 30:59. Game was tied for 03:33.

# Game #20 Sunday, Jan. 22, 2017 Valpo 96, UIC 65



# Game #23 Thursday, Feb. 2, 2017 Valpo 71, Milwaukee 53

Official Basketball Box Score -- Game Totals -- Final Statistic Valparaiso vs Milwaukee 02/02/17 7 p.m. at Milwaukee, Wis. (UWM Panther Arena) Valparaiso 71 • 19-4, 9-1 HL 
 Rebounds

 IFI-ITA
 Off Def Tot PF
 PF

 8-8
 1
 6
 7
 4

 0-0
 0
 1
 1
 2

 1.2
 0
 5
 5
 2

 2.2
 1
 5
 6
 3

 1.1
 0
 2
 2
 0
 0

 ##
 Player

 25
 PETERS, Alec

 21
 SMITS, Derrik

 01
 BRADFORD, Micali

 02
 WALKER, Tevonn

 11
 HAMMINK, Shane

 03
 JOSEPH, Max
 G-FG 5-12 1-1 5-8 2-7 5-11 2-3 G-FG. 4-5 0-0 3-4 1-3 1-4 0-1 4 2 2 30 18 32 27 29 21 2 2 3 0 1 3 2 2 JOSHITI, Max KARYS, Jason SOROLLA, Jaume WILLIAMS, Lexus DAVIDSON, Nick LEVINGSTON SIMON, C KISER, John Taum 2-0 0-0 3-3 0-3 0-0 0-0 0-0 0-0 0-0 3-6 0-0 0-0 0-0 0-0 0-0 0 0 3 1 0-0 0-0 0-2 0-0 0-0 0-0 0 0 0 0 0 9
0 1
1 1 0 0 0 Team Totals 23-48 9-19 16-21 6 200 
 FG % 1st Half:
 10-26
 38.5%

 3FG % 1st Half:
 5-11
 45.5%

 FT % 1st Half:
 1-1
 100.0%
 2nd half: 13-22 59.1% 2nd half: 4-8 50.0% 2nd half: 15-20 75.0% Game: 23-48 Game: 9-19 Game: 16-21 Deadball Rebounds Milwaukee 53 • 8-16, 4-7 HL FT-FTA Off Def Tot PF Player
 PRAHL, Brett
 STULL, Brock G-FG/ 2-4 3-7 4-8 6-16 1-2 0-2 Min 15 28 27 34 27 9 26 1 0-0 1-3 2-5 4-12 0-0 0-1 3-5 0-0 1-2 1-1 0-2 0-0 1-3 0-0 0-0 0-0 0-0 0-0 0-0 0 0 0 0 0 1 2 0 1 2 JOHNSON, Jeremy WICHMANN, Cody HAAS, August BARNES, Bryce 2 3 4 1 1 2 0 BELL, Jeremiah PETERSON, Baylor STUDER, Dan 2-7 0-0 0-0 2-4 0-2 0-3 0-0 0-0 0-0 0-1 2 0 0 4 0 24 NZE, Bryce HARVEY, Car Team Totals 200 20-52 7.2 
 FG % 1st Half
 8-24
 33.3%
 2nd half
 12-28
 42.9%
 Game:
 20-52
 38.5%

 SFG % 1st Half
 1-7
 14.3%
 2nd half
 618
 33.3%
 Game:
 20-52
 28.5%

 FT % 1st Half
 2-6
 33.3%
 2nd half
 618
 33.3%
 Game:
 613
 46.2%

 FT % 1st Half
 2-6
 33.3%
 2nd half
 4.7
 57.1%
 Game:
 6-13
 46.2%
 Deadball Rebounds on, Chris Beaver Score by periods 
 In
 Off
 2nd
 Fast

 Points
 Paint
 T/O
 Chance
 Bench

 VALPO
 22
 14
 9
 8
 14

 UWM
 24
 8
 8
 4
 9
 Last FG - VALPO 2nd-02:53, UWM 2nd-01:22. Langest lead - VALPO by 23 2nd-11:04, UWM None. VALPO led for 39:20. UWM led for 00:00. Game was Score tied - 0 times. Lead changed - 0 times



Official Baskethall Box Score -- Game Totals -- Final Statistics

# 2016-17 Crusader

# **Men's Basketball Game Notes**

Contact: AARON LEAVITT Aaron.Leavitt@valpo.edu

Office: 219.464.6953 Cell: 219.476.6680 www.valpoathletics.com

Valpo Sports Media Relations Athletics-Recreation Center 1009 Union Street Valparaiso IN 46383

# Game #24 Saturday, Feb. 4, 2017 Green Bay 86, Valpo 69

Va	lparaiso 69 • 19-5, 9-2 H	L														
				Total	3-Ptr		Re	bound	łs .							
aπ	Player			FG-FGA	FG-FGA	FT-FTA	Off	Def	Tot	PF	TP	Α	TO	Blk	Stl	M
11	HAMMINK, Shane		f	4-9	3-5	1-2	- 0	4	4	4	12	3	3	0	1	- 2
25	PETERS, Alec		f	7-12	3-6	3-4	3	5	8	1	20	2	4	0	0	- 3
21	SMITS, Derrik		с	1-2	0-0	0-0	- 0	1	1	1	2	- 0	2	1	0	1
01	BRADFORD, Micah		8	2-8	0-4	1-2	1	1	2	2	5	0	1	0	0	- 2
02	WALKER, Tevonn		8	6-16	1-7	3-6	1	6	7	4	16	2	1	0	- 0	- 3
05	JOSEPH, Max			3-4	1-2	2-3	1	1	2	5	- 9	- 1	1	0	- 1	- 2
14	SOROLLA, Jaume			1-3	0-0	0-0	- 0	- 0	- 0	5	2	2	1	2	- 0	- 1
15	WILLIAMS, Lexus			0-4	0-2	0-0	- 0	0	- 0	0	- 0	- 1	0	1	- 1	- 1
33	KISER, John			1-2	0-1	1-1	1	- 4	5	2	- 3	- 1	- 0	0	2	- 1
	Team						- 0	3	- 3				1			
	Totals			25-60	8-27	11-18	7	25	32	24	- 69	12	14	- 4	5	20
Gn	een Bay 86 • 15-9, 9-3 H	L		an 1												
		L		Total	3-Ptr			bound	· .	R.C.	ml			7.8		
na	Player	L		FG-FGA	FG-FGA		Off	Def	Tot	PF	TP		то	Blk	Stl	
nu 01	Player KANTER, Kerem	L	ſ	FG-FGA 6-14	FG-FGA 2-3	3-6	Off 2	Def 7	Tot 9	2	17	0	0	0	0	2
44 45	Player KANTER, Kerem LOWE, Kenneth	L	f	FG-FGA 6-14 4-10	FG-FGA 2-3 0-0	3-6 3-4	Off 2 2	Def 7 3	Tot 9 5	2	17 11	0	0	0	0	2
45 02	Player KANTER, Kerem LOWE, Kenneth BOTZ, Turner	L.	f g	FG-FGA 6-14 4-10 4-8	FG-FGA 2-3 0-0 4-7	3-6 3-4 0-0	Off 2 2 3	Def 7 3 5	Tot 9 5 8	2 1 2	17 11 12	0 2 1	0 1 0	0 0 1	0 3 0	2
45 02 03	Player KANTER, Kerem LOWE, Kenneth BOTZ, Turner SMALL, Khalil	L	f g g	FG-FGA 6-14 4-10 4-8 3-8	FG-FGA 2-3 0-0 4-7 0-1	3-6 3-4 0-0 2-2	Off 2 3 5	Def 7 3 5 4	Tot 9 5 8 9	2 1 2 3	17 11 12 8	0 2 1 0	0 1 0 3	0 0 1 0	0 3 0	22
45 02 03 32	Player KANTER, Kerem LOWE, Kenneth BOTZ, Turner SMALL, Khalil FINDLAY, Tevin	L	f g	FG-FGA 6-14 4-10 4-8 3-8 1-6	FG-FGA 2-3 0-0 4-7 0-1 0-2	3-6 3-4 0-0 2-2 1-2	Off 2 2 3 5 2	Def 7 3 5 4 5	Tot 9 5 8 9 7	2 1 2 3 0	17 11 12 8 3	0 2 1 0 7	0 1 0 3 0	0 0 1 0 0	0 3 0 1	M 2 2 2 2 2 2 2
111 01 02 03 32 00	Player KANTER, Kerem LOWE, Kenneth BOTZ, Turner SMALL, Khald FINDLAY, Tevin JONES, Warren	L	f g g	FG-FGA 6-14 4-10 4-8 3-8 1-6 2-6	FG-FGA 2-3 0-0 4-7 0-1 0-2 0-1	3-6 3-4 0-0 2-2 1-2 8-11	Off 2 3 5 2 2 2	Def 7 3 5 4 5 2	Tot 9 5 8 9 7 4	2 1 2 3 0 4	17 11 12 8 3 12	0 2 1 0 7 3	0 1 0 3 0 1	0 0 1 0 0 0	0 3 0 1 1 0	2 2 2 2 2 2 2 2 2
101 45 02 03 32 00 23	Player KANTER, Kerem LOWE, Kenneth BOTZ, Turner SMALL, Khala FINDLAY, Tevin JONES, Warren HURDLE, Jamar	L	f g g	FG-FGA 6-14 4-10 4-8 3-8 1-6 2-6 4-8	FG-FGA 2-3 0-0 4-7 0-1 0-2 0-1 0-1 0-1	3-6 3-4 0-0 2-2 1-2 8-11 0-0	Off 2 3 5 2 2 2 2 2	Def 7 3 5 4 5 2 0	Tot 9 5 8 9 7 4 2	2 1 2 3 0 4 4	17 11 12 8 3 12 8	0 2 1 0 7	0 1 0 3 0 1 1	0 0 1 0 0 0 0	0 3 0 1 1 0 2	2 2 2 2 2 2 2 2 1
111 01 45 02 03 32 00 23 34	Player KANTER, Kerneth BOTZ, Turner SMALL, Khaläl FINDLAY, Tevin JONES, Warren HURDLE, Jamar COOPER, Charles	L	f g g	FG-FGA 6-14 4-10 4-8 3-8 1-6 2-6	FG-FGA 2-3 0-0 4-7 0-1 0-2 0-1	3-6 3-4 0-0 2-2 1-2 8-11	Off 2 3 5 2 2 2	Def 7 3 5 4 5 2	Tot 9 5 8 9 7 4	2 1 2 3 0 4	17 11 12 8 3 12	0 2 1 0 7 3 0	0 1 0 3 0 1	0 0 1 0 0 0	0 3 0 1 1 0	2 2 2 2 2 2 2 2 1 2 2 2 2 2 2 2 2 2 2 2
111 01 45 02 03 32 00 23 34	Player KANTER, Kerem LOWE, Kenneth BOTZ, Turner SMALL, Khala FINDLAY, Tevin JONES, Warren HURDLE, Jamar	L	f g g	FG-FGA 6-14 4-10 4-8 3-8 1-6 2-6 4-8 4-8 4-8	FG-FGA 2-3 0-0 4-7 0-1 0-2 0-1 0-1 0-1 0-1	3-6 3-4 0-0 2-2 1-2 8-11 0-0 7-10	Off 2 3 5 2 2 2 2 0	Def 7 3 5 4 5 2 0 5	Tot 9 5 8 9 7 4 2 5	2 1 2 3 0 4 4 2	17 11 12 8 3 12 8 15	0 2 1 0 7 3 0 1	0 1 0 3 0 1 1 2	0 0 1 0 0 0 0 0 0	0 3 0 1 1 0 2 1	2 2 2 2 2 2 2 2 1 2 2 2 2 2 2 2 2 2 2 2
101 45 02 03 32 00 23	Player KANTER, Kerem LOWE, Kenneth BOTZ, Turner SMALL, Khalil FINDLAY, Tevin JONES, Warren HURDLE, Jamar COOPER, Charles JESPERSON, David	L	f g g	FG-FGA 6-14 4-10 4-8 3-8 1-6 2-6 4-8 4-8 4-8	FG-FGA 2-3 0-0 4-7 0-1 0-2 0-1 0-1 0-1 0-1	3-6 3-4 0-0 2-2 1-2 8-11 0-0 7-10	Off 2 3 5 2 2 2 0 0 0	Def 7 3 5 4 5 2 0 5 0 5 0	Tot 9 5 8 9 7 4 2 5 0	2 1 2 3 0 4 4 2	17 11 12 8 3 12 8 15	0 2 1 0 7 3 0 1	0 1 0 3 0 1 1 2	0 0 1 0 0 0 0 0 0	0 3 0 1 1 0 2 1	
111 01 45 02 03 32 00 23 34	Player KANTER, Kerem LOWE, Kenneth BOTZ, Turner SMALL, Khalil FINDLAY, Tevin JONES, Warten HURDLE, Jamar GOOPER, Charles JESPERSON, David Team Totals FG% is trilalie 5-10	51.6%	f g g g 2 2	FG-FGA 6-14 4-10 4-8 3-8 1-6 2-6 4-8 4-8 0-0 28-68 ad half: 12 ad half: 11	FG-FGA 2-3 0-0 4-7 0-1 0-2 0-1 0-1 0-1 0-1 0-1 0-1 0-1 0-1	3-6 3-4 0-0 2-2 1-2 8-11 0-0 7-10 0-0 24-35 4% Ga 7% Ga	Off 2 2 3 5 2 2 2 2 2 2 0 0 0 2 2 0 0 0 2 2 0 0 0 2 0 0 0 2 0 0 0 2 0	Def 7 3 5 4 5 2 0 5 0 5 0 2 3 3 28-68 6-16	Tot 9 5 8 9 7 4 2 5 0 4 5 3	2 1 2 3 0 4 4 4 2 0 18 1.2% 7.5%	17 11 12 8 3 12 8 15 0	0 2 1 0 7 3 0 1 0	0 1 0 3 0 1 1 2 0	0 0 1 0 0 0 0 0 0	0 3 0 1 1 0 2 1 0 8	2 2 2 2 2 2 2 2 2 2 2 2 2 2 0 2 0 20 2 0 20 0 20 0 20 0 2 0 2
101 45 02 03 32 00 23 34 42	Player KANTER, Keneth BOTZ, Turner SMALL, Khall FNDLAY, Tevin JONES, Warten HURDLE, Janar COOPER, Charles JESPEBON, David Team Totals RCS to Hilf 6.51 SRCS to Hilf 6.51 SRCS to Hilf 6.51 SRCS to Hilf 6.51	51.6% 50.0% 54.5% cki, Anth	f g g 2 2 2 2 000y	FG-FGA 6-14 4-10 4-8 3-8 1-6 2-6 4-8 4-8 0-0 28-68 ad half: 12 ad half: 12 ad half: 18 Starris	FG-FGA 2-3 0-0 4-7 0-1 0-1 0-1 0-1 0-1 0-1 0-0 6-16 337 32	3-6 3-4 0-0 2-2 1-2 8-11 0-0 7-10 0-0 24-35 4% Ga 7% Ga	Off 2 2 3 5 2 2 2 2 2 2 0 0 0 2 20 mc:	Def 7 3 5 4 5 2 0 5 0 5 0 2 3 3 28-68 6-16	Tot 9 5 8 9 7 4 2 5 0 4 5 3	2 1 2 3 0 4 4 4 2 0 18 1.2%	17 11 12 8 3 12 8 15 0	0 2 1 0 7 3 0 1 0	0 1 0 3 0 1 1 2 0	0 0 1 0 0 0 0 0 0	0 3 0 1 1 0 2 1 0 8	2 2 2 2 2 2 2 2 2 2 2 2 2 2 2 2 0 20 20
110 01 45 02 03 32 00 23 34 42 00ff5 Tech	Player KANTER, Kereen LOWE, Kenneh BOTZ, Turner SMALL, Khalil FRNDLAY, Tevin JONES, Waren HURDLE, Janar OODER, Charles JESPERSON, David Team Totals FG% to table 5-10 PT% to table 5-10 PT% to table 5-10	51.6% 50.0% 54.5% cki, Anth	f g g 2 2 2 2 000y	FG-FGA 6-14 4-10 4-8 3-8 1-6 2-6 4-8 4-8 0-0 28-68 ad half: 12 ad half: 12 ad half: 18 Starris	FG-FGA 2-3 0-0 4-7 0-1 0-2 0-1 0-1 0-1 0-1 0-1 0-1 0-1 0-1	3-6 3-4 0-0 2-2 1-2 8-11 0-0 7-10 0-0 24-35 4% Ga 7% Ga	Off 2 2 3 5 2 2 2 2 2 2 0 0 0 2 2 0 0 0 2 2 0 0 0 2 0 0 0 2 0 0 0 2 0	Def 7 3 5 4 5 2 0 5 0 5 0 2 3 3 28-68 6-16	Tot 9 5 8 9 7 4 2 5 0 4 5 3	2 1 2 3 0 4 4 4 2 0 18 1.2% 7.5%	17 11 12 8 3 12 8 15 0	0 2 1 0 7 3 0 1 0	0 1 0 3 0 1 1 2 0	0 0 1 0 0 0 0 0 0	0 3 0 1 1 0 2 1 0 8	2 2 2 2 2 2 2 2 2 2 2 2 2 2 0 2 0 20 2 0 20 0 20 0 20 0 2 0 2
01 45 02 03 34 42 00 23 34 42 00f6 Teel Atte	Paper KANTER, Kerem LOWE, Kanneh BOTZ, Turner SMALJ, Khall FINDLAY, Tevin JONES, Warnen HURDLE, Jamar COOPER, Charles JESPERSON, David Team Totals Totals Totals Totals Totals Totals Totals Totals	51.6% 50.0% 54.5% cki, Anth ireen Bay	f	FG-FGA 6-14 4-10 4-8 3-8 1-6 2-6 4-8 4-8 4-8 0-0 28-68 ad half 12 ad half 18 surris nc. 2nd T	FG-FGA 2-3 0-0 4-7 0-1 0-1 0-1 0-1 0-1 0-1 0-1 0-1 0-1 0-1	3-6 3-4 0-0 2-2 1-2 8-11 0-0 7-10 0-0 24-35 4% Ga 7% Ga	Off 2 2 3 5 2 2 2 2 2 2 0 0 0 2 2 0 0 0 2 2 0 0 0 2 0 0 0 2 0 0 0 2 0	Def 7 3 5 4 5 2 0 5 0 2 33 28-68 6-16 24-35	Tot 9 5 8 9 7 4 2 5 0 4 2 5 0 4 5 3	2 1 2 3 0 4 4 4 2 0 18 12% 7.5% 8.6%	17 11 12 8 3 12 8 15 0 86	0 2 1 0 7 3 0 1 0 1 0 14	0 1 0 3 0 1 1 1 2 0 8 8	0 0 1 0 0 0 0 0 0 1	0 3 0 1 1 0 2 1 0 8 8	2 2 2 2 2 2 2 2 1 2 2 2 2 0 2 0 2 0 0 2 0 0 6
01 45 02 00 23 34 42 00 54 42 00 54 8 00 50 00 50 00 50 00 50 00 50 00 00 23 54 54 54 54 55 50 55 50 55 55 55 55 55 55 55 55 55	Player KANTER, Kenem LOWE, Kanneh BOTZ, Turner SMALL, Kialli FINDLAY, Tevin JONES, Warnen HURDLE, Jamar COOPER, Charles JISPERSON, David Team Totals FG's Itel Indië - 540 STC's Itel I	51.0% 50.0% 54.5% 1 3 3	f g g g 2 2 2 2 2 0 00y -No	FG-FGA 6-14 4-10 4-8 3-8 1-6 2-6 4-8 1-6 2-6 4-8 4-8 0-0 28-68 ad half 12 ad half 18 Surris ac. 2ad T 35	FG-FGA 2-3 0-0 4-7 0-1 0-1 0-1 0-1 0-1 0-1 0-1 0-1 0-1 0-1	3-6 3-4 0-0 2-2 1-2 8-11 0-0 7-10 0-0 24-35 4% Ga 7% Ga	Off 2 2 3 5 2 2 2 2 2 2 0 0 0 2 2 0 0 0 2 2 0 0 0 2 0 0 0 2 0 0 0 2 0	Def 7 3 5 4 5 2 0 5 0 5 0 2 3 3 28-68 6-16	Tot 9 5 8 9 7 4 2 5 0 4 2 5 0 4 5 3	2 1 2 3 0 4 4 4 2 0 18 1.2% 7.5% 8.6%	17 11 12 8 3 12 8 15 0 8 86	0 2 1 0 7 3 0 1 0 1 0 1 4	0 1 0 3 0 1 1 1 2 0 8	0 0 1 0 0 0 0 0 0 1	0 3 0 1 1 0 2 1 0 8 8	2 2 2 2 2 2 2 2 2 2 2 2 2 2 0 2 0 20 2 0 20 0 20 0 20 0 2 0 2

Largest lead - VALPO by 2 1st-1950, GB by 25 2nd-1057. VALPO led for 00:31. GB led for 38:24. Game was ied for 00:2

### Game #27 Friday, Feb. 17, 2017 Oakland 82, Valpo 71

Official Basketball Box Score – Game Totals – Final Statistics Valparaiso vs Oakland 2/17/117 p.m. at Rochester, Mich (The Blacktop at O'rena)

			Total	3-Ptr		Rc	bound	±s							
Player			FG-FGA	FG-FGA	FT-FTA	Off	Def	Tot	PF	TP	Α	TO	Blk	Stl	Mi
PETERS, Alec		f	9-18	2-4	2-4	- 0	5	5	2	22	1	1	0	0	3
SMITS, Derrik		с	2-5	0-0	0-1	0	1	1	2	- 4	1	2	1	0	1
BRADFORD, Mic	ah		2-5	0-3	0-1	- 0	1	1	2	- 4	2	2	0	0	2
WALKER, Teyonr	1		0-1	0-1	0-0	0	2	2	4	0	1	1	0	1	1
HAMMINK, Shan			6-12	3.7	0-0	1	- 4	5	4	15	2	2	1	1	- 3
JOSEPH, Max			3-10	1-4	1-2	1	0	1	1	8	1	1	0	1	2
SOROLLA, Jaume			5-6	0-0	4-4	2	7	- 9	4	14	0	0	2	0	2
WILLIAMS, Lexus			2-4	0-2	0-0	0	0	0	5	4	0	0	0	1	1
			0-0	0.0	0.0	0	0	0	0	0	0	0	0	0	
			0-0	0-0	0-0	0	3		0	0	1	0	0		
Totals		_	29.61	6.21	7.12				24	71	0	9	4	4	20
										- 11			4		_
FG % 1st Half: 11-28															Dead
															Rebou 0
			Total	3-Ptr											
Player			FG-FGA	FG-FGA	FT-FTA	Off	Def	Tot	PF	TP	A	TO	Blk	Stl	Μ
HAYES, Jalen		£	4-15	1-1	5-6	2	8	10	1	14	3	3	1	1	3
BROCK, Isaiah		£	3-6	0-0	1-2	- 3	1	- 4	-4	7	0	0	- 4	- 0	- 2
NEELY, Brailen			1-1	0-0	0-0	- 0	5	5	1	2	- 4	3	0	0	- 2
DORSEY-WALKI	ER, S.	5	1-7	0-5	3-4	- 0	5	5	4	5	5	- 4	0	0	3
WALKER, Martez			7-13	2-7	7.9	- 0	3	- 3	2	23	2	1	1	2	3
DANIELS, Nick			4-7	4-6	4-4	1	3	- 4	1	16	1	0	0	0	- 2
BRECHTING, Br	ıd		4-6	0-0	4-6	1	3	4	2	12	0	0	1	1	1
HILL-MAIS, Xavie	r		0-1	0-0	0-0	0	0	- 0	0	0	0	0	0	0	
PALOMBIZIO, CI	hris		0-0	0-0	0-0	- 0	0	- 0	0	- 0	0	0	0	0	
CUMBERLAND.	laevin		1-1	1-1	0-0	0	1	1	0	3	1	0	0	0	
Team						3	2	5							
Totals			25-57	8-20	24-31	10	31	41	15	82	16	11	7	4	20
FG % 1st Half: 13-31	41.9%														Dead
															Rebou 5
	WALKER, Tesonn MAMDENS, Shar, Tesonn (OSEPH, Max SOROLLA, Junes MULLIAMS, Leaus DAVIDSON, Nick KISEE, John Team Toals G % Is that 311 Team Toals G % Is that 311 Team Toals MBCOK, Isaah BROCK, IS	WARER, Teconom (MARDAN), Same (OSEPPI, Max (SOEP), Max (SOED), Jame (WILLIANS, Lease ADVIDSON, Ned (Solida), Lease (Solida), L	WALKER, Teroon         r           (SEEPH), Max         SOKEDLA, Junne           (SOKEDLA, Junne)         SOKEDLA, Junne           SOKEDLA, Junne         SOKEDLA, Junne           WILLIAMS, Lexus         SOKEDLA, Junne           SOKEDLA, Junne         SOKEDLA, Junne           Totals         Gam           Goal         Totals           Goal         Software           HAYES, Junne         F           HAYES, Junne         F           MARKER, Software         F           DORSEY, WALKER, Software         F           DAWELY, Keinelle         F           MALVER, Marker         F           DAWELY, Keinelle         F           MALVER, Marker         F           DAWELS, Keinel         F           MALVER, Marker         F           DAWELS, Keinel         F           MALMER, Marker         F           MALVER, Marker         F           MALVER, Marker         F           MALVER, Marker         F           MALVER, MARKER, S         Fe           MALMER, S         Fe           MALMER, MARKER, S         Fe           MALVER, MARKER, S         Fe	WALKER, Teconn         0.1           WALKER, Teconn         6.12           OKEPH JAMEN, Shue         5.10           SKOLLA, Jume         5.6           SKOLLA, SKOL         0.0           Gain         2.94           SKOLLA, SKOL         3.6           MULHAR, SKOL         0.0           Total         7.5           Mare         1.6           MULKER, Marce         1.7           MULKER, Marce         1.7           MARKER, MARCE         1.7           MARKER, MARCE         4.4           MULMAR, SKore         0.0           MULMAR, MARCE, SKOR         1.7           MULHAR, MARCE         4.4           MULMAR, MARCE         0.0           MULARAR, MARCE         0.0	WALKER, Freeman         61         0.1         0.1           OKSEPH, Max         5.01         1.4         1.4           SORDLA, James         5.6         0.0         0.0           WILLIAMS, Leass         2.4         0.2         0.0           SORDLA, James         0.0         0.0         0.0           MULLIAMS, Leass         2.4         0.2         0.0           Sortified         1.25         2.4         0.2           Gain         2.90.1         6.01         0.0           Gain         2.90.1         6.21         5.7           Gradi         5.7         2.84.14         5.8         5.8           Gain         2.90.1         6.21         5.9         5.8           Marce         1.3         2.7         2.84.14         5.9         5.8           Marce         1.6         2.64.14         5.9         5.8         5.8           Marce         1.6         1.6         5.8         6.4         6.0           MARSER, Maine         6         1.1         1.0         0.0         0.0         0.0         0.0         0.0         0.0         0.0         0.0         0.0         0.0         0.0 </td <td>WALKER, Kreenen         0.1         0.1         0.0           MALKER, Kreenen         6         3.7         0.0           OKSEPH, Jame         5.6         0.0         4.4           MALMINNS, Jame         5.6         0.0         4.4           SORDLA, Jame         5.6         0.0         4.4           WILLIAMS, Lexus         0.0         0.0         0.0           SORDLA, Jame         2.4         0.2         0.0           SORDLA, Jame         2.4         0.2         0.0           SORDLA, Jame         2.4         0.2         0.0         0.0           Cam         2.4         0.2         0.2         0.0         0.0           Cam         2.9         1         6.21         7.12         0.5         5.56         6.6           Cas Intild S11         2.9         2.9         1         5.56         6.7         3.56         6.7         5.56         6.7         5.56         6.7         5.56         6.7         5.56         6.8         5.56         6.7         5.56         6.7         5.56         6.7         5.56         6.7         5.56         6.7         5.56         6.7         5.57         5.56         <td< td=""><td>WALKER, Recommendation         0.1         0.1         0.1         0.1         0.1           OSEPHI, Max         5         6         7         0.0         1           OSEPHI, Max         5.6         0.0         1.4         1.2         1           OSEPHI, Max         5.6         0.0         0.4         0.0         0.0           SORDLA, Jume         5.6         0.0         0.0         0.0         0.0         0.0           MULLANS, Leass         2.4         0.2         1.6         0.0         0.0         0.0           Staff, John         2.9         2.4         1.2         7.1         5.2         1.4         1.2         1.5           Gain         2.9         2.4         0.2         7.1         7.2         0.0         0</td><td><math display="block">\begin{array}{c c c c c c c c c c c c c c c c c c c </math></td><td><math display="block">\begin{split} &amp; WAKER  \operatorname{Ferron} &amp; \mathbf{e} &amp; 0.1 &amp; 0.1 &amp; 0.0 &amp; 0.2 &amp; 2 &amp; 2 &amp; 0 \\ &amp; OSEPH  Ans &amp; \mathbf{s} &amp;</math></td><td><math display="block">\begin{split} &amp; \text{WALKER}, Freedmann &amp; 0.1 &amp; 0.1 &amp; 0.0 &amp; 0.0 &amp; 0.2 &amp; 2 &amp; 4 \\ &amp; \text{(NSEPII, Alama)} &amp; \text{(Same)} &amp; </math></td><td><math display="block"> \begin{split} &amp; \text{WAKER}, Freemer \\ &amp; \text{for } 1 &amp; 01 &amp; 00 &amp; 0 &amp; 2 &amp; 2 &amp; 4 &amp; 0 \\ &amp; \text{OSEPH}, Max &amp; \text{for } 14 &amp; 12 &amp; 1 &amp; 0 &amp; 1 &amp; 1 &amp; 8 \\ &amp; \text{OSEPH}, Max &amp; \text{for } 50 &amp; 14 &amp; 12 &amp; 1 &amp; 0 &amp; 1 &amp; 1 &amp; 8 \\ &amp; \text{OSEPH}, Max &amp; \text{for } 24 &amp; 02 &amp; 00 &amp; 0 &amp; 0 &amp; 0 &amp; 5 &amp; 4 \\ &amp; \text{WILLIANS, Leave } &amp; 24 &amp; 02 &amp; 00 &amp; 0 &amp; 0 &amp; 0 &amp; 0 &amp; 0 &amp; 0 \\ &amp; \text{WILLIANS, Leave } &amp; 24 &amp; 02 &amp; 00 &amp; 0 &amp; 0 &amp; 0 &amp; 0 &amp; 0 &amp; 0 \\ &amp; \text{WILLIANS, Leave } &amp; 24 &amp; 02 &amp; 100 &amp; 0 &amp; 0 &amp; 0 &amp; 0 &amp; 0 &amp; 0 \\ &amp; \text{Gam} &amp; 00 &amp; 00 &amp; 00 &amp; 00 &amp; 0 &amp; 0 &amp; 0 &amp; 0 &amp; </math></td><td><math display="block">\begin{array}{c c c c c c c c c c c c c c c c c c c </math></td><td><math display="block">\begin{split} &amp; \text{WALKER} \left[ \begin{array}{cccccccccccccccccccccccccccccccccccc</math></td><td><math display="block"> \begin{split} &amp; \text{WAKER}, Recommendation of the set o</math></td><td><math display="block"> \begin{split} &amp; \text{WAKER}, Freem &amp; c &amp; 612 &amp; 01 &amp; 01 &amp; 02 &amp; 2 &amp; 4 &amp; 0 &amp; 1 &amp; 1 &amp; 0 &amp; 1 \\ &amp; \text{OSEPPI Max} &amp; c &amp; 612 &amp; 77 &amp; 0.0 &amp; 1 &amp; 4 &amp; 5 &amp; 41 &amp; 10 &amp; 1 \\ &amp; \text{OSEPPI Max} &amp; 510 &amp; 14 &amp; 12 &amp; 1 &amp; 0 &amp; 1 &amp; 0 &amp; 1 \\ &amp; \text{OSEPPI Max} &amp; 540 &amp; 04 &amp; 44 &amp; 2 &amp; 1 &amp; 0 &amp; 1 &amp; 1 &amp; 8 &amp; 1 &amp; 1 &amp; 0 &amp; 1 \\ &amp; \text{OSEPPI Max} &amp; 540 &amp; 04 &amp; 44 &amp; 2 &amp; 1 &amp; 0 &amp; 1 &amp; 1 &amp; 8 &amp; 1 &amp; 1 &amp; 0 &amp; 1 \\ &amp; \text{OSEPPI Max} &amp; 24 &amp; 02 &amp; 00 &amp; 0 &amp;</math></td></td<></td>	WALKER, Kreenen         0.1         0.1         0.0           MALKER, Kreenen         6         3.7         0.0           OKSEPH, Jame         5.6         0.0         4.4           MALMINNS, Jame         5.6         0.0         4.4           SORDLA, Jame         5.6         0.0         4.4           WILLIAMS, Lexus         0.0         0.0         0.0           SORDLA, Jame         2.4         0.2         0.0           SORDLA, Jame         2.4         0.2         0.0           SORDLA, Jame         2.4         0.2         0.0         0.0           Cam         2.4         0.2         0.2         0.0         0.0           Cam         2.9         1         6.21         7.12         0.5         5.56         6.6           Cas Intild S11         2.9         2.9         1         5.56         6.7         3.56         6.7         5.56         6.7         5.56         6.7         5.56         6.7         5.56         6.8         5.56         6.7         5.56         6.7         5.56         6.7         5.56         6.7         5.56         6.7         5.56         6.7         5.57         5.56 <td< td=""><td>WALKER, Recommendation         0.1         0.1         0.1         0.1         0.1           OSEPHI, Max         5         6         7         0.0         1           OSEPHI, Max         5.6         0.0         1.4         1.2         1           OSEPHI, Max         5.6         0.0         0.4         0.0         0.0           SORDLA, Jume         5.6         0.0         0.0         0.0         0.0         0.0           MULLANS, Leass         2.4         0.2         1.6         0.0         0.0         0.0           Staff, John         2.9         2.4         1.2         7.1         5.2         1.4         1.2         1.5           Gain         2.9         2.4         0.2         7.1         7.2         0.0         0</td><td><math display="block">\begin{array}{c c c c c c c c c c c c c c c c c c c </math></td><td><math display="block">\begin{split} &amp; WAKER  \operatorname{Ferron} &amp; \mathbf{e} &amp; 0.1 &amp; 0.1 &amp; 0.0 &amp; 0.2 &amp; 2 &amp; 2 &amp; 0 \\ &amp; OSEPH  Ans &amp; \mathbf{s} &amp;</math></td><td><math display="block">\begin{split} &amp; \text{WALKER}, Freedmann &amp; 0.1 &amp; 0.1 &amp; 0.0 &amp; 0.0 &amp; 0.2 &amp; 2 &amp; 4 \\ &amp; \text{(NSEPII, Alama)} &amp; \text{(Same)} &amp; </math></td><td><math display="block"> \begin{split} &amp; \text{WAKER}, Freemer \\ &amp; \text{for } 1 &amp; 01 &amp; 00 &amp; 0 &amp; 2 &amp; 2 &amp; 4 &amp; 0 \\ &amp; \text{OSEPH}, Max &amp; \text{for } 14 &amp; 12 &amp; 1 &amp; 0 &amp; 1 &amp; 1 &amp; 8 \\ &amp; \text{OSEPH}, Max &amp; \text{for } 50 &amp; 14 &amp; 12 &amp; 1 &amp; 0 &amp; 1 &amp; 1 &amp; 8 \\ &amp; \text{OSEPH}, Max &amp; \text{for } 24 &amp; 02 &amp; 00 &amp; 0 &amp; 0 &amp; 0 &amp; 5 &amp; 4 \\ &amp; \text{WILLIANS, Leave } &amp; 24 &amp; 02 &amp; 00 &amp; 0 &amp; 0 &amp; 0 &amp; 0 &amp; 0 &amp; 0 \\ &amp; \text{WILLIANS, Leave } &amp; 24 &amp; 02 &amp; 00 &amp; 0 &amp; 0 &amp; 0 &amp; 0 &amp; 0 &amp; 0 \\ &amp; \text{WILLIANS, Leave } &amp; 24 &amp; 02 &amp; 100 &amp; 0 &amp; 0 &amp; 0 &amp; 0 &amp; 0 &amp; 0 \\ &amp; \text{Gam} &amp; 00 &amp; 00 &amp; 00 &amp; 00 &amp; 0 &amp; 0 &amp; 0 &amp; 0 &amp; </math></td><td><math display="block">\begin{array}{c c c c c c c c c c c c c c c c c c c </math></td><td><math display="block">\begin{split} &amp; \text{WALKER} \left[ \begin{array}{cccccccccccccccccccccccccccccccccccc</math></td><td><math display="block"> \begin{split} &amp; \text{WAKER}, Recommendation of the set o</math></td><td><math display="block"> \begin{split} &amp; \text{WAKER}, Freem &amp; c &amp; 612 &amp; 01 &amp; 01 &amp; 02 &amp; 2 &amp; 4 &amp; 0 &amp; 1 &amp; 1 &amp; 0 &amp; 1 \\ &amp; \text{OSEPPI Max} &amp; c &amp; 612 &amp; 77 &amp; 0.0 &amp; 1 &amp; 4 &amp; 5 &amp; 41 &amp; 10 &amp; 1 \\ &amp; \text{OSEPPI Max} &amp; 510 &amp; 14 &amp; 12 &amp; 1 &amp; 0 &amp; 1 &amp; 0 &amp; 1 \\ &amp; \text{OSEPPI Max} &amp; 540 &amp; 04 &amp; 44 &amp; 2 &amp; 1 &amp; 0 &amp; 1 &amp; 1 &amp; 8 &amp; 1 &amp; 1 &amp; 0 &amp; 1 \\ &amp; \text{OSEPPI Max} &amp; 540 &amp; 04 &amp; 44 &amp; 2 &amp; 1 &amp; 0 &amp; 1 &amp; 1 &amp; 8 &amp; 1 &amp; 1 &amp; 0 &amp; 1 \\ &amp; \text{OSEPPI Max} &amp; 24 &amp; 02 &amp; 00 &amp; 0 &amp;</math></td></td<>	WALKER, Recommendation         0.1         0.1         0.1         0.1         0.1           OSEPHI, Max         5         6         7         0.0         1           OSEPHI, Max         5.6         0.0         1.4         1.2         1           OSEPHI, Max         5.6         0.0         0.4         0.0         0.0           SORDLA, Jume         5.6         0.0         0.0         0.0         0.0         0.0           MULLANS, Leass         2.4         0.2         1.6         0.0         0.0         0.0           Staff, John         2.9         2.4         1.2         7.1         5.2         1.4         1.2         1.5           Gain         2.9         2.4         0.2         7.1         7.2         0.0         0	$\begin{array}{c c c c c c c c c c c c c c c c c c c $	$\begin{split} & WAKER  \operatorname{Ferron} & \mathbf{e} & 0.1 & 0.1 & 0.0 & 0.2 & 2 & 2 & 0 \\ & OSEPH  Ans & \mathbf{s} &$	$\begin{split} & \text{WALKER}, Freedmann & 0.1 & 0.1 & 0.0 & 0.0 & 0.2 & 2 & 4 \\ & \text{(NSEPII, Alama)} & \text{(Same)} & $	$ \begin{split} & \text{WAKER}, Freemer \\ & \text{for } 1 & 01 & 00 & 0 & 2 & 2 & 4 & 0 \\ & \text{OSEPH}, Max & \text{for } 14 & 12 & 1 & 0 & 1 & 1 & 8 \\ & \text{OSEPH}, Max & \text{for } 50 & 14 & 12 & 1 & 0 & 1 & 1 & 8 \\ & \text{OSEPH}, Max & \text{for } 24 & 02 & 00 & 0 & 0 & 0 & 5 & 4 \\ & \text{WILLIANS, Leave } & 24 & 02 & 00 & 0 & 0 & 0 & 0 & 0 & 0 \\ & \text{WILLIANS, Leave } & 24 & 02 & 00 & 0 & 0 & 0 & 0 & 0 & 0 \\ & \text{WILLIANS, Leave } & 24 & 02 & 100 & 0 & 0 & 0 & 0 & 0 & 0 \\ & \text{Gam} & 00 & 00 & 00 & 00 & 0 & 0 & 0 & 0 & $	$\begin{array}{c c c c c c c c c c c c c c c c c c c $	$\begin{split} & \text{WALKER} \left[ \begin{array}{cccccccccccccccccccccccccccccccccccc$	$ \begin{split} & \text{WAKER}, Recommendation of the set o$	$ \begin{split} & \text{WAKER}, Freem & c & 612 & 01 & 01 & 02 & 2 & 4 & 0 & 1 & 1 & 0 & 1 \\ & \text{OSEPPI Max} & c & 612 & 77 & 0.0 & 1 & 4 & 5 & 41 & 10 & 1 \\ & \text{OSEPPI Max} & 510 & 14 & 12 & 1 & 0 & 1 & 0 & 1 \\ & \text{OSEPPI Max} & 540 & 04 & 44 & 2 & 1 & 0 & 1 & 1 & 8 & 1 & 1 & 0 & 1 \\ & \text{OSEPPI Max} & 540 & 04 & 44 & 2 & 1 & 0 & 1 & 1 & 8 & 1 & 1 & 0 & 1 \\ & \text{OSEPPI Max} & 24 & 02 & 00 & 0 & 0 & 0 & 0 & 0 & 0 & 0 &$

# Game #25 Thursday, Feb. 9, 2017 Valpo 78, Cleveland State 57

#### Official Basketball Box Score -- Game Totals -- Final Statistics Cleveland State vs Valparaiso 02/09/17 7:00 p.m. at Valparaiso, Ind. (ARC) Cleveland State 57 • 7-18 (3-10) Payer Payer SLOAN, Derek SLOAN, Denote LDWARK, Robot DIWARK, Robot TOUARS, Robot TOUARS, Robot TOUARS, Robot CARPINTE, Robot MAUGHT, Anthony GURINTE, Robot MAUGHT, Nothony LAUSTOR, Notace LAUSTOR, Namanas LEVITT, Duniel Team TP A TO Blk 2 0 1 0 23 23 22 14 8 0 1 2 7 13 4 Team 200 FG % 1st Half 10-27 37.0% 3FG % 1st Half 2-9 22.2% FT % 1st Half 2-2 100.0% Deadball Rebounds 2nd half: 13-35 37.1% Game: 23-62 2nd half: 2-10 20.0% Game: 4-19 2nd half: 5-9 55.6% Game: 7.11



 1st
 2nd
 Total

 24
 33
 57

 44
 34
 78

Game #27 Sunday, Feb. 19, 2017 Valpo 83, Detroit Mercy 63

# Official Basketball Box Score -- Game Totals -- Final Statistics Valparaiso vs Detroit Mercy

			Total	3-Ptr		Re	boun	±s							
аυ	Player		FG-FGA	FG-FGA	FT-FTA	Off	Def	Tot	PF	TP	A	TO	Blk	Stl	Min
23	PETERS, Alec	f	8-16	3-7	1-1	- 0	5	5	3	20	- 3	1	1	- 0	26
14	SOROLLA, Jaume	с	2-8	0-0	3-5	-4	2	6	3	7	- 0	- 0	1	- 0	20
02	WALKER, Tevonn	g	5-10	1-3	0-0	5	6	11	1	11	2	- 0	0	- 1	22
11	HAMMINK, Shane	g	6-10	2-5	1-3	0	- 4	- 4	1	15	1	- 3	2	- 0	27
15	WILLIAMS, Lexus	g	3-4	1-1	0-0	2	- 0	2	- 3	7	2	- 0	- 0	- 0	22
01	BRADFORD, Micah		2-8	1-4	0-1	0	2	2	3	5	- 4	1	0	2	19
03	JOSEPH, Max		2-5	1-3	2-2	1	1	2	- 4	7	2	1	- 0	- 1	19
05	KARYS, Jason		0-1	0-1	0-0	0	0	- 0	0	- 0	- 0	- 0	0	- 1	2
21	SMITS, Derrik		4-5	0-0	0-1	0	2	2	2	8	1	1	1	- 0	16
22	DAVIDSON, Nick		0-2	0-1	1-2	0	2	2	0	1	1	- 0	0	- 0	9
30	LEVINGSTON SIMON, C.		0-1	0-0	0-0	0	1	1	1	- 0	- 0	- 0	0	- 0	- 4
33	KISER, John		1-3	0-1	0-0	2	2	- 4	1	2	- 0	1	1	- 0	14
	Team					1	3	- 4							
	Totals		33-73	9-26	8-15	15	30	45	22	83	16	8	6	5	200
	FG % 1st Half: 15-29 51.7%	2	nd half: 18	3-44 40.	9% Ga	me:	33-73		15.2%						Deadba
	3FG % 1st Half: 4-9 44.4%						9-26		34.6%					1	Rebound
	FT % 1st Half: 3-7 42.9%	- 2	nd half: 3	5-8 62	5% Ga	ante:	8-15		53.3%						2

Dei	roit Mercy 63 • 6-21, 4-11 HI	-	Total	3.Ptr			hourse								
	Player				FT-FTA		Def		PF	TP	А	то	DT.	Stl	Min
13	LONG, Cole		2-6	1-2	0.0	1	2	3		5	0	10	0	0	19
		1						0			0				
21	HOGAN, Jaleel	f	4.9	0-0	4-10	4	3	7	3	12		4	0	0	25
01	ALLEN, Corey	g	3.9	1-4	2-4	2	2	-4	2	9	2	2	0	1	28
02	ROBINSON, Patrick	g	5-8	4-7	0-0	1	- 4	5	2	14	1	- 0	0	- 0	31
23	MCFOLLEY, Josh	g	2-9	1-6	3-3	- 0	- 4	- 4	- 3	8	- 3	1	- 0	1	- 30
04	BLACK, DeShawndre		1-4	1-2	3-4	- 0	1	1	0	6	1	1	0	0	18
11	WILLIAMS, Jarod		0-3	0-1	0-0	- 0	3	3	2	0	1	2	0	0	17
12	EICHLER, Malik		1-3	1-2	2-2	1	2	3	1	5	0	0	0	0	7
25	BLACKSHEAR, Gerald		1-2	0-0	2-4	1	3	- 4	3	4	1	2	0	0	17
55	CARTER III, Ed		0-2	0-2	0-0	0	2	2	0	0	2	1	0	1	8
	Team					1	4	5				1			
	Totals		19-55	9-26	16-27	11	30	41	18	63	11	15	0	3	200
	FG % 1st Half: 8-27 29.6%						19-55		34.5%						Deadbal
	3FG % 1st Half: 5-14 35.7%			-12 33	3% Ga		9-26		\$4.6%						Rebound
	FT % 1st Half: 8-11 72.7%	2	nd half: 8	-16 50	.0% Ga	ene:	16-27	-	59.3%						6
<u>.</u>	ials: Steve MeJunkins, Chris Beaver, I	a de la composición d													
	nical fouls: Valparaiso-None. Detroit														
	idance: 2003	,													
Scor	e by periods	1st	2nd T	otal					In	Of	¥	2nd	E		

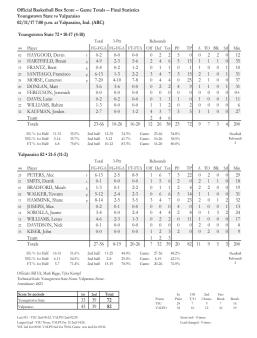
#### Valparaiso Detroit Move 37 46 83 29 34 63 Last FG - VALPO 2nd-03:06, DETMERCY 2nd-00:50. Largest lead - VALPO by 27 2nd-07:32, DETMERCY by 1 1st-09:45.



In Off 2nd Fast Points Paint T/O Chance Break Bench CSU 22 8 11 2 20 VALPO 44 11 16 8 32

Score tied - 2 times. Lead changed - 0 times.

# Game #26 Saturday, Feb. 11, 2017 Valpo 82, Youngstown State 72



# Game #28 Tuesday, Feb. 21, 2017 Valpo 67, Milwaukee 61

Official Basketball Box Score – Game Totals – Final Statistics Milwaukee vs Valparaiso 02/21/17 7:00 p.m. at Valparaiso, Ind. (ARC) Milwaukee 61 • 8-21 (4-12) Player
 PRAHL, Brett
 STULL, Brock FG-FGA FG-FGA FT-FTA Off Def Tot PF A TO Bk 
 RG-FGA
 FG-FGA

 5.8
 0.0

 8.12
 6.7

 2.6
 0.2

 1.5
 0.3

 0.1
 0.1

 5.6
 1.2

 0.4
 0.2

 0.0
 0.0

 3.5
 0.0

 1.2
 0.1
 2-3 0-0 0-0 0-1 0-1 1-2 0-0 1-2 0-0 JOHNSON, Jeremy WICHMANN, Cody HAAS, August BARNES, Bryce BELL, Jeremiah STUDER, Dan NZE, Bryce 31 HARVEY, Cameron Team 25-49 7.18 200 4.0 2nd half: 14-25 56.0% Game: 25-49 2nd half: 3-8 37.5% Game: 7-18 2nd half: 3-7 42.9% Game: 4-9 FG % 1st Half: 11-24 45.8% 3FG % 1st Half: 4-10 40.0% FT % 1st Half: 1-2 50.0% 51.0% 38.9% 44.4% Deadball Rebounds Valparaiso 67 • 23-6 (13-3) T-FT/ 3-4 0-0 ## Player 23 PETERS, Ale G-FG/ 8-17 2-4 Min 33 3 2 0 2 1 2 SOROLLA, laume 30 31 32 10 4 21 1 19 10 0 0-2 0-1 0-1 0-0 1-2 WALKER, Tevon 4-10 3-5 2-3 0-1 3-4 0-0 1-3 2-2 1-2 1-2 2-2 0-0 2-2 1-2 0-0 0-0 0-0 0-0 1 HAMMINK, Shane DAVIDSON, Nick BRADFORD, Micah 0 1 BRADFORD, Mica JOSEPH, Max KARYS, Jason WILLIAMS, Lexus SMITS, Derrik KISER, John 1-2 0-0 0-2 0-0 1-2 0 Team 26-51 200 
 FG % 1st Half:
 13.24
 54.2%
 2nd half:
 13.27
 48.1%
 Game:
 26.51
 51.0%

 3FG % 1st Half:
 3-10
 30.0%
 2nd half:
 3-9
 33.3%
 Game:
 6-19
 31.6%

 FT % 1st Half:
 2-2
 100.0%
 2nd half:
 7-10
 70.0%
 Game:
 9-12
 75.0%
 Deadball Rebounds Officials: Paul Szele, Rob Kue Technical fouls: Milwaukee-N Attendence: 3512 
 In
 Off
 2nd
 Fast

 Points
 Paint
 T/O
 Chunce
 Beach
 Bench

 UWM
 28
 10
 0
 2
 21

 VALPO
 32
 12
 11
 6
 19

 Ist
 2nd
 Total

 27
 34
 61

 31
 36
 67
 FG - UWM 2nd-00:07, VALPO 2nd-02:08. gist land - UWM by 3 1st-18:51, VALPO by 11 2nd-00:37. Score tied - 6 times.

### 2016-2017 Valparaiso Men's Basketball Valparaiso Combined Team Statistics (as of Feb 23, 2017) All games

RECORD:	OVERALL	HOME	AWAY	NEUTRAL
ALL GAMES	23-6	15-2	6-4	2-0
CONFERENCE	13-3	8-1	5-2	0-0
NON-CONFERENCE	10-3	7-1	1-2	2-0

					Total		3-Poir	nt	F-Thro	w		Rebou	inds									
##	Player	gp-gs	min	avg	fg-fga	fg%	3fg-fga	3fg%	ft-fta	ft%	off	def	tot	avg	pf	dq	а	to	blk	stl	pts	avg
25	PETERS, Alec	29-29	1019	35.1	218-468	.466	58-160	.363	172-194	.887	74	219	293	10.1	64	0	64	71	11	23	666	23.0
11	HAMMINK, Shane	29-29	924	31.9	151-299	.505	34-104	.327	106-131	.809	25	92	117	4.0	57	1	78	76	10	28	442	15.2
02	WALKER, Tevonn	27-27	756	28.0	95-229	.415	24-80	.300	80-99	.808.	41	111	152	5.6	80	1	34	35	1	32	294	10.9
23	x-ADEKOYA, Jubril	9-9	260	28.9	26-58	.448	7-14	.500	18-24	.750	11	35	46	5.1	33	2	6	22	5	11	77	8.6
14	SOROLLA, Jaume	28-5	532	19.0	63-122	.516	0-0	.000	32-44	.727	47	81	128	4.6	59	1	17	24	28	5	158	5.6
03	JOSEPH, Max	28-2	602	21.5	47-116	.405	15-48	.313	36-51	.706	22	51	73	2.6	66	2	51	26	9	25	145	5.2
15	WILLIAMS, Lexus	29-17	667	23.0	54-130	.415	23-73	.315	17-25	.680	8	57	65	2.2	58	1	59	38	4	38	148	5.1
01	BRADFORD, Micah	29-11	398	13.7	39-126	.310	19-69	.275	14-24	.583	4	39	43	1.5	40	0	25	32	0	9	111	3.8
21	SMITS, Derrik	29-15	347	12.0	42-84	.500	0-3	.000	12-29	.414	16	41	57	2.0	62	2	20	29	16	4	96	3.3
22	DAVIDSON, Nick	20-1	156	7.8	9-25	.360	4-13	.308	6-8	.750	6	14	20	1.0	9	0	16	5	1	0	28	1.4
33	KISER, John	21-0	156	7.4	10-19	.526	1-6	.167	6-7	.857	11	27	38	1.8	15	0	13	4	3	3	27	1.3
05	KARYS, Jason	10-0	17	1.7	2-9	.222	2-8	.250	3-4	.750	0	1	1	0.1	1	0	1	4	0	1	9	0.9
30	LEVINGSTON SIMON,	8-0	16	2.0	2-6	.333	0-0	.000	0-0	.000	1	1	2	0.3	5	0	0	0	0	1	4	0.5
	Team										43	53	96					12				
	Total	29	5850		758-1691	.448	187-578	.324	502-640	.784	309	822	1131	39.0	549	10	384	378	88	180	2205	76.0
	Opponents	29	5850		705-1736	.406	210-652	.322	373-548	.681	292	692	984	33.9	586	-	375	367	91	179	1993	68.7

### x-Inactive player

TEAM STATISTICS	VALPO	OPP		Date	Opponent		Score	Att.
SCORING	2205	1993		11/11/16	SOUTHERN UTAH	W	79-65	3560
Points per game	76.0	68.7		11/12/16	TRINITY CHRISTIAN	W	89-75	2588
Scoring margin	+7.3	-		11/14/16	COPPIN STATE	W	78-58	1972
FIELD GOALS-ATT	758-1691	705-1736		11-17-16	at Oregon	L	54-76	7509
Field goal pct	.448	.406		11-21-16	vs Alabama	W	68-60	2107
3 POINT FG-ATT	187-578	210-652		11/23/16	vs BYU	W	92-89	0
3-point FG pct	.324	.322		11/27/16	BALL STATE	W	79-73	3166
3-pt FG made per game	6.4	7.2		11/29/16	RHODE ISLAND	W	65-62	4149
FREE THROWS-ATT	502-640	373-548		12-7-16	at KENTUCKY	L	63-87	21805
Free throw pct	.784	.681		12/10/16	at Missouri State	W	84-81	6147
F-Throws made per game	17.3	12.9		12/17/16	INDIANA STATE	W	89-71	2172
REBOUNDS	1131	984		12/22/16	SANTA CLARA	Lo2	80-87	1854
Rebounds per game	39.0	33.9		12/28/16	CHICAGO STATE	W	80-61	2024
Rebounding margin	+5.1	-	*	12/30/16	at UIC	W	70-59	3826
ASSISTS	384	375	*	01/06/17	OAKLAND	L	66-78	3872
Assists per game	13.2	12.9	*	01/08/17	DETROIT MERCY	W	81-74	1776
TURNOVERS	378	367	*	01/12/17	at Youngstown State	W	78-62	2517
Turnovers per game	13.0	12.7	*	1/14/17	at Cleveland State	W	78-67	1831
Turnover margin	-0.4	-	*	01/16/17	GREEN BAY	W	80-56	3625
Assist/turnover ratio	1.0	1.0	*	01/22/17	UIC	W	96-65	3881
STEALS	180	179	*	01/27/17	WRIGHT STATE	W	70-55	3461
Steals per game	6.2	6.2	*	01/29/17	NORTHERN KENTUCKY	W	65-58	3578
BLOCKS	88	91	*	02/02/17	at Milwaukee	W	71-53	2267
Blocks per game	3.0	3.1	*	2/4/17	at Green Bay	L	69-86	3963
ATTENDANCE	52468	57966	*	02/09/17	CLEVELAND STATE	W	78-57	2455
Home games-Avg/Game	17-3086	10-5586	*	02/11/17	YOUNGSTOWN STATE	W	82-72	4823
Neutral site-Avg/Game	-	2-1054	*	2/17/17	at Oakland	L	71-82	3991
			*	2/19/17	at Detroit Mercy	W	83-63	2003
Score by Periods 1st			*	02/21/17	MILWAUKEE	W	67-61	3512
1		6 2205						
Opponents 929	1047 4 1	3 1993	* -	Conference	game			

### 2016-2017 Valparaiso Men's Basketball Valparaiso Combined Team Statistics (as of Feb 23, 2017) **Conference** games

RECORD:	OVERALL	HOME	AWAY	NEUTRAL
ALL GAMES	13-3	8-1	5-2	0-0
CONFERENCE	13-3	8-1	5-2	0-0
NON-CONFERENCE	0-0	0-0	0-0	0-0

					Total		3-Poir	nt	F-Thro	w		Rebou	inds									
##	Player	gp-gs	min	avg	fg-fga	fg%	3fg-fga	3fg%	ft-fta	ft%	off	def	tot	avg	pf	dq	а	to	blk	stl	pts	avg
25	PETERS, Alec	16-16	546	34.1	111-228	.487	32-81	.395	80-95	.842	35	124	159	9.9	37	0	42	36	5	11	334	20.9
11	HAMMINK, Shane	16-16	477	29.8	78-153	.510	24-64	.375	55-66	.833	10	51	61	3.8	30	0	40	34	5	10	235	14.7
2	WALKER, Tevonn	16-16	433	27.1	55-143	.385	12-47	.255	51-60	.850	21	75	96	6.0	47	1	19	17	1	20	173	10.8
14	SOROLLA, Jaume	16-2	359	22.4	50-90	.556	0-0	.000	23-30	.767	27	58	85	5.3	32	1	15	12	21	4	123	7.7
3	JOSEPH, Max	16-0	338	21.1	31-69	.449	10-31	.323	18-22	.818	9	27	36	2.3	33	2	32	11	2	18	90	5.6
21	SMITS, Derrik	16-14	253	15.8	34-59	.576	0-0	.000	8-20	.400	12	29	41	2.6	43	2	17	21	12	4	76	4.8
15	WILLIAMS, Lexus	16-4	309	19.3	25-65	.385	10-35	.286	6-12	.500	5	26	31	1.9	27	1	22	19	2	14	66	4.1
1	BRADFORD, Micah	16-11	263	16.4	25-76	.329	11-40	.275	5-13	.385	4	22	26	1.6	29	0	18	21	0	5	66	4.1
33	KISER, John	14-0	131	9.4	6-13	.462	1-5	.200	6-7	.857	9	23	32	2.3	13	0	10	3	2	3	19	1.4
22	DAVIDSON, Nick	12-1	66	5.5	5-10	.500	2-4	.500	1-2	.500	3	3	6	0.5	2	0	4	0	0	0	13	1.1
05	KARYS, Jason	7-0	13	1.9	1-7	.143	1-6	.167	3-4	.750	0	0	0	0.0	0	0	0	3	0	1	6	0.9
30	LEVINGSTON SIMON,	5-0	12	2.4	2-5	.400	0-0	.000	0-0	.000	1	1	2	0.4	3	0	0	0	0	1	4	0.8
	Team										21	29	50					8				
	Total	16	3200		423-918	.461	103-313	.329	256-331	.773	157	468	625	39.1	296	7	219	185	50	91	1205	75.3
	Opponents	16	3200		370-951	.389	115-365	.315	193-301	.641	163	375	538	33.6	313	-	205	179	42	94	1048	65.5

### x-Inactive player

STEALS

Steals per game BLOCKS

Blocks per game ATTENDANCE

Score by Periods

Valparaiso

Opponents

Home games-Avg/Game Neutral site-Avg/Game

TEAM STATISTICS	VALPO	OPP		Date	Opponent		Score	Att.
SCORING	1205	1048	,	12/30/16	at UIC	W	70-59	3826
Points per game	75.3	65.5		• 01/06/17	OAKLAND	L	66-78	3872
Scoring margin	+9.8	-		• 01/08/17	DETROIT MERCY	W	81-74	1776
FIELD GOALS-ATT	423-918	370-951		01/12/17	at Youngstown State	W	78-62	2517
Field goal pct	.461	.389		1/14/17	at Cleveland State	W	78-67	1831
3 POINT FG-ATT	103-313	115-365		01/16/17	GREEN BAY	W	80-56	3625
3-point FG pct	.329	.315		01/22/17	UIC	W	96-65	3881
3-pt FG made per game	6.4	7.2		01/27/17	WRIGHT STATE	W	70-55	3461
FREE THROWS-ATT	256-331	193-301		01/29/17	NORTHERN KENTUCKY	W	65-58	3578
Free throw pct	.773	.641		02/02/17	at Milwaukee	W	71-53	2267
F-Throws made per game	16.0	12.1		2/4/17	at Green Bay	L	69-86	3963
REBOUNDS	625	538		02/09/17	CLEVELAND STATE	W	78-57	2455
Rebounds per game	39.1	33.6		• 02/11/17	YOUNGSTOWN STATE	W	82-72	4823
Rebounding margin	+5.4	-		2/17/17	at Oakland	L	71-82	3991
ASSISTS	219	205		2/19/17	at Detroit Mercy	W	83-63	2003
Assists per game	13.7	12.8		02/21/17	MILWAUKEE	W	67-61	3512
TURNOVERS	185	179						
Turnovers per game	11.6	11.2	,	* - Conference	game			
Turnover margin	-0.4	-			-			
Assist/turnover ratio	1.2	1.1						

94

5.9

42

2.6

20398

7-2914 0-0

91 5.7

50

3.1

-

30983

9-3443

Totals

1205

1048

1st 2nd

476 572

582 623

### 2016-2017 Valparaiso Men's Basketball Valparaiso Team Game-by-Game (as of Feb 23, 2017) All games

### TEAM STATISTICS

				<u></u>	I	2 D-1 1		<b>F</b> !!	1		Data		I							
Oppopp	Data	Score		Total	not	3-Pointe		Free the ft-fta			Rebou			f		tla	ык	oti	nto	0.10
Opponent SOUTHERN UTAH	<u>Date</u> 11/11/16	79-65	W	<u>fg-fga</u> 21-57	pct .368	3fg-fga 4-18	pct .222	33-37	pct .892	off 15	def 30	<u>tot</u> 45	avg 45.0	 23	<u>a</u> 9	<u>t/o</u> 10	blk 4	stl 8	<u>pts</u> 79	<u>avg</u> 79.0
TRINITY CHRISTIAN	11/12/16	89-75	W	31-71	.308	4-18 5-27	.222	22-32	.688	19	27	45	45.5	15	19	15	7	14	89	84.0
COPPIN STATE	11/14/16	78-58	W	28-62	.457	5-27	.208	17-21	.810	10	31	40	44.0	19	12	13	4	3	78	82.0
at Oregon	11-17-16	54-76	L	18-56	.321	4-21	.200	14-14	1.000	12	15	27	39.8	22	5	11	3	6	54	75.0
vs Alabama	11-21-16	68-60	W	23-49	.469	7-18	.389	15-21	.714	8	24	32	38.2	19	8	17	1	5	68	73.6
vs BYU	11/23/16	92-89	W	28-64	.438	9-23	.391	27-34	.794	13	29	42	38.8	23	14	15	2	5	92	
BALL STATE	11/27/16	79-73	W	27-64	.422	4-17	.235	21-25	.840	12	24	36	38.4	15	16	14	1	17	79	77.0
RHODE ISLAND	11/29/16	65-62	W	22-48	.458	3-10	.300	18-21	.857	7	28	35	38.0	16	8	17	4	5	65	75.5
at KENTUCKY	12-7-16	63-87	L	23-67	.343	4-15	.267	13-19	.684	18	23	41	38.3	25	6	19	1	8	63	74.1
at Missouri State	12/10/16	84-81	W	30-56	.536	9-25	.360	15-19	.789	11	24	35	38.0	22	17	15	3	4	84	75.1
INDIANA STATE	12/17/16	89-71	W	28-65	.431	11-22	.500	22-27	.815	15	34	49	39.0	21	15	14	1	5	89	76.4
SANTA CLARA	12/22/16	80-87	Lot	29-62	.468	10-26	.385	12-18	.667	6	31	37	38.8	16	13	15	2	3	80	76.7
CHICAGO STATE	12/28/16	80-61	W	27-52	.519	9-19	.474	17-21	.810	6	34	40	38.9	17	23	18	5	6	80	76.9
at UIC	12/30/16	70-59	W	25-59	.424	4-16	.250	16-19	.842	15	26	41	39.1	18	16	13	2	8	70	76.4
OAKLAND	01/06/17	66-78	L	21-58	.362	3-14	.214	21-24	.875	15	24	39	39.1	22	12	16	5	3	66	75.7
DETROIT MERCY	01/08/17	81-74	W	22-42	.524	4-15	.267	33-42	.786	7	30	37	38.9	14	17	20	4	11	81	76.1
at Youngstown State	01/12/17	78-62	W	29-62	.468	6-18	.333	14-18	.778	14	32	46	39.4	20	13	12	0	6	78	76.2
at Cleveland State	1/14/17	78-67	W	22-52	.423	2-11	.182	32-37	.865	14	29	43	39.6	22	9	11	0	4	78	76.3
GREEN BAY	01/16/17	80-56	W	32-69	.464	9-22	.409	7-10	.700	12	39	51	40.2	11	17	8	2	5	80	76.5
UIC	01/22/17	96-65	W	32-59	.542	6-14	.429	26-30	.867	5	32	37	40.0	26	13	9	4	6	96	77.4
WRIGHT STATE	01/27/17	70-55	W	23-51	.451	7-23	.304	17-20	.850	3	36	39	40.0	17	12	12	6	7	70	77.1
NORTHERN KENTUCKY	01/29/17	65-58	W	22-55	.400	9-27	.333	12-15	.800	15	29	44	40.1	13	14	14	4	4	65	76.5
at Milwaukee	02/02/17	71-53	W	23-48	.479	9-19	.474	16-21	.762	5	29	34	39.9	15	11	12	1	6	71	76.3
at Green Bay	2/4/17	69-86	L	25-60	.417	8-27	.296	11-18	.611	7	25	32	39.5	24	12	14	4	5	69	76.0
CLEVELAND STATE	02/09/17	78-57	W	32-62	.516	7-22	.318	7-12	.583	10	31	41	39.6	12	22	9	1	7	78	76.1
YOUNGSTOWN STATE	02/11/17	82-72	W	27-56	.482	8-19	.421	20-26	.769	7	32	39	39.6	20	11	9	5	5	82	76.3
at Oakland	2/17/17	71-82	L	29-61	.475	6-21	.286	7-12	.583	6	24	30	39.2	24	9	9	4	4	71	76.1
at Detroit Mercy	2/19/17	83-63	W	33-73	.452	9-26	.346	8-15	.533	15	30	45	39.4	22	16	8	6	5	83	76.4
MILWAUKEE	02/21/17	67-61	W	26-51	.510	6-19	.316	9-12	.750	7	20	27	39.0	16	15	9	2	5	67	76.0
Valparaiso		2205		758-1691	.448	187-578	.324	502-640	.784	309	822	1131	39.0	549	384	378	88	180	2205	76.0
Opponents		1993		705-1736	.406	210-652	.322	373-548	.681	292	692	984	33.9	586	375	367	91	179	1993	68.7

Games played: 29 Points/game: 76.0 FG Pct: 44.8 3FG Pct: 32.4 FT Pct: 78.4 Rebounds/game: 39.0 Assists/game: 13.2 Turnovers/game: 13.0 Assist/turnover ratio: 1.0 Steals/game: 6.2 Blocks/game: 3.0

### 2016-2017 Valparaiso Men's Basketball Valparaiso Points-Rebounds-Assists (as of Feb 23, 2017) All games

				01	02	03	05	11	14	15
Opponent	Date	Score		BRADFORD,M	WALKER, TEV	JOSEPH,MAX	KARYS, JASO	Hammink,Sh	Sorolla, Ja	WILLIAMS,L
SOUTHERN UTAH	11/11/16	79-65	W	7-1-0	5-5-0	13-6-0	DNP	15-6-5	2-3-0	8-0-1
TRINITY CHRISTIAN	11/12/16	89-75	W	3-4-2	DNP	7-6-4	DNP	18-10-4	3-1-0	6-1-7
COPPIN STATE	11/14/16	78-58	W	12-5-2	DNP	15-4-0	0-0-1	23-7-2	2-1-1	0-2-1
at Oregon	11-17-16	54-76	L	3-0-0	12-6-1	0-3-1	DNP	8-4-0	0-2-0	5-2-1
vs Alabama vs BYU	11-21-16	68-60	W	0-0-0	7-4-1 13-5-1	4-2-2	DNP DNP	10-6-1 23-2-3	4-3-0 0-0-0	3-0-2
BALL STATE	11/23/16 11/27/16	92-89 79-73	W	0-0-0 0-0-0	13-5-1	6-8-5 2-3-1	DNP	23-2-3 16-4-3	0-0-0	12-3-3 14-5-4
RHODE ISLAND	11/29/16	65-62	W	0-0-0	10-7-3	2-3-1	DNP	10-2-3	0-2-0	3-3-1
at KENTUCKY	12-7-16	63-87	L	4-1-1	8-5-1	0-0-0	DNP	8-3-3	8-9-0	2-3-0
at Missouri State	12/10/16	84-81	W	0-1-0	21-6-0	DNP	DNP	15-4-2	6-3-0	12-5-5
INDIANA STATE	12/17/16	89-71	W	8-2-0	15-4-2	1-1-2	0-1-0	16-2-4	8-12-1	8-2-2
SANTA CLARA	12/22/16	80-87	L	0-2-0	7-3-2	2-0-1	DNP	23-4-3	2-6-0	9-5-3
CHICAGO STATE	12/28/16	80-61	W	8-0-2	12-6-1	3-1-2	3-0-0	22-2-5	DNP	0-3-7
at UIC	12/30/16	70-59	W	0-3-1	23-3-0	9-3-3	DNP	4-5-5	4-5-0	1-2-2
OAKLAND DETROIT MERCY	01/06/17 01/08/17	66-78 81-74	L	0-0-0 0-0-0	9-3-1 21-10-2	5-2-3 2-2-1	DNP DNP	10-3-1 23-3-3	11-10-2 4-4-0	7-3-1 6-6-6
at Youngstown State	01/08/17	78-62	W	2-1-2	12-2-0	2-2-1	0-0-0	23-3-3 15-4-3	4-4-0 12-6-1	6-0-0 6-0-0
at Cleveland State	1/14/17	78-67	W	2-1-2	12-2-0	8-2-4	DNP	10-4-5	4-8-0	0-5-1
GREEN BAY	01/16/17	80-56	W	11-2-2	13-10-3	6-3-5	0-0-0	12-5-1	8-4-2	0-1-0
UIC	01/22/17	96-65	W	0-2-0	3-5-2	10-2-0	2-0-0	24-3-5	12-6-0	7-3-1
WRIGHT STATE	01/27/17	70-55	W	7-1-0	12-6-0	2-3-1	DNP	15-2-1	4-3-1	3-4-2
NORTHERN KENTUCKY	01/29/17	65-58	W	9-2-1	3-11-2	2-2-3	DNP	21-4-2	8-3-1	3-2-1
at Milwaukee	02/02/17	71-53	W	14-5-1	7-6-1	5-2-2	0-0-0	12-6-3	9-3-1	0-0-0
at Green Bay	2/4/17	69-86	L	5-2-0	16-7-2	9-2-1	DNP	12-4-3	2-0-2	0-0-1
CLEVELANĎ STATE	02/09/17	78-57	W	3-2-3	6-1-1	6-2-1	3-0-0	15-2-4	12-8-3	9-0-1
YOUNGSTOWN STATE at Oakland	02/11/17 2/17/17	82-72 71-82	W	4-1-2 4-1-2	14-6-1 0-2-1	0-0-1 8-1-1	DNP DNP	23-7-2 15-5-2	8-4-0 14-9-0	11-2-1 4-0-0
at Detroit Mercy	2/19/17	83-63	L W	5-2-4	11-11-2	7-2-2	0-0-0	15-4-1	7-6-0	7-2-2
MILWAUKEE	02/21/17	67-61	W	0-0-0	9-4-1	9-6-2	1-0-0	8-3-3	4-6-2	2-1-3
	02/2 // / /	0, 0,		000	,			000		2.0
Ormania	Data	6		21	22	23	23	30	33	
Opponent	Date	Score		SMITS,DERR	DAVIDSON,N	ADEKOYA,JU	PETERS,ALE	LEVINGSTON	KISER, JOHN	
SOUTHERN UTAH	11/11/16	79-65	W	SMITS,DERR 0-1-0	DAVIDSON,N DNP	ADEKOYA,JU 6-9-0	<b>PETERS,ALE</b> 23-8-3	LEVINGSTON DNP	Kiser, John DNP	
SOUTHERN UTAH TRINITY CHRISTIAN	11/11/16 11/12/16	79-65 89-75	W	SMITS,DERR 0-1-0 0-0-0	DAVIDSON,N DNP 3-1-0	ADEKOYA,JU 6-9-0 13-6-0	PETERS,ALE 23-8-3 36-15-1	LEVINGSTON DNP DNP	KISER,JOHN DNP 0-0-1	
SOUTHERN UTAH TRINITY CHRISTIAN COPPIN STATE	11/11/16 11/12/16 11/14/16	79-65 89-75 78-58	W W	SMITS,DERR 0-1-0 0-0-0 0-2-1	DAVIDSON,N DNP 3-1-0 2-0-0	ADEKOYA,JU 6-9-0 13-6-0 4-4-2	PETERS,ALE 23-8-3 36-15-1 20-8-2	LEVINGSTON DNP DNP 0-0-0	KISER, JOHN DNP 0-0-1 0-2-0	
SOUTHERN UTAH TRINITY CHRISTIAN COPPIN STATE at Oregon	11/11/16 11/12/16 11/14/16 11-17-16	79-65 89-75 78-58 54-76	W W L	SMITS,DERR 0-1-0 0-0-0 0-2-1 0-2-0	DAVIDSON,N DNP 3-1-0 2-0-0 0-0-0	ADEKOYA,JU 6-9-0 13-6-0 4-4-2 2-3-1	PETERS,ALE 23-8-3 36-15-1 20-8-2 24-3-1	LEVINGSTON DNP 0-0-0 DNP	KISER,JOHN DNP 0-0-1 0-2-0 DNP	
SOUTHERN UTAH TRINITY CHRISTIAN COPPIN STATE at Oregon vs Alabama	11/11/16 11/12/16 11/14/16 11-17-16 11-21-16	79-65 89-75 78-58 54-76 68-60	W W L W	SMITS,DERR 0-1-0 0-0-0 0-2-1 0-2-0 0-0-0	DAVIDSON,N DNP 3-1-0 2-0-0 0-0-0 DNP	ADEKOYA,JU 6-9-0 13-6-0 4-4-2 2-3-1 16-3-1	PETERS,ALE 23-8-3 36-15-1 20-8-2 24-3-1 24-10-1	LEVINGSTON DNP 0-0-0 DNP DNP DNP	KISER, JOHN DNP 0-0-1 0-2-0 DNP 0-0-0	
SOUTHERN UTAH TRINITY CHRISTIAN COPPIN STATE at Oregon vs Alabama vs BYU	11/11/16 11/12/16 11/14/16 11-17-16 11-21-16 11/23/16	79-65 89-75 78-58 54-76	W W L	SMITS,DERR 0-1-0 0-0-0 0-2-1 0-2-0 0-0-0 0-0-0	DAVIDSON,N DNP 3-1-0 2-0-0 0-0-0 DNP DNP	ADEKOYA,JU 6-9-0 13-6-0 4-4-2 2-3-1 16-3-1 12-8-1	PETERS,ALE 23-8-3 36-15-1 20-8-2 24-3-1 24-10-1 26-12-1	LEVINGSTON DNP 0-0-0 DNP DNP DNP DNP	KISER,JOHN DNP 0-0-1 0-2-0 DNP 0-0-0 DNP	
SOUTHERN UTAH TRINITY CHRISTIAN COPPIN STATE at Oregon vs Alabama	11/11/16 11/12/16 11/14/16 11-17-16 11-21-16	79-65 89-75 78-58 54-76 68-60 92-89	W W L W W	SMITS,DERR 0-1-0 0-0-0 0-2-1 0-2-0 0-0-0	DAVIDSON,N DNP 3-1-0 2-0-0 0-0-0 DNP DNP DNP DNP DNP	ADEKOYA,JU 6-9-0 13-6-0 4-4-2 2-3-1 16-3-1	PETERS,ALE 23-8-3 36-15-1 20-8-2 24-3-1 24-10-1	LEVINGSTON DNP 0-0-0 DNP DNP DNP	KISER, JOHN DNP 0-0-1 0-2-0 DNP 0-0-0	
SOUTHERN UTAH TRINITY CHRISTIAN COPPIN STATE at Oregon vs Alabama vs BYU BALL STATE RHODE ISLAND at KENTUCKY	11/11/16 11/12/16 11/14/16 11-17-16 11-21-16 11/23/16 11/27/16 11/29/16 12-7-16	79-65 89-75 78-58 54-76 68-60 92-89 79-73 65-62 63-87	W W W W	SMITS,DERR 0-1-0 0-0-0 0-2-1 0-2-0 0-0-0 0-0-0 9-3-1 0-1-0 0-0-0	DAVIDSON,N DNP 3-1-0 2-0-0 0-0-0 DNP DNP DNP DNP DNP 3-3-1	ADEKOYA,JU 6-9-0 13-6-0 4-4-2 2-3-1 16-3-1 12:8-1 4-3-1 13:4-0 7-6-0	PETERS,ALE 23-8-3 36-15-1 20-8-2 24-3-1 24-10-1 26-12-1 23-8-3 27-9-0 23-8-0	LEVINGSTON DNP O-O-O DNP DNP DNP DNP DNP DNP DNP DNP DNP	KISER, JOHN DNP 0-0-1 0-2-0 DNP 0-0-0 DNP DNP DNP 0-0-0	
SOUTHERN UTAH TRINITY CHRISTIAN COPPIN STATE at Oregon vs Alabama vs BYU BALL STATE RHODE ISLAND at KENTUCKY at Missouri State	11/11/16 11/12/16 11/14/16 11-17-16 11-21-16 11/23/16 11/29/16 12-7-16 12/10/16	79-65 89-75 78-58 54-76 68-60 92-89 79-73 65-62 63-87 84-81	W W W W W W U U	SMITS,DERR 0-1-0 0-0-0 0-2-1 0-2-0 0-0-0 0-0-0 9-3-1 0-1-0 0-0-0 2-0-0	DAVIDSON,N DNP 3-1-0 2-0-0 DNP DNP DNP DNP DNP 3-3-1 1-3-6	ADEKOYA,JU 6-9-0 13-6-0 2-3-1 16-3-1 12-8-1 4-3-1 13-4-0 7-6-0 DNP	PETERS,ALE 23-8-3 36-15-1 20-8-2 24-3-1 24-10-1 26-12-1 23-8-3 27-9-0 23-8-0 27-11-3	LEVINGSTON DNP 0-0-0 DNP DNP DNP DNP DNP DNP DNP DNP DNP DNP	KISER, JOHN DNP 0-0-1 0-2-0 DNP 0-0-0 DNP DNP DNP 0-0-0 0-0-0 0-1-1	
SOUTHERN UTAH TRINITY CHRISTIAN COPPIN STATE at Oregon vs Alabama vs BYU BALL STATE RHODE ISLAND at KENTUCKY at Missouri State INDIANA STATE	11/11/16 11/12/16 11/14/16 11-17-16 11-21-16 11/23/16 11/27/16 11/29/16 12/10/16 12/17/16	79-65 89-75 78-58 54-76 68-60 92-89 79-73 65-62 63-87 84-81 89-71	W W W W W W U W W W	SMITS,DERR 0-1-0 0-0-0 0-2-1 0-2-0 0-0-0 9-3-1 0-1-0 0-0-0 0-0-0 2-0-0 0-3-0	DAVIDSON,N DNP 3-1-0 2-0-0 DNP DNP DNP DNP 3-3-1 1-3-6 4-3-2	ADEKOYA,JU 6-9-0 13-6-0 4-4-2 2-3-1 16-3-1 12-8-1 4-3-1 13-4-0 7-6-0 DNP DNP	PETERS,ALE 23-8-3 36-15-1 20-8-2 24-3-1 24-10-1 26-12-1 23-8-3 27-9-0 23-8-0 27-11-3 29-15-2	LEVINGSTON DNP DNP 0-0-0 DNP DNP DNP DNP DNP DNP DNP DNP DNP 0-0-0	KISER,JOHN DNP 0-0-1 0-2-0 DNP 0-0-0 DNP DNP 0-0-0 0-1-1 0-0-0	
SOUTHERN UTAH TRINITY CHRISTIAN COPPIN STATE at Oregon vs Alabama vs BYU BALL STATE RHODE ISLAND at KENTUCKY at Missouri State INDIANA STATE SANTA CLARA	11/11/16 11/12/16 11/14/16 11-17-16 11/23/16 11/27/16 11/29/16 12-7-16 12/10/16 12/17/16 12/22/16	79-65 89-75 78-58 54-76 68-60 92-89 79-73 65-62 63-87 84-81 89-71 80-87	W W W W W W L W W U	SMITS,DERR 0-1-0 0-0-0 0-2-1 0-2-0 0-0-0 9-3-1 0-1-0 0-0-0 2-0-0 0-3-0 2-1-0	DAVIDSON,N DNP 3-1-0 2-0-0 DNP DNP DNP DNP 3-3-1 1-3-6 4-3-2 0-2-3	ADEKOYA,JU 6-9-0 13-6-0 4-4-2 2-3-1 16-3-1 12-8-1 4-3-1 13-4-0 7-6-0 DNP DNP DNP DNP	PETERS,ALE 23-8-3 36-15-1 20-8-2 24-3-1 24-10-1 26-12-1 23-8-3 27-9-0 23-8-0 23-8-0 23-8-0 27-11-3 29-15-2 35-13-1	LEVINGSTON DNP DNP O-0-0 DNP DNP DNP DNP DNP DNP DNP DNP DNP ONP O-0-0 DNP	KISER,JOHN DNP 0-0-1 0-2-0 DNP 0-0-0 DNP DNP 0-0-0 0-1-1 0-0-0 DNP	
SOUTHERN UTAH TRINITY CHRISTIAN COPPIN STATE at Oregon vs Alabama vs BYU BALL STATE RHODE ISLAND at KENTUCKY at Missouri State INDIANA STATE SANTA CLARA CHICAGO STATE	11/11/16 11/12/16 11/14/16 11-17-16 11/23/16 11/27/16 11/29/16 12/17/16 12/10/16 12/17/16 12/22/16 12/28/16	79-65 89-75 78-58 54-76 68-60 92-89 79-73 65-62 63-87 84-81 89-71 80-87 80-61	W W W W W W U U W W U U W	SMITS,DERR 0-1-0 0-0-0 0-2-1 0-2-0 0-0-0 0-0-0 9-3-1 0-1-0 0-0-0 2-0-0 0-3-0 2-1-0 7-3-1	DAVIDSON,N DNP 3-1-0 0-0-0 DNP DNP DNP DNP 3-3-1 1-3-6 4-3-2 0-2-3 2-2-0	ADEKOYA,JU 6-9-0 13-6-0 4-4-2 2-3-1 16-3-1 12-8-1 4-3-1 13-4-0 7-6-0 DNP DNP DNP DNP DNP DNP	PETERS,ALE 23-8-3 36-15-1 20-8-2 24-3-1 24-10-1 26-12-1 23-8-3 27-9-0 23-8-0 23-8-0 27-11-3 29-15-2 35-13-1 15-14-4	LEVINGSTON DNP DNP O-O-O DNP DNP DNP DNP DNP DNP DNP ONP ONP ONP ONP ONP ONP O-O-O DNP 0-0-0	KISER,JOHN DNP 0-0-1 0-2-0 DNP 0-0-0 DNP DNP 0-0-0 0-1-1 0-0-0 DNP 8-3-1	
SOUTHERN UTAH TRINITY CHRISTIAN COPPIN STATE at Oregon vs Alabama vs BYU BALL STATE RHODE ISLAND at KENTUCKY at Missouri State INDIANA STATE SANTA CLARA CHICAGO STATE at UIC	11/11/16 11/12/16 11/14/16 11-21-16 11/23/16 11/27/16 11/29/16 12-7-16 12/10/16 12/17/16 12/22/16 12/28/16 12/30/16	79-65 89-75 78-58 54-76 68-60 92-89 79-73 65-62 63-87 84-81 89-71 80-87 80-61 70-59	W W W W W U U W U U U W W U U W	SMITS,DERR 0-1-0 0-0-0 0-2-1 0-2-0 0-0-0 9-3-1 0-1-0 0-0-0 2-0-0 0-3-0 2-1-0 7-3-1 11-6-2	DAVIDSON,N DNP 3-1-0 2-0-0 DNP DNP DNP DNP 3-3-1 1-3-6 4-3-2 0-2-3 2-2-0 0-0-0	ADEKOYA,JU 6-9-0 13-6-0 4-4-2 2-3-1 16-3-1 12-8-1 4-3-1 13-4-0 7-6-0 DNP DNP DNP DNP DNP DNP DNP DNP	PETERS,ALE 23-8-3 36-15-1 20-8-2 24-3-1 24-10-1 26-12-1 23-8-3 27-9-0 23-8-0 27-11-3 29-15-2 35-13-1 15-14-4 18-11-3	LEVINGSTON DNP DNP O-O-O DNP DNP DNP DNP DNP DNP DNP ONP ONP ONP ONP ONP ONP ONP ONP ONP O	KISER,JOHN DNP 0-0-1 0-2-0 DNP 0-0-0 DNP DNP DNP 0-0-0 0-1-1 0-0-0 DNP 8-3-1 DNP	
SOUTHERN UTAH TRINITY CHRISTIAN COPPIN STATE at Oregon vs Alabama vs BYU BALL STATE RHODE ISLAND at KENTUCKY at Missouri State INDIANA STATE SANTA CLARA CHICAGO STATE at UIC OAKLAND	11/11/16 11/12/16 11/14/16 11-17-16 11/23/16 11/27/16 11/29/16 12-7-16 12/10/16 12/17/16 12/22/16 12/28/16 12/28/16 12/30/16 01/06/17	79-65 89-75 78-58 54-76 68-60 92-89 79-73 65-62 63-87 84-81 89-71 80-61 80-61 70-59 66-78	W W W W W U U W U U W U U U U U U U	SMITS,DERR 0-1-0 0-0-0 0-2-1 0-2-0 0-0-0 0-0-0 9-3-1 0-1-0 0-0-0 2-0-0 0-3-0 0-3-0 2-1-0 7-3-1 11-6-2 4-2-0	DAVIDSON,N DNP 3-1-0 2-0-0 DNP DNP DNP DNP 3-3-1 1-3-6 4-3-2 0-2-3 2-2-0 0-0-0 DNP	ADEKOYA,JU 6-9-0 13-6-0 4-4-2 2-3-1 16-3-1 12-8-1 4-3-1 13-4-0 7-6-0 DNP DNP DNP DNP DNP DNP DNP DNP DNP DNP	PETERS,ALE 23-8-3 36-15-1 20-8-2 24-3-1 24-10-1 26-12-1 23-8-3 27-9-0 23-8-0 27-11-3 29-15-2 35-13-1 15-14-4 18-11-3 20-11-4	LEVINGSTON DNP DNP DNP DNP DNP DNP DNP DNP DNP DN	KISER,JOHN DNP 0-0-1 0-2-0 DNP 0-0-0 DNP DNP 0-0-0 0-1-1 0-0-0 DNP 8-3-1 DNP 0-0-0	
SOUTHERN UTAH TRINITY CHRISTIAN COPPIN STATE at Oregon vs Alabama vs BYU BALL STATE RHODE ISLAND at KENTUCKY at Missouri State INDIANA STATE SANTA CLARA CHICAGO STATE at UIC OAKLAND DETROIT MERCY	11/11/16 11/12/16 11/14/16 11-17-16 11/23/16 11/27/16 11/29/16 12/10/16 12/10/16 12/17/16 12/22/16 12/28/16 12/28/16 12/28/16 01/06/17 01/08/17	79-65 89-75 78-58 54-76 68-60 92-89 79-73 65-62 63-87 84-81 89-71 80-61 80-61 80-61 80-67 80-67 80-67 80-67 80-67 80-74	W W W W W U U W U U U W W U U W	SMITS,DERR 0-1-0 0-0-0 0-2-1 0-2-0 0-0-0 9-3-1 0-1-0 0-0-0 2-0-0 0-3-0 2-1-0 7-3-1 11-6-2 4-2-0 8-1-1	DAVIDSON,N DNP 3-1-0 2-0-0 DNP DNP DNP DNP 3-3-1 1-3-6 4-3-2 0-2-3 2-2-0 0-2-3 2-2-0 0-0-0 DNP 0-0-0	ADEKOYA,JU 6-9-0 13-6-0 4-4-2 2-3-1 16-3-1 12-8-1 4-3-1 13-4-0 7-6-0 DNP DNP DNP DNP DNP DNP DNP DNP DNP DNP	PETERS,ALE 23-8-3 36-15-1 20-8-2 24-3-1 24-10-1 26-12-1 23-8-3 27-9-0 23-8-0 27-11-3 29-15-2 35-13-1 15-14-4 18-11-3 20-11-4 17-11-4	LEVINGSTON DNP O-0-0 DNP DNP DNP DNP DNP DNP DNP O-0-0 DNP 0-0-0 DNP 0-0-0 DNP 0-0-0 DNP 0-0-0 DNP	KISER,JOHN DNP 0-0-1 0-2-0 DNP 0-0-0 DNP DNP 0-0-0 0-1-1 0-0-0 DNP 8-3-1 DNP 0-0-0 DNP 8-3-1 DNP 0-0-0 DNP	
SOUTHERN UTAH TRINITY CHRISTIAN COPPIN STATE at Oregon vs Alabama vs BYU BALL STATE RHODE ISLAND at KENTUCKY at Missouri State INDIANA STATE SANTA CLARA CHICAGO STATE at UIC OAKLAND	11/11/16 11/12/16 11/12/16 11/12/16 11/21/16 11/23/16 11/29/16 12/10/16 12/17/16 12/12/17 12/28/16 12/28/16 12/30/16 01/06/17 01/08/17 01/08/17 01/12/17 1/14/17	79-65 89-75 78-58 54-76 68-60 92-89 79-73 65-62 63-87 84-81 89-71 80-61 80-61 70-59 66-78	W W W W W W W U W W U U W W U U W	SMITS,DERR 0-1-0 0-0-0 0-2-1 0-2-0 0-0-0 0-0-0 9-3-1 0-1-0 0-0-0 2-0-0 0-3-0 0-3-0 2-1-0 7-3-1 11-6-2 4-2-0	DAVIDSON,N DNP 3-1-0 2-0-0 DNP DNP DNP DNP 3-3-1 1-3-6 4-3-2 0-2-3 2-2-0 0-0-0 DNP	ADEKOYA,JU 6-9-0 13-6-0 4-4-2 2-3-1 16-3-1 12-8-1 4-3-1 13-4-0 7-6-0 DNP DNP DNP DNP DNP DNP DNP DNP DNP DNP	PETERS,ALE 23-8-3 36-15-1 20-8-2 24-3-1 24-10-1 26-12-1 23-8-3 27-9-0 23-8-0 27-11-3 29-15-2 35-13-1 15-14-4 18-11-3 20-11-4 17-15-2 30-9-1	LEVINGSTON DNP DNP DNP DNP DNP DNP DNP DNP DNP DN	KISER, JOHN DNP 0-0-1 0-2-0 DNP 0-0-0 DNP DNP 0-0-0 0-1-1 0-0-0 DNP 8-3-1 DNP 8-3-1 DNP 0-0-0 DNP 4-5-2 0-0-1	
SOUTHERN UTAH TRINITY CHRISTIAN COPPIN STATE at Oregon vs Alabama vs BYU BALL STATE RHODE ISLAND at KENTUCKY at Missouri State INDIANA STATE SANTA CLARA CHICAGO STATE at UIC OAKLAND DETROIT MERCY at Youngstown State at Cleveland State GREEN BAY	11/11/16 11/12/16 11/12/16 11/12/16 11/21/16 11/23/16 11/27/16 12/10/16 12/17/16 12/12/16 12/22/16 12/28/16 12/28/16 12/28/16 12/30/16 01/06/17 01/08/17 01/12/17 1/14/17 01/16/17	79-65 89-75 78-58 54-76 68-60 92-89 79-73 65-62 63-87 84-81 89-71 80-87 80-61 70-59 66-78 81-74 78-67 80-56	W W W W W W U U W W W U U U U U U	SMITS,DERR 0-1-0 0-0-0 0-2-1 0-2-0 0-0-0 9-3-1 0-1-0 0-0-0 2-0-0 0-3-0 2-1-0 7-3-1 11-6-2 4-2-0 8-1-1 3-6-1 9-5-1 6-6-0	DAVIDSON,N DNP 3-1-0 2-0-0 DNP DNP DNP 3-3-1 1-3-6 4-3-2 0-2-3 2-2-0 0-0-0 DNP 0-0-0 DNP 0-0-0 3-2-0 0-0-0 0-0-0 0-0-0 0-0-0 0-1-0	ADEKOYA,JU 6-9-0 13-6-0 4-4-2 2-3-1 16-3-1 12-8-1 4-3-1 13-4-0 7-6-0 DNP DNP DNP DNP DNP DNP DNP DNP DNP DNP	PETERS,ALE 23-8-3 36-15-1 20-8-2 24-3-1 24-10-1 26-12-1 23-8-3 27-9-0 23-8-0 23-8-0 23-8-0 23-8-0 23-8-0 23-11-3 29-15-2 35-13-1 15-14-4 18-11-3 20-11-4 17-11-4 17-15-2 30-9-1 20-16-4	LEVINGSTON DNP DNP DNP DNP DNP DNP DNP DNP DNP 0-0-0 DNP 0-0-0 DNP 0-0-0 DNP DNP 0-0-0 DNP	KISER, JOHN DNP 0-0-1 0-2-0 DNP 0-0-0 DNP 0-0-0 0-1-1 0-0-0 DNP 8-3-1 DNP 0-0-0 DNP 8-3-1 DNP 0-0-0 DNP 4-5-2 0-0-1 2-0-0	
SOUTHERN UTAH TRINITY CHRISTIAN COPPIN STATE at Oregon vs Alabama vs BYU BALL STATE RHODE ISLAND at KENTUCKY at Missouri State INDIANA STATE SANTA CLARA CHICAGO STATE at UIC OAKLAND DETROIT MERCY at Youngstown State at Cleveland State GREEN BAY UIC	11/11/16 11/12/16 11/12/16 11/12/16 11/21/16 11/23/16 11/27/16 12/17/16 12/17/16 12/17/16 12/22/16 12/28/16 12/28/16 12/28/16 12/28/16 12/28/16 12/28/16 12/30/16 01/06/17 01/08/17 01/12/17	79-65 89-75 78-58 54-76 68-60 92-89 79-73 65-62 63-87 84-81 89-71 80-87 80-61 70-59 66-78 81-74 78-67 78-67 80-56 96-65	W W W W W W W W W W W W W W W W W	SMITS,DERR 0-1-0 0-0-0 0-2-1 0-2-0 0-0-0 9-3-1 0-1-0 0-0-0 2-0-0 0-3-0 2-1-0 7-3-1 11-6-2 4-2-0 8-1-1 3-6-1 9-5-1 6-6-0 2-1-1	DAVIDSON,N DNP 3-1-0 2-0-0 DNP DNP DNP DNP 3-3-1 1-3-6 4-3-2 0-2-3 2-2-0 0-0-0 DNP 0-0-0 DNP 0-0-0 3-2-0 0-0-0 0-0-0 0-0-0 0-1-0 5-0-0	ADEKOYA,JU 6-9-0 13-6-0 4-4-2 2-3-1 16-3-1 12-8-1 4-3-1 13-4-0 7-6-0 NP DNP DNP DNP DNP DNP DNP DNP DNP DNP	PETERS,ALE 23-8-3 36-15-1 20-8-2 24-3-1 24-10-1 26-12-1 23-8-3 27-9-0 23-8-0 27-9-0 23-8-0 27-11-3 20-15-2 35-13-1 15-14-4 18-11-3 20-11-4 17-11-4 17-11-4 17-15-2 30-9-1 20-16-4 30-10-2	LEVINGSTON DNP DNP 0-0-0 DNP DNP DNP DNP DNP 0-0-0 DNP	KISER, JOHN DNP 0-0-1 0-2-0 DNP 0-0-0 DNP DNP 0-0-0 0-1-1 0-0-0 DNP 8-3-1 DNP 0-0-0 DNP 8-3-1 DNP 0-0-0 DNP 4-5-2 0-0-1 2-0-0 1-3-2	
SOUTHERN UTAH TRINITY CHRISTIAN COPPIN STATE at Oregon vs Alabama vs BYU BALL STATE RHODE ISLAND at KENTUCKY at Missouri State INDIANA STATE SANTA CLARA CHICAGO STATE at UIC OAKLAND DETROIT MERCY at Youngstown State at Cleveland State GREEN BAY UIC WRIGHT STATE	11/11/16 11/12/16 11/12/16 11/12/16 11/21/16 11/23/16 11/27/16 12/27/16 12/10/16 12/17/16 12/22/16 12/28/16 12/28/16 12/30/16 01/06/17 01/08/17 01/12/17 1/14/17 01/16/17 01/22/17 01/27/17	79-65 89-75 78-58 54-76 68-60 92-89 79-73 65-62 63-87 84-81 89-71 80-87 80-61 70-59 66-78 81-74 78-62 78-65 96-65 70-55	W W W W W W W W W W W W W W W W W	SMITS,DERR 0-1-0 0-0-0 0-2-1 0-2-0 0-0-0 9-3-1 0-1-0 0-0-0 2-0-0 0-3-0 2-1-0 7-3-1 11-6-2 4-2-0 8-1-1 3-6-1 9-5-1 6-6-0 2-1-1 2-0-1	DAVIDSON,N DNP 3-1-0 DNP DNP DNP DNP 3-3-1 1-3-6 4-3-2 0-2-3 2-2-0 0-0-0 DNP 0-0-0 DNP 0-0-0 3-2-0 0-0-0 0-1-0 5-0-0 DNP	ADEKOYA,JU 6-9-0 13-6-0 4-4-2 2-3-1 16-3-1 12-8-1 4-3-1 13-4-0 7-6-0 DNP DNP DNP DNP DNP DNP DNP DNP DNP DNP	PETERS,ALE 23-8-3 36-15-1 20-8-2 24-3-1 24-10-1 26-12-1 23-8-3 27-9-0 23-8-0 27-9-0 23-8-0 27-11-3 29-15-2 35-13-1 15-14-4 18-11-3 20-11-4 17-11-4 17-15-2 30-9-1 20-16-4 30-10-2 25-14-4	LEVINGSTON DNP DNP DNP DNP DNP DNP DNP DNP DNP ONP 0-0-0 DNP 0-0-0 DNP DNP DNP DNP DNP DNP DNP DNP DNP DNP	KISER,JOHN DNP 0-0-1 0-2-0 DNP 0-0-0 DNP DNP 0-0-0 0-1-1 0-0-0 DNP 8-3-1 DNP 0-0-0 DNP 4-5-2 0-0-1 2-0-0 1-3-2 0-2-2	
SOUTHERN UTAH TRINITY CHRISTIAN COPPIN STATE at Oregon vs Alabama vs BYU BALL STATE RHODE ISLAND at KENTUCKY at Missouri State INDIANA STATE SANTA CLARA CHICAGO STATE at UIC OAKLAND DETROIT MERCY at Youngstown State at Cleveland State GREEN BAY UIC WRIGHT STATE NORTHERN KENTUCKY	11/11/16 11/12/16 11/12/16 11/12/16 11/27/16 11/23/16 11/29/16 12/27/16 12/10/16 12/10/16 12/17/16 12/22/16 12/28/16 12/30/16 01/06/17 01/08/17 01/12/17 01/12/17 01/22/17 01/27/17 01/27/17	79-65 89-75 78-58 54-76 68-60 92-89 79-73 65-62 63-87 84-81 89-71 80-87 80-61 70-59 66-78 81-74 78-62 78-67 80-65 70-55 65-58	W W W W W U U U U U U U U U U U U U U U	SMITS,DERR 0-1-0 0-0-0 0-2-1 0-2-0 0-0-0 9-3-1 0-1-0 0-0-0 2-0-0 0-3-0 2-1-0 7-3-1 11-6-2 4-2-0 8-1-1 3-6-1 9-5-1 6-6-0 2-1-1 2-0-1 1-1-0	DAVIDSON,N DNP 3-1-0 0-0-0 DNP DNP DNP 3-3-1 1-3-6 4-3-2 0-2-3 2-2-0 0-0-0 DNP 0-0-0 DNP 0-0-0 3-2-0 0-0-0 0-1-0 5-0-0 DNP	ADEKOYA,JU 6-9-0 13-6-0 4-4-2 2-3-1 16-3-1 12-8-1 4-3-1 13-4-0 7-6-0 DNP DNP DNP DNP DNP DNP DNP DNP DNP DNP	PETERS,ALE 23-8-3 36-15-1 20-8-2 24-3-1 24-10-1 26-12-1 23-8-3 27-9-0 23-8-0 27-11-3 29-15-2 35-13-1 15-14-4 18-11-3 20-11-4 17-15-2 30-9-1 20-16-4 30-10-2 25-14-4 16-12-3	LEVINGSTON DNP DNP DNP DNP DNP DNP DNP DNP DNP 0-0-0 DNP 0-0 DNP 0-0-0 DNP 0-0-0 DNP 0-0-0 DNP	KISER,JOHN DNP 0-0-1 0-2-0 DNP 0-0-0 DNP DNP 0-0-0 0-1-1 0-0-0 DNP 8-3-1 DNP 0-0-0 DNP 4-5-2 0-0-1 2-0-0 1-3-2 0-2-2 2-2-1	
SOUTHERN UTAH TRINITY CHRISTIAN COPPIN STATE at Oregon vs Alabama vs BYU BALL STATE RHODE ISLAND at KENTUCKY at Missouri State INDIANA STATE SANTA CLARA CHICAGO STATE at UIC OAKLAND DETROIT MERCY at Youngstown State at Cleveland State GREEN BAY UIC WRIGHT STATE NORTHERN KENTUCKY at Milwaukee	11/11/16 11/12/16 11/12/16 11/12/16 11/27/16 11/23/16 11/29/16 12/27/16 12/10/16 12/17/16 12/12/16 12/22/16 12/28/16 12/30/16 01/06/17 01/08/17 01/08/17 01/12/17 1/14/17 01/22/17 01/22/17 01/27/17 01/29/17 02/02/17	79-65 89-75 78-58 54-76 68-60 92-89 79-73 65-62 63-87 84-81 89-71 80-87 80-61 70-59 66-78 81-74 78-62 78-67 80-56 96-655 85-58 71-53	W W W W W U U U U U U U U U U U U U U U	SMITS,DERR 0-1-0 0-0-0 0-2-1 0-2-0 0-0-0 9-3-1 0-1-0 0-0-0 2-0-0 0-3-0 2-1-0 7-3-1 11-6-2 4-2-0 8-1-1 3-6-1 9-5-1 6-6-0 2-1-1 2-0-1 1-1-0 2-1-1	DAVIDSON,N DNP 3-1-0 2-0-0 DNP DNP DNP DNP 3-3-1 1-3-6 4-3-2 0-2-3 2-2-0 0-0-0 DNP 0-0-0 DNP 0-0-0 3-2-0 0-0-0 0-1-0 5-0-0 DNP 0-1-0 5-0-0 DNP DNP 0-0-0	ADEKOYA,JU 6-9-0 13-6-0 4-4-2 2-3-1 16-3-1 12-8-1 4-3-1 13-4-0 7-6-0 DNP DNP DNP DNP DNP DNP DNP DNP DNP DNP	PETERS,ALE 23-8-3 36-15-1 20-8-2 24-3-1 24-10-1 26-12-1 23-8-3 27-9-0 23-8-0 27-11-3 29-15-2 35-13-1 15-14-4 15-14-4 18-11-3 20-11-4 17-11-4 17-15-2 30-9-1 20-16-4 30-10-2 25-14-4 16-12-3 22-7-2	LEVINGSTON DNP DNP DNP DNP DNP DNP DNP DNP DNP ONP 0-0-0 DNP 0-0-0 DNP 0-0-0 DNP 0-0-0 DNP 0-0-0 DNP 0-0-0 DNP 0-0-0 DNP 0-0-0 DNP 0-0-0 DNP 0-0-0 DNP 0-0-0 DNP 0-0-0 DNP 0-0-0 DNP 0-0-0 DNP 0-0-0 0 DNP 0-0-0 0 DNP 0-0-0 0 DNP 0-0-0 0 DNP 0-0-0 0 DNP 0-0-0 0 DNP 0-0-0 0 DNP 0-0-0 0 DNP 0-0-0 0 DNP 0-0-0 0 DNP 0 0 0 DNP 0 0 0 DNP 0 0 0 DNP 0 0 0 DNP 0 0 0 0 DNP 0 0 0 DNP 0 0 0 0 0 0 0 0 0 0 0 0 0 0 0 0 0 0 0	KISER, JOHN DNP 0-0-1 DNP 0-0-0 DNP DNP DNP 0-0-0 0-1-1 0-0-0 DNP 8-3-1 DNP 8-3-1 DNP 0-0-0 DNP 4-5-2 0-0-1 2-0-0 1-3-2 0-2-2 2-2-1 0-2-0	
SOUTHERN UTAH TRINITY CHRISTIAN COPPIN STATE at Oregon vs Alabama vs BYU BALL STATE RHODE ISLAND at KENTUCKY at Missouri State INDIANA STATE SANTA CLARA CHICAGO STATE at UIC OAKLAND DETROIT MERCY at Youngstown State at Cleveland State GREEN BAY UIC WRIGHT STATE NORTHERN KENTUCKY at Milwaukee at Green Bay	11/11/16 11/12/16 11/12/16 11/12/16 11/23/16 11/23/16 11/29/16 12/7/16 12/17/16 12/17/16 12/17/16 12/22/16 12/28/16 12/28/16 12/30/16 01/06/17 01/08/17 01/08/17 01/12/17 1/14/17 01/12/17 01/22/17 01/27/17 01/27/17 01/29/17 02/02/17 2/4/17	79-65 89-75 78-58 54-76 68-60 92-89 79-73 65-62 63-87 84-81 89-71 80-87 80-61 70-59 66-78 81-74 78-62 78-67 80-56 96-65 70-55 65-58 71-53 69-86	W W W W W W W W W W W W W W W W W W W	SMITS,DERR 0-1-0 0-0-0 0-2-1 0-2-0 0-0-0 9-3-1 0-1-0 0-0-0 2-0-0 0-3-0 2-1-0 7-3-1 11-6-2 4-2-0 8-1-1 3-6-1 9-5-1 6-6-0 2-1-1 2-0-1 1-1-0 2-1-1 2-1-1 2-1-0	DAVIDSON,N DNP 3-1-0 2-0-0 DNP DNP DNP DNP 3-3-1 1-3-6 4-3-2 0-2-3 2-2-0 0-2-3 2-2-0 0-0-0 DNP 0-0-0 3-2-0 0-0-0 3-2-0 0-0-0 0-1-0 5-0-0 DNP DNP 0-0-0 DNP DNP 0-0-0 DNP	ADEKOYA,JU 6-9-0 13-6-0 4-4-2 2-3-1 16-3-1 12-8-1 4-3-1 13-4-0 7-6-0 DNP DNP DNP DNP DNP DNP DNP DNP DNP DNP	PETERS,ALE 23-8-3 36-15-1 20-8-2 24-3-1 24-10-1 26-12-1 23-8-3 27-9-0 23-8-0 27-11-3 29-15-2 35-13-1 15-14-4 15-14-4 17-11-4 17-11-4 17-15-2 30-9-1 20-16-4 30-0-2 25-14-4 16-12-3 22-7-2 20-8-2	LEVINGSTON DNP DNP DNP DNP DNP DNP DNP DNP DNP ONP ONP 0-0-0 DNP 0-0-0 DNP 0-0-0 DNP 0-0-0 DNP 0-0-0 DNP 0-0-0 DNP 0-0-0 DNP 0-0-0 DNP 0-0-0 DNP 0-0-0 DNP 0-0-0 DNP 0-0-0 DNP 0-0-0 DNP 0-0-0 DNP 0-0-0 0 DNP 0-0-0 0 DNP 0-0-0 0 DNP 0-0-0 0 DNP 0-0-0 0 DNP 0-0-0 0 DNP 0-0-0 0 DNP 0-0-0 0 DNP 0-0-0 0 DNP	KISER, JOHN DNP 0-0-1 0-2-0 DNP 0-0-0 DNP DNP 0-0-0 0-1-1 0-0-0 DNP 8-3-1 DNP 8-3-1 DNP 0-0-0 DNP 4-5-2 0-0-1 2-0-0 1-3-2 0-2-2 2-2-1 0-2-0 3-5-1	
SOUTHERN UTAH TRINITY CHRISTIAN COPPIN STATE at Oregon vs Alabama vs BYU BALL STATE RHODE ISLAND at KENTUCKY at Missouri State INDIANA STATE SANTA CLARA CHICAGO STATE at UIC OAKLAND DETROIT MERCY at Youngstown State at Cleveland State GREEN BAY UIC WRIGHT STATE NORTHERN KENTUCKY at Milwaukee at Green Bay CLEVELAND STATE	11/11/16 11/12/16 11/12/16 11/12/16 11/27/16 11/23/16 11/27/16 12/29/16 12/10/16 12/17/16 12/12/17 12/28/16 12/30/16 12/30/16 01/06/17 01/08/17 01/06/17 01/08/17 01/12/17 1/14/17 01/22/17 01/27/17 01/27/17 01/29/17 02/02/17 2/4/17 02/09/17	79-65 89-75 78-58 54-76 68-60 92-89 79-73 65-62 63-87 84-81 89-71 80-87 80-61 70-59 66-78 81-74 78-62 78-67 80-56 96-65 70-55 65-58 71-53 69-86 78-57	W W W W W W W W W W W W W W W W W W W	SMITS,DERR 0-1-0 0-0-0 0-2-1 0-2-0 0-0-0 9-3-1 0-1-0 0-0-0 2-0-0 0-3-0 2-1-0 7-3-1 11-6-2 4-2-0 8-1-1 3-6-1 9-5-1 6-6-0 2-1-1 2-0-1 1-1-0 1-1-0 1-1-0 10-2-5	DAVIDSON,N DNP 3-1-0 2-0-0 DNP DNP DNP 3-3-1 1-3-6 4-3-2 0-2-3 2-2-0 0-0-0 DNP 0-0-0 3-2-0 0-0-0 3-2-0 0-0-0 0-0-0 0-1-0 5-0-0 DNP DNP 0-0-0 DNP 0-0-0 DNP	ADEKOYA,JU 6-9-0 13-6-0 4-4-2 2-3-1 16-3-1 12-8-1 4-3-1 13-4-0 DNP DNP DNP DNP DNP DNP DNP DNP	PETERS,ALE 23-8-3 36-15-1 20-8-2 24-3-1 24-10-1 26-12-1 23-8-3 27-9-0 23-8-0 27-11-3 29-15-2 35-13-1 15-14-4 18-11-3 20-11-4 17-15-2 30-9-1 20-16-4 30-10-2 25-14-4 16-12-3 22-7-2 20-8-2 12-14-4	LEVINGSTON DNP DNP DNP DNP DNP DNP DNP DNP DNP DN	KISER, JOHN DNP 0-0-1 0-2-0 DNP 0-0-0 DNP 0-0-0 0-1-1 0-0-0 DNP 8-3-1 DNP 8-3-1 DNP 0-0-0 DNP 4-5-2 0-0-1 2-0-0 1-3-2 0-2-2 2-2-1 0-2-0 3-5-1 2-3-0	
SOUTHERN UTAH TRINITY CHRISTIAN COPPIN STATE at Oregon vs Alabama vs BYU BALL STATE RHODE ISLAND at KENTUCKY at Missouri State INDIANA STATE SANTA CLARA CHICAGO STATE at UIC OAKLAND DETROIT MERCY at Youngstown State at Cleveland State GREEN BAY UIC WRIGHT STATE NORTHERN KENTUCKY at Milwaukee at Green Bay CLEVELAND STATE YOUNGSTOWN STATE	11/11/16 11/12/16 11/12/16 11/12/16 11/27/16 11/23/16 11/29/16 12/10/16 12/17/16 12/17/16 12/22/16 12/28/16 12/30/16 12/30/16 12/30/16 12/30/16 12/30/16 12/30/16 12/30/16 12/30/16 12/21/17 01/08/17 01/08/17 01/02/17 01/22/17 01/22/17 01/22/17 01/29/17 02/09/17 02/01/17	79-65 89-75 78-58 54-76 68-60 92-89 79-73 65-62 63-87 84-81 89-71 80-87 80-61 70-59 66-78 81-74 80-76 81-74 78-62 78-67 80-55 65-58 70-55 65-58 71-53 69-86 78-57 82-72	W W U W W W W W W W W W W W W W W W W W	SMITS,DERR 0-1-0 0-0-0 0-2-1 0-2-0 0-0-0 9-3-1 0-1-0 0-0-0 2-0-0 0-3-0 2-1-0 7-3-1 11-6-2 4-2-0 8-1-1 3-6-1 9-5-1 6-6-0 2-1-1 2-0-1 1-1-0 2-1-1 2-1-0 10-2-5 0-6-2	DAVIDSON,N DNP 3-1-0 2-0-0 DNP DNP DNP 3-3-1 1-3-6 4-3-2 0-2-3 2-2-0 0-0-0 DNP 0-0-0 3-2-0 0-0-0 3-2-0 0-0-0 0-0-0 0-0-0 0-0-0 0-1-0 5-0-0 DNP 0-0-0 DNP 0-0-0 DNP 0-0-0 DNP	ADEKOYA,JU 6-9-0 13-6-0 4-4-2 2-3-1 16-3-1 12-8-1 4-3-1 13-4-0 7-6-0 DNP DNP DNP DNP DNP DNP DNP DNP	PETERS,ALE 23-8-3 36-15-1 20-8-2 24-3-1 24-10-1 26-12-1 23-8-3 27-9-0 23-8-0 27-9-0 23-8-0 27-11-3 29-15-2 35-13-1 15-14-4 18-11-3 20-11-4 17-15-2 30-9-1 20-16-4 30-10-2 25-14-4 16-12-3 22-7-2 20-8-2 12-14-4 22-7-0	LEVINGSTON DNP DNP O-0-0 DNP DNP DNP DNP DNP DNP 0-0-0 DNP 0-0-0 DNP 0-0-0 DNP 0-0-0 DNP 2-1-0 DNP 2-1-0 DNP 0-0-0 DNP 0-0-0 DNP 0-0-0 DNP 0-0-0 DNP	KISER, JOHN DNP 0-0-1 0-2-0 DNP 0-0-0 DNP 0-0-0 0-1-1 0-0-0 DNP 8-3-1 DNP 8-3-1 DNP 0-0-0 DNP 8-3-1 DNP 0-0-0 1-3-2 0-2-2 2-2-1 0-2-0 3-5-51 2-3-0 0-3-0	
SOUTHERN UTAH TRINITY CHRISTIAN COPPIN STATE at Oregon vs Alabama vs BYU BALL STATE RHODE ISLAND at KENTUCKY at Missouri State INDIANA STATE SANTA CLARA CHICAGO STATE at UIC OAKLAND DETROIT MERCY at Youngstown State at Cleveland State GREEN BAY UIC WRIGHT STATE NORTHERN KENTUCKY at Milwaukee at Green Bay CLEVELAND STATE YOUNGSTOWN STATE at Oakland	11/11/16 11/12/16 11/12/16 11/12/16 11/27/16 11/23/16 11/27/16 12/17/16 12/17/16 12/17/16 12/22/16 12/28/16 12/28/16 12/28/16 12/28/16 12/28/16 12/28/16 12/28/16 12/28/17 01/06/17 01/06/17 01/06/17 01/12/17 01/27/17 01/29/17 02/02/17 02/09/17 02/11/17 2/17/17	79-65 89-75 78-58 54-76 68-60 92-89 79-73 65-62 63-87 84-81 89-71 80-87 80-61 70-59 66-78 81-74 78-67 80-56 96-65 70-55 65-58 71-53 69-86 78-57 82-72 71-82	W W W W W W W W W W W W W W W W W W W	SMITS,DERR 0-1-0 0-0-0 0-2-1 0-2-0 0-0-0 9-3-1 0-1-0 0-0-0 2-0-0 0-3-0 2-1-0 7-3-1 11-6-2 4-2-0 8-1-1 3-6-1 9-5-1 6-6-0 2-1-1 2-0-1 1-1-0 2-1-1 2-1-0 10-2-5 0-6-2 4-1-1	DAVIDSON,N DNP 3-1-0 2-0-0 DNP DNP DNP DNP 3-3-1 3-3-1 3-3-6 4-3-2 0-2-3 2-2-0 0-0-0 DNP 0-0-0 DNP 0-0-0 3-2-0 0-0-0 0-0-0 0-1-0 5-0-0 DNP DNP 0-0-0 DNP DNP 0-0-0 DNP DNP 0-0-0 DNP 0-0-0 DNP	ADEKOYA,JU 6-9-0 13-6-0 4-4-2 2-3-1 16-3-1 12-8-1 4-3-1 13-4-0 7-6-0 DNP DNP DNP DNP DNP DNP DNP DNP	PETERS,ALE 23-8-3 36-15-1 20-8-2 24-3-1 26-12-1 23-8-3 27-9-0 23-8-0 27-9-0 23-8-0 27-9-0 23-8-0 27-11-3 29-15-2 35-13-1 15-14-4 18-11-3 20-11-4 15-14-4 17-15-2 30-9-1 20-16-4 30-0-2 25-14-4 16-12-3 22-7-2 20-8-2 12-14-4 22-7-0 22-5-1	LEVINGSTON DNP DNP O-0-0 DNP DNP DNP DNP DNP O-0-0 DNP 0-0-0 DNP 0-0-0 DNP 0-0-0 DNP 0-0-0 DNP 0-0-0 DNP 0-0-0 DNP 0-0-0 DNP 0-0-0 DNP 0-0-0 DNP 0-0-0 DNP 0-0-0 DNP 0-0-0 DNP 0-0-0 DNP 0-0-0 DNP 0-0-0 DNP	KISER, JOHN DNP 0-0-1 0-2-0 DNP 0-0-0 DNP DNP 0-0-0 0-1-1 0-0-0 DNP 8-3-1 DNP 0-0-0 DNP 8-3-1 DNP 0-0-0 DNP 4-5-2 0-0-1 2-00 1-3-2 0-2-2 2-2-1 0-2-0 3-5-1 2-3-0 0-3-0 0-3-1	
SOUTHERN UTAH TRINITY CHRISTIAN COPPIN STATE at Oregon vs Alabama vs BYU BALL STATE RHODE ISLAND at KENTUCKY at Missouri State INDIANA STATE SANTA CLARA CHICAGO STATE at UIC OAKLAND DETROIT MERCY at Youngstown State at Cleveland State GREEN BAY UIC WRIGHT STATE NORTHERN KENTUCKY at Milwaukee at Green Bay CLEVELAND STATE YOUNGSTOWN STATE	11/11/16 11/12/16 11/12/16 11/12/16 11/27/16 11/23/16 11/29/16 12/10/16 12/17/16 12/17/16 12/22/16 12/28/16 12/30/16 12/30/16 12/30/16 12/30/16 12/30/16 12/30/16 12/30/16 12/30/16 12/21/17 01/08/17 01/08/17 01/02/17 01/22/17 01/22/17 01/22/17 01/29/17 02/09/17 02/01/17	79-65 89-75 78-58 54-76 68-60 92-89 79-73 65-62 63-87 84-81 89-71 80-87 80-61 70-59 66-78 81-74 80-76 81-74 78-62 78-67 80-55 65-58 70-55 65-58 71-53 69-86 78-57 82-72	W W U W W W W W U U U W W W W W W W W W	SMITS,DERR 0-1-0 0-0-0 0-2-1 0-2-0 0-0-0 9-3-1 0-1-0 0-0-0 2-0-0 0-3-0 2-1-0 7-3-1 11-6-2 4-2-0 8-1-1 3-6-1 9-5-1 6-6-0 2-1-1 2-0-1 1-1-0 2-1-1 2-1-0 10-2-5 0-6-2	DAVIDSON,N DNP 3-1-0 2-0-0 DNP DNP DNP 3-3-1 1-3-6 4-3-2 0-2-3 2-2-0 0-0-0 DNP 0-0-0 3-2-0 0-0-0 3-2-0 0-0-0 0-0-0 0-0-0 0-0-0 0-1-0 5-0-0 DNP 0-0-0 DNP 0-0-0 DNP 0-0-0 DNP	ADEKOYA,JU 6-9-0 13-6-0 4-4-2 2-3-1 16-3-1 12-8-1 4-3-1 13-4-0 7-6-0 DNP DNP DNP DNP DNP DNP DNP DNP	PETERS,ALE 23-8-3 36-15-1 20-8-2 24-3-1 24-10-1 26-12-1 23-8-3 27-9-0 23-8-0 27-9-0 23-8-0 27-11-3 29-15-2 35-13-1 15-14-4 18-11-3 20-11-4 17-15-2 30-9-1 20-16-4 30-10-2 25-14-4 16-12-3 22-7-2 20-8-2 12-14-4 22-7-0	LEVINGSTON DNP DNP O-0-0 DNP DNP DNP DNP DNP DNP 0-0-0 DNP 0-0-0 DNP 0-0-0 DNP 0-0-0 DNP 2-1-0 DNP 2-1-0 DNP 0-0-0 DNP 0-0-0 DNP 0-0-0 DNP 0-0-0 DNP	KISER, JOHN DNP 0-0-1 0-2-0 DNP 0-0-0 DNP 0-0-0 0-1-1 0-0-0 DNP 8-3-1 DNP 8-3-1 DNP 0-0-0 DNP 8-3-1 DNP 0-0-0 1-3-2 0-2-2 2-2-1 0-2-0 3-5-51 2-3-0 0-3-0	

### 2016-2017 Valparaiso Men's Basketball Valparaiso Game-by-Game Highs (as of Feb 23, 2017) All games

Opponent	Date	Score	Points	Rebounds	Assists	Steals	Blocked shots
SOUTHERN UTAH	11/11/16	79-65	23-PETERS, Alec	9-ADEKOYA, Jubril	5-HAMMINK, Shane	2-WALKER, Tevonn	1-SMITS, Derrik
						JOSEPH, Max	SOROLLA, Jaume
						HAMMINK, Shane	ADEKOYA, Jubril
	11/10/11	00 75					HAMMINK, Shane
TRINITY CHRISTIAN	11/12/16	89-75	36-PETERS, Alec	15-PETERS, Alec	7-WILLIAMS, Lexus	7-WILLIAMS, Lexus	2-ADEKOYA, Jubril
COPPIN STATE	11/14/16	78 58	23-HAMMINK, Shane	8-PETERS, Alec	2-ADEKOYA, Jubril	1-WILLIAMS, Lexus	PETERS, Alec 1-SMITS, Derrik
COPPIN STATE	11/14/10	70-30	23-HAWIWINK, Share	0-FETEINS, AICC	HAMMINK, Shane	ADEKOYA, Jubril	SOROLLA, Jaume
					PETERS, Alec	HAMMINK, Shane	PETERS, Alec
					BRADFORD, Micah	,	JOSEPH, Max
at Oregon	11-17-16	54-76	24-PETERS, Alec	6-WALKER, Tevonn	1-WALKER, Tevonn	2-HAMMINK, Shane	1-JOSEPH, Max
					WILLIAMS, Lexus		SMITS, Derrik
					PETERS, Alec		SOROLLA, Jaume
					JOSEPH, Max		
vo Alehama	11 01 1/	/0/0			ADEKOYA, Jubril		
vs Alabama	11-21-16	08-00	24-PETERS, Alec	10-PETERS, Alec	2-WILLIAMS, Lexus JOSEPH, Max	2-WALKER, Tevonn	1-SOROLLA, Jaume
vs BYU	11/23/16	92-89	26-PETERS, Alec	12-PETERS, Alec	5-JOSEPH, Max	3-PETERS, Alec	2-JOSEPH, Max
BALL STATE	11/27/16	79-73		8-PETERS, Alec	4-WILLIAMS, Lexus	6-WILLIAMS, Lexus	1-JOSEPH, Max
RHODE ISLAND	11/29/16		27-PETERS, Alec	9-PETERS, Alec	3-WALKER, Tevonn	1-WALKER, Tevonn	2-PETERS, Alec
					HAMMINK, Shane	SOROLLA, Jaume	ADEKOYA, Jubril
						WILLIAMS, Lexus	
						HAMMINK, Shane	
						JOSEPH, Max	
at KENTUCKY	12-7-16		23-PETERS, Alec	9-SOROLLA, Jaume	3-HAMMINK, Shane	3-ADEKOYA, Jubril	1-HAMMINK, Shane
at Missouri State	12/10/16	84-81	27-PETERS, Alec	11-PETERS, Alec	6-DAVIDSON, Nick	2-WALKER, Tevonn	1-SOROLLA, Jaume
							DAVIDSON, Nick WILLIAMS, Lexus
INDIANA STATE	12/17/16	89-71	29-PETERS, Alec	15-PETERS, Alec	4-HAMMINK, Shane	2-WILLIAMS, Lexus	1-PETERS, Alec
	12/17/10	07-71	Z7-I LIEKS, AICC	13-1 LTERS, AICC	4-HAIMMINK, Shahe	WALKER, Tevonn	FI ETERS, Alco
SANTA CLARA	12/22/16	80-87	35-PETERS, Alec	13-PETERS, Alec	3-WILLIAMS, Lexus	2-PETERS, Alec	1-HAMMINK, Shane
					HAMMINK, Shane		SOROLLA, Jaume
					DAVIDSON, Nick		
CHICAGO STATE	12/28/16	80-61	22-HAMMINK, Shane		7-WILLIAMS, Lexus	3-WILLIAMS, Lexus	2-JOSEPH, Max
at UIC	12/30/16	70-59	23-WALKER, Tevonn	11-PETERS, Alec	5-HAMMINK, Shane	2-WALKER, Tevonn	2-SOROLLA, Jaume
						WILLIAMS, Lexus	
OAKLAND	01/06/17		20-PETERS, Alec	11-PETERS, Alec	4-PETERS, Alec	2-JOSEPH, Max	3-SOROLLA, Jaume
DETROIT MERCY	01/08/17 01/12/17	81-74 78-62	23-HAMMINK, Shane 17-PETERS, Alec	11-PETERS, Alec 15-PETERS, Alec	6-WILLIAMS, Lexus	5-WALKER, Tevonn	2-PETERS, Alec
at Youngstown State at Cleveland State	1/14/17	78-62 78-67		9-WALKER, Tevonn	3-HAMMINK, Shane 4-JOSEPH, Max	3-WILLIAMS, Lexus 3-JOSEPH, Max	None None
	1/14/17	70-07	JU-FETEINS, AICC	PETERS, Alec	4-303EFTT, IVIAA	3-303EFT1, Wax	NUTE
GREEN BAY	01/16/17	80-56	20-PETERS, Alec	16-PETERS, Alec	5-JOSEPH, Max	2-PETERS, Alec	2-SMITS, Derrik
UIC	01/22/17	96-65	30-PETERS, Alec	10-PETERS, Alec	5-HAMMINK, Shane	2-WALKER, Tevonn	3-SMITS, Derrik
WRIGHT STATE	01/27/17	70-55	25-PETERS, Alec	14-PETERS, Alec	4-PETERS, Alec	3-JOSEPH, Max	3-SOROLLA, Jaume
NORTHERN KENTUCKY	01/29/17	65-58	21-HAMMINK, Shane	12-PETERS, Alec	3-PETERS, Alec	3-PETERS, Alec	1-SMITS, Derrik
					JOSEPH, Max		KISER, John
							JOSEPH, Max
	00/00/47	74 50					SOROLLA, Jaume
at Milwaukee	02/02/17	71-53		7-PETERS, Alec	3-HAMMINK, Shane	2-HAMMINK, Shane	1-SOROLLA, Jaume
at Green Bay CLEVELAND STATE	2/4/17 02/09/17	69-86 78-57	20-PETERS, Alec 15-HAMMINK, Shane	8-PETERS, Alec 14-PETERS, Alec	3-HAMMINK, Shane 5-SMITS, Derrik	2-KISER, John 2-WILLIAMS, Lexus	2-SOROLLA, Jaume 1-SMITS, Derrik
YOUNGSTOWN STATE	02/09/17 02/11/17		23-HAMMINK, Shane	7-PETERS, Alec	2-BRADFORD, Micah		3-SOROLLA, Jaume
100N0010WN01/NE	02/11/17	0212	20 Th winning, Sharte	HAMMINK, Shane	DAVIDSON, Nick	HAMMINK, Shane	S SONOLLY, Sound
					2		

# 2016-2017 Valparaiso Men's Basketball Valparaiso Game-by-Game Highs (as of Feb 23, 2017) All games

Opponent	Date	Score	Points	Rebounds	Assists	Steals	Blocked shots
					SMITS, Derrik HAMMINK, Shane		
at Oakland	2/17/17	71-82	22-PETERS, Alec	9-SOROLLA, Jaume	2-HAMMINK, Shane BRADFORD, Micah	1-HAMMINK, Shane WALKER, Tevonn JOSEPH, Max WILLIAMS, Lexus	2-SOROLLA, Jaume
at Detroit Mercy MILWAUKEE	2/19/17 02/21/17	83-63 67-61	20-PETERS, Alec 23-PETERS, Alec	11-WALKER, Tevonn 6-JOSEPH, Max SOROLLA, Jaume	4-BRADFORD, Micah 3-WILLIAMS, Lexus HAMMINK, Shane PETERS, Alec	2-BRADFORD, Micah 2-WALKER, Tevonn JOSEPH, Max	2-HAMMINK, Shane 2-SOROLLA, Jaume

# Individual Career History

### ADEKOYA, Jubril

			Total	ĺ	3-Point		F-Throw	s		Rebo	ounds								Scorii	ng
Season	gp-gs	min/avg	fg-fga	pct	fg-fga	pct	ft-fta	pct	off	def	tot	avg	pf	fo	ast	to	blk	stl	pts	avg
2013-14	34-24	650/19.1	73-136	.537	5-29	.172	45-73	.616	24	93	117	3.4	73	2	43	43	2	15	196	5.8
2014-15	32-4	633/19.8	56-117	.479	1-3	.333	38-68	.559	50	84	134	4.2	73	0	21	29	8	17	151	4.7
2015-16	37-1	684/18.5	79-157	.503	18-31	.581	48-61	.787	41	110	151	4.1	85	3	35	51	12	30	224	6.1
2016-17	9-9	260/28.9	26-58	.448	7-14	.500	18-24	.750	11	35	46	5.1	33	2	6	22	5	11	77	8.6
TOTAL	112-38	2227/19.9	234-468	.500	31-77	.403	149-226	.659	126	322	448	4.0	264	7	105	145	27	73	648	5.8

# BRADFORD, Micah

			Total		3-Point		F-Throw	is		Rebo	unds								Scori	ng
Season	gp-gs	min/avg	fg-fga	pct	fg-fga	pct	ft-fta	pct	off	def	tot	avg	pf	fo	ast	to	blk	stl	pts	avg
2016-17	29-11	398/13.7	39-126	.310	19-69	.275	14-24	.583	4	39	43	1.5	40	0	25	32	0	9	111	3.8
TOTAL	29-11	398/13.7	39-126	.310	19-69	.275	14-24	.583	4	39	43	1.5	40	0	25	32	0	9	111	3.8

# DAVIDSON, Nick

			Total		3-Point		F-Throw	ıs		Rebo	ounds								Scori	ng
Season	gp-gs	min/avg	fg-fga	pct	fg-fga	pct	ft-fta	pct	off	def	tot	avg	pf	fo	ast	to	blk	stl	pts	avg
2013-14	14-0	67/4.8	7-15	.467	2-5	.400	6-6	1.000	2	6	8	0.6	1	0	10	3	0	3	22	1.6
2014-15	15-1	94/6.3	8-22	.364	6-14	.429	6-6	1.000	3	5	8	0.5	3	0	6	6	0	3	28	1.9
2015-16	15-0	77/5.1	8-20	.400	3-10	.300	13-14	.929	1	4	5	0.3	6	0	6	1	0	3	32	2.1
2016-17	20-1	156/7.8	9-25	.360	4-13	.308	6-8	.750	6	14	20	1.0	9	0	16	5	1	0	28	1.4
TOTAL	64-2	394/6.2	32-82	.390	15-42	.357	31-34	.912	12	29	41	0.6	19	0	38	15	1	9	110	1.7

							Hammink	, Shan	е											
			Total		3-Point		F-Throw	s		Rebo	ounds								Scori	ing
Season	gp-gs	min/avg	fg-fga	pct	fg-fga	pct	ft-fta	pct	off	def	tot	avg	pf	fo	ast	to	blk	stl	pts	avg
2012-13*	26-2	281/10.8	19-55	.345	5-22	.227	11-19	.579	24	19	43	1.7	29	0	20	20	3	4	54	2.1
2013-14*	21-0	121/5.8	9-16	.563	0-3	.000	2-7	.286	10	11	21	1.0	15	0	4	10	1	2	20	1.0
2015-16	35-10	772/22.1	112-224	.500	22-72	.306	66-84	.786	20	89	109	3.1	74	2	61	70	10	26	312	8.9
2016-17	29-29	924/31.9	151-299	.505	34-104	.327	106-131	.809	25	92	117	4.0	57	1	78	76	10	28	442	15.2
TOTAL	64-39	1696/26.5	263-523	.503	56-176	.318	172-215	.800	45	181	226	3.5	131	3	139	146	20	54	754	11.8
All*	111-41	2098/18.9	291-594	.490	61-201	.303	185-241	.768	79	211	290	2.6	175	3	163	176	24	60	828	7.5

\* Statistics from prior team/school

							JOSEPH	, Max												
			Total		3-Point		F-Throw	s		Rebo	ounds								Scorii	ng
Season	gp-gs	min/avg	fg-fga	pct	fg-fga	pct	ft-fta	pct	off	def	tot	avg	pf	fo	ast	to	blk	stl	pts	avg
2014-15	28-0	306/10.9	16-37	.432	4-12	.333	15-28	.536	9	19	28	1.0	31	1	31	27	3	8	51	1.8
2015-16	24-1	178/7.4	9-34	.265	2-14	.143	15-23	.652	8	15	23	1.0	18	0	18	11	0	12	35	1.5
2016-17	28-2	602/21.5	47-116	.405	15-48	.313	36-51	.706	22	51	73	2.6	66	2	51	26	9	25	145	5.2
TOTAL	80-3	1086/13.6	72-187	.385	21-74	.284	66-102	.647	39	85	124	1.6	115	3	100	64	12	45	231	2.9

							KARYS,	Jason												
			Total		3-Point		F-Throw	s		Rebo	unds								Scori	ng
Season	gp-gs	min/avg	fg-fga	pct	fg-fga	pct	ft-fta	pct	off	def	tot	avg	pf	fo	ast	to	blk	stl	pts	avg
2016-17	10-0	17/1.7	2-9	.222	2-8	.250	3-4	.750	0	1	1	0.1	1	0	1	4	0	1	9	0.9
TOTAL	10-0	17/1.7	2-9	.222	2-8	.250	3-4	.750	0	1	1	0.1	1	0	1	4	0	1	9	0.9

							KISER,	John												
			Total		3-Point		F-Throw	is		Rebo	unds								Scori	ng
Season	gp-gs	min/avg	fg-fga	pct	fg-fga	pct	ft-fta	pct	off	def	tot	avg	pf	fo	ast	to	blk	stl	pts	avg
2016-17 TOTAL	21-0 21-0	156/7.4 156/7.4		.526 .526	1-6 1-6	.167 .167	6-7 6-7	.857 .857	11 11	27 27	38 38	1.8 1.8	15 15	0 0	13 13	4 4	3 3	3 3	27 27	1.3 1.3

KISER, John

# Individual Career History

# LEVINGSTON SIMON, C.

			Total	al 3-Point F-Throws		Rebounds										Scori	ng			
Season	gp-gs	min/avg	fg-fga	pct	fg-fga	pct	ft-fta	pct	off	def	tot	avg	pf	fo	ast	to	blk	stl	pts	avg
2013-14*	8-0	18/2.3	0-2	.000	0-0	.000	0-0	.000	0	3	3	0.4	5	0	1	0	0	2	0	0.0
2015-16	12-0	41/3.4	4-6	.667	0-0	.000	0-0	.000	5	7	12	1.0	11	1	2	1	0	0	8	0.7
2016-17	8-0	16/2.0	2-6	.333	0-0	.000	0-0	.000	1	1	2	0.3	5	0	0	0	0	1	4	0.5
TOTAL	20-0	57/2.9	6-12	.500	0-0	.000	0-0	.000	6	8	14	0.7	16	1	2	1	0	1	12	0.6
All*	28-0	75/2.7	6-14	.429	0-0	.000	0-0	.000	6	11	17	0.6	21	1	3	1	0	3	12	0.4

\* Statistics from prior team/school

						PETERS, Alec														
			Total		3-Point		F-Throws		Rebounds		Rebounds								Scori	ng
Season	gp-gs	min/avg	fg-fga	pct	fg-fga	pct	ft-fta	pct	off	def	tot	avg	pf	fo	ast	to	blk	stl	pts	avg
2013-14	34-34	1006/29.6	154-314	.490	57-149	.383	68-88	.773	33	131	164	4.8	75	0	49	65	5	29	433	12.7
2014-15	34-34	1039/30.6	195-399	.489	83-178	.466	97-117	.829	64	163	227	6.7	67	0	42	49	11	24	570	16.8
2015-16	37-37	1186/32.1	223-442	.505	91-207	.440	142-167	.850	93	220	313	8.5	77	0	49	63	11	26	679	18.4
2016-17	29-29	1019/35.1	218-468	.466	58-160	.363	172-194	.887	74	219	293	10.1	64	0	64	71	11	23	666	23.0
TOTAL	134-134	4250/31.7	790-1623	.487	289-694	.416	479-566	.846	264	733	997	7.4	283	0	204	248	38	102	2348	17.5

					SMITS, Derrik															
			Total	Í	3-Point		F-Throws			Rebo	unds								Scori	ng
Season	gp-gs	min/avg	fg-fga	pct	fg-fga	pct	ft-fta	pct	off	def	tot	avg	pf	fo	ast	to	blk	stl	pts	avg
2016-17 TOTAL	29-15 29-15	347/12.0 347/12.0	42-84 42-84	.500 .500	0-3 0-3	.000. .000.	12-29 12-29	.414 .414	16 16	41 41	57 57	2.0 2.0	62 62	2 2	20 20	29 29	16 16	4 4	96 96	3.3 3.3

					SOROLLA, Jaume															
			Total		3-Point		F-Throw	s		Rebo	ounds								Scori	ng
Season	gp-gs	min/avg	fg-fga	pct	fg-fga	pct	ft-fta	pct	off	def	tot	avg	pf	fo	ast	to	blk	stl	pts	avg
2016-17 TOTAL	28-5 28-5	532/19.0 532/19.0	63-122 63-122	.516 .516	0-0 0-0	.000 .000	32-44 32-44	.727 .727	47 47	81 81	128 128	4.6 4.6	59 59	1 1	17 17	24 24	28 28	5 5	158 158	5.6 5.6

### WALKER, Tevonn

			Total		3-Point		F-Throw	Throws Rebounds										Scorin	ng	
Season	gp-gs	min/avg	fg-fga	pct	fg-fga	pct	ft-fta	pct	off	def	tot	avg	pf	fo	ast	to	blk	stl	pts	avg
2014-15	34-33	920/27.1	119-268	.444	27-79	.342	84-117	.718	37	78	115	3.4	62	0	57	52	3	37	349	10.3
2015-16	31-26	698/22.5	97-245	.396	28-92	.304	52-80	.650	28	76	104	3.4	75	2	50	41	3	24	274	8.8
2016-17	27-27	756/28.0	95-229	.415	24-80	.300	80-99	.808	41	111	152	5.6	80	1	34	35	1	32	294	10.9
TOTAL	92-86	2374/25.8	311-742	.419	79-251	.315	216-296	.730	106	265	371	4.0	217	3	141	128	7	93	917	10.0

						WILLIAMS, Lexus														
			Total		3-Point		F-Throws		Rebounds		Rebounds								Scori	ng
Season	gp-gs	min/avg	fg-fga	pct	fg-fga	pct	ft-fta	pct	off	def	tot	avg	pf	fo	ast	to	blk	stl	pts	avg
2013-14	34-23	796/23.4	71-187	.380	28-83	.337	52-66	.788	12	58	70	2.1	70	2	81	59	3	35	222	6.5
2015-16	16-0	92/5.8	9-28	.321	3-17	.176	3-5	.600	3	8	11	0.7	12	0	6	4	0	6	24	1.5
2016-17	29-17	667/23.0	54-130	.415	23-73	.315	17-25	.680	8	57	65	2.2	58	1	59	38	4	38	148	5.1
TOTAL	79-40	1555/19.7	134-345	.388	54-173	.312	72-96	.750	23	123	146	1.8	140	3	146	101	7	79	394	5.0