



Contact: AARON LEAVITT Aaron.Leavitt@valpo.edu Office: 219.464.6953 Cell: 219.476.6680 www.valpoathletics.com

Valpo Sports Media Relations Athletics-Recreation Center 1009 Union Street Valparaiso IN 46383

## 2016-17 Schedule and Results

Date	Opponent	Time/Result
Nov. 5	Hillsdale (exhibition)	W 78-63
Nov. 11	Southern Utah!	W 79-65
Nov. 12	<b>Trinity Christian</b>	W 89-75
Nov. 14	Coppin State!	W 78-58
Nov. 17	at #4/4 Oregon	L 76-54
Nov. 21	vs. Alabama!	W 68-60
Nov. 23	vs. BYU!	W 92-89
Nov. 27	Ball State	W 79-73
Nov. 29	#21/25 Rhode Island	W 65-62
Dec. 7	at #6/7 Kentucky	L 87-63
Dec. 10	at Missouri State	W 84-81
Dec. 17	Indiana State	W 89-71
Dec. 22	Santa Clara	L 87-80 (2ot)
Dec. 28	Chicago State	W 80-61
Dec. 30	at UIC *	W 70-59
Jan. 6	Oakland *	L 78-66
Jan. 8	<b>Detroit Mercy *</b>	W 81-74
Jan. 12	at Youngstown State *	W 78-62
Jan. 14	at Cleveland State *	W 78-67
Jan. 16	Green Bay *	W 80-56
Jan. 22	UIC *	W 96-65
Jan. 27	Wright State *	W 70-55
Jan. 29	Northern Kentucky *	W 65-58
Feb. 2	at Milwaukee *	W 71-53
Feb. 4	at Green Bay *	L 86-69
Feb. 9	Cleveland State *	W 78-57
Feb. 11	Youngstown State *	W 82-72
Feb. 17	at Oakland *	6 p.m.
Feb. 19	at Detroit Mercy *	1 p.m.
Feb. 21	Milwaukee *	7 p.m.
Feb. 24	at Wright State *	6:30 p.m.
Feb. 26	at Northern Kentucky *	noon
Mar. 3-7	at Horizon League Cham	pionship
	(Detroit, Mich.)	•

### All times Central.

Home games in bold and played at Athletics-Recreation Center.

- ! Men Who Speak Up Main Event
- \* indicates Horizon League game



# @ValpoBasketball #ValpoGameday #GoValpo



Valpo Men's Basketball

# Valparaiso (21-5, 11-2 Horizon) Game #27 - Friday, Feb. 17 - 6 p.m. CT

at Oakland (19-7, 9-4 Horizon)
Athletics Center O'Rena (4,000) - Rochester, Mich.

**Next Up in Crusader Basketball:** A national television audience awaits the Valparaiso University men's basketball team on Friday evening, as the Crusaders start out the Horizon League's Michigan road swing with a game at Oakland. The game matches up the top two teams in the league standings and provides Valpo a chance with a win to move three games ahead of second place with just four games remaining.

**Last Time Out:** Valpo never trailed Saturday night in earning its 10th win in the last 11 games, fighting off a game Youngstown State squad in the second half to earn an 82-72 victory at the ARC. Shane Hammink and Alec Peters combined for 45 points and 14 rebounds in the winning effort.

**Following the Crusaders:** *TV* - ESPN2 - Jordan Bernfield (PxP) and Brooke Weisbrod (Analyst) - also available on WatchESPN and the ESPN app *Radio* – Valpo Sports Network [WVUR (95.1 FM, Valparaiso); WVLP (103.1 FM, Valparaiso)] - Todd Ickow (PxP) and Aaron Leavitt (Analyst) Links for the video, audio and live stats will be available at ValpoAthletics.com.

**Head Coach Matt Lottich:** Matt Lottich is in his first season at the helm of the Valparaiso University men's basketball program in 2016-17 after being named the 22nd head coach in program history on April 7. Lottich previously served as an assistant coach for the last three seasons, helping Valpo earn 78 victories - including a school-record 30 last season - and a pair of Horizon League regular season titles.

**Series Notes:** Valpo owns a 21-8 advantage in the all-time series with Oakland, but it has been a tight series since the Golden Grizzlies joined the Horizon League, as the Crusaders have won four of seven meetings. The Crusaders are 9-5 all-time at Oakland, including an 84-67 victory at the O'Rena last season. This year, it was the Golden Grizzlies who drew first blood, downing Valpo at the ARC in early January, 78-66.

## **MOST WINS - LAST THREE SEASONS**

 1.
 Villanova
 93

 2.
 Gonzaga
 89

 3.
 Kentucky
 86

 4.
 Kansas
 83

 5.
 Arizona
 82

 6.
 Duke
 81

 North Carolina
 81

 8.
 Wichita State
 80

 9.
 VALPARAISO
 79





Contact: AARON LEAVITT Aaron.Leavitt@valpo.edu Office: 219.464.6953 Cell: 219.476.6680 www.valpoathletics.com

Valpo Sports Media Relations Athletics-Recreation Center 1009 Union Street Valparaiso IN 46383

#### @ValpoBasketball...

...and the @HorizonLeague

- Valpo was picked to win the Horizon League in preseason polling, earning 35 of the 39 first-place votes.
- The Crusaders have not finished worse than their preseason projection in the last six years.
- Senior Alec Peters was named the league's Preseason Player of the Year, Valpo's first league preseason player of the year since Lubos Barton (2001-02, Mid-Con).
- Senior Shane Hammink joined Peters as a preseason All-League choice, earning a spot on the Second Team.

### ...looking back at last year

- The 2015-16 Crusader squad won a school-record 30 games, finishing the year 30-7.
- Valpo claimed the Horizon League regular season title by going 16-2 in league play, winning the league by three games.
- The Crusaders were the first Horizon League team to win the league title by at least three games since 2009-10.
- The regular season title was Valpo's fourth in a five-year span, a feat accomplished only by Butler and Xavier previously within the league.
- Valpo set new Horizon League records in league-only play for scoring margin, rebounds, rebounding average and rebound margin.
- The Crusaders received an automatic bid into the NIT and were awarded a 1 seed as one of the First Four Out of the NCAA Tournament.
- Valpo defeated Texas Southern, Florida State and Saint Mary's at the ARC to advance to the semifinals at Madison Square Garden in New York City.
- The Crusaders beat BYU in a thriller at MSG before falling in the championship game of the NIT to George Washington.
- Vashil Fernandez led the nation in blocked shots, was named National Defensive Player of the Year and repeated as Horizon League Defensive Player of the Year.
- Alec Peters was an AP Honorable Mention All-American and earned a spot on the All-Horizon League First Team for a second straight year.
- Bryce Drew repeated as Horizon League Coach of the Year.

### $... notes from \ Youngstown \ State$

- With the win, Valpo secured no worse than a fifth-place finish in the final Horizon League standings the program's ninth finish in the top half of the league in 10 seasons as a league member.
- Shane Hammink led the Crusaders in the scoring column for the second straight game, scoring 23 points on 8-of-14 shooting. It marked Hammink's eighth 20+point game of the season.
- Despite being limited to nine minutes in the first half due to foul trouble, Alec Peters finished with 22 points and seven rebounds.
- With Peters limited in the first half, Tevonn Walker and Lexus Williams did a lot of their damage. Walker scored 11 of his 14 points in the first half and added six rebounds as well, while Williams scored 10 of his 11 points in the opening 20 minutes.
- Williams finished in double figures in the scoring column for just the fourth time this season and the first time in Horizon League play the junior last scored in double figures in the win at Missouri State.
- The Crusaders hit six of their 11 3-pointer attempts in the first half and ended the game hitting at a 42.1% clip from 3-point range.

### ...notes from Cleveland State

- Five different Crusaders scored at least nine points in a balanced effort on Thursday. Leading the way was Shane Hammink, who finished 6-of-11 from the field for 15 points.
- Jaume Sorolla matched his career best with 12 points, hitting on 5-of-7 from the floor. He also pulled down eight rebounds.
- Alec Peters added 12 points as well and also ripped down 14 rebounds for his 16th double-double of the season.
- Derrik Smits finished one point shy of his high in a Valpo uniform, also going 5-of-7 for 10 points. The freshman, who had tallied just eight assists in the Crusaders' first 11 Horizon League games, dished out a game-high five helpers on Thursday.
- The Crusaders shot better than 50% from the floor for the fifth time this season, finishing 32-of-62 (51.6%). Valpo was especially efficient inside the arc, hitting

62.5% (25-of-40) of its two-point attempts.

- Valpo also handed out 22 assists on its 32 baskets, just one helper shy of the team's single-game high this season. The Crusaders tallied the 22 assists against just nine turnovers – their best single-game assist-to-turnover ratio of the year.

### ...looking ahead

- Valpo concludes the Michigan road swing Sunday afternoon at Detroit Mercy.
- The Crusaders continue their regular season-closing stretch of five games in  $10\,\mathrm{days}$  with their final home game of the season on Tuesday versus Milwaukee.

### ...on the road

- Valpo enters this season having posted a winning record in true road games three of the last four years, after having not done so the previous 10 seasons.
- Last year, the Crusaders posted a 12-4 record in true road games including an 8-1 mark on the road in Horizon League play.
- This year's team had just three true road games on the slate during the non-league schedule and currently sits at 5-3 in true road action, including a 4-1 mark so far on the road in league play.

### @OaklandMBB

- The Golden Grizzlies enter Friday's matchup with a 19-7 mark overall this year and are alone in second place in the Horizon League standings with a 9-4 record.
- Oakland has won its last four games after losing four in a five-game stretch.
- Three Golden Grizzlies score in double figures, led by 16.7 points per game from Martez Walker and 15.8 points and 7.6 rebounds per game from Jalen Hayes.

### Looking For a Title

- The Crusaders enter this weekend with a chance to clinch at least a share of the Horizon League title with two wins.
- A win on Friday would give Valpo a three-game lead in the league standings with four games to play.
- Valpo has captured four of the last five Horizon League regular season titles.

### Winning Big

- Valpo's win over Cleveland State last Thursday came by 21 points, the team's third win by at least 20 points within Horizon League play this year.
- The Crusaders are responsible for three of the four 20+ point decisions in Horizon League action the only other team to win a league game by at least 20 was Wright State's 21-point win over Oakland.
- Nine of Valpo's 11 Horizon League wins have come by double figures.
- The 2014-15 championship team won just five league games by 10 or more points, including just two by 20+ points.
- Last year's team dominated in setting a league record for scoring margin within league-only play, winning six games by at least 20 points and seven more by 10-19 points.

### 20v20

- With the win last Thursday over Cleveland State, the Crusaders became the 20th team in program history to reach the 20-win mark.
- 15 of Valpo's previous 19 20-win seasons have come within the last 23 years.
- Thursday's win made this year's squad the third-earliest (based on calendar date) in program history to reach the 20-win mark the 2014-15 team won its 20th game on Jan. 31, while last year's team earned win number 20 on Feb. 6.

### **Record-Breaking Moments**

- Alec Peters needed just 4:31 to score his seventh point at home against UIC and surpass Bryce Drew's Valpo career scoring record of 2,142 career points.
- While Peters needed 125 games to break Drew's record, which was set in 121 games, Peters played over 300 fewer minutes than Drew to surpass the mark.
- Peters is just the fourth different player to hold Valpo's career scoring record in the last 48 years (Bruce Lindner-1970; Tracy Gipson-1993; Bryce Drew-1998).
- Peters' career-high 16th rebound of the Green Bay home game moved him past





Contact: AARON LEAVITT Aaron.Leavitt@valpo.edu Office: 219.464.6953 Cell: 219.476.6680 www.valpoathletics.com Valpo Sports Media Relations Athletics-Recreation Center 1009 Union Street Valparaiso IN 46383

# **Horizon League Standings**

(as of Feb. 15)

	Horizon		Overall	
Team	W-L	Pct.	W-L	Pct.
Valparaiso	11-2	.846	21-5	.808
Oakland	9-4	.692	19-7	.731
Green Bay	9-5	.643	15-11	.577
Northern Kentuck	y 8-5	.615	17-9	.654
Wright State	8-5	.615	17-9	.654
UIC	6-7	.462	13-13	.500
Detroit Mercy	4-9	.308	6-19	.240
Cleveland State	4-10	.286	8-18	.308
Milwaukee	4-10	.286	8-19	.296
Youngstown State	4-10	.286	10-17	.370

# **Horizon League Schedule**

### Thursday, Feb. 16

- \*Northern Kentucky at Cleveland State, 6:45 p.m.
- \*Wright State at Youngstown State, 6:45 p.m.

### Friday, Feb. 17

- \*Valparaiso at Oakland, 6 p.m.
- \*UIC at Detroit Mercy, 6 p.m.

### Saturday, Feb. 18

- \*Green Bay at Milwaukee, 1 p.m.
- \*Wright State at Cleveland State, 2:30 p.m.
- \*Northern Kentucky at Youngstown State, 6 p.m.

### Sunday, Feb. 19

- \*Valparaiso at Detroit Mercy, 1 p.m.
- \*UIC at Oakland, 2 p.m.

### Tuesday, Feb. 21

- \*Cleveland State at Detroit Mercy, 6 p.m.
- \*Wright State at Northern Kentucky, 6 p.m.
- \*Youngstown State at Oakland, 6 p.m.
- \*Green Bay at UIC, 7 p.m.
- \*Milwaukee at Valparaiso, 7 p.m.

### Friday, Feb. 24

- \*Oakland at Green Bay, 6 p.m.
- \*UIC at Northern Kentucky, 6:30 p.m.
- \*Valparaiso at Wright State, 6:30 p.m.
- \*Detroit Mercy at Milwaukee, 7 p.m.

### Saturday, Feb. 25

\*Youngstown State at Cleveland State, 2:30 p.m.

Chris Ensminger atop the Valpo record book with his 911th career rebound.

- Peters broke his first Valpo career record in the win at YSU, as his first basket of that game surpassed Drew's record of 696 made field goals.
- Most recently, Peters connected on a free throw with 15 seconds to play versus NKU to break Ed Eckart's Valpo career record of 452 free throws made.

### **Atop Both Lists**

- By breaking the career scoring record, Peters joined an illustrious group of players who hold both scoring and rebounding records at their alma maters.
- The group numbers about 50 players, and includes such all-time greats as Oscar Robertson, Danny Manning, Jerry West, Bill Bradley, Larry Bird and David Robinson.
- Meanwhile, Peters is going to go down as one of the top players in Indiana college basketball history as well.
- There are currently only two players from Indiana D-I schools who finished their careers with more points and rebounds than Peters has amassed to date.
- Bird posted 2,850 points and 1,247 rebounds at Indiana State, while Luke Harangody tallied 2,476 points and 1,222 rebounds at Notre Dame.

#### **Single-Season Charts**

- With eight made free throws against YSU, Peters now has made 166 free throws this season, tied with Dick Jones' 1966-67 season for the second-most in a single year in program history.
- Peters is just 11 free throws away from Bruce Lindner's single-season record of 177, set during the 1969-70 season.
- Peters cracked the top-10 scoring list at Green Bay, and moved up to sixth place last time out with 601 points on the year just 16 points out of fourth position.
- The senior also moved into the top-10 in single-season rebounding last week and currently ranks ninth with 279 rebounds he is just two shy of eighth place and 11 shy of seventh position.
- At his current rates (23.1 ppg/10.7 rpg), Peters would need six more games to break Bruce Lindner's single-season scoring record (725 points; 1969-70) and nine more games to break Joel Oberman's rebounding record (375 boards; 1973-74).

### **Continued Success Within the League**

- Valpo has been strong within Horizon League play since joining the league prior to the 2007-08 season.
- Currently in their 10th season as a Horizon League member, the Crusaders own a league record of 112-57 (.663).
- Valpo has secured a ninth season at .500 or above through the Crusaders' first 10 seasons in the league.
- Valpo has captured four of the last five Horizon League regular season titles.

### Peters' Impressive Season

- Peters was recently named to the midseason top-30 list for the Naismith Trophy, the midseason top-19 list for the Oscar Robertson Trophy (both national Player of the Year awards) and the top-10 finalists for the Karl Malone Award (national Power Forward of the Year)
- Peters is currently averaging 23.1 points/game good for fifth nationally.
- Peters is also pulling down 10.7 rebounds/game and has recorded 16 double-doubles.
- Peters has recorded at least eight rebounds in 23 of Valpo's 26 games.
- Peters ranks seventh nationally in Ken Pomeroy's offensive rating (>28% possessions used) and is second nationally with 12 Game MVPs.

### Media Relations Information

Requests to cover home men's basketball games should be made through Aaron Leavitt, Assistant Director of Athletics for Media Relations, by contacting 219.464.6953 or Aaron.Leavitt@valpo.edu . Press row seating is available at the ARC for working media only. Updated statistics and notes from both schools will be available in the media room.

During the week, all player and coach interview requests should be directed to Aaron Leavitt. Media planning to attend practice should call ahead to confirm practice time. Game-day interviews prior to the contest are not permitted. Coach Lottich and requested players will be available following the game in the media room.





Contact: AARON LEAVITT Aaron.Leavitt@valpo.edu Office: 219.464.6953 Cell: 219.476.6680 www.valpoathletics.com

Valpo Sports Media Relations Athletics-Recreation Center 1009 Union Street Valparaiso IN 46383

			PETERS ON THE CHARTS					
<b>Horiz</b> Scorin	on League				Care 7.	eer 3-Point Pct. Rob Cavanaugh	1990-94	42.3%
3.	Chad Tucker	Butler	1983-88	2,321	8.	Alec Peters	2013-pres.	42.5% 41.5%
<i>4</i> .	Rashad Phillips	Detroit	1997-2001	2,321	9.	Casey Schmidt	1992-94	41.0%
5.	Alec Peters	Valparaiso	2013-pres.	2,283	).	Casey Seminat	1772-74	41.070
6.	Cedrick Banks	UIC	2001-05	2,097	Care	eer Field Goals Made		
7.	Keifer Sykes	Green Bay	2011-15	2,096	1.	Alec Peters	2013-pres.	765
<i>/</i> .	Kellel Sykes	Ofecii Day	2011-13	2,070	2.	Bryce Drew	1994-98	696
Playe	r of the Week Awards				۷.	Bryce Diew	1774-70	070
2.	Rashad Phillips	Detroit	1997-2001	10	Care	eer Free Throws Made		
3.	Kay Felder	Oakland	2013-16	9	1.	Alec Peters	2013-pres.	473
	Alec Peters	Valparaiso	2013-pres.	9	2.	Ed Eckart	1953-57	452
Valpai	raiso				Care	eer Free Throw Pct.		
	r Scoring				3.	Bruce Lindner	1967-70	85.2%
1.	Alec Peters		2013-pres.	2,283	4.	Alec Peters	2013-pres.	84.9%
2.	Bryce Drew		1994-98	2,142	5.	Lavonte Dority	2012-14	83.8%
Caree	r Rebounding				Sing	le-Season Scoring		
1.	Alec Peters		2013-pres.	983	1.	Bruce Lindner	1969-70	725
2.	Chris Ensminger		1992-96	910	4.	Bryce Drew	1996-97	617
	_				5.	Bryce Drew	1997-98	613
Caree	r Points/Game				6.	Alec Peters	2016-17	601
8.	Casey Schmidt		1992-94	17.5		(23.1 PPG would currently ran		hart)
9.	Alec Peters		2013-pres.	17.4	7.	Tracy Gipson	1992-93	595
10.	Brandon Wood		2009-11	17.2				
						le-Season Rebounding		
	r Rebounds/Game				1.	Joel Oberman	1973-74	375
8.	Ken Rakow		1964-67	7.7	7.	Ryan Broekhoff	2011-12	290
9.	Alec Peters		2013-pres.	7.5	8.	John Wolfenberg	1971-72	281
10.	Lynn Seyfert		1970-72	7.2	9.	Alec Peters	2016-17	279
~	2.5.4					(10.7 RPG would currently ran		
	r 3-Pointers Made		1004.00	264	10.	Joaquim Gomes	2003-04	273
1.	Bryce Drew		1994-98	364	a.			
2.	Alec Peters		2013-pres.	280	0	le-Season Free Throws Made	1000 70	177
3.	Ryan Broekhoff		2009-13	252	1.	Bruce Lindner	1969-70	177
					2.	Dick Jones	1966-67	166
						Alec Peters (89.7% FT% would currently	2016-17	166

- As of the end of play Wednesday, Peters was fifth nationally in free throws made, 14th in field goals made, seventh in double-doubles, ninth in rebounding and 22nd in free throw percentage.
- Peters has been named Horizon League Player of the Week four times this season, giving him nine career weekly honors from the league.
- Peters has moved into first place in program history and is now fifth in Horizon League history in career scoring with 2,283 career points.
- Peters currently ranks second in the nation among active scoring leaders and leads all active players with 131 consecutive games started.
- For a full list of where Peters currently ranks in Horizon League and Valpo history, see the box on page four of the notes.

### 20 Or More Points

- Alec Peters scored 20 or more points in each of Valpo's first 12 games this season, easily the longest streak of 20+ point games in recent Crusader history.
- Dating back to the 1994-95 season, Peters owns the two longest streaks of 20+ point games he scored 20 or more in seven straight outings late last year.
- The longest streak of 20+ point games by somebody other than Peters in that span is five consecutive games Bryce Drew (1996-97) and Dan Oppland (2004-05).

- Prior to this season, the most games with 20 or more points in a single season in that span came in 2004-05, as Oppland scored at least 20 points on 18 occasions.
- Peters posted his 19th 20-point game of the year at Green Bay to break Oppland's mark and now owns 20 games with 20 or more points this season.
- Drew and Peters are the only Crusaders in that span with three separate seasons scoring 20+ points in at least 10 games.

### Non-League Success

- The Crusaders entered league play with at least 10 victories under their belt for the fourth time in the last five years following the Chicago State win.
- Valpo owns a 51-19 (.729) record in pre-league action since the Horizon League eliminated the early December league weekend prior to the 2012-13 season.
- This is the second straight year that Valpo entered league play with a 10-3 record in the pre-league campaign.

### **Beating Ranked Teams**

- Valpo snapped a 40-game winless streak against nationally-ranked opposition on Nov. 29 with the win over Rhode Island.
- The Crusaders had not taken down a top-25 opponent since their win over Ole Miss



### 2016-17

# Valparaiso University Men's Basketball

Contact: AARON LEAVITT Aaron.Leavitt@valpo.edu Office: 219.464.6953 Cell: 219.476.6680 www.valpoathletics.com Valpo Sports Media Relations Athletics-Recreation Center 1009 Union Street Valparaiso IN 46383

in the first round of the 1998 NCAA Tournament.

- Prior to the win over the Rams, Valpo had not earned a home win over a top-25 team since beating Notre Dame in December of 1988.

#### Starting on a Winning Note

- Head coach Matt Lottich became the first Crusader coach in 36 years to open his head coaching tenure at Valpo with a win with the victory over SUU.
- Tom Smith was the last Valpo head coach to start his Crusader career with a win, winning three straight in six days at home to open the 1980-81 campaign.
- The Drews all faced tough competition in their head coaching debuts at Valpo: Homer at Butler, Scott at eventual national champion Syracuse, and Bryce at Arizona.
- Lottich was the first coach to start his Valpo career with a 7-1 record since Wilbur Allen started off the 1949-50 season by winning seven of the season's first eight games.

#### Addition to the Trophy Case

- Valpo's wins over Alabama and BYU gave the Crusaders the Heavyweight championship belt at the Men Who Speak Up Main Event.
- The title is the program's fourth in-season championship in the last seven years.
- Valpo most recently earned the championship trophy in November 2014 at the Challenge in Music City.
- The Crusaders took home top honors in November 2010 at the Las Vegas Invitational and in December 2010 at the Lou Henson Award Tournament.

#### **Wins Over Power Conference Foes**

- Valpo's win over Alabama was its third over a power conference opponent in the last two years the Crusaders went on the road to beat Oregon State last season and then took down Florida State at the ARC in the second round of the NIT.
- Prior to last season's win over Oregon State, Valpo had not defeated a team from the power-5 conferences since winning at Washington in the 2008 CBI.
- Nine out of Valpo's last 12 victories over opponents out of the power-5 conferences have come on neutral courts.

### A Look at the Record Book

- Lexus Williams matched the program's single-game steals record with seven against Trinity Christian.
- Williams tied a record previously shared by Milo Stovall (Dec. 12, 1999 Texas A&M-CC) and Bryce Drew (Dec. 7, 1996 Milwaukee).
- Meanwhile, Alec Peters attempted 29 shots versus the Trolls the most by a Crusader in at least 22 years. Peters then tossed up 28 shots against Santa Clara.
- Valpo matched a program record as a team with a perfect performance at the foul line at Oregon, going 14-of-14 from the charity stripe.
- The Crusaders' 17 steals against Ball State as a team were third-most all-time, just two shy of the record of 19 (vs. Centenary, 12/10/88).
- Williams picked up six steals against the Cardinals, tied for fourth-most in a game by a single player.
- Peters has now played 130 career games, tied for fifth-most by a Crusader all time.

### What's Back

- The Crusaders welcomed back eight letterwinners from last season's 30-win squad, including a pair of starters in Alec Peters and Tevonn Walker.
- In all, Valpo returned 50% of its minutes played, 57.1% of its scoring and 47.5% of its rebounding from last year.

### What's New

- Five players are in their first season of eligibility for the Crusaders this year.
- 7'2" Derrik Smits has taken the court this season for the first time after redshirting last season due to injury.
- 6'11" Spaniard Jaume Sorolla, who most recently helped the Spain U20 squad win the 2016 FIBA U20 European Championship, and guard Micah Bradford, ranked among the top-20 players in the state of Illinois, join Valpo as scholarship freshmen.
- The Crusaders also welcome a pair of walk-ons in senior Jason Karys a three-year team manager and freshman John Kiser.

#### **High Praise Entering the Year**

- Despite losing nearly half their scoring from last year's squad, this year's Crusader team still received quite a bit of national love entering the year.
- Valpo was a near-unanimous choice to win the Horizon League among national media projections.
- The Crusaders entered the season receiving votes in the USA Today Coaches poll.
- Valpo was ranked #51 on CBS Sports' ranking of all Division I teams, and began the season #69 in the Ken Pomeroy ratings.
- Matt Norlander of CBS Sports named Valpo one of his teams to watch as a potential March sleeper.

#### **Peters Garners Accolades**

- -Coming off of a season in which he was named an Honorable Mention All-American, Alec Peters entered the 2016-17 season receiving a lot of notice as one of the nation's top players.
- Peters was tabbed a Third Team preseason All-American by Blue Ribbon Magazine and NBC Sports, among others.
- Peters earned a spot on the watch list for the Naismith Trophy and the Wooden Award, both of which are awarded to the National Player of the Year.
- In rankings of the nation's top players, Peters ranked #16 on CBS Sports' list and #29 on NBC Sports' list.
- Peters is on the Karl Malone Award watch list, awarded to the nation's top power forward, and also appears on College Insider's Lute Olson Award (national Player of the Year) and Lou Henson Award (national mid-major Player of the Year) watch lists.
- Peters topped Mark Adams' list of best players in leagues covered by the American Sports Network, and was named the #1 most complete player in the nation by Bleacher Report.
- Peters was tabbed the nation's Best Shooter by a pair of Sports Illustrated college basketball writers in their season preview materials.

### The International Flavor

- This year's squad continues the international pipeline that Valpo has cultivated over the past two decades.
- The Crusaders boast four international players on this year's roster from three different countries.
- Represented are Canada (Joseph and Walker), the Netherlands (Hammink) and Spain (Sorolla).
- Over the past 20 years, the Crusaders have welcomed 32 international players from 19 different countries.

### Crusaders Sign Pair During Early Signing Period

- Valpo has signed 6'7" forward Parker Hazen from Columbia City (Ind.) H.S. and 6'8" forward Mileek McMillan from Merrillville (Ind.) H.S. to NLIs during the early signing period.
- $Hazen\ enters\ his\ senior\ year\ ranked\ \#7\ in\ his\ class\ in\ the\ state\ of\ Indiana\ according\ to\ ESPN.$
- Hazen was an Indiana Junior All-Star following last season, as he averaged 15.8 points and 6.6 rebounds per game in helping the Eagles to their second straight sectional title.
- McMillan averaged nearly seven rebounds per game as a junior for a Merrillville team which went 22-2.
- McMillan stood out at the Indiana Top  $80\ camp$  in early October, as he was named the camp's Mr. Defender.

### NBA Lineage

- Three members of this year's Crusader roster boast fathers who played at the highest level of pro basketball in the NBA.
- Most notably, Derrik Smits' father, Rik, played 12 seasons with the Indiana Pacers and was an All-Star.
- Chandler Levingston Simon's father, Cliff Levingston, was an 11-year NBA vet who won two titles with the Chicago Bulls.
- Shane Hammink's father, Geert, was a 1993 first-round draft pick who played parts of three seasons in the NBA.



Contact: AARON LEAVITT Aaron.Leavitt@valpo.edu Office: 219.464.6953 Cell: 219.476.6680 www.valpoathletics.com Valpo Sports Media Relations Athletics-Recreation Center 1009 Union Street Valparaiso IN 46383

#### Alec Peters

- Peters finished with 22 points and seven rebounds last time out in the win over YSU.
- Peters recorded his 16th double-double of the season, finishing with 12 points and a game-high 14 rebounds in the home win over CSU.
- Peters posted 20 points and eight rebounds at Green Bay.
- Peters went 4-for-5 from 3-point range and 8-for-8 from the foul line in a 22-point, seven-rebound effort in the win at Milwaukee.
- Peters finished with 25 points and 14 rebounds in the win over WSU.
- Peters earned his fourth HL Player of the Week award of the season for his performances against Green Bay and UIC.
- Peters set Valpo's career scoring record in a 30-point, 10-rebound effort in the home win over UIC.
- Peters set Valpo's career rebounding record, also setting a career best with 16 rebounds while also scoring 20 points versus Green Bay.
- Peters hit the 30-point mark for the ninth time in his career with a 30-point effort to go with nine rebounds in the win at CSU.
- Peters picked up his sixth straight double-double with 20 points (10-11 FT) and 11 rebounds versus Oakland.
- Peters scored 35 points including 24 in the second half alone and grabbed 13 rebounds versus Santa Clara.
- Peters posted a first-half double-double en route to 29 points and a career-high tying 15 rebounds in the win over Indiana State, earning his third HL Player of the Week award of the year.
- Peters hit three game-clinching free throws with 5.6 seconds to play to cap a 27-point, 11-rebound effort in the win at Missouri State.
- Peters earned his second straight HL Player of the Week honor following 27 points, nine rebounds and the game-sealing blocked shot versus #21/25 Rhode Island.
- Peters was named MVP of the Men Who Speak Up Main Event following a 26-point, 12-rebound performance in the title game win over BYU.
- Peters enjoyed an efficient 24-point, 10-rebound performance in the win over Alabama, going 7-of-12 from the floor and 7-of-7 from the foul line.
- Peters led Valpo with 24 points and moved into second place in program history in career scoring at #4/4 Oregon.
- Peters scored 30+ points for the seventh time in his career with 36 points and matched his career high with 15 rebounds versus Trinity Christian.
- Peters is the Horizon League's preseason Player of the Year after earning Honorable Mention All-American honors from the AP last year.
- Peters was on the midseason top-25 list for the Wooden Award (nation's top collegiate player).
- Peters was on the preseason watch lists for the Naismith Award and the Wooden Award (nation's top collegiate player), as well as the Karl Malone Award (nation's best power forward).
- Peters earned preseason All-America notice from a number of publications, including Blue Ribbon Magazine and NBC Sports.
- Peters declared for the 2016 NBA Draft on Apr. 7 and went through the draft process before withdrawing in late May.
- Peters attended the Nike Skills Academy July 25-27 and was praised by the national media as one of the camp's top performers.
- Peters was a First Team All-League and All-District selection as a junior, averaging 18.4 points and 8.5 rebounds per game.
- Peters ranked second in a single season in scoring (679 points) and fifth in rebounding (313 rebounds) in program history.
- Peters became only the second D-I player in the last 20 years to average at least 18 points and eight rebounds per game while hitting at least 80 3-pointers (Kevin Durant).
- Peters ranked fourth in the nation in Ken Pomeroy's Offensive Rating metric.
- Peters was a First Team All-League performer and a First Team All-District selection as a sophomore.
- Peters was the first player in program history to reach the 1,000-point career milestone by the end of his sophomore year.
- Peters was the Horizon League Championship MVP as a sophomore and an All-Freshman Team selection in 2013-14.

### **Shane Hammink**

- Hammink led the Crusaders for the second straight game, finishing with 23 points and seven rebounds last time out in the win over YSU.
- Hammink paced Valpo with 15 points, tying for game-high honors, and also handed

out four assists in the win over CSU.

- Hammink connected on three 3-pointers for the third time in four games, finishing with 12 points, four rebounds and three assists at Green Bay.
- Hammink tallied 12 points and six rebounds in the win at Milwaukee.
- Hammink again knocked down three 3-pointers and finished with a game-high 21 points in the win over NKU.
- Hammink matched his career best with three made 3-pointers in a 15-point effort in the win over Wright State.
- Hammink set a new career high, scoring 24 points (7-13 FG; 9-9 FT) in the win over UIC.
- Hammink set a new career best with 14 made free throws (14-15) in matching his career high with 23 points in the win over Detroit Mercy.
- Hammink led the Crusaders with 22 points on 8-of-11 shooting and handed out five assists in the win over Chicago State.
- Hammink matched his career best for the third time this year, finishing with 23 points on 8-of-12 shooting against Santa Clara.
- Hammink tallied 16 points and four assists in the win over Indiana State.
- Hammink finished with 15 points on 6-of-11 shooting in the win at Missouri State.
- Hammink scored 16 points and set a new career best with four steals in the win over Ball State.
- Hammink matched his career high with 23 points (8-13 FG; 7-9 FT) in the victory over BYU.
- Hammink led all players with a career-best 23 points (8-of-11 FG; 6-of-7 FT) in the win over Coppin State while also grabbing seven rebounds.
- Hammink picked up his first career double-double with 18 points and a career-high 10 rebounds in the win over Trinity Christian.
- Hammink opened the year with 15 points, six rebounds and five assists versus SUU.
- Hammink enters his final year at Valpo as a preseason Second Team All-Horizon League selection.
- Hammink appeared in 35 games in his first year of eligibility for the Crusaders, averaging 8.9 points and 3.1 rebounds per game.
- Hammink shot 50% from the field, ranked third on the team in scoring and was second on the team with 61 assists.
- Hammink scored in double figures 17 times as a junior.
- Hammink played his first two seasons at LSU before transferring to Valpo.

### **Tevonn Walker**

- Walker finished with 14 points and six rebounds last time out in the win over YSU.
- Walker registered 16 points and seven rebounds at Green Bay.
- Walker scored nine of his 12 points in a 90-second span late in the win over WSU.
- Walker posted his second double-double in the last four games, as he tallied 13 points (6-10 FG) and 10 rebounds in the win over Green Bay.
- Walker went a perfect 10-for-10 from the foul line, finishing with 14 points and nine rebounds in the win at CSU.
- Walker posted a career-high 12 made free throws (12-14) and set a new career best with five steals while finishing with 21 points and 10 rebounds in the win over Detroit Mercy.
- Walker set a new season high with 23 points, going 8-of-9 from the floor and 5-of-5 from the foul line, in the win at UIC.
- Walker scored all 12 of his points in the second half and grabbed six rebounds in the win over Chicago State.
- Walker recorded 15 points in the win over Indiana State.
- Walker scored a season-best 21 points, including four 3-pointers, and pulled down six boards in the win at Missouri State.
- Walker went 5-of-6 from the floor, finishing with 10 points and seven rebounds in the victory over Rhode Island.
- Walker tallied 13 points including a trio of 3-pointers and five rebounds in the victory over BYU.
- Walker returned to the starting lineup at #4/4 Oregon, finishing with 12 points and six rebounds.
- Walker missed the Trinity Christian and Coppin State games after leaving the Southern Utah game in the second half due to injury.
- Walker started in 26 of his 31 appearances for Valpo as a sophomore, averaging 8.8 points and 3.4 rebounds per game.
- Walker ranked third on the team with 50 assists and scored in double figures 13 times.
- Walker was a Horizon League All-Freshman Team selection as a rookie in 2014-15, averaging 10.3 points per game.



# Valparaiso University Men's Basketball **Contact: AARON LEAVITT** Aaron.Leavitt@valpo.edu

Office: 219.464.6953 Cell: 219.476.6680 www.valpoathletics.com

Valpo Sports Media Relations Athletics-Recreation Center 1009 Union Street Valparaiso IN 46383

#### Lexus Williams

- Williams scored in double figures for the first time since Missouri State last time out, hitting 4-of-6 from the field for 11 points in the victory over YSU.
- Williams went 4-for-5 from the floor for nine points in the win over CSU.
- Williams posted seven points and three rebounds in the win over UIC.
- Williams tallied six points, a season-high six rebounds and six assists in the victory over Detroit Mercy.
- Williams matched his season high with seven assists in the win over Chicago State.
- Williams finished with 12 points, five rebounds and five assists including eight straight points in a key second-half stretch - in the win at Missouri State.
- Williams came up one steal shy of his career best, recording six thefts, and also scored 14 points in the win over Ball State.
- Williams scored 12 points in the Crusaders' victory over BYU.
- Williams matched a Valpo single-game record with seven steals against Trinity Christian, also recording six points and seven assists.
- Williams returned from injury last season to appear in 16 games off the bench, averaging 5.8 minutes per contest.
- Williams missed the entire 2014-15 season due to injury and received a medical redshirt.
- Williams was a Horizon League All-Freshman Team selection as a rookie in 2013-14, averaging 6.5 points per game and leading the team in steals.

- Adekoya posted seven points, six rebounds and three steals at #6/7 Kentucky.
- Adekoya scored Valpo's first seven points and finished with 13 points on 5-of-8 shooting in the win over #21/25 Rhode Island.
- Adekoya went for 12 points and eight rebounds in the win over BYU.
- Adekoya matched his career best against a D-I opponent with 16 points including three 3-pointers - in the win over Alabama.
- Adekoya tallied 13 points and six rebounds in the win over TCC.
- Adekoya appeared in all 37 games for Valpo as a junior, averaging 6.1 points and 4.1 rebounds per game in 18.5 minutes of action.
- Adekoya ranked third on the team in rebounding and second in steals (30).
- Adekoya scored in double figures six times on the season.
- Adekoya was named Horizon League Sixth Man of the Year as a sophomore, averaging 4.7 points and 4.2 rebounds per game.

### Max Joseph

- Joseph went 3-for-4 from the floor for nine points at Green Bay.
- Joseph knocked down all three of his field goal attempts, including two 3-pointers, in a 10-point effort in the win over UIC.
- Joseph matched his career best with five assists and did not commit a turnover, also scoring six points and grabbing three rebounds in the win over Green Bay.
- Joseph totaled eight points, four assists and three steals without a turnover in the
- Joseph tallied nine points, three rebounds and three assists in the win at UIC.
- Joseph finished with six points, a career-high eight rebounds and matched his career high with five assists in the win over BYU.
- Joseph missed just one shot from the field, going 6-of-7 to set a new career best with 15 points in the win over Coppin State.
- Joseph set a then-new career high with 13 points off the bench in the season opener against Southern Utah.
- Joseph saw action in 24 games for the Crusaders as a sophomore last season, averaging 7.4 minutes/game.
- Joseph appeared in 28 games as a rookie for Valpo in 2014-15.

### Micah Bradford

- Bradford scored a career-best 14 points (5-8 FG; 3-4 3PT) and matched his season best with five rebounds in the win at Milwaukee.
- Bradford scored nine points on a career-high three 3-pointers in the win over NKU.
- Bradford came up one point shy of his career best with 11 points on four made baskets in the win over Green Bay.
- Bradford earned his first career start in the win at Youngstown State.
- Bradford scored eight points in the first half in the victory over Chicago State.
- Bradford knocked down a pair of 3-pointers and finished with eight points in the win over Indiana State.
- Bradford scored in double figures for the first time in his career, finishing with 12

points and five rebounds versus Coppin State.

- Bradford debuted with seven points in 14 minutes off the bench against Southern Utah.
- Bradford was an All-Area choice at Bradley-Bourbonnais (Ill.) H.S. as a senior, averaging 19.2 points, 5.2 rebounds, 3.9 assists and three steals per game.
- Bradford was ranked among the top-20 players in his class in the state of Illinois.
- Bradford finished his career as Bradley-Bourbonnais' all-time leading scorer.

### **Derrik Smits**

- Smits went 5-of-7 from the field for 10 points and led the Crusaders with a season-high five assists in the home win over CSU.
- Smits scored all nine of his points in the second half in the win at CSU.
- Smits matched his season high with six rebounds in the win at YSU, a mark he would tie again against Green Bay.
- Smits knocked down all three of his shots from the field in an eight-point effort in the win over Detroit Mercy.
- Smits enjoyed his top game in a Crusader uniform in the win at UIC, tallying 11 points and six rebounds in his second straight start.
- Smits made his first career start in the win over Chicago State and finished with seven points and three rebounds.
- Smits tallied nine points and three rebounds in 13 minutes of action in the victory over Ball State.
- Smits has taken the court for the first time this season after sitting out last year due to injury.
- Smits was an Indiana All-Star at Zionsville H.S., averaging nearly 15 points per game as a senior.
- Smits' father, Rik, played 12 seasons in the NBA for the Indiana Pacers.

### Jaume Sorolla

- Sorolla registered eight points (3-4 FG), four rebounds and tied a season high with three blocked shots last time out in the win over YSU.
- Sorolla tied a career high with 12 points (5-7 FG) while also recording eight rebounds and three assists in the win over CSU.
- Sorolla was a perfect 3-for-3 from the floor and finished with nine points in the win at Milwaukee.
- Sorolla connected on all four of his field goal attempts all in the first half for eight points in the win over NKU.
- Sorolla matched his career high with 12 points and grabbed six rebounds in the win over UIC.
- Sorolla chipped in eight points and four rebounds off the bench in the win over Green Bay last time out.
- Sorolla grabbed eight rebounds in the victory at CSU.
- Sorolla set a new career best with 12 points and also grabbed six rebounds in the
- Sorolla picked up his first career double-double versus Oakland, finishing with 11 points, 10 rebounds and three blocked shots.
- Sorolla approached a double-double in the win over Indiana State, posting eight points and a career-best 12 rebounds. - Sorolla earned his first career start in the win at Missouri State, finishing with six
- points.
- Sorolla scored a career-high eight points and tallied nine rebounds seven of which came on the offensive end - at #6/7 Kentucky.
- Sorolla has represented his native Spain in a number of FIBA international competitions.
- Sorolla most recently won a gold medal for Spain at the FIBA U20 European Championships, averaging 4.7 points and 2.1 rebounds per game.
- Sorolla spent last season in the United States playing at Sunrise Christian Academy in Wichita, Kan.

### **Nick Davidson**

- Davidson registered two assists last time out in the win over YSU.
- Davidson scored five points in 10 minutes of action in the win over UIC.
- Davidson knocked down a 3-pointer and grabbed two boards in 14 minutes in the
- Davidson finished with four points, three rebounds and two assists in the win over Indiana State.

### 2016-17



# Valparaiso University Men's Basketball

Contact: AARON LEAVITT Aaron.Leavitt@valpo.edu Office: 219.464.6953 Cell: 219.476.6680 www.valpoathletics.com Valpo Sports Media Relations Athletics-Recreation Center 1009 Union Street Valparaiso IN 46383

- Davidson played 21 minutes in the win at Missouri State, setting a new career best with six assists while not committing a turnover to go with three rebounds.
- Davidson connected on a 3-pointer and matched his career high with three rebounds at #6/7 Kentucky.
- Davidson knocked down a field goal in each of his first two appearances of the year.
- Davidson saw action in 15 games off the bench for the Crusaders as a junior last year, averaging 5.1 minutes/game.
- Davidson appeared in 44 games over his first three seasons at Valpo, tallying 82 points.

### **Chandler Levingston Simon**

- Levingston Simon made his first basket of the season in the win at YSU, and then grabbed an offensive rebound and scored a basket in the win over Green Bay.
- Levingston Simon made his season debut versus Coppin State.
- Levingston Simon saw action in 12 games in his first season as a walk-on for Valpo last year, scoring eight points.
- Levingston Simon played as a freshman at UMKC before transferring to Valpo.

#### John Kiser

- Kiser recorded two points and three rebounds in the win over CSU.
- Kiser tallied three points, five rebounds and two steals at Green Bay.
- Kiser grabbed three rebounds and dished out two assists in 17 minutes in the win over UIC.
- Kiser finished with four points, five rebounds and two assists in 15 minutes of action in the win at YSU.
- Kiser played 14 minutes in the win over Chicago State, finishing 4-for-4 from the floor for eight points while also grabbing three rebounds.
- Kiser joined the Crusader program as a walk-on this year.
- Kiser, who was an Indiana Junior All-Star at Noblesville [Ind.] H.S., averaged 21.2 points per game as a senior.

#### Jason Karys

- Karys hit a 3-pointer late last time out in the win over CSU.
- Karys knocked down a pair of free throw attempts in the win over UIC.
- Karys scored his first regular season basket versus Chicago State, connecting on a late 3-pointer.
- Karys was a three-year team manager who was awarded a walk-on roster spot by Matt Lottich as a senior.

# **Superlatives**

### **Double-Digit Scoring:**

Valpo - 84. (Peters-26; Hammink-23; Walker-15; Adekoya-4; Sorolla-4; Williams-4; Bradford-3; Joseph-3; Smits-2)

Opponents - 73.

### **Double-Digit Rebounding:**

Valpo - 22. (Peters-16; Walker-3; Sorolla-2; Hammink-1) Opponents - 6.

### **Double Doubles:**

Valpo - 20. (Peters-16; Walker-2; Hammink-1; Sorolla-1) Opponents - 4.

#### **Dunks:**

Valpo - 52. (Hammink-31; Peters-9; Sorolla-5; Smits-3; Walker-2; Adekoya-1; Kiser-1) Opponents - 36.

Valpo When			
	2016-17		2016-17
Playing at home	14-2	Outrebounding opponents	20-1
Playing on the road	5-3	Outrebounded by opponents	1-3
Playing at a neutral site	2-0		21.0
		Outscoring opponents	21-0
Playing at night (5 p.m. or later local)	15-4	Outscored by opponents	0-5
Playing during the day (noon-4:59 p.m.)	6-1	Better FG% than opponents	19-2
Playing during the morning (before noon)	0-0	Worse FG% than opponents	2-3
		Worse I G/W than opponents	2 3
Leading at halftime	17-0	Better FT% than opponents	16-3
Tied at halftime	0-0	Worse FT% than opponents	5-2
Trailing at halftime	4-5		
Playing overtime	0-0	Fewer turnovers than opponents	8-1
Taying overtime	0 0	More turnovers than opponents	13-4
Playing in November	7-1	g : 00 : 4	0.1
Playing in December	4-2	Scoring 80 or more points Scoring 70-79 points	9-1 9-0
Playing in January	7-1	Scoring 60-69 points	3-3
Playing in February	3-1	Scoring less than 60 points	0-1
Playing in March	0-0	Scoring less than 60 points	0-1
raying in March	0-0	Opponents score 80 or more points	2-3
Dlaving on Cunday	4-0	Opponents score 70-79 points	5-2
Playing on Sunday		Opponents score 60-69 points	7-0
Playing on Monday	3-0	Opponents score less than 60 points	7-0
Playing on Tuesday	1-0		
Playing on Wednesday	2-1	Game decided by 5 points or less	3-0
Playing on Thursday	3-2	Game decided by 6-10 points	5-1
Playing on Friday	3-1	Game decided by 11-15 points	5-1
Playing on Saturday	5-1	Game decided by more than 15 points	8-3





Contact: AARON LEAVITT Aaron.Leavitt@valpo.edu **Office:** 219.464.6953 **Cell:** 219.476.6680 www.valpoathletics.com

Valpo Sports Media Relations Athletics-Recreation Center 1009 Union Street Valparaiso IN 46383

## 2016-17 Valparaiso Men's Basketball Roster

#	Name	Pos.	Ht.	Wt.	Yr.	Hometown/High School [Prev. School]
1	Micah Bradford	G	6-2	150	Fr.	Bradley, Ill./Bradley-Bourbonnais
2	Tevonn Walker	G	6-2	200	Jr.	Montreal, Quebec/Vanier College
3	Max Joseph	G	6-1	210	Jr.	Montreal, Quebec/Vanier College
4	Bakari Evelyn	G	6-2	180	So.*	Detroit, Mich./Hillcrest [Ariz.] Academy/Southfield Christian [Nebraska]
5	Jason Karys	G	6-1	175	Sr.	Newton, Mass./Newton South
10	Joe Burton	G/F	6-6	210	Jr.*	Porter, Texas/Humble Atascocita [Oklahoma State]
11	Shane Hammink	G	6-7	210	R-Sr.	Millingen aan de Rijn, Netherlands/Oakley College [LSU]
14	Jaume Sorolla	C	6-11	240	Fr.	Tortosa, Spain/Sunrise Christian [Kan.] Academy
15	Lexus Williams	G	6-0	165	R-Jr.	Chicago, Ill./Marist
21	Derrik Smits	C	7-2	240	R-Fr.	Zionsville, Ind./Zionsville
22	Nick Davidson	G	6-4	195	Sr.	Munster, Ind./Andrean
23	Jubril Adekoya	F	6-7	230	Sr.	Tinley Park, Ill./Andrew
25	Alec Peters	F	6-9	235	Sr.	Washington, Ill./Washington
30	Chandler Levingston Simon	F	6-7	220	R-Jr.	Vernon Hills, Ill./Stevenson [UMKC]
33	John Kiser	G/F	6-5	205	Fr.	Noblesville, Ind./Noblesville

<sup>\* -</sup> indicates player must sit out the 2016-2017 season due to NCAA transfer regulations

Date

# **Coaching Staff**

Head Coach: **Matt Lottich** (Stanford, 2004) – 1<sup>st</sup> season Associate Head Coach: **Luke Gore** – 15<sup>th</sup> season Assistant Coaches: **David Ragland** – 1<sup>st</sup> season; **Jackie Manuel** – 1<sup>st</sup> season

Special Assistant to the Head Coach: **Chad Warner** – 1<sup>st</sup> season Director of Basketball Operations: **Joel Zimba** – 1<sup>st</sup> season Strength and Conditioning Coach: **Derek Bol** - 5<sup>th</sup> season

# Among the Horizon League Leaders

Individual Leaders (among top 5)

maritadar Educats (among top c)					
Alec Peters	Scoring	1st	23.1		
Alec Peters	Rebounding	1st	10.7		
Alec Peters	Free Throw Pct.	1st	.897		
Lexus Williams	Steals	2nd	1.4		
Te	am Leaders (amo	ng top 3)			
Scoring Defense	1st	68.7			
Free Throw Pct.	1st	.795			
Rebounding Mai	1st	+5.9			
Scoring Margin	2nd	+7.6			
Field Goal Pct. I	2nd	.404			
3-Point Pct. Defe	2nd	.316			
Rebounding Offe	2nd	39.6			
_					

# **Pronunciation Guide**

Jubril Adekoya: juh-BRILL add-uh-KOY-uh Shane Hammink: HAM-ink

Jason Karys: CARE-iss Matt Lottich: lot-ICK

**Jaume Sorolla:** HAO-may (or goes by Jay) suh-ROY-uh **Tevonn Walker**: tuh-VONN (first syllable sounds like the Le in LeBron)

### Valpo Versus Oakland Site W/L Score

Date	Ditt	**/1	bcorc		
All-t	ime series: Valpo leads	21-8			
At Valpo: Valpo leads 11-3					
At	Oakland: Valpo leads	9-5			
At r	neutral site: Valpo leads	s 1-0			
Cı	ırrent streak: Oakland	WI			
Curren	nt streak at Oakland: Va	ilpo WI	!		
Since OU jo	ined HL (2013-14): Va	lpo lead	ds 4-3		
	Last 10: Tied 5-5				
Jan. 6, 2017	Valparaiso, Ind.	L	78-66		
Feb. 19, 2016	Valparaiso, Ind.	W	86-84		
Jan. 8, 2016	Rochester, Mich.	W	84-67		
Feb. 8, 2015	Valparaiso, Ind.	W	82-76		
Jan. 2, 2015	Rochester, Mich.	L(ot)	89-75		
Feb. 9, 2014	Valparaiso, Ind.	W	63-60		
Jan. 4, 2014	Rochester, Mich.	L	75-70		
Dec. 17, 2012	Rochester, Mich.	L	70-68		
Dec. 17, 2011	Valparaiso, Ind.	L	82-80		
Dec. 21, 2010	Rochester, Mich.	W	103-102		



### 2016-17

# Valparaiso University Men's Basketball

Contact: AARON LEAVITT Aaron.Leavitt@valpo.edu Office: 219.464.6953 Cell: 219.476.6680 www.valpoathletics.com

Valpo Sports Media Relations Athletics-Recreation Center 1009 Union Street Valparaiso IN 46383



# **Matt Lottich**

Head Coach 1st Season Stanford, 2004

Valparaiso University President Mark A. Heckler, Ph.D., and Director of Athletics Mark LaBarbera announced Thursday, April 7, 2016 that Matt Lottich has been hired as the 22nd head coach in the history of the Valpo men's basketball program. Lottich, who has been a member of the Crusader coaching staff for the last three years, is just the program's fifth head coach in the last 36 years.

Lottich arrived at Valparaiso University in summer 2013 and has spent the last three seasons as an assistant coach on the Valpo men's basketball coaching staff, helping guide the Crusaders to 78 victories during that span. Valpo has won two Horizon League regular season championships and one league tournament title in Lottich's tenure.

The Crusaders have recorded the top two victory totals in program history in the last two seasons with Lottich on the bench. Valpo broke the previous school record for wins in a season during the 2014-2015 campaign, winning 28 games and earning a berth in the NCAA Tournament. This past season, Valpo won a program-record 30 games and advanced to the NIT championship game at Madison Square Garden.

Lottich brings nearly a decade of professional playing experience to the head coaching position at Valparaiso University. Lottich spent eight years playing professionally in Japan for the Oita Heat Devils and the Osaka Evessa, earning All-Star recognition four times. He also played one season in Germany in the Bundesliga for the Dusseldorf Giants, played one season in New Zealand in the NBL for the Harbor Heat and was a member of the New Jersey Nets' summer league team in 2004.

Lottich played collegiately at Stanford University from 2000 through 2004. As a senior in 2003-2004, he helped lead the Cardinal to the Pac-10 title while earning NABC All-Star plaudits, awarded to the top-15 seniors in college basketball. He was also a member of the Wooden Award midseason watch list and was an Honorable Mention All Pac-10 selection as a senior. Lottich was also a member of the program's conference championship squad as a freshman in 2000-2001 and still ranks among Stanford's single-season and career leaders in 3-pointers made.

Off the court, Lottich came to Valpo from the National Collegiate Scouting Association, where he started in January 2013. Lottich ascended to the position of head scout during his time with the NCSA, which helps high school athletes navigate the world of college recruiting. Lottich also co-founded the TEAM Life Skills basketball camp in 2004 and spent nine years managing and developing the camp.

Lottich played his prep basketball at New Trier [Ill.] H.S., where he was named the Chicago Tribune Athlete of the Year in 2000 and holds the distinction of being the program's all-time leading scorer. Lottich graduated from Stanford University in 2004 and currently resides in Valparaiso with his wife, Kylan, and their four children: Grace, Matthan, Christian and Landon.



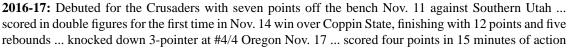


Contact: AARON LEAVITT Aaron.Leavitt@valpo.edu Office: 219.464.6953 Cell: 219.476.6680 www.valpoathletics.com

Valpo Sports Media Relations Athletics-Recreation Center 1009 Union Street Valparaiso IN 46383

# **#1 Micah Bradford**

# Guard \* 6'2" \* 150 lbs. \* Freshman Bradley, III. Bradley-Bourbonnais H.S.





Dec. 7 at #6/7 Kentucky ... knocked down a pair of 3-pointers in 8-point, 2-rebound effort in win over Indiana State Dec. 17 ... finished with eight points and two assists in Dec. 28 win over Chicago State ... earned first career start Jan. 12 at Youngstown State ... knocked down four shots from the floor, including a pair of 3-pointers, in finishing with 11 points in Jan. 16 win over Green Bay ... scored seven points in Jan. 27 victory against Wright State ... connected on three 3-pointers for nine points in win over Northern Kentucky Jan. 29 ... set new career best with 14 points in Crusaders' win at Milwaukee Feb. 2, going 5-of-8 from the field - including 3-for-4 from 3-point range ... also pulled down five rebounds against the Panthers.

**Prep:** A four-year letterwinner for the Boilermakers ... All-Area choice as a senior, averaged 19.2 points, 5.2 rebounds, 3.9 assists and 3 steals per game ... two-time All-Conference selection ... averaged 21 points per game as a junior ... ranked among the top-20 prospects in the Illinois Class of 2016 ... finished career as Bradley-Bourbonnais' all-time leading scorer.

**Personal:** Son of Barry and Aisha Bradford ... undecided upon major.

2016-17	SEASON HIGHS
Points	14, at Milwaukee (2/2/17)
Rebounds	5, twice (M.R. 2/2/17)
Assists	3, Cleveland St. (2/9/17)
Steals	1, seven times (M.R. 2/9/17)
Blocks	
FG Made	5, at Milwaukee (2/2/17)
3PT Made	3, twice (M.R. 2/2/17)
FT Made	4, Coppin St. (11/14/16)



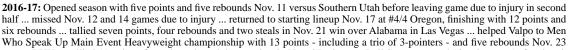



Contact: AARON LEAVITT Aaron.Leavitt@valpo.edu Office: 219.464.6953 Cell: 219.476.6680 www.valpoathletics.com

Valpo Sports Media Relations Athletics-Recreation Center 1009 Union Street Valparaiso IN 46383

# #2 Tevonn Walker

# Guard \* 6'2" \* 200 lbs. \* Junior Montreal, Quebec, Canada Vanier College





versus BYU ... tallied 11 points, five rebounds and three assists in Nov. 27 win over Ball State ... scored 10 points on 5-of-6 shooting in Nov. 29 victory against #21/25 Rhode Island while also grabbing seven rebounds ... tallied eight points and five rebounds Dec. 7 at #6/7 Kentucky ... scored a season-high 21 points on just 10 field goal attempts in Dec. 10 win at Missouri State ... went 6-of-10 from the field, including 4-of-8 from 3-point range, and 5-of-6 from the foul line in the win over the Bears ... also grabbed six rebounds ... finished with 15 points and four rebounds in Dec. 17 victory over Indiana State ... scored all 12 of his points in the second half and also grabbed six rebounds in Dec. 28 win over Chicago State ... matched career high with eight field goals made (8-9 FG; 2-2 3PT; 5-5 FT) and came up one point shy of career best in team-high 23-point effort in Dec. 30 win at UIC ... scored nine points and grabbed three rebounds Jan. 6 versus Oakland ... set a new career high with 12 free throw makes (12-14) and posted his first double-double of the season with 21 points and 10 rebounds in the Jan. 8 win over Detroit Mercy ... also registered a new career best with five steals against the Titans ... posted 12 points in Jan. 12 win at Youngstown State ... went a perfect 10-for-10 from the foul line, finishing with 14 points and nine rebounds in Jan. 14 win at Cleveland State ... went 6-of-10 from the field in 13-point, 10-rebound double-double while also handing out three assists without a turnover Jan. 16 in win over Green Bay ... scored nine of his 12 points in 90-second stretch late in win over Wright State on Jan. 27 ... grabbed 11 rebounds in win over NKU on Jan. 29 ... registered 16 points and seven rebounds Feb. 4 at Green Bay ... posted 14 points and six rebounds in Feb. 11 win over Youngstown State.

2015-16: Played in 31 games during his sophomore campaign, starting on 26 occasions ... averaged 8.8 points and 3.4 rebounds per game ... tallied 50 assists on the season, third-most on the team ... scored in double figures on 13 occasions ... led Valpo in scoring four times ... paced Crusaders with 17 points in rout of Iona Nov. 15, going 5-of-8 from the field and a perfect 6-of-6 from the foul line ... knocked down 6-of-11 from the floor in 12-point, five-rebound effort in nationally-televised win at Rhode Island Nov. 17 ... led Valpo with 14 points at #25 Oregon Nov. 22 ... tied for team-high honors two nights later in win at Oregon State, finishing with 15 points ... after missing nearly a month due to injury, returned to lineup Dec. 19 in win over Missouri State with 18 points on 7-of-13 shooting and six rebounds ... set new career best with five assists and also pulled down six rebounds in Horizon League opener Jan. 2 versus UIC ... poured in a career-high 24 points to lead the Crusaders to win at Oakland Jan. 8 ... knocked down career-best six 3-pointers (6-of-8) against the Golden Grizzlies and also grabbed seven rebounds ... followed two days later with 21-point effort at Detroit, including an 8-of-10 mark from the foul line ... grabbed season-high nine rebounds in just 18 minutes of play in Jan. 18 win at Youngstown State ... scored 13 points at Quicken Loans Arena in win over Cleveland State Feb. 16 ... missed Horizon League Championship semifinal and opening round of NIT due to injury suffered in regular season finale ... returned to lineup in second-round NIT matchup with Florida State.

2014-15: Appeared in all 34 games in his freshman season at Valpo, making 33 starts ... named to the Horizon League All-Freshman Team ... averaged 10.3 points and 3.4 rebounds per game ... ranked third on the team in scoring and led the Crusaders with 37 steals ... finished the season 14th in the league in steals, 15th in free throw percentage and 20th in scoring ... scored in double figures 19 times ... led Valpo in scoring three times and in assists on seven occasions ... opened career with 16-point effort in win over East Tennessee State Nov. 14, going 8-of-8 from the free throw line ... posted season-high four steals Nov. 21 against Arkansas-Pine Bluff, a mark he matched Feb. 15 at Milwaukee ... scored 16 points in just 17 minutes of action in win over Maine Nov. 23 ... recorded season-best four assists in back-to-back games Dec. 20 at IPFW and Dec. 21 versus Goshen ... poured in season-high 22 points at Oakland in Horizon League opener Jan. 2, going 8-of-13 from the field ... named Horizon League Freshman of the Week Jan. 5 ... pulled down a Valpo season-best 13 rebounds at Green Bay Jan. 23 ... scored in double figures in six consecutive games Jan. 26-Feb. 15 ... scored 19 points in league win over Detroit Feb. 4 ... led Valpo with 20 points in home win over Green Bay Feb. 13 ... capped streak of six straight games in double figures Feb. 15 at Milwaukee with 12 points and six rebounds ... two of his points against the Panthers came on a fast-break dunk over Milwaukee's 6'10" JJ Panoske, a play which ranked #9 on SportsCenter's Top 10 Plays of the Day ... named league Freshman of the Week for a second time Feb. 16, as well as the Lou Henson Award National Player of the Week ... closed the regular season by scoring 11 points, hitting all four of his field goal attempts in regular season title-clinching win at Cleveland State Feb. 27 ... matched season high with three 3-pointers in the NCAA Tournament against Maryland Mar. 20, finishing with 14 points.

Prep: Most recently played for Vanier College ... one of just ten players named to the CCAA All-Canadian Team in 2013-14 ... ranked eighth in his class by Hoopstars Canada and tenth by North Pole Hoops ... named RSEQ Player of the Year last year and repeated as a member of the RSEQ First Team All-Star squad ... teamed up with fellow Crusader Max Joseph to lead 2013-14 Cheetahs to a 16-2 record in the regular season and the RSEQ league championship ... Vanier went on to win Provincial Championship as well and advanced to bronze medal match at CCAA National Championship ... led the league and ranked 14th nationally, averaging 20.8 points per game ... finished fourth in the league with 2.6 steals/game as well ... averaged 16.4 points/game, fourth-best in the league, in 2012-13 ... helped Vanier to seventh-place finish nationally

	CAREER HIGHS
Points	24, at Oakland (1/8/16)
Rebounds	13, at Green Bay (1/23/15)
Assists	4, twice (M.R. 12/21/14)
Steals	5, Detroit Mercy (1/8/17)
Blocks	1, seven times (M.R. 1/27/17)
FG Made	8, twice (M.R. 12/30/16)
3PT Made	6, at Oakland (1/8/16)
FT Made	12. Detroit Mercy (1/8/17)

in 2011-12 ... named team MVP each of his final two seasons ... previously played at Lauren Hill Academy, where he was team MVP and helped to three straight championships ... also played football, where he was an All-League running back ... played AAU for Brookwood Elite (2012-2013) and Red Rush (2009-2011).

**Personal:** Tevonn is the son of Alicea Walker ... major is marketing with a computer science minor.

2016-17 SEASON HIGHS			
Points	23, at UIC (12/30/16)		
Rebounds	11, Northern Kentucky (1/29/17)		
Assists	3, three times (M.R. 1/16/17)		
Steals	5, Detroit Mercy (1/8/17)		
Blocks	1, Wright St. (1/27/17)		
FG Made	8, at UIC (12/30/16)		
3PT Made	4, at Missouri St. (12/10/16)		
FT Made	12, Detroit Mercy (1/8/17)		

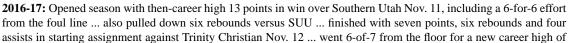




Contact: AARON LEAVITT Aaron.Leavitt@valpo.edu Office: 219.464.6953 Cell: 219.476.6680 www.valpoathletics.com Valpo Sports Media Relations Athletics-Recreation Center 1009 Union Street Valparaiso IN 46383

# #3 Max Joseph

# Guard \* 6'1" \* 210 lbs. \* Junior Montreal, Quebec, Canada Vanier College





15 points Nov. 14 in victory over Coppin State ... posted four points, two rebounds and two assists in win over Alabama Nov. 21 ... set career best with eight rebounds and matched career high with five assists in Nov. 23 win over BYU ... also scored six points in win over the Cougars ... tallied nine points, three rebounds and three assists in Dec. 30 win to open league play at UIC ... tallied five points and three assists Jan. 6 versus Oakland ... played strong 25 minutes off the bench in Jan. 14 win at Cleveland State, tallying eight points (2-3 FG; 4-4 FT), four assists, three steals and two rebounds without committing a turnover ... knocked down pair of 3-pointers and tied career high with five assists without committing a turnover in Jan. 16 win over Green Bay ... hit all three of his field goal attempts, including two 3-pointers, and drained a pair of free throws for 10 points in Jan. 22 victory versus UIC ... scored nine points (3-4 FG) off the bench Feb. 4 at Green Bay.

2015-16: Saw action in 24 games in his sophomore year at Valpo, averaging 7.4 minutes/game ... made first career start Nov. 18 against IU Kokomo ... set new career bests with five rebounds and five assists while also recording three steals in Nov. 15 rout of Iona ... surpassed career high for rebounds with seven versus IU Kokomo, while matching career best with five assists and scoring six points ... tied career high by scoring nine points in Nov. 19 win over Trinity Christian ... hit all four of his free throw attempts in the victory over the Trolls to set new career best ... scored two points and handed out two assists in Jan. 18 victory at Youngstown State ... grabbed two rebounds Jan. 28 against Cleveland State ... matched career high with four free throws in six-point effort against Youngstown State Jan. 30.

2014-15: Appeared in 28 games in his first season as a Crusader ... averaged 10.9 minutes per game off the bench ... debuted Nov. 14 against East Tennessee State with three points in 14 minutes ... played 22 minutes against IU South Bend Nov. 19, grabbing four rebounds and handing out three assists ... scored seven points, grabbed four rebounds and tallied four steals - the latter two season highs - in win over Trinity International Dec. 10 ... stepped up as the backup point guard following Keith Carter's injury, averaging 16.4 minutes per game in the 10 games Carter missed, nine of which were Valpo wins ... had assist-to-turnover ratio of better than 2-to-1, committing just nine turnovers in 164 minutes, during that stretch ... had season-best nine points in season-high 26 minutes of playing time in win over UIC Jan. 8, going a perfect 3-of-3 from the field, including two 3-pointers ... also grabbed three rebounds and dished out three assists against the Flames ... also had three assists Jan. 10 versus Cleveland State, Jan. 20 at Youngstown State and Jan. 31 at UIC ... went on Athletes in Action trip to Poland during summer of 2015.

Prep: Joined forces with fellow Crusader Tevonn Walker at Vanier College last year ... helped Cheetahs to a 16-2 record in the regular season and the RSEQ league championship ... Vanier went on to win Provincial Championship as well and advanced to bronze medal match at CCAA National Championship ... earned First Team All-Star honors at the national tournament ... a RSEQ Second Team All-Star ... averaged 10 points, 5.9 rebounds and 3.4 assists per game, the latter mark ranking fifth in the league ... led league in assist/turnover ratio and ranked second in free throw percentage (76.4%) ... won Provincial title as well in 2012 while at Ahuntsic and helped squad to fifth-place finish nationally ... previously played for the Parc Ex Knights ... ranked 22nd in his class nationally by North Pole Hoops ... played AAU basketball for Brookwood Elite.

Personal: Max is the son of Nadege Joseph ... major is international business.

	CAREER HIGHS
Points	15, Coppin St. (11/14/16)
Rebounds	8, vs. BYU (11/23/16)
Assists	5, four times (M.R. 1/16/17)
Steals	4, Trinity International (12/10/14)
Blocks	2, twice (M.R. 12/28/16)
FG Made	6, Coppin St. (11/14/16)
<b>3PT Made</b>	2, three times (M.R. 1/22/17)
FT Made	6, Southern Utah (11/11/16)

2016-17 SEASON HIGHS			
15, Coppin St. (11/14/16)			
8, vs. BYU (11/23/16)			
5, twice (M.R. 1/16/17)			
3, twice (M.R. 1/27/17)			
2, twice (M.R. 12/28/16)			
6, Coppin St. (11/14/16)			
2, twice (M.R. 1/22/17)			
6, Southern Utah (11/11/16)			





Contact: AARON LEAVITT Aaron.Leavitt@valpo.edu **Office:** 219.464.6953 **Cell:** 219.476.6680 www.valpoathletics.com

Valpo Sports Media Relations Athletics-Recreation Center 1009 Union Street Valparaiso IN 46383

# #11 Shane Hammink

# Guard \* 6'7" \* 210 lbs. \* R-Senior Millingen aan de Rijn, Netherlands Oakley College [LSU]

2016-17: Opened season with 15 points, six rebounds and five assists in Nov. 11 win over Southern Utah ... posted first career double-double in Nov. 12 victory against Trinity Christian, finishing with 18 points and a career-best 10 rebounds ... set a new career best with 23 points in the Nov. 14 victory over Coppin State, going 8-of-11 from the floor and 6-of-7 from the charity stripe ... also grabbed seven rebounds against the Eagles ... finished with 10 points and six rebounds in Nov. 21 win over Alabama ... matched career best with 23 points as



Crusaders captured Men Who Speak Up Main Event Heavyweight Championship Nov, 23 against BYU ... matched career high with eight made baskets and set new career high with seven made free throws (8-13 FG; 7-9 FT) ... tallied 16 points in Nov. 27 victory over Ball State ... also set career high with four steals and totaled four rebounds and three assists against the Cardinals ... hit all six of his free throw attempts, finishing with 10 points in Nov. 29 win over #21/25 Rhode Island ... tallied eight points, three rebounds and three assists at #6/7 Kentucky Dec. 7 ... posted 15 points, including three dunks, in Dec. 10 win at Missouri State ... knocked down a pair of 3-pointers and was a perfect 4-for-4 at foul line in 16-point performance in win over Indiana State Dec. 17 ... also paced the Crusaders with four assists against the Sycamores ... again matched career high with 23 points as he played a career-most 50 minutes in double-overtime game against Santa Clara Dec. 22 ... hit 8-of-12 from the field against the Broncos ... led Crusaders for second time this season with 22 points on 8-of-11 shooting in Dec. 28 win over Chicago State ... also matched career high with five assists against the Cougars ... tied career best for second straight game with five assists and also pulled down five rebounds Dec. 30 in victory at UIC ... posted 10 points and three rebounds Jan. 6 against Oakland ... doubled previous career high by making 14 free throws (14-15) and matched career high for the fourth time this year with 23 points in Jan. 8 victory over Detroit Mercy ... needed just 20 minutes of action to score 15 points (5-9 FG; 4-4 FT) while also grabbing four rebounds and handing out three assists in Jan. 12 win at Youngstown State ... went 4-of-5 from the floor and 3-of-4 from the foul line, finishing with 11 points in Jan. 14 win at Cleveland State ... tallied 12 points and five rebounds in Jan. 16 win over Green Bay ... set new career best with 24 points in Jan. 22 rout of UIC, going 7-of-13 from the field and a perfect

2015-16: Appeared in 35 games in his first season of action with the Crusaders ... came off the bench as a sixth man for the majority of the season before starting 10 of the year's final 11 games ... averaged 8.9 points and 3.1 rebounds per game, shooting 50% from the floor and 78.6% from the foul line ... ranked third on the team in scoring and finished second with 61 assists ... tallied 25 dunks on the year, second-most on the team ... raised shooting averages within Horizon League-only play to 55.3% from the floor, 37.5% from the 3-point line and 90.9% from the charity stripe ... scored in double figures 17 times ... opened Valpo career by scoring 10 points in 16 minutes, including 6-of-8 from the foul line, in Nov. 13 win over IPFW ... scored 16 points (4-6 FG; 2-3 3PT; 6-8 FT) two days later in rout of Iona while also grabbing team-high seven rebounds ... tallied 10 points and four assists at #25 Oregon Nov. 22 ... tied for team-high honors with 15 points in Nov. 24 win at Oregon State, going 6-of-9 from the field, grabbing six rebounds and tallying three steals ... paced Crusaders with 19 points on 7-of-11 shooting Dec. 28 at Belmont ... opened Horizon League play Jan. 2 with 13 points on 5-of-8 shooting in win over UIC ... scored 14 points in Jan. 24 win at Northern Kentucky ... recorded 12 points and season-high five assists, hitting five of his six field goal attempts Feb. 11 versus Northern Kentucky ... scored in double figures in five consecutive games Feb. 19-Mar. 7 ... went 5-of-7 from the floor, including hitting all three of his 3-point attempts, for 14 points in Feb. 21 victory over Detroit ... hit three 3-pointers at Green Bay Feb. 28, including game-winning triple with 2.2 seconds to play, to cap 11-point effort ... went a perfect 5-of-5 from the foul line and grabbed seven rebounds in Horizon League Championship semifinal Mar. 7 versus Green Bay ... handed out five assists to match season high twice in NIT play: in opening-round win over Texas Southern (Mar. 15) and semifinal win versus BYU (

2014-15: Sat out season as a redshirt ... maintained two seasons of eligibility.

Summer of 2014: Key component of the Netherlands' team at Division B of the FIBA U20 European Championship ... averaged 10.9 points and a team-best 6.0 rebounds per game as the Dutch went 5-1 in group play at the tournament ... later received his first call-up to the Dutch senior squad as the team prepared for European Championship qualifiers ... made his senior international debut in a friendly against the Czech Republic in early August, chipping in six points and six rebounds.

International: Has worked his way up through the Netherlands' youth teams over the years ... played for the Oranje at the U16 European Championship in 2009 (10.9 ppg, 6.3 rpg) and 2010 (17.8 ppg, 8.9 rpg) ... moved up to the U18 European Championship squad in 2011 (12.7 ppg, 7.3 rpg) and 2012 (11.5 ppg, 7.4 rpg) ... made his mark playing for the Canarias Basketball Academy, as he was named Tournament MVP at the 2012 U23 Tournament in Tourcoing, France, averaging 14 points per game ... also was tabbed Best Defensive Player at the 2012 Nike Euroleague International Junior Classification Tournament in Kaunas, Lithuania.

CARE	EK HIGHS (at valpo)
Points	24, UIC (1/22/17)
Rebounds	10, Trinity Christian (11/12/16)
Assists	5, seven times (M.R. 1/22/17)
Steals	4, Ball St. (11/27/16)
Blocks	5, vs. BYU (3/29/16)
FG Made	8, six times (M.R. 2/11/17)
3PT Made	3, five times (M.R. 2/4/17)
FT Made	14, Detroit Mercy (1/8/17)

**LSU:** Appeared in 47 games over his two seasons with the Tigers, scoring 74 points and grabbing 64 rebounds ... scored in double figures twice.

**Personal:** Shane is the son of Geert and Rhonda Hammink ... father was drafted in the first round (26th overall) by the Orlando Magic in the 1993 NBA Draft ... father played 11 years of professional basketball, including stints with the Magic and Golden State Warriors ... major is communication.

2016-	17 SEASON HIGHS
Points	24, UIC (1/22/17)
Rebounds	10, Trinity Christian (11/12/16)
Assists	5, four times (M.R. 1/22/17)
Steals	4, Ball St. (11/27/16)
Blocks	1, seven times (M.R. 2/11/17)
FG Made	8, six times (M.R. 2/11/17)
3PT Made	3, three times (M.R. 2/4/17)
FT Made	14, Detroit Mercy (1/8/17)



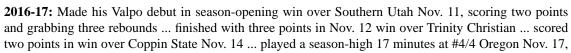


Contact: AARON LEAVITT Aaron.Leavitt@valpo.edu Office: 219.464.6953 Cell: 219.476.6680 www.valpoathletics.com

Valpo Sports Media Relations Athletics-Recreation Center 1009 Union Street Valparaiso IN 46383

# **#14 Jaume Sorolla**

# Center \* 6'11" \* 240 lbs. \* Freshman Tortosa, Spain Sunrise Christian [Kan.] Academy





grabbing two rebounds ... knocked down a pair of mid-range jumpers in four-point, three-rebound effort in Nov. 21 win over Alabama ... blocked a shot in each of the first five games of his career ... enjoyed best game of his young career at #6/7 Kentucky Dec. 7, tallying then-season bests of eight points and nine rebounds in 14 minutes off the bench ... seven of his nine rebounds came on the offensive end ... earned first career start Dec. 10 at Missouri State, finishing with six points and three rebounds ... played all 20 minutes in the second half of the win over the Bears ... set new season high with 12 rebounds - five of which came on the offensive end - and matched season best with eight points in win over Indiana State Dec. 17 ... pulled down six rebounds in 33 minutes of action Dec. 22 versus Santa Clara ... missed Dec. 28 game versus Chicago State while traveling back from Spain ... returned to action Dec. 30 at UIC, tallying four points, five rebounds and two blocked shots off the bench ... scored in double figures for the first time in his career and posted his first career double-double Jan. 6 against Oakland ... finished with 11 points (5-11 FG) and 10 rebounds, while also setting a new career best with three blocked shots ... tallied four points and four rebounds Jan. 8 in victory over Detroit Mercy ... broke career high with 12 points in win at Youngstown State Jan. 12, going 6-of-11 from the floor ... also pulled down six boards against the Penguins ... recorded four points and eight rebounds in Jan. 14 win at Cleveland State ... tallied eight points, four rebounds and two assists in Jan. 16 win over Green Bay ... matched career high with 12 points (5-8 FG; 2-2 FT) and grabbed six rebounds in Jan. 22 win over UIC ... went a perfect 4-for-4 from the floor, all in the first half, for eight points in Jan. 29 victory over Northern Kentucky ... hit all three of his field goal attempts, finishing with nine points and three rebounds in Feb. 2 win at Milwaukee ... went 5-of-7 from the floor in 12-point, eight-rebound, three-assist effort in win over Cleveland State Feb. 9 ... totaled eight points, four rebounds and three blocked shots in win over Youngstown State Feb. 11.

**Prep:** Spent last year in the United States, playing at Sunrise Christian Academy in Wichita, Kansas ... has represented his native Spain in a number of FIBA competitions, including U16 and U18 European Championships ... most recently, was a member of Spain's gold-medal winning U20 European Championship gold medalist squad in July of 2016, averaging 4.7 points and 2.1 rebounds per game ... was a member of Spain's team at the 2014 U17 World Championships, averaging 7.3 points and 4.6 rebounds per game as the team came in fourth place ... started playing basketball for CB Cantaires ... spent six years playing in the FC Barcelona program.

**Personal:** Son of Paco Sorolla and Ada Menasanch ... major is international business.

2016-17	7 SEASON HIGHS
Points	12, three times (M.R. 2/9/17)
Rebounds	12, Indiana St. (12/17/16)
Assists	3, Cleveland St. (2/9/17)
Steals	2, Youngstown St. (2/11/17)
Blocks	3, three times (M.R. 2/11/17)
FG Made	6, at Youngstown St. (1/12/17)
3PT Made	
FT Made	3, at Milwaukee (2/2/17)





Contact: AARON LEAVITT Aaron.Leavitt@valpo.edu **Office:** 219.464.6953 **Cell:** 219.476.6680 www.valpoathletics.com

Valpo Sports Media Relations Athletics-Recreation Center 1009 Union Street Valparaiso IN 46383

# **#15 Lexus Williams**

# Guard \* 6'0" \* 165 lbs. \* R-Junior Chicago, III. Marist H.S.

**2016-17:** Made first start since freshman season in season opener versus Southern Utah Nov. 11, scoring eight points ... matched program single-game record in Nov. 12 victory over Trinity Christian with career-high seven steals ... became third player in Valpo history to tally seven steals in a single game ... also scored six points and handed out seven



assists - one off his career best - versus the Trolls ... scored five points Nov. 17 at #4/4 Oregon ... tallied highest scoring output since January of 2014 with 12 points in Crusaders' win over BYU Nov. 23, including a pair of 3-pointers ... also added three rebounds and three assists in the victory over the Cougars ... finished with 14 points, five rebounds and four assists in Nov. 27 win over Ball State ... went 5-for-7 from the floor in the win over the Cardinals ... also tallied six steals in the win over Ball State, just one off his career best ... connected on all four of his field goal attempts from inside the arc, finishing with 12 points, five rebounds and five assists in Dec. 10 win at Missouri State ... played all 20 minutes in the second half against the Bears ... recorded eight points, including a pair of 3-pointers, and two steals in Dec. 17 victory over Indiana State ... went 4-for-5 from the floor for nine points and matched season best with five rebounds Dec. 22 versus Santa Clara ... matched season best with seven assists while committing just one turnover and also tallied three steals in Dec. 28 win over Chicago State ... hit all three of his field goal attempts, finishing with seven points Jan. 6 versus Oakland ... tallied six points, a season-high six rebounds and six assists in Jan. 8 win over Detroit Mercy ... scored six points and recorded three steals in Jan. 12 win at Youngstown State ... grabbed five rebounds Jan. 14 in win at Cleveland State ... registered seven points and three rebounds Jan. 22 in victory over UIC ... went 4-for-5 from the floor for nine points in win over Cleveland State Feb. 9 ... scored 11 points (4-6 FG; 2-3 3PT) in 17 minutes off the bench in win over Youngstown State Feb. 11.

**2015-16:** Returned from injury to play in 16 games during sophomore season of eligibility ... averaged 5.8 minutes/game ... played season-high 34 minutes in win over IU Kokomo Nov. 18, tallying eight points, four assists and four steals ... knocked down pair of 3-pointers versus the Cougars ... scored season-best nine points in 13 minutes versus Trinity Christian Nov. 19, going 3-for-5 from the field while also handing out two assists ... grabbed three rebounds and scored two points at Youngstown State Jan. 18 ... grabbed pair of rebounds in Feb. 16 win at Cleveland State.

2014-15: Missed entire season due to injury ... retains three seasons of eligibility.

2013-14: Earned spot on the Horizon League All-Freshman Team for his rookie season ... appeared in all 34 games for the Crusaders, making 23 starts ... averaged 6.5 points and 2.4 assists per game, the latter ranking second on the team ... paced Valpo with 35 steals on the year ... scored in double figures eight times ... debuted with eight points in win over Murray State Nov. 8 ... earned first career start Nov. 23 versus James Madison and scored in double digits for the first time, hitting 5-of-7 from the floor for 12 points to go with season-high four steals ... played 51 minutes in triple-overtime contest against Mercer Nov. 29, scoring 15 points ... earned Horizon League Freshman of the Week honor Dec. 2 for performances against UCF (Nov. 26 - 10 points, four assists), Mercer and Cincinnati Christian (Nov. 30 - 11 points, career-high eight rebounds) ... scored 11 points in back-to-back games to kick off league play Jan. 2 against UIC and Jan. 4 at Oakland ... paced the Crusaders with a season-best 22 points in win at Detroit Jan. 15 ... hit 5-of-7 from the floor and 10-of-12 from the free throw line against the Titans ... followed with 12 points the next game versus Milwaukee Jan. 18 ... earned HL Freshman of the Week accolades for the second time Jan. 20 ... dished out season-high eight assists in win over Green Bay Jan. 29.

Prep: A four-year letterwinner for the Redhawks ... earned All-Conference honors as a senior ... led Marist to regional final during his final season after helping program capture the regional championship as a junior ... set program record for assists as a senior ... named SouthtownStar Boys Basketball

Points       22, at Detroit (1/15/14)         Rebounds       8, Cincinnati Christian (11/30/13)         Assists       8, Green Bay (1/29/14)         Steals       7, Trinity Christian (11/12/16)         Blocks       1, seven times (M.R. 2/4/17)         FG Made       6, Mercer (11/29/13)         3PT Made       3, twice (M.R. 1/4/14)         FT Made       10, at Detroit (1/15/14)		CAREER HIGHS
Assists       8, Green Bay (1/29/14)         Steals       7, Trinity Christian (11/12/16)         Blocks       1, seven times (M.R. 2/4/17)         FG Made       6, Mercer (11/29/13)         3PT Made       3, twice (M.R. 1/4/14)	Points	22, at Detroit (1/15/14)
Steals       7, Trinity Christian (11/12/16)         Blocks       1, seven times (M.R. 2/4/17)         FG Made       6, Mercer (11/29/13)         3PT Made       3, twice (M.R. 1/4/14)	Rebounds	8, Cincinnati Christian (11/30/13)
Blocks       1, seven times (M.R. 2/4/17)         FG Made       6, Mercer (11/29/13)         3PT Made       3, twice (M.R. 1/4/14)	Assists	8, Green Bay (1/29/14)
<b>FG Made</b> 6, Mercer (11/29/13) <b>3PT Made</b> 3, twice (M.R. 1/4/14)	Steals	7, Trinity Christian (11/12/16)
<b>3PT Made</b> 3, twice (M.R. 1/4/14)	Blocks	1, seven times (M.R. 2/4/17)
-, ,	FG Made	6, Mercer (11/29/13)
<b>FT Made</b> 10, at Detroit (1/15/14)	<b>3PT Made</b>	3, twice (M.R. 1/4/14)
	FT Made	10, at Detroit (1/15/14)

Player of the Week in November of 2012 after averaging better than 26 points per game in leading Marist to the District 218 tournament title ... played AAU basketball for the D-Rose All-Stars for two years after previously playing with Ferrari.

**Personal:** Lexus is the son of Reggie and Annetta Williams ... major is accounting.

2016-17	SEASON HIGHS
Points	14, Ball St. (11/27/16)
Rebounds	6, Detroit Mercy (1/8/17)
Assists	7, twice (M.R. 12/28/16)
Steals	7, Trinity Christian (11/12/16)
Blocks	1, four times (M.R. 2/4/17)
FG Made	5, twice (M.R. 12/10/16)
3PT Made	2, five times (M.R. 2/11/17)
FT Made	4, vs. BYU (11/23/16)





Contact: AARON LEAVITT Aaron.Leavitt@valpo.edu Office: 219.464.6953 Cell: 219.476.6680 www.valpoathletics.com

Valpo Sports Media Relations Athletics-Recreation Center 1009 Union Street Valparaiso IN 46383

# **#21 Derrik Smits**

# Center \* 7'2" \* 240 lbs. \* R-Freshman Zionsville, Ind. Zionsville H.S.

**2016-17:** Made his Crusader debut in Nov. 11 win over Southern Utah, playing four minutes and tallying a rebound and a blocked shot ... pulled down two rebounds in 12 minutes of action Nov. 14 in victory over Coppin State ... grabbed two rebounds and blocked a shot Nov. 17 at #4/4 Oregon ... scored nine points in



Nov. 27 victory over Ball State, going 4-of-8 from the floor ... also grabbed three rebounds in 13 minutes of action against the Cardinals ... scored two points in nine minutes in Dec. 10 win at Missouri State ... pulled down three rebounds in nine minutes Dec. 17 in win over Indiana State ... made first career start Dec. 28 against Chicago State, finishing with seven points and three rebounds ... enjoyed best game to date in Crusader uniform in Dec. 30 win at UIC, finishing with 11 points (5-8 FG), six rebounds and a pair of assists ... helped stake Valpo to seven-point halftime lead against the Flames with nine first-half points ... knocked down a pair of baskets Jan. 6 versus Oakland ... hit all three of his field goal attempts in finishing with eight points in Jan. 8 win over Detroit Mercy ... matched career high with six rebounds in Jan. 12 win at Youngstown State ... scored all nine of his points in the second half of win at Cleveland State Jan. 14 while also grabbing five rebounds ... finished with six points, six rebounds and two blocked shots in Jan. 16 win over Green Bay ... went 5-for-7 from the floor for 10 points and set new career best with five assists in Feb. 9 win over Cleveland State ... tied season high with six rebounds in Feb. 11 win over Youngstown State.

2015-16: Sat out season due to injury ... awarded medical redshirt and maintained four seasons of eligibility.

**Prep:** Named an Indiana All-Star following his senior year at Zionsville H.S. ... had eight points, five rebounds and three blocks in Indiana's win over Kentucky to clinch two-game series sweep ... averaged 14.9 points, 5.8 rebounds and 2.6 blocks per game as a senior, helping lead Zionsville to 19 wins ... scored 10.6 points per game as a junior ... a two-time All-Conference honoree ... played AAU for Spiece Indy Heat.

**Personal:** Son of Rik and Candice Smits ... father played 12 seasons in the NBA for the Indiana Pacers and was an NBA All-Star in 1998 ... major is communication.

# **2016-17 SEASON HIGHS Points**11, at UIC (12/30/16) **Rebounds**6, four times (M.R. 2/11/17)

 Assists
 5, Cleveland St. (2/9/17)

 Steals
 1, four times (M.R. 2/9/17)

 Blocks
 3, UIC (1/22/17)

 FG Made
 5, twice (M.R. 2/9/17)

**3PT Made** 

**FT Made** 3, twice (M.R. 1/14/17)



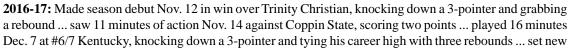


Contact: AARON LEAVITT Aaron.Leavitt@valpo.edu **Office:** 219.464.6953 **Cell:** 219.476.6680 www.valpoathletics.com

Valpo Sports Media Relations Athletics-Recreation Center 1009 Union Street Valparaiso IN 46383

# **#22 Nick Davidson**

Guard \* 6'4" \* 195 lbs. \* Senior Munster, Ind. Andrean H.S.





career best with six assists without committing a turnover in 21 minutes of action in Dec. 10 win at Missouri State ... also matched career best with three rebounds in the win over the Bears ... tallied four points, three rebounds and two assists Dec. 17 in victory over Indiana State ... recorded two rebounds and three assists Dec. 22 against Santa Clara ... saw 14 minutes of action in Jan. 13 win at Youngstown State, knocking down a 3-pointer and grabbing two rebounds ... scored season-high five points, including a 3-pointer, in Jan. 22 rout of UIC ... handed out a pair of assists in win over Youngstown State Feb. 11.

2015-16: Saw action in 15 games off the bench as a junior for Valpo, averaging 5.1 minutes per game ... played career-high 32 minutes and scored career-best 13 points in win over IU Kokomo Nov. 18 ... went 5-for-6 from the foul line against the Cougars and also handed out four assists ... tallied pair of steals in Nov. 19 victory against Trinity Christian ... scored five points, including a 3-pointer, in eight minutes of action Jan. 18 at Youngstown State ... knocked down 3-pointer in another five-point effort against the Penguins, this time in home win Jan. 30 ... connected on 3-pointer at Madison Square Garden in NIT title game versus George Washington Mar. 31 ... member of fall Horizon League Academic Honor Roll.

2014-15: Made 15 appearances for the Crusaders as a sophomore ... earned first career start Dec. 10 against Trinity International ... tallied three points and two steals in win over IU South Bend Nov. 19 ... connected on a pair of 3-pointers against Maine Nov. 23 ... scored four points, handed out two assists and grabbed a pair of rebounds Dec. 10 against Trinity International ... scored career-high eight points in just seven minutes of action in Dec. 29 win at James Madison ... hit both of his 3-point attempts against the Dukes and also was 2-of-2 at the foul line ... scored four points in 11 minutes of action in Horizon League win over UIC Jan. 8 ... member of Horizon League Academic Honor Roll.

**2013-14:** Appeared in 14 games off the bench during his freshman season ... debuted Nov. 10 against North Park with five points and three rebounds ... scored season-best seven points versus Cincinnati Christian Nov. 30, including a perfect 4-of-4 effort from the foul line ... also tallied five assists against CCU ... knocked down 3-pointer at UCF Dec. 22 ... scored four points at Cleveland State Jan. 25.

**Prep:** A four-year letterwinner for the 59ers ... named Player of the Year by both the NWI Times and the Post-Tribune as a senior ... helped squad capture regional title in 2013 ... First Team All-Area in each of his final two seasons ... named an Indiana Junior All-Star following his junior season ... a four-time First Team All-Conference honoree ... helped Andrean earn sectional championships in each of his four seasons ... played AAU basketball for Meanstreets Basketball, along with teammate Jubril Adekoya ... Meanstreets won a number

	CAREER HIGHS
Points	13, IU Kokomo (11/18/15)
Rebounds	3, four times (M.R. 12/17/16)
Assists	6, at Missouri St. (12/10/16)
Steals	2, three times (M.R. 11/19/15)
Blocks	1, at Missouri St. (12/10/16)
FG Made	4, IU Kokomo (11/18/15)
<b>3PT Made</b>	2, twice (M.R. 12/29/14)
FT Made	5, IU Kokomo (11/18/15)

of tournaments, including adidas Invitational and Nike Best of the Midwest Tournament.

**Personal:** Nick is the son of Greg Davidson and Kathy Korwek ... major is nursing

2016-1	17 SEASON HIGHS
Points	5, UIC (1/22/17)
Rebounds	3, three times (M.R. 12/17/16)
Assists	6, at Missouri St. (12/10/16)
Steals	
Blocks	1, at Missouri St. (12/10/16)
FG Made	2, UIC (1/22/17)
3PT Made	1, four times (M.R. 1/22/17)
FT Made	2, twice (M.R. 12/28/16)

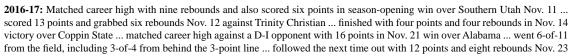


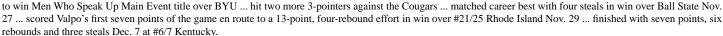


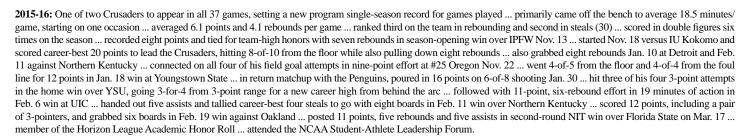
Contact: AARON LEAVITT Aaron.Leavitt@valpo.edu Office: 219.464.6953 Cell: 219.476.6680 www.valpoathletics.com Valpo Sports Media Relations Athletics-Recreation Center 1009 Union Street Valparaiso IN 46383

# #23 Jubril Adekoya

# Forward \* 6'7" \* 230 lbs. \* Senior Tinley Park, III. Andrew H.S.







2014-15: Appeared in 32 games for Valpo during his sophomore season, starting on four occasions ... named Horizon League Sixth Man of the Year ... averaged 4.7 points and 4.2 rebounds per game ... scored in double figures twice ... led the Crusaders in rebounding three times ... opened season with eight points and six rebounds in Nov. 14 win over East Tennessee State ... grabbed eight rebounds at Missouri Nov. 16 ... went 4-of-5 from the floor in eight-point, six-rebound effort Nov. 19 versus IU South Bend ... scored seven points, pulled down nine boards and handed out four assists without committing a turnover in Horizon League opener Jan. 2 at Oakland ... narrowly missed double-double in Jan. 8 win over UIC, going 4-of-5 from the field and finishing with 10 points and nine rebounds ... set a new career high Jan. 20 at Youngstown State, scoring 14 points on 7-of-8 shooting in just 19 minutes of action ... finished Horizon League play shooting 59.3% from the field ... member of Horizon League Academic Honor Roll ... went on Athletes in Action trip to Poland during summer of 2015.

2013-14: Saw action in all 34 games for the Crusaders as a freshman, starting 24 times ... averaged 5.8 points and 3.4 rebounds per game ... shot 53.7% from the floor on the season ... led Valpo in rebounding on four occasions ... went a perfect 4-for-4 from the floor for 11 points in second career game, Nov. 10 versus North Park - first of seven double-figure efforts on the year ... played 14 second-half minutes in comeback effort Nov. 20 at Evansville, recording four points, three rebounds and season-high six assists ... tallied seven points and eight rebounds in win over Cincinnati Christian Nov. 30 ... followed with 12-point, eight-rebound effort in Dec. 4 win at Ball State, going 5-of-6 from the floor ... narrowly missed double-double at Detroit Jan. 15, recording 11 points and nine rebounds ... scored season-best 13 points Jan. 23 at Youngstown State ... followed two games later with 5-of-6 effort from the field for 12 points in Jan. 29 win over Green Bay ... scored 11 points in return showdown with the Phoenix in Green Bay Feb. 20.

Prep: A four-year letterwinner for the Thunderbolts ... a Third Team All-State honoree as a senior ... two-time All-Area and three-time All-Conference honoree ... finished career as school's all-time leading scorer and rebounder ... also set program records for single-game and single-season rebound totals, as well as mark for most free throws in a game and most field goals in a career ... three-time First Team All-Tournament honoree at Kankakee Holiday Tournament, earning MVP honors in 2012 ... also earned two letters in track and field, setting freshman and sophomore distance records in the discus and shot put ... played AAU basketball for Meanstreets Basketball, along with team-

	CAREER HIGHS
Points	20, IU Kokomo (11/18/15)
Rebounds	9, four times (M.R. 11/11/16)
Assists	6, at Evansville (11/20/13)
Steals	4, three times (M.R. 11/27/16)
Blocks	2, five times (M.R. 11/29/16)
FG Made	8, IU Kokomo (11/18/15)
<b>3PT Made</b>	3, twice (M.R. 11/21/16)
FT Made	5, three times (M.R. 11/12/16)

mate Nick Davidson ... Meanstreets won a number of tournaments, including adidas Invitational and Nike Best of the Midwest Tournament.

2016-17 SEASON HIGHS
Points

16, vs. Alabama (1)

**Personal:** Jubril is the son of Ade and Sade Adekoya ... graduated following his junior season with a bachelor's degree in sports management ... currently working towards a master's degree in sports media.

2016-1	17 SEASON HIGHS
Points	16, vs. Alabama (11/21/16)
Rebounds	9, Southern Utah (11/11/16)
Assists	2, Coppin St. (11/14/16)
Steals	4, Ball St. (11/27/16)
Blocks	2, twice (M.R. 11/29/16)
FG Made	6, vs. Alabama (11/21/16)
3PT Made	3, vs. Alabama (11/21/16)
FT Made	5, Trinity Christian (11/12/160





Contact: AARON LEAVITT Aaron.Leavitt@valpo.edu **Office:** 219.464.6953 **Cell:** 219.476.6680 www.valpoathletics.com

Valpo Sports Media Relations Athletics-Recreation Center 1009 Union Street Valparaiso IN 46383

# **#25 Alec Peters**

# Forward \* 6'9" \* 235 lbs. \* Senior Washington, III. Washington H.S.

- Member of Naismith Trophy, Oscar Robertson Trophy and Karl Malone Award mid-season lists
- Third Team Preseason All-American by Blue Ribbon Magazine and NBC Sports
- AP Honorable Mention All-American last season
- Horizon League Preseason Player of the Year
- Declared for 2016 NBA Draft in April and went through draft process before withdrawing in late May
- Attended Nike Skills Academy in Los Angeles July 25-27 and was praised by national media as one of the camp's top performers



2016-17: Opened season with 23 points and eight rebounds in Nov. 11 win over Southern Utah, matching career high for free throws made (13-14) ... scored 30 or more points for the seventh time in his career in Nov. 12 victory over Trinity Christian, finishing with 36 points while also tying career best with 15 rebounds ... recorded 20 points and eight rebounds in win versus Coppin State Nov. 14 ... led Crusaders with 24 points, including a perfect 6-of-6 from the foul line, Nov. 17 at #4/4 Oregon ... moved into solo second place in program history in career scoring in Nov. 21 win over Alabama ... finished victory over Crimson Tide with game-high 24 points (7-12 FG; 3-6 3PT; 7-7 FT) and team-high 10 rebounds ... despite being ill all day leading up to the game, led all players with 26 points and 12 rebounds in win over BYU Nov. 23 ... finished over a pair of BYU players at the basket inside of final 15 seconds to help put away the game ... named MVP of Men Who Speak Up Main Event Heavyweight Division for his efforts against Alabama and BYU ... tallied 23 points and eight rebounds in Nov. 27 win over Ball State ... went 11-of-12 from the foul line against both BYU and Ball State ... led Valpo with 27 points and nine rebounds in Nov. 29 win over #21/25 Rhode Island, going 8-of-17 from the field and 10-of-10 from the foul line .. scored 16 of his points in the second half, including six straight Valpo points on three consecutive possessions following the final media timeout ... led all players with 23 points (9-20 FG; 4-4 FT) at #6/7 Kentucky Dec. 7 while also grabbing eight rebounds ... posted another double-double in Dec. 10 win at Missouri State, finshing with 27 points (10-17 FG; 3-6 3PT; 4-4 FT) and 11 rebounds ... drew foul while shooting 3-pointer with 5.6 seconds remaining against the Bears and hit all three free throws for the winning margin ... scored 12 of his 27 points in the game's final 5:20 ... led all players with 29 points (9-18 FG; 3-6 3PT; 8-9 FT) and 15 rebounds in Dec. 17 win over Indiana State ... matched career high for rebounds against the Sycamores ... posted a double-double in the first half alone (23 points; 10 rebounds) ... recorded 35 points and 13 rebounds Dec. 22, playing all 50 minutes of double-overtime contest against Santa Clara ... scored 24 of his points in the second half to help rally the Crusaders from a nine-point deficit early in the period ... knocked down a season-best six 3-pointers versus the Broncos ... tallied 15 points and a game-high 14 rebounds in Dec. 28 win over Chicago State while also recording a season-best four assists ... cracked 2,000-point career milestone with first basket against the Cougars ... recorded another double-double in Horizon League opening win at UIC Dec. 30, finishing with 18 points and 11 rebounds ... made it six straight double-doubles with 20 points (10-11 FT) and 11 rebounds Jan. 6 versus Oakland ... picked up seventh straight double-double with 17 points and 11 rebounds while also matching season high with four assists in Jan. 8 win over Detroit Mercy ... went 7-of-9 from the floor in the win against the Titans ... assumed sole possession of Valpo's career field goals made record with first made basket Jan. 12 at Youngstown State ... ended win over the Penguins with 17 points and a career-high tying 15 rebounds ... tallied 30 points (9-17 FG; 2-4 3PT; 10-13 FT) and nine rebounds in Jan. 14 win at Cleveland State ... set new career high with 16 rebounds in Jan. 16 win over Green Bay, setting a new Valpo career record with his final rebound ... also scored 20 points and tied season highs with four assists and two steals against the Phoenix ... became Valpo's all-time career scoring leader with his seventh point in Jan. 22 win over UIC, surpassing Bryce Drew ... finished romp of the Flames with 30 points (12-20 FG) and 10 rebounds ... led all players with 25 points, including a 10-of-11 effort at the foul line, and pulled down 14 rebounds in Jan. 27 win over Wright State ... tallied 16 points and 12 rebounds, as well as a season-high three steals, in Jan. 29 win over Northern Kentucky ... connected on a free throw with 15 seconds left in the win over the Norse to become Valpo's career free throws made record holder ... tallied 22 points and seven rebounds in Feb. 2 win at Milwaukee ... went 4-for-5 from the 3-point line and 8-of-8 from the foul line in victory over the Panthers ... finished with 20 points (7-12 FG; 3-6 3PT) and eight rebounds at Green Bay Feb. 4 ... registered 16th double-double of the year with 12 points and 14 rebounds while matching season high with four assists in Feb. 9 win over Cleveland State ... scored 22 points and grabbed seven rebounds in Feb. 11 win over Youngstown State.

2015-16: Enjoyed one of the most successful seasons by a Crusader in program history ... named an Honorable Mention All-American by the Associated Press, one of 55 honorees nationwide ... just the fifth Valpo player to earn All-American accolades in the last 48 years ... earned NABC First Team All-District 12 and USBWA All-District V accolades, as well as repeating as a First Team All-Horizon League recipient ... averaged team highs of 18.4 points and 8.5 rebounds per game, shooting 50.5% from the floor, 44% from 3-point range and 85% from the foul line ... ranks second in a single season in program history in points scored (679), fifth in rebounds (313), fourth in free throws made (142), fifth in 3-pointers made (91) and seventh in field goals made (223) ... is only the second player in Division I over the last two decades to acreage at least 18 points and eight rebounds per game while hitting at least 80 3-pointers, joining Kevin Durant ... started all 37 games to set a new program record for games played in a single season ... has now started all 105 of Valpo's games through his first three seasons ... one of the nation's most efficient players, ranked fourth in Ken Pomeroy's Offensive Rating metric among players who used at least 20% of their team's possessions – his second straight season ranking among the top-10 nationally ... earned 17 Game MVP honors from KenPom.

	CAREER HIGHS
Points	39, at Detroit (1/10/16)
Rebounds	16, Green Bay (1/16/17)
Assists	5, twice (M.R. 3/22/16)
Steals	4, Ball St. (12/13/14)
Blocks	2, six times (M.R. 1/8/17)
FG Made	14, Trinity Christian (11/12/16)
<b>3PT Made</b>	7, twice (M.R. 12/3/14)
FT Made	13. three times (M.R. 11/11/16)

com, tied for seventh-most nationally ... ranked second in the Horizon League in rebounding and free throw percentage, fifth in scoring, 3-point percentage and 3-pointers/game, and seventh in field goal percentage ... scored in double figures 35 times, including 12 efforts with at least 20 points and three games scoring 30 or more points ... led Crusaders in scoring on 25 occasions ... reached double digits in rebounds 14 times, posting double-doubles in all 14 games – good for 34th nationally ... paced Valpo on the boards in 22 contests ... opened season with

2016	-17 SEASON HIGHS
Points	36, Trinity Christian (11/12/16)
Rebounds	16, Green Bay (1/16/17)
Assists	4, six times (M.R. 2/9/17)
Steals	3, Northern Kentucky (1/29/17)
Blocks	2, three times (M.R. 1/8/17)
FG Made	14, Trinity Christian (11/12/16)
3PT Made	6, Santa Clara (12/22/16)
FT Made	13, Southern Utah (11/11/16)



2016-17

# Valparaiso University Men's Basketball

**Contact: AARON LEAVITT** Aaron.Leavitt@valpo.edu

Office: 219.464.6953 Cell: 219.476.6680 www.valpoathletics.com Valpo Sports Media Relations Athletics-Recreation Center 1009 Union Street Valparaiso IN 46383

24-point effort, including 9-of-10 mark from foul line, in Nov. 13 win over IPFW ... #25 Alec Peters 24-point effort, including 9-of-10 mark from foul line, in Nov. 13 win over IPFW ... reached double figures in rebounding for the first time on the season in Nov. 24 win at Oregon State, grabbing 12 boards ... poured in 28 points on 10-of-18 shooting, including five 3-pointers, Nov. 28 at Ball State ... tied program record for most 3-pointers in a game without a miss Dec. 11 in win at Chicago State, going 6-for-6 from behind the

3-point line ... finished win over the Cougars with 26 points, hitting 8-of-11 total from the field ... set new career high with 39 points in Jan. 10 victory at Detroit, tying the seventh-highest single-game scoring output in Valpo history ... earned national acclaim with his performance against the Titans as he went 12-of-20 from the field and 11-of-11 from the foul line - the best free throw shooting performance by a Crusader since 1998 ... also grabbed 14 rebounds in the win, setting a then-career high ... named Horizon League Player of the Week and CollegeInsider.com Lou Henson Award National Player of the Week on Jan. 11 for his efforts against Detroit and two days earlier at Oakland (15 points [6-10 FG], 11 rebounds in nationally-televised victory) ... scored 21 points and grabbed 13 rebounds in league win over Green Bay Jan. 16 ... needed just 14 minutes to score 18 points at Youngstown State Jan. 18, hitting all four of his 3-point attempts ... went 7-of-10 from the floor for 18 points in home win over YSU Jan. 30 ... closed season with perhaps strongest stretch of his career, averaging 23.2 points and 10.1 rebounds per game over Valpo's final 10 games of the year ... shot 6-of-7 from the field for 16 points and also grabbed 14 rebounds in Feb. 19 win over Oakland ... followed with 32 points [7-12 FG; 5-8 3PT; 13-15 FT] and 11 rebounds Feb. 21 in victory over Detroit ... set new career high for free throws made in the win over the Titans ... named National Player of the Week by CBSSports.com Feb. 22 for his performances against Oakland, Detroit and earlier in the week at Cleveland State (15 points, 10 rebounds) as he averaged 21 points and 11.7 rebounds per game on 65.5% shooting in the three wins ... also earned second Horizon League Player of the Week accolade of the year ... continued stellar play the next weekend, posting 23 points - including 5 3-pointers - in overtime win at Milwaukee Feb. 26 ... followed with 25 points and a new career-best 15 rebounds in regular season finale victory at Green Bay Feb. 28 ... earned third league weekly award of the year and was also tabbed American Sports Network National Player of the Week Feb. 29 for his efforts in the previous two wins ... went off for 32 points and 12 rebounds Mar. 7 in semifinal of the Horizon League Championship versus Green Bay ... went 13-of-14 from the foul line against the Phoenix to tie career high for free throws made ... was on receiving end of 80-foot baseball pass late in regulation, laying it in with 0.5 seconds to play to tie game - a play which made SportsCenter's Top 10 Plays on ESPN ... was named to Horizon League All-Tournament Team for second straight year ... opened NIT Mar. 15 against Texas Southern with 28-point performance, and followed it up two days later with 26 points on 9-of-14 shooting in win over Florida State ... dropped 20 points on Saint Mary's Mar. 22 in quarterfinal victory while also handing out career-best five assists ... scored 15 points in both the NIT semifinal win over BYU and title-game loss to George Washington at Madison Square Garden grabbed nine rebounds in the semifinal victory and 10 in the title game as well en route to earning All-Tournament Team honors ... also strong in the classroom, named a CoSIDA First Team Academic All-District V honoree for a second straight season ... an Academic All-League selection and member of Horizon League Academic Honor Roll.

2014-15: Started all 34 games for Valpo as a sophomore ... a First Team All-Horizon League honoree and NABC First Team All-District 12 ... named Horizon League Championship tournament MVP ... became first Crusader in program history to score 1,000 points by the end of their sophomore season, cracking the milestone in the NCAA Tournament against Maryland ... led the Crusaders, averaging 16.8 points and 6.7 rebounds per game ... ranked fourth in the league in scoring and sixth in rebounding, the only Horizon League player to rank in the top-six in both categories ... also ranked third in the league in 3-pointers/game (2.4) and 3-point percentage (46.6%), fourth in free throw percentage (82.9%) and ninth in field goal percentage (48.9%) ... closed sophomore year among top-100 in the country in scoring, field goal percentage, free throw percentage and 3-pointers/game ... finished season ninth in the nation in Ken Pomeroy's Offensive Rating metric (124.7) among players who used at least 20% of their team's possessions ... scored in double figures on 28 occasions, including 11 games of at least 20 points ... posted six points-rebounds double-doubles on the year ... led Valpo in scoring in 20 games and in rebounding 17 times ... opened season with 27-point effort to lead Valpo to win in season opener Nov. 14 against East Tennessee State ... scored 50 points over Valpo's two wins at the Central Michigan Tournament, earning All-Tournament Team honors ... shot 69.2% (18-of-26) from the floor in the two games at CMU ... closed tournament with career-high 31-point effort in just 21 minutes of action against Maine Nov. 23 ... scored 22 of his points against Maine in the first half, helping stake Valpo to 25-point halftime lead ... named Horizon League Player of the Week Nov. 24 ... named Tournament MVP the next weekend at the Challenge in Music City, averaging 18.7 ppg and 5.7 rpg over three Valpo wins and hitting 58.8% of his 3-point attempts ... went for 26 points and eight rebounds in rout of Murray State Nov. 29 ... scored 20 points the next day in win over Portland ... knocked down career-high seven 3-pointers (7-of-8) in Dec. 3 win at Eastern Kentucky ... posted first double-double of year (23 points, 10 rebounds) in win over Ball State Dec. 13 ... scored 23 points in second half for come-from-behind win at IPFW Dec. 20 ... scored 29 points in just 21 minutes the next day in win over Goshen ... named Horizon League Player of the Week Dec. 22 ... posted 10 rebounds in back-to-back games Dec. 29 at James Madison and Jan. 2 at Oakland ... finished with 24 points, including a 5-of-7 effort from 3-point range, in win Jan. 10 against Cleveland State ... kicked off stretch of 10 consecutive double-figure scoring games Jan. 26 with 24 points (10-of-14 FG) in 24 minutes in win over Milwaukee ... posted four double-doubles in a six-game stretch Feb. 4-25 ... closed regular season with 15 points on just six field goal attempts (5-of-6) in title-clinching win at Cleveland State Feb. 27, including clutch four-point play late ... scored 22 points in Horizon League semifinal win over CSU Mar. 7 ... led Valpo with 18 points in NCAA Tournament Mar. 20 against Maryland, hitting the 1,000 career point milestone with 7:35 to play ... named a CoSIDA Academic All-District V First Team honoree ... named to Academic All-Horizon League team ... member of Horizon League Academic Honor Roll.

2013-14: Appeared in all 34 of the Crusaders' games as a freshman ... named to Horizon League All-Freshman Team ... four-time league Freshman of the Week ... averaged 12.7 points and 4.8 rebounds per game on the season ... highest-scoring Valpo freshman since Lubos Barton in 1998-99 ... posted most rebounds by a Crusader freshman since Raitis Grafs in 1999-2000 ... led Crusaders in scoring 12 times and in rebounding on nine occasions ... finished season 10th in the league in field goal percentage (.490), 3-point percentage (.383) and 3-pointers/game (1.7) ... also ranked among league's top-15 in scoring and free throw percentage (.773) ... debuted with 12 points and eight rebounds in win over Murray State Nov. 8 ... earned first league Freshman of the Week award Nov. 11 ... registered a double-double at Ohio Nov. 17 with 16 points and a season-high 13 rebounds ... followed by scoring 30 points at Evansville Nov. 20 ... hit 10-of-15 from the floor, including seven 3-pointers, against the Purple Aces ... 30 points matched the most by a Valpo freshman since Grafs in January of 2000 ... followed with a 15-point effort versus James Madison next time out ... picked up HL Freshman of the Week honors Nov. 25 ... narrowly missed double-double with 22 points and nine rebounds in triple-OT outing against Mercer Nov. 29 ... tallied second 30-point effort of the season Dec. 14 in win over Loyola Marymount, going 9-16 from the field (4-7 3PT) and 8-of-9 from the foul line ... became just the fifth Crusader in the past two decades to score 30+ points at least twice in a career ... awarded league Player of the Week honor from College Sports Madness and earned third HL Freshman of the Week accolade Dec. 16 ... closed season strong, scoring in double figures in eight of the Crusaders' last ten games and leading Valpo in scoring eight times ... opened stretch with 16-point effort against Detroit Feb. 7 ... poured in 22 points, including five 3-pointers, in win over Youngstown State Feb. 22 ... received final HL Freshman of the Week accolade Feb. 24 ... stood out in opening round of Horizon League Championship in the Crusaders' win over UIC Mar. 4 ... missed just one shot from the floor, going 10-of-11, while also going 7-of-10 from the foul line for 29 points, just one shy of his season high ... set new HL Championship record for field goal percentage in a game (.909) ... also paced the Crusaders versus the Flames with eight rebounds ... followed with 18 points in second-round action against Milwaukee Mar. 7 ... went a perfect 13-of-13 from inside the 3-point line in the Crusaders' two HL Championship games ... led the Crusaders in their CIT game against Columbia Mar. 18 with 14 points.

Prep: A four-year letterwinner for the Panthers ... finished fifth in Illinois Mr. Basketball voting as a senior ... led Washington to 28 wins and a spot in the regional finals in his final season ... a First Team All-State selection in each of his final two seasons ... also twice earned First Team All-Conference honors ... team led squad to title at State Farm Tournament of Champions as a senior, earning tournament MVP honors ... played AAU basketball for Peoria Irish ... also earned two letters in football.

Personal: Alec is the son of Jeff and Carrie Peters ... earned bachelor's degree in sports management in 2016 ... currently working towards master's degree in sports administration.



### 2016-17

# Valparaiso University Men's Basketball

Contact: AARON LEAVITT Aaron.Leavitt@valpo.edu **Office:** 219.464.6953 **Cell:** 219.476.6680 www.valpoathletics.com

Valpo Sports Media Relations Athletics-Recreation Center 1009 Union Street Valparaiso IN 46383

# **#30 Chandler Levingston Simon**

Forward \* 6'7" \* 230 lbs. \* R-Junior Vernon Hills, III. \* Stevenson [UMKC]

2016-17: Made season debut in Nov. 14 win over Coppin State ... scored first basket of season in final minute of Jan. 12 win at Youngstown State ... scored two points and grabbed a rebound in Jan. 16 win over Green Bay ... credited with steal Feb. 2 at Milwaukee.

2015-16: Saw action in 12 games in his first season of competition with the Crusaders ... debuted Nov. 18 versus IU Kokomo, playing 11 minutes and finishing with four points and four rebounds ... played 12 minutes the next night against Trinity Christian, posting two points, four rebounds and an assist ... grabbed a rebound Dec. 19 versus Missouri State and Jan. 18 at Youngstown State ... knocked down lone field goal attempt in Jan. 28 win over Cleveland State ... tallied two rebounds and an assist Jan. 30 against Youngstown State.



2014-15: Sat out season due to NCAA transfer regulations ... retained three seasons of eligibility.

2013-14 (UMKC): Appeared in eight games in his freshman season with the Kangaroos.

**Prep:** Spent one season prior to his collegiate career at St. John's [Wis.] Military Academy, serving as team captain ... a two-year letterwinner for the Patriots ... helped Stevenson to a regional title in 2010 ... played AAU for First Class (2011), helping team to Sweet 16 at nationals, and Indiana Dawgs (2012).

**Personal:** Chandler is the son of Cliff Levingston and Denice Simon ... Cliff played 11 seasons in the NBA and won a pair of NBA championships in the early 1990's with the Chicago Bulls ... older siblings David and Kelsey both played Division I basketball as well ... major is business.

# #33 John Kiser

Guard/Forward \* 6'5" \* 205 lbs. \* Freshman Noblesville, Ind. \* Noblesville

2016-17: Made Valpo debut in Nov. 12 win over Trinity Christian ... grabbed two rebounds Nov. 14 in victory over Coppin State ... tallied a rebound and an assist Dec. 10 in win at Missouri State ... played 14 minutes against Chicago State Dec. 28, going 4-for-4 from the field for eight points and three rebounds ... saw career-high 15 minutes of action in Jan. 12 win at Youngstown State, setting new career best with five rebounds while scoring four points and handing out two assists ... tallied an assist in four minutes of play in Jan. 14 win at Cleveland State ... recorded dunk in Jan. 16 win over Green Bay ... tallied three rebounds, two assists, a steal and one point scored in Jan. 22 win over UIC ... posted two rebounds and two assists in Jan. 27 win over Wright State ... recorded two points, two rebounds, an assist and a blocked shot in Jan. 29 win versus Northern Kentucky ... finished with three points, five rebounds and two steals Feb. 4 at Green Bay ... registered two points and three rebounds in Feb. 9 win over Cleveland State.



**Prep:** Averaged 21.2 points per game as a senior for the Millers, helping lead the team to a 14-9 record ... also averaged 6.9 rebounds and 3.3 assists per game ... played in the Hoosier Reunion Classic All-Star Game ... named an Indiana Junior All-Star following his junior season.

Personal: Son of Brian and Christina Kiser ... major is mechanical engineering.

# #5 Jason Karys

Guard \* 6'1" \* 175 lbs. \* Senior Newton, Mass. \* Newton South

2016-17: Made regular season debut in Nov. 14 win over Coppin State, handing out an assist ... pulled down a rebound Dec. 17 in win over Indiana State ... connected on first career regular season basket with a triple in waning seconds of Dec. 28 victory over Chicago State ... connected on pair of free throws Jan. 22 in win over UIC.

Valpo: Team manager for his first three seasons at Valpo ... awarded a roster spot for his senior year by head coach Matt Lottich.

Prep: A two-year letterwinner for the Lions ... team captain senior year ... recipient of Reggie Stewart Award for character.

Personal: Son of Peter and Mimi Karys ... major is sports management.





# 2016-17 Crusader

# Men's Basketball Game Notes

**Contact: AARON LEAVITT** Aaron.Leavitt@valpo.edu

Office: 219.464.6953 Cell: 219.476.6680 www.valpoathletics.com Valpo Sports Media Relations Athletics-Recreation Center 1009 Union Street Valparaiso IN 46383

# **Exhibition Game** Saturday, Nov. 5, 2016 Valpo 78, Hillsdale 63

Official Basketball Box Score -- Game Totals -- Final Statistics Hillsdale vs Valparaiso 11/05/16 7:40 p.m. at Valparaiso, Ind. (ARC)

	sdale 63 Player		Total	3-Ptr IFG-FGA	l et et.		ound	s Tot P	F TP	ΙA	то	Blk	Stil	Min
44	BEHR. Gordon	_	1-5	0-2	0-3	UII	Der 7		3 2	A 0	3	BIK 1	Ol	Min 14
33	ARCHER Nick	f	2-5	0-2	2-2	0	1		0 6	2	0	1	0	22
		С		1-2	2-2	2					0	1	1	
02	BADOWSKI, Ryan	g	4-11				2			2				25
03	NEVEAU, Nate	9	1-5	1-1	8-8	1	2		3 11	4	3	0	0	28
05	LOWRY, Stedman	g	4-14	3-10	2-3	1	-1		1 13	1	0	0	0	32
04	GIANNAKOPOULOS, S.		0-0	0-0	0-0	0	0		0 0	0	0	- 1	0	- 1
11	HILL, Connor		0-1	0-0	0-0	0	0		0 0	0	0	0	0	- 1
12	WILKINSON, Jonathan		0-1	0-1	0-0	0	0		1 0	- 1	0	0	0	5
20	SMITH, Rhett		1-1	1-1	0-0	0	0		5 3	0	- 1	0	0	17
21	LARSON, Davis		0-0	0-0	0-0	0	0	0	0 0	0	0	0	0	1
22	CORDES, Jack		0-1	0-1	1-2	0	2	2	3 1	0	0	0	0	12
23	LOWRY, Dylan		1-3	0-0	3-4	0	1		0 5	2	- 1	0	0	16
30	TRAVLOS, Mike		2-4	1-3	0-0	0	2	2	1 5	0	0	0	0	10
32	RICHARDSON, Trenton		0-0	0-0	0-0	0	0	0	0 0	0	0	0	0	- 1
34	GIANNAKOPOULOS, C.		0-1	0-1	0-0	1	1		0 0	0	0	0	0	-
40	KALTHOFF, Noah		0-1	0-0	1-2	0	0		0 1	0	0	0	0	-
45	CZARNOWSKI Nick		2-3	0-0	1-2	1	3	4	2 5	1	1	1	1	13
	Team		20		1.5	4	4	8			- 1		-1	- 10
	Totals		18-56	7-23	20-30	11	26	37 2	3 63	13	10	5	2	200
												0		
F	G % 1st Half: 9-26 34.6%	2 r	nd half: 9	-30 30.0	0% Ga	me: 1	8-56	32.1	%				D	leadb
3F	G % 1st Half: 5-12 41.79	2 r	nd half: 2	-11 18.	2% Ga	me:	7-23	30.4	%				Re	ebour
- 1	FT % 1st Half: 10-17 58.89	21	od half: 1	0-13 76	9% Ga	me: 2	0.30	66.7	%					5
	Player		EG EGA	FG-FGA	CT CTA		Def '			ΙA	TO	Blk	Stil	Mir
		-												
23	ADEKOYA, Jubril	f	5-7	0-1	3-4	1	1	2	3 13	- 1	- 1	0	0	15
23 25	ADEKOYA, Jubril PETERS, Alec	f	5-7 6-11	0-1 2-2	3-4 10-11	1 3	7	10	3 13 2 24	1	1 0	0	0 2	15
23 25 02	ADEKOYA, Jubril PETERS, Alec WALKER, Tevonn	f g	5-7 6-11 5-13	0-1 2-2 0-3	3-4 10-11 0-0	1 3 5	7 3	2 10 8	3 13 2 24 3 10	1 3 0	0 2	0	0 2 1	15 27 21
23 25 02 11	ADEKOYA, Jubril PETERS, Alec WALKER, Tevonn HAMMINK, Shane	f 9	5-7 6-11 5-13 4-9	0-1 2-2 0-3 1-4	3-4 10-11 0-0 0-0	1 3 5 1	1 7 3 5	2 10 8 6	3 13 2 24 3 10 2 9	1 3 0 2	1 0 2 2	0 0 0 2	0 2 1	15 27 21 28
23 25 02 11	ADEKOYA, Jubril PETERS, Alec WALKER, Tevonn HAMMINK, Shane WILLIAMS, Lexus	f g	5-7 6-11 5-13 4-9 2-7	0-1 2-2 0-3 1-4 2-5	3-4 10-11 0-0 0-0 0-0	1 3 5 1 0	1 7 3 5 2	2 10 8 6 2	3 13 2 24 3 10 2 9 2 6	1 3 0 2 2	1 0 2 2 0	0 0 0 2	0 2 1 0 2	15 21 21 28 28
23 25 02 11 15	ADEKOYA, Jubril PETERS, Alec WALKER, Tevonn HAMMINK, Shane WILLIAMS, Lexus BRADFORD, Micah	f 9	5-7 6-11 5-13 4-9 2-7 0-3	0-1 2-2 0-3 1-4 2-5 0-1	3-4 10-11 0-0 0-0 0-0 0-0	1 3 5 1 0	1 7 3 5 2	2 10 8 6 2	3 13 2 24 3 10 2 9 2 6 4 0	1 3 0 2 2	1 0 2 2 0 0	0 0 0 2 0	0 2 1 0 2	15 21 21 28 28
23 25 02 11 15 01	ADEKOYA, Jubril PETERS, Alec WALKER, Tevonn HAMMINK, Shane WILLIAMS, Lexus BRADFORD, Micah JOSEPH, Max	f 9	5-7 6-11 5-13 4-9 2-7 0-3 1-5	0-1 2-2 0-3 1-4 2-5 0-1 0-1	3-4 10-11 0-0 0-0 0-0 0-0 0-0	1 3 5 1 0 0	1 7 3 5 2 1 3	2 10 8 6 2 1	3 13 2 24 3 10 2 9 2 6 4 0 4 2	1 3 0 2 2 0	1 0 2 2 0 0	0 0 0 2 0 0	0 2 1 0 2 0	15 21 21 28 28 11 24
23 25 02 11 15 01 03	ADÉKOYA, Jubril PETERS, Alec WALKER, Tevonn HAMMINK, Shane WILLIAMS, Lexus BRADFORD, Micah JOSEPH, Max KARYS, Jason	f 9	5-7 6-11 5-13 4-9 2-7 0-3 1-5 1-1	0-1 2-2 0-3 1-4 2-5 0-1 0-1 1-1	3-4 10-11 0-0 0-0 0-0 0-0 0-0 0-0	1 3 5 1 0 0 0	1 7 3 5 2 1 3 0	2 10 8 6 2 1 3 0	3 13 2 24 3 10 2 9 2 6 4 0 4 2 1 3	1 3 0 2 2 2 0 1	1 0 2 2 0 0 0	0 0 0 2 0 0 0 2	0 2 1 0 2 0 0	15 21 21 28 28 28 11 24
23 25 02 11 15 01 03 05	ADÉKOYA, Jubril PETERS, Alec WALKER, Tevonn HAMMINK, Shane WILLIAMS, Lexus BRADFORD, Micah JOSEPH, Max KARYS, Jason SOROLLA, Jaume	f 9	5-7 6-11 5-13 4-9 2-7 0-3 1-5 1-1	0-1 2-2 0-3 1-4 2-5 0-1 0-1 1-1	3-4 10-11 0-0 0-0 0-0 0-0 0-0 0-0 0-0 3-4	1 3 5 1 0 0 0 0	1 7 3 5 2 1 3 0 3	2 10 8 6 2 1 3 0	3 13 2 24 3 10 2 9 2 6 4 0 4 2 1 3 5	1 3 0 2 2 2 0 1 0 0	1 0 2 2 2 0 0 0 0 0	0 0 0 2 0 0 2 0	0 2 1 0 2 0 0 0	15 21 21 28 28 11 24
23 25 02 11 15 01 03 05 14 21	ADÉKOYA, Jubril PETERS, Alec WALKER, Tevonn HAMMINK, Shane WILLIAMS, Lexus BRADFORD, Micah JOSEPH, Max KARYS, Jason SOROLLA, Jaume SMITS, Derrik	f 9	5-7 6-11 5-13 4-9 2-7 0-3 1-5 1-1 1-4 2-5	0-1 2-2 0-3 1-4 2-5 0-1 0-1 1-1 0-0 0-2	3-4 10-11 0-0 0-0 0-0 0-0 0-0 0-0 3-4 1-1	1 3 5 1 0 0 0 0 4 1	1 7 3 5 2 1 3 0 3 4	2 10 8 6 2 1 3 0 7	3 13 2 24 3 10 2 9 2 6 4 0 4 2 1 3 3 5 1 5	1 3 0 2 2 0 1 0 0 1	1 0 2 2 0 0 0 0 0 2	0 0 0 2 0 0 2 0 1	0 2 1 0 2 0 0 0	15 21 25 28 28 11 24 11 11
23 25 02 11 15 01 03 05 14 21	ADEKOYA, Jubril PETERS, Alec WALKER, Tevonn HAMMINK, Shane WILLIAMS, Lexus BRADFORD, Micah JOSEPH, Max KARYS, Jason SOROLLA, Jaume SMITS, Derrik DAVIDSON, Nick	f 9	5-7 6-11 5-13 4-9 2-7 0-3 1-5 1-1 1-4 2-5 0-1	0-1 2-2 0-3 1-4 2-5 0-1 0-1 1-1 0-0 0-2 0-1	3-4 10-11 0-0 0-0 0-0 0-0 0-0 0-0 3-4 1-1 1-2	1 3 5 1 0 0 0 0 4 1	1 7 3 5 2 1 3 0 3 4 2	2 10 8 6 2 1 3 0 7 5	3 13 2 24 3 10 2 9 2 6 4 0 4 2 1 3 3 5 1 5	1 3 0 2 2 2 0 1 0 0 1 1 0	1 0 2 2 0 0 0 0 0 2 1 1	0 0 0 2 0 0 2 0 1	0 2 1 0 2 0 0 0 0	15 21 25 28 28 11 24 11 11
23 25 02 11 15 01 03 05 14 21 22 30	ADÉKOYA, Jubril PETERS, Alec WALKER, Tevonn HAMMINK, Shane WILLIAMS, Levus BRADFORD, Micab JOSEPH, Max KARYS, Jason SOROLLA, Jaume SMITS, Derrik DAVIDSON, Nick LEVINGSTON SIMON, C.	f 9	5-7 6-11 5-13 4-9 2-7 0-3 1-5 1-1 1-4 2-5 0-1 0-0	0-1 2-2 0-3 1-4 2-5 0-1 0-1 1-1 0-0 0-2 0-1 0-0	3-4 10-11 0-0 0-0 0-0 0-0 0-0 0-0 3-4 1-1 1-2 0-0	1 3 5 1 0 0 0 0 4 1 0	1 7 3 5 2 1 3 0 3 4 2	2 10 8 6 2 1 3 0 7 5 2	3 13 2 24 3 10 2 9 2 6 4 0 4 2 1 3 3 5 1 5 1 1 1	1 3 0 2 2 2 0 1 0 0 1 1 1	1 0 2 2 0 0 0 0 0 2 1 1	0 0 0 2 0 0 2 0 1 0	0 2 1 0 2 0 0 0 0	15 21 28 28 28 11 24 11 11 11 11
23 25 32 11 15 33 35 14 21 22	ADÉKOYA, Jubril PETERS, Alac WALKER, Tevonn HAMMINK, Shane WILLIAMS, Lexus BRADFORD, Micah JOSEPH, Max KARYS, Jason SORCILA, Jaume SMITS, Derrik DAVIDSON, Nick LEVINGSTON SIMON, C. KISER, John	f 9	5-7 6-11 5-13 4-9 2-7 0-3 1-5 1-1 1-4 2-5 0-1	0-1 2-2 0-3 1-4 2-5 0-1 0-1 1-1 0-0 0-2 0-1	3-4 10-11 0-0 0-0 0-0 0-0 0-0 0-0 3-4 1-1 1-2	1 3 5 1 0 0 0 0 4 1 0 0	1 7 3 5 2 1 3 0 3 4 2 0	2 10 8 6 2 1 3 0 7 5 2	3 13 2 24 3 10 2 9 2 6 4 0 4 2 1 3 3 5 1 5	1 3 0 2 2 2 0 1 0 0 1 1 0	1 0 2 2 0 0 0 0 0 2 1 1	0 0 0 2 0 0 2 0 1	0 2 1 0 2 0 0 0 0	15 21 28 28 28 11 24 11 11 11 11
23 25 32 11 15 33 35 14 21 22	ADÉKOYA, Jubril PETERS, Alec WALKER, Tevonn HAMMINK, Shane WILLHAMS, Lexus BRADFORD, Micah JOSEPH, Max KARYS, Jason SOROLLA, Jaume SMITS, Derrik DAVIDSON, Nick LEVINGSTON SIMON, C. KISER, John Team	f 9	5-7 6-11 5-13 4-9 2-7 0-3 1-5 1-1 1-4 2-5 0-1 0-0	0-1 2-2 0-3 1-4 2-5 0-1 0-1 1-1 0-0 0-2 0-1 0-0	3-4 10-11 0-0 0-0 0-0 0-0 0-0 3-4 1-1 1-2 0-0	1 3 5 1 0 0 0 0 4 1 0 0	1 7 3 5 2 1 3 0 3 4 2 0 0	2 10 8 6 2 1 3 0 7 5 2 0 1 2	3 13 22 24 33 10 22 9 22 66 4 00 24 22 11 33 33 55 11 5 11 11 00 00	1 3 0 2 2 0 1 0 0 1 1 0 0	1 0 2 2 0 0 0 0 0 2 1 1 1 0	0 0 0 2 0 0 2 0 1 0 0 0	0 2 1 0 2 0 0 0 0 0	15 21 25 28 28 11 24 11 11 11
23 25 32 11 15 33 35 14 21 22	ADÉKOYA, Jubril PETERS, Alac WALKER, Tevonn HAMMINK, Shane WILLIAMS, Lexus BRADFORD, Micah JOSEPH, Max KARYS, Jason SORCILA, Jaume SMITS, Derrik DAVIDSON, Nick LEVINGSTON SIMON, C. KISER, John	f 9	5-7 6-11 5-13 4-9 2-7 0-3 1-5 1-1 1-4 2-5 0-1 0-0	0-1 2-2 0-3 1-4 2-5 0-1 0-1 1-1 0-0 0-2 0-1 0-0	3-4 10-11 0-0 0-0 0-0 0-0 0-0 0-0 3-4 1-1 1-2 0-0	1 3 5 1 0 0 0 0 4 1 0 0	1 7 3 5 2 1 3 0 3 4 2 0	2 10 8 6 2 1 3 0 7 5 2	3 13 22 24 33 10 22 9 22 66 4 00 24 22 11 33 33 55 11 5 11 11 00 00	1 3 0 2 2 0 1 0 0 1 1 0 0	1 0 2 2 0 0 0 0 0 2 1 1	0 0 0 2 0 0 2 0 1 0	0 2 1 0 2 0 0 0 0	15 21 25 28 28 11 24 11 11 11
23 225 32 32 11 15 33 33 35 14 22 22 33 33	ADEKDYA, Jubril PETERS, Alec WALKER, Tevonn WALKER, Tevonn WALKER, Tevonn BRADFORD, Mosah JOSEPH, Max KARYS, Jason SOROLLA, Jaume SOROLLA, Jaume LEVINGSTON SIMON, C. KISER, John Team Totalis Totalis 76% 1st Half: 13-28 48-49.	f 9 9 9	5-7 6-11 5-13 4-9 2-7 0-3 1-5 1-1 1-4 2-5 0-1 0-0 0-1	0-1 2-2 0-3 1-4 2-5 0-1 0-1 1-1 1-1 0-0 0-2 0-1 0-0 0-0	3-4 10-11 0-0 0-0 0-0 0-0 0-0 0-0 3-4 1-1 1-2 0-0 0-0	1 3 5 1 0 0 0 4 1 1 0 0 1 1 1 7 me: 2	1 7 3 5 2 1 3 0 3 4 2 0 0 1 3 2 1 3 2 1 7	2 10 8 6 2 1 3 0 7 5 2 0 1 2 49 2	3 13 2 24 3 10 2 9 2 6 4 0 4 2 1 3 3 5 1 1 5 1 1 1 0 0 0	1 3 0 2 2 0 1 0 0 1 1 0 0	1 0 2 2 0 0 0 0 0 2 1 1 1 0	0 0 0 2 0 0 2 0 1 0 0 0	0 2 1 0 2 0 0 0 0 0 0	15 27 21 28 28 11 24 11 17 17 17 17
23 225 02 111 115 001 003 005 14 221 222 330 37 3F	ADEKOYA, Jubril PETERS, Ales WALKER, Tevonn WALKER, Tevonn HAMMINK, Shane WILLIAMS, Lexus BRADFORD, Micah JOSEPH, Max JOSEPH, Max SOROLLA, Jaumes SMITS, Derrik DAVIDSON, Nick LEVINGSTON SIMON, C. KISSER, John Team Totalis G% 1st Hall: 13-28 46.49 G% 1st Hall: 13-28 46.49	f 9 9 9	5-7 6-11 5-13 4-9 2-7 0-3 1-5 1-1 1-4 2-5 0-1 0-0 0-1	0-1 2-2 0-3 1-4 2-5 0-1 0-1 1-1 0-0 0-2 0-1 0-0 0-0 0-0	3-4 10-11 0-0 0-0 0-0 0-0 0-0 0-0 3-4 1-1 1-2 0-0 0-0 18-22	1 3 5 1 0 0 0 0 4 1 0 0 1 1 1 7 me: 2 me:	1 7 3 5 2 1 3 0 3 4 2 0 0 1 32 2.7-67 8-21	2 10 8 6 2 1 3 0 7 5 2 0 1 2 49 2 49 2 49 2	3 13 2 24 3 10 2 9 2 6 4 0 4 2 1 1 3 3 5 1 1 5 1 1 1 0 0 0 0 0	1 3 0 2 2 0 1 0 0 1 1 0 0	1 0 2 2 0 0 0 0 0 2 1 1 1 0	0 0 0 2 0 0 2 0 1 0 0 0	0 2 1 0 2 0 0 0 0 0 0	15 27 21 28 28 28 28 11 12 4 11 17 17 6
23 225 32 11 15 33 305 14 21 22 22 3F	ADEKDYA, Jubril PETERS, Alec WALKER, Tevonn WALKER, Tevonn WALKER, Tevonn BRADFORD, Mosah JOSEPH, Max KARYS, Jason SOROLLA, Jaume SOROLLA, Jaume LEVINGSTON SIMON, C. KISER, John Team Totalis Totalis 76% 1st Half: 13-28 48-49.	f 9 9 9	5-7 6-11 5-13 4-9 2-7 0-3 1-5 1-1 1-4 2-5 0-1 0-0 0-1 27-67 ad half: 1	0-1 2-2 0-3 1-4 2-5 0-1 0-1 1-1 1-1 0-0 0-2 0-1 0-0 0-0	3-4 10-11 0-0 0-0 0-0 0-0 0-0 0-0 3-4 1-1 1-2 0-0 0-0 18-22	1 3 5 1 0 0 0 4 1 1 0 0 1 1 1 7 me: 2	1 7 3 5 2 1 3 0 3 4 2 0 0 1 32 2.7-67 8-21	2 10 8 6 2 1 3 0 7 5 2 0 1 2 49 2	3 13 2 24 3 10 2 9 2 6 4 0 4 2 1 1 3 3 5 1 1 5 1 1 1 0 0 0 0 0	1 3 0 2 2 0 1 0 0 1 1 0 0	1 0 2 2 0 0 0 0 0 2 1 1 1 0	0 0 0 2 0 0 2 0 1 0 0 0	0 2 1 0 2 0 0 0 0 0 0	15 27 21 28 28 28 28 11 12 4 11 17 17 6
23 225 32 11 15 33 305 14 21 22 22 3F	ADEKOYA, Jubril PETERS, Ales WALKER, Tevonn WALKER, Tevonn HAMMINK, Shane WILLIAMS, Lexus BRADFORD, Micah JOSEPH, Max JOSEPH, Max SOROLLA, Jaumes SMITS, Derrik DAVIDSON, Nick LEVINGSTON SIMON, C. KISSER, John Team Totalis G% 1st Hall: 13-28 46.49 G% 1st Hall: 13-28 46.49	f 9 9 9	5-7 6-11 5-13 4-9 2-7 0-3 1-5 1-1 1-4 2-5 0-1 0-0 0-1 27-67 ad half: 1	0-1 2-2 0-3 1-4 2-5 0-1 0-1 1-1 0-0 0-2 0-1 0-0 0-0 0-0	3-4 10-11 0-0 0-0 0-0 0-0 0-0 0-0 3-4 1-1 1-2 0-0 0-0 18-22	1 3 5 1 0 0 0 0 4 1 0 0 1 1 1 7 me: 2 me:	1 7 3 5 2 1 3 0 3 4 2 0 0 1 32 2.7-67 8-21	2 10 8 6 2 1 3 0 7 5 2 0 1 2 49 2 49 2 49 2	3 13 2 24 3 10 2 9 2 6 4 0 4 2 1 1 3 3 5 1 1 5 1 1 1 0 0 0 0 0	1 3 0 2 2 0 1 0 0 1 1 0 0	1 0 2 2 0 0 0 0 0 2 1 1 1 0	0 0 0 2 0 0 2 0 1 0 0 0	0 2 1 0 2 0 0 0 0 0 0	15 27 21 28 28 28 11 24 11 11 11 11 6 20 20 20 20 20 20 20 20 20 20 20 20 20
23 25 02 11 15 01 03 05 14 21 22 30 33 3F	ADEKOYA, Jubril PETERS, Alex WALKER, Tevonn WALKER, Tevonn BRAGE/ROY, Medh MINIS, Lexus BRAGE/ROY, Medh KARYS, Jason SOROLLA, Jaume SMITS, Derrik DAVIDSON, Nick LEVINGSTON SIMON, C. KESER, John Totals Totals C9% 1st Helt: 15-28 46.49 C9% 1st Helt: 14-18 75-75 K 1st Helt	f g g g g g g g g g g g g g g g g g g g	5-7 6-11 5-13 4-9 2-7 0-3 1-5 1-1 1-4 2-5 1-1 0-0 0-1 27-67 nd half: 1 nd half: 1 nd half: 1	0-1 2-2 0-3 1-4 2-5 0-1 0-1 1-1 0-0 0-2 0-1 0-0 0-0 0-0	3-4 10-11 0-0 0-0 0-0 0-0 0-0 0-0 3-4 1-1 1-2 0-0 0-0 18-22	1 3 5 1 0 0 0 0 4 1 0 0 1 1 1 7 me: 2 me:	1 7 3 5 2 1 3 0 3 4 2 0 0 1 32 2.7-67 8-21	2 10 8 6 2 1 3 0 7 5 2 0 1 2 49 2 49 2 49 2	3 13 2 24 3 10 2 9 2 6 4 0 4 2 1 1 3 3 5 1 1 5 1 1 1 0 0 0 0 0	1 3 0 2 2 0 1 0 0 1 1 0 0	1 0 2 2 0 0 0 0 0 2 1 1 1 0	0 0 0 2 0 0 2 0 1 0 0 0	0 2 1 0 2 0 0 0 0 0 0	15 27 21 28 28 28 11 24 11 11 11 11 11 4 200
23 25 02 11 15 01 03 05 14 21 22 30 33 F	ADÉKOYA, Jubril PETERS, Ales WALKER, Tevonn PETERS, Ales WALKER, Tevonn BRADFORD, Micah JOSEPH, Max KARYS, Jason SOROLLA, Jaume SMITS, Derrik KARYS, Jason SOROLLA, Jaume Todals LEVINGSTON SMON, C. KISER, John Team Todals G% 1st Half: 13-28 46-49 G% 1st Half: 13-28 46-49 G% 1st Half: 14-18 77-89 sits Larry Sciente, Kyle Smith,	f g g g g g g g g g g g g g g g g g g g	5-7 6-11 5-13 4-9 2-7 0-3 1-5 1-1 1-4 2-5 1-1 0-0 0-1 27-67 nd half: 1 nd half: 1 nd half: 1	0-1 2-2 0-3 1-4 2-5 0-1 0-1 1-1 0-0 0-2 0-1 0-0 0-0 0-0	3-4 10-11 0-0 0-0 0-0 0-0 0-0 0-0 3-4 1-1 1-2 0-0 0-0 18-22	1 3 5 1 0 0 0 0 4 1 0 0 1 1 1 7 me: 2 me:	1 7 3 5 2 1 3 0 3 4 2 0 0 1 32 2.7-67 8-21	2 10 8 6 2 1 3 0 7 5 2 0 1 2 49 2 49 2 49 2	3 13 2 24 3 10 2 9 2 6 4 0 4 2 1 1 3 3 5 1 1 5 1 1 1 0 0 0 0 0	1 3 0 2 2 0 1 0 0 1 1 0 0	1 0 2 2 0 0 0 0 0 2 1 1 1 0	0 0 0 2 0 0 2 0 1 0 0 0	0 2 1 0 2 0 0 0 0 0 0	15 27 21 28 28 28 11 24 11 11 11 11 11 4 200
23 25 02 11 15 01 03 05 14 21 22 30 33 F	ADEKOYA, Jubril PETERS, Alex WALKER, Tevonn WALKER, Tevonn BRAGE/ROY, Medh MINIS, Lexus BRAGE/ROY, Medh KARYS, Jason SOROLLA, Jaume SMITS, Derrik DAVIDSON, Nick LEVINGSTON SIMON, C. KESER, John Totals Totals C9% 1st Helt: 15-28 46.49 C9% 1st Helt: 14-18 75-75 K 1st Helt	f g g g g g g g g g g g g g g g g g g g	5-7 6-11 5-13 4-9 2-7 0-3 1-5 1-1 1-4 2-5 1-1 0-0 0-1 27-67 nd half: 1 nd half: 1 nd half: 1	0-1 2-2 0-3 1-4 2-5 0-1 0-1 1-1 0-0 0-2 0-1 0-0 0-0 0-0	3-4 10-11 0-0 0-0 0-0 0-0 0-0 0-0 3-4 1-1 1-2 0-0 0-0 18-22	1 3 5 1 0 0 0 0 4 1 0 0 1 1 1 7 me: 2 me:	1 7 3 5 2 1 3 0 3 4 2 0 0 1 32 2.7-67 8-21	2 10 8 6 2 1 3 0 7 5 2 0 1 2 49 2 49 2 49 2	3 13 2 24 3 10 2 9 2 6 4 0 4 2 1 1 3 3 5 1 1 5 1 1 1 0 0 0 0 0	1 3 0 2 2 0 1 0 0 1 1 0 0	1 0 2 2 0 0 0 0 0 2 1 1 1 0	0 0 0 2 0 0 2 0 1 0 0 0	0 2 1 0 2 0 0 0 0 0 0	15 27 21 28 28 28 11 24 11 11 11 11 11 4 200
23 225 002 111 15 001 003 005 14 221 222 330 333 F 3F If	ADÉKOYA, Jubril PETERS, Ales WALKER, Tevonn PETERS, Ales WALKER, Tevonn BRADFORD, Micah JOSEPH, Max KARYS, Jason SOROLLA, Jaume SMITS, Derrik KARYS, Jason SOROLLA, Jaume Todals LEVINGSTON SMON, C. KISER, John Team Todals G% 1st Half: 13-28 46-49 G% 1st Half: 13-28 46-49 G% 1st Half: 14-18 77-89 sits Larry Sciente, Kyle Smith,	f g g g g g g g g g g g g g g g g g g g	5-7 6-11 5-13 4-9 2-7 0-3 1-5 1-1 1-4 2-5 1-1 0-0 0-1 27-67 nd half: 1 nd half: 1 nd half: 1	0-1 2-2 0-3 1-4 2-5 0-1 0-1 1-1 0-0 0-2 0-1 0-0 0-0 0-0	3-4 10-11 0-0 0-0 0-0 0-0 0-0 0-0 3-4 1-1 1-2 0-0 0-0 18-22	1 3 5 1 0 0 0 0 4 1 0 0 1 1 1 7 me: 2 me:	1 7 3 5 2 1 3 0 3 4 2 0 0 1 32 2.7-67 8-21	2 10 8 6 2 1 3 0 7 5 2 0 1 2 49 2 49 2 49 2	3 13 2 24 3 10 2 9 2 6 4 0 4 2 1 1 3 3 5 1 1 5 1 1 1 0 0 0 0 0	1 3 0 2 2 0 1 0 0 1 1 0 0	1 0 2 2 0 0 0 0 0 2 1 1 1 0	0 0 0 2 0 0 2 0 1 0 0 0	0 2 1 0 2 0 0 0 0 0 0	15 27 21 28 28 28 11 24 11 11 11 11 11 4 200
23 25 02 11 15 01 03 005 14 21 22 30 33 38 F G Fech Atten	ADÉKOYA, Jubril PETERS, Alea WALKER, Tevonn WALKER, Tevonn WALKER, Tevonn BRADFORD, Micah JOSEPH, Max KARYS, Jason KARYS, Jason KARYS, Jason WALLAMAN KARYS, Jason KARYS, Jason KARYS, Jason TOSEPH, Max LEVINGSTON SIMON, C. KISER, John TOGIIS TOGIIS TOGIIS TORIS TORI	f g g g g g g g g g g g g g g g g g g g	5-7 6-11 5-13 4-9 2-7 0-3 1-5 1-1 1-4 2-5 0-1 1-4 27-67 ad half: 1 d half: 1 d half: 1	0-1 2-2 0-3 1-4 2-5 0-1 0-1 1-1 0-0 0-2 0-1 0-0 0-0 0-0	3-4 10-11 0-0 0-0 0-0 0-0 0-0 0-0 3-4 1-1 1-2 0-0 0-0 18-22	1 3 5 1 0 0 0 0 4 1 0 0 1 1 1 7 me: 2 me:	1 7 3 5 2 1 3 0 3 4 2 0 0 1 32 2.7-67 8-21	2 10 8 6 2 1 1 3 0 7 7 5 2 2 0 1 2 2 49 2 49 2 8 8 8 8 8 8 8 8 8 8 8 8 8 8 8 8 8 8	3 13 2 24 3 10 2 26 4 02 4 22 1 3 3 5 1 5 1 1 1 1 1 1 1 00 0 0 0 0 0 0	1 3 0 2 2 0 1 0 0 1 1 0 0	1 0 2 2 0 0 0 0 0 2 1 1 1 0	0 0 0 2 0 0 2 0 1 0 0 0	0 2 1 1 0 2 0 0 0 0 0 0 0 0	15 27 21 28 28 28 11 24 11 11 11 11 11 4 200
23 25 02 11 15 01 03 005 14 21 22 30 33 3F Fech Atten Exhib	ADEKOYA, Jubril PEPETRS, Alex PEPETRS, Alex PEPETRS, Alex PEPETRS, Alex Perent WALKER, Tevoron WALKER, Tevoron WALKER, Tevoron WALKER, Tevoron WALKER, Tevoron WALKER, Tevoron WALKER, Alex Perent WALKER, 1248 46,475 ft. In Italia 1-28 46,475 f	f g g g g g g g g g g g g g g g g g g g	5-7 6-11 5-13 4-9 2-7 0-3 1-5 1-1 1-4 2-5 0-1 0-0 0-1 27-67 ad half: 1 ad half: 1 ad half: 1	0-1 2-2 0-3 1-4 2-5 0-1 1-1 0-0 0-2 0-1 0-0 0-0 0-0 6-21 4-39 35.1 1-2 8.3 4-4 100.0	3-4 10-11 0-0 0-0 0-0 0-0 0-0 0-0 3-4 1-1 1-2 0-0 0-0 18-22	1 3 5 1 0 0 0 0 4 1 0 0 1 1 1 7 me: 2 me:	1 7 3 5 2 1 3 0 3 4 2 0 0 1 32 2.7-67 8-21	2 10 8 6 2 1 1 3 0 7 7 5 2 0 1 1 2 2 49 2 49 2 40.8 81.8 81.8	3 13 2 24 3 10 2 9 2 6 4 0 4 2 2 11 3 3 5 11 1 5 10 0 0 0 0 0 0	1 3 3 0 0 2 2 2 0 0 1 1 0 0 0 1 1 1 1 1 1 1 1	1 0 2 2 2 0 0 0 0 0 2 1 1 1 0 0	0 0 0 0 2 0 0 0 2 0 0 0 0 0 0 0 0 0 0 0	0 2 2 1 0 0 0 0 0 0 0 0 0 0 0 0 0 0 0 0	155 27 21 28 28 11 26 11 17 17 17 17 17 17 17 17 17 17 17 17
23 25 002 111 15 001 003 005 14 21 22 23 30 33 F F F C C C C C C C C C C C C C C C	ADEKOYA, Jubril PEPETRS, Alex PEPETRS, Alex PEPETRS, Alex PEPETRS, Alex Perent WALKER, Tevoron WALKER, Tevoron WALKER, Tevoron WALKER, Tevoron WALKER, Tevoron WALKER, Tevoron WALKER, Alex Perent WALKER, 1248 46,475 ft. In Italia 1-28 46,475 f	f g g g g g g g g g g g g g g g g g g g	5-7 6-11 5-13 4-9 2-7 0-3 1-5 1-1 1-4 2-5 0-1 0-0 0-1 27-67 ad half: 1 ad half: 1 botson None.	0-1 2-2 0-3 1-4 2-5 0-1 0-1 1-1 1-0-0 0-2 0-1 0-0 0-0 0-1 0-1 0-0 0-1 0-1 0-1 0-1	3-4 10-11 0-0 0-0 0-0 0-0 0-0 0-0 3-4 1-1 1-2 0-0 0-0 18-22	1 3 5 5 1 0 0 0 0 0 4 1 1 0 0 1 1 1 1 1 7 me: 2 me: 1	1 7 3 5 2 1 3 0 0 3 4 2 0 0 1 1 32 17-67 8-21 8-22 Points	2 10 8 6 2 1 3 0 7 5 2 0 0 1 2 49 2 49 2 49 2 8.8.6 81.8	3 13 22 24 3 10 2 2 9 6 4 0 2 2 9 6 4 0 0 0 0 0 0 0 0 0 0 0 0 0 0 0 0 0 0	1 3 3 0 0 2 2 2 0 0 1 1 0 0 0 1 1 1 1 1 1 1 1	1 0 2 2 2 0 0 0 0 0 0 2 1 1 1 0 0 9	0 0 0 0 2 0 0 0 2 0 0 0 0 0 0 0 0 0 0 0	0 2 2 1 0 0 0 0 0 0 0 0 0 0 0 0 0 0 0 0	155 27 21 28 28 11 26 11 17 17 17 17 17 17 17 17 17 17 17 17
23 25 002 111 15 001 003 005 14 21 22 23 30 33 F F F C C C C C C C C C C C C C C C	ADEKOYA, Jubril PEFERS, Alex PE	f g g g g g g g g g g g g g g g g g g g	5-7 6-11 5-13 4-9 2-7 0-3 1-5 1-1 1-4 2-5 0-1 0-0 0-1 27-67 ad half: 1 ad half: 1 ad half: 1	0-1 2-2 0-3 1-4 2-5 0-1 0-1 1-1 0-0 0-2 0-1 0-0 6-21 4-39 35: -12 8: 4-4 100:  ottal	3-4 10-11 0-0 0-0 0-0 0-0 0-0 0-0 3-4 1-1 1-2 0-0 0-0 18-22	1 3 5 5 1 0 0 0 0 0 4 1 1 0 0 1 1 1 1 1 7 me: 2 me: 1	1 7 3 5 2 1 3 0 0 3 4 4 2 0 0 1 1 3 2 17-67 6-21 8-22	2 10 8 6 2 1 3 0 7 5 2 0 0 1 2 49 2 49 2 49 2 8.8.6 81.8	3 13 2 24 3 10 2 2 2 6 4 4 2 2 1 1 3 3 5 5 1 1 1 1 1 1 1 1 1 1 1 1 1 1 1 1 1 1	1 3 3 0 0 2 2 2 0 0 1 1 0 0 0 1 1 1 1 1 1 1 1	1 0 2 2 2 0 0 0 0 0 2 2 1 1 1 0 0 0 9 9	0 0 0 0 2 0 0 0 0 0 0 0 0 0 0 0 0 0 0 0	0 2 1 1 0 2 2 0 0 0 0 0 0 0 0 0 0 0 0 0	15 27 21 28 28 11 24 1 1 17 17 17 6 1 4 200 1 1 1 1 1 1 1 1 1 1 1 1 1 1 1 1 1 1
23 25 32 11 15 33 35 14 21 22 22 23 37 F I Offici withen ixhib	ADEKOYA, Jubril PEFERS, Alex PE	f g g g g g g g g g g g g g g g g g g g	5-7 6-11 5-13 4-9 2-7 0-3 1-5 1-1 1-4 2-5 0-1 0-0 0-1 27-67 ad half: 1 ad half: 1 ad half: 1	0-1 2-2 0-3 1-4 2-5 0-1 0-1 1-1 0-0 0-2 0-1 0-0 6-21 4-39 35: -12 8: 4-4 100:  ottal	3-4 10-11 0-0 0-0 0-0 0-0 0-0 0-0 3-4 1-1 1-2 0-0 0-0 18-22	1 3 5 5 1 0 0 0 0 0 4 1 1 0 0 1 1 1 1 1 7 me: 2 me: 1	1 7 3 5 2 1 3 0 0 3 4 2 0 0 1 1 32 17-67 8-21 8-22 Points	2 10 8 6 2 1 3 0 7 5 2 0 0 1 2 49 2 49 2 49 2 8.8.6 81.8	3 13 2 24 3 10 2 2 26 6 4 2 2 6 6 78 7 8 7 8 7 8 7 8 7 8 7 8 7 8 7 8 7 8	1 3 0 0 2 2 2 0 0 1 1 0 0 0 1 1 1 1 1 1 1 1	1 0 0 2 2 0 0 0 0 0 0 2 1 1 0 0 0 9 9 2nd Chanco 11 14	0 0 0 0 2 0 0 0 0 0 0 0 0 0 0 0 0 0 0 0	0 2 1 1 0 2 2 0 0 0 0 0 0 0 0 0 0 0 0 0	155 27 21 28 28 28 11 24 17 17 17 17 17 17 17 17 17 17 17 17 17

# Game #1 Friday, Nov. 11, 2016 Valpo 79, Southern Utah 65

Official Basketball Box Score — Game Totals — Final Statistics Southern Utah vs Valparaiso 11/11/16 7:02 p.m. at Valparaiso, Ind. (ARC)

Southern Utah 65 • 0-1

201	itnem Utan 65 • 0-1														
			Total	3-Ptr		Rel	oound	ls							
au	Player		FG-FGA	FG-FGA	FT-FTA	Off	Def	Tot	PF	TP	Α	то	Blk	Stl	Min
22	Madunic,Ivan		5-8	3-5	0-2	2	4	6	3	13	0	- 0	2	- 1	28
34	Musoko,Christian		1-4	0-0	0-0	2	3	5	5	2	0	1	0	1	17
00	Onwuasor, Randy		11-22	4-6	9-13	2	3	5	2	35	5	6	0	- 1	40
13	Parsons,Race		1-9	1-6	4-4	2	2	4	4	7	0	1	0	0	35
14	McGee,James		2-8	2-7	2-2	- 0	5	5	4	8	2	2	0	- 1	25
03	Day, Decardo		0-1	0-1	0-2	0	0	0	2	0	0	1	0	0	9
05	Marshall, John		0-1	0-0	0-1	0	0	- 0	0	- 0	0	0	0	- 0	11
10	Calloway, Jacob		0-2	0-2	0-0	2	1	3	3	0	1	1	1	0	9
11	Joyce,Will		0-0	0-0	0-0	- 1	1	2	2	- 0	0	2	0	- 1	13
35	Holker,Brayden		0.0	0-0	0-0	- 0	1	1	4	0	0	1	0	0	13
	Team					- 1	2	3							
	Totals		20-55	10-27	15-24	12	22	34	29	65	8	15	3	5	200
		2.0%		2-30 40.			0-55		6.4%						Deadball
		7.5% 9.2%					10-27 15-24		7.0% 2.5%					I	Rebound 2
	FT % 1st Half: 9-13 65													1	
			2nd half: 6	-11 54		ime: 1	15-24	6						1	
Val	FT % 1st Half: 9-13 65 paraiso 79 • 1-0		2nd half: 6	3-Ptr	5% Gs	me: 1	15-24 sound	s .	2.5%						2
Val	FT % 1st Half: 9-13 69  paraiso 79 • 1-0  Player		2nd half: ( Total FG-FGA	3-Ptr FG-FGA	5% Ga	Rel	15-24 oound Def	s Tot	2.5% PF	TP	A	то	Blk	Stl	2 Min
Val	FT % 1st Half: 9-13 65  paraiso 79 • 1-0  Player  ADEKOYA, Jubril	9.2%	Total FG-FGA	3-Ptr FG-FGA	5% Ga FT-FTA 4-5	Rel Off	i5-24 bound Def	ls Tot	2.5% PF 3	6	0	3	1	Stl 0	Min 34
Val	FT% 1st Half: 9-13 65  paraiso 79 • 1-0  Player  ADEKOYA, Jubril  PETERS, Alec	9.2%	Total FG-FGA : 1-8 : 5-14	3-Ptr FG-FGA 0-1 0-4	FT-FTA 4-5 13-14	Rel Off 3	Def 6	s Tot	2.5% PF 3 1	6 23	0	3	1 0	Stl 0	Min 34 37
Val	FT% 1st Half: 9-13 65  paraiso 79 • 1-0  Player  ADEKOYA, Jubril  PETERS, Alec  WALKER, Tevonn	9.2%	Total FG-FGA : 1-8 : 5-14 : 1-3	3-Ptr FG-FGA 0-1 0-4 0-2	FT-FTA 4-5 13-14 3-4	Rel Off 3 2	Def 6 6 2	s Tot 9	2.5% PF 3 1	6 23 5	0 3 0	3 3 1	0 0	Stl 0 1 2	Min 34 37 20
Wal 23 25 (02	FT% 1st Half 9-13 66  paraiso 79 • 1-0  Player  ADEKOYA, Jubril  PETERS, Alee  WALKER, Tevonn  HAMMINK, Shane	9.2%	Total FG-FGA : 1-8 : 5-14 : 1-3 : 6-11	3-Ptr FG-FGA 0-1 0-4 0-2 0-2	FT-FTA 4-5 13-14 3-4 3-4	Rel Off 3 2 3 2	00und Def 6 6 2 4	S Tot 9 8 5 6	2.5% PF 3 1 1	6 23 5 15	0 3 0 5	3 1 2	1 0 0	Stl 0 1 2 2 2	Min 34 37 20 31
Val 23 25 02 11	FT% 1st Half 9-13 66 paraiso 79 • 1-0  Player  ADEKOYA, Jubril  PETERS, Alee  WALKER, Tevonn  HAMMINK, Shane  WILLIAMS, Lexus	9.2%	Total FG-FGA 1-8 5-14 1-3 6-11 2-4	3-Ptr FG-FGA 0-1 0-4 0-2 0-2 2-3	FT-FTA 4-5 13-14 3-4 3-4 2-2	Reb Off 3 2 3 2	00und Def 6 6 2 4	8 Tot 9 8 5 6 0	2.5% PF 3 1 1 4 2	6 23 5 15 8	0 3 0 5	3 1 2 0	1 0 0 1	Stl 0 1 2 2 2 0	Min 34 37 20 31 26
Val 23 25 02 11	PI% 1st Half 9-13 66  paraiso 79 • 1-0  Player  ADEKOYA, Jubril  PETTERS, Alee  WALKER, Tevonn  HAMMINK, Shane  WILLIAMS, Lexus  BRADFORD, Micah	9.2%	Total FG-FGA 1-8 5-14 1-3 6-11 2-4 3-9	3-Ptr FG-FGA 0-1 0-4 0-2 0-2 2-3 1-4	FT-FTA 4-5 13-14 3-4 3-4 2-2 0-0	Rel Off 3 2 3 2 0	15-24 Def 6 6 2 4 0	8 5 6 0 1	2.5% PF 3 1 1 4 2	6 23 5 15 8 7	0 3 0 5 1	3 1 2 0	1 0 0 1 0	Stl 0 1 2 2 0 1 1	Min 34 37 20 31 26 14
Wall 23 25 02 11 15	FT% lst Half 9-13 66  Player  ADEKOYA, Jubril  PETERS, Alec  WALKER, Tevonn  HAMMINK, Shane  WILLIAMS, Lexus  BRADFORD, Micah  JOSEPH, Max	9.2%	Total FG-FGA : 1-8 : 5-14 : 1-3 : 6-11 : 2-4 : 3-9 : 3-7	3-Ptr FG-FGA 0-1 0-4 0-2 0-2 2-3 1-4 1-2	FT-FTA 4-5 13-14 3-4 3-4 2-2 0-0 6-6	Rel Off 3 2 3 2 0 0	5-24 bound Def 6 6 2 4 0	Tot 9 8 5 6 0 1 6	2.5% PF 3 1 1 4 2 2 4	6 23 5 15 8 7	0 3 0 5 1 0	3 3 1 2 0 1 0	1 0 0 1 0 0	Stl 0 1 2 2 0 1 1 2	Min 34 37 20 31 26 14 26
	PT% Int Half 9-13 60  Player  ADEKOYA, Jubril  PETERS, Alee  WALKER, Tevonn  HAMMINK, Shane  WILLIAMS, Lewis  BRADFORD, Micah  JOSEPH, Max  SOROLLA, Jaume	9.2%	Total FG-FGA 1-8 5-14 1-3 6-11 2-4 3-9 3-7 0-0	3-Ptr FG-FGA 0-1 0-4 0-2 0-2 2-3 1-4 1-2 0-0	FT-FTA 4-5 13-14 3-4 3-4 2-2 0-0 6-6 2-2	Rel Off 3 2 3 2 0 0	00 Def 6 6 2 4 0 1 5 2	66 S S S S S S S S S S S S S S S S S S S	25% PF 3 1 1 4 2 2 4 4	6 23 5 15 8 7 13	0 3 0 5 1 0 0	3 3 1 2 0 1 0 0	1 0 0 1 0 0 0	Stl 0 1 2 2 0 1 2 0 0	Min 34 37 20 31 26 14 26 8
Val 23 25 02 11 15 01 03	PT% Int Half 9-13 66  Player  ADEKOYA, Jubril PETERS, Alee WILLIAMS, Lexus BRADFORD, Michal JOSEPH, Max MINE, Shane MINE, Shane MINE, Shane MINE, Shane MINE, Shane MINE, Derrik	9.2%	Total FG-FGA : 1-8 : 5-14 : 1-3 : 6-11 : 2-4 : 3-9 : 3-7	3-Ptr FG-FGA 0-1 0-4 0-2 0-2 2-3 1-4 1-2	FT-FTA 4-5 13-14 3-4 3-4 2-2 0-0 6-6	Rel Off 3 2 3 2 0 0 1 1	000und Def 6 6 2 4 0 1 5 2	6 ks Tot 9 8 5 6 0 1 6 3 1	2.5% PF 3 1 1 4 2 2 4	6 23 5 15 8 7	0 3 0 5 1 0	3 3 1 2 0 1 0	1 0 0 1 0 0	Stl 0 1 2 2 0 1 1 2	Min 34 37 20 31 26 14 26
Val 23 25 02 11 15 01 03	PT% Int Half 9-13 60  Player  ADEKOYA, Jubril  PETFERS, Alec  WALKER, Tevonn  HAMMINK, Shane  WILLIAMS, Lesus  BRADFORD, Micah  JOSEPH, Max  SOROLLA, Jaume  SMITS, Derrik  Team	9.2%	Total   FG-FGA   FG-F	3-Ptr FG-FGA 0-1 0-4 0-2 0-2 2-3 1-4 1-2 0-0 0-0	FT-FTA 4-5 13-14 3-4 3-4 2-2 0-0 6-6 2-2 0-0	Reh Off 3 2 3 2 0 1 1 0 3	000und 000und 000und 000und 000und 000und 000und 000und 000und 000und 000und 000und 000und 000und 000und 000und 000und 000und 000und 000und 000und 000und 000und 000und 000und 000und 000und 000und 000und 000und 000und 000und 000und 000und 000und 000und 000und 000und 000und 000und 000und 000und 000und 000und 000und 000und 000und 000und 000und 000und 000und 000und 000und 000und 000und 000und 000und 000und 000und 000und 000und 000und 000und 000und 000und 000und 000und 000und 000und 000und 000und 000und 000und 000und 000und 000und 000und 000und 000und 000und 000und 000und 000und 000und 000und 000und 000und 000und 000und 000und 000und 000und 000und 000und 000und 000und 000und 000und 000und 000und 000und 000und 000und 000und 000und 000und 000und 000und 000und 000und 000und 000und 000und 000und 000und 000und 000und 000und 000und 000und 000und 000und 000und 000und 000und 000und 000und 000und 000und 000und 000und 000und 000und 000und 000und 000und 000und 000und 000und 000und 000und 000und 000und 000und 000und 000und 000und 000und 000und 000und 000und 000und 000und 000und 000und 000und 000und 000und 000und 000und 000und 000und 000und 000und 000und 000und 000und 000und 000und 000und 000und 000und 000und 000und 000und 000und 000und 000und 000und 000und 000und 000und 000und 000und 000und 000und 000und 000und 000und 000und 000und 000und 000und 000und 000und 000und 000und 000und 000und 000und 000und 000und 000und 000und 000und 000und 000und 000und 000und 000und 000und 000und 000und 000und 000und 000und 000und 000und 000und 000und 000und 000und 000und 000und 000und 000und 000und 000und 000und 000und 000und 000und 000und 000und 000und 000und 000und 000und 000und 000und 000und 000und 000und 000und 000und 000und 000und 000und 000und 000und 000und 000und 000und 000und 000und 000und 000und 000und 000und 000und 000und 000und 000und 000und 000und 000und 000und 000und 000und 000und 000und 000und 000und 000und 000und 000und 000und 000und 000und 000und 000und 000und 000und 000und 000und 000und 000und 000und 000und 000und 000und 000und 00	5 6 0 1 6 3 1 6	PF 3 1 1 4 2 2 4 4 2 2	6 23 5 15 8 7 13 2 0	0 3 0 5 1 0 0 0	3 3 1 2 0 1 0 0	1 0 0 1 0 0 0 1 1	Stil 0 1 2 2 0 1 1 2 0 0 0 0	Min 34 37 20 31 26 14 26 8 4
Val 23 25 02 11 15 01 03	PT% Int Half 9-13 66  Player  ADEKOYA, Jubril PETERS, Alee WILLIAMS, Lexus BRADFORD, Michal JOSEPH, Max MINE, Shane MINE, Shane MINE, Shane MINE, Shane MINE, Shane MINE, Derrik	9.2%	Total FG-FGA 1-8 5-14 1-3 6-11 2-4 3-9 3-7 0-0	3-Ptr FG-FGA 0-1 0-4 0-2 0-2 2-3 1-4 1-2 0-0	FT-FTA 4-5 13-14 3-4 3-4 2-2 0-0 6-6 2-2	Rel Off 3 2 3 2 0 0 1 1	000und Def 6 6 2 4 0 1 5 2	6 ks Tot 9 8 5 6 0 1 6 3 1	25% PF 3 1 1 4 2 2 4 4	6 23 5 15 8 7 13	0 3 0 5 1 0 0	3 3 1 2 0 1 0 0	1 0 0 1 0 0 0	Stl 0 1 2 2 0 1 2 0 0	Min 34 37 20 31 26 14 26 8
Wall  88 23 25 60 11 15 60 60 60	FT% tot half 9-13 60 paraiso 79 •1-0  Player  ADEKOYA, Jubril  PETERS, Alec  WALKER, Tevonn  HAMMINK, Shane  WILLIAMS, Lexus  BRADFORD, Micah  JOSEPH, Max  SOROLIA, Jaume  SMITS, Derrik  Team  Totals	9.2%	Total FG-FGA 1-8 5-14 1-3 6-11 2-4 3-9 3-7 0-0 0-1 21-57	3-Ptr FG-FGA 0-1 0-4 0-2 0-2 2-3 1-4 1-2 0-0 0-0	FT-FTA 4-5 13-14 3-4 2-2 0-0 6-6 2-2 0-0 33-37	Red Off 3 2 3 2 0 0 1 1 0 3 15	000und 000und 000und 000und 000und 000und 000und 000und 000und 000und 000und 000und 000und 000und 000und 000und 000und 000und 000und 000und 000und 000und 000und 000und 000und 000und 000und 000und 000und 000und 000und 000und 000und 000und 000und 000und 000und 000und 000und 000und 000und 000und 000und 000und 000und 000und 000und 000und 000und 000und 000und 000und 000und 000und 000und 000und 000und 000und 000und 000und 000und 000und 000und 000und 000und 000und 000und 000und 000und 000und 000und 000und 000und 000und 000und 000und 000und 000und 000und 000und 000und 000und 000und 000und 000und 000und 000und 000und 000und 000und 000und 000und 000und 000und 000und 000und 000und 000und 000und 000und 000und 000und 000und 000und 000und 000und 000und 000und 000und 000und 000und 000und 000und 000und 000und 000und 000und 000und 000und 000und 000und 000und 000und 000und 000und 000und 000und 000und 000und 000und 000und 000und 000und 000und 000und 000und 000und 000und 000und 000und 000und 000und 000und 000und 000und 000und 000und 000und 000und 000und 000und 000und 000und 000und 000und 000und 000und 000und 000und 000und 000und 000und 000und 000und 000und 000und 000und 000und 000und 000und 000und 000und 000und 000und 000und 000und 000und 000und 000und 000und 000und 000und 000und 000und 000und 000und 000und 000und 000und 000und 000und 000und 000und 000und 000und 000und 000und 000und 000und 000und 000und 000und 000und 000und 000und 000und 000und 000und 000und 000und 000und 000und 000und 000und 000und 000und 000und 000und 000und 000und 000und 000und 000und 000und 000und 000und 000und 000und 000und 000und 000und 000und 000und 000und 000und 000und 000und 000und 000und 000und 000und 000und 000und 000und 000und 000und 000und 000und 000und 000und 000und 000und 000und 000und 000und 000und 000und 000und 000und 000und 000und 000und 000und 000und 000und 000und 000und 000und 000und 000und 000und 000und 000und 000und 000und 000und 000und 000und 000und 000und 000und 000und 000und 000und 000und 000und 000und 000und 000und 000und 000und 000und 00	6 8 8 5 6 0 1 6 3 1 6 45	PF 3 1 1 4 2 2 4 4 2 2	6 23 5 15 8 7 13 2 0	0 3 0 5 1 0 0 0	3 3 1 2 0 1 0 0	1 0 0 1 0 0 0 1 1	Stl 0 1 2 2 0 0 1 1 2 0 0 0 8	Min 34 37 20 31 26 14 26 8 4
Val 23 25 02 11 15 01 03 14 21	PT% to Half 9-13 0/ Player  Player  ADEKOYA, Jubul  PPETRES, Alec  WALKER, Tevoran  HAMMINK, Shane  WHLLIAMS, Lexus  SOROLLA, Jaume  SMITS, Derek  Totals  Totals  G% 5to Half 11-32 3/  G% 5to Half 13-13 3/  G% 5to Half 13-13 3/  Totals	9.2%	Total FG-FGA 1-8 5-14 1-3 6-11 2-4 3-9 3-7 0-0 0-1 21-57 2ad half: 10 2-4 half: 10	3-Ptr FG-FGA 0-1 0-4 0-2 2-3 1-4 1-2 0-0 0-0	FT-FTA 4-5 13-14 3-4 2-2 0-0 6-6 2-2 0-0 33-37 0% G <sub>2</sub> % G <sub>3</sub> % G <sub>3</sub> %	Red Off 3 2 3 3 2 0 0 1 1 1 0 3 3 15 enter:	00 per 6 6 6 2 4 0 1 5 2 1 3 3 30	6 ks Tot 9 8 5 6 0 1 1 6 45 3 1 6 45	PF 3 1 1 4 2 2 4 4 2 23	6 23 5 15 8 7 13 2 0	0 3 0 5 1 0 0 0	3 3 1 2 0 1 0 0	1 0 0 1 0 0 0 1 1	Stl 0 1 2 2 0 0 1 1 2 0 0 0 8	Min 34 37 20 31 26 14 26 8 4

Score by periods	1st	2nd	Total
Southern Utah	28	37	65
Valnaraiso	40	30	79

# Game #3 Monday, Nov. 14, 2016 Valpo 78, Coppin State 58

Official Basketball Box Score — Game Totals -- Final Statistics Coppin State vs Valparaiso 11/14/16 7:02 p.m. at Valparaiso, Ind. (ARC)

Valnaraieo 78 • 3-0

			Total	3-Ptr		Rei	boune	ls							
**	Player		FG-FGA	FG-FGA	FT-FTA	Off	Def	Tot	PF	TP	A	TO	Blk	Stl	Mir
15	SIMPSON,Blake	f	0-3	0-0	0-0	1	2	3	4	0	- 1	1	0	0	1
25	HARRIS,Terry	f	6-16	0-2	3-3	1	6	7	2	15	0	0	0	0	25
03	TREADWELL, Josh	5	3-9	2-5	3-3	-0	2	2	2	11	0	2	0	- 0	25
22	SHIVERS,Keith	E	0-4	0-3	1-2	- 0	2	2	2	- 1	2	5	0	0	2
23	GRIPPER,Joseph	5	1-7	0-1	8-10	2	2	4	2	10	4	3	0	- 0	20
02	DAVENPORT,Juwan		1-1	0-0	2-4	3	- 4	7	0	4	1	1	0	1	1
04	THOMAS,Tre'		0-1	0-0	0-0	1	0	1	0	- 0	0	1	0	- 0	
11	HICKS,Izais		0-1	0-0	0-0	- 0	1	1	3	0	0	0	1	1	1-
13	CLAYTON,Dejuan		2-7	0-4	2-2	1	2	3	2	6	- 1	2	0	- 0	2
21	BROWNLEE,Lucian		4-6	1-3	0-0	0	0	0	0	9	0	0	0	0	13
35	MURINDA,Mufaro		0-2	0-2	2-2	0	3	3	3	2	0	0	0	0	
	Team					1	3	4							
	Totals		17-57	3-20	21-26	10	27	37	20	58	9	15	1	2	200
	FG % 1st Half: 7-26 26.9%	2	nd half: 10	)-31 32.	3% Ga	ime:	17-57	- 2	29.8%						Deadb
	3FG % 1st Half: 1-10 10.0%						3-20		5.0%					- 1	lebour
	ETT 90, 1 or Halfe 12 15 90 790	2	of half 9	11 72	7% C		21.26		349 01						- 3

			Total	3-Ptr		Ro	boun	ds							
***	Player		FG-FGA	FG-FGA	FT-FTA	Off	Def	Tot	PF	TP	A	то	Blk	Stl	Min
23	ADEKOYA, Jubril	f	2-4	0-1	0-1	1	3	4	2	- 4	2	2	0	1	27
25	PETERS, Alec	f	7-20	1-6	5-5	1	7	8	3	20	2	1	1	0	32
03	JOSEPH, Max	E	6-7	1-2	2-2	2	2	4	2	15	0	2	1	- 0	35
11	HAMMINK, Shane	E	8-11	1-3	6-7	2	5	7	4	23	2	3	0	1	34
15	WILLIAMS, Lexus	E	0-2	0-1	0-0	- 0	2	2	2	- 0	1	1	0	1	18
01	BRADFORD, Micah		3-9	2-7	4-4	- 0	5	5	2	12	2	2	0	0	18
05	KARYS, Jason		0-0	0-0	0-0	- 0	0	0	0	- 0	1	1	0	- 0	1
14	SOROLLA, Jaume		1-2	0-0	0-0	1	0	1	0	2	1	0	1	0	- 8
21	SMITS, Derrik		0-1	0-1	0-2	- 0	2	2	3	- 0	1	1	1	- 0	12
22	DAVIDSON, Nick		1-4	0-2	0-0	- 0	0	0	0	2	0	0	0	0	11
30	LEVINGSTON SIMON, C.		0-1	0-0	0-0	- 0	0	0	1	- 0	0	0	0	- 0	1
33	KISER, John		0-1	0-1	0-0	1	1	2	0	0	0	0	0	0	3
	Team					2	- 4	6							
	Totals		28-62	5-24	17-21	10	31	41	19	78	12	13	- 4	3	200
	FG % 1st Half: 15-28 53.6% 3FG % 1st Half: 4-14 28.6%	2	nd half: 1	-34 38. -10 10.	0% Ga	ime:	28-62 5-24		45.2% 20.8%						Deadba

ore by periods	1st	2nd	Total		
onio State	28	30	58	Points	
	42	36	70	COPPIN	
aparaso	92	30	/ 0	VALPO	

Points	In Paint	Off T/O	2nd	Fast	
			Chance	Break	Bench
COPPIN	18	5	6	10	21
VALPO	3.4	11	10	6	16

# Game #4 Thursday, Nov. 17, 2016 #4/4 Oregon 76, Valpo 54

Official Basketball Box Score -- Game Totals -- Final Statistics Valparaiso vs Oregon 11-17-16 6:02 PM at Matthhew Knight Arena, Eugene, Ore.

Valparaiso 54 • 3-1

			Total	3-Ptr		Rel	bounc	ds							
πu	Player		FG-FGA	FG-FGA	FT-FTA	Off	Def	Tot	PF	TP	A	TO	BIk	Stl	Min
23	ADEKOYA, Jubril	f	0-1	0-0	2-2	2	-1	3	5	2	1	2	0	- 1	22
25	PETERS, Alec	f	8-18	2-8	6-6	- 1	2	3	2	24	1	2	0	- 1	37
((2	WALKER, Tevonn	2	4-13	0-3	4-4	4	2	6	3	12	1	2	0	0	34
11	HAMMINK, Shane	2	3-14	0-4	2-2	2	2	- 4	3	8	0	1	0	2	32
15	WILLIAMS, Lexus	2	2-6	1-4	0-0	-1	- 1	2	3	5	1	- 1	0	- 1	24
01	BRADFORD, Micah		1-1	1-1	0-0	0	0	0	0	3	0	0	0	0	6
03	JOSEPH, Max		0-2	0-1	0-0	0	3	3	2	0	1	- 1	- 1	- 1	23
14	SOROLLA, Jaume		0-0	0-0	0-0	0	2	2	2	0	0	1	- 1	0	17
21	SMITS, Derrik		0-1	0-0	0-0	0	2	2	2	0	0	- 1	- 1	0	4
22	DAVIDSON, Nick		0-0	0-0	0-0	0	0	0	0	0	0	0	0	0	1
	Team					2	0	2							
	Totals		18-56	4-21	14-14	12	15	27	22	54	5	11	3	6	200
				-30 23.			18-56	3	32.1%						Deadball
							4-21		19.0%					1	Rebounds 1.2
	FT % 1st Half: 6-6 100	.0% 2	and half: 8	8-8 100.	0% Gs	inte:	14-14	10	00.0%						1,2

Oregon 76 • 2-1

πυ	Player		FG-FGA	FG-FGA	FT-FTA	Off	Def	Tot	PF	TP	A	TO	$\operatorname{Blk}$	Stl	Min
01	Bell, Jordan	f	7-13	1-3	0-0	4	3	7	4	15	1	2	3	- 0	22
25	Boucher, Chris	f	9-12	3-5	4-4	4	5	9	3	25	1	2	3	- 1	31
((2	Benson, Casey	g	1-4	0-2	3-4	- 1	0	- 1	0	5	1	2	0	- 0	27
(6	Dorsey, Tyler	g	2-9	1-4	3-5	- 0	3	3	0	8	3	0	0	- 1	27
31	Ennis, Dylan	g	2-5	1-4	0-0	- 0	4	- 4	3	5	2	0	0	- 0	23
03	Pritchard, Payton		2-5	1-3	4-4	0	2	2	1	9	5	2	0	0	28
10	Noebel, Charlie		0-0	0-0	0-0	- 0	0	0	0	0	0	0	0	- 0	1
11	Smith, Keith		2-2	0-0	0-0	- 0	2	2	2	4	3	1	0	0	15
35	Bigby-Williams, Kave		2-5	0-0	1-2	2	3	5	1	5	0	3	0	- 0	24
41	Sorkin, Roman		0-1	0-0	0-0	- 0	0	0	1	0	0	0	0	0	2
	Team					4	3	7							
Π	Totals		27-56	7-21	15-19	15	25	40	15	76	16	12	6	2	200
	FG % 1st Half: 12-29 41.49 3FG % 1st Half: 5-12 41.79	6 2	and half:		2% Gs		27-56 7-21		8.2% 3.3%						Deadball lebounds

	1st		
Valparaiso	30	24	54
Oregon	37	39	76



# Game #2 **Saturday, Nov. 12, 2016** Valpo 89, Trinity Christian 75

Official Basketball Box Score — Game Totals — Final Statistics Trinity Christian vs Valparaiso 11/12/16 7:02 p.m. at Valparaiso, Ind. (ARC)

			Total	3-Ptr		Re	boun	ds							
MW	Player		FG-FGA	FG-FGA	FT-FTA	Off	Def	Tot	PF	TP	A	TO	Blk	Stl	Min
15	Johnson, Trey		f 2-8	1-2	1-2	1	6	7	3	6	2	- 0	1	2	26
24	Perry, Jordan		f 6-16	1-4	4-5	3	3	6	3	17	0	2	0	1	31
04	Balciunas, Juozas		8-12	3-6	0-0	1	2	3	4	19	2	9	0	2	30
21	Cantu, Christian		g 1-4	1-2	0-0	- 0	2	2	2	3	9	4	0	3	32
22	Jonkman, Caleb		g 0-4	0-3	0-0	- 0	5	5	2	0	- 4	2	0	1	32
20	Hall, Erron		0-0	0.0	1-2	- 0	2	2	0	- 1	0	0	0	- 0	2
23	Birgans, Myles		3-6	1-2	0-0	- 0	1	- 1	4	7	2	4	0	1	13
30	Johnson, Aaron		2-2	2-2	0-0	- 0	1	- 1	2	6	0	0	0	0	9
32	Brinks, Ben		5-6	0.0	1-1	- 0	4	- 4	4	11	0	1	1	- 0	19
35	Austell, Zack		1-2	1-2	0-0	- 0	0	0	- 1	3	0	2	0	- 0	5
45	Haan, Aaron		0-1	0-0	2-2	1	1	2	0	2	0	0	1	- 0	1
	Team					- 0	0	0							
	Totals		28-61	10-23	9-12	- 6	27	33	25	75	19	24	3	10	200
	PG % 1st Half: 18-32	56.3%	2nd half: 1	)-29 34.	5% G:	ime:	28-61		15.9%						Deadhall
	3FG % 1st Half: 6-10	60.0%	2nd half:	-13 30.	8% G:	ime:	10-23		3.5%					1	Rebounds
	FT% 1st Half: 3-3	100.0%	2nd half:	5-9 66.	7% G:	ime:	9-12	-	5.0%						3

			Total	3-Ptr		Re	bouni	ls							
w	Player		FG-FGA	FG-FGA	FT-FTA	Off	Def	Tot	PF	TP	A	TO	Blk	Stl	Min
23	ADEKOYA, Jubril	f	4-8	0-0	5-6	3	3	6	3	13	0	1	2	1	30
25	PETERS, Alec	f	14-29	3-11	5-6	7	8	15	0	36	1	3	2	2	35
13	JOSEPH, Max	g	1-4	1-3	4-6	3	3	6	2	7	- 4	1	0	2	33
11	HAMMINK, Shane	g	8-14	0-4	2-4	3	7	10	3	18	- 4	3	1	2	33
15	WILLIAMS, Lexus		2-6	0-4	2-2	- 0	1	1	3	6	7	5	1	7	33
10	BRADFORD, Micah		0-5	0-4	3-5	- 0	4	4	1	3	2	0	0	0	19
14	SOROLLA, Jaume		1-2	0-0	1-3	1	0	- 1	1	3	0	2	1	0	7
21	SMITS, Derrik		0-0	0-0	0-0	- 0	0	0	1	0	0	0	0	0	5
22	DAVIDSON, Nick		1-2	1-1	0-0	0	1	- 1	1	3	0	0	0	0	- 4
33	KISER, John		0-1	0-0	0-0	- 0	0	0	0	0	1	0	0	0	1
	Team					2	0	2							
	Totals		31-71	5-27	22-32	19	27	46	15	89	19	15	7	14	200

Officials: Donnie Eppley, Brian O'Connell, Ron Tyburski Fechnical fouls: Trinity Christian-None. Valpaniso-None.

Score by periods	1st	2nd	Total
Trinity Christian	45	30	75
Valeuraiso	36	53	89

Score tied - 4 times. Lead changed - 1 time. Last FG - TCC 2nd-0002, VALPO 2nd-0017. Langest lead - TCC by 16 1st-1009, VALPO by 17 2nd-01:27. TCC led for 23:21. VALPO led for 14:56. Game was tied for 01:43.

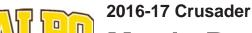
# Game #5 Monday, Nov. 21, 2016 Valpo 68, Alabama 60

Official Basketball Box Score -- Game Totals -- Final Statistics Valparaiso vs Alabama 11-21-16 9:00 PM at MGM Grand Garden Arena (Las Vegas, NV)

			Total	3-Ptr		Rel	bouni	ds .							
MA	Player		FG-FGA	FG-FGA	FT-FTA	Off	Def	Tot	PF	TP	A	TO	Blk	Stl	Min
02	WALKER, Tevonn		2-6	0-2	3-3	-0	4	4	2	7	1	2	0	2	34
11	HAMMINK, Shane		4-11	0-3	2-4	2	4	6	2	10	1	3	0	0	38
15	WILLIAMS, Lexus		1-3	1-3	0-0	- 0	0	- 0	2	3	2	0	0	1	27
23	ADEKOYA, Jubril		6-11	3-4	1-2	1	2	3	5	16	1	2	0	1	32
25	PETERS, Alec		7-12	3-6	7-7	1	9	10	3	24	1	1	0	- 0	33
00	BRADFORD, Micah		0-2	0-0	0-0	0	0	0	0	0	0	1	0	1	3
03	JOSEPH, Max		1-1	0-0	2-3	- 0	2	2	0	- 4	2	1	- 0	- 0	18
14	SOROLLA, Jaume		2-3	0.0	0-2	1	2	3	3	- 4	0	2	1	0	13
21	SMITS, Derrik		0-0	0.0	0-0	- 0	0	- 0	2	0	- 0	3	0	- 0	2
33	KISER, John		0-0	0.0	0-0	0	0	0	0	0	0	0	0	0	0+
	Team					3	1	4				2			
Ξ	Totals		23-49	7-18	15-21	- 8	24	32	19	68	8	17	1	5	200
	FG % 1st Half: 12-25	48.0% 2	and half: 1	1-24 45.	8% G:	ime: 2	23-49	4	6.9%						Deadhall
	3FG % 1st Half: 4-10	40.0% 2	and half:	3-8 37.	5% G:	ime:	7-18	3	8.9%					F	Rebounds
	FT% 1st Hulf 6.10	60.0% 2	And holf 5	11 81	8% G	imer 1	15.21	- 3	1.4%						2

		Total	3-Ptr		Re	bounc	ls								
¥	Player	FG-FGA	FG-FGA	FT-FTA	Off	Def	Tot	PF	TP	Α	TO	Blk	Stl	Min	
	Norris, Riley *	3-6	2-4	2-2	3	2	5	3	10	1	1	- 0	- 0	28	
,	Collins, Corban *	3-8	2-4	2-2	- 1	1	2	1	10	4	1	0	1	28	
)	Taylor, Jimmie *	3-6	0-0	0-2	2	0	2	2	6	0	0	2	- 0	14	
2	Ingram, Dazon *	3-4	0-0	2-2	- 1	2	3	2	8	5	3	0	0	23	
	Olaniyan, Bola *	0-0	0-0	0-0	- 0	0	0	2	- 0	0	2	0	1	6	
)	King, Nick	3-6	1-4	0-0	- 1	4	5	2	7	0	2	0	0	13	
,	Johnson Jr, Avery	1-3	0-1	0-1	- 0	0	0	2	2	1	0	0	- 0	15	
	Hale, Shannon	0-2	0-2	0-0	- 0	1	- 1	2	- 0	0	2	0	- 0	13	
	Davis, Ar'Mond	0-8	0-5	0-0	- 0	1	- 1	0	- 0	0	0	0	1	14	
,	Key, Braxton	3-6	1-1	1-2	- 0	2	2	1	8	2	0	1	- 0	23	
,	Hall, Donta	4-7	0-0	1-2	3	9	12	3	9	0	2	2	1	23	
	Team				2	0	2	-1			- 1				
	Totals	23-56	6-21	8-13	13	22	35	21	60	13	14	5	4	200	

Score by periods	İst	2nd	Total
Valparaiso	34	34	68
Alabama	31	29	60



# Men's Basketball Game Notes

**Contact: AARON LEAVITT** Aaron.Leavitt@valpo.edu

Office: 219.464.6953 Cell: 219.476.6680 www.valpoathletics.com Valpo Sports Media Relations Athletics-Recreation Center 1009 Union Street Valparaiso IN 46383

# Game #6 Wednesday, Nov. 23, 2016 Valpo 92, BYU 89

Valparaiso vs BYU 11/23/16 9:00 PM at MGM Grand Garden Arena (Las Vegas, NV)

				Total	3-Ptr		Ro	boun	ds							
NV	Player			FG-FGA	FG-FGA	FT-FTA	Off	Def	Tot	PF	TP	A	TO	Blk	Stl	Min
02	WALKER, Tevonn		-	4-9	3-6	2-2	1	- 4	5	4	13	1	3	0	1	21
11	HAMMINK, Shane			8-13	0-2	7-9	- 0	2	2	2	23	3	3	0	1	37
15	WILLIAMS, Lexus		-	3-7	2-5	4-5	1	2	3	2	12	3	0	0	0	31
23	ADEKOYA, Jubril		٠	5-9	2-4	0-0	- 0	8	8	- 4	12	- 1	2	0	0	32
25	PETERS, Alec		-	7-19	1-4	11-12	3	9	12	4	26	- 1	- 4	0	3	39
01	BRADFORD, Micah			0-0	0-0	0-0	- 0	0	0	0	0	0	0	0	0	2
03	JOSEPH, Max			1-6	1-2	3-6	5	3	- 8	- 4	6	- 5	2	2	0	29
14	SOROLLA, Jaume			0-0	0-0	0-0	- 0	0	0	3	0	0	1	0	0	6
21	SMITS, Derrik			0-1	0-0	0-0	- 0	0	0	0	0	0	0	0	0	3
	Team						3	1	4							
Т	Totals		Т	28-64	9-23	27-34	13	29	42	23	92	14	15	2	5	200
	FG % 1st Half: 15-33	45.5%			-31 41.		ime:	28-64		43.8%						Deadball
	3FG % 1st Half: 4-11	36.4%			12 41.		ime:	9-23		39.1%						Rebounds
	FT % 1st Half: 10-12	83.3%	20	d half: 17	-22 77.	3% G:	ime:	27-34		79.4%						4

BY	U 89 • 4-1													
		Total	3-Ptr		Re	boun	ds							
w	Player	FG-FGA	FG-FGA	FT-FTA	Off	Def	Tot	PF	TP	A	TO	Blk	Stl	Min
04	EMERY, Nick	5-16	4-8	4-5	1	3	4	4	18	3	2	1	3	33
05	ROSE, L.J.	0-6	0-2	2-2	- 0	7	7	3	2	6	1	0	0	33
12	MIKA, Eric	3-7	0-1	7-8	1	2	3	- 4	13	- 1	2	1	- 0	19
21	DAVIS, Kyle	3-5	0-0	3-3	- 0	3	3	3	9	2	4	1	0	28
30	HAWS, TJ	6-10	3-5	0-0	- 0	2	2	3	15	0	1	0	0	26
03	BRYANT, Elijah	1-4	0-3	5-6	- 0	1	1	3	7	- 1	3	0	1	15
15	DASTRUP, Payton	2-4	0-0	0-0	2	1	3	1	4	0	0	0	- 0	- 8
23	CHILDS, Yoeli	1-2	0-0	1-2	- 0	2	2	3	3	- 1	0	2	0	11
24	GUINN, Davin	4-4	3-3	0-0	1	1	2	1	11	- 1	- 0	0	- 0	13
31	SHAW, Braiden	0-0	0-0	2-2	- 1	1	2	0	2	0	0	0	1	4
40	AYTES, Jamal	1-2	0-0	3-4	1	0	1	- 0	5	0	0	0	- 0	10
	Team				0	3	3							
	Totals	26-60	10-22	27-32	7	26	33	25	89	15	13	5	5	200

Score by periods	1st	2nd	Total
Valparaiso	44	48	92
BYU	46	43	89

	In	Off	2nd	Fast	
Points	Paint	T/O	Chance	Break	Bench
VALPO	34	22	13	6	6
BYU	26	11	12	4	32

# Game #9 Wednesday, Dec. 7, 2016 #6/7 Kentucky 87, Valpo 63

Official Basketball Box Score – Game Totals -- Final Statistics Valparaiso vs KENTUCKY 12-7-16 8:00 pm at Rupp Arena - Lexington, KY

Va	lparaiso 63 • 7-2														
			Total	3-Ptr		Rel	bound	s							
AW	Player		FG-FGA	FG-FGA	FT-FTA	Off	Def	Tot	PF	TP	A	TO	Blk	Stl	Min
23	ADEKOYA, Jubril	ſ	2-4	1-2	2-3	-0	6	6	4	7	- 0	5	- 0	3	28
25	PETERS, Alec	f	9-20	1-2	4-4	- 4	4	8	1	23	0	- 1	0	0	33
02	WALKER, Tevonn	5	3-7	0-1	2-4	2	3	5	4	8	- 1	2	0	1	31
11	HAMMINK, Shane	5	2-9	1-3	3-4	2	1	3	2	8	3	2	- 1	2	29
15	WILLIAMS, Lexus	5	1-5	0-1	0-0	0	3	3	4	2	0	5	0	2	15
01	BRADFORD, Micah		2-10	0-4	0-0	- 0	1	1	1	- 4	- 1	0	0	0	15
03	JOSEPH, Max		0-3	0-0	0-2	0	0	0	4	- 0	0	3	0	0	12
14	SOROLLA, Jaume		3-6	0-0	2-2	7	2	9	3	8	0	0	0	0	14
21	SMITS, Derrik		0-1	0-0	0-0	0	0	-0	0	- 0	0	0	0	0	5
22	DAVIDSON, Nick		1-2	1-2	0-0	1	2	3	1	3	- 1	- 1	0	0	16
33	KISER, John		0-0	0-0	0-0	0	0	-0	1	- 0	0	0	0	0	2
	Team					2	1	3							
	Totals		23-67	4-15	13-19	18	23	41	25	63	6	19	1	8	200
	FG % 1st Half: 8-29 2					ıme:	23-67		4.3%						Deadbal
				2-8 25.			4-15		6.7%					-	leboune
	FT % 1st Half: 6-12 50	10% 2	and half:	7-7 100.	0% Ga	ime:	13-19	6	8.4%						5,1

KI	ENTUCKY 87 • 8-1															
				Total	3-Ptr		Ro	boun	ds							
AW	Player			FG-FGA	FG-FGA	FT-FTA	Off	Def	Tot	PF	TP	A	TO	Blk	Stl	Min
03	Adebayo, Edrice		£	5-9	0-0	6-8	3	- 4	7	2	16	- 0	3	1	1	29
32	Gabriel, Wenyen		f	1-3	0-1	1-1	1	5	6	4	3	- 1	2	3	0	19
00	Fox, De'Aaron		E	3-10	0-1	3-7	1	6	7	1	9	- 5	1	1	2	29
05	Monk, Malik		g	6-13	1-5	2-2	1	1	2	2	15	- 1	2	0	0	22
13	Briscoe, Isaiah		g.	4-7	0-1	2-3	- 0	1	1	2	10	2	3	0	2	24
01	Killeya-Jones, Sacha			1-2	0-0	0-2	2	1	3	1	2	- 0	2	2	0	8
11	Mulder, Mychal			4-10	1-5	0-0	- 4	3	7	1	9	2	0	1	0	16
15	Humphries, Isaac			1-2	0-0	0-0	1	2	3	3	2	- 0	1	1	0	9
20	Calipari, Brad			1-2	1-2	0-0	- 0	0	0	0	3	- 0	0	0	0	3
25	Hawkins, Dominique			2-5	2-3	0-0	2	1	3	1	6	4	1	0	1	26
35	Willis, Derek			5-9	2-5	0-0	3	1	4	1	12	- 0	2	0	1	15
	Team						3	2	5							
	Totals			33-72	7-23	14-23	21	27	48	18	87	15	17	9	7	200
	FG % 1st Half: 18-39	46.2%	2	nd half: 15	5-33 45.	5% Ga	ime:	33-72	4	5.8%						Deadball
	3FG % 1st Half: 2-10 20.0%						ime:	7-23		60.4%					- 1	Rebounds
	FT % 1st Half: 7-9	77.8%	2	nd half: 7	-14 50.	0% G:	ime:	14-23		0.9%						3

ore by periods	1st	2nd	Total
/alnaraiso	24	39	63
TATELCUV	45	42	87



# Game #7 Sunday, Nov. 27, 2016 Valpo 79, Ball State 73

Official Basketball Box Score — Game Totals — Final Statistics Ball State vs Valparaiso 11/27/16 1:30 p.m. at Valparaiso, Ind. (ARC)

Ba	ll State 73 • 3-3															
			Tota	d	3-Ptr		Re	boun	ds							
πυ	Player		FG-F0	GΑ	FG-FGA	FT-FTA	Off	Def	Tot	PF	TP	A	TO	$\operatorname{Bl\!k}$	Stl	Min
15	HOUSE, Franko		3-9		0-1	1-1	- 0	5	5	4	7	4	7	-1	0	30
34	SELLERS, Sean		3-6		3-5	0-0	- 1	- 1	2	2	9	0	0	- 1	- 1	23
41	MOSES, Trey		6-9		0-0	1-3	- 0	9	9	3	13	3	5	- 1	0	31
00	KIAPWAY, Francis		6-1	)	3-6	0-0	- 0	- 1	- 1	2	15	2	1	0	- 1	33
02	PERSONS, Tayler		2-6		0-1	5-5	- 0	6	6	3	9	7	6	0	- 0	33
14	MALLERS, Kyle		1-1		1-1	0-0	- 0	2	2	1	3	0	0	- 1	0	9
25	TEAGUE, Tahjai		0-2		0-1	2-2	- 0	- 1	- 1	4	2	0	2	- 1	3	14
33	WEBER, Ryan		6-1	)	2-6	1-1	- 1	- 1	2	2	15	3	2	0	0	25
35	GUEYE, DouDou		0-0		0-0	0-0	- 0	0	- 0	1	0	0	0	0	- 0	2
	Team						- 1	-1	2							
	Totals		27-5	3	9-21	10-12	3	27	30	22	73	19	23	5	5	200
	FG % 1st Half: 13-26 3FG % 1st Half: 4-10 FT % 1st Half: 3-3	50.0% 40.0% 100.0%	2nd half: 2nd half: 2nd half:	5	11 45.	5% Ga	ame	27-53 9-21 10-12	- 4	0.9% 12.9% 13.3%						Deadball abounds 1

			Total	3-Ptr		Re	boun	ds							
πu	Player		FG-FGA	FG-FGA	FT-FTA	Off	Def	Tot	PF	TP	A	ТО	Bk	Stl	Min
23	ADEKOYA, Jubril	í	1-5	0-1	2-2	- 1	2	3	4	4	1	4	- 0	4	25
25	PETERS, Alec	í	6-16	0-4	11-12	4	4	8	3	23	3	2	0	- 1	34
((2	WALKER, Tevonn		5-10	1-2	0-0	- 1	4	5	3	11	3	0	0	- 1	34
11	HAMMINK, Shane	8	5-11	1-2	5-7	- 1	3	4	0	16	3	3	0	4	36
15	WILLIAMS, Lexus		5-7	2-4	2-2	- 0	5	5	2	14	4	2	- 0	6	35
01	BRADFORD, Micah		0-1	0-1	0-0	0	0	0	0	0	0	0	0	0	2
03	JOSEPH, Max		1-4	0-2	0-0	- 1	2	3	3	2	1	0	- 1	- 1	13
14	SOROLLA, Jaume		0-2	0-0	0-0	- 0	2	2	0	0	0	0	0	0	8
21	SMITS, Derrik		4-8	0-1	1-2	2	- 1	3	0	9	1	2	0	0	13
	Team					2	- 1	3				1			
	Totals		27-64	4-17	21-25	12	24	36	15	79	16	14	- 1	17	200
	FG % 1st Half: 10-30	33.3%	2nd half: 1	7-34 50.		eme:	27-64		2.2%						Deadbal
	3FG % 1st Half: 2-7					eme:	4-17		3.5%						Rebound

core by periods	lst	2nd	Total		In	Off	2nd	Fast
Ball State	33	40	73	Points	Paint	T/O	Chance	Break
Valnaraiso	30	49	79	BSU VALPO	28 36	10 21	3	5 10

# **Game #10 Saturday, Dec. 10, 2016** Valpo 84, Missouri State 81

Official Basketball Box Score -- Game Totals -- Final Statistics Valparaiso vs Missouri State 12/10/16 7:02 p.m. at JQH Arena, Springfield, Mo.

	paraiso 84 • 8-2			Total	3-Ptr		Re	boun	k							
пu	Player			FG-FGA	FG-FGA	FT-FTA	Off	Def	Tot	PF	TP	A	то	Blk	Stl	Mir
25	PETERS, Alec		f	10-17	3-6	4-4	5	6	11	2	27	3	5	0	- 1	34
14	SOROLLA, Jaume		c	2-2	0-0	2-3	3	0	3	4	6	0	0	- 1	0	28
02	WALKER, Tevonn		g	6-10	4-8	5-6	- 1	5	6	4	21	0	2	0	2	32
11	HAMMINK, Shane		g	6-11	1-3	2-2	0	4	- 4	5	15	2	6	0	0	29
15	WILLIAMS, Lexus		g	5-9	1-5	1-2	- 1	4	5	1	12	5	- 1	- 1	- 0	37
01	BRADFORD, Micah			0-1	0-1	0-0	0	- 1	1	2	0	0	1	0	- 1	8
21	SMITS, Derrik			1-3	0-1	0-0	0	0	- 0	2	2	0	0	0	0	9
22	DAVIDSON, Nick			0-3	0-1	1-2	- 1	2	3	2	1	6	0	- 1	0	21
33	KISER, John			0-0	0-0	0-0	0	- 1	- 1	0	0	1	0	0	0	2
	Team						0	- 1	1							
	Totals			30-56	9-25	15-19	11	24	35	22	84	17	15	3	4	200
	FG % 1st Half: 13-24	54.2%	-	nd half: 17	7-32 53.	1% G	ener.	30-56		3.6%						Devlo
	3FG % 1st Half: 5-12	41.7%			-13 30.		me	9-25		6.0%						Reboune
	FT% 1st Half: 7-11	63.6%	- 2	and half: 8	8-8 100.	0% Gs	me	15-19	- 1	8.9%						2

M	issouri State 81 • 5-3														
			Total	3-Ptr		Re	boun	ds .							
μμ	Player		FG-FGA	FG-FGA	FT-FTA	Off	Def	Tot	PF	TP	A	TO	BIk	Stl	Min
00	Jordan Martin	f	0-0	0-0	0-0	0	- 1	- 1	3	0	0	0	0	-0	9
10	Jarrid Rhodes	f	0-2	0-0	0-0	- 0	0	0	1	0	1	1	0	0	12
24	Alize Johnson	f	9-16	1-2	2-7	4	7	11	2	21	3	- 1	0	- 1	36
04	Dequon Miller	g	4-9	1-4	4-5	- 0	3	3	2	13	2	2	0	- 1	35
14	Ronnie Rousseau III	g	8-12	3-4	2-2	- 0	3	3	1	21	3	2	0	3	36
05	Obediah Church		3-3	0-0	2-3	- 0	- 1	1	2	8	2	1	2	0	22
11	Jarred Dixon		5-10	0-1	3-4	2	2	- 4	1	13	1	- 1	0	- 1	23
15	Austin Ruder		1-6	0-4	0-0	0	0	0	0	2	0	0	0	0	8
20	Ryan Kreklow		1-2	1-1	0-0	- 1	0	- 1	1	3	0	0	0	0	8
33	Chris Kendrix		0-0	0-0	0-0	- 0	0	0	0	0	0	2	0	0	3
50	Tyler McCullough		0-1	0-0	0-0	- 1	0	- 1	3	0	0	- 1	0	- 0	8
	Team					2	0	2							
	Totals		31-61	6-16	13-21	10	17	27	16	81	12	11	2	6	200
	FG % 1st Half: 16-33 3FG % 1st Half: 5-10 FT % 1st Half: 6-11	50.0% 2	and half:		7% Gs	inte	31-61 6-16 13-21	1	0.8% 7.5% 1.9%						Deadball Rebounds 4

# Tuesday, Nov. 29, 2016 Valpo 65, #21/25 Rhode Island 62

Game #8

Official Basketball Box Score -- Game Totals -- Final Statistics Rhode Island vs Valparaiso 11/29/16 7:00 p.m. at Valparaiso, Ind. (ARC)

			Total	3-Ptr		Ro	boun	ds .							
NW.	Player		FG-FGA	FG-FGA	FT-FTA	Off	Def	Tot	PF	TP	A	TO	Blk	Stl	Min
12	MARTIN, Hassan	f	6-10	0-0	4-5	1	5	6	2	16	1	1	2	2	38
23	IVERSON, Kuran	f	2-5	0-1	0-0	- 1	3	4	4	4	3	3	- 1	2	30
00	MATTHEWS, E.C.	8	3-9	0-3	0-0	1	3	4	2	6	2	1	- 1	- 0	32
00	GARRETT, Jarvis	8	3-9	0-4	4-4	- 0	2	2	4	10	- 4	1	0	3	28
32	TERRELL, Jared	8	9-18	3-6	0-1	1	2	3	2	21	1	1	0	2	37
10	LANGEVINE, Cyril		0-1	0-0	0-0	- 0	0	0	3	0	0	0	0	- 0	4
11	DOWTIN, Jeff		0-0	0-0	0-0	1	0	1	- 1	0	0	0	0	- 0	7
13	ROBINSON, Stanford		0-1	0-0	0-0	- 0	0	0	0	0	0	2	0	0	6
25	THOMPSON, Christion		0-1	0-0	0-0	- 0	2	2	0	0	0	0	0	- 0	10
45	AKELE, Nicola		2-5	1-3	0-0	- 1	1	2	3	5	1	0	0	- 0	8
	Team					- 1	3	4	- 1						
	Totals		25-59	4-17	8-10	7	21	28	22	62	12	9	4	9	200
	PG % 1st Half: 11-25 44.0% 3FG % 1st Half: 4-8 50.0%			1-34 41. 1-9 (t		enc enc	25-59 4-17		12.4%						Deadbull Rebounds

			Total	3-Ptr		Re	boune	ls							
w	Player		FG-FGA	FG-FGA	FT-FTA	Off	Def	Tot	PF	TP	A	TO	$\operatorname{Blk}$	Stl	
3	ADEKOYA, Jubril	f	5-8	1-1	2-3	- 0	- 4	4	3	13	0	1	2	0	Г
5	PETERS, Alec	f	8-17	1-4	10-10	4	5	9	2	27	0	4	2	0	
2	WALKER, Tevonn	8	5-6	0-0	0-2	- 0	7	7	3	10	3	1	0	- 1	
1	HAMMINK, Shane	8	2-9	0-2	6-6	- 0	2	2	- 1	10	3	7	0	- 1	
5	WILLIAMS, Lexus	8	1-2	1-2	0-0	- 0	3	3	2	3	1	2	0	- 1	
0	BRADFORD, Micah		0-1	0-0	0-0	- 0	1	1	0	0	0	1	0	0	
3	JOSEPH, Max		1-3	0-1	0-0	1	2	3	3	2	1	1	0	- 1	
4	SOROLLA, Jaume		0-0	0-0	0-0	- 0	1	1	- 1	0	0	0	0	- 1	
1	SMITS, Dernk		0-2	0-0	0-0	1	0	1	- 1	0	0	0	0	0	
	Team					- 1	3	4							
	Totals		22-48	3-10	18-21	7	28	35	16	65	8	17	4	5	

Score by periods	İst	2nd	Total		In	Off	2nd	Fast
Rhode Island	30	32	62	Points URI	Paint 36	T/O 19	Chance	Break
Valparaiso	31	34	65	VALPO	28	14	6	-

Largest lead - URI by 5 1st-07:39, VALPO by 8 2nd-08:55. URI led for 08:49. VALPO led for 29:51. Game: was tied for 01:2

# **Game #11** Saturday, Dec. 17, 2016 Valpo 89, Indiana State 71

Official Basketball Box Score -- Game Totals -- Final Statistics Indiana State vs Valparaiso 12/17/16 7:00 p.m. at Valparaiso, Ind. (ARC)

			Total	3-Ptr		Re	bounc	ls .							
w	Player		FG-FGA	FG-FGA	FT-FTA	Off	Def	Tot	PF	TP	A	TO	Blk	Stl	Min
30	Van Scyoe, Matt	f	1-4	1-3	3-6	1	- 0	- 1	2	6	1	0	- 0	0	22
34	Murphy, Brandon	f	0-2	0.0	2-2	1	1	2	3	2	0	2	1	- 0	9
00	Clemons, Everett		6-8	1-1	6-7	- 0	2	2	3	19	1	2	0	2	30
04	Scott, Brenton		6-12	2-5	4-11	- 0	4	4	1	18	0	2	0	4	31
32	Paige, Laquarious		4-6	0-0	0-0	- 0	1	- 1	2	8	1	1	0	1	7
00	Ojinnaka, Demonte		0-2	0-2	0-0	- 0	1	1	1	0	1	1	0	1	10
02	Barnes, Jordan		1-7	1-5	0-0	1	3	- 4	3	3	2	2	0	- 0	22
03	Knight III, Trey		0-0	0.0	0-0	- 0	0	0	1	0	0	0	0	0	4
05	Kessinger, Bronson		0-1	0-0	0-0	- 0	3	3	3	0	0	0	0	2	9
12	Bunschoten, Niels		1-6	0-3	0-0	- 0	0	0	2	2	0	1	0	0	18
13	Franklin, Donovan		2-6	1-2	2-2	2	0	2	2	7	0	1	0	- 0	18
41	Rickman, Emondre		2-4	0.0	2-2	1	4	5	0	6	0	0	2	1	20
	Team					1	5	6							
	Totals		23-58	6-21	19-30	- 7	24	31	23	71	- 6	12	3	11	200
	FG % 1st Half: 12-30	40.0%	2nd half: 1	1-28 39.	3% G:	ime:	23-58	3	0.7%						Deadhal
	3FG % 1st Half: 3-8			-13 23.			6-21		8.6%					1	Rebound
	FT% 1st Half: 6-12	50.0%	2nd half: 1	3-18 72	2% G:	ime:	19-30	6	3.3%						4,1

Va	Iparaiso 89 • 9-2														
			Total	3-Ptr		Re	boun	ds							
MW	Player		FG-FGA	FG-FGA	FT-FTA	Off	Def	Tot	PF	TP	A	TO	Blk	Stl	Min
25	PETERS, Alec	f	9-18	3-6	8-9	2	13	15	1	29	2	2	1	-0	35
14	SOROLLA, Jaume	с	3.9	0-0	2-2	5	7	12	4	8	1	3	0	0	21
02	WALKER, Tevonn	g	4-7	2-3	5-6	- 4	- 0	- 4	- 4	15	2	0	0	2	21
11	HAMMINK, Shane	g	5-9	2-3	4-4	- 0	2	2	0	16	- 4	3	0	1	29
15	WILLIAMS, Lexus	g	3-7	2-4	0-0	- 0	2	2	- 1	8	2	0	0	2	25
00	BRADFORD, Micah		3-5	2-3	0-0	- 0	2	2	2	8	- 0	2	0	- 0	15
03	JOSEPH, Max		0-5	0-1	1-4	- 0	1	- 1	3	- 1	2	3	0	- 0	21
05	KARYS, Jason		0-1	0-1	0-0	- 0	1	- 1	0	0	- 0	0	0	- 0	2
21	SMITS, Derrik		0-2	0.0	0-0	- 1	2	3	- 4	0	- 0	0	0	- 0	9
22	DAVIDSON, Nick		1-2	0-1	2-2	- 1	2	3	1	- 4	2	1	0	- 0	17
30	LEVINGSTON SIMON, C.		0-0	0.0	0-0	- 0	- 0	- 0	- 1	0	- 0	0	0	- 0	2
33	KISER, John		0-0	0-0	0-0	- 0	0	0	0	0	- 0	0	0	0	3
	Team					2	2	- 4							
Т	Totals		28-65	11-22	22-27	15	34	49	21	89	15	14	1	5	200
	FG % 1st Half: 12-30 40.0%			-35 45.			28-65		3.1%						Deadhall
	3FG % 1st Half: 4-9 44.4%			-13 53:			11-22		50.0%					3	Rebounds







**Contact: AARON LEAVITT** Aaron.Leavitt@valpo.edu

Office: 219.464.6953 Cell: 219.476.6680 www.valpoathletics.com

Valpo Sports Media Relations Athletics-Recreation Center 1009 Union Street Valparaiso IN 46383

# **Game #12** Thursday, Dec. 22, 2016 Santa Clara 87, Valpo 80 (2ot)

Santa Clara vs Valparaiso 12/22/16 7:00 p.m. at Valparaiso, Ind. (ARC)

			10020	3-Ptr		, Ro	cooun	as.							
au	Player		FG-FGA	FG-FGA	FT-FTA	Off	Def	Tot	PF	TP	A	TO	Blk	Stl	Min
43	KRATCH, Nate	ſ	7-15	0-4	0-0	3	-11	14	3	14	0	0	0	0	48
50	NDUMANYA, Emmanuel	c	0-1	0-0	0-0	2	0	2	4	0	0	3	0	1	20
10	HEALY, Kai	g	2-3	1-1	3-4	1	3	4	2	8	- 1	1	0	1	28
12	HAUSER, Matt	g	7-13	1-3	2-2	0	1	1	0	17	6	- 1	0	3	46
23	BROWNRIDGE, Jared	g	10-19	6-11	4-4	- 0	5	5	1	30	5	1	0	1	49
02	FEAGIN, KJ		2-5	1-2	0-0	0	2	2	0	5	4	2	0	0	22
03	JADERSTEN, Henrik		2-8	2-4	2-2	0	3	3	5	8	0	1	1	0	18
04	PUGH, Jarvis		2-6	1-3	0-0	1	3	4	5	5	- 1	2	0	1	19
	Team					- 0	2	2							
	Totals		32-70	12-28	11-12	7	30	37	20	87	17	11	1	7	250
	FG % 1st Half: 15-31 48.4%	2	nd half: 12	2-26 46.	2% OT:	5-1	3	38.59	6	Game:	32-	70	45.79		Deadball
	3FG % 1st Half: 8-12 66.7%	2	nd half: 4	-13 30.	8% OT:	0.3	,	0.05	6	Game	12.	28	42.99	6 1	lebounds

#### Valparaiso 80 • 9-3

ma	Player		FG-FGA	FG-FGA	FT-FTA	Off	Def	Tot	PF	TP	A	TO	Blk	Stl	Min
25	PETERS, Alec	- 1	12-28	6-15	5-7	4	9	13	2	35	- 1	2	0	2	50
14	SOROLLA, Jaume	c	1-6	0-0	0-0	- 1	5	6	2	2	0	3	1	0	33
02	WALKER, Tevonn	8	2-7	1-3	2-2	1	2	3	3	7	2	3	0	0	34
11	HAMMINK, Shane	8	8-12	2-5	5-8	- 0	4	4	1	23	3	5	1	1	50
15	WILLIAMS, Lexus	8	4-5	1-1	0-0	- 0	5	5	3	9	3	1	0	0	32
01	BRADFORD, Micah		0-0	0-0	0-0	0	2	2	0	0	0	- 1	0	0	11
03	JOSEPH, Max		1-2	0-1	0-0	- 0	0	0	3	2	- 1	0	0	0	24
21	SMITS, Derrik		1-1	0-0	0-1	0	1	1	0	2	0	0	0	0	4
22	DAVIDSON, Nick		0-1	0-1	0-0	- 0	2	2	2	0	3	0	0	0	12
	Team					- 0	1	1							
	Totals		29-62	10-26	12-18	6	31	37	16	80	13	15	2	3	250
	3FG % 1st Half: 4-11	36.4% 2	nd half: 6	1-25 48. -10 60. 1-7 100.	0% OT:	4-1: 0-5 2-2		30.85 0.05 100.05	6	Game: Game:	29- 10- 12-	26	46.89 38.59 66.79	. 3	Deadball Rebounds 3

Score by periods	1st	2nd	OT	OT2	Total
Santa Clara	38	32	4	13	87
Valparaiso	33	37	4	6	80

Last FG - SCU OT2-01:11, VALPO OT2-00:24. Largest lead - SCU by 10 1st-03:55, VALPO by 5 2nd-06:29. SCU led for 27:51. VALPO led for 10:24. Game: was tied for 11:45.

Points	In Paint	T/O	Chance	Break	Bench
SCU	22	17	8	5	18
VALPO	28	10	4	0	4

# **Game #15** Friday, Jan. 6, 2017 Oakland 78, Valpo 66

Official Basketball Box Score - Game Totals -- Final Statistics Oakland vs Valparaiso 01/06/17 8:05 p.m. at Valparaiso, Ind. (ARC)

### Oakland 78 • 13-3 (3-0)

			Total	5-Ptr		Ke	:boun	ds							
жа	Player		FG-FGA	FG-FGA	FT-FTA	Off	Def	Tot	PF	TP	A	TO	Blk	Stl	Min
04	HAYES, Jalen	ſ	4-8	1-2	3-6	2	5	7	5	12	2	3	0	0	27
10	BROCK, Isaiah	ſ	1-1	0-0	0-0	2	4	6	5	2	2	0	- 1	0	18
05	CLARK, Stevie	8	5-10	2-7	4-4	0	2	2	3	16	5	- 1	0	1	29
30	DORSEY-WALKER, S.	8	3-9	1-5	0-0	- 0	3	3	4	7	- 1	2	1	2	33
35	WALKER, Martez	8	8-14	4-8	5-7	2	3	5	0	25	3	2	- 1	3	39
02	DANIELS, Nick		1-3	0-1	0-1	- 0	0	0	0	2	0	0	0	0	11
11	NEELY, Brailen		1-2	0-1	1-2	0	1	1	1	3	2	0	0	1	11
13	BRECHTING, Brad		0-0	0-0	0-2	- 1	0	1	0	0	0	- 1	0	0	6
14	HILL-MAIS, Xavier		3-8	0-0	5-6	3	4	7	1	11	0	2	0	2	23
15	PALOMBIZIO, Chris		0-0	0-0	0-0	- 0	0	0	2	0	0	0	0	0	3
	Team					1	2	3				- 1			
	Totals	T	26-55	8-24	18-28	11	24	35	21	78	15	12	3	9	200
				-24 54.			26-55		17.3%						Deadbal
				·10 50.			8-24		3.3%					1	lebound
	FT% 1st Half: 9-13 69.2%	2¢	nd half: 9	·15 60.	0% G:	ime:	18-28		4.3%						•

### Valparaiso 66 • 11-4 (1-1)

			10020	3-Ptr		. Rc	pound	15							
жа	Player		FG-FGA	FG-FGA	FT-FTA	Off	Def	Tot	PF	TP	Α	TO	Blk	Stl	Min
25	PETERS, Alec	- 1	5-12	0-2	10-11	6	5	11	3	20	4	5	1	0	39
21	SMITS, Derrik	c	2-5	0-0	0-1	- 1	1	2	3	4	0	- 1	1	0	11
02	WALKER, Tevonn	8	2-13	1-5	4-4	2	- 1	3	4	9	- 1	2	0	1	34
11	HAMMINK, Shane	8	3-7	0-3	4-4	- 1	2	3	3	10	-1	5	0	0	34
15	WILLIAMS, Lexus	8	3-3	1-1	0-1	- 1	2	3	2	7	- 1	1	0	0	23
01	BRADFORD, Micah		0-3	0-2	0-0	- 0	0	0	1	0	0	- 1	0	0	6
03	JOSEPH, Max		1-4	1-1	2-2	1	1	2	5	5	3	0	0	2	23
14	SOROLLA, Jaume		5-11	0-0	1-1	2	8	10	0	11	2	- 1	3	0	29
33	KISER, John		0-0	0-0	0-0	- 0	0	0	1	0	0	0	0	0	1
	Team					-1	4	5							
	Totals		21-58	3-14	21-24	15	24	39	22	66	12	16	5	3	200
				1-32 34.			21-58		6.2%						Deadbal
				2-8 25.			3-14		1.4%					- 1	lebound
	FT% 1st Half: 13-14 92	19% 2	nd half: 8	-10 80.	0% Ga	ime:	21-24		17.5%						- 1

Score by periods	1st	2nd	Total
Oskland	38	40	78
Valparaiso	34	32	66

# **Game #13** Wednesday, Dec. 28, 2016 Valpo 80, Chicago State 61

Official Basketball Box Score — Game Totals — Final Statistics Chicago State vs Valparaiso 12/28/16 7:00 p.m. at Valparaiso, Ind. (ARC)

Cl	nicago State 61 • 4-11														
			Total	3-Ptr		Re	boun	ds							
pi N	Player		FG-FGA	FG-FGA	FT-FTA	Off	Def	Tot	PF	TP	A	то	Blk	Stl	Mis
63	Simmons, Deionte	f	2-4	0-0	1-1	1	3	- 4	3	5	0	3	- 0	- 0	13
15	Palmer, Trayvon	f	8-11	1-2	1-2	3	6	9	3	18	2	5	0	5	40
11	Dixon, Delundre	g	6-17	0-8	0-0	- 1	2	3	- 4	12	2	- 1	0	- 1	35
14	Sims Jr., Fred	g	6-21	3-11	2-2	- 0	5	5	1	17	2	0	- 1	3	31
32	Byrd, Montana	g	0-3	0-2	0-0	- 1	- 1	2	3	0	1	0	0	- 1	11
00	Burns, Glen		0-2	0-0	0-0	- 0	1	1	- 0	0	0	1	0	- 0	- 4
02	Owens V, Clemmye		1-3	1-2	2-2	- 0	- 0	- 0	- 0	5	1	0	0	- 0	18
(6	Eaves, Anthony		0.0	0-0	0-0	- 0	0	0	- 0	0	0	0	0	- 0	
21	Batson, Joshua		0-5	0-1	2-4	- 1	3	- 4	1	2	1	- 1	0	2	10
23	Szpir, Patrick		0.0	0-0	2-2	- 1	0	1	2	2	0	0	0	- 0	10
35	Greene Jr., Brian		0-1	0-1	0-0	- 1	0	- 1	- 0	- 0	0	- 1	- 1	- 0	
	Team					2	- 1	3							
	Totals		23-67	5-27	10-13	11	22	33	17	61	9	12	2	12	200
	PG % 1st Half: 5-29 3FG % 1st Half: 1-13			8-38 47. -14 28.			23-67 5-27		34.3% 18.5%						Deadle

#### Valparaiso 80 • 10-3

			Total	3-Ptr		Re	boun	ds .							
mu	Player		FG-FGA	FG-FGA	FT-FTA	Off	Def	Tot	PF	TP	A	TO	BIk	Stl	Min
25	PETERS, Alec	f	5-12	2-3	3-3	- 1	13	14	3	15	- 4	5	- 0	- 1	36
21	SMITS, Derrik	c	2-4	0-0	3-4	- 0	3	3	2	7	1	1	1	0	22
((2	WALKER, Tevonn	g	4-8	1-3	3-6	3	3	6	2	12	1	2	0	- 0	28
11	HAMMINK, Shane	g	8-11	2-4	4-4	- 1	- 1	2	0	22	5	1	1	- 1	32
15	WILLIAMS, Lexus	g	0-2	0-1	0-0	- 0	3	3	- 4	0	7	- 1	0	3	25
01	BRADFORD, Micah		2-6	2-4	2-2	- 0	0	0	1	8	2	2	0	- 1	18
03	JOSEPH, Max		1-3	1-2	0-0	- 0	- 1	- 1	3	3	2	- 1	2	- 0	15
(6	KARYS, Jason		1-1	1-1	0-0	- 0	0	0	1	3	0	0	0	0	1
22	DAVIDSON, Nick		0-1	0-1	2-2	- 0	2	2	- 0	2	- 0	3	0	- 0	8
30	LEVINGSTON SIMON, C.		0-0	0-0	0-0	- 0	0	0	0	0	0	0	0	0	1
33	KISER, John		4-4	0-0	0-0	- 1	2	3	1	8	1	- 1	1	-0	14
	Team					- 0	6	6				1			
	Totals		27-52	9-19	17-21	6	34	40	17	80	23	18	5	6	200
	FG % 1st Half: 14-28 50.0%						27-52		51.9%						Deadball Rebounds
	3FG % 1st Half: 4-10 40.0% FT % 1st Half: 5-7 71.4%			5-9 55. 2-14 85.		ime:	9-19		47.4% 81.0%						terouna 1
	P1 79 ISCHARIC 3-7 / 1.479	-	mu run: 1.	L-14 63.	770 G2	anc:	17-21		51,074						

Officials: Rob Riley, Larry Scirotto, Steve McJunkins Technical fouls: Chicago State-None. Valparaiso-None.

core by periods	1st	2nd	Total		In	Off	2nd	Fast
Chicago State	16	45	61	Points CHIST	Paint 32	T/O 21	Chance 11	Break 8
Valnaraiso	37	43	80	VALPO	36	12		15

# **Game #16** Sunday, Jan. 8, 2017 Valpo 81, Detroit Mercy 74

Official Basketball Box Score -- Game Totals -- Final Statistics

Detroit Mercy vs Valparaiso 01/08/17 12:05 p.m. at Valparaiso, Ind. (ARC)

### Detroit Mercy 74 • 2-14 (0-4)

D	etroit Mercy /4 * 2-14 (0-4)														
			Total	3-Ptr		R	boun	ds .							
πu	Player		FG-FGA	FG-FGA	FT-FTA	Off	Def	Tot	PF	TP	A	TO	Bk	Stl	Min
21	HOGAN, Jaleel	ſ	4-12	0-0	0-2	5	3	8	5	8	2	3	-1	-1	27
25	BLACKSHEAR, Gerald	f	0-0	0-0	0-0	- 1	0	1	2	0	0	0	0	0	8
00	JENKINS, Chris	g	6-15	4-7	2-2	3	7	10	3	18	2	6	0	- 1	39
01	ALLEN, Corey	g	3-7	1-4	2-4	2	2	4	3	9	3	2	0	2	35
23	MCFOLLEY, Josh	g	4-9	2-7	0-0	- 0	2	2	4	10	5	2	0	3	24
((2	ROBINSON, Patrick		0-0	0-0	0-0	0	0	0	1	0	0	0	0	- 1	7
04	BLACK, DeShawndre		5-12	4-6	0-0	0	- 1	- 1	4	14	4	- 1	0	4	30
11	WILLIAMS, Jarod		3-6	0-1	0-0	- 0	- 1	- 1	4	6	0	1	0	0	17
12	EICHLER, Malik		4-6	1-1	0-1	- 1	- 1	2	4	9	0	0	0	- 0	8
13	LONG, Cole		0-4	0-1	0-0	- 1	0	1	1	0	1	1	0	0	5
	Team					2	- 1	3				- 1			
	Totals		29-71	12-27	4-9	15	18	33	31	74	17	17	1	12	200
	FG % 1st Half: 13-33 39.4%						29-71		0.8%						Deadball
	3FG % 1st Half: 6-11 54.5%					ume:	12-27		4.4%					1	Rebounds
	FT % 1st Half: 1-3 33.3%	- 2	nd half:	S-6 50.	.0% G:	ame:	4-9		4.4%						2

### Valparaiso 81 • 12-4 (2-1)

πu	Player		FG-FGA	FG-FGA	FT-FTA	Off	Def	Tot	PF	TP	A	TO	Bk	Stl	Min
25	PETERS, Alec	f	7-9	1-3	2-3	6	5	11	2	17	4	5	2	-1	39
21	SMITS, Derrik	c	3-3	0-0	2-4	- 0	- 1	1	3	8	- 1	2	0	0	18
02	WALKER, Tevonn	8	4-10	1-2	12-14	- 1	9	10	4	21	2	- 1	0	5	28
11	HAMMINK, Shane	8	4-9	1-5	14-15	- 0	3	3	0	23	3	1	- 1	- 1	36
15	WILLIAMS, Lexus	8	2-7	1-5	1-2	- 0	6	6	2	6	6	7	0	3	33
01	BRADFORD, Micah		0-0	0-0	0-0	- 0	0	0	1	0	0	1	0	0	2
03	JOSEPH, Max		1-2	0-0	0-2	- 0	2	2	-1	2	- 1	2	0	-1	21
14	SOROLLA, Jaume		1-2	0-0	2-2	- 0	4	4	1	4	0	1	- 1	0	22
22	DAVIDSON, Nick		0-0	0-0	0-0	- 0	0	0	0	0	0	0	0	- 0	1
	Team					- 0	0	0							
	Totals		22-42	4-15	33-42	- 7	30	37	14	81	17	20	4	11	200
	FG % 1st Half: 10-19 52.6 3FG % 1st Half: 3-8 37.5 FT % 1st Half: 16-20 80.0	% 2	nd half: 1	2-23 52 1-7 14 7-22 77.	3% Ga	ame: ame:	22-42 4-15 33-42		52.4% 26.7% 78.6%						Deadball Rebounds 4

Score by periods	1st	2nd	Total
Detroit Mercy	33	41	74
Valparaiso	39	42	81

# Friday, Dec. 30, 2016 Valpo 70, UIC 59

**Game #14** 

### Valparaiso vs UIC 12/30/16 4:00 p.m. at UIC Pavilion (Chicago, Ill.) Valparaiso 70 • 11-3 (1-0 HL)

			Total	3-Ptr		Re	bound	ls							
AN	Player		FG-FGA	FG-FGA	FT-FTA	Off	Def	Tot	PF	TP	A	TO	Blk	Stl	Min
25	PETERS, Alec		5-15	1-5	7-8	3	8	11	3	18	3	1	0	1	38
21	SMITS, Derrik		5-8	0-0	1-2	4	2	6	4	- 11	2	0	0	1	22
11	HAMMINK, Shane		2-7	0-2	0-0	- 0	5	5	2	4	5	4	0	0	31
15	WILLIAMS, Lexus		0-6	0-3	1-2	- 1	1	2	2	- 1	2	2	0	2	29
2	WALKER, Tevonn		8-9	2-2	5-5	- 1	2	3	3	23	0	2	0	2	29
1	BRADFORD, Micah		0-2	0-1	0-0	2	1	3	1	0	1	1	0	0	9
14	SOROLLA, Jaume		2-5	0-0	0-0	3	2	5	3	4	0	1	2	1	18
22	DAVIDSON, Nick		0-0	0-0	0-0	- 0	0	0	0	0	0	0	0	0	0+
3	JOSEPH, Max		3-7	1-3	2-2	- 0	3	3	0	9	3	0	0	1	24
	Team					- 1	2	3				2			
	Totals		25-59	4-16	16-19	15	26	41	18	70	16	13	2	8	200
	FG % 1st Half: 14-34	41.2%	2nd half: 1	1-25 44.	0% G:	ime:	25-59		42.4%						Deadhall
	3FG % 1st Half: 1-8	12.5%	2nd half:	3-8 37.	5% G:	ime:	4-16		25.0%						Rebounds
	FT% 1st Half: 2-4	50.0%	2nd half: 1-	4-15 93.	3% G:	ime:	16-19		84.2%						2
UI	IC 59 • 7-7 (0-1 HL)														

			Total	3-Ptr		Re	boun	ds .							
N/A	Player		FG-FGA	FG-FGA	FT-FTA	Off	Def	Tot	PF	TP	A	TO	Blk	Stl	Min
2	SANTOS, K.J.	f	2-5	1-3	1-1	- 1	2	3	5	6	1	1	0	1	23
32	ROBINSON, Clint	f	0-2	0-0	1-2	- 1	0	- 1	2	- 1	0	1	0	0	7
21	ODIASE, Tai	с	4-9	0-0	3-6	2	5	7	3	- 11	1	0	4	0	37
15	BOAHEN, Godwin	g	5-9	1-3	2-2	2	4	6	5	13	3	3	0	1	30
5	FERGUSON, Tarkus	g	6-12	3-7	1-2	- 0	1	- 1	2	16	2	5	0	3	34
0	MATTHEWS, Dominique		0-1	0-1	0-0	- 0	2	2	0	0	0	0	1	0	7
1	KOLAWOLE, Michael		0-2	0-1	0-0	- 0	1	- 1	- 1	0	0	1	0	0	8
22	GUICE, Kyle		1-3	1-3	0-0	- 0	2	2	- 1	3	5	0	0	0	24
23	OTTEY, Marcus		3-8	0-1	3-4	- 0	2	2	1	9	1	3	0	0	28
4	WHITAKER, Lance		0-1	0-1	0-0	- 0	0	0	0	0	1	0	0	1	2
	Team					2	- 1	3							
	Totals		21-52	6-20	11-17	- 8	20	28	20	59	14	14	5	6	200
	FG % 1st Half: 10-25 40.0%			-27 40	7% G:	ime:	21-52	4	0.4%						Deadha
	3FG % 1st Half: 2-9 22.2%					ime:	6-20		0.0%					1	lebound
	FT % 1st Half: 2-4 50.0%	2	nd half: 9	-13 69	2% G:	ime:	11-17	6	4.7%						3

Score by periods	İst	2nd	Total
Valparaiso	31	39	70
UIC	24	35	59

# **Game #17** Thursday, Jan. 12, 2017 Valpo 78, Youngstown State 62

Official Basketball Box Score -- Game Totals -- Final Statistics Valparaiso vs Youngstown State 01/12/17 7:45 p.m. at Youngstown, Ohio (Beeghly Center)

### Valparaiso 78 • 13-4, 3-1 HL

			Total	3-Ptr		Re	boun	ds							
MA	Player		FG-FGA	FG-FGA	FT-FTA	Off	Def	Tot	PF	TP	A	ТО	Blk	Stl	Min
11	HAMMINK, Shane	f	5-9	1-2	4-4	3	1	- 4	3	15	3	3	- 0	1	20
25	PETERS, Alec	f	6-13	1-3	4-4	- 4	11	15	3	17	2	2	0	1	31
21	SMITS, Derrik	с	1-4	0-0	1-4	- 0	6	6	- 4	3	1	2	0	0	18
00	BRADFORD, Micah	g	1-6	0-4	0-0	- 0	1	- 1	-1	2	2	0	0	0	21
02	WALKER, Tevonn	g	4-8	2-3	2-2	- 0	2	2	3	12	0	0	0	1	23
03	JOSEPH, Max		1-3	0-2	0-0	- 1	1	2	1	2	2	2	0	0	18
05	KARYS, Jason		0-1	0-1	0-0	- 0	0	- 0	-0	- 0	0	0	0	0	- 1
14	SOROLLA, Jaume		6-11	0-0	0-0	2	4	6	1	12	1	2	0	0	20
15	WILLIAMS, Lexus		2-4	1-2	1-2	- 0	0	- 0	2	6	0	1	0	3	17
22	DAVIDSON, Nick		1-1	1-1	0-0	- 1	1	2	1	3	0	0	0	0	14
30	LEVINGSTON SIMON, C.		1-1	0-0	0-0	- 0	0	0	0	2	0	0	0	0	2
33	KISER, John		1-1	0-0	2-2	2	3	5	1	- 4	2	0	0	0	15
	Team					- 1	2	3							
	Totals		29-62	6-18	14-18	14	32	46	20	78	13	12	0	6	200
	FG % 1st Half: 17-34 50.0%			2-28 42			29-62		46.8%						Deadball
	3FG % 1st Half: 2-8 25.0%			-10 40.		ime:	6-18		33.3%						Rebounds
	FT% 1st Half: 5-6 83.3%	2	nd half: 9	-12 75.	0% G:	ime:	14-18		77.8%						2

Youngstown State 62 • 8-10, 2-3 HL

Total 3-Ptr

		LOGI	3-141			DOUL								
MW	Player	FG-FGA	FG-FGA	FT-FTA	Off	Def	Tot	PF	TP	A	TO	Blk	Stl	Min
00	DONLAN, Matt f	3-8	2-7	2-2	- 1	2	3	2	10	0	1	- 0	- 0	21
32	KAUFMAN, Jorden c	3-6	0-0	1-2	3	2	5	2	7	2	0	0	1	21
15	FRANTZ, Brett g	2-5	2-4	0-0	- 0	0	0	3	6	0	2	0	- 0	27
23	SANTIAGO, Francisco g	0-4	0-0	1-1	- 1	4	5	0	1	5	5	0	2	24
24	MORSE, Cameron g	8-16	2-7	0-2	- 0	2	2	-0	18	3	1	0	1	35
00	HARTFIELD, Braun	2-8	0-2	5-6	- 0	4	4	3	9	2	0	1	1	28
02	HAYGOOD, Devin	2-4	0-0	0-4	- 0	1	- 1	4	- 4	0	1	2	1	16
64	FERGUSON, Jeremiah	3-3	0-0	1-2	- 0	1	- 1	0	7	1	0	0	1	8
10	STROLLO, Ryan	0.0	0-0	0-0	- 0	0	0	-0	- 0	0	0	0	- 0	3
11	DAVIS, Latin	0-1	0-0	0-0	- 0	1	- 1	1	- 0	0	0	0	- 0	15
14	WARFORD, Tyler	0.0	0-0	0-0	- 0	0	0	-0	- 0	0	- 0	0	- 0	2
	Team				- 0	2	2							
	Totals	23-55	6-20	10-19	5	19	24	15	62	13	10	3	7	200
	3FG % 1st Half: 5-10 50.0% 2	nd half: 1	1-29 37. -10 10. -14 64.	0% G:	ime:	23-55 6-20 10-19		41.8% 30.0% 52.6%						Deadha Reboum 4,2

Score by periods	İst	2nd	Total
Valparaiso	41	37	78
Youngstown State	30	32	62





**Contact: AARON LEAVITT** Aaron.Leavitt@valpo.edu

Office: 219.464.6953 Cell: 219.476.6680 www.valpoathletics.com

Valpo Sports Media Relations Athletics-Recreation Center 1009 Union Street Valparaiso IN 46383

# **Game #18** Saturday, Jan. 14, 2017 Valpo 78, Cleveland State 67

Official Baskethall Box Score — Game Totals — Final Statistics Valparaiso vs Cleveland State 1/14/17 3:30 pm at Cleveland, Ohio - Wolstein Center

### Valparaiso 78 • 14-4, 4-1 HL

w	Player		FG-FGA	FG-FGA	FT-FTA	Off	Def	Tot	PF	TP	A	TO	Blk	Stl	Min
21	SMITS, Derrik	f	3-4	0-0	3-4	2	3	5	4	9	- 1	2	0	0	20
25	PETERS, Alec	f	9-17	2-4	10-13	1	8	9	3	30	- 1	3	0	0	39
01	BRADFORD, Micah	8	1-6	0.0	0-0	1	1	2	3	2	- 0	1	0	0	13
02	WALKER, Tevonn	8	2-8	0-4	10-10	3	6	9	3	14	0	2	0	1	34
11	HAMMINK, Shane		4-5	0-1	3-4	- 0	1	1	- 4	11	- 1	1	0	0	25
03	JOSEPH, Max		2-3	0-0	4-4	1	1	2	2	8	4	0	0	3	25
14	SOROLLA, Jaume		1-4	0-0	2-2	- 4	- 4	8	-0	- 4	- 0	1	0	0	19
15	WILLIAMS, Lexus		0-5	0-2	0-0	0	5	5	3	0	- 1	- 1	0	0	20
22	DAVIDSON, Nick		0-0	0-0	0-0	- 0	- 0	0	-0	- 0	- 0	0	0	0	1
33	KISER, John		0-0	0-0	0-0	- 0	0	0	0	0	- 1	0	0	0	4
	Team					2	0	2							
	Totals		22-52	2-11	32-37	14	29	43	22	78	9	11	0	- 4	200
	FG % 1st Half: 10-27 37.0% 3FG % 1st Half: 2-7 28.6%					ime:	22-52 2-11		42.3% 18.2%						Deadball Rebound

#### Cleveland State 67 • 5-13, 1-5 HL

			Total	3-Ptr		Re	boun	ds							
**	Player		FG-FGA	FG-FGA	FT-FTA	Off	Def	Tot	PF	TP	A	TO	Blk	Stl	Min
00	SLOAN, Derek	f	0-1	0-0	0-0	-0	1	1	5	- 0	0	- 0	1	1	5
33	FLANNIGAN, Demonte	£	3-9	0-1	3-4	2	2	4	1	9	0	3	3	0	22
03	EDWARDS, Rob	8	6-16	2-7	8-11	1	3	4	2	22	- 1	3	1	2	37
12	THOMAS, Kasheem	8	0-1	0-0	2-4	1	1	2	1	2	- 1	0	0	- 0	19
20	WORD, Bobby	8	5-10	4-9	0-0	0	1	1	5	14	- 1	1	1	1	32
01	CARPENTER, Kenny		2-4	0-0	2-2	- 1	0	1	4	6	0	0	0	1	12
04	WRIGHT, Anthony		0-1	0-1	0-0	- 0	0	0	2	0	0	0	0	0	7
05	BLOUNT, Jibri		2-4	1-2	0-0	0	4	4	4	5	- 1	0	0	1	24
11	HALES, Terrell		0-0	0-0	0-0	- 0	1	1	1	- 0	0	0	1	- 0	- 1
13	MAXWELL, Nelson		3-6	1-2	1-2	0	3	3	1	8	- 1	- 1	0	1	18
21	HASBARGEN, Tim		0-0	0-0	0-0	- 0	0	0	0	- 0	0	0	0	- 0	2
22	CLAYBORNE, Evan		0-0	0-0	1-2	1	0	1	3	1	- 1	0	0	- 0	15
23	HAIRSTON, Jamareus		0-2	0-2	0-0	0	0	0	0	0	0	0	0	0	6
	Team					2	- 1	3							
	Totals		21-54	8-24	17-25	- 8	17	25	29	67	6	8	7	7	200
	FG % 1st Hulf: 8-23 34.8%	,	nd half: 1:	3-31 41.	9% G	ime:	21-54		8.9%						Deadhal
	3FG % 1st Half: 2-9 22.2%			-15 40.			8-24		3.3%						Rebound
	ETEN, by Dalfé 10 16 62 5%	2	of held :	7.0 77	esc C		17.75		260.00						4

ials: Lewis Garrison, Josh White, Courtney Green nical fouls: Valparaiso-None. Cleveland State-None.

Score by periods	1st	2nd	Total
Valparaiso	34	44	78
Cleveland State	28	39	67

Last FG - VALPO 2nd-0036, CSU 2nd-0031. Largest lead - VALPO by 17 2nd-14:18, CSU by 12 1st-12:96. VALPO bet fee 22:46, CSU led for 13:14. Game was tied for 03:38.

Points VALPO	In Paint 28	Off T/O	2nd Chance 19	Fast Break 4	Bench 12
CSU	20	11	5	5	20
	Seo	ne tied - 2	times.		

# **Game #21** Friday, Jan. 27, 2017 Valpo 70, Wright State 55

Official Basketball Box Score - Game Totals -- Final Statistics Wright State vs Valparaiso 01/27/17 7:00 p.m. at Valparaiso, Ind. (ARC)

### Wright State 55 • 14-8 (5-4)

			Total	3-Ptr		Re	boun	ds							
au	Player		FG-FGA	FG-FGA	FT-FTA	Off	Def	Tot	PF	TP	Α	TO	Blk	Stl	Min
00	DAVIS, Steven	í	5-14	1-6	2-2	1	0	1	4	13	0	2	0	0	34
01	MITCHELL, Justin	2	5-14	0-2	1-2	3	13	16	2	11	3	4	0	1	34
05	La TULIP, Mike	g	1-5	0-2	0-0	0	2	2	1	2	- 1	- 1	0	1	20
13	BENZINGER, Grant	8	1-9	0-6	0-0	1	2	3	1	2	4	- 1	0	1	35
24	ALSTORK, Mark	8	5-15	1-7	3-5	0	4	4	4	14	4	2	2	1	31
03	HUGHES, Mark		1-4	1-4	0-0	1	0	1	1	3	2	- 1	0	- 1	20
22	ERNSTHAUSEN, Parker		4-4	0-0	0-0	0	1	1	2	8	- 1	0	0	0	18
33	CUSTER, Ryan		1-3	0-1	0-0	1	1	2	1	2	0	0	0	0	8
	Team					4	1	5							
	Totals		23-68	3-28	6-9	11	24	35	16	55	15	11	2	5	200
	FG % 1st Half: 11-34 32.4%					ime:	23-68		3.8%						Deadball
	3FG % 1st Half: 0-11 0.0%					ime:	3-28		0.7%					- 1	Rebounds
															1.2

### Valparaiso 70 • 17-4 (7-1)

			Total	3-Ptr		Re	boun	ds							
m	Player		FG-FGA	FG-FGA	FT-FTA	Off	Def	Tot	PF	TP	Α	TO	$\operatorname{Blk}$	Stl	Min
25	PETERS, Alec	- (	7-15	1-4	10-11	2	12	14	3	25	4	- 1	0	0	34
21	SMITS, Derrik	c	1-1	0-0	0-0	0	0	0	5	2	- 1	0	0	1	14
01	BRADFORD, Micah	8	3-5	1-3	0-0	0	- 1	1	2	7	0	2	0	0	13
02	WALKER, Tevonn	8	4-9	1-6	3-3	0	6	6	2	12	0	2	1	2	31
11	HAMMINK, Shane	8	4-10	3-5	4-6	0	2	2	2	15	- 1	3	0	0	31
03	JOSEPH, Max		1-4	0-2	0-0	0	3	3	0	2	- 1	0	1	3	25
14	SOROLLA, Jaume		2-4	0-0	0-0	0	3	3	3	4	- 1	1	3	1	26
15	WILLIAMS, Lexus		1-3	1-3	0-0	0	4	4	0	3	2	- 1	1	0	20
33	KISER, John		0-0	0-0	0-0	0	2	2	0	0	2	0	0	0	6
	Team					1	3	4				2			
	Totals		23-51	7-23	17-20	3	36	39	17	70	12	12	6	7	200
				-26 34.			23-51		45.1%						Deadball
				10 20.		ime:	7-23		30.4%						Rebounds 2
	FT% 1st Half: 5-7 7	1.4% 2	nd half: 12	2-13 92.	3% G:	ime:	17-20		85.0%						- 4

Score by periods	1st	2nd	Total
Wright State	23	32	55
Valparaiso	38	32	70

# **Game #19** Monday, Jan. 16, 2017 Valpo 80, Green Bay 56

٠.	cen bay 50 - 11-7 (5-1)													
		Total	3-Ptr		Rel	boun	ds .							
nu	Player	FG-FGA	FG-FGA	FT-FTA	Off	Def	Tot	PF	TP	A	TO	BIk	Stl	Min
01	KANTER, Kerem	5-13	0-3	0-1	- 1	3	- 4	- 0	10	- 0	2	- 0	- 0	16
45	LOWE, Kenneth	2-6	0-0	0-0	5	5	10	1	4	2	0	1	- 1	24
((2	BOTZ, Turner	1-4	1-4	0-0	- 1	2	3	1	3	1	0	0	- 1	20
03	SMALL, Khalil	3-7	1-3	0-0	- 1	3	- 4	1	7	2	1	0	0	22
12	ANDERSON, Trevor	1-5	1-4	0-0	- 0	0	0	2	3	1	- 1	0	- 1	23
00	JONES, Warren	1-7	1-4	2-2	2	- 1	3	1	5	5	0	1	0	19
21	HANKERSON, Kameron	1-3	0-0	0-0	- 0	0	0	- 0	2	- 0	0	0	- 0	11
23	HURDLE, Jamar	4-9	1-1	2-2	- 1	- 1	2	- 4	11	0	1	0	0	13
32	FINDLAY, Tevin	2-5	0-1	0-0	- 0	3	3	- 0	4	- 0	0	0	- 0	16
34	COOPER, Charles	1-7	0-1	1-2	- 1	4	5	2	3	1	2	1	0	20
42	JESPERSON, David	1-5	1-4	1-2	- 0	4	- 4	1	4	1	0	1	- 0	16
	Team				- 0	- 1	1							
	Totals	22-71	6-25	6-9	12	27	39	13	56	13	7	4	3	200
						22-71		51.0%						Deadball
					ime:	6-25 6-9		24.0% 56.7%						Rebounds 1

au	Player		FG-FGA	FG-FGA	FT-FTA	Off	Def	Tot	PF	TP	A	TO	BIk	Stl	Min
25	PETERS, Alec	£	8-14	3-6	1-2	2	14	16	1	20	4	- 1	- 0	2	32
21	SMITS, Derrik	c	3-10	0-0	0-1	3	3	6	1	6	0	1	2	0	20
01	BRADFORD, Micah	g	4-8	2-5	1-1	- 0	2	2	2	11	2	- 1	0	- 1	21
02	WALKER, Tevonn	g	6-10	0-1	1-1	2	8	10	1	13	3	0	0	- 1	23
11	HAMMINK, Shane	g	4-8	2-4	2-3	0	5	5	0	12	1	2	0	- 0	31
03	JOSEPH, Max		2-5	2-3	0-0	0	3	3	1	6	5	0	0	- 1	18
(6	KARYS, Jason		0-2	0-2	0-0	- 0	0	0	0	0	0	0	0	- 0	2
14	SOROLLA, Jaume		3-6	0-0	2-2	- 1	3	- 4	1	8	2	1	0	0	18
15	WILLIAMS, Lexus		0-2	0-1	0-0	- 1	0	- 1	2	- 0	0	- 1	0	- 0	17
22	DAVIDSON, Nick		0.0	0-0	0-0	- 1	0	1	0	0	0	0	0	0	4
30	LEVINGSTON SIMON, C.		1-2	0-0	0-0	- 1	0	- 1	1	2	0	0	0	- 0	2
33	KISER, John		1-2	0-0	0-0	0	0	0	1	2	0	0	0	0	12
	Team					- 1	- 1	2				- 1			
	Totals		32-69	9-22	7-10	12	39	51	11	80	17	8	2	5	200
	FG % 1st Half: 13-34 38.2% 3FG % 1st Half: 4-10 40.0% FT % 1st Half: 5-7 71.4%	2	and half: 5	0-35 54 -12 41 2-3 66	7% Ga	anc:	32-69 9-22 7-10		6.4% 0.9% 0.0%						Deadball Rebounds 1

Officials: Gene Steratore, Terry Oglesby, Brian Dorsey Technical fouls: Green Bay-None, Valpaniso-None,

Score by periods	1st	2nd	Total		In	Off	2nd
Green Bay	28	28	56	Points GB	Paint 24	T/O	Chance 10
Valparaiso	35	45	80	VALPO	40	11	15

## **Game #22** Sunday, Jan. 29, 2017 Valpo 65, Northern Kentucky 58

Official Basketball Box Score -- Game Totals -- Final Statistics Northern Kentucky vs Valparaiso 01/29/17 1:30 p.m. at Valparaiso, Ind. (ARC)

### Northern Kentucky 58 \* 14-9 (5-5)

πu	Player		FG-FGA	FG-FGA	FT-FTA	Off	Def	Tot	PF	TP	A	TO	$\operatorname{Bl\!k}$	Stl	Min
01	GARNETT, Jordan	ſ	2-3	0-1	0-0	2	0	2	2	4	2	0	0	- 1	20
23	WILLIAMS, Carson	f	1-3	0-0	0-2	- 1	2	3	0	2	0	0	-1	0	20
34	MCDONALD, Drew	f	4-12	1-5	1-4	2	4	6	4	10	2	3	2	0	32
25	MURRAY, Cole	g	3-9	3-9	0-0	- 1	5	6	4	9	2	0	0	0	34
30	HOLLAND II, Lavone	g	5-10	2-4	1-2	- 1	6	7	- 1	13	5	3	0	2	33
04	GARRETT, Jeff		0-1	0-0	0-0	0	- 1	1	2	0	0	0	0	2	11
11	FAULKNER, Mason		3-9	2-5	0-0	- 0	0	0	4	8	0	2	0	2	20
13	GILLIS, Brennan		2-2	0-0	0-0	0	0	0	-1	4	0	1	0	0	8
32	WALTON, Dantez		3-9	2-7	0-0	- 0	0	0	2	8	1	0	0	-0	22
	Team					- 1	3	4							
	Totals		23-58	10-31	2-8	8	21	29	20	58	12	9	3	7	200
	FG % 1st Half: 14-31 45.2%					ame	23-58		39.7%						Deadball
	3FG % 1st Half: 9-19 47.4%					ame:	10-31		32.3%					1	Rebounds

### Valparaiso 65 • 18-4 (8-1)

			Total	3-Ptr		Re	boun	ds							
πu	Player		FG-FGA	FG-FGA	FT-FTA	Off	Def	Tot	PF	TP	A	TO	$\operatorname{Bl\!k}$	Stl	Min
25	PETERS, Alec	ſ	4-15	2-8	6-7	1	11	12	1	16	3	5	0	3	39
21	SMITS, Demik	c	0-0	0-0	1-2	0	- 1	1	2	1	0	1	-1	0	12
01	BRADFORD, Micah	g	3-6	3-5	0-0	- 0	2	2	2	9	1	2	0	- 1	22
((2	WALKER, Tevonn	8	1-10	0-2	1-2	5	6	11	2	3	2	0	0	0	31
11	HAMMINK, Shane	8	7-13	3-7	4-4	-1	3	4	-1	21	2	3	0	0	34
03	JOSEPH, Max		1-3	0-2	0-0	- 1	- 1	2	3	2	3	0	- 1	0	19
14	SOROLLA, Jaume		4-4	0-0	0-0	2	- 1	3	-1	8	1	0	- 1	0	22
15	WILLIAMS, Lexus		1-3	1-3	0-0	- 0	2	2	0	3	1	2	0	0	14
33	KISER, John		1-1	0-0	0-0	-1	- 1	2	-1	2	1	0	- 1	0	7
	Team					4	-1	5				-1			
	Totals		22-55	9-27	12-15	15	29	44	13	65	14	14	4	4	200
	FG % 1st Half: 14-29 48.			26 30.			22-55		10.0%						Deadball
	3FG % 1st Half: 5-12 41.	7% 2	nd half: 4	·15 26.	7% Gs	ime	9-27		33.3%					1	Lebounds

Score by periods	İst	2nd	Total
Northern Kentucky	37	21	58
Valparaiso	38	27	65



# Game #20 Sunday, Jan. 22, 2017 Valpo 96, UIC 65

Official Basketball Box Score -- Game Totals -- Final Statistics

UIC vs Valparaiso 01/22/17 2:00 p.m. at Valparaiso, Ind. (ARC)

### UIC 65 • 11-9 (4-3)

		Total	3-Ptr		Re	boun	ds							
MA	Player	FG-FGA	FG-FGA	FT-FTA	Off	Def	Tot	PF	TP	A	TO	Blk	Stl	M
02	SANTOS, K.J. f	0-8	0-3	6-6	- 1	2	3	- 4	6	1	- 0	1	- 0	- 2
21	ODIASE, Tai c	3-6	0.0	2-3	2	0	2	3	8	- 0	3	0	1	
00	KOLAWOLE, Michael g	4-8	0.0	1-2	- 1	3	- 4	- 1	9	- 0	5	0	0	- 2
05	FERGUSON, Tarkus g	3-7	1-2	5-6	- 0	5	5	2	12	6	- 4	0	1	
15	BOAHEN, Godwin g	1-4	0-2	1-2	1	4	5	4	3	2	1	- 0	0	
00	MATTHEWS, Dominique	4-12	2-4	2-6	- 1	4	5	4	12	2	1	0	1	
03	THOMAS, Hassan	0-4	0-1	2-2	- 1	0	- 1	0	2	- 0	0	0	0	
22	GUICE, Kyle	2-4	2-4	0-0	- 0	3	3	2	6	- 0	0	0	0	
32	ROBINSON, Clint	2-5	0-0	3-4	3	1	4	3	7	- 0	2	1	0	
	Team				- 1	2	3	1						
	Totals	19-58	5-16	22-31	11	24	35	24	65	11	16	2	3	21
	FG % 1st Half: 9-28 32.1% 2	nd half: 10	0-30 33.	3% G:	ime:	19-58		52.8%						Dead
	3FG % 1st Half: 2-5 40.0% 2	nd half: 3	-11 27.	3% G:	ime:	5-16		31.3%						Rebox

			Total	3-Ptr		Re	boun	ds							
MA	Player		FG-FGA	FG-FGA	FT-FTA	Off	Def	Tot	PF	TP	A	TO	Blk	Stl	Min
25	PETERS, Alec	f	12-20	1-5	5-5	3	7	10	2	30	2	- 0	1	1	23
21	SMITS, Derrik	c	1-1	0-0	0-0	- 0	1	- 1	2	2	1	0	3	- 0	13
- 00	BRADFORD, Micah	g	0-2	0-0	0-2	- 0	2	2	3	- 0	- 0	2	0	- 0	22
02	WALKER, Tevonn	g	0-3	0-1	3-4	- 0	5	5	4	3	2	1	0	2	24
11	HAMMINK, Shane	g	7-13	1-3	9.9	- 0	3	3	- 1	24	5	2	0	1	28
03	JOSEPH, Max		3-3	2-2	2-2	- 0	2	2	4	10	0	1	0	- 0	14
05	KARYS, Jason		0-1	0-0	2-2	- 0	- 0	0	0	2	- 0	- 0	- 0	- 0	3
14	SOROLLA, Jaume		5-8	0-0	2-2	- 1	5	6	- 4	12	0	1	0	- 0	27
15	WILLIAMS, Lexus		2-3	1-1	2-2	- 0	3	3	- 1	7	1	1	0	1	19
22	DAVIDSON, Nick		2-3	1-1	0-0	- 0	0	0	- 1	5	0	0	0	- 0	10
33	KISER, John		0-2	0-1	1-2	- 1	2	3	- 4	- 1	2	0	0	1	17
	Team					- 0	2	2				1			
	Totals		32-59	6-14	26-30	5	32	37	26	96	13	9	4	6	200
				i-28 53.			32-59		54.2%						Deadhal
				L7 57.		ime:	6-14		42.9%					1	Rebound
	FT % 1st Half: 14-14 1	00.0% 2	nd half: 12	2-16 75.	0% G:	ime:	26-30		86.7%						1

100,07% 2nd ha cials: Brooks Wells, Lewis Garrison, Edwin Young nical fouls: UIC-TEAM. Valparaiso-None. idance: 3881

Score by periods	İst	2nd	Total
UIC	26	39	65
Valparaiso	50	46	96

# **Game #23** Thursday, Feb. 2, 2017

Valpo 71, Milwaukee 53 Valparaiso vs Milwaukee 02/02/17 7 p.m. at Milwaukee, Wis. (UWM Panther Arena)

			Total	3-Ptr		Re	boun	ds							
MA	Player		FG-FGA	FG-FGA	FT-FTA	Off	Def	Tot	PF	TP	A	TO	Blk	Stl	Min
25	PETERS, Alec	f	5-12	4-5	8-8	1	6	7	- 4	22	2	2	- 0	1	36
21	SMITS, Derrik	с	1-1	0.0	0-0	- 0	1	- 1	2	2	1	3	0	1	18
01	BRADFORD, Micah	g	5-8	3-4	1-2	- 0	5	5	2	14	1	2	0	- 0	32
02	WALKER, Tevonn	g	2-7	1-3	2-2	1	5	6	2	7	1	2	0	1	27
11	HAMMINK, Shane	g	5-11	1-4	1-2	1	5	6	3	12	3	1	0	2	29
03	JOSEPH, Max		2-3	0-1	1-1	- 0	2	2	0	5	2	1	0	- 0	21
05	KARYS, Jason		0-0	0.0	0-0	- 0	0	0	0	- 0	0	1	0	- 0	1
14	SOROLLA, Jaume		3-3	0-0	3-6	- 0	3	3	- 1	9	1	0	1	- 0	21
15	WILLIAMS, Lexus		0-3	0-2	0-0	- 0	0	0	1	- 0	0	0	0	- 0	9
22	DAVIDSON, Niek		0-0	0.0	0-0	- 0	0	0	0	- 0	0	0	0	- 0	1
30	LEVINGSTON SIMON, C.		0-0	0-0	0-0	- 0	0	0	0	- 0	0	0	0	1	1
33	KISER, John		0-0	0.0	0-0	- 0	2	2	0	- 0	0	0	0	- 0	4
	Team					2	0	2							
	Totals		23-48	9-19	16-21	5	29	34	15	71	11	12	1	6	200
	FG % 1st Half: 10-26 38.5%			3-22 59.			23-48		7.9%						Deadhall
	3FG % 1st Half: 5-11 45.5% FT % 1st Half: 1.1 100.0%			4-8 50.		me:	9-19		7.4%					1	lebounds 5
	FT % 1st Half: 1-1 100.0%	2	nd half: 1	5-20 75.	10% Gia	me:	16-21		6.2%						

Milwaukee 53 • 8-16, 4-7 HL

			Total	3-Ptr		Re	bouni	ds .							
MW	Player		FG-FGA	FG-FGA	FT-FTA	Off	Def	Tot	PF	TP	A	TO	Blk	Stl	Min
50	PRAHL, Brett	f	2-4	0-0	3-5	- 0	2	2	0	7	0	0	- 0	- 0	15
03	STULL, Brock	8	3-7	1-3	0-0	- 0	3	3	2	7	1	2	0	1	28
04	JOHNSON, Jeremy	8	4-8	2-5	1-2	1	1	2	2	11	0	1	0	- 0	27
05	WICHMANN, Cody	g	6-16	4-12	1-1	1	2	3	3	17	1	1	0	2	34
13	HAAS, August	g	1-2	0-0	0-2	- 0	2	2	4	2	6	1	- 0	- 0	27
00	BARNES, Bryce		0-2	0-1	0-0	- 0	1	- 1	1	0	0	0	0	0	9
00	BELL, Jeremiah		2-7	0-3	1-3	- 0	6	6	2	5	3	2	0	2	26
15	PETERSON, Baylor		0-0	0.0	0-0	- 0	0	- 0	0	0	0	0	1	0	1
21	STUDER, Dan		0-0	0-0	0-0	- 0	0	- 0	0	0	0	0	0	- 0	1
24	NZE, Bryce		2-4	0-0	0-0	3	2	5	4	- 4	1	4	0	0	24
31	HARVEY, Cameron		0-2	0-1	0-0	- 0	0	- 0	1	0	0	1	0	- 0	8
	Team					- 0	0	- 0				1			
	Totals		20-52	7-25	6-13	5	19	24	19	53	12	13	1	5	200
	FG % 1st Half: 8-24 33.			2-28 42			20-52		8.5%						kadball
	3FG % 1st Half: 1-7 14.			-18 33.			7-25		8.0%					R	abounds
	FT% 1st Half: 2-6 33.	7% 2	nd half: 4	L7 57.	1% Ga	me:	6-13	4	6.2%						5,1

Score by periods	1st	2nd	Total
Valparaiso	26	45	71
Milwaukee	19	34	53





### 2016-17 Crusader

# Men's Basketball Game Notes

**Contact: AARON LEAVITT** Aaron.Leavitt@valpo.edu

Office: 219.464.6953 Cell: 219.476.6680 www.valpoathletics.com Valpo Sports Media Relations Athletics-Recreation Center 1009 Union Street Valparaiso IN 46383

# **Game #24** Saturday, Feb. 4, 2017 Green Bay 86, Valpo 69

Official Basketball Box Score – Game Totals – Final Statistics Valparaiso vs Green Bay 2/4/17 12:00 PM at Green Bay, Wis. (Resch Center)

#### Valparaiso 69 • 19-5, 9-2 HL

aur	Player		FG-FGA	FG-FGA	FT-FTA	Off	Def	Tot	PF	TP	A	TO	Blk	Stl	Min
11	HAMMINK, Shane	ſ	4-9	3-5	1-2	-0	4	4	4	12	3	3	0	1	24
25	PETERS, Alec	- 1	7-12	3-6	3-4	3	5	8	1	20	2	4	0	0	39
21	SMITS, Derrik	c	1-2	0-0	0-0	0	1	- 1	1	2	0	2	1	0	10
01	BRADFORD, Micah	8	2-8	0-4	1-2	-1	1	2	2	5	0	- 1	0	0	22
02	WALKER, Tevonn	8	6-16	1-7	3-6	1	6	7	4	16	2	1	0	0	31
03	JOSEPH, Max		3-4	1-2	2-3	1	1	2	5	9	- 1	- 1	0	1	25
14	SOROLLA, Jaume		1-3	0-0	0-0	- 0	0	0	5	2	2	1	2	0	18
15	WILLIAMS, Lexus		0-4	0-2	0-0	- 0	0	0	0	0	- 1	0	1	1	16
33	KISER, John		1-2	0-1	1-1	1	4	5	2	3	- 1	0	0	2	15
	Team					0	3	3				- 1			
	Totals		25-60	8-27	11-18	7	25	32	24	69	12	14	4	5	200
	FG % 1st Half: 15-32 46.99 3FG % 1st Half: 4-12 33.39 FT % 1st Half: 0-0 0.09	6 2	nd half: 4	1-28 35. -15 26. -18 61.	7% Ga	me:	25-60 8-27 11-18	- 2	11.7% 19.6% 51.1%						Deadball lebounds 2

#### Green Bay 86 • 15-9, 9-3 HL

			Total	3-Ptr		Re	boun	ds							
au	Player		FG-FGA	FG-FGA	FT-FTA	Off	Def	Tot	PF	TP	A	TO	Blk	Stl	Min
01	KANTER, Kerem		6-14	2-3	3-6	2	7	9	2	17	0	0	0	0	22
45	LOWE, Kenneth		4-10	0-0	3-4	2	3	5	1	11	2	- 1	0	3	29
02	BOTZ, Turner		4-8	4-7	0-0	3	5	8	2	12	- 1	0	1	0	27
03	SMALL, Khalil	1	3-8	0-1	2-2	5	4	9	3	8	0	3	0	1	28
32	FINDLAY, Tevin		1-6	0-2	1-2	2	5	7	0	3	- 7	0	0	1	20
00	JONES, Warren		2-6	0-1	8-11	2	2	4	4	12	3	- 1	0	0	27
23	HURDLE, Jamar		4-8	0-1	0-0	2	0	2	4	8	0	- 1	0	2	10
34	COOPER, Charles		4-8	0-1	7-10	- 0	5	5	2	15	- 1	2	0	1	29
42	JESPERSON, David		0-0	0-0	0-0	- 0	0	0	0	0	0	0	0	0	8
	Team					2	2	4							
_	Totals		28-68	6-16	24-35	20	33	53	18	86	14	8	1	8	200
	FG % 1st Half: 16-31	51.6%	2nd half: 13			ime:	28-68		11.2%						Deadball
	3FG % 1st Half: 5-10		2nd half:			ime:	6-16		7.5%					3	lebounds
	ETFO to Half C 11	C 4 C8/	2-21-16 11	20 75	mr c.		24.25		10.707						6

Score by periods	lst	2nd	Total
Valparaiso	34	35	69
Green Bay	43	43	86

# **Game #25** Thursday, Feb. 9, 2017 Valpo 78, Cleveland State 57

Official Basketball Box Score -- Game Totals -- Final Statistics Cleveland State vs Valparaiso 02/09/17 7:00 p.m. at Valparaiso, Ind. (ARC)

			Total	3-Ptr		Ro	boun	ds							
n w	Player		FG-FGA	FG-FGA	FT-FTA	Off	Def	Tot	PF	TP	A	TO	Blk	Stl	Min
00	SLOAN, Derek	f	2-2	0-0	1-1	- 0	- 1	- 1	3	5	- 1	2	0	- 0	16
33	FLANNIGAN, Demonte	£	4-14	0.0	0.0	2	3	5	1	8	2	- 1	0	0	23
03	EDWARDS, Rob	g	5-14	1-4	4-6	- 0	7	7	3	15	2	2	0	- 0	32
12	THOMAS, Kasheem	g	3-6	1-3	0-0	- 0	2	2	2	7	1	2	0	- 1	23
20	WORD, Bobby	g	1-5	0-3	0.0	2	0	2	1	2	2	0	0	- 0	23
01	CARPENTER, Kenny		6-14	1-4	0.0	3	3	6	0	13	2	2	0	- 1	22
04	WRIGHT, Anthony		1-2	0-0	0.0	2	2	- 4	1	2	- 1	0	0	0	14
(6	BLOUNT, Jibri		0-1	0-1	0.0	0	0	0	1	0	1	2	0	2	8
11	HALES, Terrell		0-1	0-1	0.0	- 0	0	- 0	- 0	0	- 0	0	0	- 1	8
13	MAXWELL, Nelson		0-0	0.0	2-2	- 0	1	1	1	2	0	0	0	0	7
22	CLAYBORNE, Evan		0-0	0-0	0-2	2	2	- 4	- 0	0	- 0	0	0	- 1	13
23	HAIRSTON, Jamarcus		0-1	0-1	0.0	- 0	1	1	1	0	0	0	0	0	4
55	LEVITT, Daniel		1-2	1-2	0.0	- 0	0	- 0	1	3	- 0	0	0	- 0	7
	Team					- 0	0	0							
	Totals		23-62	4-19	7-11	11	22	33	15	57	12	11	0	6	200
	PG % 1st Half: 10-27 37.0%	2	nd half: 13	3-35 37.	.1% G:	ette:	23-62		97.1%						Deadball
	3FG % 1st Half: 2-9 22.2%	- 2	nd half: 2	-10 20	0% G:	ritic:	4-19	- :	21.1%						Rebounds
	FT% for Helf 2.2 100.0%	- 2	od half 1	.0 55	6% G:	with pro-	7-11		376%						1

#### Valparaiso 78 \* 20-5 (10-2)

au	Player		FG-FGA	FG-FGA	FT-FTA	Off	Def	Tot	PF	TP	A	TO	Blk	Stl	Min
25	PETERS, Alec	f	5-10	2-5	0-1	2	12	14	0	12	4	- 1	0	1	31
21	SMITS, Dernik	c	5-7	0-0	0.0	- 1	1	2	1	10	5	2	1	1	22
01	BRADFORD, Micah	g	1-5	1-4	0-2	- 0	2	2	1	3	3	- 1	0	- 1	17
02	WALKER, Tevonn	g	2-7	0-1	2-2	- 0	1	1	3	6	1	0	0	- 0	19
11	HAMMINK, Shane	ĸ	6-11	2-5	1-3	- 0	2	2	1	15	4	- 1	0	- 1	27
03	JOSEPH, Max		3-7	0-3	0.0	0	2	2	2	6	- 1	- 1	0	- 1	25
(6	KARYS, Jason		1-2	1-2	0-0	0	0	0	0	3	0	- 1	0	- 0	3
14	SOROLLA, Jaume		5-7	0.0	2-2	3	5	8	1	12	3	0	0	0	16
15	WILLIAMS, Lexus		4-5	1-2	0.0	0	0	0	2	9	- 1	2	0	2	19
22	DAVIDSON, Nick		0-0	0.0	0.0	0	0	0	0	0	0	0	0	0	6
30	LEVINGSTON SIMON, C.		0-1	0.0	0.0	- 0	0	- 0	1	0	0	0	0	- 0	3
33	KISER, John		0-0	0.0	2-2	- 1	2	3	0	2	0	0	0	0	12
	Team					- 3	4	7							
Π	Totals		32-62	7-22	7-12	10	31	41	12	78	22	9	1	7	200
	FG % 1st Half: 19-33 57.6%	2	nd half: 13	5-29 44.	8% Ga	mc	32-62		1.6%						Deadball
	3FG % 1st Half: 6-13 46.2%	- 2	nd half:	1-9 11.	1% Gs	ritic	7-22		1.8%					1	Rebound
	PPR 1-114 OR OW	- 2	- 43 - 36 - 9	12 50	W C.		7.17		10.707						3

Score by periods	1st	2nd	Total
Cleveland State	24	33	57
Valparaiso	44	34	78

Points	Paint	T/O	Chance	Break	Bench
CSU	22	8	11	2	20
VALPO	44	11	16	8	32

# **Game #26** Saturday, Feb. 11, 2017 Valpo 82, Youngstown State 72

Official Basketball Box Score — Game Totals — Final Statistics Youngstown State vs Valparaiso 02/11/17 7:00 p.m. at Valparaiso, Ind. (ARC)

Yo	ungstown State 72 • 10-17 (4-10	•													
			Total	3-Ptr		Re	boun	ds							
MN	Player		FG-FGA	FG-FGA	FT-FTA	Off	Def	Tot	PF	TP	A	TO	Blk	Stl	Min
02	HAYGOOD, Devin	f	0-2	0-0	0-0	- 0	2	2	5	- 0	- 0	2	2	- 0	12
00	HARTFIELD, Braun	g	4-9	2-3	5-6	2	4	6	5	15	1	1	1	0	35
15	FRANTZ, Brett	g	0-4	0-2	1-2	- 0	1	- 1	0	1	1	0	0	1	10
23	SANTIAGO, Francisco	g	6-13	1-3	2-2	3	4	7	3	15	2	1	0	1	31
24	MORSE, Cameron	g	7-20	4-10	7-8	- 0	4	4	0	25	2	1	0	- 0	37
00	DONLAN, Matt		3-6	3-6	0-0	- 0	2	2	4	9	1	1	0	1	31
04	FERGUSON, Jeremiah		0-0	0-0	0-0	- 0	0	- 0	0	- 0	0	0	0	- 0	0+
11	DAVIS, Latin		0-2	0-2	0-0	- 0	1	- 1	1	0	1	0	0	1	11
22	WILLIAMS, Rahim		1-3	0-0	0-0	- 1	1	2	0	2	0	0	0	- 0	6
32	KAUFMAN, Jorden		2-7	0-0	1-2	- 4	3	7	5	5	1	1	0	0	27
	Team					2	4	6							
	Totals		23-66	10-26	16-20	12	26	38	23	72	9	7	3	4	200
	FG % 1st Half: 11-31 35.5% 3FG % 1st Half: 5-14 35.7%	2	nd half: 5	2-35 34	7% G:	ime:	23-66 10-26	3	4.8% 8.5%						Deadball Rebounds 2
	FT % 1st Half: 6-8 75.0%	2	nd half: 10	)-12 83.	3% G:	ime:	16-20	8	0.0%						

#### Valnaraiso 82 • 21-5 (11-2)

			Total	3-Ptr		Re	boun	ds							
WW	Player		FG-FGA	FG-FGA	FT-FTA	Off	Def	Tot	PF	TP	A	TO	Blk	Stl	Min
23	PETERS, Alec	f	6-13	2-5	8-9	- 1	6	7	3	22	- 0	2	- 0	0	29
21	SMITS, Derrik	с	0-1	0-0	0-0	- 1	5	6	2	0	2	1	1	0	18
00	BRADFORD, Micah	g	1-3	0-1	2-2	- 0	1	- 1	2	- 4	2	2	0	0	19
12	WALKER, Tevonn	g	5-12	2-4	2-3	- 0	6	6	5	14	1	1	0	0	31
11	HAMMINK, Shane	g	8-14	2-5	5-5	3	4	7	0	23	2	0	1	2	32
03	JOSEPH, Max		0-2	0-1	0-0	- 0	0	0	4	0	1	0	0	1	13
14	SOROLLA, Jaume		3-4	0-0	2-4	- 0	4	4	2	8	0	1	3	2	24
15	WILLIAMS, Lexus		4-6	2-3	1-3	- 0	2	2	- 0	- 11	1	0	0	0	17
22	DAVIDSON, Nick		0-1	0-0	0-0	- 0	0	0	0	0	2	0	0	0	8
33	KISER, John		0-0	0-0	0-0	- 1	2	3	2	0	0	2	0	0	9
	Team					- 1	2	3							
	Totals		27-56	8-19	20-26	7	32	39	20	82	11	9	5	5	200
	FG % 1st Half: 16-31 51.6%	. 2	nd half: 11	-25 44.	0% G:	ime:	27-56		48.2%						Deadbal
	3FG % 1st Half: 6-11 54.5%					ime:	8-19		42.1%						Rebound

Officials: Bill Ek, Mark Riggs, Tyler Kumpf Technical fouls: Youngstown State-None. Valparaiso-None Attendance: 4823

Score by periods	İst	2nd	Total
Youngstown State	33	39	72
Valeuraiso	43	39	82

### 2016-2017 Valparaiso Men's Basketball Valparaiso Combined Team Statistics (as of Feb 11, 2017) All games

RECORD:	OVERALL	HOME	AWAY	NEUTRAL
ALL GAMES	21-5	14-2	5-3	2-0
CONFERENCE	11-2	7-1	4-1	0-0
NON-CONFERENCE	10-3	7-1	1-2	2-0

					Total		3-Poir	nt	F-Thro	W		Rebou	nds									
##	Player	gp-gs	min	avg	fg-fga	fg%	3fg-fga	3fg%	ft-fta	ft%	off	def	tot	avg	pf	dq	a	to	blk	stl	pts	avg
25	PETERS, Alec	26-26	922	35.5	193-417	.463	49-140	.350	166-185	.897	74	205	279	10.7	56	0	57	67	10	23	601	23.1
11	HAMMINK, Shane	26-26	829	31.9	136-272	.500	29-91	.319	103-126	.817	24	81	105	4.0	51	1	72	71	7	27	404	15.5
02	WALKER, Tevonn	24-24	688	28.7	86-208	.413	23-74	.311	79-97	.814	36	99	135	5.6	73	1	30	32	1	28	274	11.4
23	ADEKOYA, Jubril	9-9	260	28.9	26-58	.448	7-14	.500	18-24	.750	11	35	46	5.1	33	2	6	22	5	11	77	8.6
14	SOROLLA, Jaume	25-3	453	18.1	54-104	.519	0-0	.000	25-35	.714	38	69	107	4.3	50	1	15	23	23	5	133	5.3
15	WILLIAMS, Lexus	26-16	611	23.5	48-119	.403	22-68	.324	17-25	.680	6	56	62	2.4	48	0	54	38	4	36	135	5.2
03	JOSEPH, Max	25-2	535	21.4	39-97	.402	12-39	.308	31-45	.689	18	46	64	2.6	61	2	46	23	9	21	121	4.8
01	BRADFORD, Micah	26-10	354	13.6	35-112	.313	18-62	.290	14-22	.636	4	36	40	1.5	34	0	19	28	0	7	102	3.9
21	SMITS, Derrik	26-14	310	11.9	34-72	.472	0-3	.000	12-27	.444	16	38	54	2.1	53	1	18	25	14	4	80	3.1
22	DAVIDSON, Nick	17-0	135	7.9	7-20	.350	4-11	.364	5-6	.833	5	12	17	1.0	9	0	14	5	1	0	23	1.4
33	KISER, John	18-0	127	7.1	8-14	.571	0-3	.000	6-7	.857	9	22	31	1.7	14	0	12	3	2	3	22	1.2
05	KARYS, Jason	8-0	14	1.8	2-8	.250	2-7	.286	2-2	1.000	0	1	1	0.1	1	0	1	3	0	0	8	1.0
30	LEVINGSTON SIMON,	7-0	12	1.7	2-5	.400	0-0	.000	0-0	.000	1	0	1	0.1	4	0	0	0	0	1	4	0.6
	Team										39	48	87					12				
	Total	0	5250		670-1506	.445	166-512	.324	478-601	.795	281	748	1029	0.0	487	8	344	352	76	166	1984	0.0
	Opponents	0	5250		636-1575	.404	186-588	.316	329-481	.684	266	611	877	0.0	537	-	333	331	84	167	1787	0.0

TEAM STATISTICS	VALPO	OPP		Date	Opponent		Score	Att.
SCORING	1984	1787	_	11/11/16	SOUTHERN UTAH	W	79-65	3560
Points per game	76.3	68.7		11/12/16	TRINITY CHRISTIAN	W	89-75	2588
Scoring margin	+7.6	-		11/14/16	COPPIN STATE	W	78-58	1972
FIELD GOALS-ATT	670-1506	636-1575		11-17-16	at Oregon	L	54-76	7509
Field goal pct	.445	.404		11-21-16	vs Alabama	W	68-60	2107
3 POINT FG-ATT	166-512	186-588		11/23/16	vs BYU	W	92-89	0
3-point FG pct	.324	.316		11/27/16	BALL STATE	W	79-73	3166
3-pt FG made per game	6.4	7.2		11/29/16	RHODE ISLAND	W	65-62	4149
FREE THROWS-ATT	478-601	329-481		12-7-16	at KENTUCKY	L	63-87	21805
Free throw pct	.795	.684		12/10/16	at Missouri State	W	84-81	6147
F-Throws made per game	18.4	12.7		12/17/16	INDIANA STATE	W	89-71	2172
REBOUNDS	1029	877		12/22/16	SANTA CLARA	Lo2	80-87	1854
Rebounds per game	39.6	33.7		12/28/16	CHICAGO STATE	W	80-61	2024
Rebounding margin	+5.8	-	*	12/30/16	at UIC	W	70-59	3826
ASSISTS	344	333	*	01/06/17	OAKLAND	L	66-78	3872
Assists per game	13.2	12.8	*	01/08/17	DETROIT MERCY	W	81-74	1776
TURNOVERS	352	331	*	01/12/17	at Youngstown State	W	78-62	2517
Turnovers per game	13.5	12.7	*	1/14/17	at Cleveland State	W	78-67	1831
Turnover margin	-0.8	-	*	01/16/17	GREEN BAY	W	80-56	3625
Assist/turnover ratio	1.0	1.0	*	01/22/17	UIC	W	96-65	3881
STEALS	166	167	*	01/27/17	WRIGHT STATE	W	70-55	3461
Steals per game	6.4	6.4	*	01/29/17	NORTHERN KENTUCKY	W	65-58	3578
BLOCKS	76	84	*	02/02/17	at Milwaukee	W	71-53	2267
Blocks per game	2.9	3.2	*	2/4/17	at Green Bay	L	69-86	3963
ATTENDANCE	48956	51972	*	02/09/17	CLEVELAND STATE	W	78-57	2455
Home games-Avg/Game	16-3060	8-6233	*	02/11/17	YOUNGSTOWN STATE	W	82-72	4823
Neutral site-Avg/Game	-	2-1054						

\* - Conference game

Score by Periods
 1st
 2nd
 OT
 OT2
 Totals

 Valparaiso
 947
 1027
 4
 6
 1984

 Opponents
 839
 931
 4
 13
 1787

## 2016-2017 Valparaiso Men's Basketball Valparaiso Combined Team Statistics (as of Feb 11, 2017) Conference games

RECORD:	OVERALL	HOME	AWAY	NEUTRAL
ALL GAMES	11-2	7-1	4-1	0-0
CONFERENCE	11-2	7-1	4-1	0-0
NON-CONFERENCE	0-0	0-0	0-0	0-0

					Total		3-Poi	nt	F-Throw F				ınds									
##	Player	gp-gs	min	avg	fg-fga	fg%	3fg-fga	3fg%	ft-fta	ft%	off	def	tot	avg	pf	dq	a	to	blk	stl	pts	avg
25	PETERS, Alec	13-13	449	34.5	86-177	.486	23-61	.377	74-86	.860	35	110	145	11.2	29	0	35	32	4	11	269	20.7
11	HAMMINK, Shane	13-13	382	29.4	63-126	.500	19-51	.373	52-61	.852	9	40	49	3.8	24	0	34	29	2	9	197	15.2
2	WALKER, Tevonn	13-13	365	28.1	46-122	.377	11-41	.268	50-58	.862	16	63	79	6.1	40	1	15	14	1	16	153	11.8
14	SOROLLA, Jaume	13-0	280	21.5	41-72	.569	0-0	.000	16-21	.762	18	46	64	4.9	23	1	13	11	16	4	98	7.5
3	JOSEPH, Max	13-0	271	20.8	23-50	.460	7-22	.318	13-16	.813	5	22	27	2.1	28	2	27	8	2	14	66	5.1
21	SMITS, Derrik	13-13	216	16.6	26-47	.553	0-0	.000	8-18	.444	12	26	38	2.9	34	1	15	17	10	4	60	4.6
1	BRADFORD, Micah	13-10	219	16.8	21-62	.339	10-33	.303	5-11	.455	4	19	23	1.8	23	0	12	17	0	3	57	4.4
15	WILLIAMS, Lexus	13-3	253	19.5	19-54	.352	9-30	.300	6-12	.500	3	25	28	2.2	17	0	17	19	2	12	53	4.1
33	KISER, John	11-0	102	9.3	4-8	.500	0-2	.000	6-7	.857	7	18	25	2.3	12	0	9	2	1	3	14	1.3
05	KARYS, Jason	5-0	10	2.0	1-6	.167	1-5	.200	2-2	1.000	0	0	0	0.0	0	0	0	2	0	0	5	1.0
30	LEVINGSTON SIMON,	4-0	8	2.0	2-4	.500	0-0	.000	0-0	.000	1	0	1	0.3	2	0	0	0	0	1	4	1.0
22	DAVIDSON, Nick	9-0	45	5.0	3-5	.600	2-2	1.000	0-0	.000	2	1	3	0.3	2	0	2	0	0	0	8	0.9
_	Team										17	24	41					8				
	Total	13	2600		335-733	.457	82-247	.332	232-292	.795	129	394	523	40.2	234	5	179	159	38	77	984	75.7
	Opponents	13	2600		301-790	.381	91-301	.302	149-234	.637	137	294	431	33.2	264	-	163	143	35	82	842	64.8

TEAM STATISTICS	VALPO	OPP
SCORING	984	842
Points per game	75.7	64.8
Scoring margin	+10.9	-
FIELD GOALS-ATT	335-733	301-790
Field goal pct	.457	.381
3 POINT FG-ATT	82-247	91-301
3-point FG pct	.332	.302
3-pt FG made per game	6.3	7.0
FREE THROWS-ATT	232-292	149-234
Free throw pct	.795	.637
F-Throws made per game	17.8	11.5
REBOUNDS	523	431
Rebounds per game	40.2	33.2
Rebounding margin	+7.1	-
ASSISTS	179	163
Assists per game	13.8	12.5
TURNOVERS	159	143
Turnovers per game	12.2	11.0
Turnover margin	-1.2	-
Assist/turnover ratio	1.1	1.1
STEALS	77	82
Steals per game	5.9	6.3
BLOCKS	38	35
Blocks per game	2.9	2.7
ATTENDANČE	27471	14404
Home games-Avg/Game	8-3434	5-2881
Neutral site-Avg/Game	-	0-0

Score by Periods	1st	2nd	Totals
Valparaiso	487	497	984
Opponents	386	456	842

	Date	Opponent		Score	Att.
*	12/30/16	at UIC	W	70-59	3826
*	01/06/17	OAKLAND	L	66-78	3872
*	01/08/17	DETROIT MERCY	W	81-74	1776
*	01/12/17	at Youngstown State	W	78-62	2517
*	1/14/17	at Cleveland State	W	78-67	1831
*	01/16/17	GREEN BAY	W	80-56	3625
*	01/22/17	UIC	W	96-65	3881
*	01/27/17	WRIGHT STATE	W	70-55	3461
*	01/29/17	NORTHERN KENTUCKY	W	65-58	3578
*	02/02/17	at Milwaukee	W	71-53	2267
*	2/4/17	at Green Bay	L	69-86	3963
*	02/09/17	CLEVELAND STATE	W	78-57	2455
*	02/11/17	YOUNGSTOWN STATE	W	82-72	4823

<sup>\* -</sup> Conference game

### 2016-2017 Valparaiso Men's Basketball Valparaiso Team Game-by-Game (as of Feb 16, 2017) All games

### **TEAM STATISTICS**

				Total		3-Point	ers	Free th	rows		Rebou	ınds								
Opponent	Date	Score		fg-fga	pct	3fg-fga	pct	ft-fta	pct	off	def	tot	avg	pf	a	t/o	blk	stl	pts	avg
SOUTHERN UTAH	11/11/16	79-65	W	21-57	.368	4-18	.222	33-37	.892	15	30	45	45.0	23	9	10	4	8	79	79.0
TRINITY CHRISTIAN	11/12/16	89-75	W	31-71	.437	5-27	.185	22-32	.688	19	27	46	45.5	15	19	15	7	14	89	84.0
COPPIN STATE	11/14/16	78-58	W	28-62	.452	5-24	.208	17-21	.810	10	31	41	44.0	19	12	13	4	3	78	82.0
at Oregon	11-17-16	54-76	L	18-56	.321	4-21	.190	14-14	1.000	12	15	27	39.8	22	5	11	3	6	54	75.0
vs Alabama	11-21-16	68-60	W	23-49	.469	7-18	.389	15-21	.714	8	24	32	38.2	19	8	17	1	5	68	73.6
vs BYU	11/23/16	92-89	W	28-64	.438	9-23	.391	27-34	.794	13	29	42	38.8	23	14	15	2	5	92	76.7
BALL STATE	11/27/16	79-73	W	27-64	.422	4-17	.235	21-25	.840	12	24	36	38.4	15	16	14	1	17	79	77.0
RHODE ISLAND	11/29/16	65-62	W	22-48	.458	3-10	.300	18-21	.857	7	28	35	38.0	16	8	17	4	5	65	75.5
at KENTUCKY	12-7-16	63-87	L	23-67	.343	4-15	.267	13-19	.684	18	23	41	38.3	25	6	19	1	8	63	74.1
at Missouri State	12/10/16	84-81	W	30-56	.536	9-25	.360	15-19	.789	11	24	35	38.0	22	17	15	3	4	84	75.1
INDIANA STATE	12/17/16	89-71	W	28-65	.431	11-22	.500	22-27	.815	15	34	49	39.0	21	15	14	1	5	89	76.4
SANTA CLARA	12/22/16	80-87	Lot	29-62	.468	10-26	.385	12-18	.667	6	31	37	38.8	16	13	15	2	3	80	76.7
CHICAGO STATE	12/28/16	80-61	W	27-52	.519	9-19	.474	17-21	.810	6	34	40	38.9	17	23	18	5	6	80	76.9
at UIC	12/30/16	70-59	W	25-59	.424	4-16	.250	16-19	.842	15	26	41	39.1	18	16	13	2	8	70	76.4
OAKLAND	01/06/17	66-78	L	21-58	.362	3-14	.214	21-24	.875	15	24	39	39.1	22	12	16	5	3	66	75.7
DETROIT MERCY	01/08/17	81-74	W	22-42	.524	4-15	.267	33-42	.786	7	30	37	38.9	14	17	20	4	11	81	76.1
at Youngstown State	01/12/17	78-62	W	29-62	.468	6-18	.333	14-18	.778	14	32	46	39.4	20	13	12	0	6	78	76.2
at Cleveland State	1/14/17	78-67	W	22-52	.423	2-11	.182	32-37	.865	14	29	43	39.6	22	9	11	0	4	78	76.3
GREEN BAY	01/16/17	80-56	W	32-69	.464	9-22	.409	7-10	.700	12	39	51	40.2	11	17	8	2	5	80	76.5
UIC	01/22/17	96-65	W	32-59	.542	6-14	.429	26-30	.867	5	32	37	40.0	26	13	9	4	6	96	77.4
WRIGHT STATE	01/27/17	70-55	W	23-51	.451	7-23	.304	17-20	.850	3	36	39	40.0	17	12	12	6	7	70	77.1
NORTHERN KENTUCKY	01/29/17	65-58	W	22-55	.400	9-27	.333	12-15	.800	15	29	44	40.1	13	14	14	4	4	65	76.5
at Milwaukee	02/02/17	71-53	W	23-48	.479	9-19	.474	16-21	.762	5	29	34	39.9	15	11	12	1	6	71	76.3
at Green Bay	2/4/17	69-86	L	25-60	.417	8-27	.296	11-18	.611	7	25	32	39.5	24	12	14	4	5	69	76.0
CLEVELAND STATE	02/09/17	78-57	W	32-62	.516	7-22	.318	7-12	.583	10	31	41	39.6	12	22	9	1	7	78	76.1
YOUNGSTOWN STATE	02/11/17	82-72	W	27-56	.482	8-19	.421	20-26	.769	7	32	39	39.6	20	11	9	5	5	82	76.3
Valparaiso		1984		670-1506	.445	166-512	.324	478-601	.795	281	748	1029	39.6	487	344	352	76	166	1984	76.3
Opponents		1787		636-1575	.404	186-588	.316	329-481	.684	266	611	877	33.7	537	333	331	84	167	1787	68.7

Games played: 26 Points/game: 76.3 FG Pct: 44.5 3FG Pct: 32.4 FT Pct: 79.5 Rebounds/game: 39.6 Assists/game: 13.2 Turnovers/game: 13.5 Assist/turnover ratio: 1.0 Steals/game: 6.4

Blocks/game: 0.4

## 2016-2017 Valparaiso Men's Basketball Valparaiso Points-Rebounds-Assists (as of Feb 16, 2017) All games

				01	02	03	05	11	14	15
Opponent	Date	Score		BRADFORD,M	WALKER,TEV	JOSEPH,MAX	KARYS,JASO	HAMMINK,SH	SOROLLA,JA	WILLIAMS,L
SOUTHERN UTAH	11/11/16	79-65	W	7-1-0	5-5-0	13-6-0	DNP	15-6-5	2-3-0	8-0-1
TRINITY CHRISTIAN	11/12/16	89-75	W	3-4-2	DNP	7-6-4	DNP	18-10-4	3-1-0	6-1-7
COPPIN STATE	11/14/16	78-58	W	12-5-2	DNP	15-4-0	0-0-1	23-7-2	2-1-1	0-2-1
at Oregon	11-17-16	54-76	L	3-0-0	12-6-1	0-3-1	DNP	8-4-0	0-2-0	5-2-1
vs Alabama	11-21-16	68-60	W	0-0-0	7-4-1	4-2-2	DNP	10-6-1	4-3-0	3-0-2
vs BYU	11/23/16	92-89	W	0-0-0	13-5-1	6-8-5	DNP	23-2-3	0-0-0	12-3-3
BALL STATE	11/27/16	79-73	W	0-0-0	11-5-3	2-3-1	DNP	16-4-3	0-2-0	14-5-4
RHODE ISLAND	11/29/16	65-62	W	0-1-0	10-7-3	2-3-1	DNP	10-2-3	0-1-0	3-3-1
at KENTUCKY	12-7-16	63-87	L	4-1-1	8-5-1	0-0-0	DNP	8-3-3	8-9-0	2-3-0
at Missouri State	12/10/16	84-81	W	0-1-0	21-6-0	DNP	DNP	15-4-2	6-3-0	12-5-5
INDIANA STATE	12/17/16	89-71	W	8-2-0	15-4-2 7-3-2	1-1-2	0-1-0 DNP	16-2-4 23-4-3	8-12-1	8-2-2 9-5-3
SANTA CLARA CHICAGO STATE	12/22/16 12/28/16	80-87 80-61	L	0-2-0 8-0-2	7-3-2 12-6-1	2-0-1 3-1-2	3-0-0	23-4-3 22-2-5	2-6-0 DNP	9-5-3 0-3-7
at UIC	12/20/10	70-59	W	0-3-1	23-3-0	9-3-3	DNP	4-5-5	4-5-0	1-2-2
OAKLAND	01/06/17	66-78	L		9-3-1	5-2-3	DNP	10-3-1	11-10-2	7-3-1
DETROIT MERCY	01/08/17	81-74	W	0-0-0	21-10-2	2-2-1	DNP	23-3-3	4-4-0	6-6-6
at Youngstown State	01/12/17	78-62	W	2-1-2	12-2-0	2-2-1	0-0-0	15-4-3	12-6-1	6-0-0
at Cleveland State	1/14/17	78-67	W	2-2-0	14-9-0	8-2-4	DNP	11-1-1	4-8-0	0-5-1
GREEN BAY	01/16/17	80-56	W	11-2-2	13-10-3	6-3-5	0-0-0	12-5-1	8-4-2	0-1-0
UIC	01/22/17	96-65	W	0-2-0	3-5-2	10-2-0	2-0-0	24-3-5	12-6-0	7-3-1
WRIGHT STATE	01/27/17	70-55	W	7-1-0	12-6-0	2-3-1	DNP	15-2-1	4-3-1	3-4-2
NORTHERN KENTUCKY	01/29/17	65-58	W	9-2-1	3-11-2	2-2-3	DNP	21-4-2	8-3-1	3-2-1
at Milwaukee	02/02/17	71-53	W	14-5-1	7-6-1	5-2-2	0-0-0	12-6-3	9-3-1	0-0-0
at Green Bay	2/4/17	69-86	L	5-2-0	16-7-2	9-2-1	DNP	12-4-3	2-0-2	0-0-1
CLEVELANĎ STATE	02/09/17	78-57	W	3-2-3	6-1-1	6-2-1	3-0-0	15-2-4	12-8-3	9-0-1
YOUNGSTOWN STATE	02/11/17	82-72	W	4-1-2	14-6-1	0-0-1	DNP	23-7-2	8-4-0	11-2-1
				21	22	23	23	30	33	
Opponent	Date	Score		21 SMITS.DERR	22 DAVIDSON.N	23 ADEKOYAJU	23 PETERS.ALE	30 LEVINGSTON	33 KISER.JOHN	
Opponent SOUTHERNITAH	Date 11/11/16	Score	10/	SMITS,DERR	DAVIDSON,N	ADEKOYA,JU	PETERS,ALE	LEVINGSTON	KISER,JOHN	
SOUTHERN UTAH	11/11/16	79-65	W	SMITS,DERR 0-1-0	DAVIDSON,N DNP	ADEKOYA,JU 6-9-0	PETERS,ALE 23-8-3	<b>LEVINGSTON</b> DNP	KISER,JOHN DNP	
SOUTHERN UTAH TRINITY CHRISTIAN	11/11/16 11/12/16	79-65 89-75	W	0-1-0 0-0-0	DNP 3-1-0	6-9-0 13-6-0	23-8-3 36-15-1	DNP DNP	KISER,JOHN DNP 0-0-1	
SOUTHERN UTAH TRINITY CHRISTIAN COPPIN STATE	11/11/16 11/12/16 11/14/16	79-65 89-75 78-58	W W	0-1-0 0-0-0 0-2-1	DNP 3-1-0 2-0-0	6-9-0 13-6-0 4-4-2	23-8-3 36-15-1 20-8-2	DNP DNP 0-0-0	DNP 0-0-1 0-2-0	
SOUTHERN UTAH TRINITY CHRISTIAN COPPIN STATE at Oregon	11/11/16 11/12/16 11/14/16 11-17-16	79-65 89-75 78-58 54-76	W W L	0-1-0 0-0-0 0-2-1 0-2-0	DAVIDSON,N  DNP 3-1-0 2-0-0 0-0-0	6-9-0 13-6-0 4-4-2 2-3-1	23-8-3 36-15-1 20-8-2 24-3-1	DNP DNP DNP 0-0-0 DNP	DNP 0-0-1 0-2-0 DNP	
SOUTHERN UTAH TRINITY CHRISTIAN COPPIN STATE at Oregon vs Alabama	11/11/16 11/12/16 11/14/16 11-17-16 11-21-16	79-65 89-75 78-58 54-76 68-60	W W L W	0-1-0 0-0-0 0-2-1 0-2-0 0-0-0	DAVIDSON,N  DNP  3-1-0 2-0-0 0-0-0 DNP	6-9-0 13-6-0 4-4-2 2-3-1 16-3-1	23-8-3 36-15-1 20-8-2 24-3-1 24-10-1	DNP DNP 0-0-0 DNP DNP DNP	DNP 0-0-1 0-2-0 DNP 0-0-0	
SOUTHERN UTAH TRINITY CHRISTIAN COPPIN STATE at Oregon vs Alabama vs BYU	11/11/16 11/12/16 11/14/16 11-17-16 11-21-16 11/23/16	79-65 89-75 78-58 54-76	W W L	0-1-0 0-0-0 0-2-1 0-2-0	DAVIDSON,N  DNP 3-1-0 2-0-0 0-0-0 DNP DNP DNP DNP	6-9-0 13-6-0 4-4-2 2-3-1	23-8-3 36-15-1 20-8-2 24-3-1 24-10-1 26-12-1	DNP DNP DNP 0-0-0 DNP	DNP 0-0-1 0-2-0 DNP 0-0-0 DNP 0-0-0 DNP	
SOUTHERN UTAH TRINITY CHRISTIAN COPPIN STATE at Oregon vs Alabama	11/11/16 11/12/16 11/14/16 11-17-16 11-21-16	79-65 89-75 78-58 54-76 68-60 92-89	W W L W	SMITS,DERR 0-1-0 0-0-0 0-2-1 0-2-0 0-0-0 0-0-0	DAVIDSON,N  DNP 3-1-0 2-0-0 0-0-0 DNP DNP DNP DNP DNP	6-9-0 13-6-0 4-4-2 2-3-1 16-3-1 12-8-1	23-8-3 36-15-1 20-8-2 24-3-1 24-10-1 26-12-1 23-8-3 27-9-0	DNP DNP 0-0-0 DNP DNP DNP DNP DNP	DNP 0-0-1 0-2-0 DNP 0-0-0 DNP 0-0-0 DNP DNP DNP	
SOUTHERN UTAH TRINITY CHRISTIAN COPPIN STATE at Oregon vs Alabama vs BYU BALL STATE	11/11/16 11/12/16 11/14/16 11-17-16 11-21-16 11/23/16 11/27/16 11/29/16 12-7-16	79-65 89-75 78-58 54-76 68-60 92-89 79-73 65-62 63-87	W W L W	SMITS,DERR  0-1-0 0-0-0 0-2-1 0-2-0 0-0-0 0-0-0 9-3-1 0-1-0 0-0-0	DAVIDSON,N  DNP 3-1-0 2-0-0 0-0-0 DNP DNP DNP DNP DNP 3-3-1	ADEKOYA,JU 6-9-0 13-6-0 4-4-2 2-3-1 16-3-1 12-8-1 4-3-1 13-4-0 7-6-0	23-8-3 36-15-1 20-8-2 24-3-1 24-10-1 26-12-1 23-8-3 27-9-0 23-8-0	DNP DNP 0-0-0 DNP DNP DNP DNP DNP DNP DNP DNP DNP DNP	DNP 0-0-1 0-2-0 DNP 0-0-0 DNP 0-0-0 DNP DNP DNP DNP 0-0-0	
SOUTHERN UTAH TRINITY CHRISTIAN COPPIN STATE at Oregon vs Alabama vs BYU BALL STATE RHODE ISLAND at KENTUCKY at Missouri State	11/11/16 11/12/16 11/14/16 11-17-16 11-21-16 11/23/16 11/27/16 11/29/16 12-7-16 12/10/16	79-65 89-75 78-58 54-76 68-60 92-89 79-73 65-62 63-87 84-81	W W L W W	SMITS,DERR  0-1-0 0-0-0 0-2-1 0-2-0 0-0-0 0-0-0 9-3-1 0-1-0 0-0-0 2-0-0	DAVIDSON,N  DNP 3-1-0 2-0-0 0-0-0 DNP DNP DNP DNP DNP DNP 3-3-1 1-3-6	ADEKOYA,JU 6-9-0 13-6-0 4-4-2 2-3-1 16-3-1 12-8-1 4-3-1 13-4-0 7-6-0 DNP	23-8-3 36-15-1 20-8-2 24-3-1 24-10-1 26-12-1 23-8-3 27-9-0 23-8-0 27-11-3	DNP DNP O-0-0 DNP DNP DNP DNP DNP DNP DNP DNP DNP DNP	DNP 0-0-1 0-2-0 DNP 0-0-0 DNP DNP DNP DNP DNP 0-0-0 0-1-1	
SOUTHERN UTAH TRINITY CHRISTIAN COPPIN STATE at Oregon vs Alabama vs BYU BALL STATE RHODE ISLAND at KENTUCKY at Missouri State INDIANA STATE	11/11/16 11/12/16 11/14/16 11-17-16 11-21-16 11/23/16 11/27/16 11/29/16 12/-7-16 12/10/16 12/17/16	79-65 89-75 78-58 54-76 68-60 92-89 79-73 65-62 63-87 84-81 89-71	W W L W W W	SMITS,DERR  0-1-0 0-0-0 0-2-1 0-2-0 0-0-0 0-0-0 9-3-1 0-1-0 0-0-0 2-0-0 0-3-0	DAVIDSON,N  DNP 3-1-0 2-0-0 0-0-0 DNP DNP DNP DNP DNP 3-3-1 1-3-6 4-3-2	6-9-0 13-6-0 4-4-2 2-3-1 16-3-1 12-8-1 4-3-1 13-4-0 7-6-0 DNP DNP	23-8-3 36-15-1 20-8-2 24-3-1 24-10-1 26-12-1 23-8-3 27-9-0 23-8-0 27-11-3 29-15-2	DNP DNP O-0-0 DNP DNP DNP DNP DNP DNP DNP DNP DNP DNP	KISER, JOHN  DNP 0-0-1 0-2-0 DNP 0-0-0 DNP DNP DNP 0-0-0 0-1-1 0-0-0	
SOUTHERN UTAH TRINITY CHRISTIAN COPPIN STATE at Oregon vs Alabama vs BYU BALL STATE RHODE ISLAND at KENTUCKY at Missouri State INDIANA STATE SANTA CLARA	11/11/16 11/12/16 11/14/16 11-17-16 11-21-16 11/23/16 11/27/16 11/29/16 12/10/16 12/17/16 12/17/16	79-65 89-75 78-58 54-76 68-60 92-89 79-73 65-62 63-87 84-81 89-71 80-87	W W L W W W L	SMITS,DERR  0-1-0 0-0-0 0-2-1 0-2-0 0-0-0 0-0-0 9-3-1 0-1-0 0-0-0 2-0-0 0-3-0 2-1-0	DAVIDSON,N  DNP 3-1-0 2-0-0 0-0-0 DNP DNP DNP DNP 3-3-1 1-3-6 4-3-2 0-2-3	6-9-0 13-6-0 4-4-2 2-3-1 16-3-1 12-8-1 4-3-1 13-4-0 7-6-0 DNP DNP DNP	23-8-3 36-15-1 20-8-2 24-3-1 24-10-1 26-12-1 23-8-3 27-9-0 23-8-0 27-11-3 29-15-2 35-13-1	DNP DNP DNP DNP DNP DNP DNP DNP DNP DNP	KISER, JOHN  DNP 0-0-1 0-2-0 DNP 0-0-0 DNP DNP DNP 0-0-0 0-1-1 0-0-0 DNP	
SOUTHERN UTAH TRINITY CHRISTIAN COPPIN STATE at Oregon vs Alabama vs BYU BALL STATE RHODE ISLAND at KENTUCKY at Missouri State INDIANA STATE SANTA CLARA CHICAGO STATE	11/11/16 11/12/16 11/14/16 11-17-16 11-21-16 11/23/16 11/27/16 11/29/16 12-7-16 12/10/16 12/17/16 12/12/16 12/22/16	79-65 89-75 78-58 54-76 68-60 92-89 79-73 65-62 63-87 84-81 89-71 80-87 80-61	W W W W W L W	SMITS,DERR  0-1-0 0-0-0 0-2-1 0-2-0 0-0-0 9-3-1 0-1-0 0-0-0 2-0-0 0-3-0 2-1-0 7-3-1	DAVIDSON,N  DNP 3-1-0 2-0-0 0-0-0 DNP DNP DNP DNP 1-3-6 4-3-2 0-2-3 2-2-0	ADEKOYA,JU 6-9-0 13-6-0 4-4-2 2-3-1 16-3-1 12-8-1 4-3-1 13-4-0 7-6-0 DNP DNP DNP DNP DNP	23-8-3 36-15-1 20-8-2 24-3-1 24-10-1 26-12-1 23-8-3 27-9-0 23-8-0 27-11-3 29-15-2 35-13-1 15-14-4	DNP DNP DNP DNP DNP DNP DNP DNP DNP DNP	KISER, JOHN  DNP 0-0-1 0-2-0 DNP 0-0-0 DNP DNP DNP 0-0-0 0-1-1 0-0-0 DNP 8-3-1	
SOUTHERN UTAH TRINITY CHRISTIAN COPPIN STATE at Oregon vs Alabama vs BYU BALL STATE RHODE ISLAND at KENTUCKY at Missouri State INDIANA STATE SANTA CLARA CHICAGO STATE at UIC	11/11/16 11/12/16 11/14/16 11-17-16 11-21-16 11/23/16 11/27/16 11/29/16 12-7-16 12/10/16 12/17/16 12/12/16 12/28/16 12/30/16	79-65 89-75 78-58 54-76 68-60 92-89 79-73 65-62 63-87 84-81 89-71 80-87 80-61 70-59	W W W W L L W W W W W W W W W W W W W W	SMITS,DERR  0-1-0 0-0-0 0-2-1 0-2-0 0-0-0 9-3-1 0-1-0 0-0-0 2-0-0 0-3-0 2-1-0 7-3-1 11-6-2	DAVIDSON,N  DNP 3-1-0 2-0-0 0-0-0 DNP DNP DNP DNP 3-3-1 1-3-6 4-3-2 0-2-3 2-2-0 0-0-0	6-9-0 13-6-0 4-4-2 2-3-1 16-3-1 12-8-1 4-3-1 13-4-0 7-6-0 DNP DNP DNP DNP DNP DNP	23-8-3 36-15-1 20-8-2 24-3-1 24-10-1 26-12-1 23-8-3 27-9-0 23-8-0 27-11-3 29-15-2 35-13-1 15-14-4 18-11-3	DNP DNP DNP DNP DNP DNP DNP DNP DNP DNP	KISER, JOHN  DNP 0-0-1 0-2-0 DNP 0-0-0 DNP DNP DNP 0-0-0 0-1-1 0-0-0 DNP 8-3-1 DNP	
SOUTHERN UTAH TRINITY CHRISTIAN COPPIN STATE at Oregon vs Alabama vs BYU BALL STATE RHODE ISLAND at KENTUCKY at Missouri State INDIANA STATE SANTA CLARA CHICAGO STATE at UIC OAKLAND	11/11/16 11/12/16 11/14/16 11-17-16 11-21-16 11/23/16 11/27/16 11/29/16 12-7-16 12/10/16 12/17/16 12/17/16 12/12/16 12/28/16 12/30/16 01/06/17	79-65 89-75 78-58 54-76 68-60 92-89 79-73 65-62 63-87 84-81 89-71 80-87 80-61 70-59 66-78	W W W W L W W W L W W L L W W W L L W W W L L W W W L L W W W L L W W W L L W W W L L W W W L L W W M L L W M M M M	SMITS,DERR  0-1-0 0-0-0 0-2-1 0-2-0 0-0-0 9-3-1 0-1-0 0-0-0 2-0-0 0-3-0 2-1-0 7-3-1 11-6-2 4-2-0	DAVIDSON,N  DNP 3-1-0 2-0-0 0-0-0 DNP DNP DNP DNP 3-3-1 1-3-6 4-3-2 0-2-3 2-2-0 0-0-0 DNP	ADEKOYA,JU 6-9-0 13-6-0 4-4-2 2-3-1 16-3-1 12-8-1 4-3-1 13-4-0 7-6-0 DNP DNP DNP DNP DNP DNP DNP DNP DNP	23-8-3 36-15-1 20-8-2 24-3-1 24-10-1 26-12-1 23-8-3 27-9-0 23-8-0 27-11-3 29-15-2 35-13-1 15-14-4 18-11-3 20-11-4	DNP DNP DNP DNP DNP DNP DNP DNP DNP DNP	NSER, JOHN  DNP 0-0-1 0-2-0 DNP 0-0-0 DNP DNP DNP 0-0-0 0-1-1 0-0-0 DNP 8-3-1 DNP 0-0-0	
SOUTHERN UTAH TRINITY CHRISTIAN COPPIN STATE at Oregon vs Alabama vs BYU BALL STATE RHODE ISLAND at KENTUCKY at Missouri State INDIANA STATE SANTA CLARA CHICAGO STATE at UIC OAKLAND DETROIT MERCY	11/11/16 11/12/16 11/14/16 11-17-16 11-21-16 11/23/16 11/27/16 11/29/16 12-7-16 12/10/16 12/17/16 12/22/16 12/28/16 12/30/16 01/06/17 01/08/17	79-65 89-75 78-58 54-76 68-60 92-89 79-73 65-62 63-87 84-81 89-71 80-87 80-61 70-59 66-78 81-74	W W W W W L L W W W W L L W W W W W W W	SMITS,DERR  0-1-0 0-0-0 0-2-1 0-2-0 0-0-0 9-3-1 0-1-0 0-0-0 2-0-0 0-3-0 2-1-0 7-3-1 11-6-2 4-2-0 8-1-1	DAVIDSON,N  DNP 3-1-0 2-0-0 0-0-0 DNP DNP DNP DNP 3-31 1-3-6 4-3-2 0-2-3 2-2-0 0-0-0 DNP 0-0-0	ADEKOYA,JU 6-9-0 13-6-0 4-4-2 2-3-1 16-3-1 12-8-1 4-3-1 13-4-0 7-6-0 DNP DNP DNP DNP DNP DNP DNP DNP DNP DNP	23-8-3 36-15-1 20-8-2 24-3-1 24-10-1 26-12-1 23-8-3 27-9-0 23-8-0 27-11-3 29-15-2 35-13-1 15-14-4 18-11-3 20-11-4 17-11-4	DNP DNP DNP DNP DNP DNP DNP DNP DNP DNP	NSER, JOHN  DNP 0-0-1 0-2-0 DNP 0-0-0 DNP DNP DNP 0-0-0 0-1-1 0-0-0 DNP 8-3-1 DNP 0-0-0 DNP	
SOUTHERN UTAH TRINITY CHRISTIAN COPPIN STATE at Oregon vs Alabama vs BYU BALL STATE RHODE ISLAND at KENTUCKY at Missouri State INDIANA STATE SANTA CLARA CHICAGO STATE at UIC OAKLAND DETROIT MERCY at Youngstown State	11/11/16 11/12/16 11/14/16 11-17-16 11-21-16 11/23/16 11/27/16 11/29/16 12/7-16 12/10/16 12/17/16 12/12/16 12/28/16 12/30/16 01/06/17 01/08/17 01/12/17	79-65 89-75 78-58 54-76 68-60 92-89 79-73 65-62 63-87 84-81 89-71 80-87 80-61 70-59 66-78 81-74 78-62	W W W W L L W W W L L W W W W W W W W W	SMITS,DERR  0-1-0 0-0-0 0-2-1 0-2-0 0-0-0 9-3-1 0-1-0 0-0-0 2-0-0 0-3-0 2-1-0 7-3-1 11-6-2 4-2-0 8-1-1 3-6-1	DAVIDSON,N  DNP 3-1-0 2-0-0 0-0-0 DNP DNP DNP DNP 3-3-1 1-3-6 4-3-2 0-2-3 2-2-0 0-0-0 DNP 0-0-0 3-2-0	ADEKOYA,JU 6-9-0 13-6-0 4-4-2 2-3-1 16-3-1 12-8-1 4-3-1 13-4-0 7-6-0 DNP DNP DNP DNP DNP DNP DNP DNP DNP DNP	23-8-3 36-15-1 20-8-2 24-3-1 24-10-1 26-12-1 23-8-3 27-9-0 23-8-0 27-11-3 29-15-2 35-13-1 15-14-4 18-11-3 20-11-4 17-11-4 17-15-2	DNP DNP DNP DNP DNP DNP DNP DNP DNP DNP	NESER, JOHN  DNP 0-0-1 0-2-0 DNP 0-0-0 DNP DNP DNP DNP 0-0-0 0-1-1 0-0-0 DNP 8-3-1 DNP 0-0-0 DNP 4-5-2	
SOUTHERN UTAH TRINITY CHRISTIAN COPPIN STATE at Oregon vs Alabama vs BYU BALL STATE RHODE ISLAND at KENTUCKY at Missouri State INDIANA STATE SANTA CLARA CHICAGO STATE at UIC OAKLAND DETROIT MERCY at Youngstown State at Cleveland State	11/11/16 11/12/16 11/14/16 11-17-16 11-21-16 11/23/16 11/27/16 11/29/16 12/7-16 12/10/16 12/17/16 12/12/16 12/28/16 12/30/16 01/06/17 01/08/17 01/08/17	79-65 89-75 78-58 54-76 68-60 92-89 79-73 65-62 84-81 89-71 80-87 80-61 70-59 66-78 81-74 78-62 78-67	W W W W L W W W W W W W W W W W W W W W	SMITS,DERR  0-1-0 0-0-0 0-2-1 0-2-0 0-0-0 0-0-0 9-3-1 0-1-0 0-0-0 2-0-0 0-3-0 2-1-0 7-3-1 11-6-2 4-2-0 8-1-1 3-6-1 9-5-1	DAVIDSON,N  DNP 3-1-0 2-0-0 0-0-0 DNP DNP DNP DNP 3-3-1 1-3-6 4-3-2 0-2-3 2-2-0 0-0-0 DNP 0-0-0 3-2-0 0-0-0	6-9-0 13-6-0 4-4-2 2-3-1 16-3-1 12-8-1 4-3-1 13-4-0 7-6-0 DNP DNP DNP DNP DNP DNP DNP DNP DNP DNP	23-8-3 36-15-1 20-8-2 24-3-1 24-10-1 26-12-1 23-8-3 27-9-0 23-8-0 27-11-3 29-15-2 35-13-1 15-14-4 18-11-3 20-11-4 17-11-4 17-15-2 30-9-1	DNP DNP DNP DNP DNP DNP DNP DNP DNP DNP	NSER, JOHN  DNP 0-0-1 0-2-0 DNP 0-0-0 DNP DNP DNP 0-0-0 0-1-1 0-0-0 DNP 8-3-1 DNP 0-0-0 DNP 4-5-2 0-0-1	
SOUTHERN UTAH TRINITY CHRISTIAN COPPIN STATE at Oregon vs Alabama vs BYU BALL STATE RHODE ISLAND at KENTUCKY at Missouri State INDIANA STATE SANTA CLARA CHICAGO STATE at UIC OAKLAND DETROIT MERCY at Youngstown State at Cleveland State GREEN BAY	11/11/16 11/12/16 11/14/16 11-17-16 11-21-16 11/23/16 11/27/16 11/29/16 12/10/16 12/17/16 12/12/16 12/22/16 12/30/16 01/06/17 01/08/17 01/12/17 1/14/17	79-65 89-75 78-58 54-76 68-60 92-89 79-73 65-63-87 84-81 89-71 80-87 80-61 70-59 66-78 81-74 78-62 78-67 80-56	W W W W L W W W W W W W W W W W W W W W	SMITS,DERR  0-1-0 0-0-0 0-2-1 0-2-0 0-0-0 0-0-0 9-3-1 0-1-0 0-0-0 2-0-0 0-3-0 2-1-0 7-3-1 11-6-2 4-2-0 8-1-1 3-6-1 9-5-1 6-6-0	DAVIDSON,N  DNP 3-1-0 2-0-0 0-0-0 DNP DNP DNP DNP 3-3-1 1-3-6 4-3-2 0-2-3 2-2-0 0-0-0 DNP 0-0-0 3-2-0 0-0-0 0-1-0	6-9-0 13-6-0 4-4-2 2-3-1 16-3-1 12-8-1 4-3-1 13-4-0 7-6-0 DNP DNP DNP DNP DNP DNP DNP DNP DNP DNP	23-8-3 36-15-1 20-8-2 24-3-1 24-10-1 26-12-1 23-8-3 27-9-0 23-8-0 27-11-3 29-15-2 35-13-1 15-14-4 18-11-3 20-11-4 17-11-4 17-15-2 30-9-1 20-16-4	DNP DNP DNP DNP DNP DNP DNP DNP DNP DNP	KISER, JOHN  DNP 0-0-1 0-2-0 DNP 0-0-0 DNP DNP DNP 0-0-0 0-1-1 0-0-0 DNP 8-3-1 DNP 0-0-0 DNP 4-5-2 0-0-1 2-0-0	
SOUTHERN UTAH TRINITY CHRISTIAN COPPIN STATE at Oregon vs Alabama vs BYU BALL STATE RHODE ISLAND at KENTUCKY at Missouri State INDIANA STATE SANTA CLARA CHICAGO STATE at UIC OAKLAND DETROIT MERCY at Youngstown State at Cleveland State GREEN BAY UIC	11/11/16 11/12/16 11/14/16 11-17-16 11-21-16 11/23/16 11/27/16 11/29/16 12/17/16 12/17/16 12/12/16 12/22/16 12/30/16 01/06/17 01/08/17 01/12/17 1/14/17 01/16/17 01/16/17	79-65 89-75 78-58 54-76 68-60 92-89 79-73 65-62 63-87 80-61 70-59 66-78 81-74 78-67 78-67 80-66 96-65	W W W W W W W W W W W W W W W W W W W	SMITS,DERR  0-1-0 0-0-0 0-2-1 0-2-0 0-0-0 0-0-0 9-3-1 0-1-0 0-0-0 2-0-0 0-3-0 2-1-0 7-3-1 11-6-2 4-2-0 8-1-1 3-6-1 9-5-1 6-6-0 2-1-1	DAVIDSON,N  DNP 3-1-0 2-0-0 0-0-0 DNP DNP DNP DNP 3-3-1 1-3-6 4-3-2 0-2-3 2-2-0 0-0-0 DNP 0-0-0 3-2-0 0-1-0 5-0-0	6-9-0 13-6-0 4-4-2 2-3-1 16-3-1 12-8-1 4-3-1 13-4-0 7-6-0 DNP DNP DNP DNP DNP DNP DNP DNP DNP DNP	23-8-3 36-15-1 20-8-2 24-3-1 24-10-1 26-12-1 23-8-3 27-9-0 23-8-0 27-11-3 29-15-2 35-13-1 15-14-4 18-11-3 20-11-4 17-11-2 30-9-1 20-16-4 30-10-2	DNP DNP DNP DNP DNP DNP DNP DNP DNP DNP	NSER, JOHN  DNP 0-0-1 0-2-0 DNP 0-0-0 DNP DNP DNP 0-0-0 0-1-1 0-0-0 DNP 8-3-1 DNP 0-0-0 DNP 4-5-2 0-0-1 2-0-0 1-3-2	
SOUTHERN UTAH TRINITY CHRISTIAN COPPIN STATE at Oregon vs Alabama vs BYU BALL STATE RHODE ISLAND at KENTUCKY at Missouri State INDIANA STATE SANTA CLARA CHICAGO STATE at UIC OAKLAND DETROIT MERCY at Youngstown State at Cleveland State GREEN BAY UIC WRIGHT STATE	11/11/16 11/12/16 11/12/16 11/14/16 11-17-16 11/27/16 11/27/16 11/29/16 12/17/16 12/17/16 12/17/16 12/22/16 12/30/16 01/06/17 01/08/17 01/12/17 1/14/17 01/16/17 01/12/17	79-65 89-75 78-58 54-76 68-60 92-89 79-73 65-62 63-87 80-61 70-59 66-78 81-74 78-62 78-65 96-65 70-55	W W W W W W W W W W W W W W W W W W W	SMITS,DERR  0-1-0 0-0-0 0-2-1 0-2-0 0-0-0 0-0-0 9-3-1 0-1-0 0-0-0 2-0-0 0-3-0 2-1-0 7-3-1 11-6-2 4-2-0 8-1-1 3-6-1 9-5-1 6-6-0 2-1-1 2-0-1	DAVIDSON,N  DNP 3-1-0 2-0-0 0-0-0 DNP DNP DNP DNP 3-3-1 1-3-6 4-3-2 0-2-3 2-2-0 0-0-0 DNP 0-0-0 3-2-0 0-0-0 0-1-0 5-0-0 DNP	ADEKOYA,JU 6-9-0 13-6-0 4-4-2 2-3-1 16-3-1 12-8-1 4-3-1 13-4-0 7-6-0 DNP DNP DNP DNP DNP DNP DNP DNP DNP DNP	23-8-3 36-15-1 20-8-2 24-3-1 24-10-1 26-12-1 23-8-3 27-9-0 23-8-0 27-11-3 29-15-2 35-13-1 15-14-4 18-11-3 20-11-4 17-11-2 30-9-1 20-16-4 30-10-2 25-14-4	DNP DNP DNP DNP DNP DNP DNP DNP DNP DNP	NSER, JOHN  DNP 0-0-1 0-2-0 DNP 0-0-0 DNP DNP DNP 0-0-0 0-1-1 0-0-0 DNP 8-3-1 DNP 0-0-0 DNP 4-5-2 0-0-1 2-0-0 1-3-2 0-2-2	
SOUTHERN UTAH TRINITY CHRISTIAN COPPIN STATE at Oregon vs Alabama vs BYU BALL STATE RHODE ISLAND at KENTUCKY at Missouri State INDIANA STATE SANTA CLARA CHICAGO STATE at UIC OAKLAND DETROIT MERCY at Youngstown State at Cleveland State GREEN BAY UIC WRIGHT STATE NORTHERN KENTUCKY	11/11/16 11/12/16 11/12/16 11/14/16 11-17-16 11/27/16 11/27/16 11/29/16 12/10/16 12/17/16 12/17/16 12/12/16 12/22/16 12/30/16 01/06/17 01/08/17 01/12/17 1/14/17 01/12/17 01/22/17 01/27/17	79-65 89-75 78-58 54-76 68-60 92-89 79-73 65-62 63-87 84-81 89-71 80-61 70-59 66-78 81-74 78-62 78-65 96-65 70-55 65-58	W W W W W W W W W W W W W W W W W W W	0-1-0 0-0-0 0-2-1 0-2-0 0-0-0 0-0-0 9-3-1 0-1-0 0-0-0 2-0-0 0-3-0 2-1-0 7-3-1 11-6-2 4-2-0 8-1-1 3-6-1 9-5-1 6-6-0 2-1-1 2-0-1 1-1-0	DAVIDSON,N  DNP 3-1-0 2-0-0 0-0-0 DNP DNP DNP DNP 3-3-1 1-3-6 4-3-2 0-2-3 2-2-0 0-0-0 DNP 0-0-0 3-2-0 0-1-0 5-0-0 DNP DNP	ADEKOYA,JU 6-9-0 13-6-0 4-4-2 2-3-1 16-3-1 12-8-1 4-3-1 13-4-0 7-6-0 DNP DNP DNP DNP DNP DNP DNP DNP DNP DNP	23-8-3 36-15-1 20-8-2 24-3-1 24-10-1 26-12-1 23-8-3 27-9-0 23-8-0 27-11-3 29-15-2 35-13-1 15-14-4 18-11-3 20-11-4 17-15-2 30-9-1 20-16-4 30-10-2 25-14-4 16-12-3	DNP DNP DNP DNP DNP DNP DNP DNP DNP DNP	NSER, JOHN  DNP 0-0-1 0-2-0 DNP 0-0-0 DNP DNP DNP 0-0-0 0-1-1 0-0-0 DNP 8-3-1 DNP 0-0-0 DNP 4-5-2 0-0-1 2-0-0 1-3-2 0-2-2 2-2-1	
SOUTHERN UTAH TRINITY CHRISTIAN COPPIN STATE at Oregon vs Alabama vs BYU BALL STATE RHODE ISLAND at KENTUCKY at Missouri State INDIANA STATE SANTA CLARA CHICAGO STATE at UIC OAKLAND DETROIT MERCY at Youngstown State at Cleveland State GREEN BAY UIC WRIGHT STATE NORTHERN KENTUCKY at Milwaukee	11/11/16 11/12/16 11/12/16 11/14/16 11-17-16 11-21-16 11/27/16 11/29/16 12/7-16 12/10/16 12/17/16 12/12/16 12/28/16 12/30/16 01/06/17 01/08/17 01/12/17 1/14/17 01/16/17 01/16/17 01/22/17 01/22/17 01/27/17 01/29/17	79-65 89-75 78-58 54-76 68-60 92-89 79-73 65-62 63-87 84-81 89-71 80-61 70-59 66-78 81-74 78-62 78-65 96-65 70-55 65-58 71-53	W W W W W W W W W W W W W W W W W W W	SMITS,DERR  0-1-0 0-0-0 0-2-1 0-2-0 0-0-0 9-3-1 0-1-0 0-0-0 2-0-0 0-3-0 2-1-0 7-3-1 11-6-2 4-2-0 8-1-1 3-6-1 9-5-1 6-6-0 2-1-1 1-1-0 2-1-1	DAVIDSON,N  DNP 3-1-0 2-0-0 0-0-0 DNP DNP DNP DNP 3-3-1 1-3-6 4-3-2 0-2-3 2-2-0 0-0-0 DNP 0-0-0 3-2-0 0-1-0 5-0-0 DNP DNP DNP DNP	ADEKOYA,JU 6-9-0 13-6-0 4-4-2 2-3-1 16-3-1 12-8-1 4-3-1 13-4-0 7-6-0 DNP DNP DNP DNP DNP DNP DNP DNP DNP DNP	23-8-3 36-15-1 20-8-2 24-3-1 24-10-1 26-12-1 23-8-3 27-9-0 23-8-0 27-11-3 29-15-2 35-13-1 15-14-4 18-11-3 20-11-4 17-11-5-2 30-9-1 20-16-4 30-10-2 25-14-4 16-12-3 22-7-2	DNP DNP DNP DNP DNP DNP DNP DNP DNP DNP	NISER, JOHN  DNP 0-0-1 0-2-0 DNP 0-0-0 DNP DNP DNP 0-0-0 0-1-1 0-0-0 DNP 8-3-1 DNP 0-0-0 DNP 4-5-2 0-0-1 2-0-0 1-3-2 0-2-2 2-2-1 0-2-0	
SOUTHERN UTAH TRINITY CHRISTIAN COPPIN STATE at Oregon vs Alabama vs BYU BALL STATE RHODE ISLAND at KENTUCKY at Missouri State INDIANA STATE SANTA CLARA CHICAGO STATE at UIC OAKLAND DETROIT MERCY at Youngstown State at Cleveland State GREEN BAY UIC WRIGHT STATE NORTHERN KENTUCKY at Milwaukee at Green Bay	11/11/16 11/12/16 11/12/16 11/14/16 11-17-16 11-21-16 11/23/16 11/29/16 12/2-7-16 12/10/16 12/10/16 12/17/16 12/28/16 12/30/16 12/30/16 12/30/16 12/30/16 12/30/17 01/08/17 01/12/17 1/14/17 01/12/17 01/27/17 01/27/17 01/27/17 01/29/17 02/02/17 2/4/17	79-65 89-75 78-58 54-76 68-60 92-89 79-73 65-62 63-87 84-81 89-71 80-61 70-59 66-78 81-74 78-62 78-67 80-65 70-55 65-58 71-53 69-86	W W W W W W W W W W W W W W W W W W W	SMITS,DERR  0-1-0 0-0-0 0-0-0 0-2-1 0-2-0 0-0-0 9-3-1 0-1-0 0-0-0 2-0-0 0-3-0 2-1-0 7-3-1 11-6-2 4-2-0 8-1-1 3-6-1 9-5-1 6-6-0 2-1-1 2-0-1 1-1-0 2-1-1 2-1-0	DAVIDSON,N  DNP 3-1-0 2-0-0 0-0-0 DNP DNP DNP 3-3-1 1-3-6 4-3-2 0-2-3 2-2-0 0-0-0 DNP 0-0-0 3-2-0 0-1-0 5-0-0 DNP DNP DNP DNP DNP DNP	ADEKOYA,JU 6-9-0 13-6-0 4-4-2 2-3-1 16-3-1 12-8-1 4-3-1 13-4-0 7-6-0 DNP DNP DNP DNP DNP DNP DNP DNP DNP DNP	23-8-3 36-15-1 20-8-2 24-3-1 24-10-1 26-12-1 23-8-3 27-9-0 23-8-0 27-11-3 29-15-2 35-13-1 15-14-4 18-11-3 20-11-4 17-11-5-2 30-9-1 20-16-4 30-10-2 25-14-4 16-12-3 22-7-2 20-8-2	DNP DNP DNP DNP DNP DNP DNP DNP DNP DNP	NSER, JOHN  DNP 0-0-1 0-2-0 DNP 0-0-0 DNP DNP DNP DNP 0-0-0 0-1-1 0-0-0 DNP 8-3-1 DNP 0-0-0 DNP 4-5-2 0-0-1 2-0-0 1-3-2 0-2-2 2-2-1 0-2-0 3-5-1	
SOUTHERN UTAH TRINITY CHRISTIAN COPPIN STATE at Oregon vs Alabama vs BYU BALL STATE RHODE ISLAND at KENTUCKY at Missouri State INDIANA STATE SANTA CLARA CHICAGO STATE at UIC OAKLAND DETROIT MERCY at Youngstown State at Cleveland State GREEN BAY UIC WRIGHT STATE NORTHERN KENTUCKY at Milwaukee	11/11/16 11/12/16 11/12/16 11/14/16 11-17-16 11-21-16 11/27/16 11/29/16 12/7-16 12/10/16 12/17/16 12/12/16 12/28/16 12/30/16 01/06/17 01/08/17 01/12/17 1/14/17 01/16/17 01/16/17 01/22/17 01/22/17 01/27/17 01/29/17	79-65 89-75 78-58 54-76 68-60 92-89 79-73 65-62 63-87 84-81 89-71 80-61 70-59 66-78 81-74 78-62 78-65 96-65 70-55 65-58 71-53	W W W W W W W W W W W W W W W W W W W	SMITS,DERR  0-1-0 0-0-0 0-2-1 0-2-0 0-0-0 9-3-1 0-1-0 0-0-0 2-0-0 0-3-0 2-1-0 7-3-1 11-6-2 4-2-0 8-1-1 3-6-1 9-5-1 6-6-0 2-1-1 1-1-0 2-1-1	DAVIDSON,N  DNP 3-1-0 2-0-0 0-0-0 DNP DNP DNP DNP 3-3-1 1-3-6 4-3-2 0-2-3 2-2-0 0-0-0 DNP 0-0-0 3-2-0 0-1-0 5-0-0 DNP DNP DNP DNP	ADEKOYA,JU 6-9-0 13-6-0 4-4-2 2-3-1 16-3-1 12-8-1 4-3-1 13-4-0 7-6-0 DNP DNP DNP DNP DNP DNP DNP DNP DNP DNP	23-8-3 36-15-1 20-8-2 24-3-1 24-10-1 26-12-1 23-8-3 27-9-0 23-8-0 27-11-3 29-15-2 35-13-1 15-14-4 18-11-3 20-11-4 17-11-5-2 30-9-1 20-16-4 30-10-2 25-14-4 16-12-3 22-7-2	DNP DNP DNP DNP DNP DNP DNP DNP DNP DNP	NISER, JOHN  DNP 0-0-1 0-2-0 DNP 0-0-0 DNP DNP DNP 0-0-0 0-1-1 0-0-0 DNP 8-3-1 DNP 0-0-0 DNP 4-5-2 0-0-1 2-0-0 1-3-2 0-2-2 2-2-1 0-2-0	

## 2016-2017 Valparaiso Men's Basketball Valparaiso Game-by-Game Highs (as of Feb 16, 2017) All games

Opponent	Date	Score	Points	Rebounds	Assists	Steals	Blocked shots
SOUTHERN UTAH	11/11/16	79-65	23-PETERS, Alec	9-ADEKOYA, Jubril	5-HAMMINK, Shane	2-WALKER, Tevonn JOSEPH, Max HAMMINK, Shane	1-SMITS, Derrik SOROLLA, Jaume ADEKOYA, Jubril HAMMINK, Shane
TRINITY CHRISTIAN	11/12/16	89-75	36-PETERS, Alec	15-PETERS, Alec	7-WILLIAMS, Lexus	7-WILLIAMS, Lexus	2-ADEKOYA, Jubril PETERS, Alec
COPPIN STATE	11/14/16	78-58	23-HAMMINK, Shane	8-PETERS, Alec	2-ADEKOYA, Jubril HAMMINK, Shane PETERS, Alec BRADFORD, Micah	1-WILLIAMS, Lexus ADEKOYA, Jubril HAMMINK, Shane	1-SMITS, Derrik SOROLLA, Jaume PETERS, Alec JOSEPH, Max
at Oregon	11-17-16	54-76	24-PETERS, Alec	6-WALKER, Tevonn	1-WALKER, Tevonn WILLIAMS, Lexus PETERS, Alec JOSEPH, Max ADEKOYA, Jubril	2-HAMMINK, Shane	1-JOSEPH, Max SMITS, Derrik SOROLLA, Jaume
vs Alabama	11-21-16	68-60	24-PETERS, Alec	10-PETERS, Alec	2-WILLIAMS, Lexus JOSEPH, Max	2-WALKER, Tevonn	1-SOROLLA, Jaume
vs BYU	11/23/16	92-89	26-PETERS, Alec	12-PETERS, Alec	5-JOSEPH, Max	3-PETERS, Alec	2-JOSEPH, Max
BALL STATE	11/27/16	79-73	23-PETERS, Alec	8-PETERS, Alec	4-WILLIAMS, Lexus	6-WILLIAMS, Lexus	1-JOSEPH, Max
RHODE ISLAND	11/29/16	65-62	27-PETERS, Alec	9-PETERS, Alec	3-WALKER, Tevonn HAMMINK, Shane	1-WALKER, Tevonn SOROLLA, Jaume WILLIAMS, Lexus HAMMINK, Shane JOSEPH, Max	2-PETERS, Alec ADEKOYA, Jubril
at KENTUCKY	12-7-16	63-87	23-PETERS, Alec	9-SOROLLA, Jaume	3-HAMMINK, Shane	3-ADEKOYA, Jubril	1-HAMMINK, Shane
at Missouri State	12/10/16	84-81	27-PETERS, Alec	11-PETERS, Alec	6-DAVIDSON, Nick	2-WALKER, Tevonn	1-SOROLLA, Jaume DAVIDSON, Nick WILLIAMS, Lexus
INDIANA STATE	12/17/16	89-71	29-PETERS, Alec	15-PETERS, Alec	4-HAMMINK, Shane	2-WILLIAMS, Lexus WALKER, Tevonn	1-PETERS, Alec
SANTA CLARA	12/22/16	80-87	35-PETERS, Alec	13-PETERS, Alec	3-WILLIAMS, Lexus HAMMINK, Shane DAVIDSON, Nick	2-PETERS, Alec	1-HAMMINK, Shane SOROLLA, Jaume
CHICAGO STATE at UIC	12/28/16 12/30/16	80-61 70-59			7-WILLIAMS, Lexus 5-HAMMINK, Shane	3-WILLIAMS, Lexus 2-WALKER, Tevonn WILLIAMS, Lexus	2-JOSEPH, Max 2-SOROLLA, Jaume
OAKLAND	01/06/17	66-78	20-PETERS, Alec	11-PETERS, Alec	4-PETERS, Alec	2-JOSEPH, Max	3-SOROLLA, Jaume
DETROIT MERCY	01/08/17	81-74	23-HAMMINK, Shane	11-PETERS, Alec	6-WILLIAMS, Lexus	5-WALKER, Tevonn	2-PETERS, Alec
at Youngstown State	01/12/17		17-PETERS, Alec	15-PETERS, Alec	3-HAMMINK, Shane	3-WILLIAMS, Lexus	None
at Cleveland State	1/14/17	78-67		9-WALKER, Tevonn PETERS, Alec	4-JOSEPH, Max	3-JOSEPH, Max	None
GREEN BAY	01/16/17	80-56	20-PETERS, Alec	16-PETERS, Alec	5-JOSEPH, Max	2-PETERS, Alec	2-SMITS, Derrik
UIC	01/22/17	96-65	30-PETERS, Alec	10-PETERS, Alec	5-HAMMINK, Shane	2-WALKER, Tevonn	3-SMITS, Derrik
WRIGHT STATE	01/27/17	70-55	25-PETERS, Alec	14-PETERS, Alec	4-PETERS, Alec	3-JOSEPH, Max	3-SOROLLA, Jaume
NORTHERN KENTUCKY	01/29/17	65-58	21-HAMMINK, Shane	12-PETERS, Alec	3-PETERS, Alec JOSEPH, Max	3-PETERS, Alec	1-SMITS, Derrik KISER, John JOSEPH, Max SOROLLA, Jaume
at Milwaukee	02/02/17		22-PETERS, Alec	7-PETERS, Alec	3-HAMMINK, Shane	2-HAMMINK, Shane	1-SOROLLA, Jaume
at Green Bay	2/4/17		20-PETERS, Alec	8-PETERS, Alec	3-HAMMINK, Shane	2-KISER, John	2-SOROLLA, Jaume
CLEVELAND STATE YOUNGSTOWN STATE	02/09/17 02/11/17	78-57 82-72		14-PETERS, Alec 7-PETERS, Alec HAMMINK, Shane	5-SMITS, Derrik 2-BRADFORD, Micah DAVIDSON, Nick	2-WILLIAMS, Lexus 2-SOROLLA, Jaume HAMMINK, Shane	1-SMITS, Derrik 3-SOROLLA, Jaume

# Individual Career History

ADEKOYA, Jubril

		1	Total	1	3-Point		F-Throw:	s		Rebo	ounds								Scoring
Season	gp-gs	min/avg	fg-fga	pct	fg-fga	pct	ft-fta	pct	off	def	tot	avg	pf	fo	ast	to	blk	stl	pts avg
2013-14	34-24	650/19.1	73-136	.537	5-29	.172	45-73	.616	24	93	117	3.4	73	2	43	43	2	15	196 5.8
2014-15 2015-16	32-4 37-1	633/19.8 684/18.5	56-117 79-157	.479 .503	1-3 18-31	.333	38-68 48-61	.559 .787	50 41	84 110	134 151	4.2 4.1	73 85	0 3	21 35	29 51	8 12	17 30	151 4.7 224 6.1
2016-17	9-9	260/28.9	26-58	.448	7-14	.500	18-24	.750	11	35	46	5.1	33	2	6	22	5	11	77 8.6
TOTAL	112-38	2227/19.9	234-468	.500	31-77	.403	149-226	.659	126	322	448	4.0	264	7	105	145	27	73	648 5.8
						В	RADFORE	), Mica	ah										
		1	Total	1	3-Point	1	F-Throw:	<u> </u>		Rebo	ounds	1						1	Scoring
Season	gp-gs	min/avg	fg-fga	pct	fg-fga	pct	ft-fta	pct	off	def	tot	avg	pf	fo	ast	to	blk	stl	pts avg
2016-17	26-10	354/13.6	35-112	.313	18-62	.290	14-22	.636	4	36	40	1.5	34	0	19	28	0	7	102 3.9
TOTAL	26-10	354/13.6	35-112	.313	18-62	.290	14-22	.636	4	36	40	1.5	34	0	19	28	0	7	102 3.9
							DAVIDSO	V, Nic	k										
		1	Total	ĺ	3-Point	1	F-Throw:	s		Rebo	ounds	1						- 1	Scoring
Season	gp-gs	min/avg	fg-fga	pct	fg-fga	pct	ft-fta	pct	off	def	tot	avg	pf	fo	ast	to	blk	stl	pts avg
2013-14	14-0	67/4.8	7-15	.467	2-5	.400		1.000	2	6	8	0.6	1	0	10	3	0	3	22 1.6
2014-15	15-1	94/6.3	8-22	.364	6-14	.429		1.000	3	5	8	0.5	3	0	6	6	0	3	28 1.9
2015-16 2016-17	15-0 17-0	77/5.1 135/7.9	8-20 7-20	.400 .350	3-10 4-11	.300	13-14 5-6	.929 .833	1 5	4 12	5 17	0.3 1.0	6 9	0	6 14	1 5	0 1	3	32 2.1 23 1.4
TOTAL	61-1	373/6.1	30-77	.390	15-40	.375	30-32	.938	11	27	38	0.6	19	0	36	15	1	9	105 1.7
						ŀ	HAMMINK,	Shan	ie										
		1		1		1						1						1	
C			Total		3-Point		F-Throw:		- 66		ounds		<b>c</b>	-		4.	LII.		Scoring
Season 2012-13*	<b>gp-gs</b> 26-2	min/avg 281/10.8	fg-fga 19-55	.345	<b>fg-fga</b> 5-22	.227	ft-fta 11-19	.579	<u>off</u> 24	<u>def</u> 19	<u>tot</u> 43	avg 1.7	pf 29	<b>fo</b> 0	<u>ast</u> 20	<u>to</u> 	blk 3	stl 4	<u>pts avg</u> 54 2.1
2012-13	21-0	121/5.8	9-16	.563	0-3	.000	2-7	.286	10	11	21	1.0	15	0	4	10	1	2	20 1.0
2015-16	35-10	772/22.1	112-224	.500	22-72	.306	66-84	.786	20	89	109	3.1	74	2	61	70	10	26	312 8.9
2016-17	26-26	829/31.9	136-272	.500	29-91	.319	103-126	.817	24	81	105	4.0	51	1	72	71	7	27	404 15.5
TOTAL   All*	61-36 108-38	1601/26.2 2003/18.5	248-496 276-567	.500 .487	51-163 56-188	.313	169-210 182-236	.805 .771	44 78	170 200	214 278	3.5 2.6	125 169	3	133 157	141 171	17 21	53 59	716 11.7 790 7.3
		team/schoo						'				- 1							
Statistics	iroini piioi	team/scrioo	I				IOOEDII												
							JOSEPH	, Max											
_			Total		3-Point		F-Throw:				ounds								Scoring
Season	gp-gs	min/avg	<u>fg-fga</u> 16-37	9ct	fg-fga	pct	ft-fta 	pct	<u>off</u>	def 10	tot_	avg	pf	fo	<u>ast</u> 31	to	blk 2	stl ol	pts avg
2014-15 2015-16	28-0 24-1	306/10.9 178/7.4	9-34	.432 .265	4-12 2-14	.333	15-28 15-23	.536 .652	9 8	19 15	28 23	1.0 1.0	31 18	1 0	18	27 11	3 0	8 12	51 1.8 35 1.5
2016-17	25-2	535/21.4	39-97	.402	12-39	.308	31-45	.689	18	46	64	2.6	61	2	46	23	9	21	121 4.8
TOTAL	77-3	1019/13.2	64-168	.381	18-65	.277	61-96	.635	35	80	115	1.5	110	3	95	61	12	41	207 2.7
							KARYS,	Jason											
		1	Total		3-Point	- 1	F-Throw:	s		Rebo	ounds							- 1	Scoring
Season	gp-gs	min/avg	fg-fga	pct	fg-fga	pct	ft-fta	pct	off	def	tot	avg	pf	fo	ast	to	blk	stl	pts avg
2016-17	8-0	14/1.8	2-8	.250	2-7	.286		1.000	0	1	1	0.1	1	0	1	3	0	0	8 1.0
TOTAL	8-0	14/1.8	2-8	.250	2-7	.286	2-2	1.000	0	1	1	0.1	1	0	1	3	0	0	8 1.0
							KISER,	John											
			Total		3-Point		F-Throw:	s		Rebo	ounds								Scoring
Season	gp-gs	min/avg	fg-fga	pct	fg-fga	pct	ft-fta	pct	off	def	tot	avg	pf	fo	ast	to	blk	stl	pts avg
2016-17 TOTAL	18-0 18-0	127/7.1 127/7.1	8-14 8-14	.571 .571	0-3 0-3	.000	6-7 6-7	.857 .857	9 9	22 22	31 31	1.7 1.7	14 14	0	12 12	3	2 2	3	22 1.2 22 1.2
	10 0		0.11	,	0.0	.0001	<i>3</i> ,	.507	,		<b>.</b>	1		v		Ü	-	٧١	

# **Individual Career History**

LEVINGSTON SIMON, C.

			Total		3-Point				Rebounds									Scoring	
Season	gp-gs	min/avg	fg-fga	pct	fg-fga	pct	ft-fta	pct	off	def	tot	avg	pf	fo	ast	to	blk	stl	pts avg
2013-14*	8-0	18/2.3	0-2	.000	0-0	.000	0-0	.000	0	3 7	3	0.4	5	0	1	0	0	2	0 0.0
2015-16 2016-17	12-0 7-0	41/3.4 12/1.7	4-6 2-5	.667 .400	0-0 0-0	.000	0-0 0-0	.000	5 1	0	12 1	1.0 0.1	11 4	1 0	2	1	0	0	8 0.7 4 0.6
TOTAL	19-0	53/2.8	6-11	.545	0-0	.000	0-0	.000	6	7	13	0.7	15	1	2	1	0	1	12 0.6
All*	27-0	71/2.6	6-13	.462	0-0	.000	0-0	.000	6	10	16	0.6	20	1	3	1	0	3	12 0.4
* Statistics f	from prior	team/schoo	ol																
							PETERS,	Alec											
			Total		3-Point	- 1	F-Throws	s		Rebo	unds								Scoring
Season	gp-gs	min/avg	fg-fga	pct	fg-fga	pct	ft-fta	pct	off	def	tot	avg	pf	fo	ast	to	blk	stl	pts avg
2013-14		1006/29.6	154-314	.490	57-149	.383	68-88	.773	33	131	164	4.8	75	0	49	65	5	29	433 12.7
2014-15 2015-16		1039/30.6 1186/32.1	195-399 223-442	.489 .505	83-178 91-207	.466 .440	97-117 142-167	.829 .850	64 93	163 220	227 313	6.7 8.5	67 77	0	42 49	49 63	11 11	24 26	570 16.8 679 18.4
2016-17	26-26	922/35.5	193-417	.463	49-140	.350	166-185	.897	74	205	279	10.7	56	0	57	67	10	23	601 23.1
TOTAL	131-131	4153/31.7	765-1572	.487	280-674	.415	473-557	.849	264	719	983	7.5	275	0	197	244	37	102	2283 17.4
							SMITS, D	errik											
		ı	Total	1	3-Point	ı	F-Throws	.		Rebo	unde	1						1	Scoring
Season	gp-gs	min/ava	fg-fga	pct	fg-fga	pct	ft-fta	pct	off	def	tot	avg	pf	fo	ast	to	blk	stl	pts avg
2016-17	26-14	310/11.9	34-72	.472	0-3	.000	12-27	.444	16	38	54	2.1	53	1	18	25	14	4	80 3.1
TOTAL	26-14	310/11.9	34-72	.472	0-3	.000	12-27	.444	16	38	54	2.1	53	1	18	25	14	4	80 3.1
						(	SOROLLA,	Jaum	ne										
			Total	1	3-Point	- 1	F-Throws	s		Rebo	unds								Scoring
Season	gp-gs	min/avg	fg-fga	pct	fg-fga	pct	ft-fta	pct	off	def	tot	avg	pf	fo	ast	to	blk	stl	pts avg
2016-17	25-3	453/18.1	54-104	.519	0-0	.000	25-35	.714	38	69	107	4.3	50	1	15	23	23	5	133 5.3
TOTAL	25-3	453/18.1	54-104	.519	0-0	.000	25-35	.714	38	69	107	4.3	50	1	15	23	23	5	133 5.3
						1	WALKER,	Tevon	ın										
			Total		3-Point		F-Throws	s		Rebo	unds								Scoring
Season	gp-gs	min/avg	fg-fga	pct	fg-fga	pct	ft-fta	pct	off	def	tot	avg	pf	fo	ast	to	blk	stl	pts avg
2014-15	<u> </u>																2	37	349 10.3
2015-16	34-33	920/27.1	119-268	.444	27-79	.342	84-117	.718	37	78	115	3.4	62	0	57	52	3		
2016-17 T	34-33 31-26	698/22.5	97-245	.396	28-92	.304	52-80	.650	28	76	104	3.4	75	2	50	41	3	24	274 8.8
2016-17 TOTAL	34-33 31-26 24-24	698/22.5 688/28.7	97-245 86-208	.396 .413	28-92 23-74	.304 .311	52-80 79-97	.650 .814	28 36	76 99	104 135	3.4 5.6	75 73		50 30	41 32		24 28	274 8.8 274 11.4
2016-17   TOTAL	34-33 31-26 24-24	698/22.5	97-245 86-208	.396	28-92 23-74	.304 .311 .318	52-80 79-97 215-294	.650 .814 .731	28 36 101	76	104	3.4	75	2 1	50	41 32	3 1	24	274 8.8
	34-33 31-26 24-24	698/22.5 688/28.7	97-245 86-208	.396 .413	28-92 23-74	.304 .311 .318	52-80 79-97	.650 .814 .731	28 36 101	76 99	104 135	3.4 5.6	75 73	2 1	50 30	41 32	3 1	24 28	274 8.8 274 11.4
	34-33 31-26 24-24	698/22.5 688/28.7	97-245 86-208	.396 .413	28-92 23-74	.304 .311 .318	52-80 79-97 215-294	.650 .814 .731	28 36 101	76 99	104 135 354	3.4 5.6	75 73	2 1	50 30	41 32	3 1	24 28	274 8.8 274 11.4
TOTAL	34-33 31-26 24-24 89-83 gp-gs	698/22.5 688/28.7 2306/25.9 min/avg	97-245 86-208 302-721 Total fg-fga	.396 .413 .419	28-92 23-74 78-245 3-Point fg-fga	.304 .311 .318	52-80 79-97 215-294 <b>MILLIAMS</b> , F-Throws	.650 .814 .731 . Lexu	28 36 101	76 99 253 Rebo	104 135 354 unds tot	3.4 5.6 4.0	75 73 210 pf	2 1 3	50 30 137	41 32 125 to	3 1 7	24 28 89	274 8.8 274 11.4 897 10.1 Scoring pts avg
Season 2013-14	34-33 31-26 24-24 89-83 gp-gs 34-23	698/22.5 688/28.7 2306/25.9 min/avg 796/23.4	97-245 86-208 302-721 Total fg-fga 71-187	.396 .413 .419 pct	28-92 23-74 78-245 3-Point fg-fga 28-83	.304 .311 .318	52-80 79-97 215-294 <b>WILLIAMS</b> , F-Throws ft-fta 52-66	.650 .814 .731 Lexus pct	28 36 101 IS off 12	76 99 253 Rebo def 58	104 135 354 unds tot 70	3.4 5.6 4.0 avg 2.1	75 73 210 <b>pf</b> 70	2 1 3 <b>fo</b> 2	50 30 137 ast 81	41 32 125 to	3 1 7 blk 3	24 28 89 stl	274 8.8 274 11.4 897 10.1 Scoring pts avg 222 6.5
TOTAL	34-33 31-26 24-24 89-83 gp-gs	698/22.5 688/28.7 2306/25.9 min/avg	97-245 86-208 302-721 Total fg-fga	.396 .413 .419	28-92 23-74 78-245 3-Point fg-fga	.304 .311 .318	52-80 79-97 215-294 <b>MILLIAMS</b> , F-Throws	.650 .814 .731 . Lexu	28 36 101	76 99 253 Rebo	104 135 354 unds tot	3.4 5.6 4.0	75 73 210 pf	2 1 3	50 30 137	41 32 125 to	3 1 7	24 28 89	274 8.8 274 11.4 897 10.1 Scoring pts avg